



# **MEDIA GUIDE**

CI





# **Table of Contents**

The Presidents Cup Summary	2
Media Facts	3-5
Schedule of Events	6
Acknowledgements	7
Glossary of Match-Play Terminology	8
1994 Teams and Results/Player Records	9-10
1996 Teams and Results/Player Records	11-12
1998 Teams and Results/Player Records	13-14
2000 Teams and Results/Player Records	15-16
2003 Teams and Results/Player Records	17-18
2005 Teams and Results/Player Records	19-20
2007 Teams and Results/Player Records	21-22
2009 Teams and Results/Player Records	23-24
2011 Teams and Results/Player Records	25-26
2013 Teams and Results/Player Records	27-28
2015 Teams and Results/Player Records	29-30
2017 Teams	31
All-Time Presidents Cup Records/United States	32
All-Time Presidents Cup Records/International	33
All-Time Records	34-40
The Teams	41-74
2017 Final Eligibility Rankings	42
United States Team Members	43-58
United States Team Captain Steve Stricker	44
United States Team Captain's Assistant Fred Couples	45
United States Team Captain's Assistant Davis Love III	45
United States Team Captain's Assistant Jim Furyk	46
United States Team Captain's Assistant Tiger Woods	46
Daniel Berger	47
Kevin Chappell	48
Rickie Fowler	49
Charley Hoffman	50
Ductin Johnson	<b>E1</b>

Kevin Kisner	52
Brooks Koepka	53
Matt Kuchar	54
Phil Mickelson	55
Patrick Reed	56
Jordan Spieth	57
Justin Thomas	58
International Team Members	59-74
International Team Captain Nick Price	60
International Team Captain's Assistant Ernie Els,	61
International Team Captain's Assistant Tony Johnstone	61
International Team Captain's Assistant Geoff Ogilvy	62
International Team Captain's Assistant Mike Weir	62
Jason Day	63
Branden Grace	64
Emiliano Grillo	65
Adam Hadwin	66
Si Woo Kim	67
Anirban Lahiri	68
Marc Leishman	69
Hideki Matsuyama	
Louis Oosthuizen	
Charl Schwartzel	
Adam Scott	
Jhonattan Vegas	
Liberty National Golf Club	
Liberty National Golf Club Hole-by-Hole Description	
Liberty National Golf Club – Course Map	
Other Information	
Charitable Impact	
Designated Charities, by Year	
Future Presidents Cup Sites Bac	ck cover

# The Presidents Cup Tournament Summary

Dates	Site	Score
Sept. 16-18, 1994	Robert Trent Jones GC, Prince William County, Va., USA	U.S. 20, International 12
Sept. 13-15, 1996	Robert Trent Jones GC, Prince William County, Va., USA	U.S. 16½, International 15½
Dec. 11-13, 1998	Royal Melbourne GC, Melbourne, Australia	International 20½, U.S. 11½
Oct. 19-22, 2000	Robert Trent Jones GC, Prince William County, Va., USA	U.S. 21½, International 10½
Sept. 20-23, 2003	The Links at Fancourt, George, South Africa	U.S. 17, International 17
Sept. 22-25, 2005	Robert Trent Jones GC, Prince William County, Va., USA	U.S. 18½, International 15½
Sept. 27-30, 2007	The Royal Montreal GC, Montreal, Quebec, Canada	U.S. 19½, International 14½
Oct. 8-11, 2009	TPC Harding Park, San Francisco, Calif., USA	U.S. 19½, International 14½
Nov. 17-20, 2011	Royal Melbourne GC, Melbourne, Australia	U.S. 19, International 15
Oct. 3-6, 2013	Muirfield Village Golf Club, Dublin-Columbus, Ohio, USA	U.S. 18½, International 15½
Oct. 8-11, 2015	Jack Nicklaus Golf Club Korea, Songdo IBD, Incheon City, Korea	U.S. 15½, International 14½
Sept. 28-Oct. 1, 2017	Liberty National Golf Club, Jersey City, N.J., USA	
Dec. 9-15, 2019	Royal Melbourne Golf Club, Melbourne, Victoria, Australia	
Sept. 30-Oct. 3, 2021	Quail Hollow Club, Charlotte, N.C., USA	
2023	TBD	
2025	TPC Harding Park, San Francisco, Calif., USA	

**Total:** U.S. 9, International 1, Tie 1

# **Event History and Fact Sheet**

The 12th Presidents Cup will be contested at Liberty National Golf Club in Jersey City, New Jersey, USA. Nick Price will return as captain of the International Team, and Steve Stricker makes his debut as the lead for the U.S. Team.

The first Presidents Cup was played September 16-18, 1994, at Robert Trent Jones Golf Club in Virginia, USA. The U.S. Team, captained by Hale Irwin, defeated the International Team, captained by David Graham, 20-12.

The United States also won the second Presidents Cup, held September 13-15, 1996, played again at Robert Trent Jones Golf Club. Arnold Palmer, no stranger to high-level international competition, had the reins as the United States edged Peter Thomson's International Team, 16-1/2 to 15-1/2.

The 1998 Presidents Cup was played December 11-13 at The Royal Melbourne Golf Club in Melbourne, Victoria, Australia. The International Team made the most of home-field advantage, winning 20-1/2 to 11-1/2. Jack Nicklaus served as captain of the U.S. Team, while Thomson repeated his role as captain for the International Team.

In 2000, the Presidents Cup returned to Robert Trent Jones, with the United States avenging its 1998 loss with a decisive 21-1/2 to 10-1/2 victory over the International Team. Thomson captained the International Team for a third time, while Ken Venturi was victorious in his debut as U.S. Team captain.

The 2003 Presidents Cup was held at The Links at Fancourt Hotel and Country Club Estate in George, South Africa. The competition ended in a tie, after both teams completed regulation with 17 points. Ernie Els of the International Team and Tiger Woods of the U.S. Team were designated to represent their teams in a sudden-death playoff. After three playoff holes, and as darkness was descending, Captains Gary Player and Nicklaus, in the spirit of the competition, decided that the two teams would share the Cup.

In 2005, Nicklaus and Player returned as captains, and the matches were held once again at the Robert Trent Jones Golf Club. The tie from 2003 was broken with an 18-1/2 to 15-1/2 U.S. victory.

The U.S. Team wrapped up its fifth Presidents Cup victory in seven tries at The Royal Montreal Golf Club in 2007 with a 19-1/2 to 14-1/2 victory, the U.S. Team's first at an international venue in the competition's 13-year history, led once again by Nicklaus. David Toms earned the most points for the U.S. Team, while Woody Austin earned a new nickname - Aquaman - after falling into the lake on hole 14 while attempting a shot. And while his team did not win, Canadian golf hero Mike Weir thrilled the crowds with a 1-up victory over World No. 1 Tiger Woods in Sunday's singles competition.

Player captained the International Team for a third and final time.

In 2009, the Presidents Cup was held at TPC Harding Park in San Francisco, Calif., one of the top public golf properties in the United States. Two of the most dominant players on the PGA TOUR during the 1980s and 1990s, Fred Couples and Greg Norman led the U.S. and International Teams, respectively. The 2009 Presidents Cup marked the first time in event history that both captains were former participants. Couples has appeared four times (1994, 1996, 1998, 2005) for the United States and Norman three (1996, 1998, 2000) for the Internationals, and both factored prominently in victories secured by their respective teams. As first-time captains, Couples and Norman each led strong teams with the U.S. Team retaining the Cup, winning for the sixth time by a score of 19-1/2 to 14-1/2.

The ninth playing of the event occurred November 15-20, 2011, at The Royal Melbourne Golf Club in Melbourne, Victoria, Australia, which was the first international venue to host this prestigious competition more than once. The U.S. Team captured the Presidents Cup for the seventh time, led once again by Captain Couples and a 5-0-0 performance by veteran Jim Furyk. Tiger Woods clinched the Cup for the United States with a 4-and-3 win over Australia's Aaron Baddeley in Sunday Singles. For Woods, it was the second consecutive time he had scored the winning point at the Presidents Cup, becoming only the second player to accomplish that feat (Couples, 1994, 1996) and the first captain's pick to do so. Norman's International Team was outscored 8-3 in foursomes and eventually lost the Cup by four points (19-15).

In 2013, the Presidents Cup was played at Muirfield Village Golf Club in Dublin, Ohio, which became the first golf course to host the Ryder Cup, The Solheim Cup and the Presidents Cup. Nick Price, who owns the distinction of the captain with the most Presidents Cup experience as a player (five appearances) led the International Team, which was defeated by Couples' U.S. Team, 18-1/2 to 15-1/2, despite an impressive Sunday charge by the Internationals. Woods once again clinched the victory for the U.S. Team for the third straight time, becoming the first player in event history to accomplish that feat. Couples became the winningest captain in Presidents Cup history with a 3-0-0 record.

The Presidents Cup was held in Asia for the first time when the 2015 edition was played at Jack Nicklaus Golf Club Korea in Songdo IBD, Incheon City, Korea. A tight battle between the United States and International teams brought the competition to the final match and the final hole. Bill Haas, son of U.S. Captain Jay Haas and a captain's pick for the team, secured the winning point in dramatic fashion against South Korea's Sangmoon Bae on the 18th hole.

PRESIDENTS CUP. COM 2017 Presidents Cup Media Guide / 3

# **Event History and Fact Sheet**

**DATES:** September 25-October 1, 2017

**Liberty** National Golf Club in Jersey City, New Jersey, USA

**GOLF COURSE ARCHITECT:** Tom Kite and Bob Cupp/2006 (redesign completed in 2011 in collaboration with the PGA TOUR)

**PAR/YARDAGE:** Par: 36-35=71/7,345 yards

**DEFENDING CHAMPIONS:** The U.S. Team defeated the International Team at Jack Nicklaus Golf Club Korea in Songdo IBD,

Incheon City, Korea, in 2015.

**PAST CHAMPIONS:** 1994 – United States (20-12)

1996 — United States (16.5-15.5) 1998 — International (20.5-11.5) 2000 — United States (21.5-10.5)

2003 - Tie (17-17)

2005 — United States (18.5-15.5) 2007 — United States (19.5-14.5) 2009 — United States (19.5-14.5) 2011 — United States (19-15) 2013 — United States (18.5-15.5) 2015 — United States (15.5-14.5)

**HONORARY CHAIRMEN:** 1994 – 38th United States President, Gerald R. Ford

1996 – 41st United States President, George H.W. Bush 1998 – Prime Minister of Australia, John Howard

2000 – 42nd United States President, William Jefferson Clinton 2003 – President Thabo Mbeki, Republic of South Africa 2005 – 43rd United States President, George W. Bush 2007 – Prime Minister of Canada, Stephen Harper 2009 – 44th United States President – Barack Obama 2011 – Prime Minister of Australia, Julia Gillard 2013 – 44th United States President, Barack Obama

2015 - President of Korea, Park Geun-hye

2017 - 45th United States President, Donald J. Trump

**2017 CAPTAINS:** INTERNATIONAL TEAM

Captain - Nick Price

Captain's Assistants - Ernie Els, Tony Johnstone, Geoff Ogilvy, Mike Weir

U.S. TEAM

Captain – Steve Stricker

Captain's Assistants – Fred Couples, Jim Furyk, Davis Love III, Tiger Woods

**PAST CAPTAINS:** INTERNATIONAL TEAM

David Graham - 1994

Peter Thomson – 1996, 1998, 2000 Gary Player – 2003, 2005, 2007 Greg Norman – 2009, 2011 Nick Price – 2013, 2015

U.S. TEAM Hale Irwin – 1994 Arnold Palmer – 1996

Jack Nicklaus - 1998, 2003, 2005, 2007

Ken Venturi – 2000

Fred Couples - 2009, 2011, 2013

Jay Haas – 2015

# **Event History and Fact Sheet**

#### **ELIGIBILITY CRITERIA:**

U.S. TEAM

The top 10 U.S. players who earn the most official FedExCup points from September 15, 2015, through September 4, 2017; points earned in 2017 were doubled. Two captain's picks were made on September 6, 2017.

## INTERNATIONAL TEAM

The top 10 international players (excluding those eligible for the European Ryder Cup team) from the Official World Golf Ranking as of September 4, 2017, and two captain's selections made on September 6, 2017

FORMAT:

The Presidents Cup competition consists of 30 matches:

- Thursday 5 Foursomes matches
- Friday 5 Four-ball matches
- Saturday morning 4 Foursomes matches
   Saturday afternoon 4 Four-ball matches
- Sunday 12 Singles matches

All matches are worth one point each, for a total of 30 points. There are no playoffs, with each side receiving a half point if a four-ball, foursomes or singles match is tied after 18 holes. In a change inspired by the events of the 2003 Presidents Cup, if the match is deadlocked at the end of singles play, the competition will be deemed a tie and the teams will share the Presidents Cup.

**PURSE**:

Unlike many other events, the players do not receive prize money based on performance. Instead, the PGA TOUR pledges to contribute to charities, which are nominated by the players, captains and captains' assistants from both teams.

## **CHARITABLE DISTRIBUTIONS:**

1994 – US \$750,000 | 1996 – US \$800,000 | 1998 – US \$2.9 million | 2000 – US \$2.8 million | 2003 – US \$2.8 million | 2005 – US \$3.5 million | 2007 – US \$4.2 million | 2009 – US \$4.2 million | 2011 – US \$4.5 million | 2013 – US \$4.65 million | 2015 – US \$6.1 million

Additional donations were made to The First Tee of San Francisco (\$500,000) and the Victorian Bushfire Appeal (\$100,000) in 2009; to the Premier's Disaster Relief Appeal (following the Queensland floods) and New Zealand Earthquake disaster relief in 2011, as well as to additional Victorian-based charities (totaling \$250,000); to Nationwide Children's Hospital (\$125,000) in 2013; and to the Pearl S. Buck Foundation (\$100,000) and more than \$1 million for the establishment of The First Tee Korea in 2015; bringing the total amount generated for charity to more than \$38.4 million (US).

TROPHY:

Created by Tiffany & Company, the Presidents Cup trophy weighs a total of 28 pounds. The trophy is spun by a spinner from five sterling silver circles into five different shapes. The spun components then are put together by a silversmith to create a cup. The smith runs a roller die to create the beaded embellishment that goes around the cup and the foot of the trophy. The oval logo is etched and applied on the cup. Labor dedicated to creating the trophy totaled 80 hours (spinning, smithing, finishing). The entire trophy is vermeil in 24-carat gold, and the original trophy is housed at the World Golf Hall of Fame in St. Augustine, Florida.

GLOBAL PARTNERS:

Citi, Rolex and Alfa Romeo

TELEVISION COVERAGE:

The Presidents Cup is projected to be broadcast in 226 countries and territories, to approximately 993 million homes, and in 23 different languages.

FOR MORE INFORMATION:

www.presidentscup.com @Presidents Cup on Twitter PresidentsCup on Instagram Facebook.com/ThePresidentsCup

# **Schedule of Events**

Monday, September 25

Practice round for professionals (course closed to public)

7:30 a.m. Junior Presidents Cup Competition

Plainfield Country Club

**Tuesday, September 26** 

7:30 a.m. Junior Presidents Cup Competition

Plainfield Country Club

9 a.m. Gates open to public

9:30 a.m. World Golf Hall of Fame Inductee Press Conference

11 a.m. U.S. Team Practice

11:30 a.m. International Team Practice11:30 a.m. Captains' Press Conference

3:30-4:10 p.m. Press Conference with six U.S. Team players 4:20-5:00 p.m. Press Conference with six International Team

players

7-9:30 p.m. WGHOF Induction Ceremony

Cipriani Wall Street

Wednesday, September 27

8 a.m. Gates open to public

9 a.m. International Team photos (driving range), followed

by practice rounds

10 a.m. U.S. Team photos (driving range), followed

by practice rounds

12:30 p.m. Captains' Assistants Press Conference

1 p.m. Captains' Pairings

1:20 p.m. Press Conference with Captains to discuss Thursday

foursome pairings

2:30-3:10 p.m. Press Conference with six International Team

players

3:20-4:00 p.m. Press Conference with six U.S. Team players

7-9:30 p.m. Presidents Cup Celebration

Ellis Island

**Thursday, September 28** 

9 a.m. Gates open to public

12:30 p.m. Trophy Presentation on No. 1 tee

1:05 p.m. First round of competition -5 Foursomes matches

1:05, 1:17, 1:29, 1:41, 1:53 p.m.

1-6 p.m. GOLF Channel telecast

5:38 p.m. Expected finish

Press conferences with select players from each

team immediately after play

Captains' Pairings (for Friday matches) and Press

Conference immediately after play

Friday, September 29

9 a.m. Gates open to public

11:35 a.m. Second round of competition – 5 Four-ball matches

11:35, 11:50, 12:05, 12:20, 12:35

11:30 a.m. - 6 p.m. GOLF Channel broadcast

5:40 p.m. Expected finish

Press conferences with select players from each

team immediately after play

Captains' Pairings (for Saturday a.m. matches) and

Press Conference immediately after play

Saturday, September 30

6:30 a.m. Gates open to public

7:02 a.m. Third round of competition – 4 Foursomes matches

7:02. 7:13. 7:24. 7:35 a.m.

8 a.m. - 6 p.m NBC telecast

11:20 a.m. Expected finish of Foursome matches

10 a.m. Captains' Pairings (for Saturday p.m. matches) and

Press Conference

12:02 p.m. Fourth round of competition – 4 Four-ball matches

12:02, 12:17, 12:32, 12:47 p.m.

5:52 p.m. Expected finish of four-ball matches

Press conferences with select players from each

team immediately after play

Captains' Pairings (for Sunday matches) and Press

Conference immediately after play

Sunday, October 1

9 a.m. Gates open to public

Final round of competition — Singles (12 matches) 12:04, 12:15, 12:26, 12:37, 12:48, 12:59, 1:10, 1:21,

1:32, 1:43, 1:54, 2:05 p.m.

12-6 p.m. NBC telecast 5:50 p.m. Expected finish

Closing Ceremony

(Immediately following play)

6:30 p.m. Press Conference with Losing Team — Approx, 7 p.m. Press Conference with Winning Team — Approx.

# **Acknowledgements**

## THE PRESIDENTS COMMITTEE

Isao Aoki, Chairman, Japan Golf Tour Organization

Laurence Applebaum, CEO, Golf Canada

Pete Bevacqua, Chief Executive Officer, PGA of America

John Bridger, President, PGA TOUR Tournament Association

Josh Burack, CEO, Asian Tour

Mike Davis, Executive Director, USGA

Tim Finchem, Commissioner, PGA TOUR

Dan Fireman, Liberty National Golf Club

Paul Fireman, Liberty National Golf Club

Gavin Kirkman, CEO, PGA of Australia

Paul Levy, President, PGA of America

Rob Maxfield, Chief Executive, PGA of Great Britain & Ireland

Bruce Mitchell, Captain, R&A

Jay Monahan, Commissioner, PGA TOUR

Uttam Singh Mundy, Executive Director, PGA Tour of India

Diana Murphy, President, USGA

Keith Pelley, Chief Executive Officer, European Tour

Antony Scanlon, Executive Director, International Golf Federation

Andres Schonbaum, President, Argentine Golf Association

HweeBoo Yang, Chariman, KPGA

Charlie Zink, Chairman, 2017 Presidents Cup

### **MATCH COMMITTEE**

Masayuki Arai, Japan Golf Tour Organization

Steve Carman, PGA TOUR

Stephen Cox, PGA TOUR

Jeff Hall, United States Golf Association

Andrew Langford-Jones, PGA Tour of Australasia

Andy McFee, PGA European Tour

John Mutch, PGA TOUR

Dillard Pruitt, PGA TOUR

David Rickman, The R&A

Steve Rintoul, PGA TOUR

Mark Russell, PGA TOUR

Jittisak Tamprasert, Asian Tour

Gary Todd, Sunshine Tour

Robby Ware, PGA TOUR

Gary Young, PGA TOUR

PRESIDENTS CUP. COM 2017 Presidents Cup Media Guide / 7

# **Glossary of Match-Play Terminology**

**Team:** The team is the entire 12 players and captain(s).

**Match Play:** Match Play is the game played by holes.

**Advice:** Any counsel or suggestion that could influence a player in determining his play, the choice of a club or the method of making a stroke. Each team may appoint one person who may give advice to members of that team. Such person must be identified to the Committee before giving advice.

**Side (not team):** A side is a player, or two or more players who are partners (Foursomes or Four-ball)

**Partner:** A partner is a player associated with another player on the same side.

**Opponent:** In match play it is never a competitor, always an opponent or player.

**Four-Ball (not Best Ball):** A Four-ball match is when two play their better ball against the better ball of two other players.

**Order of Play in Four-Ball:** The balls belonging to the same side may be played in the order the side considers best.

**Foursomes:** A Foursomes match is when two play against two, and each side plays one ball. Players alternate hitting tee shots.

**Singles (not individual):** A singles match is when one plays against another.

**Committee:** "The Committee" is the committee in charge of the competition.

**Referee:** The referee is one who is appointed by the committee to accompany players to decide questions of fact and apply the Rules. He shall act on any breach of a Rule that he observes or is reported to him. A referee's decision is final.

**Observer:** An observer is one who is appointed by the Committee to assist a referee to decide questions of fact and report to him any breach of a Rule.

**Honorary Observer:** An honorary observer is one who is appointed by the Committee to assist the observer.

**Reckoning of Hole (status of match):** Reckoning of holes is kept by the terms: so many "holes up," or "all square" and so many "holes to play."

**Halved Hole:** A hole is halved when each side holes out in the same number of strokes.

**All Square:** A match is all square when each side has won the same number of holes as the other side, or when each hole has been halved.

**Dormie:** A match is dormie when a side is as many holes up as there are holes remaining to be played.

Concession of next stroke, hole or match (Rule 2-4): When the opponent's ball is at rest or is deemed to be at rest under Rule 16-2, the player may concede the opponent to have holed out with his next stroke and the ball may be removed by either side with a club or otherwise. A player may concede a hole or a match at any time prior to the conclusion of the hole or the match. Concession of a stroke, hole or match may not be declined or withdrawn.

**Claims (Rule 2-5):** Any claim or dispute which arises between sides shall be made to the referee before any player in the match plays from the next teeing ground or, in the case of the last hole of the match, before all players in the match leave the putting green.

## Practice (Rule 7) is allowed as follows:

- 1. Before or between rounds, a player or players may practice on the course.
- 2. During the round, a player shall not practice either during the play of a hole or between the play of two holes, except that, between play of two holes, the player may practice putting or chipping on or near the putting green of the last hole played, any practice putting green or the teeing ground of the next hole to be played in the round, provided such practice stroke is not played from a hazard and does not unduly delay play. Strokes played in continuing the play of a hole, the result in which has been decided, are not practice strokes.

## **ROBERT TRENT JONES GC**

Prince William County, Va., USA

Par: 36-36—72 Yards: 7,239

September 16-18, 1994

**Honorary Chairman: Former U.S. President** 

**Gerald Ford** 

**Captains: Hale Irwin, David Graham** 



### **International Team**

David Graham (Captain), Australia

Fulton Allem, South Africa (CP)

Robert Allenby, Australia

Steve Elkington, Australia

David Frost, South Africa

Bradley Hughes, Australia (replaced Greg Norman)

Mark McNulty, Zimbabwe

Frank Nobilo, New Zealand

Greg Norman (withdrew due to illness)

Craig Parry, Australia

Nick Price, Zimbabwe

Peter Senior, Australia

Vijay Singh, Fiji

Tsukasa Watanabe, Japan (CP)



#### **United States Team**

Hale Irwin (Captain)

Paul Azinger (Captain's Assistant)

Fred Couples

Jim Gallagher, Jr.

Jay Haas (CP)

Scott Hoch

John Huston

Tom Lehman

Davis Love III

Jeff Maggert

Phil Mickelson (CP)

Corey Pavin

Loren Roberts

(CP) = Captain's Pick

#### FIRST DAY

## Four-Ball—United States 5, International 0

Corey Pavin/Jeff Maggert (U.S.) def. Steve Elkington/Vijay Singh, 2 and 1 Jay Haas/Scott Hoch (U.S.) def. Fulton Allem/David Frost, 6 and 5 Davis Love III/Fred Couples (U.S.) def. Nick Price/Bradley Hughes, 1-up John Huston/Jim Gallagher, Jr. (U.S.) def. Craig Parry/Robert Allenby, 4 and 2 Tom Lehman/Phil Mickelson (U.S.) def. Frank Nobilo/Peter Senior, 3 and 2

#### Foursomes—United States 21/2, International 21/2

Hale Irwin/Loren Roberts (U.S.) def. Frost/Allem, 3 and 1 Haas/Hoch (U.S.) def. Parry/Tsukasa Watanabe, 4 and 3 Nobilo/Allenby (Int.) def. Pavin/Maggert, 2 and 1 Elkington/Singh (Int.) def. Mickelson/Lehman, 2 and 1 Price/Mark McNulty (Int.) halved with Love/Gallagher

Totals: United States 71/2, International 21/2

#### **SECOND DAY**

#### Four-Ball—International 3½, United States 1½

Allem/McNulty (Int.) def. Gallagher/Huston, 4 and 3 Watanabe/Singh (Int.) def. Haas/Hoch, 3 and 1 Parry/Hughes (Int.) def. Roberts/Lehman, 4 and 3 Couples/Love (U.S.) def. Nobilo/Allenby, 2-up Price/Elkington (Int.) halved with Mickelson/Pavin

**Totals: United States 9, International 6** 

## Foursomes—United States 3, International 2

Frost/Senior (Int.) def. Irwin/Haas, 6 and 5 Pavin/Roberts (U.S.) def. Parry/Allem, 1-up Singh/Elkington (Int.) def. Maggert/Huston, 3 and 2 Love/Gallagher (U.S.) def. Nobilo/Allenby, 7 and 5 Mickelson/Lehman (U.S.) def. Hughes/McNulty, 3 and 2

**Totals: United States 12, International 8** 

#### THIRD DAY

# Singles—United States 8, International 4

Irwin (U.S.) def. Allenby, 1-up
Haas (U.S.) def. McNulty, 4 and 3
Gallagher (U.S.) def. Watanabe, 4 and 3
Mickelson (U.S.) halved with Allem
Singh (Int.) halved with Lehman
Senior (Int.) def. Huston, 3 and 2
Hoch (U.S.) halved with Frost
Maggert (U.S.) def. Hughes, 2 and 1
Nobilo (Int.) halved with Roberts
Couples (U.S.) def. Price, 1-up

Love (U.S.) def. Elkington, 1-up

Parry (Int.) def. Pavin, 1-up

**Totals: United States 20, International 12** 

# **INTERNATIONAL TEAM**

Player	Overall W-L-H	Four-Ball W-L-H	Foursomes W-L-H	Singles W-L-H	
Robert Allenby	1-4-0	0-2-0	1-1-0	0-1-0	
Fulton Allem	1-3-1	1-1-0	0-2-0	0-0-1	
Steve Elkington	2-2-1	0-1-1	2-0-0	0-1-0	
David Frost	1-2-1	0-1-0	1-1-0	0-0-1	
Bradley Hughes	1-3-0	1-1-0	0-1-0	0-1-0	
Mark McNulty	1-2-1	1-0-0	0-1-1	0-1-0	
Frank Nobilo	1-3-1	0-2-0	1-1-0	0-0-1	
Craig Parry	2-3-0	1-1-0	0-2-0	1-0-0	
Nick Price	0-2-2	0-1-1	0-0-1	0-1-0	
Peter Senior	2-1-0	0-1-0	1-0-0	1-0-0	
Vijay Singh	3-1-1	1-1-0	2-0-0	0-0-1	
Tsukasa Watanabe	1-2-0	1-0-0	0-1-0	0-1-0	

# U.S. TEAM

Player	Overall W-L-H	Four-Ball W-L-H	Foursomes W-L-H	Singles W-L-H	
Fred Couples	3-0-0	2-0-0	0-0-0	1-0-0	
Jim Gallagher, Jr.	3-1-1	1-1-0	1-0-1	1-0-0	
Jay Haas	3-2-0	1-1-0	1-1-0	1-0-0	
Scott Hoch	2-1-1	1-1-0	1-0-0	0-0-1	
John Huston	1-3-0	1-1-0	0-1-0	0-1-0	
Hale Irwin	2-1-0	0-0-0	1-1-0	1-0-0	
Tom Lehman	2-2-1	1-1-0	1-1-0	0-0-1	
Davis Love III	4-0-1	2-0-0	1-0-1	1-0-0	
Jeff Maggert	2-2-0	1-0-0	0-2-0	1-0-0	
Phil Mickelson	2-1-2	1-0-1	1-1-0	0-0-1	
Corey Pavin	2-2-1	1-0-1	1-1-0	0-1-0	
Loren Roberts	2-1-1	0-1-0	2-0-0	0-0-1	

## **ROBERT TRENT JONES GC**

Prince William County, Va., USA

Yards: 7,239 Par: 36-36-72

September 13-15, 1996

**Honorary Chairman: Former U.S. President** 

George H.W. Bush

**Captains: Arnold Palmer, Peter Thomson** 



#### **International Team**

Peter Thomson (Captain), Australia lan Baker-Finch (Captain's Assistant), Australia Robert Allenby, Australia (CP) Steve Elkington, Australia Ernie Els, South Africa David Frost, South Africa Mark McNulty, Zimbabwe Frank Nobilo, New Zealand Greg Norman, Australia Masashi (Jumbo) Ozaki, Japan

Craig Parry, Australia Nick Price, Zimbabwe

Peter Senior, Australia (CP)

Vijay Singh, Fiji



#### **United States Team**

Arnold Palmer (Captain)

Mark Brooks

Fred Couples

David Duval (CP)

Scott Hoch

Tom Lehman

Justin Leonard

Davis Love III

Phil Mickelson

Mark O'Meara

Corey Pavin

Kenny Perry (CP)

Steve Stricker

(CP) = Captain's Pick

#### FIRST DAY

## Four-Ball—United States 4, International 1

Fred Couples/Davis Love III (U.S.) def. Greg Norman/Robert Allenby, 2 and 1 Ernie Els/Mark McNulty (Int.) def. Scott Hoch/Mark Brooks, 2-up Phil Mickelson/Corey Pavin (U.S.) def. Vijay Singh/Jumbo Ozaki, 2 and 1 Mark O'Meara/David Duval (U.S.) def. Steve Elkington/Frank Nobilo, 3 and 2 Tom Lehman/Steve Stricker (U.S.) def. Nick Price/Peter Senior, 4 and 2

#### Foursomes—United States 3½, International 1½

Kenny Perry/Justin Leonard (U.S.) def. Price/David Frost, 3 and 2 O'Meara/Duval (U.S.) def. Nobilo/Craig Parry, 2 and 1 Elkington/Singh (Int.) def. Lehman/Stricker, 2-up Mickelson/Pavin (U.S.) halved with Els/McNulty Couples/Love (U.S.) def. Norman/Allenby, 1-up

Totals: United States 71/2, International 21/2

#### **SECOND DAY**

#### Four-Ball—International 3, United States 2

Price/Elkington (Int.) def. Leonard/Lehman, 2-up Norman/Allenby (Int.) def. Stricker/Pavin, 1-up Perry/Hoch (U.S.) def. Parry/Nobilo, 2 and 1 Ozaki/Singh (Int.) def. Love/Couples, 2 and 1 O'Meara/Duval (U.S.) def. Els/McNulty, 4 and 3

Totals: United States 91/2, International 51/2

### Foursomes—International 4, United States 1

Senior/Frost (Int.) def. Pavin/Mickelson, 3 and 2 Nobilo/Allenby (Int.) def. Love/Brooks, 3 and 2 Price/McNulty (Int.) def. Perry/Leonard, 3 and 1 Norman/Els (Int.) def. Lehman/Stricker, 1-up O'Meara/Hoch (U.S.) def. Elkington/Singh, 1-up

Totals: United States 101/2, International 91/2

#### THIRD DAY

# Singles—United States 6, International 6

Parry (Int.) def. Brooks, 5 and 4 Duval (U.S.) def. Senior, 3 and 2 O'Meara (U.S.) def. Price, 1-up Frost (Int.) def. Perry, 7 and 6 Stricker (U.S.) def. Allenby, 6 and 5

Hoch (U.S.) def. McNulty, 1-up

Love (U.S.) def. Ozaki, 5 and 4

Elkington (Int.) def. Leonard, 1-up

Els (Int.) def. Mickelson, 3 and 2

Norman (Int.) def. Pavin, 3 and 1

Nobilo (Int.) def. Lehman, 3 and 2

Couples (U.S.) def. Singh, 2 and 1

Totals: United States 16½, International 15½

PRESIDENTS CUP. COM 2017 Presidents Cup Media Guide / 11

# **INTERNATIONAL TEAM**

Player	Overall W-L-H	Four-Ball W-L-H	Foursomes W-L-H	Singles W-L-H	
Robert Allenby	2-3-0	1-1-0	1-1-0	0-1-0	
Steve Elkington	3-2-0	1-1-0	1-1-0	1-0-0	
Ernie Els	3-1-1	1-1-0	1-0-1	1-0-0	
David Frost	2-1-0	0-0-0	1-1-0	1-0-0	
Mark McNulty	2-2-1	1-1-0	1-0-1	0-1-0	
Frank Nobilo	2-3-0	0-2-0	1-1-0	1-0-0	
Greg Norman	3-2-0	1-1-0	1-1-0	1-0-0	
Jumbo Ozaki	1-2-0	1-1-0	0-0-0	0-1-0	
Craig Parry	1-2-0	0-1-0	0-1-0	1-0-0	
Nick Price	2-3-0	1-1-0	1-1-0	0-1-0	
Peter Senior	1-2-0	0-1-0	1-0-0	0-1-0	
Vijay Singh	2-3-0	1-1-0	1-1-0	0-1-0	

# **U.S. TEAM**

Player	Overall W-L-H	Four-Ball W-L-H	Foursomes W-L-H	Singles W-L-H	
Mark Brooks	0-3-0	0-1-0	0-1-0	0-1-0	
Fred Couples	3-1-0	1-1-0	1-0-0	1-0-0	
David Duval	4-0-0	2-0-0	1-0-0	1-0-0	
Scott Hoch	3-1-0	1-1-0	1-0-0	1-0-0	
Tom Lehman	1-4-0	1-1-0	0-2-0	0-1-0	
Justin Leonard	1-3-0	0-1-0	1-1-0	0-1-0	
Davis Love III	3-2-0	1-1-0	1-1-0	1-0-0	
Phil Mickelson	1-2-1	1-0-0	0-1-1	0-1-0	
Mark O'Meara	5-0-0	2-0-0	2-0-0	1-0-0	
Corey Pavin	1-3-1	1-1-0	0-1-1	0-1-0	
Kenny Perry	2-2-0	1-0-0	1-1-0	0-1-0	
Steve Stricker	2-3-0	1-1-0	0-2-0	1-0-0	

## **ROYAL MELBOURNE GC**

Melbourne, Victoria, Australia

Par: 36-36—72 Yards: 6,981

**December 11-13, 1998** 

**Honorary Chairman: Australian Prime Minister** 

**John Howard** 

**Captains: Jack Nicklaus, Peter Thomson** 



### **International Team**

Peter Thomson (Captain), Australia Wayne Grady (Captain's Assistant), Australia

Stuart Appleby, Australia

Steve Elkington, Australia

Ernie Els, South Africa

Carlos Franco, Paraguay

Shigeki Maruyama, Japan

Frank Nobilo, New Zealand (CP)

Greg Norman, Australia

Joe Ozaki, Japan

Craig Parry, Australia

Nick Price, Zimbabwe

Vijay Singh, Fiji

Greg Turner, New Zealand (CP)



## **United States Team**

Jack Nicklaus (Captain)

Jack Nicklaus II (Captain's Assistant)

Mark Calcavecchia

Fred Couples (CP)

David Duval

Jim Furyk

Scott Hoch

John Huston (CP)

Lee Janzen (replaced Hal Sutton)

Justin Leonard

Davis Love III

Phil Mickelson

Mark O'Meara

Hal Sutton (withdrew due to death in the family)

Tiger Woods

(CP) = Captain's Pick

#### **FIRST DAY**

## Foursomes—International 31/2, United States 11/2

Frank Nobilo/Greg Turner (Int.) def. Mark O'Meara/David Duval, 1-up Greg Norman/Steve Elkington (Int.) def. Jim Furyk/John Huston, 2-up Shigeki Maruyama/Craig Parry (Int.) def Lee Janzen/Scott Hoch, 3 and 2 Tiger Woods/Fred Couples (U.S.) def. Ernie Els/Vijay Singh, 5 and 4 Davis Love III/Justin Leonard (U.S.) halved with Stuart Appleby/Nick Price

#### Four-Ball—International 3½, United States 1½

Norman/Elkington (Int.) def. O'Meara/Furyk, 2 and 1 Maruyama/Joe Ozaki (Int.) def. Mark Calcavecchia/Huston, 4 and 3 Duval/Phil Mickelson (U.S.) halved with Els/Price Couples/Love (U.S.) def. Parry/Carlos Franco, 1-up Appleby/Singh (Int.) def. Leonard/Woods, 2 and 1

**Totals: International 7, United States 3** 

#### **SECOND DAY**

#### Foursomes—International 4½, United States ½

Nobilo/Turner (Int.) def. Leonard/Love, 2-up Janzen/Calcavecchia (U.S.) halved with Norman/Elkington Maruyama/Parry (Int.) def. Woods/Couples, 1-up Appleby/Price (Int.) def. Duval/Mickelson, 1-up Els/Singh (Int.) def. Hoch/Furyk, 6 and 4

Totals: International 11½, United States 5½

## Four-Ball—International 3, United States 2

O'Meara/Hoch (U.S.) def. Nobilo/Turner, 1-up Els/Singh (Int.) def. Woods/Huston, 1-up Maruyama/Ozaki (Int.) def. Duval/Mickelson, 3 and 2 Janzen/Calcavecchia (U.S.) def. Price/Franco, 3 and 2 Norman/Elkington (Int.) def. Couples/Love, 2 and 1

Totals: International 141/2, United States 51/2

#### THIRD DAY

# Singles—United States 6, International 6

Parry (Int.) def. Leonard, 5 and 3 Price (Int.) def. Duval, 2 and 1 Furyk (U.S.) def. Nobilo, 4 and 2 Mickelson (U.S.) halved with Franco Maruyama (Int.) def. Huston, 3 and 2 Hoch (U.S.) def. Ozaki, 4 and 3

Calcavecchia (U.S.) halved with Turner Janzen (U.S.) halved with Elkington

Els (Int.) def. Love, 1-up

Couples (U.S.) halved with Singh

Woods (U.S.) def. Norman, 1-up

O'Meara (U.S.) def. Appleby, 1-up

Totals: International 201/2, United States 111/2

# **INTERNATIONAL TEAM**

Player	Overall W-L-H	Four-Ball W-L-H	Foursomes W-L-H	Singles W-L-H	
Stuart Appleby	2-1-1	1-0-0	1-0-1	0-1-0	
Steve Elkington	3-0-2	2-0-0	1-0-1	0-0-1	
Ernie Els	3-1-1	1-0-1	1-1-0	1-0-0	
Carlos Franco	0-2-1	0-2-0	0-0-0	0-0-1	
Shigeki Maruyama	5-0-0	2-0-0	2-0-0	1-0-0	
Frank Nobilo	2-2-0	0-1-0	2-0-0	0-1-0	
Greg Norman	3-1-1	2-0-0	1-0-1	0-1-0	
Joe Ozaki	2-1-0	2-0-0	0-0-0	0-1-0	
Craig Parry	3-1-0	0-1-0	2-0-0	1-0-0	
Nick Price	2-1-2	0-1-1	1-0-1	1-0-0	
Vigay Singh	3-1-1	2-0-0	1-1-0	0-0-1	
Greg Turner	2-1-1	0-1-0	2-0-0	0-0-1	

# **U.S. TEAM**

Player	Overall W-L-H	Four-Ball W-L-H	Foursomes W-L-H	Singles W-L-H	
Mark Calcavecchia	1-1-2	1-1-0	0-0-1	0-0-1	
Fred Couples	2-2-1	1-1-0	1-1-0	0-0-1	
David Duval	0-4-1	0-1-1	0-2-0	0-1-0	
Jim Furyk	1-3-0	0-1-0	0-2-0	1-0-0	
Scott Hoch	2-2-0	1-0-0	0-2-0	1-0-0	
John Huston	0-4-0	0-2-0	0-1-0	0-1-0	
Lee Janzen	1-1-2	1-0-0	0-1-1	0-0-1	
Justin Leonard	0-3-1	0-1-0	0-1-1	0-1-0	
Davis Love III	1-3-1	1-1-0	0-1-1	0-1-0	
Phil Mickelson	0-2-2	0-1-1	0-1-0	0-0-1	
Mark O'Meara	2-2-0	1-1-0	0-1-0	1-0-0	
Tiger Woods	2-3-0	0-2-0	1-1-0	1-0-0	

## **ROBERT TRENT JONES GC**

Prince William County, Va., USA

Par: 36-36—72 Yards: 7,315

October 19-22, 2000

Honorary Chairman: U.S. President

**Bill Clinton** 

**Captains: Ken Venturi, Peter Thomson** 



### **International Team**

Peter Thomson (Captain), Australia
Wayne Grady (Captain's Assistant), Australia
Robert Allenby, Australia (CP)
Stuart Appleby, Australia
Michael Campbell, New Zealand
Steve Elkington, Australia (CP)
Ernie Els, South Africa
Carlos Franco, Paraguay
Retief Goosen, South Africa
Shigeki Maruyama, Japan
Greg Norman, Australia
Nick Price, Zimbabwe
Vijay Singh, Fiji
Mike Weir, Canada



# **United States Team**

Ken Venturi (Captain)

Paul Marchand (Captain's Assistant)

Paul Azinger (CP)

Notah Begay III

Stewart Cink

David Duval

Jim Furyk

Tom Lehman

Davis Love III

Phil Mickelson

Loren Roberts (CP)

Hal Sutton

Kirk Triplett

Tiger Woods

(CP) = Captain's Pick

#### **FIRST DAY**

#### Foursomes—United States 5, International 0

Phil Mickelson/Tom Lehman (U.S.) def. Steve Elkington/Greg Norman, 5 and 4 Hal Sutton/Jim Furyk (U.S.) def. Robert Allenby/Stuart Appleby, 1-up Stewart Cink/Kirk Triplett (U.S.) def. Mike Weir/Retief Goosen, 3 and 2 Tiger Woods/Notah Begay III (U.S.) def. Vijay Singh/Ernie Els, 1-up David Duval/Davis Love III (U.S.) def. Nick Price/Carlos Franco, 1-up

#### **SECOND DAY**

### Four-Ball—International 4, United States 1

Michael Campbell/Goosen (Int.) def. Sutton/Paul Azinger, 4 and 3 Weir/Elkington (Int.) def. Lehman/Loren Roberts, 3 and 2 Price/Norman (Int.) def. Furyk/Duval, 6 and 5 Shigeki Maruyama/Franco (Int.) def. Woods/Begay, 3 and 2 Mickelson/Love (U.S.) def. Singh/Els, 2 and 1

**Totals: United States 6, International 4** 

#### Foursomes—United States 4, International 1

Cink/Triplett (U.S.) def. Allenby/Appleby, 2 and 1 Roberts/Azinger (U.S.) def. Franco/Maruyama, 5 and 4 Woods/Begay (U.S.) def. Singh/Els, 6 and 5 Sutton/Lehman (U.S.) def. Campbell/Goosen, 4 and 2 Price/Weir (Int.) def. Mickelson/Duval, 6 and 4

**Totals: United States 10, International 5** 

#### **THIRD DAY**

## Four-Ball—United States 4, International 1

Sutton/Furyk (U.S.) def. Campbell/Norman, 6 and 5 Lehman/Mickelson (U.S.) def. Weir/Elkington, 2 and 1 Love/Duval (U.S.) def. Price/Els, 3 and 2 Triplett/Cink (U.S.) def. Allenby/Franco, 1-up Singh/Goosen (Int.) def. Woods/Begay, 2 and 1

**Totals: United States 14, International 6** 

#### **FOURTH DAY**

### Singles—United States 7½, International 4½

Allenby (Int.) def. Azinger, 2 and 1 Duval (U.S.) def. Price, 2 and 1 Roberts (U.S.) def. Appleby, 3 and 2 Weir (Int.) def. Mickelson, 4 and 3 Love (U.S.) def. Els, 4 and 3 Elkington (Int.) def. Lehman, 1-up Woods (U.S.) def. Singh, 2 and 1

Cink (U.S.) def. Norman, 2 and 1 Franco (Int.) def. Sutton, 6 and 5 Furyk (U.S.) def. Maruyama, 5 and 4

Triplett (U.S.) halved with Campbell

Begay (U.S.) def. Goosen, 1-up

Totals: United States 21½, International 10½

# **INTERNATIONAL TEAM**

Player	Overall W-L-H	Four-Ball W-L-H	Foursomes W-L-H	Singles W-L-H	
Robert Allenby	1-3-0	0-1-0	0-2-0	1-0-0	
Stuart Appleby	0-3-0	0-0-0	0-2-0	0-1-0	
Michael Campbell	1-2-1	1-1-0	0-1-0	0-0-1	
Steve Elkington	2-2-0	1-1-0	0-1-0	1-0-0	
Ernie Els	0-5-0	0-2-0	0-2-0	0-1-0	
Carlos Franco	2-3-0	1-1-0	0-2-0	1-0-0	
Retief Goosen	2-3-0	2-0-0	0-2-0	0-1-0	
Shigeki Maruyama	1-2-0	1-0-0	0-1-0	0-1-0	
Greg Norman	1-3-0	1-1-0	0-1-0	0-1-0	
Nick Price	2-3-0	1-1-0	1-1-0	0-1-0	
Vijay Singh	1-4-0	1-1-0	0-2-0	0-1-0	
Mike Weir	3-2-0	1-1-0	1-1-0	1-0-0	

# U.S. TEAM

Player	Overall W-L-H	Four-Ball W-L-H	Foursomes W-L-H	Singles W-L-H	
Paul Azinger	1-2-0	0-1-0	1-0-0	0-1-0	
Notah Begay III	3-2-0	0-2-0	2-0-0	1-0-0	
Stewart Cink	4-0-0	1-0-0	2-0-0	1-0-0	
David Duval	3-2-0	1-1-0	1-1-0	1-0-0	
Jim Furyk	3-1-0	1-1-0	1-0-0	1-0-0	
Tom Lehman	3-2-0	1-1-0	2-0-0	0-1-0	
Davis Love III	4-0-0	1-0-0	2-0-0	1-0-0	
Phil Mickelson	3-2-0	2-0-0	1-1-0	0-1-0	
Loren Roberts	2-1-0	0-1-0	1-0-0	1-0-0	
Hal Sutton	3-2-0	1-1-0	2-0-0	0-1-0	
Kirk Triplett	3-0-1	1-0-0	2-0-0	0-0-1	
Tiger Woods	3-2-0	0-2-0	2-0-0	1-0-0	

# THE LINKS COURSE AT FANCOURT HOTEL AND COUNTRY CLUB ESTATE

George, Western Cape Province, South Africa Par: 35-37—73 Yards: 6,858

November 20-23, 2003

**Honorary Chairman: South African President** 

Thabo Mbeki

**Captains: Jack Nicklaus, Gary Player** 



#### **International Team**

Gary Player (Captain), South Africa
lan Baker-Finch (Captain's Assistant), Australia
Robert Allenby, Australia
Stuart Appleby, Australia
K.J. Choi, Korea (CP)
Tim Clark, South Africa (CP)
Ernie Els, South Africa
Retief Goosen, South Africa
Stephen Leaney, Australia
Peter Lonard, Australia
Nick Price, Zimbabwe
Adam Scott, Australia
Vijay Singh, Fiji



#### **United States Team**

Mike Weir, Canada

Jack Nicklaus (Captain) Jeff Sluman (Captain's Assistant)

Chris DiMarco

Fred Funk (CP)

Jim Furyk

Jay Haas (CP)

Charles Howell III

Jerry Kelly

Justin Leonard

Davis Love III

Phil Mickelson

Kenny Perry

David Toms

Tiger Woods

(CP) = Captain's Pick

#### **DAY ONE**

## Foursomes—International 3½, United States 2½

Nick Price/Mike Weir (Int.) def. David Toms/Phil Mickelson, 1-up Retief Goosen/Vijay Singh (Int.) def. Chris DiMarco/Jerry Kelly, 3 and 2 Davis Love III/Kenny Perry (U.S.) def. Peter Lonard/Tim Clark, 4 and 2 Ernie Els/Adam Scott (Int.) def. Justin Leonard/Jim Furyk, 1-up Jay Haas/Fred Funk (U.S.) halved with Robert Allenby/Stephen Leaney Tiger Woods/Charles Howell III (U.S.) def. Stuart Appleby/K.J. Choi, 4 and 3

#### **DAY TWO**

#### Four-ball—United States 3, International 2

Allenby/Weir (Int.) def. Mickelson/Toms, 3 and 1 Perry/Love III (U.S.) def. Goosen/Choi, 2 and 1 Furyk/Haas (U.S.) def. Appleby/Scott, 6 and 5 DiMarco/Leonard (U.S.) def. Singh/Price, 1-up Els/Clark (Int.) def. Woods/Howell III, 5 and 3 **Totals: International 5½, United States 5½** 

# Foursomes—United States 4, International 1

Perry/Kelly (U.S.) def. Choi/Lonard, 2 and 1 Funk/Toms (U.S.) def. Allenby/Leaney, 4 and 3 Woods/Howell III (U.S.) def. Clark/Goosen, 1-up Els/Scott (Int.) def. DiMarco/Mickelson, 1-up Furyk/Leonard (U.S.) def. Singh/Weir, 5 and 4

# Totals: United States 9½, International 6½

#### **DAY THREE**

#### Four-ball—International 6, United States 0

Lonard/Leaney (Int.) def. Funk/Mickelson, 2 and 1 Els/Clark (Int.) def. Furyk/Haas, 3 and 2 Scott/Choi (Int.) def. Perry/Kelly, 5 and 4 Singh/Goosen (Int.) def. Woods/Howell, 2 and 1 Weir/Allenby (Int.) def. DiMarco/Leonard, 1-up Price/Appleby (Int.) def Love/Toms, 2 and 1

## Totals: International 121/2, United States 91/2

#### **DAY FOUR**

#### Singles—United States 7½, International 4½

Furyk (U.S.) def. Weir, 3 and 1

Kelly (U.S.) def. Clark, 1-up

Perry (U.S.) def. Price, 1-up

Choi (Int.) def. Leonard, 4 and 2

Howell (U.S.) def. Scott, 5 and 4

Haas (U.S.) def. Leaney, 4 and 3

Goosen (Int.) def. Mickelson, 2 and 1

Lonard (Int.) def. Funk, 4 and 3

DiMarco (U.S.) def. Appleby, 1-up

Singh (Int.) def. Toms, 4 and 3

Woods (U.S.) def. Els, 4 and 3

Love (U.S.) halved with Allenby

## Final Total: International 17, United States 17

Playoff: Woods (U.S.) and Els (Int.) halved three sudden-death holes with pars. The match was called because of darkness and deemed a tie. The teams opted to share The Presidents Cup for the next two years.

# **INTERNATIONAL TEAM**

Player	Overall W-L-H	Four-Ball W-L-H	Foursomes W-L-H	Singles W-L-H	
Robert Allenby	2-1-2	2-0-0	0-1-1	0-0-1	
Stuart Appleby	1-3-0	1-1-0	0-1-0	0-1-0	
K.J. Choi	2-3-0	1-1-0	0-2-0	1-0-0	
Tim Clark	2-3-0	2-0-0	0-2-0	0-1-0	
Ernie Els	4-1-0	2-0-0	2-0-0	0-1-0	
Retief Goosen	3-2-0	1-1-0	1-1-0	1-0-0	
Stephen Leaney	1-2-1	1-0-0	0-1-1	0-1-0	
Peter Lonard	2-2-0	1-0-0	0-2-0	1-0-0	
Nick Price	2-2-0	1-1-0	1-0-0	0-1-0	
Adam Scott	3-2-0	1-1-0	2-0-0	0-1-0	
Vijay Singh	3-2-0	1-1-0	1-1-0	1-0-0	
Mike Weir	3-2-0	2-0-0	1-1-0	0-1-0	

# U.S. TEAM

Player	Overall W-L-H	Four-Ball W-L-H	Foursomes W-L-H	Singles W-L-H	
Chris DiMarco	2-3-0	1-1-0	0-2-0	1-0-0	
Fred Funk	1-2-1	0-1-0	1-0-1	0-1-0	
Jim Furyk	3-2-0	1-1-0	1-1-0	1-0-0	
Jay Haas	2-1-1	1-1-0	0-0-1	1-0-0	
Charles Howell III	3-2-0	0-2-0	2-0-0	1-0-0	
Jerry Kelly	2-2-0	0-1-0	1-1-0	1-0-0	
Justin Leonard	2-3-0	1-1-0	1-1-0	0-1-0	
Davis Love III	2-1-1	1-1-0	1-0-0	0-0-1	
Phil Mickelson	0-5-0	0-2-0	0-2-0	0-1-0	
Kenny Perry	4-1-0	1-1-0	2-0-0	1-0-0	
David Toms	1-4-0	0-2-0	1-1-0	0-1-0	
Tiger Woods	3-2-0	0-2-0	2-0-0	1-0-0	

## ROBERT TRENT JONES GC

Prince William County, Va., USA

Par: 36-36—72 Yards: 7,335

September 22-25, 2005

Honorary Chairman: U.S. President

George W. Bush

**Captains: Jack Nicklaus, Gary Player** 



#### **International Team**

Gary Player (Captain), South Africa lan Baker-Finch (Captain's Assistant), Australia

Stuart Appleby, Australia

Angel Cabrera, Argentina

Michael Campbell, New Zealand

Tim Clark, South Africa

Retief Goosen, South Africa

Mark Hensby, Australia

Trevor Immelman, South Africa (CP)

Peter Lonard, Australia (CP)

Nick O'Hern, Australia

Adam Scott, Australia

Vijay Singh, Fiji

Mike Weir, Canada



#### **United States Team**

Jack Nicklaus (Captain)

Jeff Sluman (Captain's Assistant)

Stewart Cink

Fred Couples (CP)

Chris DiMarco

Fred Funk

Jim Furyk

Justin Leonard (CP)

Davis Love III

Phil Mickelson

Kenny Perry

David Toms

Scott Verplank

Tiger Woods

(CP) = Captain's Pick

#### **DAY ONE**

## Foursomes—International 3½, United States 2½

Adam Scott/Retief Goosen (Int.) def. Tiger Woods/Fred Couples, 4 and 3 Fred Funk/Jim Furyk (U.S.) halved with Vijay Singh/Mark Hensby Phil Mickelson/Chris DiMarco (U.S.) def. Nick O'Hern/Tim Clark, 1-up Justin Leonard/Scott Verplank (U.S.) def. Stuart Appleby/Peter Lonard, 4 and 2 Angel Cabrera/Michael Campbell (Int.) def. Davis Love III/Kenny Perry, 2 and 1 Trevor Immelman/Mike Weir (Int.) def. David Toms/Stewart Cink, 6 and 5

#### **DAY TWO**

## Four-Ball—International 3, United States 3

Mickelson/DiMarco (U.S.) halved with Campbell/Cabrera Scott/Goosen (Int.) def. Couples/Toms, 3 and 1 Leonard/Verplank (U.S.) def. Immelman/Weir, 2 and 1 Funk/Cink (U.S.) halved with Singh/Clark Lonard/O'Hern (Int.) def. Love/Perry, 3 and 2

Woods/Furyk (U.S.) def. Appleby/Hensby, 3 and 2

Totals: International 6½, United States 5½

#### **DAY THREE**

## Foursomes—United States 3, International 2

Leonard/Verplank (U.S.) halved with Goosen/Scott Mickelson/DiMarco (U.S.) def. Cabrera/Campbell, 5 and 3 Woods/Furyk (U.S.) halved with Singh/Appleby Clark/O'Hern (Int.) def. Funk/Toms, 2 and 1 Love/Cink (U.S.) def. Immelman/Weir, 1-up

Totals: International 8½, United States 8½

#### Four-Ball—International 2½, United States 2½

Goosen/Scott (Int.) def. Verplank/Leonard, 5 and 4 Mickelson/DiMarco (U.S.) def. Lonard/O'Hern, 6 and 5 Love/Couples (U.S.) halved with Campbell/Cabrera Hensby/Clark (Int.) def. Perry/Cink, 5 and 3 Woods/Furyk (U.S.) def. Singh/Appleby, 2-up

**Totals: International 11, United States 11** 

## **DAY FOUR**

## Singles—United States 7½, International 4½

Leonard (U.S.) def. Clark, 4 and 3 Toms (U.S.) def. Immelman, 2 and 1 Goosen (Int.) def. Woods, 2 and 1

Perry (U.S.) def. Hensby, 4 and 3

Couples (U.S.) def. Singh, 1-up

Weir (Int.) def. Verplank, 3 and 2

Furyk (U.S.) def. Scott, 3 and 2

Lonard (Int.) def. Cink, 3 and 2

Campbell (Int.) def. Funk, 3 and 2

Love (U.S.) def. O'Hern, 4 and 3

Mickelson (U.S.) halved with Cabrera

DiMarco (U.S.) def. Appleby, 1-up

Totals: United States 18½, International 15½

PRESIDENTS CUP. COM 2017 Presidents Cup Media Guide / 19

# **INTERNATIONAL TEAM**

Player	Overall W-L-H	Four-Ball W-L-H	Foursomes W-L-H	Singles W-L-H	
Stuart Appleby	0-4-1	0-2-0	0-1-1	0-1-0	
Angel Cabrera	1-1-3	0-0-2	1-1-0	0-0-1	
Michael Campbell	2-1-2	0-0-2	1-1-0	1-0-0	
Tim Clark	2-2-1	1-0-1	1-1-0	0-1-0	
Retief Goosen	4-0-1	2-0-0	1-0-1	1-0-0	
Mark Hensby	1-2-1	1-1-0	0-0-1	0-1-0	
Trevor Immelman	1-3-0	0-1-0	1-1-0	0-1-0	
Peter Lonard	2-2-0	1-1-0	0-1-0	1-0-0	
Nick O'Hern	2-3-0	1-1-0	1-1-0	0-1-0	
Adam Scott	3-1-1	2-0-0	1-0-1	0-1-0	
Vijay Singh	0-2-3	0-1-1	0-0-2	0-1-0	
Mike Weir	2-2-0	0-1-0	1-1-0	1-0-0	

# U.S. TEAM

Player	Overall W-L-H	Four-Ball W-L-H	Foursomes W-L-H	Singles W-L-H	
Stewart Cink	1-3-1	0-1-1	1-1-0	0-1-0	
Fred Couples	1-2-1	0-1-1	0-1-0	1-0-0	
Chris DiMarco	4-0-1	1-0-1	2-0-0	1-0-0	
Fred Funk	0-2-2	0-0-1	0-1-1	0-1-0	
Jim Furyk	3-0-2	2-0-0	0-0-2	1-0-0	
Justin Leonard	3-1-1	1-1-0	1-0-1	1-0-0	
Davis Love III	2-2-1	0-1-1	1-1-0	1-0-0	
Phil Mickelson	3-0-2	1-0-1	2-0-0	0-0-1	
Kenny Perry	1-3-0	0-2-0	0-1-0	1-0-0	
David Toms	1-3-0	0-1-0	0-2-0	1-0-0	
Scott Verplank	2-2-1	1-1-0	1-0-1	0-1-0	
Tiger Woods	2-2-1	2-0-0	0-1-1	0-1-0	

## THE ROYAL MONTREAL GC

lle Bizard, Montreal, Quebec, Canada Par: 35-35-70 Yards: 7.171

September 27-30, 2007

**Honorary Chairman: Canadian Prime Minister** 

**Stephen Harper** 

**Captains: Jack Nicklaus, Gary Player** 



#### **International Team**

Gary Player (Captain), South Africa lan Baker-Finch (Captain's Assistant), Australia Stuart Appleby, Australia Angel Cabrera, Argentina K.J. Choi, Korea Ernie Els, South Africa Retief Goosen, South Africa Trevor Immelman, South Africa Nick O'Hern, Australia (CP) Geoff Ogilvy, Australia Rory Sabbatini, South Africa Adam Scott, Australia Vijay Singh, Fiji



#### **United States Team**

Mike Weir, Canada (CP)

Jack Nicklaus (Captain)

Jeff Sluman (Captain's Assistant)

Woody Austin

Stewart Cink

Jim Furyk

Lucas Glover (CP)

Charles Howell III

Zach Johnson

Hunter Mahan (CP)

Phil Mickelson

Steve Stricker

**David Toms** 

Scott Verplank

Tiger Woods

(CP) = Captain's Pick

#### DAY ONF

#### Foursomes—United States 51/2, International 1/2

Hunter Mahan/Steve Stricker (U.S.) def. Geoff Ogilvy/Adam Scott, 3 and 2 Phil Mickelson/Woody Austin (U.S.) halved with Vijay Singh/Mike Weir Stewart Cink/Zach Johnson (U.S.) def. Rory Sabbatini/Trevor Immelman, 1-up David Toms/Jim Furyk (U.S) def. Ernie Els/Angel Cabrera, 1-up Lucas Glover/Scott Verplank (U.S.) def. Stuart Appleby/Retief Goosen, 2-up Tiger Woods/Charles Howell III (U.S.) def. K.J. Choi/Nick O'Hern, 3 and 1

#### **DAY TWO**

#### Four-Ball—International 4½, United States 1½

Cabrera/Goosen (Int.) def. Mickelson/Mahan, 1-up Singh/Appleby (Int.) def. Woods/Furyk, 5 and 4 Els/Weir (Int.) def. Johnson/Howell III, 3 and 1 Stricker/Verplank (U.S.) def. Scott/Choi, 2 and 1 Ogilvy/O'Hern (Int.) def. Cink/Glover, 1-up Austin/Toms (U.S.) halved with Immelman and Sabbatini

**Totals: United States 7, International 5** 

#### **DAY THREE**

#### Foursomes—United States 5, International 0

Stricker/Mahan (U.S.) def. Immelman/Sabbatini, 2-up Mickelson/Austin (U.S.) def. Goosen/Appleby, 5 and 4 Woods/Furyk (U.S.) def. Scott/Els, 4 and 3. Glover/Verplank (U.S.) def. Singh/Weir, 2 and 1 Johnson/Toms (U.S.) def. O'Hern/Ogilvy, 2 and 1

**Totals: United States 12, International 5** 

#### Four-Ball—United States 2½, International 2½

Cink/Furyk (U.S.) def. Cabrera/Choi, 2-up Mickelson/Austin (U.S.) halved with Goosen/Scott Weir/Els (Int.) def. Glover/Howell III, 4 and 2 Appleby/Vijay Singh (Int.) def. Stricker/Mahan, 1-up Woods/Toms (U.S.) def. O'Hern/Ogilvy, 5 and 3

Totals: United States 14½, International 7½

## **DAY FOUR**

## Singles—International 7, United States 5

Verplank (U.S.) def. Sabbatini, 2 and 1 Els (Int.) def. Glover, 2-up Mickelson (U.S.) def. Singh, 5 and 4 Weir (Int.) def. Woods, 1-up Cabrera (Int.) def. Austin, 2 and 1 Scott (Int.) def. Johnson, 2 and 1 Toms (U.S.) def. Immelman, 2-up Cink (U.S.) def. O'Hern, 6 and 4 Ogilvy (Int.) def. Stricker, 1-up

Choi (Int.) def. Mahan, 3 and 2

Howell III (U.S.) def. Appleby, 2 and 1

Goosen (Int.) def. Furyk, 2 and 1

Totals: United States 19½, International 14½

# **INTERNATIONAL TEAM**

Player	Overall W-L-H	Four-Ball W-L-H	Foursomes W-L-H	Singles W-L-H	
Stuart Appleby	2-3-0	2-0-0	0-2-0	0-1-0	
Angel Cabrera	2-2-0	1-1-0	0-1-0	1-0-0	
K.J. Choi	1-3-0	0-2-0	0-1-0	1-0-0	
Ernie Els	3-2-0	2-0-0	0-2-0	1-0-0	
Retief Goosen	2-2-1	1-0-1	0-2-0	1-0-0	
Trevor Immelman	0-3-1	0-0-1	0-2-0	0-1-0	
Nick O'Hern	1-4-0	1-1-0	0-2-0	0-1-0	
Geoff Ogilvy	2-3-0	1-1-0	0-2-0	1-0-0	
Rory Sabbatini	0-3-1	0-0-1	0-2-0	0-1-0	
Adam Scott	1-3-1	0-1-1	0-2-0	1-0-0	
Vijay Singh	2-2-1	2-0-0	0-1-1	0-1-0	
Mike Weir	3-1-1	2-0-0	0-1-1	1-0-0	

# **U.S. TEAM**

	Overall	Four-Ball	Foursomes	Singles	
Player	W-L-H	W-L-H	W-L-H	W-L-H	
Woody Austin	1-1-3	0-0-2	1-0-1	0-1-0	
Stewart Cink	3-1-0	1-1-0	1-0-0	1-0-0	
Jim Furyk	3-2-0	1-1-0	2-0-0	0-1-0	
Lucas Glover	2-3-0	0-2-0	2-0-0	0-1-0	
Charles Howell III	2-2-0	0-2-0	1-0-0	1-0-0	
Zach Johnson	2-2-0	0-1-0	2-0-0	0-1-0	
Hunter Mahan	2-3-0	0-2-0	2-0-0	0-1-0	
Phil Mickelson	2-1-2	0-1-1	1-0-1	1-0-0	
Steve Stricker	3-2-0	1-1-0	2-0-0	0-1-0	
David Toms	4-0-1	1-0-1	2-0-0	1-0-0	
Scott Verplank	4-0-0	1-0-0	2-0-0	1-0-0	
Tiger Woods	3-2-0	1-1-0	2-0-0	0-1-0	

## **TPC HARDING PARK**

San Francisco, Calif., USA

Par: 36-35—71 Yards: 7,137

October 8-11, 2009

Honorary Chairman: U.S. President Barack Obama

**Captains: Fred Couples, Greg Norman** 



#### **International Team**

Greg Norman (Captain), Australia Frank Nobilo (Captain's Assistant), New Zealand Robert Allenby, Australia

Angel Cabrera, Argentina

Tim Clark, South Africa

Ernie Els, South Africa

Retief Goosen, South Africa

Ryo Ishikawa, Japan (CP)

Geoff Ogilvy, Australia

Adam Scott, Australia (CP)

Vijay Singh, Fiji

Camilo Villegas, Colombia

Mike Weir. Canada

Y.E. Yang, Korea



#### **United States Team**

Fred Couples (Captain)

Jay Haas (Captain's Assistant)

Stewart Cink

Jim Furyk

Lucas Glover (CP)

Zach Johnson

Anthony Kim

Justin Leonard

Hunter Mahan (CP)

Phil Mickelson

Sean O'Hair

Kenny Perry

Steve Stricker

Tiger Woods

(CP) = Captain's Pick

# DAY ONE Foursome

## Foursomes—United States 31/2, International 21/2

Anthony Kim/Phil Mickelson (U.S.) def. Mike Weir/Tim Clark, 3 and 2 Adam Scott/Ernie Els (Int.) def. Hunter Mahan/Sean O'Hair, 2 and 1 Vijay Singh/Robert Allenby (Int.) def. Lucas Glover/Stewart Cink, 1-up Kenny Perry/Zach Johnson (U.S.) def. Angel Cabrera/Camilo Villegas, 2-up Tiger Woods/Steve Stricker (U.S.) def. Geoff Ogilvy/Ryo Ishikawa, 6 and 4 Jim Furyk/Justin Leonard (U.S.) halved with Retief Goosen/Y.E. Yang

#### **DAY TWO**

#### Four-Ball—International 3, United States 3

Phil Mickelson/Justin Leonard (U.S.) def. Retief Goosen/Adam Scott, 3 and 2 Ernie Els/Mike Weir (Int.) def. Jim Furyk/Anthony Kim, 2-up Ryo Ishikawa/Y.E. Yang (Int.) def. Kenny Perry/Sean O'Hair, 4 and 3 Vijay Singh/Tim Clark (Int.) def. Lucas Glover/Stewart Cink, 1-up Zach Johnson/Hunter Mahan (U.S.) def. Robert Allenby/Camilo Villegas, 2 and 1 Steve Sticker/Tiger Woods (U.S.) def. Geoff Ogilvy/Angel Cabrera, 5 and 3

### **DAY THREE**

#### Foursomes—United States 3½, International 1½

Phil Mickelson/Sean O'Hair (U.S.) def. Retief Goosen/Camilo Villegas, 5 and 3 Justin Leonard/Jim Furyk (U.S.) def. Ernie Els/Adam Scott, 4 and 2 Stewart Cink/Hunter Mahan (U.S.) halved with Robert Allenby/Vijay Singh Tiger Woods/Steve Stricker (U.S.) def. Mike Weir/Tim Clark, 1-up Y.E. Yang/Ryo Ishikawa (Int.) def. Kenny Perry/Zach Johnson, 3 and 2

# Four-Ball—International 21/2, United States 21/2

Anthony Kim/Jim Furyk (U.S.) def. Angel Cabrera/Adam Scott, 2-up Geoff Ogilvy/Robert Allenby (Int.) def. Stewart Cink/Lucas Glover, 2 and 1 Ernie Els/Mike Weir (Int.) def. Zach Johnson/Justin Leonard, 5 and 3 Tiger Woods/Steve Stricker (U.S.) def. Ryo Ishikawa/Y.E. Yang, 4 and 2 Phil Mickelson/Sean O'Hair (U.S.) halved with Vijay Singh/Tim Clark

#### **DAY FOUR**

# Singles—United States 7, International 5

Hunter Mahan (U.S.) def. Camilo Villegas, 2 and 1 Stewart Cink (U.S.) def. Adam Scott, 4 and 3 Justin Leonard (U.S.) halved with Mike Weir Anthony Kim (U.S.) def. Robert Allenby, 5 and 3 Geoff Ogilvy (Int.) def. Steve Stricker, 2 and 1 Sean O'Hair (U.S.) def. Ernie Els, 6 and 4 Ryo Ishikawa (Int.) def. Kenny Perry, 2 and 1 Tim Clark (Int.) def. Zach Johnson, 4 and 3 Tiger Woods (U.S.) def. Y.E. Yang, 6 and 5 Lucas Glover (U.S.) halved with Vijay Singh Phil Mickelson (U.S.) def. Retief Goosen, 2 and 1 Angel Cabrera (Int.) def. Jim Furyk, 4 and 3

Totals: United States 191/2, International 141/2

PRESIDENTSCUP.COM 2017 Presidents Cup Media Guide / 23

# **INTERNATIONAL TEAM**

Player	Overall W-L-H	Four-Ball W-L-H	Foursomes W-L-H	Singles W-L-H	
Robert Allenby	2-2-1	1-1-0	1-0-1	0-1-0	
Angel Cabrera	1-3-0	0-2-0	0-1-0	1-0-0	
Tim Clark	2-2-1	1-0-1	0-2-0	1-0-0	
Ernie Els	3-2-0	2-0-0	1-1-0	0-1-0	
Retief Goosen	0-3-1	0-1-0	0-1-1	0-1-0	
Ryo Ishikawa	3-2-0	1-1-0	1-1-0	1-0-0	
Geoff Ogilvy	2-2-0	1-1-0	0-1-0	1-0-0	
Adam Scott	1-4-0	0-2-0	1-1-0	0-1-0	
Vijay Singh	2-0-3	1-0-1	1-0-1	0-0-1	
Camilo Villegas	0-4-0	0-1-0	0-2-0	0-1-0	
Mike Weir	2-2-1	2-0-0	0-2-0	0-0-1	
Y.E. Yang	2-2-1	1-1-0	1-0-1	0-1-0	

# U.S. TEAM

Player	Overall W-L-H	Four-Ball W-L-H	Foursomes W-L-H	Singles W-L-H	
Stewart Cink	1-3-1	0-2-0	0-1-1	1-0-0	
Jim Furyk	2-2-1	1-1-0	1-0-1	0-1-0	
Lucas Glover	0-3-1	0-2-0	0-1-0	0-0-1	
Zach Johnson	2-3-0	1-1-0	1-1-0	0-1-0	
Anthony Kim	3-1-0	1-1-0	1-0-0	1-0-0	
Justin Leonard	2-1-2	1-1-0	1-0-1	0-0-1	
Hunter Mahan	2-1-1	1-0-0	0-1-1	1-0-0	
Phil Mickelson	4-0-1	1-0-1	2-0-0	1-0-0	
Sean O'Hair	2-2-1	0-1-1	1-1-0	1-0-0	
Kenny Perry	1-3-0	0-1-0	1-1-0	0-1-0	
Steve Stricker	4-1-0	2-0-0	2-0-0	0-1-0	
Tiger Woods	5-0-0	2-0-0	2-0-0	1-0-0	

(CP) = Captain's Pick

## **ROYAL MELBOURNE GOLF CLUB**

Melbourne, Victoria, Australia

Par: 36-36-72 Yards: 6,981

November 17-20, 2011

**Honorary Chairman: Australian Prime Minister Julia Gillard** 

**Captains: Fred Couples, Greg Norman** 



#### **International Team**

Greg Norman (Captain), Australia Frank Nobilo, (Captain's Assistants), New Zealand Tim Clark (Captain's Assistants), South Africa Robert Allenby, Australia (CP) Aaron Baddeley, Australia (CP) K.J. Choi, Korea Jason Day, Australia Ernie Els, South Africa Retief Goosen, South Africa Ryo Ishikawa, Japan K.T. Kim, Korea

Geoff Ogilvy, Australia Charl Schwartzel, South Africa Adam Scott, Australia Y.E. Yang, Korea



## **United States Team**

Fred Couples (Captain) Jay Haas (Captain's Assistant) John Cook (Captain's Assistant) Jim Furyk Bill Haas (CP)

**Dustin Johnson** 

Matt Kuchar

Hunter Mahan

Phil Mickelson

Webb Simpson

Steve Stricker

**David Toms** 

Nick Watney

**Bubba Watson** 

Tiger Woods (CP)

(CP) = Captain's Pick

#### **DAY ONF**

## Foursomes—United States 4, International 2

Bubba Watson/Webb Simpson (U.S.) def. Ernie Els/Ryo Ishikawa, 4 and 2 Bill Haas/Nick Watney (U.S.) halved with Geoff Ogilvy/Charl Schwartzel Dustin Johnson/Matt Kuchar (U.S.) halved with Aaron Baddeley/Jason Day Phil Mickelson/Jim Furyk (U.S.) def. Retief Goosen/Robert Allenby, 4 and 3 Hunter Mahan/David Toms (U.S.) def. K.T. Kim/Y.E. Yang, 6 and 5 K.J. Choi/Adam Scott (Int.) def. Tiger Woods/Steve Stricker, 7 and 6

#### **DAY TWO**

## Four-ball—United States 3, International 3

Watson/Simpson (U.S.) def. Els/Ishikawa, 3 and 1 Day/Baddeley (International) def. Woods/Johnson, 1 -up Mickelson/Furyk (U.S.) def. Scott/Kim, 2 and 1 Ogilvy/Choi (Int.) def. Haas/Watney, 1-up Stricker/Kuchar (U.S.) def. Yang/Allenby, 4 and 3 Schwartzel/Goosen (Int.) def. Mahan/Toms, 2 and 1 Totals: United States 7, International 5

#### **DAY THREE**

#### Foursomes—United States 4, International 1

Watson/Simpson (U.S.) def. Allenby/Ogilvy, 3 and 2 Els/Ishikawa (Int.) def. Kuchar/Haas, 1-up Mahan/Toms (U.S.) def. Goosen/Schwartzel, 5 and 4 Johnson/Tiger Woods (U.S.) def. Scott/Choi, 3 and 2 Mickelson/Furyk (U.S.) def. Baddeley/Day, 2 and 1 Totals: United States 11, International 6

#### Four-ball—International 3, United States 2

Goosen/Schwartzel (Int.) def. Watson/Simpson, 2 and 1 Kim/Yang (Int.) def. Woods/Johnson, 1-up Ogilvy/Choi (Int.) def. Stricker/Kuchar, 1-up. Mahan/Haas (U.S.) def. Baddeley/Day, 2 and 1 Furyk/Watney (U.S.) def. Scott/Els, 1-up Totals: United States 13. International 9

#### **DAY FOUR**

#### Singles—United States 6, International 6

Kim (Int.) def. Simpson, 1-up Schwartzel (Int.) def. Johnson, 2 and 1 Ishikawa (Int.) def. Watson, 3 and 2 Ogilvy (Int.) def. Haas, 2-up Mahan (U.S.) def. Day, 5 and 3 Watney (U.S.) def. Choi, 3 and 2 Scott (Int.) def. Mickelson, 2 and 1 Goosen (Int.) def. Kuchar, 1-up Furyk (U.S.) def. Els, 4 and 3 Toms (U.S.) def. Allenby, 7 and 5 Woods (U.S.) def. Baddeley, 4 and 3 Stricker (U.S.) def. Yang, 2 and 1

Totals: United States 19, International 15

# **INTERNATIONAL TEAM**

Player	Overall W-L-H	Four-Ball W-L-H	Foursomes W-L-H	Singles W-L-H	
Robert Allenby	0-4-0	0-1-0	0-2-0	0-1-0	
Aaron Baddeley	1-3-1	1-1-0	0-1-1	0-1-0	
K.J. Choi	3-2-0	2-0-0	1-1-0	0-1-0	
Jason Day	1-3-1	1-1-0	0-1-1	0-1-0	
Ernie Els	1-4-0	0-2-0	1-1-0	0-1-0	
Retief Goosen	3-2-0	2-0-0	0-2-0	1-0-0	
Ryo Ishikawa	2-2-0	0-1-0	1-1-0	1-0-0	
K.T. Kim	2-2-0	1-1-0	0-1-0	1-0-0	
Geoff Ogilvy	3-1-1	2-0-0	0-1-1	1-0-0	
Charl Schwartzel	3-1-1	2-0-0	0-1-1	1-0-0	
Adam Scott	2-3-0	0-2-0	1-1-0	1-0-0	
Y.E. Yang	1-3-0	1-1-0	0-1-0	0-1-0	

# **U.S. TEAM**

	Overall	Four-Ball	<b>Foursomes</b>	Singles	
Player	W-L-H	W-L-H	W-L-H	W-L-H	
Jim Furyk	5-0-0	2-0-0	2-0-0	1-0-0	
Bill Haas	1-3-1	1-1-0	0-1-1	0-1-0	
Dustin Johnson	1-3-1	0-2-0	1-0-1	0-1-0	
Matt Kuchar	1-3-1	1-1-0	0-1-1	0-1-0	
Hunter Mahan	4-1-0	1-1-0	2-0-0	1-0-0	
Phil Mickelson	3-1-0	1-0-0	2-0-0	0-1-0	
Webb Simpson	3-2-0	1-1-0	2-0-0	0-1-0	
Steve Stricker	2-2-0	1-1-0	0-1-0	1-0-0	
David Toms	3-1-0	0-1-0	2-0-0	1-0-0	
Nick Watney	2-1-1	1-1-0	0-0-1	1-0-0	
Bubba Watson	3-2-0	1-1-0	2-0-0	0-1-0	
Tiger Woods	2-3-0	0-2-0	1-1-0	1-0-0	

## **MUIRFIELD VILLAGE GOLF CLUB**

**Dublin-Columbus, Ohio, USA** 

Par: 36-36-72 Yards: 7,354

October 1-6, 2013

Honorary Chairman: U.S. President

**Barack Obama** 

**Captains: Fred Couples, Nick Price** 



#### **International Team**

Nick Price (Captain), Zimbabwe Shigeki Maruyama (Captain's Assistant), Japan Mark McNulty (Captain's Assistant), Zimbabwe Tony Johnstone (Captain's Assistant), Zimbabwe Angel Cabrera, Argentina Jason Day, Australia Brendon de Jonge, Zimbabwe (CP) Graham DeLaet, Canada Ernie Els, South Africa Branden Grace, South Africa Marc Leishman, Australia (CP) Hideki Matsuyama, Japan Louis Oosthuizen, South Africa Charl Schwartzel, South Africa Adam Scott, Australia Richard Sterne, South Africa



## **United States Team**

Fred Couples (Captain) Jay Haas (Captain's Assistant) Davis Love III (Captain's Assistant) Keegan Bradley Jason Dufner Bill Haas Zach Johnson Matt Kuchar Phil Mickelson Hunter Mahan Webb Simpson (CP) Brandt Snedeker Jordan Spieth (CP)

(CP) = Captain's Pick

Steve Stricker

Tiger Woods

#### **DAY ONE**

### Thursday Four-Ball – United States 3.5, International 2.5

Jason Day/Graham DeLaet (Int.) def. Hunter Mahan/Brandt Snedeker (U.S.), 1-up Bill Haas/Webb Simpson (U.S.) halved with Adam Scott/Hideki Matsuyama (Int.) Louis Oosthuizen/Charl Schwartzel (Intl.) def. Phil Mickelson/Keegan Bradley (U.S.), 2 and 1 Steve Stricker/Jordan Spieth (U.S.) def. Ernie Els/Brendon de Jonge (Int.), 1-up Matt Kuchar/Tiger Woods (U.S.) def. Angel Cabrera/Marc Leishman (Int.), 5 and 4 Zach Johnson/Jason Dufner (U.S.) def. Branden Grace/Richard Sterne (Int.), 5 and 3

#### **DAY TWO**

### Friday Foursomes – United States 3, International 3

Phil Mickelson/Keegan Bradley (U.S.) def. Jason Day/Graham DeLaet (Int.), 4 and 3 Ernie Els/Brendon de Jonge (Int.) def. Bill Haas/Hunter Mahan (U.S.), 4 and 3 Steve Stricker/Jordan Spieth (U.S.) def. Branden Grace/Richard Sterne (Int.), 2 and 1 Angel Cabrera/Marc Leishman (Intl.) def. Webb Simpson/Brandt Snedeker (U.S.), 2 and 1 Matt Kuchar/Tiger Woods (U.S.) def. Louis Oosthuizen/Charl Schwartzel (Intl.), 4 and 2 Adam Scott/Hideki Matsuyama (Int.) def. Zach Johnson/Jason Dufner (U.S.), 2 and 1 Totals: United States 6.5, International 5.5

# **DAY THREE**

## Saturday Four-Ball – United States 4, International 1

Keegan Bradley/Phil Mickelson (U.S.) def. Ernie Els/Brendon de Jonge (Intl.), 2 and 1 Jason Day/Graham DeLaet (Int.) def. Steve Stricker/Jordan Spieth (U.S.), 2 up Bill Haas/Webb Simpson (U.S.) def. Angel Cabrera/Branden Grace (Int.), 4 and 3 Brandt Snedeker/Hunter Mahan (U.S.) def. Louis Oosthuizen/Charl Schwartzel (Intl.), 2 up Tiger Woods/Matt Kuchar (U.S.) def. Adam Scott/Hideki Matsuyama (Int.), 1 up Totals: United States 10.5, International 6.5

#### **Saturday Foursomes - United States 3.5, International 1.5**

Jason Day/Graham DeLaet (Int.) halved with Keegan Bradley/Phil Mickelson (U.S.) Jason Dufner/Zach Johnson (U.S.) def. Richard Sterne/Marc Leishman (Intl.), 4 and 3 Bill Haas/Steve Stricker (U.S.) def. Adam Scott/Hideki Matsuyama (Int.), 4 and 3 Ernie Els/Brendon de Jonge (Int.) def. Tiger Woods/Matt Kuchar (U.S.), 1-up Webb Simpson/Brandt Snedeker (U.S.) def. Louis Oosthuizen/Charl Schwartzel (Intl) 1-up Totals: United States 14, International 8

#### **DAY FOUR**

#### Sunday Singles Matches – International 7.5, United States 4.5

Match 23 Ernie Els (Int.) def. Steve Stricker (U.S.), 1 up Match 24 Hunter Mahan (U.S.) def. Hideki Matsuyama(Int.), 3 and 2 Match 25 Jason Dufner (U.S.) def. Brendon de Jonge(Int.), 4 and 3 Match 26 Jason Day (Int.) def. Brandt Snedeker (U.S.), 6 and 4 Match 27 Graham DeLaet (Int.) def. Jordan Spieth (U.S.), 1 up Match 28 Adam Scott (Int.) def. Bill Haas (U.S.), 2 and 1 Match 29 Zach Johnson (U.S.) def. Branden Grace (Int.), 4 and 2 Match 30 Marc Leishman (Int.) def. Matt Kuchar (U.S.), 1 up Match 31 Tiger Woods (U.S.) def. Richard Sterne(Int.), 1 up

Match 32 Charl Schwartzel (Int.) def. Keegan Bradley (U.S.), 2 and 1 Match 33 Louis Oosthuizen (Int.) halved with Webb Simpson (U.S.)

Match 34 Angel Cabrera (Int.) def. Phil Mickelson (U.S.), 1 up

(Note: Match times were adjusted due to round four finishing late)

Totals: United States 18.5, International 15.5

# **INTERNATIONAL TEAM**

Player	Overall W-L-H	Four-Ball W-L-H	Foursomes W-L-H	Singles W-L-H	
Angel Cabrera	2-2-0	0-2-0	1-0-0	1-0-0	
Jason Day	3-1-1	2-0-0	0-1-1	1-0-0	
Brendon de Jonge	2-3-0	0-2-0	2-0-0	0-1-0	
Graham DeLaet	3-1-1	2-0-0	0-1-1	1-0-0	
Ernie Els	3-2-0	0-2-0	2-0-0	1-0-0	
Branden Grace	0-4-0	0-2-0	0-1-0	0-1-0	
Marc Leishman	2-2-0	0-1-0	1-1-0	1-0-0	
Hideki Matsuyama	1-3-1	0-1-1	1-1-0	0-1-0	
Louis Oosthuizen	1-3-1	1-1-0	0-2-0	0-0-1	
Charl Schwartzel	2-3-0	1-1-0	0-2-0	1-0-0	
Adam Scott	2-2-1	0-1-1	1-1-0	1-0-0	
Richard Sterne	0-4-0	0-1-0	0-2-0	0-1-0	

# **U.S. TEAM**

	Overall	Four-Ball	<b>Foursomes</b>	Singles	
Player	W-L-H	W-L-H	W-L-H	W-L-H	
Keegan Bradley	2-2-1	1-1-0	1-0-1	0-1-0	
Jason Dufner	3-1-0	1-0-0	1-1-0	1-0-0	
Bill Haas	2-2-1	1-0-1	1-1-0	0-1-0	
Zach Johnson	3-1-0	1-0-0	1-1-0	1-0-0	
Matt Kuchar	3-2-0	2-0-0	1-1-0	0-1-0	
Hunter Mahan	2-2-0	1-1-0	0-1-0	1-0-0	
Phil Mickelson	2-2-1	1-1-0	1-0-1	0-1-0	
Webb Simpson	2-1-2	1-0-1	1-1-0	0-0-1	
Brandt Snedeker	2-3-0	1-1-0	1-1-0	0-1-0	
Jordan Spieth	2-2-0	1-1-0	1-0-0	0-1-0	
Steve Stricker	3-2-0	1-1-0	2-0-0	0-1-0	
Tiger Woods	4-1-0	2-0-0	1-1-0	1-0-0	

JACK NICKLAUS GOLF CLUB KOREA Songdo IBD, Incheon City, Korea Par: 36-36—72 Yards: 7,380 October 8-11, 2015

**Honorary Chairman: President of** 

**Korea Park Guen-hye** 

**Captains: Jay Haas, Nick Price** 



### **International Team**

Nick Price (Captain), Zimbabwe K.J. Choi (Vice-Captain), Korea Tony Johnstone (Captain's Assistant), Zimbabwe Mark McNulty (Captain's Assistant), Zimbabwe Sangmoon Bae, Korea (CP) Steven Bowditch, Australia (CP) Jason Day, Australia Branden Grace, South Africa Thongchai Jaidee, Thailand Anirban Lahiri, India Danny Lee, New Zealand Marc Leishman, Australia Hideki Matsuvama, Japan Louis Oosthuizen, South Africa Charl Schwartzel. South Africa Adam Scott, Australia



## **United States Team**

Jay Haas (Captain) Fred Couples (Captain's Assistant) Davis Love III (Captain's Assistant) Steve Stricker (Captain's Assistant) Jim Furyk (Captain's Assistant) Rickie Fowler

DILLIAGO (CD)

Bill Haas (CP)

J.B. Holmes (Replaced Furyk)

**Dustin Johnson** 

Zach Johnson

Chris Kirk

Matt Kuchar

Phil Mickelson (CP)

Patrick Reed

Jordan Spieth

Jimmy Walker

Bubba Watson

(CP) = Captain's Pick

#### **DAY ONF**

### Thursday Foursomes – United States 4, International 1

Bubba Watson/J.B. Holmes (U.S.) def. Adam Scott/Hideki Matsuyama, 3 and 2 Louis Oosthuizen/Branden Grace (Int.). def. Matt Kuchar/Patrick Reed, 3 and 2 Rickie Fowler/Jimmy Walker (U.S.) def. Anirban Lahiri/Thongchai Jaidee, 5 and 4 Phil Mickelson/Zach Johnson (U.S.) def. Jason Day/Steven Bowditch, 2-up Jordan Spieth/Dustin Johnson (U.S.) def. Danny Lee/Marc Leishman, 4 and 3

#### **DAY TWO**

## Friday Four-Ball - International 3 1/2, United States 1 1/2

Oosthuizen/Grace (Int.) def. Spieth/D. Johnson, 4 and 3 Lee/Sangmoon Bae (Int.) def. Fowler/Walker, 1-up Mickelson/Z. Johnson (U.S.) halved with Scott/Day Holmes/Watson (U.S.) def. Leishman/Bowditch, 2-up Jaidee/Charl Schwartzel (Int.) def. Bill Haas/Chris Kirk, 2 and 1 Totals: United States 5 1/2, International 4 1/2

#### **DAY THREE**

## Saturday Foursomes – United States 2, International 2

Oosthuizen/Grace (Int.) def. Reed/Fowler, 3 and 2 Watson/Homes (U.S.) halved with Scott/Leishman Haas/KKuchar (U.S.) halved with Matsuyama/Bae Spieth/D. Johnson (U.S.) def. Day/Schwartzel, 1-up Totals: United States 7 1/2, International 6 1/2

# Saturday Four-Ball—United States 2, International 2

Matsuyama/Bae (Int.) def. Walker/Kirk, 6 and 5 Mickelson/Z. Johnson (U.S.) def. Scott/Lahiri, 3 and 2 Oosthuizen/Grace (Int.) def. Watson/Holmes, 1-up Spieth/Reed (U.S.) def. Day/Schwartzel, 3 and 2 Totals: United States 9 1/2, International 8 1/2

#### **DAY FOUR**

### Sunday Singles Matches – United States 6, International 6

Reed (U.S.) halved with Oosthuizen Scott (Int.) def. Fowler, 6 and 5 D. Johnson (Int.) def. Lee, 2 and 1 Matsuyama (Int.) def. Holmes, 1-up Watson (U.S.) halved with Jaidee Bowditch (Int.) def. Walker, 2-up Mickelson (U.S.) def. Schwartzel, 5 and 4 Kirk (U.S.) def. Lahiri, 1-up Leishman (Int.) def. Spieth, 1-up Z. Johnson (U.S.) def. Day, 3 and 2 Grace (Int.) def. Kuchar, 2 and 1 Haas (U.S.) def. Bae, 2-up

Totals: United States 15 1/2, International 14 1/2

PRESIDENTSCUP.COM 2017 Presidents Cup Media Guide / 29

# **INTERNATIONAL TEAM**

Player	Overall W-L-H	Four-Ball W-L-H	Foursomes W-L-H	Singles W-L-H	
Sangmoon Bae	2-1-1	2-0-0	0-0-1	0-1-0	
Steven Bowditch	1-2-0	0-1-0	0-1-0	1-0-0	
Jason Day	0-4-1	0-1-1	0-2-0	0-1-0	
Branden Grace	5-0-0	2-0-0	2-0-0	1-0-0	
Thongchai Jaidee	1-1-1	1-0-0	0-1-0	0-0-1	
Anirban Lahiri	0-3-0	0-1-0	0-1-0	0-1-0	
Danny Lee	1-2-0	1-0-0	0-1-0	0-1-0	
Marc Leishman	1-2-1	0-1-0	0-1-1	1-0-0	
Hideki Matsuyama	2-1-1	1-0-0	0-1-1	1-0-0	
Louis Oosthuizen	4-0-1	2-0-0	2-0-0	0-0-1	
Charl Schwartzel	1-3-0	1-1-0	0-1-0	0-1-0	
Adam Scott	1-2-2	0-1-1	0-1-1	1-0-0	

# **U.S. TEAM**

Player	Overall W-L-H	Four-Ball W-L-H	Foursomes W-L-H	Singles W-L-H	
Rickie Fowler	1-3-0	0-1-0	1-1-0	0-1-0	
Bill Haas	1-1-1	0-1-0	0-0-1	1-0-0	
J.B. Holmes	2-2-1	1-1-0	1-0-1	0-1-0	
Dustin Johnson	3-1-0	0-1-0	2-0-0	1-0-0	
Zach Johnson	3-0-1	1-0-1	1-0-0	1-0-0	
Chris Kirk	1-2-0	0-1-0	0-1-0	1-0-0	
Matt Kuchar	0-2-1	0-0-0	0-1-1	0-1-0	
Phil Mickelson	3-0-1	0-0-1	2-0-0	1-0-0	
Patrick Reed	1-2-1	1-0-0	0-2-0	0-0-1	
Jordan Spieth	3-2-0	1-1-0	2-0-0	0-1-0	
Jimmy Walker	1-3-0	0-2-0	1-0-0	0-1-0	
Bubba Watson	2-1-2	1-1-0	1-0-1	0-0-1	

# 2017 Teams

LIBERTY NATIONAL GOLF CLUB Jersey City, New Jersey, USA Par: 36-35—71 Yards: 7,345 September 28 - October 1, 2017 **Honorary Chairman: 45th President of** the United States, Donald J. Trump **Captains: Steve Stricker, Nick Price** 



#### **International Team**

Nick Price (Captain), Zimbabwe Ernie Els, (Captain's Assistant), South Africa Tony Johnstone (Captain's Assistant), Zimbabwe Geoff Ogilvy (Captain's Assistant), Australia Mike Weir (Captain's Assistant), Canada Jason Day, Australia Branden Grace, South Africa Emiliano Grillo, Argentina (CP) Adam Hadwin, Canada Si Woo Kim, Korea Anirban Lahiri, India (CP) Marc Leishman, Australia Hideki Matsuyama, Japan Louis Oosthuizen, South Africa Charl Schwartzel, South Africa Adam Scott, Australia Jhonattan Vegas, Venezuela





## **United States Team**

Steve Stricker (Captain) Fred Couples (Captain's Assistant) Davis Love III (Captain's Assistant) Jim Furyk (Captain's Assistant) Tiger Woods (Captain's Assistant) Daniel Berger Kevin Chappell Rickie Fowler Charley Hoffman (CP) **Dustin Johnson** Kevin Kisner Brooks Koepka Matt Kuchar Phil Mickelson (CP) Patrick Reed Jordan Spieth































(CP) = Captain's Pick

**Justin Thomas** 

PRESIDENTS CUP. COM 2017 Presidents Cup Media Guide / 31

# All-Time Presidents Cup Player Records



Player (Years)	Overall (W-L-H)	Four-ball (W-L-H)	Foursomes (W-L-H)	Singles (W-L-H)
Woody Austin (2007)	1-1-3	0-0-2	1-0-1	0-1-0
Paul Azinger (2000)	1-2-0	0-1-0	1-0-0	0-1-0
Notah Begay III (2000)	3-2-0	0-2-0	2-0-0	1-0-0
Keegan Bradley (2013)	2-2-1	1-1-0	1-0-1	0-1-0
Mark Brooks (1996)	0-3-0	0-1-0	0-1-0	0-1-0
Mark Calcavecchia (1998)	1-1-2	1-1-0	0-0-1	0-0-1
Stewart Cink (2000, 2005, 2007, 2009)	9-7-2	2-4-1	4-2-1	3-1-0
Fred Couples (1994, 1996, 1998, 2005)	9-5-2	4-3-1	2-2-0	3-0-1
Chris DiMarco (2003, 2005)	6-3-1	2-1-1	2-2-0	2-0-0
Jason Dufner (2013)	3-1-0	1-0-0	1-1-0	1-0-0
David Duval (1996, 1998, 2000)	7-6-1	3-2-1	2-3-0	2-1-0
Rickie Fowler (2015)	1-3-0	0-1-0	1-1-0	0-1-0
red Funk (2003, 2005)	1-4-3	0-1-1	1-1-2	0-2-0
Jim Furyk (1998, 2000, 2003, 2005, 2007, 2009, 2011)	20-10-3	8-5-0	7-3-3	5-2-0
lim Gallagher, Jr. (1994)	3-1-1	1-1-0	1-0-1	1-0-0
ucas Glover (2007, 2009)	2-6-1	0-4-0	2-1-0	0-1-1
Bill Haas (2011, 2013, 2015)	4-6-3	2-2-1	1-2-2	1-2-0
lay Haas (1994, 2003)	5-3-1	2-2-0	1-0-2	2-0-0
Scott Hoch (1994, 1996, 1998)	7-4-1	3-2-0	2-2-0	2-0-1
J.B. Holmes (2015)	2-2-1	1-1-0	1-0-1	0-1-0
Charles Howell III (2003, 2007)	5-4-0	0-4-0	3-0-0	2-0-0
John Huston (1994, 1998)	1-7-0	1-3-0	0-2-0	0-2-0
Hale Irwin (1994)	2-1-0	0-0-0	1-1-0	1-0-0
Lee Janzen (1998)	1-1-2	1-0-0	0-1-1	0-0-1
	4-4-1	0-3-0	3-0-1	
Oustin Johnson (2011, 2015)				1-1-0
Zach Johnson (2007, 2009, 2013, 2015)	10-6-1	3-2-1	5-2-0	2-2-0
Jerry Kelly (2003)	2-2-0	0-1-0	1-1-0	1-0-0
Anthony Kim (2009)	3-1-0	1-1-0	1-0-0	1-0-0
Chris Kirk (2015)	1-2-0	0-2-0	0-0-0	1-0-0
Matt Kuchar (2011, 2013, 2015)	4-7-2	3-1-0	1-3-2	0-3-0
Fom Lehman (1994, 1996, 2000)	6-8-1	3-3-0	3-3-0	0-2-1
Justin Leonard (1996, 1998, 2003, 2005, 2009)	8-11-4	3-5-0	4-3-3	1-3-1
Davis Love III (1994, 1996, 1998, 2000, 2003, 2005)	16-8-4	7-4-1	5-3-2	4-1-1
Jeff Maggert (1994)	2-2-0	1-0-0	0-2-0	1-0-0
Hunter Mahan (2007, 2009, 2011, 2013)	10-7-1	3-4-0	4-2-1	3-1-0
Phil Mickelson (1994, 1996, 1998, 2000, 2003, 2005, 2007, 2009, 2011, 2013, 2015)	23-16-12	9-5-6	11-6-3	3-5-3
Sean O'Hair (2009)	2-2-1	0-1-1	1-1-0	1-0-0
Mark O'Meara (1996, 1998)	7-2-0	3-1-0	2-1-0	2-0-0
Corey Pavin (1994, 1996)	3-5-2	2-1-1	1-2-1	0-2-0
Kenny Perry (1996, 2003, 2005, 2009)	8-9-0	3-3-0	3-4-0	2-2-0
Patrick Reed (2015)	1-2-1	1-0-0	0-2-0	0-0-1
oren Roberts (1994, 2000)	4-2-1	0-2-0	3-0-0	1-0-1
Vebb Simpson (2011, 2013)	5-3-2	2-1-1	3-1-0	0-1-1
Brandt Snedeker (2013)	2-3-0	1-1-0	1-1-0	0-1-0
Jordan Spieth (2013, 2015)	5-4-0	2-2-0	3-0-0	0-2-0
Steve Stricker (1996, 2007, 2009, 2011, 2013)	14-10-0	6-4-0	6-3-0	2-3-0
Hal Sutton (2000)	3-2-0	1-1-0	2-0-0	0-1-0
David Toms (2003, 2005, 2007, 2011)	9-8-1	1-4-1	5-3-0	3-1-0
(irk Triplett (2000)	3-0-1	1-0-0	2-0-0	0-1-0
Scott Verplank (2005, 2007)	6-2-1	2-1-0	3-0-1	1-1-0
limmy Walker (2015)	1-3-0	0-2-0	1-0-0	0-1-0
Nick Watney (2011)	2-1-1	1-1-0	0-0-1	1-0-0
Bubba Watson (2011, 2015)	5-3-2	2-2-0	3-0-1	0-1-1
Figer Woods (1998, 2000, 2003, 2005, 2007, 2009, 2011, 2013)	24-15-1	7-9-0	11-4-1	6-2-0

# All-Time Presidents Cup Player Records



Player (Years) Ov Fulton Allem (1994)	rerall (W-L-H) 1-1-1	<b>Four-ball (W-L-H)</b> 1-0-0	Foursomes (W-L-H) 0-2-0	<b>Singles (W-L-H)</b> 0-0-1
Robert Allenby (1994, 1996, 2000, 2003, 2009, 2011)	8-17-3	4-6-0	3-7-2	1-4-1
Stuart Appleby (1998, 2000, 2003, 2005, 2007)	5-14-2	4-3-0	1-6-2	0-5-0
Aaron Baddeley (2011)	1-3-1	1-1-0	0-1-1	0-1-0
Sangmoon Bae (2015)	2-1-1	2-0-0	0-0-1	0-1-0
Steven Bowditch (2015)	1-2-0	0-1-0	0-1-0	1-0-0
Angel Cabrera (2005, 2007, 2009, 2013)	6-8-3	1-5-2	2-3-0	3-0-1
Michael Campbell (2000, 2005)	3-3-3	1-1-2	1-2-0	1-0-1
(.J. Choi (2003, 2007, 2011)	6-8-0	3-3-0	1-4-0	2-1-0
im Clark (2003, 2005, 2009)	6-7-2	4-0-2	1-5-0	1-2-0
Jason Day (2011, 2013, 2015)	4-8-3	3-2-1	0-4-2	1-2-0
Brendon de Jonge (2013)	2-3-0	0-2-0	2-0-0	0-1-0
Graham DeLaet (2013)	3-1-1	2-0-0	0-1-1	1-0-0
Steve Elkington (1994, 1996, 1998)	8-4-3	3-2-1	4-1-1	1-1-1
rnie Els (1996, 1998, 2000, 2003, 2007, 2009, 2011, 2013)		8-7-1	8-7-1	4-4-0
Carlos Franco (1998, 2000)	2-5-1	1-3-0	0-2-0	1-0-1
Pavid Frost (1994, 1996)	3-3-1	0-1-0	2-2-0	1-0-1
Retief Goosen (2000, 2003, 2005, 2007, 2009, 2011)	14-12-3	8-2-1	2-8-2	4-2-0
Branden Grace (2013, 2015)	5-4-0	2-2-0	2-1-0	1-1-0
Mark Hensby (2005)	1-2-1	1-1-0	0-0-1	0-1-0
Bradley Hughes (1994)	1-3-0	1-1-0	0-1-0	0-1-0
revor Immelman (2005, 2007)	1-6-1	0-1-1	1-3-0	0-2-0
lyo Ishikawa (2009, 2011)	5-4-0	1-2-0	2-2-0	2-0-0
hongchai Jaidee (2015)	1-1-1	1-0-0	0-1-0	0-0-1
Yyung-tae Kim (2011)	2-2-0	1-1-0	0-1-0	1-0-0
nirban Lahiri (2015)	0-3-0	0-1-0	0-1-0	0-1-0
itephen Leaney (2003)	1-2-1	1-0-0	0-1-0	0-1-0
Danny Lee (2015)	1-2-0	1-0-0	0-1-0	0-1-0
Marc Leishman (2013, 2015)	3-4-1	0-2-0	1-2-1	2-0-0
Peter Lonard (2003, 2005)	4-4-0	2-1-0	0-3-0	2-0-0
Chigeki Maruyama (1998, 2000)	6-2-0	3-0-0	2-1-0	1-1-0
•	3-4-2	3-0-0 1-1-1	2-1-0 1-2-1	1-1-0
Hideki Matsuyama (2013, 2015)				
Mark McNulty (1994, 1996)	3-4-2	2-1-0	1-1-2	0-2-0
rank Nobilo (1994, 1996, 1998)	5-8-1	0-5-0	4-2-0	1-1-1
Greg Norman (1996, 1998, 2000)	7-6-1	4-2-0	2-2-1	1-2-0
Geoff Ogilvy (2007, 2009, 2011)	7-6-1	4-2-0	0-4-1	3-0-0
lick O'Hern (2005, 2007)	3-7-0	2-2-0	1-3-0	0-2-0
oe Ozaki (1998)	2-1-0	2-0-0	0-0-0	0-1-0
ouis Oosthuizen (2013, 2015)	5-3-2	3-1-0	2-2-0	0-0-2
umbo Ozaki (1996)	1-2-0	1-1-0	0-0-0	0-1-0
traig Parry (1994, 1996, 1998)	6-6-0	1-3-0	2-3-0	3-0-0
lick Price (1994, 1996, 1998, 2000, 2003)	8-11-4	3-5-2	4-2-2	1-4-0
Rory Sabbatini (2007)	0-3-1	0-0-1	0-2-0	0-1-0
harl Schwartzel (2011, 2013, 2015)	6-7-1	4-2-0	0-4-1	2-1-0
dam Scott (2003, 2005, 2007, 2009, 2011, 2013, 2015)	13-17-5	5-6-3	4-8-2	4-3-0
eter Senior (1994, 1996)	3-3-0	0-2-0	2-0-0	1-1-0
ijay Singh (1994, 1996, 1998, 2000, 2003, 2005, 2007, 2009		9-5-2	6-6-4	1-4-3
ichard Sterne (2013)	0-4-0	0-1-0	0-2-0	0-1-0
reg Turner (1998)	2-1-1	0-1-0	2-0-0	0-0-1
sukasa Watanabe (1994)	1-2-0	1-0-0	0-1-0	0-1-0
amilo Villegas (2009)	0-4-0	0-1-0	0-2-0	0-1-0
Mike Weir (2000, 2003, 2005, 2007, 2009)	13-9-2	7-2-0	3-6-1	3-1-1
'.E. Yang (2009, 2011)	3-5-1	2-2-0	1-1-1	0-2-0

PRESIDENTS CUP. COM 2017 Presidents Cup Media Guide / 33

# **All-Time Records**

# Largest margin of victory:

11 points	United States def. International 2000, 21½ - 10½
9 points	International def. United States, 1998, 20½ - 11½

# **Smallest margin of victory:**

1 point United States def. International, 1996,	, 16½ -	15½
---	---------	-----

# Most matches played:

51	Phil Mickelson, U.S. (1994, 1996, 1998, 2000, 2003,
	2005, 2007, 2009, 2011, 2013)
40	Ernie Els, International (1996, 1998, 2000, 2003, 2007,
	2009, 2011, 2013)
40	Vijay Singh, International (1994, 1996, 1998, 2000,
	2003, 2005, 2007, 2009)
40	Tiger Woods, U.S. (1998, 2000, 2003, 2005, 2007, 2009,
	2011, 2013)

#### Most matches won:

24	Tiger Woods, U.S. (24-15-1)
23	Phil Mickelson, U.S. (23-16-12)
20	Ernie Els, International (20-18-2)
20	Jim Furyk, U.S. (20-10-3)
16	Davis Love III, U.S. (16-8-4)
16	Vijay Singh, International (16-15-9)

#### **Most matches lost:**

18	Ernie Els, International (20-18-2)
17	Adam Scott, International (13-17-5)
17	Robert Allenby, International (8-17-3)
16	Phil Mickelson, U.S. (23-16-12)
15	Vijay Singh, International (16-15-9)
15	Tiger Woods, U.S. (24-15-1)
14	Stuart Appleby, International (5-14-2)

### Most matches halved:

	0.100 1.01700.
12	Phil Mickelson, U.S. (23-16-12)
9	Vijay Singh, International (16-15-9)
5	Adam Scott, International (13-17-5)
4	Justin Leonard, U.S. (8-11-4)
4	Davis Love III, U.S. (16-8-4)
4	Nick Price, International (8-11-4)

# Most matches won in one year:

	,
5	Mark O'Meara, U.S. (1996)
5	Shigeki Maruyama, International (1998)
5	Tiger Woods, U.S. (2009)
5	Jim Furyk, U.S. (2011)
5	Branden Grace, International (2015)

## Most matches lost in one year:

5	Ernie Els, International (2000)
5	Phil Mickelson ILS (2003)

# Most matches halved in one year:

3	Angel Cabrera, International (2005)
3	Vijay Singh, International (2009)
3	Woody Austin (2007)
3	Vijay Singh (2009)

# Pla

layers who went undefeated in one year:
Fred Couples (3-0-0), U.S., 1994
Davis Love III (4-0-1), U.S., 1994
David Duval (4-0-0), U.S., 1996
Mark O'Meara (5-0-0), U.S., 1996
Steve Elkington (3-0-2), International, 1998
Shigeki Maruyama (5-0-0), International, 1998
Stewart Cink (4-0-0), U.S., 2000
Davis Love III (4-0-0), U.S., 2000
Kirk Triplett (3-0-1). U.S., 2000
Retief Goosen (4-0-1), International, 2005
Chris DiMarco (4-0-1), U.S., 2005
Jim Furyk (3-0-2), U.S., 2005
Phil Mickelson (3-0-2), U.S., 2005
David Toms (4-0-1), U.S., 2007
Scott Verplank (4-0-0), U.S., 2007
Vijay Singh (2-0-3), International, 2009
Phil Mickelson (4-0-1), U.S., 2009
Tiger Woods (5-0-0), U.S., 2009
Jim Furyk (5-0-0), U.S., 2011

Branden Grace (5-0-0), International, 2015 Louis Oosthuizen (4-0-1), International, 2015 Zach Johnson (3-0-1), U.S., 2015

Phil Mickelson (3-0-1), U.S., 2015

## Most Four-Ball matches played:

20	Phil Mickelson, U.S. (9-5-6)
16	Ernie Els, International (8-7-1)
16	Vijay Singh, International (9-5-2)
16	Tiger Woods, U.S. (7-9-0)
14	Adam Scott, International (5-6-3)
13	Jim Furyk, U.S. (8-5-0)
12	Davis Love III, U.S. (7-4-1)

# Most Four-Ball matches won:

9	Phil Mickelson, U.S. (9-5-6)
9	Vijay Singh, International (9-5-2)
8	Ernie Els, International (8-7-1)
8	Jim Furyk, U.S. (8-5-0)
8	Retief Goosen, International (8-2-1)
7	Davis Love III, U.S. (7-4-1)
7	Mike Weir, International (7-2-0)
7	Tiger Woods, U.S. (7-9-0)

# **All-Time Records**

#### Most Four-Ball matches lost:

9	Tiger Woods, U.S. (7-9-0)
7	Ernie Els, International (8-7-1)
6	Adam Scott, International (5-6-3)
6	Robert Allenby, International (4-6-0)
5	Phil Mickelson, U.S. (9-5-6)
5	Jim Furyk, U.S. (8-5-0)
5	Justin Leonard, U.S. (3-5-0)
5	Vijay Singh, International (9-5-2)
5	Nick Price, International (3-5-2)
5	Angel Cabrera, International (1-5-2)
5	Frank Nobilo, International (0-5-0)

### **Most Foursomes matches played:**

20	Phil Mickelson, U.S. (11-6-3)
16	Ernie Els, International (8-7-1)
16	Vijay Singh, International (6-6-4)
16	Tiger Woods, U.S. (11-4-1)
14	Adam Scott, International (4-8-2)
13	Jim Furyk, U.S. (7-3-3)

#### **Most Foursomes matches won:**

11	Phil Mickelson, U.S. (11-6-3)
11	Tiger Woods, U.S. (11-4-1)
8	Ernie Els, International (8-7-1)
7	Jim Furyk, U.S. (7-3-3)
6	Vijay Singh, International (6-6-4)
6	Steve Stricker, U.S. (6-3-0)

### **Most Foursomes matches lost:**

8	Retief Goosen, International (2-8-2)
8	Adam Scott, International (4-8-2)
7	Robert Allenby, International (3-7-2)
7	Ernie Els, International (8-7-1)
6	Stuart Appleby, International (1-6-2)
6	Phil Mickelson, U.S. (11-6-3)
6	Vijay Singh, International (6-6-4)
6	Mike Weir, International (3-6-1)

#### Most Singles matches played:

เบอเ อแเนเซอ	matches prayeu.
11	Phil Mickelson, U.S. (3-5-3)
8	Tiger Woods, U.S. (6-2-0)
8	Ernie Els, International (4-4-0)
8	Vijay Singh, International (1-4-3)
7	Jim Furyk, U.S. (5-2-0)
7	Adam Scott, International (4-3-0)
6	Retief Goosen, International (4-2-0)
6	Davis Love III, U.S. (4-1-1)
6	Robert Allenby, International (1-4-1)

## Most Singles matches won:

6	Tiger Woods, U.S. (6-2-0)
5	Jim Furyk, U.S. (5-2-0)
4	Ernie Els, International (4-4-0)
4	Retief Goosen, International (4-2-0)
4	Davis Love III, U.S. (4-1-1)
4	Adam Scott, International (4-3-0)

### **Most Singles matches lost:**

	•
5	Stuart Appleby, International (0-5-0)
5	Phil Mickelson, U.S. (3-5-3)
4	Robert Allenby, International (1-4-1)
4	Ernie Els, International (4-4-0)
4	Nick Price, International (1-4-0)
4	Vijay Singh, International (1-4-3)

# Players who clinched the Presidents Cup for their respective teams:

1994

**Fred Couples** (10th Singles Match; defeated Nick Price, 1 up)

Fred Couples (12th Singles Match, defeated Vijay Slngh, 2 and 1) 1998

Nick Price (Second Singles Match, defeated David Duval, 2 and 1)

Davis Love III (Fifth Singles Match, defeated Ernie Els, 4 and 3) 2003

TIE

2005

\* **Chris DiMarco** (12th Singles Match, defeated Stuart Appleby, 1 up)

Stewart Cink (Eighth Singles Match, defeated Nick O'Hern, 6 and 4)

**Tiger Woods** (Ninth Singles Match, defeated Y.E. Yang, 6 and 5)

**Tiger Woods** (11th Singles Match, defeated Aaron Baddeley, 4 and 3)

**Tiger Woods** (Ninth Singles Match, defeated Richard Sterne, 1 up)

Bill Haas (12th Singles Match, defeated Sangmoon Bae, 2 up)

Shortest match:		
12 holes	David Frost (International) def. Kenny Perry (U.S.), 7 and	
	6 (1996 Sunday Singles)	
12 holes	Adam Scott & K.J. Choi (International) def. Tiger	
	Woods & Steve Stricker (U.S.), 7 and 6 (2011 Thursday	
	Foursomes)	
13 holes	15 times	

PRESIDENTS CUP. COM 2017 Presidents Cup Media Guide / 35

<sup>\*</sup>The Presidents Cup was decided by the final match on the 18th hole

# Played with same partner most times:

6	Ernie Els/Adam Scott, International
6	Ernie Els/Vijay Singh, International
6	Retief Goosen/Adam Scott, International
5	Phil Mickelson/Chris DiMarco, U.S.
5	Phil Mickelson/Tom Lehman, U.S.
5	Tiger Woods/Jim Furyk, U.S.
5	Tiger Woods/Charles Howell III, U.S.
5	Tiger Woods/Steve Stricker, U.S.

# Partners to win three or more points in a single Presidents Cup:

4 2009 Tiger Woods/Steve Stricker (USA)	4-0-0
4 2015 Louis Oosthuizen/Branden Grace (INT)	4-0-0
3.5 1998 Steve Elkington/Greg Norman (INT)	3-0-1
3.5 2000 Stewart Cink/Kirk Triplett (U.S.)	3-0-1
3.5 2005 Phil Mickelson/Chris DiMarco (U.S.)	3-0-1
3.5 2005 Adam Scott/Retief Goosen (INT)	3-0-1
3 1996 Mark O'Meara/David Duval (U.S.)	3-0-0
3 2011 Phil Mickelson/Jim Furyk (U.S.)	3-0-0
3 2011 Bubba Watson/Webb Simpson (U.S.)	3-1-0
3 2013 Tiger Woods/Matt Kuchar (U.S.)	3-1-0

# Players who have played in each Presidents Cup:

Phil Mickelson (U.S.)

# **ROUND BY ROUND RECORDS**

# Four-ball records for U.S. and International Teams, combined,

by year:			
Year	U.S.	lnt'l	Differential
1994	6.5	3.5	U.S. +3
1996	6	4	U.S. +2
1998	3.5	6.5	INT +3
2000	5	5	Tied
2003	3	8	INT +5
2005	5.5	5.5	Tied
2007	4	7	INT +3
2009	5.5	5.5	Tied
2011	5	6	INT +1
2013	7.5	3.5	U.S. +4
2015	3.5	5.5	INT +2

# Foursomes records for U.S. and International Teams, combined,

by	year:
	Year

ıy yeai.			
Year	U.S.	Int'l	Differential
1994	5.5	4.5	U.S. +1
1996	4.5	5.5	INT +1
1998	8	2	U.S. +6
2000	9	1	U.S. +8
2003	6.5	4.5	U.S. +2
2005	5.5	5.5	TIED
2007	10.5	.5	U.S. +10
2009	7	4	U.S. +3
2011	8	3	U.S. +5
2013	6.5	4.5	U.S. +2
2015	6	3	U.S. +3

# Sunday Singles records for U.S. and International Teams, by year:

Year	U.S.	Int'l	Differentia
1994	8	4	U.S. +4
1996	6	6	Tied
1998	6	6	Tied
2000	7.5	4.5	U.S. +3
2003	7.5	4.5	U.S. +3
2005	7.5	4.5	U.S. +3
2007	5	7	INT +2
2009	7	5	U.S. +2
2011	6	6	Tied
2013	4.5	7.5	INT +3
2015	6	6	Tied

# Point differentials after Day One, by year:

			, ,
Year	U.S.	Int'l	Differential
1994	7.5	2.5	U.S. +5
1996	7.5	2.5	U.S. +5
1998	3	7	INT +4
2000	5	0	U.S. +5
2003	2.5	3.5	INT +1
2005	2.5	3.5	INT +1
2007	5.5	0.5	U.S. +5
2009	3.5	2.5	U.S. +1
2011	4	2	U.S. +2
2013	3.5	2.5	U.S. +1
2015	4	1	U.S. +3

# Point differentials after Day Two, by year:

U.S.	lnt'l	Differential
12	8	U.S. +4
10.5	9.5	U.S. +1
5.5	14.5	INT +9
10	5	U.S. +5
9.5	6.5	U.S. +3
5.5	6.5	INT +1
7	5	U.S. +2
6.5	5.5	U.S. +1
7	5	U.S. +2
6.5	5.5	U.S. +1
5.5	4.5	U.S. +1
	12 10.5 5.5 10 9.5 5.5 7 6.5 7	12 8 10.5 9.5 5.5 14.5 10 5 9.5 6.5 5.5 6.5 7 5 6.5 5.5 7 5 6.5 5.5

<sup>\*</sup>Format was three days total in 1994, 1996, 1998

# Point differentials heading into Sunday Singles, by year:

Year	U.S.	lnt'l	<b>Differential</b>
1994*	12	8	U.S. +4
1996*	10.5	9.5	U.S. +1
1998*	5.5	14.5	INT +9
2000	14	6	U.S. +8
2003	9.5	12.5	INT +3
2005	11	11	Tied
2007	14.5	7.5	U.S. +7
2009	12.5	9.5	U.S. +3
2011	13	9	U.S. +4
2013	14	8	U.S. +6
2015	9.5	8.5	U.S. +1
*Format was	s three days	total in 1994,	1996, 1998

PRESIDENTS CUP. COM

# **CAPTAINS' PICKS**

Captai	ine' n	irks	hv v	vear.
Gaptai	ilio h	ICK2	uy y	/tai.

1994: International Team, David Graham (Captain), Australia

Fulton Allem, South Africa (1½ points, 1-3-1) Tsukasa Watanabe, Japan (1 point, 1-2-0)

United States Team, Hale Irwin (Captain)

Jay Haas (3 points, 3-2-0) Phil Mickelson (3 points, 2-1-2)

1996: International Team, Peter Thomson (Captain), Australia

Robert Allenby, Australia (2 points, 2-3-0) Peter Senior, Australia (1 point, 1-2-0)

United States Team, Arnold Palmer (Captain)

David Duval (4 points, 4-0-0) Kenny Perry (2 points, 2-2-0)

1998: International Team, Peter Thomson (Captain), Australia

Frank Nobilo, New Zealand (2 points, 2-2-0) Greg Turner, New Zealand (2 ½ points, 2-1-1)

United States Team, Jack Nicklaus (Captain)

Fred Couples (2 ½ points, 2-2-1) John Huston (0 points, 0-4-0)

2000: International Team, Peter Thomson (Captain), Australia

Robert Allenby, Australia (1 point, 1-3-0) Steve Elkington, Australia (2 points, 2-2-0)

United States Team, Ken Venturi (Captain)

Paul Azinger (1 point, 1-2-0) Loren Roberts (2 points, 2-1-0)

2003: International Team, Gary Player (Captain), South Africa

K.J. Choi, Korea (2 points, 2-3-0) Tim Clark, South Africa (2 points, 2-3-0)

United States Team, Jack Nicklaus (Captain)

Fred Funk (1 ½ points, 1-2-1) Jay Haas (2 ½ points, 2-1-1)

2005: International Team, Gary Player (Captain), South Africa

Trevor Immelman, South Africa (1 point, 1-3-0) Peter Lonard, Australia (2 points, 2-2-0)

United States Team, Jack Nicklaus (Captain)

Fred Couples (1 ½ points, 1-2-1) Justin Leonard (3 ½ points, 3-1-1) 2007: International Team, Gary Player (Captain), South Africa

Nick O'Hern, Australia (1 point, 1-4-0) Mike Weir, Canada (3 ½ points, 3-1-1)

United States Team, Jack Nicklaus (Captain)

Lucas Glover (2 points, 2-3-0) Hunter Mahan (2 points, 2-3-0)

2009: International Team, Greg Norman (Captain), Australia

Ryo Ishikawa, Japan (3 points, 3-2-0) Adam Scott, Australia (1 point, 1-4-0)

United States Team, Fred Couples (Captain)

Lucas Glover (½ point, 0-3-1) Hunter Mahan (2 ½ points, 2-1-1)

2011: International Team, Greg Norman (Captain), Australia

Robert Allenby, Australia (0 points, 0-4-0) Aaron Baddeley, Australia (1 ½ points, 1-3-1)

United States Team, Fred Couples (Captain)

Bill Haas (1 ½ points, 1-3-1) Tiger Woods (2 points, 2-3-0)

2013: International Team, Nick Price (Captain), Zimbabwe

Marc Leishman, Australia (2 points, 2-2-0) Brendon de Jonge, Zimbabwe (2 points, 2-3-0)

United States Team, Fred Couples (Captain)

Webb Simpson (3 points, 2-1-2) Jordan Spieth (2 points, 2-2-0)

2015: International Team, Nick Price (Captain), Zimbabwe

Sangmoon Bae, Korea (2 ½ points, 2-1-1) Steven Bowditch, Australia (1 point, 1-2-0)

United States Team, Jay Haas (Captain)

Bill Haas (1 ½ points, 1-1-1) Phil Mickelson (3 ½ points, 3-0-1)

2017: International Team, Nick Price (Captain), Zimbabwe

Emiliano Grillo, Argentina Anirban Lahiri, India

United States Team, Steve Stricker (Captain)

Charley Hoffman Phil Mickelson

# Most points scored by a captain's pick:

4 David Duval (U.S.), 1996, 4-0-0
3 ½ Justin Leonard (U.S.), 2005, 3-1-1
3 ½ Mike Weir (International), 2007, 3-1-1
3 ½ Phil Mickelson (U.S.), 2015, 3-0-1

# Fewest points scored by a captain's pick:

- 0 John Huston (U.S.), 1998, 0-4-0
- 0 Robert Allenby (International), 2011, 0-4-0
- ½ Lucas Glover (U.S.), 2009, 0-3-1
- 1 Tsukasa Watanabe (International), 1994, 1-2-0
- 1 Peter Senior (International), 1996, 1-2-0
- 1 Paul Azinger (U.S.), 2000, 1-2-0
- 1 Trevor Immelman (International), 2005, 1-3-0
- 1 Nick O'Hern (International), 2007, 1-4-0
- 1 Adam Scott (International), 2009, 1-4-0
- 1 Steven Bowditch (International), 2015, 1-2-0

# Most combined points scored by a team's two captain's picks in one year:

- 6 U.S. Team, 1994, Jay Haas (3-2-0), Phil Mickelson (2-1-2)
- 6 U.S. Team, 1996, David Duval (4-0-0), Kenny Perry (2-2-0)
- 5 U.S. Team, 2005, Justin Leonard (3-1-1), Fred Couples (1-2-1)
- 5 U.S. Team, 2013, Webb Simpson (2-1-2), Jordan Spieth (2-2-0)
- 5 U.S. Team, 2015, Phil Mickelson (3-0-1), Bill Haas (1-1-1)

# Fewest combined points scored by a team's two captains picks in one year:

- 1 ½ International Team, 2011, Aaron Baddeley (1-3-1), Robert Allenby (0-4-0)
- 2 ½ International Team, 1994, Fulton Allem (1-3-1), Tsukasa Watanabe (1-2-0)
- 2 ½ U.S. Team, 1998, John Huston (0-4-0), Fred Couples (2-2-1)

# Most combined points scored by teams' four captains' picks in one year:

- 9 1996, U.S., 6 points, David Duval (4-0-0), Kenny Perry (2-2-0); International, 3 points, Robert Allenby (2-3-0), Peter Senior (1-2-0)
- 9 2013, U.S., 5 points, Webb Simpson (2-1-2), Jordan Spieth (2-2-0); International, 4 points, Marc Leishman (2-2-0), Brendon de Jonge (2-3-0)

# Fewest combined points scored by teams' four captains' picks in one year:

- 5 2011, International, 1 ½ points, Robert Allenby (0-4-0), Aaron Baddeley (1-3-1); U.S., 3 ½ points, Bill Haas (1-3-1), Tiger Woods (2-3-0)
- 6 2000, International, 3 points, Robert Allenby (1-3-0), Steve Elkington (2-2-0); U.S., 3 points, Paul Azinger (1-2-0), Loren Roberts (2-1-0)

# Players who were named captain's pick more than once:

3 Phil Mickelson (U.S.), 1994, 2015, 2017

- 3 Robert Allenby (International), 1996, 2000, 2011
- 2 Jay Haas (U.S.), 1994, 2003
- 2 Fred Couples (U.S.), 1998, 2005
- 2 Lucas Glover (U.S.), 2007, 2009
- 2 Hunter Mahan (U.S.), 2007, 2009
- 2 Bill Haas (U.S.), 2011, 2015

# Players who won the weekend before being named a captain's pick:

Ryo Ishikawa, 2009 Fujisakei Classic Bill Haas, 2011 TOUR Championship

# Lowest-ranked players in their respective team standings to be named a captain's pick (eventual record that year):

Phil Mickelson, 30th in U.S. Team standings, 2015 (3-0-1)

Tiger Woods, 29th in U.S. Team standings, 2011 (2-3-0)

Paul Azinger, 24th in U.S. Team standings, 2000 (1-2-0)

Fulton Allem, 22nd in International Team standings, 1994 (1-3-1)

Trevor Immelman, 22nd in International Team standings, 2005 (1-3-0)

Jordan Spieth, 22nd in U.S. Team standings, 2013 (2-2-0)

Tsukasa Watanabe, 20th in International Team standings, 1994 (1-2-0)

Mike Weir, 20th in International Team standings, 2007 (3-1-1) Ryo Ishikawa, 20th in International Team standings, 2009 (3-2-0)

# MISCELLANEOUS RECORDS

# **Total international countries represented:**

14 Argentina, Australia, Canada, Colombia, Fiji, India, Japan, Korea, New Zealand, Paraguay, South Africa, Thailand, Venezuela, Zimbabwe

# Most countries represented by International Team (players only), by year

- 8 2000, 2009, 2017
- 7 1998, 2015
- 6 1994, 1996, 2003, 2005, 2007, 2013
- 4 2011

# Total representation, by country, in the Presidents Cup by International Team members (players only)

Australia, 50

South Africa, 34

Japan, 10

Fiji, 8

Zimbabwe, 8

New Zealand, 7

Korea, 8

Canada, 7

Argentina, 5

Paraguay, 2

Colombia, 1

India, 2

Thailand, 1 Venezuela, 1

# Most first-time Presidents Cup participants, combined teams (not including 1994; captain's picks in bold)

- 11 2013 (INT): Louis Oosthuizen, Hideki Matsuyama, Branden Grace, Graham DeLaet, Richard Sterne, Marc Leishman, Brendon de Jonge; (USA): Brandt Snedeker, Keegan Bradley, Jason Dufner, Jordan Spieth
- 10 2003 (INT): Stephen Leaney, Peter Lonard, Adam Scott, K.J. Choi, Tim Clark; (USA): Chris DiMarco, Charles Howell III, Jerry Kelly, David Toms, Fred Funk
- 10 2011 (USA): Matt Kuchar, Dustin Johnson, Webb Simpson, Nick Watney, Bubba Watson, Bill Haas; (INT): Jason Day, Charl Schwartzel, K.T. Kim, Aaron Baddeley
- 10 2015 (INT): Sangmoon Bae, Steven Bowditch, Thongchai Jaidee, Anirban Lahiri, Danny Lee; (USA): Rickie Fowler, J.B. Holmes, Chris Kirk, Patrick Reed, Jimmy Walker
- 10 2017 (INT): Emiliano Grillo, Adam Hadwin, Si Woo Kim, Jhonattan Vegas; (USA): Daniel Berger, Kevin Chappell, Charley Hoffman, Kevin Kisner, Brooks Koepka, Justin Thomas

# Fewest first-time Presidents Cup participants, combined teams (not including 1994; captain's picks in bold)

- 5 2005 (USA): Scott Verplank; (INT): Angel Cabrera, Mark Hensby, Nick O'Hern, Trevor Immelman
- 5 2009 (USA): Anthony Kim, Sean O'Hair; (INT): Camilo Villegas, Y.E. Yang, Ryo Ishikawa
- 6 2007 (INT): Geoff Ogilvy, Rory Sabbatini; (USA): Woody Austin, Zach Johnson, Lucas Glover, Hunter Mahan

# **Most first-time Presidents Cup participants, per team** (not including 1994)

- 7 2013 (INT): Louis Oosthuizen, Hideki Matsuyama, Branden Grace, Graham DeLaet, Richard Sterne, Marc Leishman, Brendon de Jonge
- 6 1996 (USA): Mark Brooks, Justin Leonard, Mark O'Meara, Steve Stricker, David Duval, Kenny Perry 2011 (USA): Matt Kuchar, Dustin Johnson, Webb Simpson, Nick Watney, Bubba Watson, Bill Haas 2017 (USA): Daniel Berger, Kevin Chappell, Charley Hoffman, Kevin Kisner, Brooks Koepka, Justin Thomas

- 1998 (INT): Stuart Appleby, Carlos Franco, Shigeki Maruyama, Joe Ozaki, Greg Turner 2003 (INT): Stephen Leaney, Peter Lonard, Adam Scott, K.J. Choi, Tim Clark 2015 (INT): Sangmoon Bae, Steven Bowditch, Thongchai Jaidee, Anirban Lahiri, Danny Lee 2000 (USA): Notah Begay III, Stewart Cink, Hal Sutton, Kirk Triplett, Paul Azinger 2003 (USA): Chris DiMarco, Charles Howell III, Jerry Kelly, David Toms, Fred Funk 2015 (USA): Rickie Fowler, J.B. Holmes, Chris Kirk, Patrick Reed, Jimmy Walker
- 2005 (INT): Angel Cabrera, Mark Hensby, Nick O'Hern,
  Trevor Immelman
   2011 (INT): Jason Day, Charl Schwartzel, K.T. Kim,
  Aaron Baddeley
   1998 (USA): Mark Calcavecchia, Jim Furyk, Lee Janzen,
  Tiger Woods
   2007 (USA): Woody Austin, Zach Johnson, Lucas Glover,
  Hunter Mahan
   2013 (USA): Brandt Snedeker, Keegan Bradley, Jason Dufner,
  Jordan Speith
   2017 (INT): Emiliano Grillo, Adam Hadwin, Si Woo Kim,
  Jhonattan Vegas
- 3 1996 (INT): Ernie Els, Greg Norman, Jumbo Ozaki 2000 (INT): Michael Campbell, Retief Goosen, Mike Weir 2009 (INT): Camilo Villegas, Y.E. Yang, Ryo Ishikawa
- 2 2007 (INT): Geoff Ogilvy, Rory Sabbatini 2009 (USA): Anthony Kim, Sean O'Hair
- 1 2005 (USA): Scott Verplank

## **Oldest participants:**

Player	Age	Record
Jay Haas	49/11/21	2-1-1
Jumbo Ozaki	49/7/22	1-2-0
Hale Irwin	49/3/15	2-1-0
Fred Funk	49/3/11	0-2-2
Kenny Perry	49/2/1	1-3-0
Fred Funk	47/5/9	1-2-1
Phil Mickelson	47/3/12	
Nick Price	46/9/26	2-2-0
Vijay Singh	46/7/19	2-0-3
Steve Stricker	46/7/13	3-2-0
Fred Couples	45/11/22	1-2-1
Thongchai Jaidee	45/11/0	1-1-1
Greg Norman	45/8/12	1-3-0
Loren Roberts	45/3/28	2-1-0
	Jay Haas Jumbo Ozaki Hale Irwin Fred Funk Kenny Perry Fred Funk Phil Mickelson Nick Price Vijay Singh Steve Stricker Fred Couples Thongchai Jaidee Greg Norman	Jay Haas       49/11/21         Jumbo Ozaki       49/7/22         Hale Irwin       49/3/15         Fred Funk       49/3/11         Kenny Perry       49/2/1         Fred Funk       47/5/9         Phil Mickelson       47/3/12         Nick Price       46/9/26         Vijay Singh       46/7/19         Steve Stricker       46/7/13         Fred Couples       45/11/22         Thongchai Jaidee       45/11/0         Greg Norman       45/8/12

2015	Phil Mickelson	45/3/22	3-0-1
2005	Kenny Perry	45/1/15	1-3-0

# Youngest participants:

Player	Age	Record
Ryo Ishikawa	18/0/24	3-2-0
Ryo Ishikawa	20/2/3	2-2-0
Jordan Spieth	20/2/29	2-2-0
Hideki Matsuyama	21/7/11	1-3-1
Si Woo Kim	22/3/0	
Jordan Spieth	22/3/1	3-2-0
Tiger Woods	22/11/13	2-3-0
Robert Allenby	23/1/27	1-4-0
Adam Scott	23/4/7	3-2-0
Jason Day	24/0/8	1-3-1
Phil Mickelson	24/2/23	2-1-2
Justin Leonard	24/3/0	1-3-0
Anthony Kim	24/3/22	3-1-0
Charles Howell III	24/5/3	3-2-0
Tiger Woods	24/9/22	3-2-0
David Duval	24/10/6	4-0-0
	Ryo Ishikawa Ryo Ishikawa Jordan Spieth Hideki Matsuyama Si Woo Kim Jordan Spieth Tiger Woods Robert Allenby Adam Scott Jason Day Phil Mickelson Justin Leonard Anthony Kim Charles Howell III Tiger Woods	Ryo Ishikawa       18/0/24         Ryo Ishikawa       20/2/3         Jordan Spieth       20/2/29         Hideki Matsuyama       21/7/11         Si Woo Kim       22/3/0         Jordan Spieth       22/3/1         Tiger Woods       22/11/13         Robert Allenby       23/1/27         Adam Scott       23/4/7         Jason Day       24/0/8         Phil Mickelson       24/2/23         Justin Leonard       24/3/0         Anthony Kim       24/3/22         Charles Howell III       24/5/3         Tiger Woods       24/9/22

# Youngest average age of International Teams:

Year	Average Ag
2017	30.3
2015	30.4
2013	31.3
1994	32.8
2011	32.9
2005	33.6

# Youngest average age of U.S. Teams:

Year	Average Age
2017	31.8
2015	32.8
1996	32.8
1998	33.1
2013	33.6
2000	34.1
2011	34.3

40 / 2017 Presidents Cup Media Guide PRESIDENTS CUP. C O M



PRESIDENTS CUP. COM 2017 Presidents Cup Media Guide / 41

# 2017 Final Eligibility Rankings

# **U.S. TEAM**

Position	Player	Points
1	Dustin Johnson	10,455
2	Jordan Spieth	9,572
3	Justin Thomas	8,581
4	Rickie Fowler	5,325
5	Daniel Berger	5,233
6	Brooks Koepka	5,096
7	Kevin Kisner	5,008
8	Patrick Reed	4,600
9	Matt Kuchar	4,479
10	Kevin Chappell	4,369
11	Charley Hoffman	4,369
12	Brian Harman	3,955
13	Jason Dufner	3,898
14	CanyMoodland	
	Gary Woodland	3,524
15	Phil Mickelson	3,524 <b>3,480</b>
	•	·
15	Phil Mickelson	3,480
<b>15</b> 16	<b>Phil Mickelson</b> Brendan Steele	<b>3,480</b> 3,373
<b>15</b> 16 17	<b>Phil Mickelson</b> Brendan Steele Ryan Moore	<b>3,480</b> 3,373 3,327

Captain's Picks in bold


# **INTERNATIONAL TEAM**

Position	Player	Points
1	Hideki Matsuyama	9.21
2	Jason Day	6.35
3	Adam Scott	4.34
4	Louis Oosthuizen	4.26
5	Marc Leishman	3.89
6	Charl Schwartzel	3.64
7	Branden Grace	3.08
8	Si Woo Kim	3.03
9	Jhonattan Vegas	2.98
10	Adam Hadwin	2.60
11	Emiliano Grillo	2.38
12	Hideto Tanihara	2.37
13	Yuta Ikeda	2.16
14	Hao Tong Li	2.05
15	Byeong Hun An	2.00
16	Anirban Lahiri	1.89
17	Jeunghun Wang	1.81
18	Dylan Frittelli	1.68
19	Sung Kang	1.63
20	Danny Lee	1.60

Captain's Picks in bold

42 / 2017 Presidents Cup Media Guide PRESIDENTS CUP. C O M

# United States Team



Steve Stricker, Captain

Fred Couples, Captain's Assistant

Davis Love III, Captain's Assistant

Jim Furyk, Captain's Assistant

Tiger Woods, Captain's Assistant

**Daniel Berger** 

**Kevin Chappell** 

**Rickie Fowler** 

Charley Hoffman, Captain's Pick

**Dustin Johnson** 

**Kevin Kisner** 

**Brooks Koepka** 

**Matt Kuchar** 

Phil Mickelson, Captain's Pick

**Patrick Reed** 

**Jordan Spieth** 

**Justin Thomas** 



# **STEVE STRICKER**

**United States** 



**HEIGHT:** 6-0 **WEIGHT:** 190

BIRTHDATE: February 23, 1967 BIRTHPLACE: Edgerton, WI RESIDENCE: Madison, WI TURNED PROFESSIONAL: 1990 CAPTAIN, UNITED STATES TEAM

Stricker is a five-time U.S. Team member of the Presidents Cup (1996, 2007, 2009, 2011, 2013) and holds a 14-10-0 record in the event. He also played on the U.S. Ryder Cup Team three times (2008, 2010, 2012). After teaming with 20-year-old Jordan Spieth in the 2013 Presidents Cup — the duo went 2-1 - Stricker stepped in as a captain's assistant for Jay Haas in 2015.

Stricker, who logged five-top 10 finishes in six starts in his first season on the PGA TOUR Champions, is a 12-time PGA TOUR winner, most recently at the 2012 Sentry Tournament of Champions. Stricker won his first TOUR titles in quick succession in 1996 at the Kemper Open and the Western Open. In 2001, he won the World Golf Championships—Dell Technologies Match Play but then had to wait six years for his next title, which came in 2007 at THE NORTHERN TRUST - the first-ever event in the newly launched FedExCup Playoffs. Between the years of 2009 and 2012, he collected eight titles including the John Deere Classic three years in succession (2009, 2010, 2011).

**PGA TOUR VICTORIES (12): 1996** Kemper Open, Motorola Western Open. **2001** Accenture Match Play Championship. **2007** The Barclays. **2009** Crowne Plaza Invitational at Colonial, John Deere Classic, Deutsche Bank Championship. **2010** Northern Trust Open, John Deere Classic. **2011** the Memorial Tournament presented by Nationwide Insurance, John Deere Classic. **2012** Hyundai Tournament of Champions.

INTERNATIONAL VICTORIES (2): 1990 Victoria Open [Can]. 1993 Canadian PGA.

**OTHER VICTORIES: (2): 2009** Shark Shootout [with Jerry Kelly]. **2013** CVS Caremark Charity Classic [with Bo Van Pelt].

44 / 2017 Presidents Cup Media Guide PRESIDENTSCUP.COM



# **FRED COUPLES**

**United States** 



**HEIGHT:** 5-11 **WEIGHT:** 185

BIRTHDATE: October 3, 1959 BIRTHPLACE: Seattle, WA RESIDENCE: La Quinta, California TURNED PROFESSIONAL: 1980

## CAPTAIN'S ASSISTANT, UNITED STATES TEAM

Fred Couples was the victorious captain of the U.S. Team for three editions of the Presidents Cup (2009, 2011, 2013), the only 3-0 captain in event history, and he was a player four times in 1994,1996, 1998 and 2005, during which he compiled a 9-5-2 record. This is his second stint as captain's assistant, after serving for Captain Jay Haas in 2015.

Couples won the Masters Tournament in 1992 with a two-stroke victory over Raymond Floyd and captured THE PLAYERS Championship in 1984 and 1996. He was 1991 and 1992 PGA TOUR Player of the Year and Vardon Trophy winner. With 15 career PGA TOUR titles, 11 Champions Tour titles and two Champions Tour majors, he was inducted into the World Golf Hall of Fame in 2013.

In addition to his Presidents Cup pedigree, Couples competed on the U.S. Ryder Cup Team five times (1989, 1991, 1993, 1995, 1997), won the World Cup of Golf for the United States four times in succession from 1992 to 1995 and the Dunhill Cup at St. Andrews in 1993.

PGA TOUR VICTORIES (15): 1983 Kemper Open. 1984 Tournament Players Championship. 1987 Byron Nelson Golf Classic. 1990 Nissan Los Angeles Open. 1991 Federal Express St. Jude Classic, B.C. Open. 1992 Nissan Los Angeles Open, Nestle Invitational, Masters Tournament. 1993 Honda Classic. 1994 Buick Open. 1996 THE PLAYERS Championship. 1998 Bob Hope Chrysler Classic, Memorial Tournament. 2003 Shell Houston Open.

INTERNATIONAL VICTORIES (5): 1991 Johnnie Walker World Championship. 1994 World Cup [indiv]. 1995 Dubai Desert Classic [Eur], Johnnie Walker Classic [Eur], Johnnie Walker World Championship [Eur].

OTHER VICTORIES: (27): 1983 JC Penney Classic [with Jan Stephenson]. 1990 Franklin Templeton Shark Shootout [with Raymond Floyd], Sazale Classic, RMCC Invitational. 1992 World Cup [with Davis Love III]. 1993 Telus Skins Game, World Cup [with Davis Love III], Dunhill Cup [with John Daly and Payne Stewart]. 1994 Telus Skins Game, Franklin Templeton Shark Shootout [with Brad Faxon], World Cup [with Davis Love III]. 1995 Skins Game, World Cup [with Davis Love III]. 1996 Telus Skins Game, Skins Game. 1998 Telus Skins Game. 1999 Franklin Templeton Shark Shootout [with David Duval], Skins Game, Diners Club Matches [with Mark Calcavecchia]. 2000 Telus Skins Game. 2001 Hyundai Team Matches [with Mark Calcavecchia]. 2003 Skins Game, Tylenol Par-3 Shootout at Treetops Resort. 2004 Skins Game, Tylenol Par-3 Shootout at Treetops Resort. 2006 ING Par-3 Shootout.



# **DAVIS LOVE III**

BIRTHPLACE: Charlotte, NC

RESIDENCE: Sea Island, GA

**TURNED PROFESSIONAL: 1985** 

HEIGHT: 6-3
WEIGHT: 175
BIRTHDATE: April 13, 1964
CAPTAIN'S ASSISTANT,
UNITED STATES TEAM

Davis Love III is a veteran of six Presidents Cups from 1994 to 2005, during which he compiled a 16-8-5 record. He also competed for the U.S. Ryder Cup Team six times and served as U.S. Team captain in 2012 and 2016. Love served as one of Fred Couples' assistants for the 2013 Presidents Cup and returned in 2015 for Jay Haas, making this his third turn as captain's assistant

Love turned professional in 1985 and won his first TOUR title two years later at the RBC Heritage. He was a regular winner throughout the 1990s and won the 1992 PLAYERS Championship and the 1997 PGA Championship at Winged Foot GC. He won a second PLAYERS Championship in 2003 and posted 21 top 10s in the majors throughout his career.

## **United States**



PGA TOUR VICTORIES (21): 1987 MCI Heritage Golf Classic. 1990 The International. 1991 MCI Heritage Golf Classic. 1992 THE PLAYERS Championship, MCI Heritage Golf Classic, KMart Greater Greensboro Open. 1993 Infiniti Tournament of Champions, Las Vegas Invitational. 1995 Freeport-McMoRan Classic. 1996 Buick Invitational. 1997 PGA Championship, Buick Challenge. 1998 MCI Classic. 2001 AT&T Pebble Beach National Pro-Am. 2003 AT&T Pebble Beach National Pro-Am, THE PLAYERS Championship, MCI Heritage, The INTERNATIONAL. 2006 Chrysler Classic of Greensboro. 2008 Children's Miracle Network Classic presented by Wal-Mart. 2015 Wyndham Championship.

INTERNATIONAL VICTORIES (2): 1995 World Cup [indiv]. 1998 Chunichi Crowns [Jpn].

OTHER VICTORIES: (11): 1990 JC Penney Classic [with Beth Daniel]. 1992 World Cup [with Fred Couples]. 1993 World Cup [with Fred Couples]. 1994 World Cup [with Fred Couples]. 1995 World Cup [with Fred Couples], JC Penney Classic [with Beth Daniel]. 1998 Lincoln-Mercury Kapalua International. 2000 CVS Charity Classic [with Justin Leonard], Target World Challenge. 2003 Target World Challenge. 2012 PNC Father/Son Challenge [with Dru].

PRESIDENTSCUP.COM 2017 Presidents Cup Media Guide / 45



# JIM FURYK (FYUR-ik)

**United States** 



HEIGHT: 6-2 WEIGHT: 185

**BIRTHDATE:** May 12, 1970

BIRTHPLACE: West Chester, Pennsylvania RESIDENCE: Ponte Vedra Beach, Florida TURNED PROFESSIONAL: 1992

Furyk will return for a second stint as a captain's assistant after serving Jay Haas and the victorious 2015 U.S. Team following his withdrawal from the competition with a wrist injury. Furyk is a seven-time Presidents Cup participant (1998, 2000, 2003, 2005, 2007, 2009, 2011) with an overall record of 20-10-3, which includes a perfect 5-0-0 performance in 2011, making him one of only five players to accomplish the feat.

The 2010 FedExCup champion has also competed in nine Ryder Cups (1997, 1999, 2002, 2004, 2006, 2008, 2010, 2012, 2014), the second-most appearances by a U.S. competitor behind only Phil Mickelson (11). In 2018, Furyk will take the reins as captain of the U.S. Ryder Cup Team after serving as a vice captain for Davis Love III at the 2016 Ryder Cup.

PGA TOUR VICTORIES (17): 1995 Las Vegas Invitational. 1996 United Airlines Hawaiian Open. 1998 Las Vegas Invitational. 1999 Las Vegas Invitational. 2000 Doral-Ryder Open. 2001 Mercedes Championships. 2002 Memorial Tournament. 2003 U.S. Open Championship, Buick Open. 2005 Cialis Western Open. 2006 Wachovia Championship, Canadian Open. 2007 Canadian Open presented by Franklin Templeton Investments. 2010 Transitions Championship, Verizon Heritage, THE TOUR Championship presented by Coca-Cola. 2015 RBC Heritage.

WEB.COM TOUR VICTORIES (1): 1993 Mississippi Gulf Coast Classic.

INTERNATIONAL VICTORIES (3): 1997 Argentine Open. 2005 Nedbank Challenge [SAf]. 2006 Nedbank Challenge [SAf].

OTHER VICTORIES: (3): 1998 Fred Meyer Challenge [with David Duval]. 2003 PGA Grand Slam of Golf. 2009 Chevron World Challenge.



# **TIGER WOODS**

HEIGHT: 6-1 WEIGHT: 185

BIRTHDATE: December 30, 1975 BIRTHPLACE: Cypress, California RESIDENCE: Jupiter, Florida TURNED PROFESSIONAL: 1996

## CAPTAIN'S ASSISTANT, UNITED STATES TEAM

CAPTAIN'S ASSISTANT,

**UNITED STATES TEAM** 

Tiger Woods, an eight-time U.S. Presidents Cup Team member (1998, 2000, 2003, 2005, 2007, 2009, 2011, 2013), will serve as a captain's assistant for the Presidents Cup for the first time. The 79-time PGA TOUR winner has compiled an impressive Presidents Cup record of 24-15-1 since his first appearance on the 1998 U.S. Team, and he holed the winning putt for the United States at the 2009, 2011 and 2013 events, a Presidents Cup record. He has won more matches than any other player in Presidents Cup history (24), and he is one of five players to go 5-0-0 during a single event (2009).

Woods and Stricker are one of only two teams to win four points when paired together during a single Presidents Cup (2009; Branden Grace and Louis Oosthuizen, 2015, are the other pair).

**United States** 



PGA TOUR VICTORIES (79): 1996 Las Vegas Invitational, Walt Disney World/Oldsmobile Classic. 1997 Mercedes Championships, Masters Tournament, GTE Byron Nelson Golf Classic, Motorola Western Open. 1998 BellSouth Classic. 1999 Buick Invitational, Memorial Tournament, Motorola Western Open, PGA Championship, World Golf Championships-NEC Invitational, National Car Rental Golf Classic/Disney, THE TOUR Championship, World Golf Championships-American Express Championship. 2000 Mercedes Championships, AT&T Pebble Beach National Pro-Am, Bay Hill Invitational, Memorial Tournament, U.S. Open Championship, The Open Championship, PGA Championship, World Golf Championships-NEC Invitational, Bell Canadian Open. **2001**Bay Hill Invitational, THE PLAYERS Championship, Masters Tournament, Memorial Tournament, World Golf Championships-NEC Invitational. **2002**Bay Hill Invitational presented by Cooper Tires, Masters Tournament, U.S. Open Championship, Buick Open, World Golf Championships-American Express Championship. 2003 Buick Invitational, World Golf Championships-Accenture Match Play Championship, Bay Hill Invitational presented by Cooper Tires, 100th Western Open presented by Golf Digest, World Golf Championships-American Express Championship. **2004** World Golf Championships-Accenture Match Play Championship. **2005** Buick Invitational, Ford Championship at Doral, Masters Tournament, The Open Championship, World Golf Championships-NEC Invitational, World Golf Championships-NEC Invitational, World Golf Championships Accenting Express Championships Accenting the Market Championship of Public Publiships Accenting Championships Accenting the Market Championship Accenting Championships Accenting the Market Championship Accenting the Market Championships-American Express Championship. 2006 Buick Invitational, Ford Championship at Doral, The Open Championship, Buick Open, PGA Championship, World Golf Championships-Bridgestone Invitational, Deutsche Bank Championship, World Golf Championships-American Express Championship. 2007 Buick Invitational, World Golf Championships-CA Championship. Wachovia Championship, World Golf Championships Bridgestone Invitational, PGA Championship, BMW Championship, THE TOUR Championship presented by Coca-Cola. 2008 Buick Invitational, World Golf Championships-Accenture Match Play Championship, Arnold Palmer Invitational presented by MasterCard, U.S. Open Championship. 2009 Arnold Palmer Invitational presented by MasterCard, the Memorial Tournament, AT&T National, Buick Open, World Golf Championships-Bridgestone Invitational, BMW Championship. **2012** Arnold Palmer Invitational presented by MasterCard, the Memorial Tournament presented by Nationwide Insurance, AT&T National. **2013** Farmers Insurance Open, World Golf Championships-Cadillac Championship, Arnold Palmer Invitational presented by MasterCard, THE PLAYERS Championship, World Golf Championships-Bridgestone Invitational.

INTERNATIONAL VICTORIES (12): 1997 Asian Honda Classic [Asia], 1998 Johnnie Walker Classic [Asia], 1999 Deutsche Bank Open-TPC of Europe [Eur],, 1999 World Cup [indiv], 2000 Johnnie Walker Classic, 2001 Deutsche Bank-SAP Open TPC of Europe, 2002 Deutsche Bank-SAP Open TPC of Europe, 2004 Dunlop Phoenix [Jpn], 2005 Dunlop Phoenix [Jpn], 2006 Dubai Desert Classic [Eur], 2009 JBWere Australian Masters [Aus]

OTHER VICTORIES: (14): 1998 PGA Grand Slam of Golf, 1999 World Cup [with Mark O'Meara], 1999 PGA Grand Slam of Golf, 2000 EMC World Cup [with David Duval], 2000 PGA Grand Slam of Golf, 2001 Williams World Challenge, 2001 PGA Grand Slam of Golf, 2002 PGA Grand Slam of Golf, 2004 Target World Challenge, 2005 PGA Grand Slam of Golf, 2006 PGA Grand Slam of Golf, 2006 Target World Challenge, 2011 Target World Challenge

46 / 2017 Presidents Cup Media Guide PRESIDENTS CUP. COM



# **DANIEL BERGER**

**United States** 



**HEIGHT:** 6-1 **WEIGHT:** 175

BIRTHDATE: April 7, 1993 BIRTHPLACE: Plantation, Florida RESIDENCE: Jupiter, Florida TURNED PROFESSIONAL: 2013

# PRESIDENTS CUP MATCHES

First Appearance

# DELL TECHNOLOGIES MATCH PLAY (1-5)

**2016 (T61):** G1: lost to Patrick Reed, 1-down; G2: lost to Phil Mickelson, 1-down; G3: lost to Matthew Fitzpatrick, concession

**2017** (**T39**): G1: beat J.B. Holmes, 7 and 5; G2: lost to Phil Mickelson, 5 and 4; G3: lost to Si Woo Kim, 1-down

Tournament	Position	Score	Total Score	Total Par	FedExCup Points
PGA TOUR Regular Season					
CIMB Classic	T51	71-69-71-73	284	-4	7
World Golf Championships-HSBC Champions	T2	66-70-67-69	272	-16	258
*Franklin Templeton Shootout	T9	63-71-65	199	-17	
SBS Tournament of Champions	T14	68-70-70-72	280	-12	55
Sony Open in Hawaii	T45	65-67-69-70	271	-9	10
Farmers Insurance Open	CUT	75-73	148	+4	
Waste Management Phoenix Open	T7	71-66-66-68	271	-13	88
The Honda Classic	CUT	72-71	143	+3	
World Golf Championships-Mexico Championship	T16	70-66-70-72	278	-6	54
Valspar Championship	CUT	70-73	143	+1	
WGC-Dell Technologies Match Play	T39				14
Shell Houston Open	5	70-67-71-67	275	-13	110
Masters Tournament	T27	77-73-72-69	291	+3	33
Zurich Classic of New Orleans	CUT	73-67		-4	
Wells Fargo Championship	T36	71-72-72-72	287	-1	18
THE PLAYERS Championship	T65	69-72-77-78	296	+8	4
FedEx St. Jude Classic	1	70-68-66-66	270	-10	500
U.S. Open	CUT	78-75	153	+9	
Travelers Championship	P2	68-67-66-67	268	-12	300
John Deere Classic	T5	69-67-63-70	269	-15	93
The Open Championship	T27	68-76-70-67	281	+1	29
World Golf Championships-Bridgestone Invitational	T17	71-68-68-70	277	-3	50
PGA Championship	CUT	73-76	149	+7	
FedExCup Playoffs					
THE NORTHERN TRUST	33	69-68-72-72	281	+1	94
Dell Technologies Championship	T61	77-68-70-72	287	+3	18
BMW Championship	T33	68-68-69-71	276	-8	80
TOUR Championship	15	66-70-72-68	276	-4	220
FedExCup Playoffs Points (Rank): 556 (16) * Official Money (Rank): \$4,287,161 ( 13)					
PRESIDENTS CUP SUMMARY					
Years Overall	Fourball		Foursomes		Singles
First Appearance					
RYDER CUP SUMMARY	F	ul all	F		C:I
Years Overall N/A	FOL	ırball	Foursom	es	Singles

PGA TOUR VICTORIES (2): 2016 FedEx St. Jude Classic. 2017 FedEx St. Jude Classic.

PRESIDENTS CUP. COM 2017 Presidents Cup Media Guide / 47



# **KEVIN CHAPPELL**

**United States** 



**HEIGHT:** 6-0 **WEIGHT:** 180

BIRTHDATE: July 8, 1986 BIRTHPLACE: Fresno, California RESIDENCE: Fresno, California TURNED PROFESSIONAL: 2008

# PRESIDENTS CUP MATCHES

First Appearance

# DELL TECHNOLOGIES MATCH PLAY (1-2)

**2017 (T39):** G1: lost to Jon Rahm, 3 and 2; G2: lost to Sergio Garcia, 4 and 3; G3: beat Shane Lowry, 1-up

2017 TOURNAMENT SUMMARY					
			Total	Total	FedExCup
Tournament	Position	Score	Score	Par	Points
PGA TOUR Regular Season					
CIMB Classic	T45	69-73-72-68	282	-6	10
World Golf Championships-HSBC Champions	T35	70-71-72-74	287	-1	22
The RSM Classic	CUT	64-74	138	-4	
*Franklin Templeton Shootout	T4	60-68-64	192	-24	
Farmers Insurance Open	CUT	74-72	146	+2	
Waste Management Phoenix Open	75	71-70-76-75	292	+8	3
AT&T Pebble Beach Pro-Am	T48	73-67-67-77	284	-3	8
Genesis Open	CUT	71-76	147	+5	
World Golf Championships-Mexico Championship	T55	71-77-71-69	288	+4	7
Arnold Palmer Invitational presented by Mastercard	T49	72-74-74-71	291	+3	8
WGC-Dell Technologies Match Play	T39				14
Shell Houston Open	T44	72-71-68-75	286	-2	11
Masters Tournament	T7	71-76-70-68	285	-3	97
Valero Texas Open	1	69-68-71-68	276	-12	500
Zurich Classic of New Orleans	CUT	74-65		-5	
THE PLAYERS Championship	T35	72-72-73-73	290	+2	21
the Memorial Tournament presented by Nationwide	T52	76-69-71-76	292	+4	7
FedEx St. Jude Classic	T4	68-67-68-69	272	-8	104
U.S. Open	T23	74-70-70-71	285	-3	42
Quicken Loans National	CUT	75-74	149	+9	
The Open Championship	CUT	73-75	148	+8	
RBC Canadian Open	T8	65-69-66-71	271	-17	83
World Golf Championships-Bridgestone Invitational	T13	72-67-68-69	276	-4	61
PGA Championship	T33	72-75-69-71	287	+3	20
FedExCup Playoffs					
THE NORTHERN TRUST	T6	68-73-64-70	275	-5	355
Dell Technologies Championship	T35	72-70-69-71	282	-2	76
BMW Championship	T12	69-67-70-67	273	-11	219
TOUR Championship	T28	76-72-72-69	289	+9	121
FedExCup Playoffs Points (Rank): 352 (27) *					
Official Money (Rank): \$3,149,614 (24)					
PRESIDENTS CUP SUMMARY					
Years Overall	For	ırball	Foursom	es	Singles
First Appearance					Jg.30

PRESIDENTS CUP SUMMARY				
Years	Overall	Fourball	Foursomes	Singles
First Appearance				
RYDER CUP SUMMARY				
Years	Overall	Fourball	Foursomes	Singles
N/A				

PGA TOUR VICTORIES (1): 2017 Valero Texas Open.

WEB.COM TOUR VICTORIES (1): 2010 Fresh Express Classic at TPC Stonebrae.

48 / 2017 Presidents Cup Media Guide PRESIDENTSCUP.COM



# **RICKIE FOWLER**

**United States** 



**HEIGHT:** 5-9 **WEIGHT:** 150

BIRTHDATE: December 13, 1988 BIRTHPLACE: Murrieta, California RESIDENCE: Jupiter, Florida TURNED PROFESSIONAL: 2009

Tournament	Position	Score	Total Score	Total Par	FedExCup Points
PGA TOUR Regular Season					
World Golf Championships-HSBC Champions	T6	65-73-68-68	274	-14	96
*ISPS HANDA World Cup of Golf	T2	70-67-69-66	272	-16	
*Hero World Challenge	T3	68-70-68-69	275	-13	
Farmers Insurance Open	CUT	72-75	147	+3	
Waste Management Phoenix Open	T4	67-68-69-65	269	-15	123
The Honda Classic	1	66-66-65-71	268	-12	500
World Golf Championships-Mexico Championship	T16	69-69-73-67	278	-6	54
Arnold Palmer Invitational presented by Mastercard	12	74-72-65-72	283	-5	65
Shell Houston Open	T3	64-71-67-70	272	-16	163
Masters Tournament	T11	73-67-71-76	287	-1	68
Zurich Classic of New Orleans	CUT	71-68		-5	
THE PLAYERS Championship	T60	70-74-72-79	295	+7	5
the Memorial Tournament presented by Nationwide	T2	70-66-72-70	278	-10	245
FedEx St. Jude Classic	CUT	74-70	144	+4	
U.S. Open	T5	65-73-68-72	278	-10	110
Quicken Loans National	T3	70-72-68-65	275	-5	163
The Open Championship	T22	71-71-67-71	280	Е	42
World Golf Championships-Bridgestone Invitational	9	70-71-67-66	274	-6	83
PGA Championship	T5	69-70-73-67	279	-5	115
FedExCup Playoffs					
THE NORTHERN TRUST	T20	68-66-74-70	278	-2	164
Dell Technologies Championship	T13	69-71-66-70	276	-8	221
BMW Championship	T2	65-64-70-67	266	-18	980
TOUR Championship	T26	73-74-70-69	286	+6	133
FedExCup Playoffs Points (Rank): 1,253 (7)	*				
Official Money (Rank): \$6,083,197 (6)					
PRESIDENTS CUP SUMMARY					
Years Overall		ırball	Foursom	es	Singles
2015 1-3-0	(	)-1-0	1-1-0		0-1-0
RYDER CUP SUMMARY					
Years Overall	Fou	ırball	Foursom	es	Singles
2010, 2014, 2016 2-4-5	_	)-1-2	1-2-2		1-1-1

**PGA TOUR VICTORIES (4): 2012** Wells Fargo Championship. **2015** THE PLAYERS Championship, Deutsche Bank Championship. **2017** The Honda Classic.

INTERNATIONAL VICTORIES (3): 2011 Kolon Korea Open [OneAsia], 2015 Aberdeen Asset Management Scottish Open [Eur], 2016 Abu Dhabi HSBC Golf Championshi [Eur]

## PRESIDENTS CUP MATCHES (1-3-0)

Piercy; G3: halved with Byeong-Hun An

## 2015: (1-3-0)

Foursomes: Rickie Fowler/Jimmy Walker (U.S.) def. Anirban Lahiri/ Thongchai Jaidee, 5 and 4

Four-Ball: Lee/Sangmoon Bae (Int.) def. Fowler/Walker, 1-up Foursomes: Oosthuizen/Grace (Int.) def. Reed/Fowler, 3 and 2 Singles: Scott (Int.) def. Fowler, 6 and 5

# DELL TECHNOLOGIES MATCH PLAY (10-6-2) 2011 (T9): R1: def: Peter Hanson, 1-up; R2: def: Phil Mickelson, 6 and 5; R3: lost to Matt Kuchar, 2 and 1 2012 (T33): R1: lost to David Toms, 1-down 2013 (T33): R1: lost to Carl Pettersson, 19 holes 2014 (3): R1: def. lan Poulter, 2 and 1; R2: def. Jimmy Walker, 1-up; R3: def. Sergio Garcia, 1-up; QF: def. Jim Furyk, 1-up; SF: lost to Jason Day, 3 and 2; CONSOLATION: def. Ernie Els, 19 holes 2015 (T9): R1: def. Harris English, 1-up; R2: def. Shane Lowry, 1-up; R3: def. Graeme McDowell, 5 and 4; R4: lost to Louis Oosthuizen, 1-up 2016 (T38): G1: lost to Jason Dufner, 2 and 1; G2: halved with Scott

PRESIDENTS CUP. COM 2017 Presidents Cup Media Guide / 49



# **CHARLEY HOFFMAN**

**United States** 



**HEIGHT:** 6-0 WEIGHT: 200

BIRTHDATE: December 27, 1976 BIRTHPLACE: San Diego, California RESIDENCE: Las Vegas, Nevada **TURNED PROFESSIONAL: 2000** 

2017 TOURNAMENT SUMMARY					
			Total		FedExCup
Tournament	Position	Score	Score	Par	Points
PGA TOUR Regular Season					
Safeway Open	CUT	69-73	142	-2	
Shriners Hospitals for Children Open	CUT	73-74	147	+5	
OHL Classic at Mayakoba	CUT	71-70	141	-1	
*Franklin Templeton Shootout	T3	61-68-61	190	-26	
SBS Tournament of Champions	T17	71-70-71-69	281	-11	49
CareerBuilder Challenge	CUT	70-71-76	217	+1	
Farmers Insurance Open	T54	74-70-68-76	288	Е	5
Waste Management Phoenix Open	T24	72-67-69-67	275	-9	30
AT&T Pebble Beach Pro-Am	CUT	75-70-73	218	+3	
Genesis Open	T4	68-68-70-67	273	-11	109
Valspar Championship	CUT	73-74	147	+5	
Arnold Palmer Invitational presented by Mastercard	T2	68-66-71-73	278	-10	245
Shell Houston Open	T23	71-72-69-71	283	-5	31
Masters Tournament	T22	65-75-72-78	290	+2	42
RBC Heritage	CUT	73-73	146	+4	
Valero Texas Open	T40	71-72-73-74	290	+2	12
Zurich Classic of New Orleans	T5	67-65-69-68		-19	59
THE PLAYERS Championship	T30	74-72-72-71	289	+1	28
AT&T Byron Nelson	T40	72-69-66-72	279	-1	12
DEAN & DELUCA Invitational	T24	72-68-67-72	279	-1	34
the Memorial Tournament presented by Nationwide	T45	72-71-72-75	290	+2	10
U.S. Open	8	70-70-68-71	279	-9	94
Travelers Championship	T3	69-67-68-66	270	-10	163
John Deere Classic	T39	67-68-69-70	274	-10	15
The Open Championship	T20	67-73-72-67	279	-1	50
RBC Canadian Open	P2	68-66-65-68	267	-21	300
World Golf Championships-Bridgestone Invitational	3	68-69-67-66	270	-10	200
PGA Championship	T48	75-71-73-70	289	+5	9
F 15 0 Pl "					
FedExCup Playoffs	T4.7	70 70 70 05	077		100
THE NORTHERN TRUST	T17	72-70-70-65	277	-3	196
Dell Technologies Championship	T47	72-71-73-68	284	E	35
BMW Championship	T27	64-71-67-73	275	-9	115
TOUR Championship	T28	73-73-71-72	289	+9	121
FedExCup Playoffs Points (Rank): 473 (20) *					
Official Money (Rank): \$4,161,007 (16)					
PRESIDENTS CUP SUMMARY					

FRESIDENTS COF SUMMAN				
Years	Overall	Fourball	Foursomes	Singles
First Appearance				•
RYDER CUP SUMMARY				
Years	Overall	Fourball	Foursomes	Singles
N/A				

**PGA TOUR VICTORIES (4): 2007** Bob Hope Chrysler Classic. **2010** Deutsche Bank Championship. **2015** OHL Classic at Mayakoba. **2016** Valero Texas Open.

WEB.COM TOUR VICTORIES (1): 2004 Permian Basin Charity Golf Classic.

## PRESIDENTS CUP MATCHES

First Appearance

# DELL TECHNOLOGIES MATCH PLAY (3-4)

2011 (4): R1: def. Bill Haas, 3 and 2; R2: def. Mark Wilson, 6 and 5; def. Geoff Ogilvy, 6 and 4; QF: def. JB Holmes, 19 holes; SF: lost to Martin Kaymer, 1-down; lost to Matt Kuchar, 2-down
2012 (T17): R1: def. Ben Crane, 3 and 2; R2: lost to Matt Kuchar, 3 and 2 oAdd 2013: (T9): R1: def. Chris Wood, 2 and 1; R2: def. Jim Furyk, 22 holes; R3: lost to Jason Day, 19 holes

2014 (T9): R1: def. Mikko Ilonen, 2 and 1; R2: def. Jonas Blixt, 2-up; R3: lost to Victor Dubuisson, 1-down

2015 (T17): R1: def. Miguel Angel Jimenez, 5 and 4; R2: def. Keegan

Bradley, 4 and 2; R3: lost to Louis Oosthuizen, 19 holes

2016 (T38): G1: lost to Brandt Snedeker, 2 and 1; G2: lost to Charl
Schwartzel, 3 and 2; G3: beat Danny Lee, 4 and 2

50 / 2017 Presidents Cup Media Guide PRESIDENTS CUP. COM



# **DUSTIN JOHNSON**

**United States** 



HEIGHT: 6-4 WEIGHT: 190

**BIRTHDATE:** June 22, 1984 **BIRTHPLACE:** Columbia, South Carolina

**RESIDENCE:** Jupiter, Florida **TURNED PROFESSIONAL:** 2007

_	B :::	•	Total		FedExCup
Tournament	Position	Score	Score	Par	Points
PGA TOUR Regular Season					
World Golf Championships-HSBC Champions	T35	74-74-70-69	287	-1	22
*Hero World Challenge	T3	66-66-72-71	275	-13	
SBS Tournament of Champions	T6	69-70-69-69	277	-15	92
Farmers Insurance Open	CUT	72-74	146	+2	
AT&T Pebble Beach Pro-Am	3	70-69-66-68	273	-14	190
Genesis Open	1	66-66-64-71	267	-17	500
World Golf Championships-Mexico Championship	1	70-66-66-68	270	-14	550
WGC-Dell Technologies Match Play	1				550
Wells Fargo Championship	T2	70-75-67-67	279	-9	245
THE PLAYERS Championship	T12	71-73-74-68	286	-2	66
AT&T Byron Nelson	T13	67-67-71-69	274	-6	55
the Memorial Tournament presented by Nationwide	CUT	78-74	152	+8	
U.S. Open	CUT	75-73	148	+4	
The Open Championship	T54	71-72-64-77	284	+4	6
RBC Canadian Open	T8	67-69-68-67	271	-17	83
World Golf Championships-Bridgestone Invitational	T17	68-75-68-66	277	-3	50
PGA Championship	T13	70-74-73-67	284	E	57
FedExCup Playoffs					
THE NORTHERN TRUST	P1	65-69-67-66	267	-13	2.000
Dell Technologies Championship	T18	66-72-66-73	277	-7	184
BMW Championship	T33	71-72-69-64	276	-8	80
TOUR Championship	T17	68-69-69-72	278	-2	200
FedExCup Playoffs Points (Rank): 1,720 (4) *					
Official Money (Rank): \$8,732,193 (3)					
Tournament Po	sition	Scores	Score	Par	Money
ABU Dhabi HSBC Golf Championship	T2	72-68-64-68	272		\$253,728.09
				Total	\$253.728

PRESIDENTS CUP SUM	MARY			
Years	Overall	Fourball	Foursomes	Singles
2011, 2015	4-4-1	0-3-0	3-0-1	1-1-0
RYDER CUP SUMMARY				
Years	Overall	Fourball	Foursomes	Singles
2012 2010				3-0-0
l 2012. 2016	6-5-0	2-4-0	1-1-0	3-

PGA TOUR VICTORIES (16): 2008 Turning Stone Resort Championship. 2009 AT&T Pebble Beach National Pro-Am. 2010 AT&T Pebble Beach National Pro-Am, BMW Championship. 2011 The Barclays. 2012 FedEx St. Jude Classic. 2013 Hyundai Tournament of Champions. 2014 World Golf Championships-HSBC Champions. 2015 World Golf Championships-Cadillac Championship. 2016 U.S. Open, World Golf Championships-Bridgestone Invitational, BMW Championships. 2017 Genesis Open, World Golf Championships-Mexico Championship, World Golf Championships-Dell Technologies Match Play, THE NORTHERN TRUST.

OTHER VICTORIES: (1): 2010 Shark Shootout [with lan Poulter]

## PRESIDENTS CUP MATCHES (4-4-1)

## 2015 (3-1-0)

Foursomes: Jordan Spieth/Dustin Johnson (U.S.) def. Danny Lee/Marc Leishman, 4 and 3  $\,$ 

Four-Ball: Oosthuizen/Grace (Int.) def. Spieth/D. Johnson, 4 and 3 Foursomes: Spieth/D. Johnson (U.S.) def. Day/Schwartzel, 1-up Singles: D. Johnson (Int.) def. Lee, 2 and 1

## 2011 (1-3-1)

beat Jon Rahm, 1-up

Foursomes: Dustin Johnson/Matt Kuchar (U.S.) halved with Aaron Baddeley/ Jason Day

Four-Ball: Day/Baddeley (International) def. Woods/Johnson, 1-up
Foursomes: Johnson/Tiger Woods (U.S.) def. Scott/Choi, 3 and 2
Four-Ball: Kim/Yang (Int.) def. Woods/Johnson, 1-up

Singles: Schwartzel (Int.) def. Johnson, 2 and 1

DELL TECHNOLOGIES MATCH PLAY (14-9)

**2009 (T33):** R1: lost to Steve Stricker, 2 and 1 **2010 (T33):** R1: lost to Camilo Villegas, 4 and 3

<b>2011 (T33):</b> R1: lost to Mark Wilson, 19 holes
<b>2012 (T33):</b> R1: lost to Dustin Johnson, 20 holes
2013 (T17): R1: def. Ryan Moore, 4 and 2; lost to Bubba Watson, 22 holes
<b>2014 (T5):</b> R1: def. Chris Kirk, 2 and 1; R2: def. Charl Schwartzel, 3 and 2;
R3: def. Harris English, 1-up; QF: lost to Rickie Fowler, 1-down
<b>2015 (T17):</b> R1: def. Matt Jones, 3 and 1; R2: lost to Charl Schwartzel, 20
holes; def. Victor Dubuisson, 2 and 1
2016 (T5): G1: lost to Robert Streb, 3 and 2; G2: beat Kiradech
Aphibarnrat, 5 and 4; G3: beat Jimmy Walker, 2 and 1; R4: beat Patrick
Reed, 3 and 2; QF: lost to Louis Oosthuizen, 2 and 1
2017 (1): G1: beat Webb Simpson, 5 and 3; G2: beat Martin Kaymer, 3 and
2; G3: beat Jimmy Walker, 5 and 3; R4: beat Zach Johnson, 5 and 4; QF:
beat Alex Noren, 3 and 2; SF: beat Hideto Tanihara, 1-up; Championship:

PRESIDENTS CUP. COM 2017 Presidents Cup Media Guide / 51



# **KEVIN KISNER**

**United States** 



**HEIGHT:** 5-10 **WEIGHT:** 165

BIRTHDATE: February 15, 1984 BIRTHPLACE: Aiken, South Carolina **RESIDENCE:** Aiken, South Carolina **TURNED PROFESSIONAL: 2006** 

			Total	Total	FedExCup
Tournament	Position	Score	Score	Par	Points
PGA TOUR Regular Season					
CIMB Classic	T26	68-70-70-70	278	-10	33
World Golf Championships-HSBC Champions	T70	72-80-69-78	299	+11	3
The RSM Classic	CUT	68-72	140	-2	
*Franklin Templeton Shootout	T4	60-68-64	192	-24	
Sony Open in Hawaii	T4	70-67-60-65	262	-18	123
CareerBuilder Challenge	T25	70-69-71-68	278	-10	30
AT&T Pebble Beach Pro-Am	T10	72-67-71-69	279	-8	68
The Honda Classic	T48	69-69-66-77	281	+1	9
World Golf Championships-Mexico Championship	11	72-68-68-68	276	-8	73
Arnold Palmer Invitational presented by Mastercard	T2	70-67-68-73	278	-10	245
WGC-Dell Technologies Match Play	T17				44
Masters Tournament	T43	74-75-74-73	296	+8	14
RBC Heritage	T11	72-64-66-74	276	-8	54
Zurich Classic of New Orleans	P2	70-64-67-60		-27	163
Wells Fargo Championship	CUT	75-72	147	+3	
THE PLAYERS Championship	T56	71-75-73-75	294	+6	6
DEAN & DELUCA Invitational	1	67-67-70-66	270	-10	500
the Memorial Tournament presented by Nationwide	T6	70-69-70-71	280	-8	89
U.S. Open	T58	74-70-76-76	296	+8	6
The Greenbrier Classic	CUT	72-70	142	+2	
John Deere Classic	T44	69-65-70-71	275	-9	10
The Open Championship	T54	70-71-74-69	284	+4	6
World Golf Championships-Bridgestone Invitational	T28	67-73-73-66	279	-1	29
PGA Championship	T7	67-67-72-74	280	-4	97
Wyndham Championship	T42	69-67-68-69	273	-7	11
FedExCup Playoffs					
THE NORTHERN TRUST	T54	69-72-70-75	286	+6	22
Dell Technologies Championship	T53	72-70-73-70	285	+1	26
BMW Championship	T67	71-71-75-70	287	+3	14
TOUR Championship	T3	68-68-64-70	270	-10	650
FedExCup Playoffs Points (Rank): 901 (12) *					
Official Money (Rank): \$4,766,936 (9)					
PRESIDENTS CUP SUMMARY					
Years Overall	Fo	urball	Foursom	es	Singles
First Appearance					
RYDER CUP SUMMARY					
Years Overall	For	urball	Foursom	es	Singles
N/A					

PGA TOUR VICTORIES (2): 2016 The RSM Classic. 2017 DEAN & DELUCA Invitational.

WEB.COM TOUR VICTORIES (2): 2010 Mylan Classic presented by CONSOL Energy. 2013 Chile Classic.

## PRESIDENTS CUP MATCHES

First Appearance

# DELL TECHNOLOGIES MATCH PLAY (3-3)

2016 (T38): G1: beat Soren Kjeldsen, 2 and 1; G2: lost to Rafa Cabrera-Bello, 4 and 3; G3: lost to Hideki Matsuyama, 3 and 2

2017 (T17): G1: lost to Brooks Koepka, 6 and 5; G2: beat Patrick Reed,

1-up; G3: beat Jason Dufner, 2 and 1

52 / 2017 Presidents Cup Media Guide PRESIDENTS CUP. COM



# **BROOKS KOEPKA**

**United States** 



**HEIGHT:** 6-0 **WEIGHT:** 186

BIRTHDATE: May 3, 1990

BIRTHPLACE: West Palm Beach, Florida

**RESIDENCE:** Jupiter, Florida **TURNED PROFESSIONAL: 2012** 

2017 TOURNAMENT SUMMARY					
			Total		FedExCup
Tournament	Position	Score	Score	Par	Points
PGA TOUR Regular Season					
PGA TOUR Regular Season	Position	Scores	Score	Par	Points
World Golf Championships-HSBC Champions	T40	73-70-69-76	288	Е	16
Shriners Hospitals for Children Open	2	62-67-70-67	266	-18	300
*Hero World Challenge	T13	72-68-72-71	283	-5	
Farmers Insurance Open	CUT	73-72	145	+1	
Waste Management Phoenix Open	T42	67-73-71-67	278	-6	12
Genesis Open	CUT	75-72	147	+5	
The Honda Classic	CUT	71-78	149	+9	
World Golf Championships-Mexico Championship	T48	76-69-68-73	286	+2	10
Arnold Palmer Invitational presented by Masterca	rd CUT	78-70	148	+4	
WGC-Dell Technologies Match Play	T9				68
Masters Tournament	T11	74-73-71-69	287	-1	68
Valero Texas Open	2	68-74-70-65	277	-11	300
Zurich Classic of New Orleans	T5	69-65-73-62		-19	59
THE PLAYERS Championship	T16	74-69-71-73	287	-1	54
AT&T Byron Nelson	T50	67-69-70-74	280	Е	8
the Memorial Tournament presented by Nationwi	de T31	69-73-71-74	287	-1	24
FedEx St. Jude Classic	T37	69-66-71-73	279	-1	15
U.S. Open	1	67-70-68-67	272	-16	600
The Open Championship	T6	65-72-68-71	276	-4	95
World Golf Championships-Bridgestone Invitational	al T17	71-69-67-70	277	-3	50
PGA Championship	T13	68-73-74-69	284	E	57
FedExCup Playoffs					
THE NORTHERN TRUST	T49	72-68-73-72	285	+5	32
Dell Technologies Championship	T18	74-67-68-68	277	-7	184
BMW Championship	T12	71-70-69-63	273	-11	219
TOUR Championship	6	66-69-68-69	272	-8	400
FedExCup Playoffs Points (Rank): 1,040 (10) *					
Official Money (Rank): \$5,612,397 (8)					
PRESIDENTS CUP SUMMARY					
Years Overall	Fo	Fourball Foursomes		es	Singles
First Appearance					
RYDER CUP SUMMARY					
Years Overall	Fou	ırball	Foursom	es	Singles
2016 3-1-0	1-0	-0	1-1-0		1-0-0

PGA TOUR VICTORIES (2): 2015 Waste Management Phoenix Open. 2017 U.S. Open.

INTERNATIONAL VICTORIES (6): 2012 Challenge de Catalunya [EurChall], 2013 Montecchia Golf Open [EurChall], 2013 Fred Olesen Challenge de Espana [EurChall], 2013 Scottish Hydro Challenge [EurChall], 2014 Turkish Airlines Open [Eur], 2016 Dunlop Phoenix [Jap].

# PRESIDENTS CUP MATCHES

First Appearance

# DELL TECHNOLOGIES MATCH PLAY (8-4)

2015 (T17): G1: beat Russell Henley, 1-up; G2: beat Marc Warren, 20

2015 (117): G1: beat Russell Henley, 1-up; G2: beat Marc Warren, 20 holes; G3: lost to J.B. Holmes, 2 and 1
2016 (15): G1: beat Billy Horschel, 3 and 2; G2: beat Jaco Van Zyl, 5 and 4; G3: lost to Danny Willett, 4 and 3; R4: beat Matt Kuchar, 1-up; QF: lost to Jason Day, 3 and 2
2017 (13): G1: beat Kevin Kisner, 6 and 5; G2: beat Jason Dufner, 6 and 5; G3: beat Patrick Reed, 1-up; R4: lost to Alex Noren, 2 and 1

PRESIDENTSCUP.COM 2017 Presidents Cup Media Guide / 53



# **MATT KUCHAR**

**United States** 



**HEIGHT:** 6-4 **WEIGHT:** 195

BIRTHDATE: June 21, 1978 BIRTHPLACE: Winter Park, Florida RESIDENCE: Sea Island, Georgia TURNED PROFESSIONAL: 2000

Tournament	Position	Score	Total Score	Total Par	l FedExCup Points
PGA TOUR Regular Season					
Safeway Open	CUT	70-72	142	-2	
World Golf Championships-HSBC Champions	T21	73-66-68-76	283	-5	48
The RSM Classic	CUT	70-72	142	Ē	
*Hero World Challenge	T3	67-67-71-70	275	-13	
*Franklin Templeton Shootout	T1	57-66-65	188	-28	
Waste Management Phoenix Open	T9	64-69-69-70	272	-12	75
AT&T Pebble Beach Pro-Am	CUT	74-69-74	217	+2	,,,
Genesis Open	T22	69-68-73-68	278	-6	37
World Golf Championships-Mexico Championship	T20	68-71-67-73	279	-5	49
Valspar Championship	T22	69-69-73-70	281	-3	37
WGC-Dell Technologies Match Play	T30	03 03 73 70	201		26
Shell Houston Open	CUT	73-77	150	+6	
Masters Tournament	T4	72-73-71-67	283	-5	135
RBC Heritage	T11	68-71-73-64	276	-8	54
Valero Texas Open	T40	73-71-75-71	290	+2	12
THE PLAYERS Championship	82	73-71-81	225	+9	2
AT&T Byron Nelson	T9	66-71-67-69	273	-7	73
DEAN & DELUCA Invitational	T12	70-72-68-67	277	-3	57
the Memorial Tournament presented by Nationwide		69-70-67-73	279	-5 -9	123
U.S. Open	T16	74-71-70-68	283	-5 -5	55
C.S. Open The Open Championship	2	65-71-66-69	271	-9	330
RBC Canadian Open	T32	71-68-70-69	278	-10	20
World Golf Championships-Bridgestone Invitational	T17	71-00-70-09	277	-10	
PGA Championship	T9	71-72-00-00	283	-3 -1	si
rua championship	19	/1-/4-/0-00	203	-1	00
FedExCup Playoffs					
THE NORTHERN TRUST	T10	71-64-68-73	276	-4	249
Dell Technologies Championship	T56	72-70-71-73	286	+2	22
BMW Championship	T5	67-68-67-67	269	-15	420
TOUR Championship	T10	69-71-67-67	274	-6	280
FedExCup Playoffs Points (Rank): 648 (14) *					
Official Money (Rank): \$4,282,488 (14)					
	sition	Scores	Score	Par	Money
Aberdeen Asset Management Scottish Open	T4	68-70-73-69	280		\$223,236.29
·				Total	\$223,23

Aberdeen Asset Management Scottish Open		T4	68-70-73-69	280	\$223,236.29
				To	tal \$223,236
PRESIDENTS CUP SUMMARY					
Years	Overall	Fou	ırball	Foursomes	Singles
2011, 2013, 2015	4-7-2		3-1-0	1-3-1	0-3-0
RYDER CUP SUMMARY					
Years	Overall	For	ırball	Foursomes	Singles
2010, 2012, 2014, 2016	6-7-2	,	3-2-2	2-2-0	1-3-0

**PGA TOUR VICTORIES (7): 2002** The Honda Classic. **2009** Turning Stone Resort Championship. **2010** The Barclays. **2012** THE PLAYERS Championship. **2013** World Golf Championships-Accenture Match Play Championship, the Memorial Tournament presented by Nationwide Insurance. **2014** RBC Heritage.

WEB.COM TOUR VICTORIES (1): 2006 Henrico County Open Pres'd by Saxon Capital, Inc...

INTERNATIONAL VICTORIES (2): 2011 OMEGA Mission Hills World Cup [with Gary Woodland], 2015 Fiji International [OneAsia]

**OTHER VICTORIES: (3): 2011** CVS Caremark Charity Classic [with Zach Johnson], **2013** Franklin Templeton Shootout [with Harris English], **2017** Franklin Templeton Shootout [with Harris English]

## PRESIDENTS CUP MATCHES (4-7-2)

### 2015 (0-2-1)

Foursomes: Louis Oosthuizen/Branden Grace (Int.). def. Matt Kuchar/Patrick Reed, 3 and 2

Foursomes: Haas/Kuchar (U.S.) halved with Matsuyama/Bae

Singles: Grace (Int.) def. Kuchar, 2 and 1

## 2013 (3-2-0)

Four-Ball: Matt Kuchar/Tiger Woods (U.S.) def. Angel Cabrera/Marc Leishman (Int.), 5 and 4

Foursomes: Matt Kuchar/Tiger Woods (U.S.) def. Louis Oosthuizen/Charl Schwartzel (Intl.), 4 and 2

Four-Ball: Tiger Woods/Matt Kuchar (U.S.) def. Adam Scott/Hideki Matsuyama (Int.), 1 up

Foursomes: Ernie Els/Brendon de Jonge (Int.) def. Tiger Woods/Matt Kuchar (U.S.), 1-up

Singles: Marc Leishman (Int.) def. Matt Kuchar (U.S.), 1 up

## 2011 (1-3-1)

Foursomes: Dustin Johnson/Matt Kuchar (U.S.) halved with Aaron Baddeley/Jason Day

Four-ball: Steve Stricker/Matt Kuchar (U.S.) def. Y.E. Yang/Robert Allenby, 4 and 3  $\,$ 

Foursomes: Ernie Els/Ryo Ishikawa (International) def. Matt Kuchar/Bill Haas, 1-up

Four-ball: Geoff Ogilvy/K.J. Choi (International) def. Steve Stricker/Matt Kuchar, 1-up.

Singles: Retief Goosen (International) def. Matt Kuchar, 1-up

## DELL TECHNOLOGIES MATCH PLAY (21-8-2)

2010 (T17) R1: def. Anthony Kim, 3 and 2; R2: lost to Jeev Milkha Singh, 1-down

2011 (3) R1: : def. Anders Hansen, 22 holes; R2: def. Bo Van Pelt, 3 and 2; R3: def. Rickie Fowler, 2 and 1; OF: def. Y.E. Yang, 2 and 1; SF: lost to Luke Donald, 6 and 5; CONSOLATION: def. Bubba Watson, 2 and 1
2012 (T5): R1: def. Jonathan Byrd, 1-up; R2: def. Bubba Watson, 3 and 2; R3: def. Martin Kaymer, 4 and 3; OF: lost to Hunter Mahan, 6 and 5
2013 (1) R1: def. Hiroyuki Fujita, 3 and 2; R2: Def. Sergio Garcia 2 and 1; R3: Def. Nicolas Colsaerts, 4 and 3; OF: Def. Robert Garrigus, 3 and 2; SF: Def. Jason Day, 4 and 3; FINAL: Def. Hunter Mahan, 2 and 1
2014 (T9): R1: def. Bernd Wiesberger, 3 and 2; R2: def. Ryan Moore, 1-up; R3: lost to Jordan Spieth, 4 and 2

**2015 (T34):** R1: lost to Ben Martin, 1-up; R2: def. Stephen Gallacher, 3 and 2; R3: lost to Hunter Mahan, 5 and 4.

2016 (T9): G1: beat Anirban Lahiri, 6 and 5; G2: halved with Fabian Gomez; G3: beat Justin Rose, 3 and 2; R4: lost to Brooks Koepka, 1-down 2017 (T34): R1: lost to Ben Martin, 1-up; R2: def. Stephen Gallacher, 3 and 2; R3: lost to Hunter Mahan, 5 and 4.

54 / 2017 Presidents Cup Media Guide PRESIDENTSCUP.COM



# **PHIL MICKELSON**

**United States** 



**HEIGHT:** 6-3 WEIGHT: 200

BIRTHDATE: June 16, 1970 BIRTHPLACE: San Diego, California RESIDENCE: Rancho Santa Fe, California **TURNED PROFESSIONAL: 1992** 

Tournament	Position	Score	Total Score	Total Par	FedExCup Points
PGA TOUR Regular Season					
Safeway Open	T8	69-69-69-67	274	-14	75
CareerBuilder Challenge	T21	68-66-73-70	277	-11	40
Farmers Insurance Open	T14	71-72-68-70	281	-7	52
Waste Management Phoenix Open	T16	68-70-65-71	274	-10	46
AT&T Pebble Beach Pro-Am	65	70-72-69-77	288	+1	4
Genesis Open	T34	67-73-71-69	280	-4	20
World Golf Championships-Mexico Championship	T7	67-68-68-71	274	-10	89
WGC-Dell Technologies Match Play	T5				10
Shell Houston Open	T55	72-72-74-70	288	Е	6
Masters Tournament	T22	71-73-74-72	290	+2	42
Wells Fargo Championship	T18	71-72-69-72	284	-4	4
THE PLAYERS Championship	T41	70-72-78-71	291	+3	14
DEAN & DELUCA Invitational	T29	67-75-69-69	280	Е	2
the Memorial Tournament presented by Nationwide	T22	70-70-72-73	285	-3	39
FedEx St. Jude Classic	9	69-67-69-68	273	-7	80
The Greenbrier Classic	T20	67-72-71-64	274	-6	38
The Open Championship	CUT	73-77	150	+10	
World Golf Championships-Bridgestone Invitational	T39	71-72-72-67	282	+2	19
PGA Championship	CUT	79-74	153	+11	
FedExCup Playoffs					
THE NORTHERN TRUST	T54	72-68-71-75	286	+6	22
Dell Technologies Championship	T6	69-67-69-68	273	-11	35
BMW Championship	T20	66-69-69-70	274	-10	15
FedExCup Playoffs Points (Rank): 1,268 (34)					
Official Money (Rank): \$2,102,599 (45)					
European Tour					
Aberdeen Assest Management Scottish Open	T31	69-68-70-68	275		\$37,969.1

PRESIDENTS CUP SUMMARY										
Years	Overall	Fourball	Foursomes	Singles						
1994, 1996, 1998, 2000, 2003,	23-16-12	9-5-6	11-6-3	3-5-3						
2005, 2007, 2009, 2011, 2013, 201	5									

RYDER CUP SUMMARY									
Years	Overall	Fourball	Foursomes	Singles					
1995, 1997, 1999, 2002, 2004,	18-20-7	8-8-2	5-7-4	5-5-1					
2006, 2008, 2010, 2012, 2014, 2016	3								

PGA TOUR VICTORIES (42): 1991 Northern Telecom Open. 1993 Buick Invitational of California, The International. 1994 Mercedes Championships. 1995 Northern Telecom Open. 1996 Nortel Open, Phoenix Open, GTE Byron Nelson Golf Classic, NEC World Series of Golf, 1997 Bay Hill Invitational. Sprint International. **1998** Mercedes Championships, AT&T Pebble Beach National Pro-Am. **2000** Buick Invitational, BellSouth Classic, MasterCard Colonial, THE TOUR Championship. **2001** Buick Invitational, Canon Greater Hartford Open. 2002 Bob Hope Chrysler Classic, Canon Greater Hartford Open. 2004 Bob Hope Chrysler Classic, Masters Tournament. 2005 FBR Open, AT&T Pebble Beach National Pro-Am, BellSouth Classic, PGA Championship. 2006 BellSouth Classic, Masters Tournament. 2007 AT&T Pebble Beach National Pro-Am, THE PLAYERS Championship, Deutsche Bank Championship. 2008 Northern Trust Open, Crowne Plaza Invitational at Colonial. 2009 Northern Trust Open, World Golf Championships-CA Championship, THE TOUR Championship presented by Coca-Cola. 2010 Masters Tournament. 2011 Shell Houston Open. 2012 AT&T Pebble Beach National Pro-Am. 2013 Waste Management Phoenix Open, The Open Championship.

INTERNATIONAL VICTORIES (4): 1993 Tournoi Perrier de Paris [EurChall], 2007 HSBC Champions [Eur], 2009 World Golf Championships-HSBC Champions [Eur], 2013 Scottish Open [Eur]

OTHER VICTORIES: (3): 2001 Tylenol Par-3 Shootout at Treetops Resort, 2004 Telus Skins Game, 2004 PGA Grand Slam of Golf

## PRESIDENTS CUP MATCHES (23-16-12)

Foursomes: Phil Mickelson/Zach Johnson (U.S.) def. Jason Day/Steven Bowditch, 2-up 2013 (2-2-1)

Four-Ball: Louis Oosthuizen/Charl Schwartzel (Intl.) def. Phil Mickelson/Keegan Bradley (U.S.), 2 and 14

Foursomes: Phil Mickelson/Keegan Bradley (U.S.) def. Jason Day/Graham DeLaet (Int.), 4

Four-Ball: Keegan Bradley/Phil Mickelson (U.S.) def. Ernie Els/Brendon de Jonge (Intl.), 2

Foursomes: Jason Day/Graham DeLaet (Int.) halved with Keegan Bradley/Phil Mickelson

Singles: Angel Cabrera (Int.) def. Phil Mickelson (U.S.), 1 up

Foursomes: Phil Mickelson/Jim Furyk (U.S.) def. Retief Goosen/Robert Allenby, 4 and 3 Four-ball: Phil Mickelson/Jim Furyk (U.S.) def. Adam Scott/Kyung-tae Kim, 2 and 1 Foursomes: Phil Mickelson/Jim Furyk (U.S.) def. Aaron Baddeley/Jason Day, 2 and 1 Singles: Adam Scott (International) def. Phil Mickelson, 2 and 1

### 2009 (4-0-1)

Foursomes: Anthony Kim/Phil Mickelson (U.S.) def. Mike Weir/Tim Clark, 3 and 2 Four-ball: Phil Mickelson/Justin Leonard (U.S.) def. Retief Goosen/Adam Scott, 3 and 2 Foursomes: Phil Mickelson/Sean O'Hair (U.S.) def. Retief Goosen/Camilo Villegas, 5 and 3 Four-Ball: Phil Mickelson/Sean O'Hair (U.S.) halved with Vijay Singh/Tim Clark Singles: Phil Mickelson (U.S.) def. Retief Goosen, 2 and 1

## 2007 (2-1-2)

Foursomes: Vijay Singh/Mike Weir (Int.) halved with Phil Mickelson/Woody Austin Four-ball: Cabrera/Goosen (Int.) def. Mickelson/Mahan, 1-up Foursomes: Mickelson/Austin (U.S.) def. Goosen/Appleby, 5 and 4 Four-ball: Scott/Goosen (Int.) halved with Mickelson/Austin Singles: Mickelson (U.S.) def. Singh, 5 and 4

Foursomes Mickelson/Chris DiMarco def Nick O'Hern/Tim Clark, 1-up Four-ball Mickelson/DiMarco halved Michael Campbell/Angel Cabrera Foursomes Mickelson/DiMarco def Cabrera/Campbell, 5 and 3 Four-ball Mickelson/DiMarco def Peter Lonard/Nick O'Hern, 6 and 5 Singles Mickelson halved with Cabrera

### 2003 (0-5-0)

Foursomes Nick Price/Mike Weir (Int.) def. David Toms/Mickelson, 1-up Ernie Els/Adam Scott (Int.) def. Chris DiMarco/Mickelson, 1-up Four-ball Robert Allenby/Mike Weir (Int.) def. Mickelson/Toms, 3 and 1 Peter Lonard/Stephen Leaney (Int.) def. Fred Funk/Mickelson, 2 and 1 Singles Goosen (Int.) def. Mickelson, 2 and 1

## 2000 (3-2-0)

Foursomes Mickelson/Tom Lehman (U.S.) def. Steve Elkington/Greg Norman, 6 and 4 Mike Weir/Nick Price (Int.) def. David Duval/Mickelson, 1-up Four-ball Mickelson/Love (U.S.) def. Singh/Els, 2 and 1 Lehman/Mickelson (U.S.) def. Weir/Elkington, 2 and 1

Singles Weir (Int.) def. Mickelson, 4 and 3

## 1998 (0-2-2)

Foursomes Appleby/Price (Int.) def. Duval/Mickelson, 1-up Four-ball Duval/Mickelson (U.S.) halved with Els/Price Maruyama/Ozaki (Int.) def. Duval/Mickelson, 1-up

Singles Mickelson (U.S.) halved with Franco

Foursomes Mickelson/Pavin (U.S.) halved with Els/Mark McNulty Peter Senior/David Frost (Int.) def. Pavin/Mickelson, 3 and 2

Four-ball Phil Mickelson/Corey Pavin (U.S.) def. Singh/Ozaki, 2 and 1

Singles Els (Int.) def. Mickelson, 3 and 2

## 1994 (2-1-2)

Foursomes Elkington/Singh (Int.) def. Mickelson/Lehman, 2 and 1 Mickelson/Lehman (U.S.) def. Hughes/McNulty, 3 and 2

Four-ball Lehman/Mickelson (U.S.) def. Nobilo/Senior, 3 and 2 Price/Elkington (Int.) halved with Mickelson/Pavin

Singles Mickelson (U.S.) halved with Fulton Allem

## DELL TECHNOLOGIES MATCH PLAY (22-13-0)

1999 (T9) R1: def. Naomichi Ozaki, 3 and 2; R2: def. Lee Janzen, 2 and 1 R3: los to Eduardo Romero, 2 and 1

2000 (T33) R1: lost to Billy Mayfair, 20 holes

2002 (T33) R1: lost to John Cook, 3 and 2

2003 (T9) R1: def. Robert Karlsson, 1-up; R2: def. Brad Faxon, 3 and 2; R3: lost to Jerry Kelly, 3 and 2

2004 (T5) R1: def. Lee Westwood, 3 and 1; R2: def. Ben Curtis, 7 and 6; R3: def. Chris DiMarco, 3 and 2; QF: lost to Davis Love III, 1-down

2005 (T9) R1: def. Loren Roberts, 3 and 1; R2: def. Angel Cabrera, 4 and 3; R3: lost to David Toms, 4 and 2

2006 (T9) R1: def. Charles Howell III, 1-up; R2: def. John Daly, 2 and 1; R3: lost to David Howell, 3 and 1

2007 (T17) R1: def. Richard Green, 1-up; R2: lost to Justin Rose, 3 and 1 2008 (T17) R1: def. Pat Perez, 1-up; R2: lost to Stuart Appleby, 2 and 1

2009 (T9): R1: def. Angel Cabrera, 19 holes; R2: def. Zach Johnson, 1-up; R3 lost to Stewart Cink, 1-down 2011 (T17) R1: def. Brendan Jones, 6 and 5; R2: lost to Rickie Fowler 6 and 5

2016 (T18): G1: beat Matthew Fitzpatrick, 5 and 4; G2: beat Daniel Berger, 1-up; G3: lost to Patrick Reed, 5 and 4 2017 (T5): G1: beat Si Woo Kim, 5 and 3; G2: beat Daniel Berger, 5 and 4; G3: beat J.B. Holmes, 6 and 5; R4: beat Marc Leishman, 4 and 3; QF: lost to Bill Haas, 2 and 1

PRESIDENTS CUP. COM 2017 Presidents Cup Media Guide / 55



# **PATRICK REED**

**United States** 



HEIGHT: 6-0 WEIGHT: 200

BIRTHDATE: August 5, 1990 BIRTHPLACE: San Antonio, Texas RESIDENCE: Spring, Texas TURNED PROFESSIONAL: 2011

Tournament	Position	Score	Total Score	Total Par	FedExCup Points
	1 00111011	00010	00010		1 011110
PGA TOUR Regular Season					
PGA TOUR Regular Season	Position	Scores	Score	Par	Points
CIMB Classic	T51	68-73-66-77	284	-4	7
World Golf Championships-HSBC Champions	T60	78-75-66-76	295	+7	5
*Hero World Challenge	10	72-69-71-68	280	-8	
SBS Tournament of Champions	T6	70-65-72-70	277	-15	92
CareerBuilder Challenge	T12	69-71-70-65	275	-13	58
Waste Management Phoenix Open	T68	71-68-70-76	285	+1	3
AT&T Pebble Beach Pro-Am	T23	71-66-74-70	281	-6	32
Genesis Open	T59	72-69-69-74	284	Е	5
World Golf Championships-Mexico Championship	T61	71-76-72-71	290	+6	5
Valspar Championship	T38	70-72-72-69	283	-1	17
WGC-Dell Technologies Match Play	T51				8
Shell Houston Open	CUT	77-69	146	+2	
Masters Tournament	CUT	76-77	153	+9	
Valero Texas Open	CUT	69-77	146	+2	
Zurich Classic of New Orleans	T14	68-62-75-66		-17	22
Wells Fargo Championship	T12	70-71-67-75	283	-5	57
THE PLAYERS Championship	T22	72-73-74-69	288	Ē	40
AT&T Byron Nelson	T20	70-69-69-68	276	-4	39
the Memorial Tournament presented by Nationwi		76-71-75-71	293	+5	
U.S. Open	T13	68-75-65-74	282	-6	64
Travelers Championship	T5	67-66-72-66	271	-0 -9	100
Quicken Loans National	T17	67-72-72-67	271	-3 -2	47
The Greenbrier Classic	T20	66-69-72-67	274	- <u>-</u> 2	38
	CUT	73-75	148	+8	30
The Open Championship World Golf Championships-Bridgestone Invitation		75-75 75-70-68-68	281	+o +1	27
				-6	
PGA Championship	T2	69-73-69-67	278	-0	230
FedExCup Playoffs					
THE NORTHERN TRUST	T20	70-67-66-75	278	-2	164
Dell Technologies Championship	T6	71-67-69-66	273	-11	355
BMW Championship	65	72-72-71-70	285	+1	16
TOUR Championship	T13	69-65-69-72	275	-5	234
FedExCup Playoffs Points (Rank): 416 (22) *					
Official Money (Rank): \$3,055,110 (26)					
	Position	Scores	Score	Par	Money
Aberdeen Asset Management Scottish Open	CUT	74-70	144		
Porsche European Open	T19	68-71-70-73	282		\$25,933.40
				Total	\$25,933
PRESIDENTS CUP SUMMARY					
Years Overall		Fourball		ies	Singles
2015 1-2-1		1-0-0	0-2-0		0-0-1
RYDER CUP SUMMARY					
<b>Years Overall</b> 2014, 2016 6-1-2		urball 3-1-0	Fourson 1-0-2		Singles 2-0-0

**PGA TOUR VICTORIES (5): 2013** Wyndham Championship. **2014** Humana Challenge in partnership with the Clinton Foundation, World Golf Championships-Cadillac Championship. **2015** Hyundai Tournament of Champions. **2016** The Barclays.

## PRESIDENTS CUP MATCHES (1-2-1)

# 2015 (1-2-1)

Foursomes: Louis Oosthuizen/Branden Grace (Int.). def. Matt Kuchar/ Patrick Reed, 3 and 2

Foursomes: Oosthuizen/Grace (Int.) def. Reed/Fowler, 3 and 2 Four-Ball: Spieth/Reed (U.S.) def. Day/Schwartzel, 3 and 2 Singles: Reed (U.S.) halved with Oosthuizen

# DELL TECHNOLOGIES MATCH PLAY (6-5-1)

2014 (T17): R1: def. Graham DeLaet, 1-up; R2: lost to George Coetzee, 21 holes

2015 (T17): R1: def. Andy Sullivan, 2 and 1; R2: lost to Danny Willett, 2 and 1; R3: def. Ryan Moore, 1 up

**2016 (T9):** G1: beat Daniel Berger, 1-up; G2: beat Matthew Fitzpatrick, 4 and 3; G3: beat Phil Mickelson, 5 and 4; R4: lost to Dustin Johnson, 3 and 2

**2017 (T51):** G1: halved with Jason Dufner; G2: lost to Kevin Kisner, 1-down; G3: lost to Brooks Koepka, 1-down

56 / 2017 Presidents Cup Media Guide PRESIDENTS CUP. COM



Years

2014, 2016

Championship, The Open Championship.

# JORDAN SPIETH (SPEETH)

**United States** 



HEIGHT: 6-1 WEIGHT: 185

BIRTHDATE: July 27, 1993 BIRTHPLACE: Dallas, Texas RESIDENCE: Dallas, Texas TURNED PROFESSIONAL: 2012

Tournament	Position	Score	Total Score	Total Par	FedExCup Points
Tournament	rusitiuli	Score	Score	гаі	Fullita
PGA TOUR Regular Season					
*Hero World Challenge	T6	68-69-70-70	277	-11	
SBS Tournament of Champions	T3	72-69-70-65	276	-16	145
Sony Open in Hawaii	3	65-67-66-63	261	-19	190
Waste Management Phoenix Open	T9	70-68-67-67	272	-12	75
AT&T Pebble Beach Pro-Am	1	68-65-65-70	268	-19	500
Genesis Open	T22	69-68-72-69	278	-6	37
World Golf Championships-Mexico Championship	T12	71-72-63-71	277	-7	64
WGC-Dell Technologies Match Play	T30				26
Shell Houston Open	CUT	69-77	146	+2	
Masters Tournament	T11	75-69-68-75	287	-1	68
Zurich Classic of New Orleans	4	66-66-70-64		-22	88
THE PLAYERS Championship	CUT	73-75	148	+4	
AT&T Byron Nelson	CUT	68-75	143	+3	
DEAN & DELUCA Invitational	T2	70-68-68-65	271	-9	208
the Memorial Tournament presented by Nationwide	T13	66-72-71-73	282	-6	59
U.S. Open	T35	73-71-76-69	289	+1	20
Travelers Championship	P1	63-69-66-70	268	-12	500
The Open Championship	1	65-69-65-69	268	-12	600
World Golf Championships-Bridgestone Invitational	T13	67-70-71-68	276	-4	61
PGA Championship	T28	72-73-71-70	286	+2	32
FedExCup Playoffs					
THE NORTHERN TRUST	P2	69-65-64-69	267	-13	1,200
Dell Technologies Championship	2	72-65-66-67	270	-14	1,200
BMW Championship	T7	65-70-71-65	271	-13	350
TOUR Championship		67-70-69-67	273	-13 -7	340
FedExCup Playoffs Points (Rank): 2,340 (2) *	17	07-70-03-07	2/3	-/	340

Years	Overall	Fourball	Foursomes	Singles
2013, 2015	5-4-0	2-2-0	3-0-0	0-2-0
RYDER CUP SUMMARY				

Fourball

**Foursomes** 

Singles

**Overall** 

**PGA TOUR VICTORIES (11): 2013** John Deere Classic. **2015** Valspar Championship, Masters Tournament, U.S. Open, John Deere Classic, TOUR Championship by Coca-Cola. **2016** Hyundai Tournament of Champions, DEAN & DELUCA Invitational. **2017** AT&T Pebble Beach Pro-Am, Travelers

INTERNATIONAL VICTORIES (2): 2014 Emirates Australian Open [Aus], 2016 Australian Open [Aus] OTHER VICTORIES: (1): 2015 Hero World Challenge

## PRESIDENTS CUP MATCHES (5-4-0)

## 2015 (3-2-0)

Foursomes: Jordan Spieth/Dustin Johnson (U.S.) def. Danny Lee/Marc Leishman, 4 and 3

Four-Ball: Oosthuizen/Grace (Int.) def. Spieth/D. Johnson, 4 and 3 Foursomes: Spieth/D. Johnson (U.S.) def. Day/Schwartzel, 1-up Four-Ball: Spieth/Reed (U.S.) def. Day/Schwartzel, 3 and 2 Singles: Leishman (Int.) def. Spieth, 1-up

## 2013 (2-2-0)

Four-Ball: Steve Stricker/Jordan Spieth (U.S.) def. Ernie Els/Brendon de Jonge (Int.), 1-up

Foursomes: Steve Stricker/Jordan Spieth (U.S.) def. Branden Grace/Richard Sterne (Int.), 2 and 1

Four-Ball: Jason Day/Graham DeLaet (Int.) def. Steve Stricker/Jordan Spieth (U.S.), 2 up

Singles: Graham DeLaet (Int.) def. Jordan Spieth (U.S.), 1 up

## DELL TECHNOLOGIES MATCH PLAY (9-4-1)

2014 (T5): R1: def. Pablo Larrazabal, 2-up; R2: def. Thomas Bjorn, 5 and 4; R3: def. Matt Kuchar, 2 and 1; QF: lost to Ernie Els, 4 and 2
2015 (T17): R1: def. Mikko llonen, 4 and 2; R2: def. Matt Every, 4 and 3; R3: lost to Lee Westwood, 2 up

**2016 (T9):** G1: beat Jamie Donaldson, 3 and 2; G2: beat Victor Dubuisson, 5 and 4; G3: beat Justin Thomas, 3 and 2; R4: lost to Louis Oosthuizen, 4 and 2

2017 (T30): G1: lost to Hideto Tanihara, 4 and 2; G2: beat Yuta Ikeda, 4 and 2; G3: halved with Ryan Moore

PRESIDENTS CUP. COM 2017 Presidents Cup Media Guide / 57



# **JUSTIN THOMAS**

**United States** 



**HEIGHT:** 5-10 **WEIGHT:** 145

BIRTHDATE: April 29, 1993 BIRTHPLACE: Louisville, Kentucky **RESIDENCE:** Jupiter, Florida **TURNED PROFESSIONAL: 2013** 

	2017 TOURNAMENT SUMMARY					
	D :::	•	Total		FedExCup	
Tournament	Position	Score	Score	Par	Points	
PGA TOUR Regular Season						
Safeway Open	T8	75-66-66-67	274	-14	75	
CIMB Classic	1	64-66-71-64	265	-23	500	
World Golf Championships-HSBC Champions	T23	71-70-72-71	284	-4	39	
*Franklin Templeton Shootout	T5	63-66-66	195	-21		
SBS Tournament of Champions	1	67-67-67-69	270	-22	500	
Sony Open in Hawaii	1	59-64-65-65	253	-27	500	
Waste Management Phoenix Open	CUT	69-73	142	Е		
Genesis Open	T39	71-71-71-68	281	-3	13	
The Honda Classic	CUT	71-70	141	+1		
World Golf Championships-Mexico Championship	T5	69-66-66-72	273	-11	110	
Valspar Championship	CUT	71-74	145	+3		
WGC-Dell Technologies Match Play	T39				14	
Masters Tournament	T22	73-76-71-70	290	+2	42	
Zurich Classic of New Orleans	T5	70-64-74-61		-19	59	
THE PLAYERS Championship	T75	73-71-79	223	+7	3	
the Memorial Tournament presented by Nationwide	T4	67-71-69-72	279	-9	123	
U.S. Open	T9	73-69-63-75	280	-8	82	
Travelers Championship	CUT	73-72	145	+5		
Quicken Loans National	CUT	74-71	145	+5		
The Open Championship	CUT	67-80	147	+7		
World Golf Championships-Bridgestone Invitational	T28	73-70-69-67	279	-1	29	
PGA Championship	1	73-66-69-68	276	-8	600	
FedExCup Playoffs						
THE NORTHERN TRUST	T6	68-69-69-69	275	-5	355	
Dell Technologies Championship	1	71-67-63-66	267	-17	2,000	
BMW Championship	T47	67-70-71-71	279	-5	37	
TOUR Championship	2	67-66-70-66	269	-11	1,200	
FedExCup Playoffs Points (Rank): 3,000 (1) *						
Official Money (Rank): \$9,921,559 (1)						
PRESIDENTS CUP SUMMARY					0:1	
PRESIDENTS CUP SUMMARY Years Overall	Fou	ırball	Foursom	es	Singles	
	Fou	ırball	Foursom	es	Singles	
Years Overall	Fou	ırball	Foursom	es	Singles	
Years Overall First Appearance		urball urball	Foursom		Singles	

**PGA TOUR VICTORIES (6): 2016** CIMB Classic. **2017** CIMB Classic, SBS Tournament of Champions, Sony Open in Hawaii, PGA Championship, Dell Technologies Championship.

WEB.COM TOUR VICTORIES (1): 2014 Nationwide Children's Hospital Championship.

# PRESIDENTS CUP MATCHES

First Appearance

# DELL TECHNOLOGIES MATCH PLAY (1-5)

2016 (T61): G1: lost to Victor Dubuisson, 3 and 2; G2: lost to Jamie Donaldson, 2-down; G3: lost to Jordan Spieth, 3 and 2
2017 (T39): G1: beat Chris Wood, 2 and 1; G2: lost to Kevin Na, 4 and 2; G3: lost to Matthew Fitzpatrick, 2 and 1

58 / 2017 Presidents Cup Media Guide PRESIDENTS CUP. COM

# International Team



Nick Price, Captain

Ernie Els, Captain's Assistant

Tony Johnstone, Captain's Assistant

**Geoff Ogilvy, Captain's Assistant** 

Mike Weir, Captain's Assistant

**Jason Day** 

**Branden Grace** 

Emiliano Grillo, Captain's Pick

**Adam Hadwin** 

Si Woo Kim

Anirban Lahiri, Captain's Pick

**Marc Leishman** 

Hideki Matsuyama

Louis Oosthuizen

**Charl Schwartzel** 

**Adam Scott** 

**Jhonattan Vegas** 

PRESIDENTSCUP.COM 2017 Presidents Cup Media Guide / 59



**NICK PRICE** 

Zimbabwe



HEIGHT: 6-0 WEIGHT: 190

BIRTHDATE: January 28, 1957 BIRTHPLACE: Durban, South Africa RESIDENCE: Hobe Sound, FL TURNED PROFESSIONAL: 1977 CAPTAIN, INTERNATIONAL TEAM

An 18-time winner on the PGA TOUR, including three major championship triumphs, Price also collected 29 international victories in a professional career that began in South Africa in 1977. After claiming the 1992 PGA Championship, Price enjoyed his best season in 1993, winning four times, highlighted by a five-stroke victory at THE PLAYERS Championship, and was named PGA TOUR Player of the Year. As an encore in 1994, Price enjoyed one of the most prolific seasons in TOUR history, winning six times, including The Open Championship and PGA Championship, en route to being named PGA TOUR Player of the Year for a second consecutive season and reaching No. 1 in the Official World Golf Ranking. Price, who was inducted into the World Golf Hall of Fame in 2003, has four Champions Tour victories to date.

Price was a member of the first International Presidents Cup Team in 1994 and played in the next four editions, tasting success in 1998 at The Royal Melbourne Golf Club in Australia. Price has the distinction of being the captain with the most Presidents Cup experience as a player. He compiled an 8-11-4 record in his Presidents Cup career. He captains the International Team for the second time, following his debut two years ago at Muirfield Village Golf Club.

PGA TOUR VICTORIES (18): 1983 World Series of Golf. 1991 GTE Byron Nelson Golf Classic, Canadian Open. 1992 PGA Championship, H.E.B. Texas Open. 1993 THE PLAYERS Championship, Canon Greater Hartford Open, Sprint Western Open, Federal Express St. Jude Classic. 1994 Honda Classic, Southwestern Bell Colonial, Motorola Western Open, The Open Championship, PGA Championship, Bell Canadian Open. 1997 MCI Classic. 1998 FedEx St. Jude Classic. 2002 MasterCard Colonial.

INTERNATIONAL VICTORIES (22): 1979 Asseng Invitational [SAf]. 1980 Swiss Open [Eur]. 1981 San Reno Masters [Eur], South African Masters [SAf]. 1982 Vaals Reef Open [SAf]. 1985 Lancome Trophy [Eur], ICL International [SAf]. 1989 West End South Australian Open [Aus]. 1992 Air New Zealand/Shell Open [Aus]. 1993 ICL International [SAf], Sun City Million Dollar Challenge [SAf]. 1994 ICL International [SAf]. 1995 Hassan II Golf Trophy [Morocco], Zimbabwe Open [SAf]. 1997 Dimension Data Pro-Am [Eur], Alfred Dunhill South African PGA [Eur], Zimbabwe Open [SAf], Million Dollar Challenge [SAf]. 1998 Dimension Data Pro-Am [SAf], Zimbabwe Open [SAf], Million Dollar Challenge [SAf]. 1999 Suntory Open [Jon].

OTHER VICTORIES: (6): 1992 PGA Grand Slam of Golf. 1995
Alfred Dunhill Challenge [SAf], 2001 CVS Charity Classic [with Mark
Calcavecchia]. 2006 CVS Charity Classic [with Tim Clark]. (1): 2008
Wendy's 3-Tour Challenge [with Fred Funk and Jay Haas]. 2009 CVS
Caremark Charity Classic [with David Toms].

60 / 2017 Presidents Cup Media Guide PRESIDENTS CUP. COM



# **ERNIE ELS**

**South Africa** 



HEIGHT: 6-3 WEIGHT: 210

BIRTHDATE: October 17, 1969

BIRTHPLACE: Johannesburg, South Africa RESIDENCE: West Palm Beach, Florida TURNED PROFESSIONAL: 1994

Ernie Els is new to the role of captain's assistant, but he has had plenty of experience in Presidents Cups, competing eight times (1996, 1998, 2000, 2003, 2007, 2009, 2001, 2013), which is tied for most by an International Team member, with Vijay Singh, and he owns an overall record of 20-18-2. He is tied for second all-time (with Singh and Tiger Woods) for most match appearances in Presidents Cup history (40), and Els has won more matches than any other International Team member (20).

The World Golf Hall of Fame member has 19 career PGA TOUR victories to his credit, including four major championships between the U.S. Open (1994, 1997) and The Open Championship (2002, 2012). The former world No. 1 and native South African has also made his mark internationally with 47 total victories spread across the European Tour and South African Tour, as well as representing South Africa five times in the World Cup (1992, 1993, 1996, 1997, 2001) as well as nine times in the Alfred Dunhill Cup (1992-2000).

PGA TOUR VICTORIES (19): 1994 U.S. Open Championship. 1995 GTE Byron Nelson Golf Classic. 1996 Buick Classic. 1997 U.S. Open Championship, Buick Classic. 1998 Bay Hill Invitational. 1999 Nissan Open. 2000 The International Presented by Owest. 2002 Genuity Championship, The Open Championship. 2003 Mercedes Championships, Sony Open in Hawaii. 2004 Sony Open in Hawaii. He Memorial Tournament, World Golf Championships-American Express Championship. 2008 The Honda Classic. 2010 World Golf Championships-CA Championship, Arnold Palmer Invitational presented by MasterCard. 2012 The Open Championship.

INTERNATIONAL VICTORIES (47): 1991 Amatola Classic [SAf], 1992 Protea Assurance South Africa Open [SAf], Lexington PGA Championship [SAf], South African Masters [SAf], Hollard Royal Swazi Sun Classic [SAf], First National Bank Players' Championship [SAf], Goodyear Classic [SAf], First National Bank Players' Championship [SAf], Goodyear Classic [SAf], 1993 Dunlop Phoenix [Jpn], 1994 Dubai Desert Classic [Eur], Toyota World Match Play Championship [Eur], Johnnie Walker World Championship [Eur], Sarazen World Open, 1995 Lexington South African PGA Championship [SAf], Toyota World Match Play [Eur], Johnnie Walker Super Tour Event, World Cup [indiv], 1997 Johnnie Walker Classic [Aus], World Cup [indiv], 1998 South African Open [SAf], 1999 Alfred Dunhill PGA Championship [SAf], Sun City Nedbank Challenge [SAf], 2001 Vodacom Players Championship [SAf], 2002 Heineken Classic [Eur], Dubai Desert Classic [Eur], Cisco World Match Play [Eur], Nedbank Challenge [SAf], 2003 Heineken Classic [Eur], Johnnie Walker Classic [Eur], The BarClays Scottish Open [Eur], Omega European Masters [Eur], HSBC World Match Play Championship [Eur], 2004 Heineken Classic [Eur], HSBC World Match Play Championship [Eur], 2005 Dubai Desert Classic [Eur], Datar Masters [Eur], BMW Asian Open [Eur], Alfred Dunhill Championship [Eur], 2007 South African Open [SAf], 11 Trophy, 2010 South African Open [SAf], 2013 BMW International Open [Eur]

OTHER VICTORIES (6): 1996 World Cup [with Wayne Westner], 1997 PGA Grand Slam of Golf, Dunhill Cup [with David Frost and Retief Goosen], 1998 Dunhill Cup [with David Frost and Retief Goosen], 2001 World Golf Championships-EMC World Cup [with Retief Goosen], 2010 PGA Grand Slam of Golf



# **TONY JOHNSTONE**

CAPTAIN'S ASSISTANT, INTERNATIONAL TEAM

CAPTAIN'S ASSISTANT,

INTERNATIONAL TEAM

BIRTHDATE: May 2, 1956 BIRTHPLACE: Bulawayo, Zimbabwe RESIDENCE: Sunningdale, England TURNED PROFESSIONAL: 1979

**HEIGHT:** 5-9

**WEIGHT: 150** 

Tony Johnstone, like Price and McNulty, is from Zimbabwe and spent his competitive career mainly on the South African Sunshine Tour, where he won 17 times, and the European Tour, where he won six times, including the 1992 British PGA Championship. He has represented Zimbabwe in international competition several times, including the Alfred Dunhill Cup (1993-98, 2000) and the World Cup (1994-98, 2000-01).

Zimbabwe



PRESIDENTSCUP.COM 2017 Presidents Cup Media Guide / 61



# GEOFF OGILVY (OH-GIL-VEE)

**Australia** 



**HEIGHT:** 6-2 **WEIGHT: 155** 

BIRTHDATE: June 11, 1977 BIRTHPLACE: Melbourne, Australia CAPTAIN'S ASSISTANT, **UNITED STATES TEAM** 

CAPTAIN'S ASSISTANT,

INTERNATIONAL TEAM

**RESIDENCE**: Scottsdale, Arizona **TURNED PROFESSIONAL: 1998** 

Geoff Ogilvy will join Ernie Els as a first-time captain's assistant, having played on three consecutive International Presidents Cup Teams (2007, 2009, 2011), where he accumulated a 7-6-1 record. The likable Aussie has eight career PGA TOUR victories, including the 2006 U.S. Open at Winged Foot. Ogilvy also won two of his native Australia's biggest titles, the Australian PGA in 2008 and the Australian Open in 2010.

Ogilvy entered the 2017 Wyndham Championship at No. 125 in the FedExCup standings and birdied Nos. 3-6 and No. 7 on his inward nine in the second round to make the cut. He then posted rounds of 66-67 to finish T16 and move to No. 116 in the FedExCup standings and advance to the FedExCup Playoffs for the ninth time in his career.

PGA TOUR VICTORIES (8): 2005 Chrysler Classic of Tucson. 2006 World Golf Championships-Accenture Match Play Championship, U.S. Open Championship. **2008** World Golf Championships-CA Championship. 2009 Mercedes-Benz Championship, World Golf Championships-Accenture Match Play Championship. 2010 SBS Championship. 2014 Barracuda Championship.

INTERNATIONAL VICTORIES (2): 2008 Australian PGA [Aus], 2010 Australian Open [Aus]



# **MIKE WEIR**

Canada



**HEIGHT:** 5-9 **WEIGHT: 180** 

**BIRTHDATE:** May 12, 1970

BIRTHPLACE: Sarnia, Ontario, Canada

RESIDENCE: Sandy, Utah **TURNED PROFESSIONAL: 1992** 

Weir will join the International Team as a first-time captain's assistant after having competed in five Presidents Cups (2000, 2003, 2005, 2007, 2009); he was a teammate of Price in the 2000 and 2003 events. The eight-time PGA TOUR winner is 13-9-2 all-time at the Presidents Cup and one of five International Team members with 10 or more match wins in the competition. In 2007, the Presidents Cup was staged in Canada for the first time, and Weir put on a show for his Canadians fans with a 3-1-1 record that was capped by a thrilling 1-up victory over Tiger Woods in Singles.

Of his eight PGA TOUR victories, Weir's career is highlighted by his breakthrough playoff win at the 2003 Masters - one of three titles he collected that season.

PGA TOUR VICTORIES (8): 1999 Air Canada Championship. 2000 World Golf Championships-American Express Championship. 2001 THE TOUR Championship. 2003 Bob Hope Chrysler Classic, Nissan Open, Masters Tournament. 2004 Nissan Open. 2007 Fry's Electronics Open.

INTERNATIONAL VICTORIES (2): 1997 BC TEL Pacific Open [Can], Canadian Masters [Can].

OTHER VICTORIES: (3): 2003 Champions Challenge [with Dean Wilson]. 1999 Telus Skins Game. 2004 Champions Challenge [with Dean Wilson].

62 / 2017 Presidents Cup Media Guide PRESIDENTS CUP. COM



PRESIDENTS CUP SUMMARY

# **JASON DAY**

Australia



**HEIGHT:** 6-0 **WEIGHT:** 195

BIRTHDATE: November 12, 1987

**BIRTHPLACE:** Beaudesert, Queensland, Australia

RESIDENCE: Forest Lake, Queensland, Australia; Columbus, Ohio

**TURNED PROFESSIONAL: 2006** 

Tournament Tournament	Position	Score	Total Score	Total Par	FedExCup Points
PGA TOUR Regular Season		000.0	555.5		1 00
SBS Tournament of Champions	T12	70-69-70-70	279	-13	63
Farmers Insurance Open	CUT	73-74	147	+3	- 00
AT&T Pebble Beach Pro-Am	T5	69-64-75-67	275	-12	100
Genesis Open	T64	70-70-75-71	286	+2	100
World Golf Championships-Mexico Championship	DNS	70707071	200		
Arnold Palmer Invitational presented by Mastercard	T23	70-71-75-70	286	-2	3
WGC-Dell Technologies Match Play	58	70717070	200		
Masters Tournament	T22	74-76-69-71	290	+2	4:
Zurich Classic of New Orleans	CUT	71-68		-5	
THE PLAYERS Championship	T60	70-72-73-80	295	+7	
AT&T Byron Nelson	P2	68-69-63-68	268	-12	30
the Memorial Tournament presented by Nationwide	T15	75-71-67-70	283	-5	5:
J.S. Open	CUT	79-75	154	+10	
Fravelers Championship	CUT	72-70	142	+2	
The Open Championship	T27	69-76-65-71	281	+1	2
World Golf Championships-Bridgestone Invitational	T24	71-66-70-71	278	-2	3
PGA Championship	T9	70-66-77-70	283	-1	8
FedExCup Playoffs					
THE NORTHERN TRUST	T6	69-71-68-67	275	-5	35
Dell Technologies Championship	T25	75-69-70-66	280	-4	13
BMW Championship	4	64-65-70-69	268	-16	54
FOUR Championship	T17	69-67-68-74	278	-2	20

Years	Overall	Fourball	Foursomes	Singles
2011, 2013, 2015	4-8-3	3-2-1	0-4-2	1-2-0

**PGA TOUR VICTORIES (10): 2010** HP Byron Nelson Championship. **2014** World Golf Championships-Accenture Match Play Championship. **2015** Farmers Insurance Open, RBC Canadian Open, PGA Championship, The Barclays, BMW Championship. **2016** Arnold Palmer Invitational presented by MasterCard, World Golf Championships-Dell Match Play, THE PLAYERS Championship.

WEB.COM TOUR VICTORIES (1): 2007 Legend Financial Group Classic Presented by Cynergies Solutions.

**OTHER VICTORIES: (3): 2013** ISPS Handa World Cup [with Adam Scott], **2013** ISPS Handa World Cup [indiv], **2015** Franklin Templeton Shootout [with Cameron Tringale]

## PRESIDENTS CUP MATCHES (4-8-3)

## 2015 (0-4-1)

Foursomes: Phil Mickelson/Zach Johnson (U.S.) def. Jason Day/Steven Bowditch, 2-up

Four-ball: Mickelson/Z. Johnson (U.S.) halved with Scott/Day Foursomes: Spieth/D. Johnson (U.S.) def. Day/Schwartzel, 1-up Four-ball: Spieth/Reed (U.S.) def. Day/Schwartzel, 3 and 2

Singles: Z. Johnson (U.S.) def. Day, 3 and 2

## 2013 (3-1-1)

Four-ball: Jason Day/Graham DeLaet (Int.) def. Hunter Mahan/Brandt Snedeker (U.S.), 1-up

Foursomes: Phil Mickelson/Keegan Bradley (U.S.) def. Jason Day/Graham DeLaet (Int.), 4 and 3

Four-ball: Jason Day/Graham DeLaet (Int.) def. Steve Stricker/Jordan Spieth (U.S.), 2 up

Foursomes: Jason Day/Graham DeLaet (Int.) halved with Keegan Bradley/ Phil Mickelson (U.S.)

Singles: Jason Day (Int.) def. Brandt Snedeker (U.S.), 6 and 4

## 2011 (1-3-1)

Foursomes: Dustin Johnson/Matt Kuchar (U.S.) halved with Aaron Baddeley/Jason Day

Four-ball: Jason Day/Aaron Baddeley (International) def. Tiger Woods/ Dustin Johnson, 1 -up

Foursomes: Phil Mickelson/Jim Furyk (U.S.) def. Aaron Baddeley/Jason Day, 2 and 1

Four-ball: Hunter Mahan/Bill Haas (U.S.) def. Aaron Baddeley/Jason Day, 2 and 1

Singles: Hunter Mahan (U.S.) def. Jason Day, 5 and 3

## DELL TECHNOLOGIES MATCH PLAY (21-9-0)

**2011 (T9):** R1: def. K.T. Kim, 3 and 2; R2: def. Paul Casey in 19 holes; R3: lost to J.B. Holmes 1-down

 ${\bf 2012}$  (\$\mathbf{T17}\$): R1: def. Rafael Cabrera Bello, 19 holes; R2: lost to John Senden, 6 and 5

2013 (3): R1: def. Zach Johnson, 6 and 5; R2: def. Russell Henley, 1-up; R3: def. Bubba Watson, 4 and 3; QF: def. Graeme McDowell, 1-up; SF: lost to Matt Kuchar, 4 and 3; CONSOLATION: def. lan Poulter, 1-up

**2014 (1):** R1: def. Thorbjorn Olesen, 2-up; R2: def. Billy Horschel, 22 holes; R3: def. George Coetzee, 3 and 1; QF: def. Louis Oosthuizen, 2 and 1; SF: def. Rickie Fowler, 3 and 2; FINAL: def. Victor Dubuisson, 23 holes

2015: (T52): R1: lost to Charley Hoffman, 4 and 3; R2: lost to Branden Grace, 4 and 3; R3: lost to Zach Johnson, 3 and 2

**2016 (1):** G1: beat Graeme McDowell, 3 and 2; G2: beat Thongchai Jaidee, 5 and 3; G3: beat Paul Casey, concession; R4: beat Brandt Snedeker, 3 and 2; QF: beat Brooks Koepka, 3 and 2; SF: beat Rory McIlroy, 1-up; Championship: beat Louis Oosthuizen, 5 and 4

2017 (W58): G1: lost to Pat Perez, concession (WD); G2: lost to Lee Westwood, concession (WD); G3: lost to Marc Leishman, concession (WD)

PRESIDENTSCUP.COM 2017 Presidents Cup Media Guide / 63



# **BRANDEN GRACE**

**South Africa** 



**HEIGHT:** 5-10 **WEIGHT: 171** 

BIRTHDATE: May 20, 1988 BIRTHPLACE: Pretoria, South Africa RESIDENCE: George, South Africa **TURNED PROFESSIONAL: 2007** 

Tournament	Position	Score	Total Score	Total Par	FedExCup Points
PGA TOUR Regular Season					
	Position	Scores	Score	Par	Points
CIMB Classic	T33	70-72-69-69	280	-8	21
World Golf Championships-HSBC Champions	T30	73-75-71-67	286	-2	28
SBS Tournament of Champions	32	73-74-71-75	293	+1	25
Sony Open in Hawaii	T13	67-68-65-67	267	-13	53
Genesis Open	T22	67-70-69-72	278	-6	37
The Honda Classic	W/D	77	77	+7	
World Golf Championships-Mexico Championship	T32	73-69-68-73	283	-1	25
Arnold Palmer Invitational presented by Mastercard		75-75	150	+6	
WGC-Dell Technologies Match Play	T39				14
Masters Tournament	T27	76-74-71-70	291	+3	33
RBC Heritage	T11	68-71-69-68	276	-8	54
Valero Texas Open	T10	66-73-70-73	282	-6	70
Zurich Classic of New Orleans	T24	70-67-70-66		-15	8
THE PLAYERS Championship	T48	71-75-73-73	292	+4	10
U.S. Open	T50	72-72-71-77	292	+4	Ę
The Open Championship	T6	70-74-62-70	276	-4	95
World Golf Championships-Bridgestone Invitational	T28	71-69-71-68	279	-1	29
PGA Championship	CUT	77-74	151	+9	
FedExCup Playoffs					
THE NORTHERN TRUST	CUT	75-68	143	+3	
Dell Technologies Championship	T25	74-64-69-73	280	-4	130
FedExCup Playoffs Points (Rank): 640 (80)					
Official Money (Rank): \$1,315,053 (82)					
European Tour					
ABU Dhabi HSBC Golf Championship	T13	68-70-69-71	278		\$42,163.58
BMW PGA Championship	T9	68-71-70-73	282		\$113,070.09
Aberdeen Asset Management Scottish Open	T15	75-67-72-68	282		\$84,447.94
				Total	\$239,68

PRESIDENTS CUP SUM	MARY			
Years	Overall	Fourballl	Foursomes	Singles
2013, 2015	5-4-0	2-2-0	2-1-0	1-1-0

# PGA TOUR VICTORIES (1): 2016 RBC Heritage.

INTERNATIONAL VICTORIES (10): 2010 Coca-Cola Charity Championship [SAf], 2012 Joburg Open [Eur], 2012 Volvo Golf Champions [Eur], 2012 Volvo China Open [Eur], 2012 Vodacom Origins Final [SAf], 2012 Alfred Dunhill Links Championship [Eur], 2014 Alfred Dunhill Championship [Eur], 2015 Commercial Bank Qatar Masters [Eur], 2015 Dimension Data Pro-Am [Saf], 2016 Commercial Bank Qatar Masters [Eur]

## PRESIDENTS CUP MATCHES (5-4-0)

## 2015 (5-0-0):

Foursomes: Louis Oosthuizen/Branden Grace (Int.). def. Matt Kuchar/ Patrick Reed, 3 and 2

Four-ball: Oosthuizen/Grace (Int.) def. Spieth/D. Johnson, 4 and 3 Four-somes: Oosthuizen/Grace (Int.) def. Spleth/U. Johnson, 4 ar Four-somes: Oosthuizen/Grace (Int.) def. Reed/Fowler, 3 and 2 Four-ball: Oosthuizen/Grace (Int.) def. Watson/Holmes, 1-up Singles: Grace (Int.) def. Kuchar, 2 and 1 2013 (0-4-0)

Four-ball: Zach Johnson/Jason Dufner (U.S.) def. Branden Grace/Richard Sterne (Int.), 5 and 3

Foursomes: Steve Stricker/Jordan Spieth (U.S.) def. Branden Grace/ Richard Sterne (Int.), 2 and 1

Four-ball: Bill Haas/Webb Simpson (U.S.) def. Angel Cabrera/Branden Grace (Int.), 4 and 3

Singles: Zach Johnson (U.S.) def. Branden Grace (Int.), 4 and 2

# DELL TECHNOLOGIES MATCH PLAY (5-7-0)

**2014 (T33):** R1: lost to Jimmy Walker, 5 and 4 **2015 (T9):** R1: lost to Zach Johnson, 2-up; R2: def. Jason Day, 4 and 3;

R3: def. Charley Hoffman, 2 and 1; R4: lost to Tommy Fleetwood, 2 and 1 2016 (T18): G1: lost to Chris Kirk, 3 and 1; G2: beat David Lingmerth, 4 and 3; G3: beat Russell Knox, 5 and 4

2017 (T39): G1: beat Andy Sullivan, 4 and 2; G2: lost to William McGirt, 2 and 1; G3: lost to Brandt Snedeker, 5 and 4

64 / 2017 Presidents Cup Media Guide PRESIDENTS CUP. COM

# EMILIANO GRILLO (Gree-LO)

**Argentina** 

PRESIDENTS CUP MATCHES

**HEIGHT:** 5-9 **WEIGHT:** 175

**BIRTHDATE**: September 14, 1992 BIRTHPLACE: Resistencia, Argentina RESIDENCE: Bradenton, Florida **TURNED PROFESSIONAL: 2011** 

First Appearance		
DELL TECHNOLOGIE	S MATCH PLAY (1	-4-1)

2016 (T38): G1: beat J.B. Holmes, 3 and 2; G2: lost to Bubba Watson, 2-down; G3: lost to Patton Kizzire, 2-down
2017 (T51): G1: lost to Gary Woodland, 3 and 2; G2: lost to Soren

Kjeldsen, 4 and 3; G3: halved with Rory McIlroy

Tournament	Position	Score	Total Score	Par	FedExCup Points
PGA TOUR Regular Season					
Safeway Open	T26	69-70-71-69	279	-9	28
CIMB Classic	T17	74-65-66-71	276	-12	48
World Golf Championships-HSBC Champions	11	72-67-71-67	277	-11	73
OHL Classic at Mayakoba	T10	68-69-66-67	270	-14	70
*Hero World Challenge	17	70-72-75-72	289	+1	
CareerBuilder Challenge	CUT	74-69-72	215	-1	
Farmers Insurance Open	T33	72-69-72-71	284	-4	21
Waste Management Phoenix Open	T63	72-69-70-72	283	-1	4
The Honda Classic	T43	68-70-65-77	280	Е	11
World Golf Championships-Mexico Championship	T52	72-77-69-69	287	+3	8
Arnold Palmer Invitational presented by Mastercard	T7	67-68-78-68	281	-7	85
WGC-Dell Technologies Match Play	T51				8
Masters Tournament	51	79-70-73-78	300	+12	9
Wells Fargo Championship	T42	72-70-73-73	288	Е	11
THE PLAYERS Championship	11	72-71-67-75	285	-3	77
DEAN & DELUCA Invitational	T24	72-69-65-73	279	-1	34
the Memorial Tournament presented by Nationwide	T40	71-68-73-77	289	+1	14
U.S. Open	CUT	76-76	152	+8	
Travelers Championship	T43	69-70-71-67	277	-3	10
The Open Championship	CUT	76-73	149	+9	
World Golf Championships-Bridgestone Invitational	T50	72-71-73-70	286	+6	7
PGA Championship	CUT	78-74	152	+10	
FedExCup Playoffs					
THE NORTHERN TRUST	T29	69-73-70-68	280	E	109
Dell Technologies Championship	22	70-71-71-66	278	-6	164
BMW Championship	T58	70-72-72-68	282	-2	20
FedExCup Playoffs Points (Rank): 812 (67)					
Official Money (Rank): \$1,567,014 (71)					
European Tour					
Aberdeen Asset Management Scottish Open	CUT	72-73	145		
PRESIDENTS CUP SUMMARY					
Years Overall	Fou	ırball	Foursom	es	Singles

PRESIDENTS CUP SUIVINANT				
Years	Overall	Fourball	Foursomes	Singles
First Appearance				

PGA TOUR VICTORIES (1): 2016 Frys.com Open.

WEB.COM TOUR VICTORIES (1): 2015 Web.com Tour Championship.

PRESIDENTS CUP. COM 2017 Presidents Cup Media Guide / 65



# **ADAM HADWIN**

Canada



HEIGHT: 5-8 WEIGHT: 165

BIRTHDATE: November 2, 1987

**BIRTHPLACE:** Moose Jaw, Saskatchewan, Canada **RESIDENCE:** Abbotsford, British Columbia, Canada

**TURNED PROFESSIONAL: 2009** 

2017 TOURNAMENT SUMMARY  Tournament	Position	Score	Total Score	Total Par	FedExCup Points
PGA TOUR Regular Season					
Safeway Open	CUT	73-69	142	-2	
CIMB Classic	T21	71-69-67-70	277	-11	39
Shriners Hospitals for Children Open	T27	70-64-67-72	273	-11	30
OHL Classic at Mayakoba	T10	67-66-70-67	270	-14	70
*ISPS HANDA World Cup of Golf	T11	75-68-69-66	278	-10	
CareerBuilder Challenge	2	71-69-59-70	269	-19	300
Farmers Insurance Open	T49	66-71-74-76	287	-1	8
Waste Management Phoenix Open	T12	71-66-70-66	273	-11	59
AT&T Pebble Beach Pro-Am	T39	73-69-68-73	283	-4	13
Genesis Open	T34	68-73-70-69	280	-4	20
Valspar Championship	1	68-64-67-71	270	-14	500
Arnold Palmer Invitational presented by Mastercard	6	70-70-69-71	280	-8	100
	TOO	75 74 75 70	00.4		

Masters Tournament	T36	75-74-75-70	294	+6	20
RBC Heritage	T22	71-66-71-69	277	-7	38
Valero Texas Open	T72	70-72-82-74	298	+10	3
THE PLAYERS Championship	T30	71-72-76-70	289	+1	28
DEAN & DELUCA Invitational	T53	71-71-72-70	284	+4	6
the Memorial Tournament presented by Nationwide	CUT	78-74	152	+8	
U.S. Open	T60	68-74-75-80	297	+9	5
Travelers Championship	T57	70-70-68-71	279	-1	5
Quicken Loans National	CUT	72-73	145	+5	
The Open Championship	CUT	71-82	153	+13	
RBC Canadian Open	CUT	75-69	144	E	
World Golf Championships-Bridgestone Invitational	T5	68-69-67-69	273	-7	101
PGA Championship	CUT	79-76	155	+13	

 FedExCup Playoffs

 THE NORTHERN TRUST
 CUT
 71-72
 143
 +3

 Dell Technologies Championship
 T13
 70-65-68-73
 276
 -8
 221

 BMW Championship
 T40
 71-71-70-65
 277
 -7
 58

 TOUR Championship
 23
 71-67-73-70
 281
 +1
 156

 FedExCup Playoffs Points (Rank): 362 (26) \*

 Official Money (Rank): \$3,455,012 (19)

PRESIDENTS CUP SUMMARY				
Years	Overall	Fourball	Foursomes	Singles
First Appearance				

PGA TOUR VICTORIES (1): 2017 Valspar Championship.

WEB.COM TOUR VICTORIES (2): 2014 Chile Classic, Chiquita Classic.

INTERNATIONAL VICTORIES (2): 2010 Desert Dunes Classic [Can]. 2011 Pacific Colombia Tour [Can].

## PRESIDENTS CUP MATCHES

First Appearance

# DELL TECHNOLOGIES MATCH PLAY

IN/F

66 / 2017 Presidents Cup Media Guide PRESIDENTS CUP. COM



# SI WOO KIM

Korea



**HEIGHT:** 5-11 **WEIGHT:** 182

BIRTHDATE: June 28, 1995 **BIRTHPLACE:** Seoul, South Korea **RESIDENCE:** Fullerton, California **TURNED PROFESSIONAL: 2012** 

PGA TOUR Regular Season		Score	Score	Par	FedExCup Points
DOA TOUR D					
PGA TOUR Regular Season	Position	Scores	Score	Par	Points
CIMB Classic	T10	70-66-73-66	275	-13	62
World Golf Championships-HSBC Champions	T63	74-81-72-69	296	+8	
OHL Classic at Mavakoba	W/D				
The RSM Classic	CÚT	70-69	139	-3	
SBS Tournament of Champions	T30	75-70-69-78	292	E	2
Farmers Insurance Open	W/D	83	83	+11	
Waste Management Phoenix Open	CUT	75-73	148	+6	
AT&T Pebble Beach Pro-Am	CUT	78-72-77	227	+12	
Genesis Open	CUT	75-68	143	+1	
The Honda Classic	CUT	69-72	141	+1	
World Golf Championships-Mexico Championship	T72	71-75-77-76	299	+15	
Valspar Championship	W/D	81	81	+10	
Arnold Palmer Invitational presented by Mastercar		71-71-74-75	291	+3	
WGC-Dell Technologies Match Play	T30	71717170	201	10	2
Shell Houston Open	W/D	76	76	+4	
Masters Tournament	CUT	75-81	156	+12	
Valero Texas Open	T22	70-72-71-73	286	-2	3
Zurich Classic of New Orleans	CUT	74-67	200	-3	
THE PLAYERS Championship	1	69-72-68-69	278	-10	60
DEAN & DELUCA Invitational	CUT	72-73	145	+5	
the Memorial Tournament presented by Nationwic		76-71	147	+3	
U.S. Open	T13	69-70-68-75	282	-6	6
Quicken Loans National	CUT	79-73	152	+12	
The Greenbrier Classic	CUT	71-70	141	+1	
The Open Championship	CUT	70-76	146	+6	
World Golf Championships-Bridgestone Invitationa		73-69-71-73	286	+6	
PGA Championship	W/D	79	79	+8	
	VV/D	70	7.5	10	
FedExCup Playoffs THE NORTHERN TRUST	TAO	70 00 70 70	204	. 1	
	T43	72-69-70-73	284	+4	4
Dell Technologies Championship	T40	71-70-72-70	283	-1	5
BMW Championship FedExCup Playoffs Points (Rank): 956 (54)	T58	72-71-72-67	282	-2	2
Official Money (Rank): \$2,681,176 (36)					
PRESIDENTS CUP SUMMARY					
Years Overall First Appearance	Ī	ourball Fo	oursomes		Singles

PGA TOUR VICTORIES (2): 2016 Wyndham Championship. 2017 THE PLAYERS Championship. WEB.COM TOUR VICTORIES (1): 2015 Stonebrae Classic.

# PRESIDENTS CUP MATCHES

First Appearance

**DELL TECHNOLOGIES MATCH PLAY (1-1-1) 2017 (T30):** G1: lost to Phil Mickelson, 5 and 3; G2: halved with J.B. Holmes; G3: beat Daniel Berger, 1-up

PRESIDENTS CUP. COM 2017 Presidents Cup Media Guide / 67



Years

2015

# ANIRBAN LAHIRI (law-HERE-ree)

India

**HEIGHT:** 5-9 **WEIGHT: 165** BIRTHDATE: June 29, 1987 **BIRTHPLACE:** India

RESIDENCE: Bangalore, India **TURNED PROFESSIONAL: 2007** 

Tournament	Position	Score	Total Score	Total Par	FedExCup Points
PGA TOUR Regular Season					
CIMB Classic	T3	66-66-65-72	269	-19	163
OHL Classic at Mayakoba	T28	69-67-66-72	274	-10	27
The RSM Classic	T13	68-67-70-65	270	-12	52
Sony Open in Hawaii	CUT	70-72	142	+2	
CareerBuilder Challenge	T25	69-72-64-73	278	-10	30
Genesis Open	T64	70-67-76-73	286	+2	4
The Honda Classic	T11	65-68-71-71	275	-5	65
Arnold Palmer Invitational presented by Mastercard	CUT	79-72	151	+7	
RBC Heritage	T44	67-70-75-70	282	-2	Ç
Valero Texas Open	T72	69-75-78-76	298	+10	3
THE PLAYERS Championship	CUT	75-75	150	+6	
AT&T Byron Nelson	CUT	75-73	148	+8	
DEAN & DELUCA Invitational	CUT	76-71	147	+7	
the Memorial Tournament presented by Nationwide	T2	74-70-69-65	278	-10	245
Travelers Championship	T17	73-63-71-67	274	-6	43
The Open Championship	CUT	73-73	146	+6	
RBC Canadian Open	CUT	70-73	143	-1	
PGA Championship	75	72-73-76-78	299	+15	3
FedExCup Playoffs					
Wyndham Championship	T28	65-66-68-72	271	-9	25
THE NORTHERN TRUST	CUT	75-74	149	+9	
Dell Technologies Championship	T56	72-70-73-71	286	+2	22
BMW Championship	T9	67-71-68-66	272	-12	300
FedExCup Playoffs Points (Rank): 989 (51)					
Official Money (Rank): \$1,944,288 (49)					
European Tour					
Omega Dubai Desert Classic	T19	69-75-70-68	282		\$29,105.80
Aberdeen Asset Management Scottish Open	T32	76-67-76-66	285		\$48,955.32
				Total	\$78,06

BEST PGA TOUR CAREER FINISH: T2—2017 the Memorial Tournament presented by Nationwide.

**Fourball** 

0-1-0

**Foursomes** 

0-1-0

Singles

0-1-0

**Overall** 

INTERNATIONAL VICTORIES (18): 2009 Haryana Open [India], 2009 BILT Open [India], 2010 Players Championship [India], 2010 Players Championship [India], 2010 BILT Open [India], 2011 Players Championship [India], 2011 Players Championship [India], 2011 Players Championship [India], 2011 Panasonic Open [Asia], 2012 SAIL-SBI Open [Asia], 2013 SAIL-SBI Open [Asia], 2013 Players Championship [India], 2013 Eagleburg Open [India], 2013 Tour Championship [India], 2014 CIMB Niaga Indonesian Masters [Asia], 2014 CIMB Niaga Indonesian Masters [Asia 2014 Venetian Macau Open [Asia], 2015 Maybank Malaysian Open [Eur], 2015 Hero Indian Open [Eur]

## PRESIDENTS CUP MATCHES (0-3-0)

## 2015 (0-3-0)

Foursomes: Rickie Fowler/Jimmy Walker (U.S.) def. Anirban Lahiri/

Thongchai Jaidee, 5 and 4

Four-ball: Mickelson/Z. Johnson (U.S.) def. Scott/Lahiri, 3 and 2 Singles: Kirk (U.S.) def. Lahiri, 1-up

# DELL TECHNOLOGIES MATCH PLAY (2-3-1)

2015 (T34): R1: def. Ryan Palmer, 4 and 2; R2: lost to Justin Rose, 19

holes; R3: lost to Marc Leishman, 1 up

2016 (T28): G1: lost to Matt Kuchar, 6 and 5; G2: halved with Justin Rose; G3: beat Fabian Gomez, 4 and 2

68 / 2017 Presidents Cup Media Guide PRESIDENTS CUP. COM



# MARC LEISHMAN (LEESH-mun)

**Australia** 



**HEIGHT:** 6-2 **WEIGHT: 200** 

BIRTHDATE: October 24, 1983

BIRTHPLACE: Warrnambool, Victoria, Australia

RESIDENCE: Virginia Beach, Virginia **TURNED PROFESSIONAL: 2005** 

Tournament	Position	Score	Total Score	Total Par	FedExCup Points
PGA TOUR Regular Season					
CIMB Classic	5	69-65-71-66	271	-17	110
OHL Classic at Mayakoba	T24	70-65-69-69	273	-11	35
*ISPS HANDA World Cup of Golf	T9	74-68-70-65	277	-11	
Sony Open in Hawaii	T20	68-66-66-68	268	-12	39
Farmers Insurance Open	T20	69-72-68-73	282	-6	38
Waste Management Phoenix Open	T24	68-69-65-73	275	-9	30
Genesis Open	CUT	67-76	143	+1	
The Honda Classic	T27	67-70-68-73	278	-2	26
Arnold Palmer Invitational presented by Mastercard	1	71-66-71-69	277	-11	500
WGC Dell Technologies Match Play	T9				68
Masters Tournament	T43	73-74-78-71	296	+8	14
RBC Heritage	T44	68-69-74-71	282	-2	9
THE PLAYERS Championship	CUT	73-75	148	+4	
AT&T Byron Nelson	T13	68-71-68-67	274	-6	55
DEAN & DELUCA Invitational	T34	69-72-69-71	281	+1	19
the Memorial Tournament presented by Nationwide		70-70-72-71	283	-5	52
U.S. Open	T27	68-72-72-75	287	-1	33
Travelers Championship	T17	69-68-68-69	274	-6	43
Quicken Loans National	T5	66-72-72-66	276	-4	84
The Open Championship	T6	69-76-66-65	276	-4	95
World Golf Championships-Bridgestone Invitational	T41	73-71-70-69	283	+3	16
PGA Championship	T13	75-71-71-67	284	E	57
FedExCup Playoffs					
THE NORTHERN TRUST	CUT	71-72	143	+3	
Dell Technologies Championship	3	67-69-65-70	271	-13	760
BMW Championship	11	62-64-68-67	261	-23	2,000
TOUR Championship	T24	71-71-69-72	283	+3	145
FedExCup Playoffs Points (Rank): 1,441 (6) * Official Money (Rank): \$5,866,390 (7)					
PRESIDENTS CUP SUMMARY					
Years Overall		ırball	Foursom	es	Singles
2013, 2015 3-4-1	0	-2-0	1-2-0		2-0-0

PGA TOUR VICTORIES (3): 2012 Travelers Championship. 2017 Arnold Palmer Invitational presented by Mastercard, BMW Championship.

WEB.COM TOUR VICTORIES (1): 2008 WNB Golf Classic.

INTERNATIONAL VICTORIES (5): 2006 Jisan Resort Open [Kor], 2006 Queensland Cairns Classic [Aus], 2006 Toyota Southern Classic [Aus], 2007 Toyota Southern Classic [Aus], 2015 Nedbank Golf Challenge [Eur]

## PRESIDENTS CUP MATCHES (3-4-1)

## 2015 (1-2-1):

Foursomes: Jordan Spieth/Dustin Johnson (U.S.) def. Danny Lee/Marc Leishman, 4 and 3

Four-ball: Holmes/Watson (U.S.) def. Leishman/Bowditch, 2-up Foursomes: Watson/Homes (U.S.) halved with Scott/Leishman Singles: Leishman (Int.) def. Spieth, 1-up

## 2013 (2-2-0)

Four-ball: Matt Kuchar/Tiger Woods (U.S.) def. Angel Cabrera/Marc Leishman (Int.), 5 and 4

Foursomes: Angel Cabrera/Marc Leishman (Intl.) def. Webb Simpson/ Brandt Snedeker (U.S.), 2 and 1

Foursomes: Jason Dufner/Zach Johnson (U.S.) def. Richard Sterne/Marc Leishman (Intl.), 4 and 3

Singles: Marc Leishman (Int.) def. Matt Kuchar (U.S.), 1 up

## DELL TECHNOLOGIES MATCH PLAY (5-6-1)

**2014** (T33): R1: lost to Sergio Garcia, 22 holes **2015** (T9): R1: def. Justin Rose, 3 and 2; R2: def. Ryan Palmer, 4 and 3; R3: def. Anirban Lahiri, 1-up; R4: lost to Gary Woodland, 2 and 1 **2016** (T51): G1: halved with Ryan Moore; G2: lost to Lee Westwood, 1-down; G3: lost to Sergio Garcia, 5 and 4Add a section for 2017 (T9): G1: beat Lee Westwood, 3 and 2; G2: lost to Pat Perez, 2 and 1; G3: beat Jason Day, concession (WD); R4: lost to Phil Mickelson, 4 and 3

PRESIDENTS CUP. COM 2017 Presidents Cup Media Guide / 69



# HIDEKI MATSUYAMA (MAH-TSU-YAH-MAH)

Japan



**HEIGHT:** 5-11 **WEIGHT: 198** 

BIRTHDATE: February 25, 1992 BIRTHPLACE: Ehime, Japan RESIDENCE: Sendai, Japan **TURNED PROFESSIONAL: 2013** 

Tournament	Position	Score	Score	Par	FedExCup Points
PGA TOUR Regular Season					
CIMB Classic	2	69-64-69-66	268	-20	300
World Golf Championships-HSBC Champions	1	66-65-68-66	265	-23	550
*ISPS HANDA World Cup of Golf	T6	73-65-71-65	274	-14	
*Hero World Challenge	1	65-67-65-73	270	-18	
SBS Tournament of Champions	2	69-68-66-70	273	-19	300
Sony Open in Hawaii	T27	66-67-67-69	269	-11	27
Farmers Insurance Open	T33	71-70-71-72	284	-4	21
Waste Management Phoenix Open	P1	65-68-68-66	267	-17	500
Genesis Open	CUT	68-80	148	+6	
World Golf Championships-Mexico Championship	T25	72-72-66-71	281	-3	39
Arnold Palmer Invitational presented by Mastercard	T45	73-69-72-76	290	+2	10
WGC-Dell Technologies Match Play	T51				8
Masters Tournament	T11	76-70-74-67	287	-1	68
Zurich Classic of New Orleans	T32	69-66-75-65		-13	
THE PLAYERS Championship	T22	72-71-76-69	288	E	40
the Memorial Tournament presented by Nationwide	T45	70-74-76-70	290	+2	10
U.S. Open	T2	74-65-71-66	276	-12	270
The Open Championship	T14	68-72-66-72	278	-2	58
World Golf Championships-Bridgestone Invitational	1	69-67-67-61	264	-16	550
PGA Championship	T5	70-64-73-72	279	-5	115
FedExCup Playoffs					
THE NORTHERN TRUST	CUT	74-69	143	+3	
Dell Technologies Championship	T23	72-71-70-66	279	-5	152
BMW Championship	T47	72-68-70-69	279	-5	37
TOUR Championship	T26	75-68-73-70	286	+6	133
FedExCup Playoffs Points (Rank): 1,093 (8) * Official Money (Rank): \$8,380,569 (4)					
Europoon Tour					
European Tour Dubai Duty Free Irish Open	T14	67-68-72-68	275	Total	\$94,631.9 \$94,63

Υ			
Overall	Fourball	Foursomes	Singles
3-4-2	1-1-1	1-2-0	1-1-0
		Overall Fourball	Overall Fourball Foursomes

PGA TOUR VICTORIES (5): 2014 the Memorial Tournament presented by Nationwide Insurance. 2016 Waste Management Phoenix Open. 2017 World Golf Championships-HSBC Champions, Waste Management Phoenix Open, World Golf Championships-Bridgestone Invitational.

INTERNATIONAL VICTORIES (8): 2011 Mitsui Sumitomo Visa Taiheiyo [Jpn], 2013 Tsuruya Open [Jpn], 2013 Diamond Cup Golf [Jpn], 2013 Fujisankei Classic [Jpn], 2013 Casio World Open [Jpn], 2014 Dunlop Phoenix [Jpn], 2016 Japan Open Golf Championship [Jpn], 2016 Taiheiyo Masters [Jpn]

OTHER VICTORIES: (1): 2016 Hero World Challenge

## PRESIDENTS CUP MATCHES (3-4-2)

## 2015 (2-1-1):

Foursomes: Bubba Watson/J.B. Holmes (U.S.) def. Adam Scott/Hideki Matsuyama, 3 and 2

Foursomes: Haas/Kuchar (U.S.) halved with Matsuyama/Bae Four-ball: Matsuyama/Bae (Int.) def. Walker/Kirk, 6 and 5

Singles: Matsuyama (Int.) def. Holmes, 1-up

## 2013 (1-3-1)

Four-ball: Bill Haas/Webb Simpson (U.S.) halved with Adam Scott/Hideki Matsuyama (Int.)

Foursomes: Adam Scott/Hideki Matsuyama (Int.) def. Zach Johnson/Jason

Dufner (U.S.), 2 and 1
Four-ball: Tiger Woods/Matt Kuchar (U.S.) def. Adam Scott/Hideki

Matsuyama (Int.), 1 up Foursomes: Bill Haas/Steve Stricker (U.S.) def. Adam Scott/Hideki

Matsuyama (Int.), 4 and 3

Singles: Hunter Mahan (U.S.) def. Hideki Matsuyama (Int.), 3 and 2

# DELL TECHNOLOGIES MATCH PLAY (6-5-1)

2014 (T17): R1: def. Martin Kaymer, 2 and 1; R2: lost to Graeme McDowell, 1-down

**2015 (T9):** R1: def. Alexander Levy, 5 and 4; R2: def. Joost Luiten, 2-up; R3: def. Kevin Na, 5 and 4; R4: lost to Rory McIlroy, 6 and 5 **2016 (T18):** G1: lost to Rafa Cabrera-Bello, 1-down, G2: beat Soren

Kjeldsen, 4 and 2; G3: beat Kevin Kisner, 3 and 2 2017 (T51): G1: halved with Jim Furyk; G2: lost to Ross Fisher, 2 and 1; G3: lost to Louis Oosthuizen, 6 and 4

70 / 2017 Presidents Cup Media Guide PRESIDENTS CUP. COM



# LOUIS OOSTHUIZEN (LOU-wee WEST-haze-un)

**South Africa** 



HEIGHT: 5-10 WEIGHT: 180

BIRTHDATE: October 19, 1982 BIRTHPLACE: Mossel Bay, South Africa RESIDENCE: Pinnacle Point, South Africa

**TURNED PROFESSIONAL: 2002** 

Tournament	Position	Score	Total Score	Total Par	FedExCup Points
PGA TOUR Regular Season					
World Golf Championships-HSBC Champions	T45	71-75-69-74	289	+1	12
*Hero World Challenge	9	67-67-73-72	279	-9	
Farmers Insurance Open	T41	71-72-70-73	286	-2	12
Waste Management Phoenix Open	3	68-67-68-65	268	-16	190
The Honda Classic	T21	70-70-68-69	277	-3	38
World Golf Championships-Mexico Championship	T48	73-72-73-68	286	+2	10
Arnold Palmer Invitational presented by Mastercard	T28	70-73-71-73	287	-1	27
WGC-Dell Technologies Match Play	T17				44
Masters Tournament	T41	77-71-76-71	295	+7	16
Zurich Classic of New Orleans	T24	70-67-70-66		-15	{
THE PLAYERS Championship	T2	69-66-73-73	281	-7	270
AT&T Byron Nelson	T18	69-70-66-70	275	-5	48
U.S. Open	T23	74-70-68-73	285	-3	42
The Open Championship	CUT	78-74	152	+12	
World Golf Championships-Bridgestone Invitational	T50	74-72-67-73	286	+6	7
PGA Championship	T2	70-67-71-70	278	-6	230
FedExCup Playoffs					
THE NORTHERN TRUST	T10	67-72-68-69	276	-4	249
Dell Technologies Championship	T30	69-69-74-69	281	-3	100
BMW Championship	T63	77-74-66-67	284	Е	17
FedExCup Playoffs Points (Rank): 1,321 (31)					
Official Money (Rank): \$3,105,421 (25)					
Tournament					
ISPS HANDA World Super 6 Perth	5				\$74,200.00
· ·				Total	\$74,200

PRESIDENTS CUP SUM	MARY			
Years	Overall	Fourball	Foursomes	Singles
2013, 2015	5-3-2	3-1-0	2-2-0	0-0-2

# PGA TOUR VICTORIES (1): 2010 The Open Championship.

INTERNATIONAL VICTORIES (12): 2004 Vodacom Origins of Golf-Arabella [SAf], 2007 Dimension Data Pro-Am [SAf], 2007 Telekom PGA Championship [SAf], 2007 Platinum Classic [SAf], 2008 Telekom PGA Championship [SAf], 2010 Open de Golf de Andalucia [Eur], 2011 Africa Open [Eur], 2012 Africa Open [Eur], 2012 Maybank Malaysian Open [Eur], 2013 Volvo Golf Champions [Eur], 2014 Volvo Golf Champions [Eur], 2016 ISPS HANDA Perth International [Eur]

## PRESIDENTS CUP MATCHES (5-3-2)

## 2015 (4-0-1)

Foursomes: Louis Oosthuizen/Branden Grace (Int.). def. Matt Kuchar/Patrick Reed, 3 and 2

Four-ball: Oosthuizen/Grace (Int.) def. Spieth/D. Johnson, 4 and 3 Foursomes: Oosthuizen/Grace (Int.) def. Reed/Fowler, 3 and 2 Four-ball: Oosthuizen/Grace (Int.) def. Watson/Holmes, 1-up Singles: Oosthuizen (Int.) halved with Reed

## 2013 (1-3-1)

Four-ball: Louis Oosthuizen/Charl Schwartzel (Intl.) def. Phil Mickelson/Keegan Bradley (U.S.), 2 and 1

Foursomes: Matt Kuchar/Tiger Woods (U.S.) def. Louis Oosthuizen/Charl Schwartzel (Intl.), 4 and 2

Four-ball: Brandt Snedeker/Hunter Mahan (U.S.) def. Louis Oosthuizen/Charl Schwartzel (Intl.), 2 up

Foursomes: Webb Simpson/Brandt Snedeker (U.S.) def. Louis Oosthuizen/Charl Schwartzel (Intl.) 1-up

Singles: Louis Oosthuizen (Int.) halved with Webb Simpson (U.S.)

# DELL TECHNOLOGIES MATCH PLAY (17-8-0)

2009 (T33): R1:lost to Rory McIlroy, 2 and 1

2011 (T33): R1:lost to Bo Van Pelt, 2-down

2012 (T17): R1: def. Aaron Baddeley, 2 and 1; R2: lost to Steve Stricker, 1-down

2013 (T17): R1:def. Richie Ramsay, 2 and 1; R2: lost to Robert Garrigus, 3 and 2

2014 (T5): R1: def. Nick Watney, 1-up; R2: def. Henrik Stenson, 4 and 3; R3: def. Webb Simpson, 5 and 4; QF: lost to Jason Day, 2 and 1

2015 (T5): R1: def. Keegan Bradley, 6 and 5; R2: def. Miguel Angel Jimenez, 2-up; R3: def. Bubba Watson, 19 holes; R4: def. Rickie Fowler, 1-up; QF: lost to Jim Furyk, 4 and 2

2016 (2): G1: beat Matt Jones, 2 and 1; G2: beat Bernd Wiesberger, 2 and 1; G3: beat Andy Sullivan, 4 and 2; R4: beat Jordan Spieth, 4 and 2; QF: beat Dustin Johnson, 2 and 1; SF: beat Rafa Cabrera-Bello, 4 and 3; Championship: lost to Jason Day 5 and 4

2017 (T17): G1: beat Ross Fisher, 4 and 3; G2: lost to Jim Furyk, 3 and 2; G3: beat Hideki Matsuyama, 6 and 4

PRESIDENTSCUP.COM 2017 Presidents Cup Media Guide / 71



# CHARL SCHWARTZEL (CHAR-ul SCHWORT-zul)

South Africa



HEIGHT: 5-11 WEIGHT: 160

BIRTHDATE: August 31, 1984

BIRTHPLACE: Johannesburg, South Africa RESIDENCE: Verceeniging, South Africa TURNED PROFESSIONAL: 2002

Tournament	Position	Score	Total Score	Total Par	FedExCup Points
PGA TOUR Regular Season					
World Golf Championships-HSBC Champions	T30	72-71-72-71	286	-2	28
SBS Tournament of Champions	DNS				
Genesis Open	CUT	74-74	148	+6	
World Golf Championships-Mexico Championship	T38	71-68-70-75	284	Е	17
Valspar Championship	6	70-70-67-68	275	-9	100
Arnold Palmer Invitational presented by Mastercard	T45	72-71-72-75	290	+2	10
WGC-Dell Technologies Match Play	T17				44
Masters Tournament	3	74-72-68-68	282	-6	210
THE PLAYERS Championship	CUT	76-74	150	+6	
AT&T Byron Nelson	W/D	70-69	139	-1	
the Memorial Tournament presented by Nationwide		70-71-71-76	288	Е	19
FedEx St. Jude Classic	T2	65-66-74-66	271	-9	245
U.S. Open	CUT	71-76	147	+3	
The Open Championship	T62	66-78-71-71	286	+6	
World Golf Championships-Bridgestone Invitational	T24	70-69-70-69	278	-2	3
PGA Championship	T48	74-70-72-73	289	+5	9!
FedExCup Playoffs					
Dell Technologies Championship	T25	75-69-69-67	280	-4	130
BMW Championship	T27	69-73-66-67	275	-9	11
FedExCup Playoffs Points (Rank): 1,081 (44)					
Official Money (Rank): \$2,156,035 (43)					
European Tour					
Porsche European Open	T12	67-71-73-69	280		\$37,196.0
				Total	\$37.19

PRESIDENTS CUP SUMMARY				
Years	Overall	Fourball	Foursomes	Singles
2011, 2013, 2015	6-7-1	4-2-0	0-4-1	2-1-0

PGA TOUR VICTORIES (2): 2011 Masters Tournament. 2016 Valspar Championship.

INTERNATIONAL VICTORIES (12): 2005 Alfred Dunhill Championship [Eur]. 2006 Vodacom Tour Championship [SAf]. 2007 Open de Espana [Eur]. 2008 Madrid Masters [Eur]. 2010 Africa Open [Eur], Joburg Open [Eur]. 2011 Joburg Open [Eur]. 2012 Thailand Golf Championship [Asia]. 2013 Alfred Dunhill Championship [Eur], Nanshan China Masters [OneAsia]. 2015 Alfred Dunhill Championship [Eur]. 2016 Tshwane Open [Eur].

#### PRESIDENTS CUP MATCHES (6-7-1)

#### 2015 (2-3-0)

Four-ball: Charl Schwartzel/Thongchai Jaidee (Int.) def. Bill Haas/Chris Kirk, 2 and 1

Foursomes: Spieth/D. Johnson (U.S.) def. Day/Schwartzel, 1-up

Four-ball: Spieth/Reed (U.S.) def. Day/Schwartzel, 3 and 2 Singles: Mickelson (U.S.) def. Schwartzel, 5 and 4

#### 2013 (2-3-0)

Four-ball: Louis Oosthuizen/Charl Schwartzel (Intl.) def. Phil Mickelson/ Keegan Bradley (U.S.), 2 and 1

Foursomes: Matt Kuchar/Tiger Woods (U.S.) def. Louis Oosthuizen/Charl Schwartzel (Intl.), 4 and 2

Four-ball: Brandt Snedeker/Hunter Mahan (U.S.) def. Louis Oosthuizen/ Charl Schwartzel (Intl.), 2 up

Foursomes: Webb Simpson/Brandt Snedeker (U.S.) def. Louis Oosthuizen/ Charl Schwartzel (Intl) 1-up Singles: Charl Schwartzel (Int.) def. Keegan Bradley (U.S.), 2 and 1

#### 2011 (3-1-1)

Foursomes: Bill Haas/Nick Watney (U.S.) halved with Geoff Ogilvy/Charl Schwartzel

Four-ball: Charl Schwartzel/Retief Goosen (International) def. Hunter\_Mahan/David Toms, 2 and 1

Foursomes: Hunter Mahan/David Toms (U.S.) def. Retief Goosen/Charl Schwartzel, 5, and 4

Four-ball: Retief Goosen/Charl Schwartzel (Intl') def. Bubba Watson/ Webb Simpson, 2 and 1.

Singles Charl Schwartzel (International) def. Dustin Johnson, 2 and 1

#### DELL TECHNOLOGIES MATCH PLAY (13-9-0)

2009 (T17): R1: def. Sergio Garcia, 1-up; R2: lost to lan Poulter, 1-down 2010 (T9): R1: def. Hunter Mahan, 2 and 1; R2: def. Jim Furyk, 3 and 2; R3: lost to Stewart Cink, 19 holes

2011 (T17): R1: def. Ryo Ishikawa, 20 holes; R2: lost to Matteo Manassero,

2012 (T17) R1: def. Gary Woodland, 4 and 2; R2: lost to Sang Moon Bae, 1-down

2013 (T33) R1: lost to Russell Henley, 1-down

**2014 (T17):** R1: def. Kevin Stadler, 3 and 2; R2: lost to Jim Furyk, 3 and 2 **2015 (T9):** R1: def. Victor Dubuisson, 5 and 4; R2: def. Dustin Johnson, 20 holes; R3: def. Matt Jones, 20 holes; R4: lost to Paul Casey, 3 and 1

**2016 (T18):** G1: beat Danny Lee, 1-up; G2: beat Charley Hoffman, 3 and 2; G3: lost to Brandt Snedeker, 5 and 3

**2017 (T17):** G1: beat Byeong Hun An, 6 and 5; G2: beat Joost Luiten, 4 and 3; G3: lost to Paul Casey, 4 and 3



2003, 2005, 2007, 2009, 2011, 2013

2015

# **ADAM SCOTT**

Australia



**HEIGHT:** 6-0 **WEIGHT: 180** 

BIRTHDATE: July 16, 1980 BIRTHPLACE: Adelaide, Australia **RESIDENCE:** Crans sur Sierre, Switzerland

**TURNED PROFESSIONAL: 2000** 

Tournament	Position	Score	Total Score	Total Par	FedExCup Points
PGA TOUR Regular Season					
CIMB Classic	T10	70-69-66-70	275	-13	62
World Golf Championships-HSBC Champions	T14	69-80-64-66	279	-9	61
*ISPS HANDA World Cup of Golf	T9	74-68-70-65	277	-11	
Genesis Open	T11	68-69-68-70	275	-9	63
The Honda Classic	T14	68-69-71-68	276	-4	51
World Golf Championships-Mexico Championship	T45	73-76-68-68	285	+1	12
Shell Houston Open	CUT	68-77	145	+1	
Masters Tournament	T9	75-69-69-73	286	-2	85
Wells Fargo Championship	T36	71-74-72-70	287	-1	18
THE PLAYERS Championship	T6	70-72-71-70	283	-5	98
the Memorial Tournament presented by Nationwide	T31	76-66-71-74	287	-1	24
FedEx St. Jude Classic	T10	71-64-71-68	274	-6	61
U.S. Open	CUT	72-75	147	+3	
The Open Championship	T22	69-74-70-67	280	E	42
World Golf Championships-Bridgestone Invitational	T13	68-71-69-68	276	-4	61
PGA Championship	T61	71-76-74-71	292	+8	5
FedExCup Playoffs					
Dell Technologies Championship	CUT	71-75	146	+4	
FedExCup Playoffs Points (Rank): 642 (79) Official Money (Rank): \$1,695,143 (64)					
European Tour					
Aberdeen Asset Management Scottish Open	T35	69-71-78-68	286		\$41,612.02
				Total	\$41,612
PRESIDENTS CUP SUMMARY					
Years Overall	Fou	ırballl	Foursom	ies	Singles

PGA TOUR VICTORIES (13): 2003 Deutsche Bank Championship. 2004 THE PLAYERS Championship, Booz Allen Classic. 2006 THE TOUR Championship presented by Coca-Cola. 2007 Shell Houston Open. 2008 EDS Byron Nelson Championship. 2010 Valero Texas Open. 2011 World Golf Championships-Bridgestone Invitational. 2013 Masters Tournament, The Barclays. 2014 Crowne Plaza Invitational at Colonial. 2016 The Honda Classic, World Golf Championships-Cadillac Championship.

5-6-3

4-8-2

13-17-5

INTERNATIONAL VICTORIES (13): 2001 Alfred Dunhill PGA Championship [SAf]. 2002 Qatar Masters [Eur], Gleneagles Scottish PGA Championship [Eur]. 2003 Scandic Carlsberg Scandinavian Masters [Eur]. 2005 Singapore Open [Asia]. Johnnie Walker Classic [Eur]. 2006 Singapore Open [Asia]. 2008 Commercialbank Oatar Masters [Eur]. 2009 Australian Open [Aus]. 2010 Barclays Singapore Open [Asia]. 2012 Talisker Masters [Aus]. 2013 Australian PGA Championship [Aus], Talisker Masters [Aus].

OTHER VICTORIES: (2): 2005 Nissan Open [unofficial, 36 holes]. 2013 ISPS Handa World Cup [with Jason Dayl.

#### PRESIDENTS CUP MATCHES (13-17-5)

#### 2015 (1-2-2)

Foursomes: Bubba Watson/J.B. Holmes (U.S.) def. Adam Scott/Hideki

Matsuyama, 3 and 2
Four-ball: Mickelson/Z. Johnson (U.S.) halved with Scott/Day
Foursomes: Watson/Homes (U.S.) halved with Scott/Leishman
Four-ball: Mickelson/Z. Johnson (U.S.) def. Scott/Lahiri, 3 and 2
Singles: Scott (Int.) def. Fowler, 6 and 5

### 2013 (2-2-1)

Four-ball: Bill Haas/Webb Simpson (U.S.) halved with Adam Scott/Hideki Matsuvama (Int.)

Foursomes: Adam Scott/Hideki Matsuyama (Int.) def. Zach Johnson/Jason Dufner (U.S.), 2 and 1

Four-ball: Tiger Woods/Matt Kuchar (U.S.) def. Adam Scott/Hideki

Matsuyama (Int.), 1 up Foursomes: Bill Haas/Steve Stricker (U.S.) def. Adam Scott/Hideki Matsuyama (Int.) , 4 and 3

Singles: Adam Scott (Int.) def. Bill Haas (U.S.), 2 and 1

#### 2011 (2-3-0)

K.J. Choi/Adam Scott (International) def. Tiger Woods/Steve Stricker, 7

Phil Mickelson/Jim Furyk (U.S.) def. Adam Scott/Kyung-tae Kim, 2 and 1 Dustin Johnson/Tiger Woods(U.S.) def. Adam Scott/K.J. Choi, 3 and 2 Jim Furyk/Nick Watney (U.S.) def. Adam Scott/Ernie Els, 1-up Adam Scott (International) def. Phil Mickelson, 2 and 1

### 2009 (1-4-0)

Foursomes: Adam Scott/Ernie Els (Int.) def. Hunter Mahan/Sean O'Hair,

Four-ball: Phil Mickelson/Justin Leonard (U.S.) def. Retief Goosen/Adam Scott, 3 and 2

Foursomes: Justin Leonard/Jim Furyk (U.S.) def. Ernie Els/Adam Scott, 4 and 2

Four-ball: Anthony Kim/Jim Furvk (U.S.) def. Angel Cabrera/Adam Scott. 2-up

Singles: Stewart Cink (U.S) def. Adam Scott

#### 2007 (1-3-1)

Foursomes: Hunter Mahan/Steve Stricker (U.S.) def. Adam Scott/Geoff Ogilvv, 3 and 2

Four-ball: Stricker/Scott Verplank (U.S.) def. Scott/K.J. Choi, 2 and 1 Foursomes: Tiger Woods/Jim Furyk (U.S.) def. Scott/Ernie Els, 4 and 3 Four-hall: Scott/Retief Goosen (Int.) halved with Phil Mickelson/Woody Austin

Singles: Scott (Int.) def. Zach Johnson, 2 and 1

#### 2005 (3-1-1)

4-3-0

Foursomes Adam Scott/Retief Goosen def Tiger Woods/Fred Couples, 4

Four-ball Scott/Goosen def Couples/David Toms, 3 and 1 Foursomes Justin Leonard/Scott Verplank halved with Goosen/Scott

Four-ball Goosen/Scott def Verplank/Justin Leonard, 5 and 4 Singles Jim Furyk def Scott, 3 and 2

### 2003 (3-2-0)

Foursomes Ernie Els/Adam Scott (Int.) def. Justin Leonard/Jim Furyk, 1-up Els/Scott (Int.) def. DiMarco/Mickelson, 1-up

Four-ball Furyk/Haas (U.S.) def. Appleby/Scott, 6 and 5; Scott/Choi (Int.) def. Perry/Kelly, 5 and 4

Singles Howell (U.S.) def. Scott, 5 and 4

## DELL TECHNOLOGIES MATCH PLAY (15-16 -1)

2002 (T17) R1: def. Bernhard Langer, 2 and 1; R2: lost to Brad Faxon, 3 and 2 2003 (3) R1: def. Bernhard Langer, 3 and 2; R2: def. Rocco Mediate, 1-up; R3: def. Kevin Sutherland, 2 and 1: QF: def. Jav Haas, 2 and 1: SF: lost to Tiger Woods, 19 holes; Consolation: def. Peter Lonard, 1-up

2004 (T9) R1: def. Miguel Angel Jimenez, 2 and 1; R2: def. Robert Allenby, 23 holes; R3: lost to Davis Love III, 4 and 3

2005 (T5) R1: def. Trevor Immelman, 2-up; R2: def. David Howell, 2 and 1; R3: def. Sergio Garcia, 4 and 3; QF: lost to David Toms, 2 and 1

2006 (T17) R1: def. Lucas Glover, 2 and 1; R2: lost to Tom Lehman, 1-down 2007 (T33) R1: lost to Shaun Micheel, 21 holes

2008 (T17) R1: def. Brendan Jones, 2 and 1; R2: lost to Woody Austin, 19

2009 (T33) R1: lost to Sean O'Hair, 1-down

2010 (T17) R1: def. Angel Cabrera, 3 and 2; R2: lost to lan Poulter, 2 and 1

2011 (T33) R1: lost to ben Crane, 4 and 2

2012 (T33) R1: lost to Robert Rock, 1 down

2013 (T33) R1: lost to Tim Clark, 2 and 1

2015 (T52): R1: lost to Francesco Molinari, 5 and 4; R2: lost to Paul Casey, 1-up; R3: lost to Chris Kirk, 1-up

2016 (T28): G1: halved with Thomas Pieters; G2: beat Chris Wood, 3 and 2; G3: lost to Bill Haas, 1-down



# JHONATTAN VEGAS (Jonathan)

Venezuela



HEIGHT: 6-3 WEIGHT: 230

BIRTHDATE: August 19, 1984 BIRTHPLACE: Maturin, Venezuela RESIDENCE: Houston, Texas TURNED PROFESSIONAL: 2008

Tournament	Position	Score	Total Score	Total Par	FedExCup Points
PGA TOUR Regular Season		000.0	000.0		
Safeway Open	CUT	71-71	142	-2	
CIMB Classic	T45	71-71-68-72	282	- <u>-</u> 2	10
World Golf Championships-HSBC Champions	T45	79-71-73-66	289	+1	12
OHL Classic at Mayakoba	T10	69-67-65-69	270	-14	70
*ISPS HANDA World Cup of Golf	T27	74-68-76-67	285	-14	/(
SBS Tournament of Champions	T30	72-76-70-74	292	3 E	27
CareerBuilder Challenge	T34	65-75-68-71	279	-9	19
Farmers Insurance Open	T28	73-70-68-72	283	-9 -5	28
Genesis Open	T15	67-68-72-69	283	s -8	
The Honda Classic	T4	67-73-69-64	276	-8 -7	10
				/ E	
World Golf Championships-Mexico Championship	T38 T17	69-74-68-73	284	E	1`
WGC-Dell Technologies Match Play	T15	66-74-70-71	281	7	5
Shell Houston Open				-7	<u> </u>
Masters Tournament	CUT	78-76	154	+10	
Valero Texas Open	T34	69-71-73-75	288	E	2
Zurich Classic of New Orleans	CUT	70-69	4.47	-5	
THE PLAYERS Championship	CUT	78-69	147	+3	
AT&T Byron Nelson	T35	66-68-75-69	278	-2	1
DEAN & DELUCA Invitational	CUT	82-69	151	+11	
U.S. Open	CUT	77-75	152	+8	
Travelers Championship	CUT	71-73	144	+4	
Quicken Loans National	CUT	73-75	148	+8	
The Open Championship	CUT	75-76	151	+11	
RBC Canadian Open	P1	66-69-67-65	267	-21	50
World Golf Championships-Bridgestone Invitational		69-71-68-69	277	-3	5
PGA Championship	CUT	78-72	150	+8	
FedExCup Playoffs					
THE NORTHERN TRUST	T3	69-65-72-65	271	-9	65
Dell Technologies Championship	T65	73-70-74-71	288	+4	1
BMW Championship	T63	71-68-74-71	284	E	1
TOUR Championship	30	72-74-70-74	290	+10	11:
FedExCup Playoffs Points (Rank): 384 (23) * Official Money (Rank): \$2,944,737 (29)					
PRESIDENTS CUP SUMMARY	Γ	uda a II	F		Cimmi
Years Overall	Fou	ırball	Foursom	es	Singles
First Appearance					

PGA TOUR VICTORIES (3): 2011 Bob Hope Classic. 2016 RBC Canadian Open. 2017 RBC Canadian Open.

WEB.COM TOUR VICTORIES (1): 2010 Preferred Health Systems Wichita Open.

INTERNATIONAL VICTORIES (1): 2010 Argentina Open

### PRESIDENTS CUP MATCHES

First Appearance

#### DELL TECHNOLOGIES MATCH PLAY (2-1-1)

**2012 (T5)**: R1: def. lan Poulter, 4 and 3; R2: def. Charl Schwartzel, 1-up; R3: def. John Senden, 1-up; R4: lost to Rory McIlroy, 3 and 2

**2017 (T17):** G1: lost to Bubba Watson, 1-down: G2: beat Thomas Pieters, 3 and 1: G3: beat Scott Piercy, 3 and 1

Notes



# **Liberty National - Hole-by-Hole**

## Hole #1: PAR 4 / 427 yards

The opening hole at Liberty National is also one of the most demanding. It requires twoprecise golf shots; anything less leaves you vulnerable to bogey or worse. The downhilltee shot doesn't require driver, but a shot in the fairway is key to success. Water framing the entire left side of the hole makes even a short approach shot seem daunting.

### **HOLE #2: PAR 5 / 538 yards**

This par 5 gives you plenty of driving room with the exception of a fairway bunker on the right. Depending on wind conditions and quality of tee shot, this par 5 can be reached in two shots. Water starts 300 yards out and extends all the way to the green, requiring attention to be paid even to a layup shot. This large receptive green gives many interesting hole locations.

### **HOLE #3: PAR 4 / 484 yards**

The challenges on this par 4 begin on the tee box, as the landing area is framed by bunkers on both left and ride sides of the fairway. This large green is very shallow and extends left to right; an approach shot is best played from the left side of the fairway. Four is a very good score.

## **HOLE #4: PAR 5 / 611 yards**

This is the longest hole on the golf course and begins with a demanding drive from an elevated tee. For most players, this is a three shot hole. It is critical to position yourself with the best possible angle for your approach shot. A well-bunkered green that shapes left to right makes for a number of different shots required to have a good opportunity for birdie.

## HOLE #5: PAR 4 / 474 yards

This hole provides another elevated tee shot that requires the player keep short of the creek that runs across the fairway. Depending on wind conditions, a driver may not be needed. The second shot is uphill and the player's inability to see the putting surface adds an element of uncertainty.

## **HOLE #6: PAR 4 / 513 yards**

The longest par 4 on the course pointsthe players back to the clubhouse and the New York skyline. A slight dogleg right, a lateral water hazard runs the entire length of the hole on the right side. A large bunker on the left comes into play with an errant tee shot. Most players will play a mid-iron into the deepest green on the course. Three bunkers, one on the left and two on the right, frame the green, which has multiple levels and many possible hole locations.

### HOLE #7: PAR 3 / 250 yards

The longest par 3 on the course, but the yardage is a little deceptive because of the downhill tee shot. The sensible play is to play for the front right of the green, taking out the water that surrounds the entire left side and the very difficult collection area to the right.

## **HOLE #8: PAR 4 / 431 yards**

Another dramatic elevated tee shot gives the players the option to hit to the left or right of the bunkers that split the fairway. The left fairway provides the best angle to all hole locations. The green is surrounded by bunkers and there are collection areas both back and left of the green that should be avoided at all costs.

## HOLE #9: PAR 5 / yards

This reachable par 5 forces players to think carefully when planning their second shot. After a relatively easy tee shot, players are faced with a decision to either aggressively go for the green, which requires carrying the lake that fronts it, or lay up to the right and try to make birdie with a wedge. The Statue of Liberty is never out of sight and this hole offers one of the best views of the monument.

### **HOLE #10: PAR 3 / 150 yards**

The shortest hole on the golf course is Liberty National's signature hole. Located on New York Bay, it offers unobstructed views of the Statue of Liberty, The Manhattan skyline and the Verrazano Narrows Bridge. All shots will be with a wedge or short iron into a green that is well protected by bunkers, fescue and a lateral hazard surrounding the green. Players will face swirling winds that make club selection critical.

### HOLE #11: PAR 4 / 481 yards

A very strong and demanding hole which requires both length and accuracy off the tee. Two deep bunkers protect the left side and three bunkers are located on the right side of the fairway. The green is set into a natural amphitheater with one huge wrap-around bunker left. The putting surface is divided by one large undulation in the center of the green, which makes the green extremely quick from back to front.

### **HOLE #12: PAR 4 / 325 yards**

This is a short, drivable par 4. Players will gamble and try to drive the green, especially in the Four-ball matches. A waste bunker and water hazard runs up the entire right side of the hole and comes into play, especially since the wind often blows from the left. The green slopes towards the water hazard, making any shot played from the left side of the green extremely difficult, including from the lone greenside bunker on the left.

### **HOLE #13: PAR 4 / 445 yards**

A strong, straightforward par 4 that plays back towards the Bay, often played into the wind. A series of bunkers line the left side of the fairway, with two bunkers and fescue on the right side. The two-tiered green is unique in that the left side is higher than the right. Two large bunkers protect all center and right pin placements. The putting surface is also protected by slopes on the left side and heavy rough to the rear of the green. Expect to see a wide variety of shots played should anyone miss this green in two.

## HOLE #14: PAR 4 / 490 yards

The entire hole sits on the Bay with unobstructed views of the Statue of Liberty. Players will face a demanding tee shot which is lined by deep bunkers on each side and a variety of wind conditions, especially in the afternoon. The green slopes from back to front and is protected by three bunkers, making club selection critical on the second shot. Look for this green to be extremely quick, especially when the wind kicks up.

# Liberty National - Hole-by-Hole

## HOLE #15: PAR 4 / 398 yards

This is a short dogleg right requiring an accurate tee shot to avoid the water hazard that lines the right side and creek that runs across the end of the fairway. Players will hit a short iron or wedge into a green that is protected by deep bunkers on the left. Pin placements on the rear of the green tend to be very quick with severe breaks, while front pin placements are very accessible and likely will be rewarded with a flat putt for birdie.

## **HOLE #16: PAR 3 / 219 yards**

Facing directly towards the Statue of Liberty, this hole plays differently from day to day and often changes throughout the round due to changing winds. Liberty's second-longest par 3, expect players to hit a mid to long iron into a green that is well protected by a large bunker to the left side and a single bunker that frames the right.

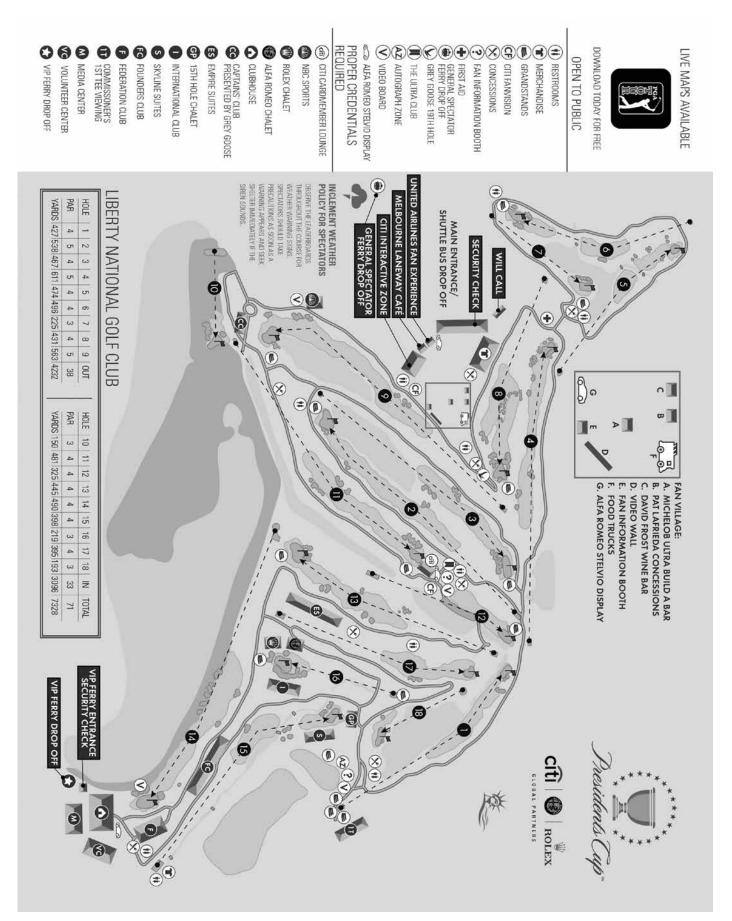
### HOLE #17: PAR 4 / 395 yards

Accuracy off the tee is required. The left side of the fairway slopes severely left, leaving the player with a blind second shot over two large mounds into the most severe green on the course. Players must also avoid the bunkers which protect the right side of the fairway. Shots that miss the green to the right, left or short will roll away from the green severely, requiring tremendous skill in salvaging par.

## **HOLE #18: PAR 3 / 193 yards**

The Manhattan skyline provides a dramatic backdrop for the closing hole. The figure eight shaped green, which slopes from back to front, has two distinct areas for hole locations. Club selection is key as any shot that misses the green in either hole location requires a difficult up-anddown to save par. Expect to see plenty of excitement in any match that reaches this hole!

# **Liberty National Golf Club Course Map**



## Charity

## Impact of the Presidents Cup is Felt Worldwide

The Presidents Cup has grown from little more than an idea in the early 1990s to one of the most anticipated events on golf's global calendar. Along the way, this world-class competition has not only brought together the game's best, but has also established itself as an event that stands for international goodwill and a positive, charitable impact across the globe.


Unlike most sporting events, players are not paid for their participation in the Presidents Cup; there is no purse or prize money. Instead, each competitor designates charities or golf-related projects of his choice to receive a portion of the funds raised through the staging of each Presidents Cup.

With players, captains and captains' assistants hailing from dozens of countries, their donations have positively impacted a variety of charitable causes around the world. From funding for teachers and facilities in earthquake-ravaged Haiti to support for programs that bring golf to the disabled in South Africa; from providing school lunches for underprivileged children in Korea to medical care for neglected animals in Greenville, South Carolina; from scholarships for children of fallen California firefighters to addiction recovery programs in Australia — these are but a few examples of the myriad ways those involved in the Presidents Cup have been able to affect change in their communities, home countries and globally.


In total, more than \$38.4 million has been distributed to at least 470 charities in 15 countries since the inception of the Presidents Cup in 1994. For more information, visit www.presidentscup.com.



Robert Allenby, pictured above with a patient from Challenge Cancer, has raised more than \$17 million through his foundation - and Presidents Cup proceeds - to support children with cancer and life-threatening diseases.



Fred Couples' donation to the California Fire Foundation via the Presidents Cup 2009 helped to fund college scholarships for children of California's firefighters who died in the line of duty. Heather Yonan, pictured above, was one of the scholarship recipients, thanks to Couples' donation, and was the first member of her family to attend college.



Fatou Sogoyou, pictured above, earned an Earl Woods Scholarship and recently interned at the Environmental Protection Agency. His scholarship is funded, in part, by money Tiger Woods receives through his Presidents Cup participation.

# 1994

PLAYER Allem Fulton	<b>CHARITY</b> Boys Town of Florida; Fred Meyer Children's Charity
	Challenge. A Cancer Support Network; Hospice
	Programme of the Australian Red Cross
Azinger, Paul	Leukemia Society for Lymphoma Research
Couples, Fred	Big Brothers & Big Sisters of King County; Fred
	Hutchinson Cancer Research Center; Inner-City Golf
	Fund, Inc.; O'Dea High School Foundation and Annual
	Fund; Overlake Hospital Foundation; Washington Junior
	Golf Association
Elkington, Steve	Make-A-Wish Foundation
Frost, David	South African Police Widow and Orphans Fund
Gallagher, Jr, Jim	St. Jude Children's Hospital
Graham, David	Trinity Christian Academy
Haas, Jay	UNC Medical School Foundation/Cystic Fibrosis-
	Pulmonary Diseases & Treatment Center
Hoch, Scott	Arnold Palmer Hospital for Children & Women
Hughes, Bradley	Victorian AIDS Council
Huston, John	Chi Chi's Kids Foundation
Irwin, Hale	St. Louis Children's Hospital
Lehman, Tom	The International Foundation

PLAYER	CHARITY
Love III, Davis	. Safe Harbor Children's Shelter
Maggert, Jeff	. Montgomery County Youth Services; Texas Children's Hospital
McNulty, Mark	. Special Olympics; Zimbabwe Golf Association; Zimbabwe Junior Golf Association; ZimCare Trust
Mickelson, Phil	. Heather Farr Endowment c/o Sun Angel Foundation
Nobilo, Frank	. New Zealand Golf Foundation
Parry, Craig	. Starlight Children's Foundation of Australia
Pavin, Corey	. Big Brothers & Big Sisters; Edgewood Children's Ranch
Price, Nick	. Special Olympics; Zimbabwe Golf Association;
	Zimbabwe Junior Golf Association; ZimCare Trust
Roberts, Loren	. Mid-South Junior Golf Association; Tennessee Golf Foundation
Senior, Peter	. Royal Brisbane Children's Hospital Foundation/Cancer Research
Singh, Vijay	. Freedom from Suffering c/o Charities Aide Foundation for India and Africa; Rwanda Relief Fund c/o American Red Cross
Watanabe, Tsukasa	. Princess Takamatsu Cancer Research Fund

## 1996

PLAYER	CHARITY
Allenby, Robert	. Challenge. A Cancer Support Network
Baker-Finch, lan	. Association for the Pre-School Education of the Deaf,
	Inc.
Brooks, Mark	. Mark Brooks Foundation
Couples, Fred	. Greater Seattle Golf Events
Duval, David	. David Duval Foundation
Elkington, Steve	. Make-A-Wish Foundation; PGA of America - Junior Golf
	Program
Els, Ernie	. Cancer Association of South Africa; Johannesburg Child
	Welfare
Frost, David	. Rondeberg Recreational Resort
Hoch, Scott	. Arnold Palmer Hospital for Children & Women; St.
	Luke's United Methodist Church
Lehman, Tom	. Arrowhead Ranch; Austin Street Shelter
Leonard, Justin	Bridewell Foundation/Camp Esparanza; Texas Scottish
	Rite Hospital for Children
Love III, Davis	. Boys & Girls Club Scholarship; Safe Harbor Children's
	Shelter
McNulty, Mark	. Island Hospice; South Coast Hospice; Zimbabwe PGA

PLAYER	CHARITY
Mickelson, Phil	American Junior Golf Association; Arizona State
	University Golf
Nobilo, Frank	New Zealand Golf Foundation
Norman, Greg	Greg Norman Junior Golf Foundation; National
	Childhood Cancer Foundation
O'Meara, Mark	Arnold Palmer Hospital for Children & Women;
	Professional Caddies Assistance Foundation
Ozaki, Jumbo	Keiwa-Kai
Palmer, Arnold	Arnold Palmer Hospital for Children & Women
Parry, Craig	Silver Chain
Pavin, Corey	Big Brothers & Big Sisters; Edgewood Children's Ranch
Perry, Kenny	Fore Hope
Price, Nick	Zimbabwe Junior Golf Association
Senior, Peter	Royal Children's Hospital Foundation
Singh, Vijay	Hubbard House; Jacksonville Country Day School
Stricker, Steve	Fighting Illini Scholarship Fund; Golf Foundation of
	Wisconsin; Wisconsin Golf Club
Thomson, Peter	The Smith Family National Office

# 1998

<b>PLAYER</b> Appleby, Stuart	<b>CHARITY</b> Cystic Fibrosis Australia, Inc.; Renay Appleby Foundation
Calcavecchia, Mark Couples, Fred	Fore Kids American Cancer Society; Chicago Medical School; Golf for Kids; Stanford University; The Grass Roots Aspen
Duval, David	Experience; The Shelter for Abused Women, Naples, FL Friends of the Library, Ponte Vedra; Safety Shelter of St. John's County (Betty Griffin House); Southeast Junior Golf Association
Elkington, Steve	Harris County Constable Department, Precinct #4; Texas Children's Hospital; Yeager Elementary School
Els, Ernie	Child Welfare of Southern Africa; Emmaus; The Cancer Association of South Africa
Franco, Carlos	Asociacion Hija De La Caridad de San Vicente De Paul; Asociation Santa Lucia, Pequeña Obra De La Divina Providencia; Fundacion De Queni (De Queni Foundation); Fundacion Don Rosco
Furyk, Jim	Boys & Girls Club of Harrisburg; Jacksonville Country Day School; University of Arizona Foundation
Grady, Wayne	Down Syndrome Association of Queensland; Special Olympics (Gold Coast Region)
Hoch, Scott	Arnold Palmer Hospital for Children & Women; St. Luke's United Methodist Church; The First Tee
Huston, John	Battens Disease and Research Association; First Step; New Creation Evangelism, Inc.
Janzen, Lee Leonard, Justin	

PLAYER	CHARITY
Love III, Davis	. Safe Harbor Children's Shelter
	. Japan Committee for UNICEF
	. House of Hope & Children's Cancer Research
	. Barbara & Jack Nicklaus Junior Golf
	Barbara & Jack Nicklaus Junior Golf
NODIIO, Frank	. Conductive Education Foundation; New Zealand Golf
	Foundation
Norman, Greg	. Greg Norman Junior Golf Foundation; Royal Children's
	Hospital Foundation
O'Meara, Mark	. Arnold Palmer Hospital for Children & Women; Lake
	Highland Preparatory School
Ozaki, Joe	. Christian Child Welfare Association; The First Tee
Parry, Craig	. Mercy Hospice
	. Harare Children's Home; Harare Shelter for Destitutes;
	Nick Price Junior Golf Foundation; Shearly Cripps
	Childrens Home
Singh Vijay	. Big Oak Ranch; Habitat for Humanity International;
Olligii, Vijay	Safety Shelter of St. John's County (Betty Griffin House)
Cutton Hal	
Sutton, Hai	. Louisiana United Methodist - Children & Family
TI D.	Services
Thomson, Peter	. Arthritis Foundation of Victoria; McFarlane Burnet
	Center for Medical Research; Odyssey House Victoria;
	The Smith Family National Office; Tullamore Aged Care
	Centre
Turner, Greg	. Public Access New Zealand; The Otago Golf Academy;
•	The Variety Club of New Zealand
Woods, Tiger	. The First Tee; Tiger Woods Foundation
. 5	, 3

# 2000

PLAYER	CHARITY
	. Challenge. A Cancer Support Network
	. Renay Appleby Foundation
	Care Net; Florida Hospital; Georgia Lions Camp for the
Begay III, Notah	. Albuquerque Community Foundation - Notah Begay III Scholarship Program
Campbell, Michael	. Alan Duff Charitable Foundation; AMP New Zealand Golf Foundation; Greenpeace New Zealand Inc.; Ronald McDonald House Wellington Trust; Wellington Womens Refuge
Cink, Stewart	. American Cancer Society; American Cancer Society; American Cancer Society; American Heart Association NW Alabama Chapter (in Memory of Mr. Guy J. Babin); East Lake Foundation; FCA Golf Ministry; First Baptist Church Duluth Member Missions; Love in Action;
Duval David	Special Olympics Georgia . Boys Hope of Florida; Warmsprings Charitable Trust
	. Texas Children's Hospital; The Steve Elkington
Likington, Otovo	Foundation
Els. Ernie	. Ernie Els Invitational Charity
	. Carlos Franco Fundacion
	. Boys & Girls Club of Harrisburg; Jake Gittlen Memorial
, .	Golf Tournament; University of Arizona Foundation
Goosen, Retief	Lupus UK; MacMillan Cancer Charity; Pietersburg Golf
	Club Junior Golf Development
Grady, Wayne	. Gold Coast Recreation and Sport Inc.; The Down
, ,	Syndrome Association of Queensland
Lehman, Tom	. Tom Lehman Golf Charities
	. Kids Across America - Camp Kanakuk (Payne Stewart); Safe Harbor Children's Shelter

PLAYER	CHARITY
	. Child Advocates of Ft. Bend County; Indiana Golf
iviaitiiaiiu, i aui	Foundation
Maruyama, Shigeki	. Five Eight Golf Club (Shigeki Maruyama Jr. Golf
	Foundation)
	. Phil & Amy Mickelson Foundation
	. Greg Norman Golf Foundation, Inc.
Price, Nick	. Harare Children's Home; Harare Shelter for Destitutes;
	New Hope Villages; Nick Price Junior Golf Foundation;
	Shearly Cripps Childrens Home
Roberts, Loren	. Church Health Center; KAA Payne Stewart Memorial
	Sports Complex; Lebonheur Children's Medical Center;
	Mid-South Junior Golf Association; Tennessee Golf
	Foundation
Singh, Vijay	. Children of Fiji; City Rescue Mission; Jacksonville
	Country Day School; L'Arche Harbor House; Santidam
0 11 1	Temple of Augusta
	. Hal Sutton Foundation
Thomson, Peter	. Epworth Medical Foundation; MEC WA Community
	Care; Odyssey House Victoria; The Smith Family
Trial and 17th	National Office
Tripleπ, Kirk	Braeden Chamblee Fund; Chicks in Crisis; Pullman Jr.
Manturi Kan	Golf Club
venturi, Ken	Beau Venturi Home; Guiding Eyes for the Blind; Hospice
	of Naples; Kerry Mental Health - Ireland; San Marco
Mair Miko	Church; The Bubsy Richardson Fund . Alzheimer Society of Ontario; Primary Children's
VVEII, IVIIKE	Medical Center Foundation; The Sunshine Foundation of
	Canada
Woods Tigar	. Tiger Woods Foundation
vvoous, riger	Hyor vvoous rouhuation

# 2003

PLAYER Allenby, Robert	CHARITY  Challenge. A Cancer Support Network; Robert Allenby Foundation; South African Golf Development Fund; Cystic Fibrosis Australia, Inc.
Appleby, Stuart	Renay Appleby Foundation; South African Golf Development Fund
Baker-Finch, lan	Cancer Alliance of Help and Hope; Easter Seals Florida; National Breast Cancer Foundation - Department of Neurology; Place of Hope; Princess Alexandra Hospital; South African Golf Development Fund; The Benjamin School Campaign for Tomorrow
Choi, K.J	Corporation Leftovers Love Sharing Community; Korea Food for the Hungry International; Korean Youth Center of Houston; M.D. Anderson Cancer Center-University of Texas; South African Golf Development Fund
Clark, Tim	District 49 Children's Place of Safety (South Africa); Gary Player Foundation; Lewis Chitengwa Foundation; North Carolina State University - Student Aid Association; Novalis House (South Africa); South African Golf Development Fund
DiMarco, Chris	American Cancer Society; Lake Mary Preparatory School; Ronald McDonald House Charities of Tampa; St. Stephen's Lutheran Church
Funk, Fred	Easter Seals of Central Texas; Maryland Fragile X Resource Group; Ponte Vedra Athletic Association; Search Ministries; THE PLAYERS Championship Village
Furyk, Jim	Boys & Girls Club of Central Pennsylvania; Monique Burr Foundation for Children; Ohio State University; Ponte Vedra Athletic Association; South African Golf Development Fund; University of Arizona Foundation
Goosen, Retief	Deutsche Kinderhilfe Direkte V; Lupus UK; Marie Curie Cancer Research; Retief Goosen Golf Academy
Haas, Jay	Cystic Fibrosis of Chapel Hill; Susan G. Komen Foundation; The ALS Association; United Way of Greenville, SC
	Children's Medical Center of Augusta, GA; DATA Covenant Kids; Goodwill Industries of South Central Wisconsin; Madison Public Library Foundation; Payne Stewart Foundation; South African Golf Development Fund; The First Tee of Madison; University of Hartford; University of Wisconsin; UW Health

PLAYER Leaney, Stephen	CHARITY  Busselton Hospice Care, Inc.; Canteen-The Australian Organisation for Young People; Civilian Maimed and Limbless Association of Western Australia; South African Golf Development Fund
Leonard, Justin	. Bridewell Foundation/Camp Esparanza; Les Turner ALS Foundation; Marine Corps Scholarship Foundation; South African Golf Development Fund
Lonard, Peter	. Father Chris Riley's Youth of the Streets; Ian Thorpe's Fountain for Youth; Make-A-Wish Foundation of Central and Northern Florida; National Heart Foundation of Australia; South African Golf Development Fund
Love III, Davis	. Payne Stewart Foundation; Safe Harbor Children's Shelter
Mickelson, Phil	Phil & Amy Mickelson Foundation
Nicklaus, Jack	. Nicklaus Children's Healthcare Foundation; South African Golf Development Fund
Perry, Kenny	Boys & Girls Club of Franklin, KY
Player, Gary	. Gary Player Foundation; South African Golf Development Fund
Price, Nick	Nick Price Junior Golf Foundation
Scott, Adam	. Burma Forces Welfare Foundation; Greg Norman Junior Golf Foundation; National Breast Cancer Foundation of Australia; South African Golf Development Fund; Starlight Children's Foundation of Australia
· · · ·	. L'Arche Harbor House; Safety Shelter of St. John's County (Betty Griffin House); South African Golf Development Fund; The Bolles School
	. La Rabida Children's Hospital; Project RUSH; St. Joseph's Villa of Rochester; The Greece Education Foundation; University of Chicago
	David Toms Foundation
Weir, Mike	. Mike Weir Foundation; South African Golf Development Fund
Woods, Tiger	DATA; Tiger Woods Foundation

# 2005

PLAYER	CHARITY
Appleby, Stuart	. Arnold Palmer Hospital for Children & Women; Cystic
	Fibrosis Australia, Inc.; Robert Allenby Foundation; U.S. Golf Hurricane Katrina Relief Fund
Baker-Finch lan	. Emergency Relief Fund - Hurricane Katrina; Heart &
Zakor r men, iaminini	Hope; PASE; Place of Hope; The Benjamin School
	Campaign for Tomorrow
Cabrera, Angel	. A.P.A.D.R.O Asociacion de Padres
	. Michael Campbell Foundation
Cink, Stewart	. Amigos for Christ; Big Oak Ranch; The Healing Place; U.S. Golf Hurricane Katrina Relief Fund
Clark, Tim	. Alexandra Homes for the Aged; Arizona Animal Welfare
	League; Arizona Science Center; District 49 Children's
	Place of Safety (South Africa); Heart & Hope; National
	Multiple Sclerosis Society; North Carolina State
	University - Student Aid Association; Novalis House
Couples Fred	(South Africa)
Couples, rieu	. ALS Therapy Development Institute; George Mark Children's House; O'Dea High School Foundation and
	Annual Fund: Saint Vincent's
DiMarco, Chris	. American Cancer Society; Lake Mary Preparatory
,	School; St. Stephen's Lutheran Church
Funk, Fred	. J.T. Townsend Foundation; Landmar Group (J T
	Townsend House Construction); Mid-Atlantic Golf;
	Search Ministries; U.S. Golf Hurricane Katrina Relief
	Fund
Furyk, Jim	. MaliVai Washington Kids Foundation; Ohio State
	University; U.S. Golf Hurricane Katrina Relief Fund
Goosen, Retief	. Lupus UK; Retief Goosen Golf Academy

PLAYER	CHARITY
	. Las Sendas Elementary School; Self Development
	Charter School: Sunshine Acres Childrens Home
Immelman, Trevor	. Trevor Immelman Foundation
	. American Red Cross - Hurricane Katrina Relief Fund;
	H.O.P.E. Farm, Inc.
Lonard, Peter	. Father Chris Riley's Youth of the Streets; lan Thorpe's
	Fountain for Youth
Love III, Davis	. Davis Love III Foundation
Mickelson, Phil	. Phil & Amy Mickelson Foundation
Nicklaus, Jack	. Nicklaus Children's Healthcare Foundation; U.S. Golf
	Hurricane Katrina Relief Fund
O'Hern, Nick	. Cancer Council Western Australia; Children's Cancer
	Institute Australia; Ronald McDonald House Charities -
	Australia; Starlight Children's Foundation of Australia
Perry, Kenny	
	. Gary Player Foundation
	. Adam Scott Foundation
	. Vijay Singh Charitable Foundation
Siuman, Jett	. Illinois PGA Foundation; La Rabida Children's Hospital;
	Project RUSH; The Ounce Prevention Fund; University of
Tome David	Chicago . David Toms Foundation
	. First Presbyterian of Edmond; Juvenile Diabetes
verpiank, ocott	Research Foundation: Oklahoma Christian School
	Foundation; OSU Foundation
Weir Mike	. Mike Weir Foundation
·	. Tiger Woods Learning Center
**0000, rigoi	. Hyor **Oodo Louining Oomto

# 2007

PLAYER	CHARITY
Appleby, Stuart	Australian Sports Foundation
Austin, Woody	Brook Valley School; Wichita Childrens Home
Baker-Finch, lan	Australian Parkinson Disease Research Foundation;
	Australian Sports Foundation; Be A Star Foundation;
	Garret Moss STOKED Foundation; Heart & Hope; PASE
	Place of Hope; The Benjamin School Campaign for
	Tomorrow
Cabrera, Angel	Fundacion Angel Cabrera Pro Caddies y Necesitado
Choi, K.J	Corporation Leftovers Love Sharing Community;
	KidSport Canada; Korea Food for the Hungry
	International
Cink, Stewart	Big Oak Ranch; East Lake Foundation; Greater Atlanta
	Christian School; Pregnancy Resource Center of
	Gwinnett; The Healing Place
Els, Ernie	Ernie Els Charitable Trust
Furyk, Jim	University of Arizona Foundation
Glover, Lucas	Clemson University Foundation; Golf Pros Def.ing
	Cancer; Greenville Humane Society
Goosen, Retief	Lupus UK; Mike Weir Foundation; Retief Goosen Golf
	Academy; School AID; Sebastians Action Trust; The
	Mad Bunch Charity
Howell III, Charles	Charles Howell III Family Foundation
Immelman, Trevor	The Trevor Immelman Charity Fund
Johnson, Zach	National Christian Foundation; Tanager Place

PLAYER	CHARITY
	Maine Alzheimer's Association
	Phil & Amy Mickelson Foundation
	Nicklaus Children's Healthcare Foundation
O'Hern, Nick	. AMPR Limited - Fresh Start Recovery Program; Make-A-
	Wish Foundation of Australia; Ronald McDonald House
	Charities - Australia; Starlight Children's Foundation of
	Australia
Ogilvy, Geoff	. Australian Sports Foundation; Geoff Ogilvy Foundation
Player, Gary	. Gary Player Foundation
Sabbatini, Rory	.The Sabbatini Private Foundation
Scott, Adam	. Adam Scott Foundation
Singh, Vijay	. Vijay Singh Charitable Foundation
Sluman, Jeff	. La Rabida Children's Hospital; Project RUSH; St.
	Joseph's Villa of Rochester; The Ounce Prevention
	Fund; University of Chicago
Stricker, Steve	Blessed Sacrament Congregation; Lake View
	Elementary School; St. Peter Catholic Church; VSA
	Arts of Wisconsin; Wisconsin Chapter of the APDA
	(American Parkinson Disease Association)
Toms, David	. David Toms Foundation
Verplank, Scott	. Scott Verplank Foundation
	BYU Atheletic Department; Mike Weir Foundation
Woods, Tiger	. Tiger Woods Foundation

# 2009

PLAYER	CHARITY
	Allamanda Elementary School; Cancer Alliance of Help
	and Hope; Challenge. A Cancer Support Network; Cystic
	Fibrosis Foundation - South Florida Office
•	Fundacion Angel Cabrera Pro Caddies y Necesitado
Cink, Stewart	College Golf Fellowship; CrossPointe Church; FCA Golf
	Ministry; Greater Atlanta Christian School; Pregnancy
	Resource Center of Gwinnett; Search Ministries; The Healing Place
Clark Tim	Arizona Animal Welfare League; Arizona Science
Oldrik, Tillit	Center; Benji's Buddies Animal Rescue; District 49
	Children's Place of Safety (South Africa); Els for Autism;
	Epilepsy Foundation of Arizona; Flight of Hope; Heart
	& Hope; National Multiple Sclerosis Society Arizona
	Chapter; North Carolina State University - Student Aid
	Association; Novalis House (South Africa); Sbonelo
	Scholarship Foundation
Couples, Fred	Discovery Land Company Foundation; Fresh Start
	Women's Foundation; George Mark Children's House;
	KEEN USA; Ken Green Trust; National Italian American Foundation - Adopt-A-Scholar Campaign; The California
	Fire Foundation; The Feed Store; The First Tee of
	Greater Seattle
Els, Ernie	Global Giving Foundation
	Community Hospice Foundation; MaliVai Washington
	Kids Foundation; Monique Burr Foundation for Children;
	Ohio State University; RITA Foundation; University of
	Arizona Foundation
Glover, Lucas	Clemson University - Tiger Golf Gathering Foundation;
0 8 4 6	Golf Pros Def.ing Cancer; Greenville Humane Society
Goosen, Retiet	Dogs for the Disabled (UK); Lupus UK; Retief Goosen
	Golf Academy; School AID; Sebastians Action Trust; South African Disabled Golf Association (SADGA); The
	Mad Bunch Charity
Haas, Jav	•
Haas, Jay	The Blade/Camp Courage

PLAYER	CHARITY
	. Ryo Ishikawa Foundation
	Boys & Girls Club of Cedar Rapids; Discovery Church;
201110011, 20011	Windy Hill Foundation
Kim, Anthony	. lan's Friends Foundation; The Sooner Club
	. A Child Can Do All Things; Bridewell Foundation/Camp
	Esparanza; H.O.P.E. Farm, Inc.; Texas Scottish Rite
	Hospital for Children; The Family Place; Visiting Nurse
	Association
Mahan, Hunter	. Alzheimer's Association; American Junior Golf
	Association; Folds of Honor Foundation; Tee It Up For
	the Troops, Inc.
Mickelson, Phil	. Phil & Amy Mickelson Foundation
Nobilo, Frank	. Integrated Neurological Rehabilitation Foundation (New
	Zealand); Orlando Health Inc Arnold Palmer Hospital
	for Children & Women; Orlando Health Inc Hubbard
	House; Orlando Health Inc MD Anderson Cancer
	Center; Orlando Health Inc Women Playing for Time;
	SPCA of Central Florida
	. Shark Shootout Charities, Inc.
	. Ogilvy Family Foundation
O'Hair, Sean	. St. Maximillan Kol Be Church; The Chester County Hosp
	Foundation; The First Tee of Philadelphia; The First Tee
D 1/	of Suburban Philadelphia
	Boys & Girls Club of Franklin, KY; Taylor Christian Camp
	. Adam Scott Foundation
	. Vijay Singh Charitable Foundation
Stricker, Steve	Blessed Sacrament School; Gompers Elementary Parent
	Teacher Org.; National Fragile X Foundation; UWF -
\A( ' \ \ \ \ \ \ \ \ \ \ \ \ \ \ \ \ \ \	Badger Fund; VSA Arts of Wisconsin
	. Mike Weir Foundation; Notah Begay III Foundation
	. Tiger Woods Learning Center - DC
rang, Y.E	. Cook Children's Health Foundation; Jeju High School
	Scholarship Program; Jeju Provincial Government

# 2011

PLAYER	CHARITY
Allenby, Robert	. Challenge. A Cancer Support Network; Bluewater Charitable Foundation; H.O.W - Hearing with Ovarian
	Cancer Whisper; Cancer Alliance of Help and Hope
Baddeley, Aaron	
Choi, K.J	K.J. Choi Foundation
Clark, Tim	Arizona Animal Welfare League; Arizona Science
	Center; Benji's Buddies Animal Rescue; Children's
	Museum of Phoenix; Desert Voices; Duke Cancer
	Institute - Office of Development; Epilepsy Foundation of Arizona; M.D. Anderson Cancer Center - University
	of Texas; North Carolina State University - Student
	Aid Association; National Multiple Sclerosis Society
	Arizona Chapter; Novalis House (South Africa)
Cook, John	The John Cook Family Foundation
Couples, Fred	The Frank Sinatra Foundation; The Kazanjian
	Foundation; Discovery Land Company Foundation;
	The Feed Store; National Italian American Foundation
	- Adopt-A-Scholar Campaign; George Mark Children's
	House; KEEN USA; The First Tee of Greater Seattle;
	The California Fire Foundation; Texas Wildlife Relief
	Fund; Incarnate Retirement Community, Inc.";
	Mesothelioma Applied Research Foundation; World Harvest Ministries; Casa of Traverse Country
Day Jason	Brighter Days Foundation
	Els for Autism; Ernie Els and Fancourt Foundation;
Lio, Litilo	Els for Autism South Africa: Emmaus South Africa
Furyk, Jim	The Jim and Tabitha Furyk Foundation
	Retief Goosen Charitable Foundation
	Wake Forest Golf Program; Barbara Stone - Birdies for
	Barbara; The DeBordieu Pro-Am for Cystic Fibrosis
Haas, Jay	Blade Junior Golf Classic, Inc.

DIAVED	CHARITY
PLAYER	CHARITY
	. Ryo Ishkiawa Golf Promotion Corporation
	. Dustin Johnson Foundation
Kim, KT	. Seoul National University Hospital; Sokcho Babsarang
	Communal Society
Kuchar, Matt	. Georgia Tech Athletic Association; Camp Twin Lakes; Ronald McDonald House - Jacksonville
Mahan, Hunter	. American Junior Golf Association; Oklahoma State University - Golf; Alzheimer's Association
Mickelson, Phil	Phil & Amy Mickelson Foundation
	. The Nobilo Foundation, Inc.; Student Heart Health Trust
Norman, Greg	. Shark Shootout Charities, Inc.
Ogilvy, Geoff	. Geoff Ogilvy Foundation
Schwartzel, Charl	. Charl Schwartzel Charitable Foundation
Scott, Adam	. Adam Scott Foundation
Simpson, Webb	. Wake Forest Athletics; American Junior Golf
	Association; Tee It Up Fore Tuscaloosa; Carolina Golf Association
Stricker, Steve	. VSA Arts of Wisconsin; Stricker Scholarship Fund;
	Newark Schools Capital Campaign; Edgerton
	Community Outreach; The Golf Affect; Park Falls Junior
	Golf Association
Toms, David	. David Toms Foundation
Watney, Nick	. Dixon Family Services; Wounded Warrior Project;
	Helping Hand Home for Children; Safe Place
Watson, Bubba	. The First Tee of Northwest Florida; City Church
	. Tiger Woods Foundation
	. Seoul National University Hospital; Cook Children's
<i>5.</i>	Health Foundation; Pearl S. Buck Foundation - Korea

## 2013

PLAYER	CHARITY
	The Keegan Bradley Charitable Fund
	. Ángel Cabrera Pro Caddies and the Needy Foundation
	. Freedom to Live Foundation: San Francisco City Impact;
·	The Frank Sinatra Foundation; Texas A&M Foundation
Day, Jason	. Brighter Days Foundation
de Jonge, Brendon	. St Simons Island Athletic Association; March Forth
	with Hope Foundation; Prevent Cancer Foundation;
	Emerald School for the Deaf; Homefield Centre for the
	Intellectually Challenged
	. Graham & Ruby Delaet Foundation
	. Jason Dufner Charitable Foundation
Els, Ernie	Els for Autism Foundation; Els for Autism Charitable
	Foundation; Ernie Els and Fancourt Foundation; Emmaus
0 0 1	South Africa
	. The Branden Grace Charitable Foundation
Haas, Biii	. Wake Forest University - Golf Program; Barbara Stone
	Foundation; Cystic Fibrosis Foundation; Blade Junior
	Golf Classic, Inc.; Greenville Health System; Christ Church Episcopal School
Johnson Zach	Frederica Academy; Zach Johnson Foundation; Windy
JUIIISUII, Zauii	Hill Foundation
Johnstone Tony	Zane; Birdlife South Africa; Wilderness Foundation, SA
Connictorio, Torry	Zimbabwe Pensioner Supporter Fund; The Zimbabwe
	Eye Project; Zimbabwe Conservation Task Force
Kuchar, Matt	Ronald McDonald Housoe Charities of Jacksonville, Inc;
•	Camp Twin Lakes; Frederica Academy; Georgia Tech
	Athletic Association
Leishman, Marc	. Peters Project; Andrew Love Cancer Center; Audrey
	Prider Center at Lyndoch; Saint Mary's Home
	for Disabled Children; Ronald McDonald House
	Philadelphia CHOP; Potomac Valley Pekingese Rescue;
	EQUI-KIDS Therapeutic Riding Program; The First Tee
	of Hampton Roads; We Promise Foundation; Children's
	Hospital of the King's Daughters; St. Jude Children's
	Research Hospital

. CHARITY
. Davis Love III Foundation; St. Simons Presbyterian Church
. The Mahan Foundation
. Campbell Hall; Shigeki Maruyama Junior Foundation . Great East Japan Disaster Victim Relief Fund
. South African National Parks Rhino Fund; South Coast Hospice Association; The M'dala Trust; Bulawayo Island Hospice Service; National Sea Rescue Institute - STATION 20; The Tashinga Initiative Trust; Harare Shelter for the Destitute
. Phil & Amy Mickelson Foundation
Louis Oosthuizen Charitable Foundation
Community Foundation for Palm Beach and Martin Counties; Homefield Centre for the Intellectually
Challenged; Harare Children's Home; Harare Shelter for the Destitute
. Charl Schwartzel Charitable Foundation
. Adam Scott Foundation
. Prevent Cancer Foundation; AJGA Foundation; Wake Forest University - Men's Golf Program
. Tiger Woods Foundation; Art Within
. The Brandt and Mandy Snedeker Foundation
. Jordan Spieth Charitable Fund
. St Lukes Home of Healing; The Imibala Trust
. Steve Stricker American Family Insurance Foundation
. Tiger Woods Foundation

# 2015

PLAYER	CHARITY
	. Sangmoon Bae Foundation
Steven Bowditch	
Steven Downition	Momentous Institute
KJ Choi	
Fred Couples	
rieu Goupies	The Heart Foundation
	Sandy Hook Promise Foundation
	The First Tee of Greater Seattle
	The first res of Greater Seattle
	Speech and Development Center, Inc.
	Discovery Land Company Foundation
	San Francisco City Impact
Janes Davi	Park-Reeves Syringomyelia Research Consortium
	Brighter Days Foundation
	. Rickie Fowler Foundation
'	. Jim & Tabitha Furyk Foundation
	. The Branden Grace Charitable Foundation
	. Haas Family Foundation
Jay Haas	. Wake Forest University
	GHS Office of Philanthropy & Partnership
	The Blade Junior Golf
J.B. Holmes	. Assumption High School
	Bluegrass Center for Autism
	. Thongchai Jaidee Foundation
	. Dustin Johnson Foundation
	. Zach Johnson Foundation
Tony Johnstone	. Zimbabwe Medical Project
	Birdlife South Africa
	Wilderness Foundation Africa
	ZANE
	Zimbabwe Pensioner Supporter Fund
	Zimbabwe Conservation Task Force
Chris Kirk	. The Chris and Tahnee Schwab Charitable Fund

PLAYER	CHARITY
Matt Kuchar	Camp Twin Lakes
	Ronald McDonald House of Jacksonville
	Georgia Tech Athletic Association (Golf)
	SSI Athletic Association
Anirban Lahiri	Vipassana International Meditation Center
	Madras Round Table – Round Table India Trust
	Bharat Sevashram Sangha
Danny Lee	Inje University Sanggye Paik Hospital
,	New Zealand Golf
	Geyser Community Foundation
	St. Andrew Kim Catholic Church
	MacArthur High School
Marc Leishman	Directed Benefits Foundation
Davis Love III	Davis Love III Foundation Inc.
Hideki Matsuyama	Great East Japan Disaster Victim Relief Fund
Mark McNulty	
Phil Mickelson	Phil & Amy Mickelson Foundation
Louis Oosthuizen	Lodewicus Oosthuizen Charitable Fund
Nick Price	
Patrick Reed	American Junior Golf Association
	Michael E. DeBakey VA Medical Center Fisher House
	The Preston Robert Tisch Brain Tumor Center
	St. Benedict's Homeless Shelter
Charl Schwartzel	Charl Schwartzel Charitable Foundation
	The Adam Scott Foundation
	The Jordan Spieth Family Foundation
	Steve Stricker American Family Insurance Foundation
Jimmy Walker	American Junior Golf Association
	San Antonio Golf Association
Bubba Watson	Bubba Watson Foundation



## **FUTURE SITES**

December 9-15, 2019 Royal Melbourne Golf Club, Melbourne, Victoria, Australia
September 30-October 3, 2021 Quail Hollow Club, Charlotte, North Carolina, USA

TBD

TPC Harding Park, San Francisco, California, USA