

# **ALL ON THE LINE**



**OCTOBER 18-21, 2018** 

THE COUNTRY CLUB OF VIRGINIA

JAMES RIVER COURSE

RICHMOND, VA



**OCTOBER 25-28, 2018** 

SHERWOOD COUNTRY CLUB THOUSAND OAKS, CA



**NOVEMBER 7-11, 2018** 

PHOENIX COUNTRY CLUB PHOENIX, AZ

### **OFFICIAL MEDIA GUIDE**





### **Table of Contents**

Table of Contents	1
Charles Schwab Cup By The Numbers	2
Charles Schwab Cup Standings	3
Charles Schwab Cup Scenarios	4
Charles Schwab Cup	5-7
2018 PGA TOUR Champions Schedule with Winners	8
DOMINION ENERGY CHARITY CLASSIC	9-10
Dominion Energy Charity Classic Summary	10
INVESCO QQQ CHAMPIONSHIP	11-12
Invesco QQQ Championship Summary	12
CHARLES SCHWAB CUP CHAMPIONSHIP	13-21
Charles Schwab Cup Championship Fact Sheet	14-15
Charles Schwab Cup Championship Schedule of Events	16-19
Charles Schwab Cup Championship Purse Breakdown	20
Charles Schwab Cup Championship Scorecard	20
Charles Schwab Cup Championship Map	21
CHARLES SCHWAB CUP	22-39
History of the Charles Schwab Cup Championship	22-25
Charles Schwab Cup Championship Records (1990-2017)	26-27
Top-10 Finishes by Player	28
Playoff Records Tracker	29-30
2018 Competitors' Capsules	31-39
Playoff Schedule of Events	Back Cover

# Charles Schwab Cup By the Numbers



The number of players who have won the Charles Schwab Cup.





Sutherland became just the third player to win the Charles Schwab Cup Championship and the Charles Schwab Cup in the same season.





Kevin Sutherland

Bernhard Langer



Tom Lehman



Jay Haas



Hale Irwin



Kenny Perry



Loren Roberts



Tom Watson



Allen Doyle



\* CANADA

















Number of countries represented in the 36-player field at the 2017 Charles Schwab Cup Championship

### Sutherland's 2017 Season

Number of top-3 finishes



In 2017, the second annual Charles Schwab Cup Playoffs were supposed to be a walk in the park for World Golf Hall of Fame member Bernhard Langer, who entered the three-event, season-ending series with five victories on the year, including three major championship titles. After winning the first two Playoff events – the Dominion Energy Charity Classic and PowerShares QQQ Championship – to remain at No. 1 in the standings, Langer was upstaged by Kevin Sutherland at the Charles Schwab Cup Championship, which was contested at Phoenix Country Club for the first time. Sutherland posted a 15-under 198 total to earn his first career PGA TOUR Champions title, as well as the Charles Schwab Cup, after moving from No. 5 to No. 1 in the standings following the points reset. The victory was one of 15 top-10 finishes for Sutherland in 2017. Langer, who finished the week in Phoenix at T12, finished second in the Charles Schwab Cup.



**Cup Champion** 





### **Current Charles Schwab Cup Standings**

	PLAYER	CSC POINTS
1	Bernhard Langer	2,417,904
2	Scott Parel	2,164,856
3	Miguel Angel Jiménez	1,992,668
4	Jerry Kelly	1,900,638
5	Scott McCarron	1,871,618
6	David Toms	1,724,872
7	Paul Broadhurst	1,507,129
8	Woody Austin	1,474,861
9	Vijay Singh	1,357,619
10	Joe Durant	1,325,456
11	Kirk Triplett	1,250,809
12	Tim Petrovic	1,242,048

	PLAYER	CSC POINTS
13	Steve Stricker	1,196,235
14	Paul Goydos	1,142,600
15	Gene Sauers	1,140,420
16	Kenny Perry	1,079,140
17	Kevin Sutherland	1,014,489
18	Tom Lehman	1,004,587
19	Brandt Jobe	971,113
20	Jeff Maggert	956,546
21	Marco Dawson	866,217
22	Glen Day	824,742
23	Duffy Waldorf	815,442
24	Tom Pernice Jr.	791,493

	PLAYER	CSC POINTS
25	Ken Tanigawa	780,992
26	Billy Andrade	774,393
27	Stephen Ames	748,926
28	Jay Haas	742,070
29	Wes Short, Jr.	741,696
30	Colin Montgomerie	740,595
31	Scott Dunlap	695,041
32	Lee Janzen	690,794
33	Kent Jones	688,124
34	Bart Bryant	672,712
35	Rocco Mediate	653,922
36	Billy Mayfair	650,505

### **Charles Schwab Cup Points System**

The third edition of the Charles Schwab Cup Playoffs will begin with 72 players at the Dominion Energy Charity Classic (Oct. 15-21). The top 54 will advance to the following week's Invesco QQQ Championship, and the season will conclude with the top 36 players at the Charles Schwab Cup Championship (Nov. 5-11).

- Dominion Energy Charity Classic (The Country Club of Virginia, Richmond, Virginia)
- Invesco QQQ Championship (Sherwood Country Club, Thousand Oaks, California)
- Charles Schwab Cup Championship (Phoenix Country Club, Phoenix, Arizona)

At the start of the Playoffs, each player's regular-season money total will become the equivalent number of points (e.g. \$330,000 equals 330,000 points). During the three playoff events, each dollar earned is worth two points, and those points will be added to a player's regular-season point total. The player with the most points at the conclusion of the Charles Schwab Cup Championship will win the Charles Schwab Cup.

### 2018 Charles Schwab Cup Scenarios

If Bernhard Langer or Scott Parel win the Charles Schwab Cup Championship, he would win the Charles Schwab Cup. In all, six players are mathematically capable of winning the Charles Schwab Cup.

### 1. Bernhard Langer

- Win
- T2 (2-way) or better; and Parel does not win
- T3 (2-way) or better; and Parel or Jimenez do not win
- 4th (solo) or better; and Parel, Jimenez and Kelly do not win
- T5 (3-way) or better; and Parel, Jimenez, Kelly and McCarron do not win
- 6th (solo) or better; and Parel, Jimenez, Kelly, McCarron and Toms do not win
- Regardless of Langer's finish, he would win if:
  - Parel finishes worse than T5 (2-way) AND
  - Jimenez finishes worse than T2 (2-way) AND
  - Kelly, McCarron and Toms do not win

#### 2. Scott Parel

- Win
- Solo 2nd; and Jimenez, Kelly and McCarron do not win; Langer finishes T6 (2-way) or worse
- Solo 3rd; and Jimenez, Kelly, McCarron, Toms do not win; Langer finishes T8 (3-way) or worse
- Solo 4th; and Jimenez, Kelly, McCarron, Toms do not win; Langer finishes T17 (2-way) or worse
- 3. Miguel Angel Jimenez wins AND Langer must finish worse than T2 (2-way)
  - Jimenez could finish as low as T2 (2-way) and still have a mathematical chance to win
- **4. Jerry Kelly** must win AND Langer must finish worse than T3 (2-way)
- 5. Scott McCarron must win AND Langer must finish worse than solo 4th
- 6. David Toms must win AND...
  - Langer must finish worse than T7 (2-way)
  - Parel must finish worse than T2 (2-way)

### **Charles Schwab Cup**

#### 2017 Recap

In 2017, Bernhard Langer led the Charles Schwab Cup standings 23 of the first 25 weeks of the season. He won seven times, including three majors and two Charles Schwab Cup Playoff events, but was ultimately upstaged by Kevin Sutherland at the season-ending Charles Schwab Cup Championship. Sutherland posted a 15-under 198 total to earn his first career PGA TOUR Champions title,



2017 Charles Schwab Cup champion Kevin Sutherland

as well as the Charles Schwab Cup, after moving from No. 5 to No. 1 in the standings following the points reset.

The victory was one of 15 top-10 finishes for Sutherland, who won for the first time since 2002, a span of 341 professional starts. With the win, he became just the third player to win the Charles Schwab Cup Championship and the Charles Schwab Cup in the same season, joining Tom Watson (2005) and Tom Lehman (2012).

After tying for 12th in the season finale, Langer finished second in the Charles Schwab Cup, his sixth consecutive top-two finish in the season-long competition. Though he was unable to win his fourth straight Charles Schwab Cup, he set many new records during the season – he became the second player to win three senior majors in one year, he became the Tour's all-time leader in major wins (10), he broke the single-season money record (\$3,677,359), and he won his sixth straight money title. The most elusive PGA TOUR Champions record remains, however, as his 36 career victories is nine shy of Hale Irwin's record 45 wins.

#### **About Charles Schwab**

At Charles Schwab we believe in the power of investing to help individuals create a better tomorrow. We have a history of challenging the status quo in our industry, innovating in ways that benefit investors, and the advisors and employers who serve them and championing our clients' goals with passion and integrity.

More information is available at aboutschwab.com. Follow us on Twitter, Facebook, YouTube, LinkedIn and our Schwab Talk blog.

#### Disclosures

Through its operating subsidiaries, The Charles Schwab Corporation (NYSE: SCHW) provides a full range of securities brokerage, banking, money management and financial advisory services to individual investors and independent investment advisors. Its broker-dealer subsidiary, Charles Schwab & Co., Inc. (member SIPC, www.sipc.org), and affiliates offer a complete range of investment services and products including an extensive selection of mutual funds; financial planning and investment advice; retirement plan and equity compensation plan services; compliance and trade monitoring solutions; referrals to independent fee-based investment advisors; and custodial, operational and trading support for independent, fee-based investment advisors through Schwab Advisor Services. Its banking subsidiary, Charles Schwab Bank (member FDIC and an Equal Housing Lender), provides banking and lending services and products. More information is available at www.schwab.com and www.aboutschwab.com.

Brokerage Products: Not FDIC Insured • No Bank Guarantee • May Lose Value

Investing involves risk, including possible loss of principal.

### Charles Schwab Cup (cont.)

Pas	Past Charles Schwab Cup Champions					
Year	Winner	Points Earned	Victory Margin		Clinching Tournament	Runner-up
2001	Allen Doyle	2,382	216	37 of 37	SENIOR TOUR Championship	Bruce Fleisher
2002	Hale Irwin	2,886	799	32 of 35	Turtle Bay Championship	Bob Gilder
2003	Tom Watson	4,751	1,324	31 of 31	Charles Schwab Cup Championship	Jim Thorpe
2004	Hale Irwin	3,427	39	30 of 30	Charles Schwab Cup Championship	Craig Stadler
2005	Tom Watson	2,980	247	28 of 28	Charles Schwab Cup Championship	Dana Quigley
2006	Jay Haas	3,053	20	28 of 28	Charles Schwab Cup Championship	Loren Roberts
2007	Loren Roberts	2,716	165	29 of 29	Charles Schwab Cup Championship	Jay Haas
2008	Jay Haas	2,556	12	29 of 29	Charles Schwab Cup Championship	Fred Funk
2009	Loren Roberts	2,670	319	25 of 25	Charles Schwab Cup Championship	John Cook
2010	Bernhard Lange	r 3,597	826	26 of 26	Charles Schwab Cup Championship	Fred Couples
2011	Tom Lehman	2,422	74	24 of 24	Charles Schwab Cup Championship	Mark Calcavecchia
2012	Tom Lehman	3,082	435	24 of 24	Charles Schwab Cup Championship	Bernhard Langer
2013	Kenny Perry	3,273	412	26 of 26	Charles Schwab Cup Championship	Bernhard Langer
2014	Bernhard Lange	r 4,152	845	25 of 26	AT&T Champ	Colin Montgomerie
2015	Bernhard Lange	r 3,520	338	24 of 24	Charles Schwab Cup Championship	Colin Montgomerie
2016	Bernhard Lange	r 3,200	800	26 of 26	Charles Schwab Cup Championship	Colin Montgomerie
2017	Kevin Sutherland	d 3,280	1,046	26 of 26	Charles Schwab Cup Championship	Bernhard Langer

C	harles Schwab Cup All-Ti	•
	Player	Earnings
1.	Bernhard Langer	\$6,000,000
2.	Jay Haas	\$2,900,000
3.	Loren Roberts	\$2,600,000
4.	Hale Irwin	\$2,500,000
5.	Tom Watson	\$2,300,000
6.	Tom Lehman	\$2,000,000
7.	Colin Montgomerie	\$1,500,000
8.	Kenny Perry	\$1,400,000
9.	John Cook	\$1,100,000
	Fred Couples	\$1,100,000
10.	Allen Doyle	\$1,000,000
	Kevin Sutherland	\$1,000,000
12.	Tom Kite	\$900,000
	Fred Funk	\$900,000
14.	Bruce Fleisher	\$800,000
15.	Jim Thorpe	\$550,000
16.	Bob Gilder	\$500,000
	Mark McNulty	\$500,000
	Craig Stadler	\$500,000
	Dana Quigley	\$500,000
	Mark Calcavecchia	\$500,000
21.	Brad Bryant	\$400,000
22.	Bruce Lietzke	\$300,000
	Denis Watson	\$300,000
	Peter Senior	\$300,000
	Paul Goydos	\$300,000
	Jeff Maggert	\$300,000
	Scott McCarron	\$300,000

2017		Points	Points Behind
1.	Kevin Sutherland	3,280	
2.	Bernhard Langer	2,234	1,046
3.	Scott McCarron	2,100	1,180
4.	Kenny Perry	1,834	1,446
5.	Vijay Singh	1,640	1,640

201	6	Points	<b>Points Behind</b>
1.	Bernhard Langer	3,200	
2.	Colin Montgomerie	2,400	800
3.	Paul Goydos	2,216	984
4.	Scott McCarron	2,004	1,196
5.	Joe Durant	1,658	1,542

201	5	Points	<b>Points Behind</b>
1.	Bernhard Langer	3,520	
2.	Colin Montgomerie	3,182	338
3.	Jeff Maggert	3,143	377
4.	Billy Andrade	1,951	1,569
5.	Joe Durant	1,466	2,054

### Charles Schwab Cup (cont.)

201	4	Points	Points Behind
1.	Bernhard Langer	4,152	
2.	Colin Montgomerie	3,307	845
3.	Jay Haas	2,461	1,691
4.	Kenny Perry	2,059	2,093
5.	Tom Pernice, Jr.	1,892	2,260
201	3	Points	Points Behind
1.	Kenny Perry	3,273	
2.	Bernhard Langer	2,861	412
3.	Fred Couples	2,425	848
4.	David Frost	2,089	1,184
5.	Duffy Waldorf	1,673	1,600
201	2	Points	Points Behind
1.	Tom Lehman	3,082	
2.	Bernhard Langer	2,647	435
3.	Fred Couples	1,846	1,236
4.	Roger Chapman	1,806	1,276
5.	Fred Funk	1,677	1,405
201	1	Points	Points Behind
1.	Tom Lehman	2,422	
2.	Mark Calcavecchia	2,348	74
3.	Peter Senior	1,874	548
4.	Jay Don Blake	1,803	619
5.	John Cook	1,798	624
201	0	Points	Points Behind
1.	Bernhard Langer	3,597	
2.	Fred Couples	2,771	826
3.	John Cook	2,451	1,146
4.			1,140
	Michael Allen	1,846	1,751
5.	Michael Allen Russ Cochran	1,846 1,818	
	Russ Cochran		1,751 1,779
200	Russ Cochran	1,818	1,751 1,779
200	Russ Cochran	1,818 Points	1,751 1,779
2 <b>00</b>	Russ Cochran  Superior Roberts	1,818 <b>Points</b> 2,670	1,751 1,779 <b>Points Behind</b>
2 <b>00</b> 1. 2.	Russ Cochran  Cochran  Loren Roberts  John Cook	1,818 <b>Points</b> 2,670 2,351	1,751 1,779 <b>Points Behind</b> 319
2 <b>00</b> 1. 2. 3.	Russ Cochran  Loren Roberts  John Cook  Fred Funk	1,818  Points 2,670 2,351 2,349	1,751 1,779 <b>Points Behind</b> 319 321
1. 2. 3. 4. 5.	Russ Cochran  Description  Loren Roberts  John Cook  Fred Funk  Bernhard Langer  Jay Haas	1,818  Points 2,670 2,351 2,349 2,322	1,751 1,779 Points Behind 319 321 338 686
1. 2. 3. 4. 5.	Russ Cochran  Description  Loren Roberts  John Cook  Fred Funk  Bernhard Langer  Jay Haas	1,818  Points 2,670 2,351 2,349 2,322 1,984	1,751 1,779 Points Behind 319 321 338 686
2.00° 1. 2. 3. 4. 5.	Russ Cochran  P Loren Roberts John Cook Fred Funk Bernhard Langer Jay Haas	1,818  Points 2,670 2,351 2,349 2,322 1,984  Points	1,751 1,779 Points Behind 319 321 338 686
200 1. 2. 3. 4. 5.	Russ Cochran  Loren Roberts John Cook Fred Funk Bernhard Langer Jay Haas  Jay Haas	1,818  Points 2,670 2,351 2,349 2,322 1,984  Points 2,556	1,751 1,779 Points Behind 319 321 338 686 Points Behind
1. 2. 3. 4. 5. 200 1. 2.	Russ Cochran  Loren Roberts  John Cook  Fred Funk  Bernhard Langer  Jay Haas  Jay Haas  Fred Funk	1,818  Points 2,670 2,351 2,349 2,322 1,984  Points 2,556 2,544	1,751 1,779 Points Behind 319 321 338 686 Points Behind
1. 2. 3. 4. 5. 200 1. 2. 3.	Russ Cochran  P Loren Roberts John Cook Fred Funk Bernhard Langer Jay Haas  Jay Haas Fred Funk Bernhard Langer	1,818  Points 2,670 2,351 2,349 2,322 1,984  Points 2,556 2,544 2,460	1,751 1,779 Points Behind 319 321 338 686 Points Behind
1. 2. 3. 4. 5. 200 1. 2. 3. 4. 4. 4.	Russ Cochran  P Loren Roberts John Cook Fred Funk Bernhard Langer Jay Haas  B Jay Haas Fred Funk Bernhard Langer Eduardo Romero John Cook	1,818  Points 2,670 2,351 2,349 2,322 1,984  Points 2,556 2,544 2,460 2,032	1,751 1,779 Points Behind 319 321 338 686 Points Behind 12 96 524
1. 2. 3. 4. 5. 200 1. 2. 3. 4. 5.	Russ Cochran  P Loren Roberts John Cook Fred Funk Bernhard Langer Jay Haas  B Jay Haas Fred Funk Bernhard Langer Eduardo Romero John Cook	1,818  Points 2,670 2,351 2,349 2,322 1,984  Points 2,556 2,544 2,460 2,032 1,867	1,751 1,779 Points Behind 319 321 338 686 Points Behind 12 96 524 689
1. 2. 3. 4. 5. 2. 3. 4. 5. 2. 2. 2. 2. 2. 2. 2. 2. 2. 2. 2. 2. 2.	Russ Cochran  Loren Roberts  John Cook  Fred Funk  Bernhard Langer  Jay Haas  B  Jay Haas  Fred Funk  Bernhard Langer  Eduardo Romero  John Cook	1,818  Points 2,670 2,351 2,349 2,322 1,984  Points 2,556 2,544 2,460 2,032 1,867  Points	1,751 1,779  Points Behind 319 321 338 686  Points Behind 12 96 524 689
1. 2. 3. 4. 5. 200 1. 5. 200 1. 1. 2. 3. 4. 5. 200 1. 2. 200 1. 2. 200 1. 2. 200 1. 2. 200 1. 2. 200 1. 2. 200 1. 2. 200 1. 2. 200 1. 2. 200 1. 2. 200 1. 2. 200 1. 2. 200 1. 2. 200 1. 2. 200 1. 2. 200 1. 2. 200 1. 2. 200 1. 20	Russ Cochran  Loren Roberts  John Cook  Fred Funk  Bernhard Langer  Jay Haas  Jay Haas  Fred Funk  Bernhard Langer  Eduardo Romero  John Cook	1,818  Points 2,670 2,351 2,349 2,322 1,984  Points 2,556 2,544 2,460 2,032 1,867  Points 2,716	1,751 1,779  Points Behind  319 321 338 686  Points Behind  12 96 524 689  Points Behind
2000 1. 2. 3. 4. 5. 2000 1. 2. 3. 4. 5.	Russ Cochran  Loren Roberts  John Cook  Fred Funk  Bernhard Langer  Jay Haas  B  Jay Haas  Fred Funk  Bernhard Langer  Eduardo Romero  John Cook  T  Loren Roberts  Jay Haas	1,818  Points 2,670 2,351 2,349 2,322 1,984  Points 2,556 2,544 2,460 2,032 1,867  Points 2,716 2,551	1,751 1,779  Points Behind 319 321 338 686  Points Behind 12 96 524 689  Points Behind 165
200 1. 2. 3. 4. 5. 200 1. 2. 3. 4. 5.	Russ Cochran  P Loren Roberts John Cook Fred Funk Bernhard Langer Jay Haas  B Jay Haas Fred Funk Bernhard Langer Eduardo Romero John Cook  T Loren Roberts Jay Haas Denis Watson	1,818  Points 2,670 2,351 2,349 2,322 1,984  Points 2,556 2,544 2,460 2,032 1,867  Points 2,716 2,551 2,177	1,751 1,779  Points Behind 319 321 338 686  Points Behind 12 96 524 689  Points Behind 165 539

200	6	Points	Points Behind
1.	Jay Haas	3,053	
2.	Loren Roberts	3,033	20
3.	Tom Kite	1,910	1,143
4.	Brad Bryant	1,685	1,368
5.	Jim Thorpe	1,546	1,507
	Eduardo Romero	1,546	1,507
200	5	Points	Points Behind
1.	Tom Watson	2,980	r omts benniu
2.	Dana Quigley	2,733	247
3.	Mark McNulty	2,210	770
4.	Hale Irwin	2,001	979
5.	Loren Roberts	1,846	1,134
200		Points	Points Behind
1.	Hale Irwin	3,427	00
2.	Craig Stadler	3,388	39
3.	Tom Kite	2,981	446
<u>4.</u>	Peter Jacobsen	2,471	956
5.	Mark McNulty	2,417	1,010
200		Points	Points Behind
1.	Tom Watson	4,370	
1.	Tom Watson Jim Thorpe	4,370 3,046	1,324
1. 2. 3.	Tom Watson Jim Thorpe Tom Kite	4,370 3,046 2,618	1,324 1,752
1. 2. 3. 4.	Tom Watson Jim Thorpe Tom Kite Bruce Lietzke	4,370 3,046 2,618 2,585	1,324 1,752 1,785
1. 2. 3.	Tom Watson Jim Thorpe Tom Kite	4,370 3,046 2,618	1,324 1,752
1. 2. 3. 4.	Tom Watson Jim Thorpe Tom Kite Bruce Lietzke Gil Morgan	4,370 3,046 2,618 2,585	1,324 1,752 1,785
1. 2. 3. 4. 5.	Tom Watson Jim Thorpe Tom Kite Bruce Lietzke Gil Morgan	4,370 3,046 2,618 2,585 2,328	1,324 1,752 1,785 2,042
1. 2. 3. 4. 5.	Tom Watson Jim Thorpe Tom Kite Bruce Lietzke Gil Morgan	4,370 3,046 2,618 2,585 2,328 <b>Points</b>	1,324 1,752 1,785 2,042
1. 2. 3. 4. 5. 200	Tom Watson Jim Thorpe Tom Kite Bruce Lietzke Gil Morgan  12 Hale Irwin	4,370 3,046 2,618 2,585 2,328 <b>Points</b> 2,886	1,324 1,752 1,785 2,042 <b>Points Behind</b>
1. 2. 3. 4. 5. 200 1. 2.	Tom Watson Jim Thorpe Tom Kite Bruce Lietzke Gil Morgan  12 Hale Irwin Bob Gilder	4,370 3,046 2,618 2,585 2,328  Points 2,886 2,087	1,324 1,752 1,785 2,042 <b>Points Behind</b>
1. 2. 3. 4. 5. 200 1. 2. 3.	Tom Watson Jim Thorpe Tom Kite Bruce Lietzke Gil Morgan  12 Hale Irwin Bob Gilder Bruce Fleisher	4,370 3,046 2,618 2,585 2,328  Points 2,886 2,087 1,582	1,324 1,752 1,785 2,042 <b>Points Behind</b> 799 1,304
1. 2. 3. 4. 5. 200 1. 2. 3. 4.	Tom Watson Jim Thorpe Tom Kite Bruce Lietzke Gil Morgan  2  Hale Irwin Bob Gilder Bruce Fleisher Tom Watson Tom Kite	4,370 3,046 2,618 2,585 2,328  Points 2,886 2,087 1,582 1,448	1,324 1,752 1,785 2,042  Points Behind  799 1,304 1,438 1,467
1. 2. 3. 4. 5. 200 1. 2. 3. 4. 5.	Tom Watson Jim Thorpe Tom Kite Bruce Lietzke Gil Morgan  2  Hale Irwin Bob Gilder Bruce Fleisher Tom Watson Tom Kite	4,370 3,046 2,618 2,585 2,328  Points 2,886 2,087 1,582 1,448 1,419	1,324 1,752 1,785 2,042 Points Behind 799 1,304 1,438
1. 2. 3. 4. 5. 200 1. 2. 3. 4. 5. 200 200 200 200 200 200 200 200 200 20	Tom Watson Jim Thorpe Tom Kite Bruce Lietzke Gil Morgan  12 Hale Irwin Bob Gilder Bruce Fleisher Tom Watson Tom Kite	4,370 3,046 2,618 2,585 2,328  Points 2,886 2,087 1,582 1,448 1,419  Points	1,324 1,752 1,785 2,042  Points Behind  799 1,304 1,438 1,467
1. 2. 3. 4. 5. 200 1. 5. 200 1. 1. 1. 1. 1. 1. 1. 1. 1. 1. 1. 1. 1.	Tom Watson Jim Thorpe Tom Kite Bruce Lietzke Gil Morgan  D2 Hale Irwin Bob Gilder Bruce Fleisher Tom Watson Tom Kite  D1 Allen Doyle	4,370 3,046 2,618 2,585 2,328  Points 2,886 2,087 1,582 1,448 1,419  Points 2,382	1,324 1,752 1,785 2,042  Points Behind  799 1,304 1,438 1,467  Points Behind
1. 2. 3. 4. 5. 200 1. 5. 200 1. 2. 2. 2. 2. 2. 2. 2. 2. 2. 2. 2. 2. 2.	Tom Watson Jim Thorpe Tom Kite Bruce Lietzke Gil Morgan  22 Hale Irwin Bob Gilder Bruce Fleisher Tom Watson Tom Kite  21 Allen Doyle Bruce Fleisher	4,370 3,046 2,618 2,585 2,328  Points 2,886 2,087 1,582 1,448 1,419  Points 2,382 2,166	1,324 1,752 1,785 2,042  Points Behind  799 1,304 1,438 1,467  Points Behind
1. 2. 3. 4. 5. 200 1. 2. 3. 4. 5. 200 1. 2. 3. 3. 4. 5. 200 1. 2. 3. 4. 5. 2. 3. 4. 5. 2. 3. 3. 4. 5. 3. 3. 4. 5. 5. 5. 5. 5. 5. 5. 5. 5. 5. 5. 5. 5.	Tom Watson Jim Thorpe Tom Kite Bruce Lietzke Gil Morgan  2  Hale Irwin Bob Gilder Bruce Fleisher Tom Watson Tom Kite  Allen Doyle Bruce Fleisher Hale Irwin	4,370 3,046 2,618 2,585 2,328  Points 2,886 2,087 1,582 1,448 1,419  Points 2,382 2,166 1,959	1,324 1,752 1,785 2,042  Points Behind  799 1,304 1,438 1,467  Points Behind  216 423

### 2018 PGA TOUR Champions Schedule with Winners

DATE	TOURNAMENT	WINNER
Jan 18-20	Mitsubishi Electric Championship at Hualalai	Jerry Kelly
Feb 9-11	Boca Raton Championship	Mark Calcavecchia
Feb 16-18	Chubb Classic	Joe Durant
Mar 2-4	Cologuard Classic	Steve Stricker
Mar 9-11	Toshiba Classic	Vijay Singh
Mar 23-35	Rapiscan Systems Classic	Steve Stricker
Apr 13-15	Mitsubishi Electric Classic	Steve Flesch
Apr 20-22	Bass Pro Shops Legends of Golf at Big Cedar Lodge	Paul Broadhurst/Kirk Triplett
May 4-6	Insperity Invitational	Bernhard Langer
May 17-20	Regions Tradition	Miguel Angel Jimenez
May 24-27	KitchenAid Senior PGA Championship	Paul Broadhurst
Jun 8-10	Principal Charity Classic	Tom Lehman
Jun 22-24	American Family Insurance Championship	Scott McCarron
Jul 28-Jul 1	U.S. Senior Open Championship	David Toms
Jul 12-15	Constellation SENIOR PLAYERS Championship	Vijay Singh
Jun 28-Jul 1	Senior Open Championship Presented by Rolex	Miguel Angel Jimenez
Aug 3-5	3M Championship	Kenny Perry
Aug 17-19	DICK'S Sporting Goods Open	Bart Bryant
Aug 24-26	Boeing Classic	Scott Parel
Aug 31-Sep 2	Shaw Charity Classic	Scott McCarron
Sep 14-16	The Ally Challenge	Paul Broadhurst
Sep 21-23	Sanford International	Steve Stricker
Sep 28-30	PURE Insurance Championship	Ken Tanigawa
Oct 12-14	SAS Championship	Bernhard Langer
Oct 19-21	Dominion Energy Charity Classic	Woody Austin
Oct 26-28	Invesco QQQ Championship	Scott Parel
Nov 8-11	Charles Schwab Cup Championship	TBD



# CHAMPIONS PLAY IN RVA



### **OCTOBER 18-21, 2018**

THE COUNTRY CLUB OF VIRGINIA

JAMES RIVER COURSE

RICHMOND, VA

### **Dominion Energy Charity Classic Summary**

### **Dominion Energy Charity Classic**

2018



Richmond, VA
The Country Club of Virginia
Par: 36-36-72 Yards: 7,025

LEADERS:	First Round	Second Round
LLADLING.	Scott Dunlap67 (-5)	Jay Haas 133 (-11)
	Fran Quinn67 (-5)	Stephen Ames135 (-9)
	Stephen Ames	Scott Dunlap135 (-9)
	Woody Austin68 (-4)	Woody Austin136 (-8)
	Jay Haas68 (-4)	Bernhard Langer . 136 (-8)
	Kent Jones68 (-4)	Billy Mayfair136 (-8)
	Tim Petrovic68 (-4)	, ,, ,

**Cut:** There was no cut; 62 of 64 players completed 54 holes.

**Weather:** Friday: Sunny with a high in the upper 60s. Wind from the SSW at 8-16 mph. Saturday: Light rain in the morning, then partly cloudy. High in the upper 60s and wind from the W at 10-20 mph. Sunday: Sunny with a high in the upper 50s. Wind from the NNW at 15-25 mph

Purse: \$2,000,000

October 15-21

Pos. Player	Score/to	tal Of	ficial Money	Pos. Player	Score/to	otal Off	ficial Money
1WOODY AUSTIN	68-68-69	205/-11	305,000.00	T28 . Colin Montgomerie	71-72-70	213/-3	15,500.00
2 Bernhard Langer	70-66-70	206/-10	180,000.00	T34 Tommy Armour III	74-68-72	214/-2	11,571.43
T3 Jay Haas	68-65-74	207/-9	119,600.00	T34 John Daly	72-67-75	214/-2	11,571.43
T3Kent Jones	68-69-70	207/-9	119,600.00	T34 Doug Garwood	74-68-72	214/-2	11,571.43
T3Fran Quinn	67-71-69	207/-9	119,600.00	T34 Rocco Mediate	73-69-72	214/-2	11,571.43
T6 Tom Gillis	69-70-69	208/-8	76,000.00	T34 Tom Pernice Jr.	76-66-72	214/-2	11,571.43
T6 Billy Mayfair	69-67-72	208/-8	76,000.00	T34 Ken Tanigawa	72-71-71	214/-2	11,571.43
T8 Marco Dawson	70-68-71	209/-7	50,666.67	T34 Jerry Kelly	72-67-75	214/-2	11,571.42
T8 Glen Day	69-69-71	209/-7	50,666.67	T41Olin Browne	72-71-72	215/-1	9,200.00
T8 Jesper Parnevik	71-70-68	209/-7	50,666.67	T41Tom Lehman	74-69-72	215/-1	9,200.00
T8 Vijay Singh	69-69-71	209/-7	50,666.67	T41 Kevin Sutherland	71-70-74	215/-1	9,200.00
T8 Scott Parel	71-67-71	209/-7	50,666.66	T41Scott Verplank	75-72-68	215/-1	9,200.00
T8Gene Sauers	69-68-72	209/-7	50,666.66	T45 Joey Sindelar	69-72-75	216/E	8,000.00
14 Jeff Maggert	70-68-72	210/-6	38,000.00	T45 Tommy Tolles	72-69-75	216/E	8,000.00
T15Stephen Ames	68-67-76	211/-5	29,250.00	T47Miguel Angel Jiménez	69-71-77	217/1	7,200.00
T15 Billy Andrade	72-69-70	211/-5	29,250.00	T47 Esteban Toledo	70-72-75	217/1	7,200.00
T15 Joe Durant	74-69-68	211/-5	29,250.00	T49Mark Calcavecchia	72-74-72	218/2	5,633.34
T15Paul Goydos	72-65-74	211/-5	29,250.00	T49Duffy Waldorf	73-72-73	218/2	5,633.34
T15Lee Janzen	69-69-73	211/-5	29,250.00	T49 Clark Dennis	77-65-76	218/2	5,633.33
T15 Corey Pavin	70-68-73	211/-5	29,250.00	T49 Gary Hallberg	72-70-76	218/2	5,633.33
T15Kenny Perry	73-69-69	211/-5	29,250.00	T49 David McKenzie	74-70-74	218/2	5,633.33
T15Jerry Smith	70-67-74	211/-5	29,250.00	T49 Larry Mize	71-72-75	218/2	5,633.33
T23Michael Bradley	71-69-72	212/-4	20,040.00	55 Steve Pate	74-72-74	220/4	4,600.00
T23David Frost	70-70-72	212/-4	20,040.00	56David Toms	72-74-75	221/5	4,400.00
T23Brandt Jobe	72-67-73	212/-4	20,040.00	57Jeff Sluman	74-70-78	222/6	4,200.00
T23Tim Petrovic	68-72-72	212/-4	20,040.00	T58 Paul Broadhurst	77-73-73	223/7	3,800.00
T23 Wes Short, Jr.	70-70-72	212/-4	20,040.00	T58 Todd Hamilton	72-72-79	223/7	3,800.00
T28 Tom Byrum	72-71-70	213/-3	15,500.00	T58 Mike Small	71-74-78	223/7	3,800.00
T28 Scott Dunlap	67-68-78	213/-3	15,500.00	61Carlos Franco	72-78-75	225/9	3,400.00
T28 Bob Estes	71-70-72	213/-3	15,500.00	62Dan Forsman	74-72-80	226/10	3,200.00
T28 Mike Goodes	70-70-73	213/-3	15,500.00	W/DRuss Cochran	76-76	152/8	
T28Scott McCarron	74-70-69	213/-3	15,500.00	W/DMark O'Meara	71	71/-1	



# SHOWDOWN AT SHERWOOD



OCTOBER 25-28, 2018

SHERWOOD COUNTRY CLUB
THOUSAND OAKS, CA

### Invesco QQQ Championship Summary

### **Invesco QQQ Championship**

2018



Thousand Oaks, CA Sherwood Country Club

Par: 36-36-72 Yards: 7,059

Purse: \$2,000,000 October 26-28, 2018

LEADERS:	First Round: Tom Byrum	Second Round: Miguel Angel Jimenez 136/-8 Stephen Ames137/-7
	Michael Bradley	Michael Bradley137/-7 Scott Parel137/-7

Cut: There was no cut; all 52 players played all 54 holes.

**Weather:** Friday: Sunny with a high in the upper 70s and wind from the N at 5-10 mph; Saturday: Mostly sunny pleasant with highs in the upper 70s. Sunday: Sunny with a high near 80 and wind from the SE at 5-10 mph.

Pos. Player	Score/to	tal Of	ficial Money	Pos. Player	Score/to	tal Off	icial Money
1 SCOTT PAREL	67-70-68	205/-11	305,000.00	T25 Tom Byrum	66-72-75	213/-3	18,240.00
2Paul Goydos	70-69-67	206/-10	180,000.00	T25 Scott Dunlap	76-70-67	213/-3	18,240.00
T3Stephen Ames	72-65-71	208/-8	119,600.00	T25 Kent Jones	72-71-70	213/-3	18,240.00
T3 David McKenzie	68-70-70	208/-8	119,600.00	T25. Colin Montgomerie	69-71-73	213/-3	18,240.00
T3 Kenny Perry	71-70-67	208/-8	119,600.00	T30Michael Bradley	68-69-77	214/-2	14,750.00
T6 Jay Haas	72-68-69	209/-7	69,500.00	T30 Doug Garwood	74-70-70	214/-2	14,750.00
T6 Miguel Angel Jiménez	68-68-73	209/-7	69,500.00	T30 Esteban Toledo	72-73-69	214/-2	14,750.00
T6 Bernhard Langer	68-71-70	209/-7	69,500.00	T30 Tommy Tolles	71-70-73	214/-2	14,750.00
T6David Toms	72-67-70	209/-7	69,500.00	T34Glen Day	69-71-75	215/-1	12,600.00
T10 Woody Austin	72-71-67	210/-6	48,000.00	T34Carlos Franco	76-72-67	215/-1	12,600.00
T10 Vijay Singh	69-72-69	210/-6	48,000.00	T34 Ken Tanigawa	73-69-73	215/-1	12,600.00
T10Jerry Smith	70-70-70	210/-6	48,000.00	T37Tom Gillis	73-73-71	217/1	10,800.00
T10 Kirk Triplett	75-67-68	210/-6	48,000.00	T37Lee Janzen	70-72-75	217/1	10,800.00
T10 Duffy Waldorf	70-70-70	210/-6	48,000.00	T37Brandt Jobe	70-74-73	217/1	10,800.00
T15 Bob Estes	69-72-70	211/-5	40,000.00	T37 Kevin Sutherland	70-74-73	217/1	10,800.00
T15Scott McCarron	71-70-70	211/-5	40,000.00	41 Paul Broadhurst	74-74-70	218/2	9,800.00
T15 Wes Short, Jr.	72-69-70	211/-5	40,000.00	T42Tom Lehman	71-73-75	219/3	9,200.00
T18 Marco Dawson	72-70-70	212/-4	26,571.43	T42Jeff Sluman	71-75-73	219/3	9,200.00
T18David Frost	70-71-71	212/-4	26,571.43	T44 Rocco Mediate	74-76-71	221/5	8,200.00
T18 Jerry Kelly	75-68-69	212/-4	26,571.43	T44Tim Petrovic	74-70-77	221/5	8,200.00
T18 Jeff Maggert	69-72-71	212/-4	26,571.43	T44Fran Quinn	75-74-72	221/5	8,200.00
T18 Jesper Parnevik	68-72-72	212/-4	26,571.43	47 Joe Durant	75-70-77	222/6	7,400.00
T18 Tom Pernice Jr.	71-70-71	212/-4	26,571.43	48 Billy Mayfair	73-80-71	224/8	7,000.00
T18Gene Sauers	73-68-71	212/-4	26,571.42	49Mark Calcavecchia	77-79-76	232/16	6,600.00
T25 Billy Andrade	72-72-69	213/-3	18,240.00	W/DOlin Browne	70-72	142/-2	



# ALL ON THE LINE



NOVEMBER 7-11, 2018

PHOENIX COUNTRY CLUB PHOENIX, AZ

### 2018 Charles Schwab Cup Championship Fact Sheet

**Event:** Charles Schwab Cup Championship

The final official PGA TOUR Champions / Charles Schwab Cup Playoffs event of the season; the 2018 Charles Schwab Cup Champion and PGA TOUR Champions leading money winner

will be determined.

**Dates:** November 5-11, 2018

Site: Phoenix Country Club, Phoenix, AZ

**Par/Yardage:** 71/6,763

**Architect/Opened:** Tom Lehman and John Fought/1899

**Defending** 2017 Tournament winner – Kevin Sutherland

**Champions:** 2017 Charles Schwab Cup champion – Kevin Sutherland

**Format:** 72 holes, stroke play

**Eligibility:** The top 36 players in the Charles Schwab Cup standings through the completion of the second

Charles Schwab Cup Playoffs event (Invesco QQQ Championship).

**Charles Schwab Cup:** The Charles Schwab Cup Championship will be the third and final event of the inaugural

Charles Schwab Cup Playoffs, which will open with the Dominion Energy Charity Classic and the Invesco QQQ Championship. The Charles Schwab Cup offers \$2.1 million in annuity bonus money to the top-five finishers at season's end. Past winners of the Charles Schwab Cup include Kevin Sutherland (2017), Bernhard Langer (2010, 2014-16), Tom Lehman (2011-2012), Loren Roberts (2007, 2009), Jay Haas (2006, 2008), Tom Watson (2003, 2005) and Hale Irwin

(2002, 2004).

**TV Listings:** Thursday, Nov. 8 Time: 4 – 7:00 p.m. ET Golf Channel

Friday, Nov. 9 Time: 4 – 7:00 p.m. ET Golf Channel Sunday, Nov. 10 Time: 4 – 7:00 p.m. ET Golf Channel Sunday, Nov. 11 Time: 4 – 6:30 p.m. ET Golf Channel

**Purse:** \$2,500,000 (\$440,000 for the winner).

Website: SchwabCup.com

**Tickets:** Tickets can be purchased at schwabcup.com or by calling 888-401-8000

Schedule of

**Events:** Please visit SchwabCup.com for an updated schedule of events.

### 2018 Charles Schwab Cup Championship Fact Sheet

Tournament History	Year	Winner	Score
,	2017	Kevin Sutherland	198 (-15)
	2016	Paul Goydos	195 (-15)
	2015	Billy Andrade	266 (-14)
	2014	Tom Pernice, Jr.	269 (-11)
	2013	Fred Couples	273 (-17)
	2012	Tom Lehman	258 (-22)
	2011	Jay Don Blake	276 (-8)
	2010	John Cook	267 (-17)
	2009	John Cook	266 (-22)
	2008	Andy Bean	268 (-20)
	2007	Jim Thorpe	268 (-20)
	2006	Jim Thorpe	271 (-17)
	2005	Tom Watson	272 (-16)
	2004	Mark McNulty	277 (-11)
	2003	Jim Thorpe	268 (-20)
	2002	Tom Watson	274 (-14)
	2001	Bob Gilder	277 (-11)
	2000	Tom Watson	270 (-18)
	1999	Gary McCord	276 (-12)
	1998	Hale Irwin	274 (-14)
	1997	Gil Morgan	272 (-16)
	1996	Jay Siegel	279 (-9)
	1995	Jim Colbert	282 (-6)
	1994	Raymond Floyd	273 (-15)
	1993	Simon Hobday	199 (-17)
	1992	Raymond Floyd	197 (-19)
	1991	Mike Hill	202 (-14)
	1990	Mike Hill	201 (-15)

**Charity:** 

Underscoring the PGA TOUR's "Together, anything's possible" charitable mission, the Charles Schwab Cup Championship will serve as an important vehicle for raising funds for a variety of non-profit organizations throughout the region.

Tournament Management:

PGA TOUR Championship Management

Tournament Contacts:

Executive Director: Tiffany Nelson Tel: (480) 237-2100 x 20

Email: TiffanyNelson@pgatourhq.com

Tournament Services Manager: Kristi Lee Fowlks

Tel: (480) 237-2100 x14

Email: KristiLeeFowlks@pgatourhq.com

Sales Manager: Danielle Russell Tel: (480) 237-2100 x 19

Email: DanielleRussell@pgatourhq.com

Media Contact/ Credentials: Communications Manager: Laura Vescovi

Tel: (904) 280-5004

Email: LauraVescovi@pgatourhq.com

### **PRE-TOURNAMENT EVENTS**

•	KE-IOURNAMIENI EVENIS
SATURDAY, OCTOBER 20	
	Stryker Health Semina
	President Room, Phoenix Country Club
10:00 a.m 3:00 p.m	Volunteer Uniform Distribution #1
	East Tennis Courts, Phoenix Country Club
SATURDAY, OCTOBER 27	
10:00 a.m 3:00 p.m	
	East Tennis Courts, Phoenix Country Club
SATURDAY, NOVEMBER 3	
	Volunteer Appreciation Party – Brunch
	Clubhouse, Phoenix Country Club Phoenix CC Open to Members
12:00 p.m. – 2:00 p.m	Volunteer Uniform Distribution/Exchange East Tennis Courts, Phoenix Country Club
12:00 p.m. – 2:00 p.m	Training for the Committees
·	Throughout the clubhouse & course, Phoenix Country Club
	TOURNAMENT WEEK
MONDAY, NOVEMBER 5	
Course Closed to Public	
Practice Round for Professionals	
6:30 a.m.	Elevate Phoenix Golf Outing – Registration and Breakfas President's Room, Phoenix Country Club
8:00 a m	PGA TOUR Champions: Player and Caddie Registration Opens
	Elevate Phoenix Golf Outing - SHOTGUN
	Elevate Phoenix Golf Outing – Lunch and Awards Reception
·	The Crystal Ballroom, Phoenix Country Clul
2:00 p.m.	Tournament Staff Mtç
	Tournament Trailers, Phoenix Country Club
TUESDAY, NOVEMBER 6	
Course Closed to Public	
Practice Round for Professionals	
7:00 a.m	Practice Area Open – Driving Range, Putting Green, Chipping Green
	R2/Tournament Services set-up for Official Pro-Am Pairings Part
2.00 μ.III	The Crystal Ballroom, Phoenix Country Club
2:00 p.m	Tournament Staff Mtg
•	Tournament Trailers, Phoenix Country Club

5:30 p.m	Official Pro-Am Pairings Party (invitation only)
	The Crystal Ballroom, Phoenix Country Club
6:00 p.m. – 9:00 p.m	Official Pro-Am Pairings Party – Dinner, Drinks and Draw
	The Crystal Ballroom, Phoenix Country Club

### **WEDNESDAY, NOVEMBER 7**

Course Open to Public – No Hospitality Venues Open

Gates Open: 9:00 a.m.

Will Call Open: 8:30 a.m. - 4:00 p.m.

Official Pro-Am Competition (four amateurs; 1 professional)

,		
6:30 a.m Offic	ial Pro-Am: Regi	istration, Breakfast and Practice Areas Open President's Room, Phoenix Country Club
8:00 a.m. – 9:20 a.m	Official Pro-Am -	- MORNING tee times (72 people; 18 teams) 1st and 10th tee, Phoenix Country Club
9:00 a.m.		Military Caddie Program Hole 15, Phoenix Country Club
11:40 a.m. – 1:00 p.mOff	icial Pro-Am - A	FTERNOON tee times (72 people; 18 teams) 1st and 10th tee, Phoenix Country Club
12:30 p.m. – 6:00 p.m	Offici	ial Pro-Am Awards Reception and Ceremony Main Dining Room, Phoenix Country Club
2:00 p.m.		Tournament Staff Mtg Tournament Trailers, Phoenix Country Club
•		Presidents Dinner – End of Year Celebration urgers – 3950 East Indian School Road #150
6:00 p.m. – 9:00 p.mVisit Phoe		nner for twenty-five guests – PRIVATE Event resident's Room Patio, Phoenix Country Club

### **THURSDAY, NOVEMBER 8**

Course Open to Public – All Hospitality Venues Open (Charles Schwab, Goldwater Chalet, 1899 Club, 1899 Club – Box Seats, Cold Beers & Cheeseburgers, Lakeside Cabana, and Military Outpost)

Gates Open: 9:00 a.m.

Will Call Open: 8:30 a.m. - 4:00 p.m.

### **Competition Round 1**

7:00 a.m	Practice Area Open – Driving Range, Putting Green, Chipping Green
9:00 a.m	All Hospitality Venues Open Goldwater Chalet, Lakeside Cabana, 1899 Club, 1899 Club Box, Military, Cold Beers & Cheeseburgers
10:00 a.m	First round of competition – tee times will approx. begin 10 a.m.
2:00 p.m	Tournament Staff MtgTournament Staff Mtg
2:00 p.m. – 5:00 p.m	Golf Channel Broadcast
6:00 p.m. – 8:00 p.m	BMW Private Event – X7 Series (approx. 250 people) Golf Mall, Phoenix Country Club

### FRIDAY, NOVEMBER 9

Course Open to Public – All Hospitality Venues Open

Gates Open: 9:00 a.m.

Will Call Open: 8:30 a.m. - 4:00 p.m.

### **Competition Round 2**

7:00 a.m	Practice Area Open – Driving Range, Putting Green, Chipping Green
9:00 a.m	All Hospitality Venues Open Goldwater Chalet, Lakeside Cabana, 1899 Club, 1899 Club Box, Military, Cold Beers & Cheeseburgers
10:00 a.m	Second Round of Competition – tee times will approx. begin 10 a.m.
11:00 a.m	Stryker Presentation – K9 Wounded Warriors Ceremony Presentation Patriots outpost presented by United Rentals
·	Tournament Staff Mtg Tournament Trailers, Phoenix Country Club
2:00 p.m. – 5:00 p.m	
5:00 p.m	

### **SATURDAY, NOVEMBER 10**

Course Open to Public – All Hospitality Venues Open

Gates Open: 9:00 a.m.

Will Call Open: 8:30 a.m. - 4:00 p.m.

### **Competition Round 3**

7:00 a.m	Practice Area Open – Driving Range, Putting Green, Chipping Green
9:00 a.m	All Hospitality Venues Open Goldwater Chalet, Lakeside Cabana, 1899 Club, 1899 Club Box, Military, Cold Beers & Cheeseburgers
9:00 a.m	Youth Day Presented by Charles Schwab and Safelite AutoGlass®
10:00 a.m	Third Round of Competition – tee times will approx. begin 10 a.m.
2:00 p.m	Tournament Staff Mtg Tournament Trailers, Phoenix Country Club
2:00 p.m. – 5:00 p.m	

### SUNDAY, NOVEMBER 11 - VETERAN'S DAY

Course Open to Public – All Hospitality Venues Open

Gates Open: 9:00 a.m.

Will Call Open: 8:30 a.m. - 2:00 p.m.

### **Competition FINAL Round**

7:00 a.m	Practice Area Open – Driving Range, Putting Green, Chipping Green
9:00 a.m	
Goldwater Chalet, Lakeside	Cabana, 1899 Club, 1899 Club Box, Military, Cold Beers & Cheeseburgers

9:15 a.m	Military Appreciation Ceremony Putting Green, Phoenix Country Club Military Pin Flag attendants on 13 and 18
10:00 a.mFinal Round of	of Competition – tee times will approx. begin 10 a.m.
2:00 p.m.	Tournament Staff Mtg Tournament Trailers, Phoenix Country Club
2:00 p.m. – 4:30 p.m.	Golf Channel Broadcast
4:30 p.mConclusion of the 2018 C	harles Schwab Cup Championship Awards Ceremony 18th Green, Phoenix Country Club

### **MONDAY, NOVEMBER 12**

Course Closed to Public Charles Schwab Pro-Am (Private Outing) Arizona Lodging & Tourism Association Am-Am (Private Outing) Phoenix Country Club

### **Charles Schwab Pro-Am**

7:00 a.m	. Practice Area Open – Driving Range, Putting Green, Chipping Green Phoenix Country Club
7:00 a.m. – 8:00 a.m	Charles Schwab Pro-Am Check-In, Breakfast and Gift Distribution Player Family Dining Room, Phoenix Country Club
8:00 a.m	Charles Schwab Pro-Am – SHOTGUN (10 PGA TOUR Champions Professionals; 30 Charles Schwab Amateurs)
12:00 p.m. – 2:00 p.m	Charles Schwab Pro-Am Reception and Awards Ceremony Player Family Dining Room, Phoenix Country Club

### **Arizona Lodging & Tourism Association Am-Am**

11:00 a.m.	Arizona Lodging & Tourism Association Am-Am – Check-In, Lunch: Jason's Deli, Gifts President's Room, Phoenix Country Club
12:30 p.m.	Arizona Lodging & Tourism Association Am-Am – SHOTGUN Jason's Deli will be serving Lunch
4:30 p.m. – 7:30 PM	Arizona Lodging & Tourism Association Awards Reception Presidents Patio, Phoenix Country Club

### 2018 Purse Breakdown - \$2.5 Million (36 players)

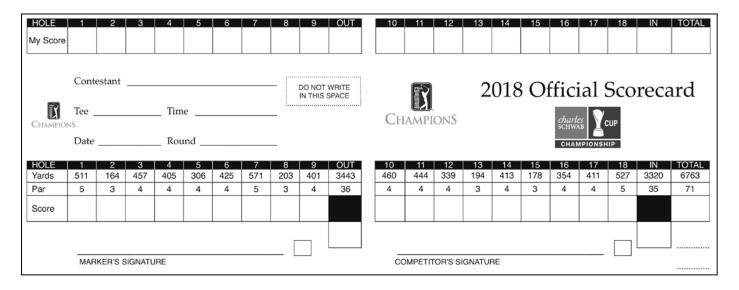
Place	Money	CSCPts.
1	\$440,000	*880
2	250,000	500
3	210,000	420
4	175,000	350
5	150,000	300
6	126,250	252.5
7	100,000	200
8	87,500	175
9	75,000	150

Place	Money	CSCPts.
10	65,000	130
11	62,500	125
12	60,000	120
13	57,500	115
14	55,000	110
15	52,500	105
16	50,000	100
17	47,500	95
18	45,000	90

Place	Money	CSCPts.
19	40,000	80
20	35,000	70
21	30,000	60
22	27,500	55
23	25,000	50
24	23,750	47.5
25	22,500	45
26	21,250	42.5
27	20,000	40

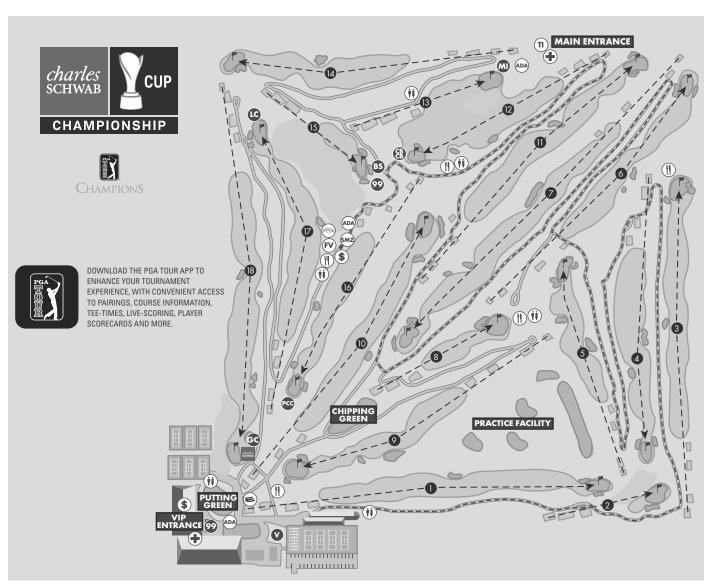
Place	Money	CSCPts.
28	18,125	37.5
29	18,125	36.25
30	17,500	35
31	16,875	33.75
32	16,250	32.5
33	15,625	31.25
34	15,000	30
35	14,375	28.75
36	13,750	27.5

### 2018 Charles Schwab Cup Championship Scorecard



<sup>\*</sup>Charles Schwab Cup points are in thousands.

### **Course Map**



### OPEN TO PUBLIC

ADA SHUTTLE PICKUP

CONCESSIONS (FV) FAN VILLAGE

FOUR PEAKS BEER GARDEN

(SMZ) STRYKER'S MOBILITY ZONE

PHOENIX COUNTRY CLUB MEMBER VIP

VOLUNTEER HQ

MAIN ENTRANCE RESTROOMS

- - STRYKER'S HEALTH WALK

(TI) TICKETING & WILL CALL

## PAR

YARDS 511 306 571 3443 411 527 3320 413 178 TOTAL PAR 71 YARDS 6763

PHOENIX COUNTRY CLUB

INCLEMENT WEATHER POLICY FOR SPECTATORS OBSERVE THE LEADERBOARDS THROUGHOUT THE COURSE FOR WEATHER WARNING SIGNS. SPECTATORS SHOULD TAKE PRECAUTIONS AS SOON AS A WARNING APPEARS AND SEEK SHELTER IMMEDIATELY IF THE SIREN SOUNDS.

### BLEACHERS HOSPITALITY

**(\$**) ATM

CHARLES SCHWAB HOSPITALITY

BS BOX SEATS PRESENTED BY SKECHERS

FIRST AID PRESENTED BY REDIRECT HEALTH

GC GOLDWATER CHALETS COLD BEERS &
CHEESEBURGERS LOUNGE

LAKESIDE CABANAS



### History of the Charles Schwab Cup Championship

The island of Puerto Rico and the East Course at Hyatt Dorado Beach provided the setting for the first four individual stroke-play championships. Myrtle Beach, SC, and Dunes Golf and Beach Club were the locale for the next seven. Gaillardia Golf and Country Club in Oklahoma City, OK, was home to tournaments in 2001 and 2002.

In 2003, the Charles Schwab Cup Championship moved to the Sonoma Golf Club in Sonoma, CA for seven years before its move to TPC Harding Park. Here is a review of the previous 21 season-ending tournaments.

**1990:** Mike Hill went to Puerto Rico in 1990 to complete his second year on the Champions Tour. He already had won four titles, one more than he won in his career on the PGA TOUR. Hill made his move in the second round with an 8-under-par 64 to tie Dale Douglass at 11-under-par 133. In the final round, Lee Trevino shot 65 to tie Hill and Douglass, who had both posted 68s. But Hill birdied the first playoff hole to win his fifth tournament of the year.

**1991:** Mike Hill didn't forget his success at the Hyatt Dorado Beach. He used the victory to ignite confidence, winning four more titles in 1991. He headed back to Puerto Rico with another chance to etch his name on the trophy. This time, Hill was chasing his first money title and the prestigious Arnold Palmer Award that went with it. Once again, he made his move in the second round. Hill shot a 7-under-par 65, and his two-day total of 9-under-par 135 led Bob Charles by two strokes. A 67 on the final day earned him another championship. With this victory, Hill became the second Champions Tour player to win more than \$1 million in a season. His \$1,065,657 made him the leading money winner in all of golf. Hill not only earned the Arnold Palmer Award but also shared Player of the Year honors with George Archer.

**1992:** Raymond Floyd ended his short-but-successful rookie year with an impressive performance in Puerto Rico in 1992. Floyd reached the eligible age of 50 in September, then 16 days later won the GTE North Classic. By the time December arrived, Floyd had another victory and was seeking to end his first year on the Champions Tour with three wins in seven attempts. Floyd opened with a 7-under-par 65 that gave him a two-stroke lead. But Douglass, who lost to Hill



in the previous year's playoff, shot a 64 in the second round to establish a 36-hole tournament record of 13-under-par 131 to led Floyd by one. Floyd fought back with another 65 to establish a 54-hole tournament record of 19-under-par 197. He cruised from there, winning by five strokes over Douglass and Archer. The IR SENIOR TOUR Championship was a feather in Floyd's cap. Not only did it end a year in which he became the first player to win tournaments on both the PGA TOUR and the Champions Tour. it

also put the rest of the Tour players on notice that Floyd would have to be respected.

**1993:** One man searching for a little respect in 1993 was Simon Hobday. The South African came to the United States just hoping to play on the Champions Tour in 1991. He finished among the top 20 on the money list his first two seasons, but he still couldn't collect a win. On the Fourth of July weekend, Hobday won the Kroger Senior Classic. Hobday had won six times on the European Tour, but this was his first victory in the United States. In golfers' minds, there is always the thought they had better win another title to prove the first was no fluke. Hobday knew that when he opened the 1993 season-ending championship with an 8-under-par 64. He followed with a 68 and was tied for the lead after 36 holes. Although he struggled coming down the stretch, Hobday added a 67 on the final day. His 17-under-par total edged defending champion Floyd and Larry Gilbert by one stroke. The win definitely was a springboard for Hobday. Midway through the following season, he captured his first major title at the 1994 U.S. Senior Open.

**1994:** With the tournament having moved to Myrtle Beach, the 1994 IR SENIOR TOUR Championship did its part to enhance the tradition. Jim Albus opened with a course-record, 8-under-par 64 at The Dunes Golf and Beach Club, giving him a one-stroke lead over Rocky Thompson. Albus and Thompson were tied after 36 holes. When Albus shot 66, pushing him to a six-stroke lead over Floyd after three rounds, it looked like the tournament belonged to the former club professional from Long Island. But Floyd had other ideas. His final-round 66, when Albus shot an even-par 72, left the two deadlocked at 273 after 72 holes. Five playoff holes later, Floyd had his second IR SENIOR TOUR Championship by virtue of a birdie on the 18th hole—the fifth time the twosome had played in sudden death on the 430-yard par-4 named "Little Gator"

**1995:** Myrtle Beach has its champions and history, and Jim Colbert became a part of both in 1995. A seven-time winner on the PGA TOUR, Colbert already had equaled his finest season on the Champions Tour with three victories. He earned his fourth in wire-to-wire fashion, the first to do so in the IR SENIOR TOUR Championship. An opening 68 gave Colbert a three-stroke lead over six players. He maintained that advantage through 36 holes, then expanded it to six



after three rounds. That margin enabled him to coast home with a closing 74, good for a one-stroke victory over Floyd. The title, the 13th of his Champions Tour career, propelled Colbert to his first Arnold Palmer Award and Player of the Year honor.

### History of the Charles Schwab Cup Championship (cont.)

**1996:** Jay Sigel shot three consecutive rounds of 69 to begin the 1996 tournament at Myrtle Beach. The second brought him a share of the 36-hole lead with Vicente Fernandez and Frank Conner at 6-under-par 136. The third gave him a three-stroke lead over Charles at 9-under-par 207. Sigel's closing 72 enabled him to retain his three-stroke lead over a charging Kermit Zarley, whose 69 left him at 7-under-par 281. Sigel's first-place check for \$280,000 lifted Sigel to a career-best \$1,094,630 in earnings for the season. Colbert's tie for third at Myrtle Beach cemented his second consecutive Arnold Palmer Award and Champions Tour Player of the Year honor.

**1997:** In 1997, Gil Morgan completed his season-long competition with Hale Irwin by winning the season-ending event by two strokes over Hale Irwin. The victory was Morgan's sixth of the season, compared with Irwin's record-tying nine. The \$328,000 first prize lifted Morgan past the \$2-million mark in season's earnings, with \$2,160,562. Irwin's second-place check for \$187,000 brought him to \$2,343,364, the most ever by any player on any TOUR at the time.

**1998:** Hale Irwin turned the tables in 1998, winning his seventh title of the season—and first season-ending title—by five strokes over Morgan. Irwin's first-place check for \$347,000 put the capper on a Champions Tour record-earnings season of \$2,861,945.

**1999:** Damage caused by Hurricane Floyd necessitated a return to The Dunes Golf & Beach Club for 1999. And that return met with Gary McCord's approval. McCord, a non-winner throughout a PGA TOUR career that began in 1974, earned his second Champions Tour title (in his first full season) at Myrtle Beach. The first came in his first event of the year, a fivehole playoff at the Toshiba Senior Classic. Victory No. 2 came in more conventional



**Gary McCord** 

style, a one-stroke victory over Bruce Fleisher and Larry Nelson at The Dunes worth \$347,000.

**2000:** With TPC Myrtle Beach serving as site for the tournament for the first time, Tom Watson earned his second Champions Tour title. Watson, who began the final round two strokes out of the lead held by Leonard Thompson, fired a 6-under-par 66 to edge John Jacobs by one stroke. His \$365,000 paycheck lifted Watson over the \$1-million mark in season earnings for the first time in his career.

**2001:** Gaillardia Golf and Country Club in Oklahoma City served as the tournament's new host. Bob Gilder overcame blustery winds and a late charge by Doug Tewell for his second victory of the year. Gilder finished at 11-under-par 277, one stroke ahead of Tewell. He would later be named Champions Tour Rookie of the Year.

**2002:** For the second time in three years, Tom Watson walked away from the Champions Tour's season-ending event with the title. Watson didn't take the lead until the third round, on the strength of a 6-under 66. But even then Watson was tied with Morgan at the 54-hole mark, setting up a final-day showdown. Watson and Morgan battled all day—along with the elements that forced a more-than-three-hour rain delay—with Watson shooting a final-round 67 to win by two.

**2003:** The tournament moved to the Sonoma Golf Club in northern California, and Tom Watson looked for a while like he might successfully defend his 2002 title. But he didn't count on Jim Thorpe going crazy with his putter. On the 16th hole, Thorpe made a 67-foot eagle putt from off the green. Thorpe came right back a hole later, making a birdie on No. 17 that all but sealed the victory. Thorpe's \$440,000 payday was the largest of his career, and he became the first wire-to-wire winner of the tournament since Jim Colbert led from start to finish in 1995.

**2004:** Mark McNulty began Sunday's final round five strokes behind leader Tom Kite, but McNulty shot a final-round 66— highlighted by a blistering back-nine performance to give him the victory. The native of Zimbabwe made five birdies in his final eight holes, including a 12-foot birdie putt on the 17th hole that proved decisive. Nine strokes off the lead at the halfway point, McNulty hung around long enough until he got his putter working and picked up his third victory of the year and second in a row. A week earlier, McNulty captured the SBC Championship in San Antonio, TX. The \$440,000 McNulty won for his Charles Schwab Cup Championship victory left him seventh on the money list in his rookie year and fifth in the final Charles Schwab Cup standings (2,417 points).

**2005:** Tom Watson won his third Charles Schwab Cup Championship, and all three victories have come at different courses—TPC Myrtle Beach (2000), Gaillardia Golf and Country Club (2002) and Sonoma Golf Club (2005). Watson also made one of the most dramatic comebacks in tournament history. He entered the final round trailing 54-hole leader Jay Haas by six strokes. But Watson, a World Golf Hall of Fame member, fired a final-round 64 to edge Haas by a stroke. In the process,



Watson also won the Charles Schwab Cup, symbolic of the points leader in the season-long race.

### History of the Charles Schwab Cup Championship (cont.)

**2006:** Jim Thorpe's solid play down the stretch held off Tom Kite and a late charge by Keith Fergus to win his second Charles Schwab Cup Championship in the last four years. Thorpe also won in 2003, the first year this tournament was held at the Sonoma Golf Club. Thorpe entered the final round with a onestroke lead, and a final-round 68 led to a two-shot victory. In the Charles Schwab Cup race, Jay Haas edged Loren Roberts by 20 points to win the \$1-million annuity when Roberts missed a short putt on the 18th hole. It was the closest race in the sixyear history of the season-long points race.

**2007:** Four rounds in the 60s ensured that Jim Thorpe would successfully defend his Charles Schwab Cup Championship title, earning him his third overall victory at the event. Thorpe took the lead after the first round, was tied for second at the halfway mark, trailed by one through 54 holes then shot a final-round 66 to take a three-shot win over Fred Funk. The win vaulted Thorpe to 15th on the final money list and a tie for 14th in the Charles Schwab Cup race.

2008: Andy Bean was dominant after taking the second-round lead by a stroke over Nick Price. He shot a third-round 68 to open a four-stroke lead over Gene Jones and Price, and he blew past everybody Sunday with a final-round 66, giving him a tournament-record nine-stroke win. The previous-largest margin of victory was five strokes in 1992 by Raymond Floyd in Puerto Rico and Hale Irwin in 1998 in Myrtle Beach, SC. Bean's 68-66-68-66 gave



him the distinction of being the only player in the field with four sub-70 rounds.

2009: John Cook didn't win quite as easily as Andy Bean did in 2008, but Cook still rolled during the final Charles Schwab Cup Championship at Sonoma Golf Club. After opening with a first-round 68, leaving him tied for third, he took a three-stroke lead at the halfway mark on the strength of his career-low Champions Tour round, a 62. He played the final 36 holes in 8-under to cruise to a five-shot win over Russ Cochran, earning \$442,000—his largest payday since he turned 50.

**2010:** John Cook led from the start with an opening-round 64 at TPC Harding Park and maintained his lead after 36 holes. Michael Allen took the lead through 54 holes after a tournament-record 10-under 61 moved him one stroke ahead of Cook. Allen and Cook battled down the stretch in the final round until Cook held a twostroke lead going to No. 18 and sealed his win when he made a par putt from 18 feet to win the title for the second consecutive year.



**2011:** It was Jav Don Blake who made headlines at the end of the week at TPC Harding Park when he claimed the tournament title by two strokes for his second victory of the year following his win at the Songdo IBD Championship in Korea. Mark Calcavecchia, Loren Roberts and local favorite Michael Allen were all in at 6-under, with just Blake (8-under) and Jav Haas (6-under) remaining on the course with one hole to play. Tom Lehman breathed a sigh of relief when Haas made a par, allowing Lehman to win the season-long Schwab Cup, and Blake won the tournament with a spectacular par after a beautiful pitch from the rough below the green. Blake became the first player since Mark McNulty in 2004 to win the Charles Schwab Cup Championship in his first appearance.

2012: Tom Lehman claimed his second victory of the season when he won the season-ending Charles Schwab Cup Championship by six strokes over Jay Haas. Lehman made a pivotal birdie in the final round when he recovered brilliantly from a difficult lie at the par-4 14th hole and was never challenged for the title after that. He closed with a tap-in birdie to shoot 258 (22-under) before tipping his cap to honor longtime instructor, Jim Flick, who was watching at home gravely ill. Lehman's winning total was the lowest 72-hole score in Champions Tour history. He captured the Regions Tradition earlier in the year and became the eighth different player in 2012 to win a pair of Champions Tour titles. Lehman became the first player to win consecutive Charles Schwab Cups and also became the first player since Tom Watson in 2005 to claim the Charles Schwab Cup by winning the season-ending Charles Schwab Cup Championship.

2013: Fred Couples closed with a 2-underpar 69. his fourth consecutive round in the 60s, to win the Charles Schwab Championship by six strokes. Mark O'Meara, who started the final day five behind Couples, made a double bogey on the final hole to drop from solo second place into a three-way tie for second with Bernhard Langer and Peter Senior. The victory was Couples' first win in 2013 and his first as a World Golf Hall of Fame



member. Kenny Perry captured the Charles Schwab Cup by a 412-point margin over Langer and was awarded the \$1-million annuity.

### History of the Charles Schwab Cup Championship (cont.)

**2014:** It took four extra holes, but Tom Pernice, Jr., two-putted for birdie to outlast Jay Haas and win the 25th Charles Schwab Cup Championship. Haas put pressure on Pernice on the 72nd hole when he rolled in a 37-foot birdie putt from the front fringe to grab a one-stroke lead. Pernice answered moments later when he made a birdie to tie Haas and send the tournament to a playoff. After each birdied the first extra hole, Pernice and Haas matched pars on the ensuing two holes before Pernice ended Haas' bid for his second win in his last three starts. After Haas made his 15-footer for par, Pernice stepped up and drained the winner, giving him his second playoff win of 2014. Earlier in the year Pernice had won The Principal Charity Classic in a playoff. For just the second time in Charles Schwab Cup history, Bernhard Langer claimed the season-long trophy in advance of the season-ending event when he had an insurmountable lead after the penultimate event of the season. In 2002, Hale Irwin claimed the Cup with three events remaining that season.

2015: Billy Andrade won for a third time on the 2015 season after overcoming a four-stroke deficit in the final round to win the season-ending Charles Schwab Cup Championship in a playoff over Bernhard Langer. Andrade's 64 on Sunday at Desert Mountain's Cochise Course, which ties the low final round by a winner, was capped by a timely birdie at the par-5 18th hole. Langer then had a chance to win the tournament outright on the 72nd



**Billy Andrade** 

hole but watched as his lengthy eagle putt lipped out. In the ensuing sudden-death playoff, Andrade made birdie to Langer's par to win the tournament title. Although Langer, who had won twice during the 2015 season, did not add a third at the Charles Schwab Cup Championship, his runner-up performance resulted in a record third season-long Charles Schwab Cup title and \$1 million annuity. Langer also became the second player in the 15-year history of the Charles Schwab Cup to win the Cup in back-to-back seasons, joining Tom Lehman (2011, 2012).

**2016:** After opening with an 8-under 62, Paul Goydos closed with rounds of 67-66 and completed the wire-to-wire victory at Desert Mountain Club's Cochise Course. The win was Goydos' second of the season and he finished third in the final Charles Schwab Cup standings. Colin Montgomerie had a chance to win the tournament and the Schwab Cup on Sunday, but his chances were derailed by an even-par 35 on the back nine. He



finished the tournament third, and he finished runner-up in the Schwab Cup for the third consecutive year. Bernhard Langer finished second in the tournament and won the Charles Schwab Cup for the third consecutive year. He finished the season with four wins, four runner-ups and 18 top 10s in 21 starts, and his worst finish of the year was tied for 13th. It was the fourth time he won the Schwab Cup and he is the only player to win more than twice.

**2017:** Kevin Sutherland won for the first time on PGA TOUR Champions, finishing at 15-under to win the Charles Schwab Cup Championship by one over Vijay Singh and Lee Janzen. With the win, Sutherland also won the Charles Schwab Cup, breaking the three-year winning streak by Bernhard Langer, who finished the tournament T12 and was second in the final standings. With the win, Sutherland became just the third player to win the Charles Schwab Cup Championship and the Charles Schwab Cup in the same season, joining Tom Watson (2005) and Tom Lehman (2012).

### Charles Schwab Cup Championship Records (1990-2017)

#### Best 9-hole score:

28, **Jay Haas**, second round, 2012 (Desert Mountain Club, Cochise)

#### Best 18-hole score:

60, **Jay Haas**, second round, 2012 (Desert Mountain Club, Cochise)

#### **Best first-round score:**

- 62, Paul Goydos, 2016 (Desert Mountain Club, Cochise)
- 63, Bernhard Langer, 2015 (Desert Mountain Club, Cochise)
- 63, **Peter Senior**, 2013 (TPC Harding Park)
- 63, Jim Thorpe, 2003 (Sonoma Golf Club)

#### **Best second-round score:**

60, Jay Haas, 2012 (Desert Mountain Club, Cochise)

#### **Best third-round score:**

61, Michael Allen, 2010 (TPC Harding Park)

#### **Best final-round score:**

- 63, Jay Sigel, 1994 (Dunes Golf and Beach Club)
- 63, Andy Bean, 2009 (Sonoma Golf Club)

#### Best first 36-hole score:

66-60—126 (14-under), **Jay Haas**, 2012 (Desert Mountain Club, Cochise) 66-62--128 (12-under), **Jay Haas**, 2014 (Desert Mountain Club, Cochise) 65-64--129 (11-under), **Michael Allen**, 2015 (Desert Mountain Club, Cochise) 62-67--129 (11-under), **Paul Goydos**, 2016

(Desert Mountain Club, Cochise)

#### Best second 36-hole score:

62-65-127 (13-under), **Tom Lehman**, 2012

(Desert Mountain Club, Cochise)

64-67—131 (13-under), **Gary McCord**, 1999

(The Dunes Golf & Beach Club)

66-65-131 (13-under), **Hale Irwin**, 2007 (Sonoma Golf Club)

65-66-131 (9-under), Jay Don Blake, 2012

(Desert Mountain Club, Cochise)

66-65-131 (9-under), **Fred Funk**, 2012

(Desert Mountain Club, Cochise)

#### Best 54-hole score:

68-63-62—193 (17-under), **Tom Lehman**, 2012 (Desert Mountain Club, Cochise)

66-66-62-194 (16-under), **Fred Couples**, 2012

(Desert Mountain Club, Cochise)

66-60-69-195 (15-under), **Jay Haas**, 2012

(Desert Mountain Club, Cochise)

62-67-66--195, Paul Goydos, 2016

(Desert Mountain Club, Cochise)

#### Best 72-hole score:

68-63-62-65—258 (22-under), **Tom Lehman**, 2012 (Desert Mountain Club, Cochise) 68-62-67-69—266 (22-under), **John Cook**, 2009 (Sonoma Golf Club)

#### Low finish by a winner:

64, Billy Andrade, 2015 (Desert Mountain Club, Cochise)

64, **Tom Watson**, 2005 (Sonoma Golf Club)

#### High finish by a winner:

74, Jim Colbert, 1995 (Dunes Golf and Beach Club)

### Low start by a winner:

- 62, Paul Goydos, 2016 (Desert Mountain Club, Cochise)
- 63, **Jim Thorpe**, first round, 2003 (Sonoma Golf Club)

#### High start by a winner:

74, **Tom Watson**, 2002 (Gaillardia Golf and Country Club)

### Largest 18-hole lead:

5 strokes, **Allen Doyle**, 2000 (TPC Myrtle Beach)

#### Largest 36-hole lead:

5 strokes, Jay Haas, 2012 (Desert Mountain Club, Cochise)

### Largest 54-hole lead:

6 strokes, Jim Albus, 1994 (The Dunes Golf & Beach Club)

6 strokes, **Jim Colbert**, 1995 (The Dunes Golf & Beach Club)

6 strokes, **Jay Haas**, 2005 (Sonoma Golf Club)

6 strokes, **John Cook**, 2009 (Sonoma Golf Club)

#### **Largest margin of victory:**

9 strokes, **Andy Bean**, 2008 (Sonoma Golf Club)

6 strokes, **Tom Lehman**, 2012 (Desert Mountain Club,

### Cochise)

6 strokes, **Fred Couples**, 2013 (TPC Harding Park)

5 strokes, Hale Irwin, 1998 (Dunes Golf and Beach Club)

5 strokes, Raymond Floyd, 1992 (Hyatt Dorado Beach, East)

5 strokes, **John Cook**, 2009 (Sonoma Golf Club)

### Charles Schwab Cup Championship Records (1990-2017)

#### Best come-from-behind win:

6 strokes, Tom Watson, 2005 (Sonoma Golf Club) 6 strokes, Raymond Floyd, 1994 (Dunes Golf and Beach Club)

#### Wire-to-wire winner (no ties):

Jim Colbert, 1995

(The Dunes Golf & Beach Club)

Jim Thorpe, 2003 (Sonoma Golf Club)

Paul Goydos, 2016 (Desert Mountain Club, Cochise)

### Playoffs:

Mike Hill defeated Dale Douglass and Lee Trevino with a birdie on the first extra hole, 1990 (Hyatt Dorado Beach, East) Raymond Floyd defeated Jim Albus with a birdie on the first extra hole, 1994 (Dunes Golf and Beach Club) Tom Pernice, Jr. defeated Jay Haas with a birdie on the fourth extra hole, 2014 (Desert Mountain Club, Cochise) Billy Andrade defeated Bernhard Langer with a birdie on the first extra hole, 2015 (Desert Mountain Club, Cochise)

#### **Most Birdies:**

25, **Jim Thorpe**, 2007

25, Andy Bean, 2008

25, **Tom Lehman**, 2012

#### **Most Consecutive Birdies:**

- 6, **Tom Watson**, 2000 (third round)
- 6, David Edwards, 2007 (fourth round)

### **Fewest Putts:**

98, Lee Trevino, 1998

#### **Holes In One:**

No. 12, **Bob Murphy**, 1996 (first round)

No. 5, **Jay Sigel**, 1996 (third round)

No. 9, **Dana Quigley**, 2001 (third round)

No. 17, Tom Jenkins, 2003 (second round)

No. 3, **Bernhard Langer**, 2010 (first round)

No. 3, Mark Wiebe, 2011 (second round)

No. 8, Fred Funk, 2013 (second round)

No. 2, **Billy Andrade**, 2015 (first round)

### Top-10 Finishes by Player

Player Top-10	Finishes	Year (Finish)
Hale Irwin	9	1995 (T8), 1996 (T10), 1997 (2), 1998 (1), 2001 (T7), 2002 (4), 2003 (T4), 2004 (T7), 2007 (T7)
Tom Kite Gil Morgan	8	2000 (T8), 2001 (T7), 2003 (3), 2004 (2), 2005 (3), 2006 (2), 2007 (T7), 2010 (9) 1997 (1), 1998 (2), 2000 (T10), 2001 (T5), 2002 (2), 2003 (T4), 2005 (T9), 2009 (T10)
Jay Haas Bernhard Langer Tom Watson	7 7 7	2005 (2), 2006 (T6), 2009 (T10), 2011 (T2), 2012 (2), 2014 (2), 2016 (T4) 2009 (T6), 2010 (T3), 2012 (6), 2013 (T2), 2014 (T4), 2015 (2), 2016 (2nd) 2000 (1), 2001 (4), 2002 (1), 2003 (2), 2005 (1), 2006 (T6), 2009 (T6)
George Archer Fred Couples Raymond Floyd	6 6 6	1990 (T9), 1991 (T4), 1992 (T2), 1993 (T8), 1995 (T8), 1999 (T5) 2010 (T10), 2011 (T7), 2012 (T4), 2013 (1), 2014 (T7), 2015 (T9) 1992 (1), 1993 (T2), 1994 (1), 1995 (2), 1997 (T9), 1999 (8)
Michael Allen Bob Charles Jim Dent Mike Hill Loren Roberts Larry Nelson Jim Thorpe Tom Wargo	5 5 5 5 5 5 5	2010 (2), 2011 (T2), 2012 (T10), 2014 (T9), 2015 (3) 1990 (T7), 1991 (3), 1992 (T7), 1995 (7), 1996 (T6) 1992 (T4), 1994 (4), 1996 (5), 1998 (T8), 2009 (T10) 1990 (1), 1991 (1), 1994 (T8), 1995 (T8), 1996 (T10) 2005 (T5), 2006 (T4), 2008 (4), 2009 (T6), 2011 (T2) 1999 (T2), 2000 (T10), 2001 (T5), 2002 (T5), 2003 (T7) 1999 (7), 2003 (1), 2004 (T7), 2006 (1), 2007 (1) 1993 (T8), 1994 (5), 1995 (T3), 1996 (T10), 2000 (T6)
Russ Cochran Jim Colbert David Eger David Frost Fred Funk Tom Jenkins Mark McNulty Tom Purtzer Jay Sigel Craig Stadler Dave Stockton Lee Trevino	4 4 4 4 4 4 4 4 4 4 4 4 4	2009 (2), 2010 (T5), 2011 (T7), 2012 (7) 1991 (2), 1992 (T7), 1995 (1), 1996 (T3) 2003 (T10), 2004 (T5), 2008 (T5), 2011 (T7) 2010 (T3), 2011 (6), 2012 (T10), 2017 (T4) 2007 (T2), 2010 (T5), 2012 (T4), 2013 (T9) 2001 (T7), 2003 (T4), 2008 (T5), 2009 (T10) 2004 (1), 2005 (4), 2007 (4), 2008 (T5) 2002 (T5), 2003 (T7), 2005 (7), 2007 (T5) 1994 (3), 1996 (1), 1997 (T4), 1998 (3) 2003 (9), 2004 (T7), 2005 (8), 2006 (T6) 1993 (4), 1994 (6), 1995 (5), 1998 (T8) 1990 (T2), 1992 (T7), 1993 (T6), 1997 (T4)
Jim Albus Isao Aoki Hugh Baiocchi Jay Don Blake Brad Bryant Olin Browne John Cook Dale Douglass Allen Doyle Morris Hatalsky Simon Hobday Tom Lehman Tom Pernice, Jr. Kenny Perry Eduardo Romero Jeff Sluman Rocky Thompson	333333333333333333333333333333333333333	1993 (T8), 1994 (2), 1998 (T6) 1992 (T7), 1996 (T8), 1997 (3) 1997 (T4), 1998 (T8), 1999 (T9) 2011 (1), 2012 (3), 2013 (T9) 2007 (T10), 2008 (3), 2009 (T3) 2012 (T8), 2014 (6), 2015 (T9) 2009 (1), 2010 (1), 2012 (T10) 1990 (T2), 1992 (T2), 1993 (T8) 1999 (T9), 2000 (T6), 2004 (3) 2002 (T5), 2004 (T7), 2005 (T9) 1991 (T6), 1992 (T4), 1993 (1) 2010 (T5), 2012 (1), 2013 (T9) 2010 (T5), 2014 (1), 2016 (T10) 2011 (T7), 2013 (T5), 2014 (3) 2006 (T4), 2007 (T5), 2009 (9) 2008 (T5), 2009 (T3), 2015 (T4) 1990 (T5), 1994 (10), 1995 (T3)
Andy Bean John Bland Mark Calcavecchia Jose Maria Canizares Dave Eichelberger	2 2 2 2 2	2006 (T9), 2008 (1) 1996 (T3), 2002 (T5) 2011 (T2), 2013 (T5) 2000 (T3), 2004 (T5) 1995 (6), 1997 (T9)


Player Top-	10 Finishes	Year (Finish)
Keith Fergus Vicente Fernandez Bruce Fleisher Al Geiberger Bob Gilder Paul Goydos Hubert Green Harold Henning Bruce Lietzke Graham Marsh Colin Montgomerie Lonnie Nielsen Mark O'Meara Corey Pavin Dana Quigley Chi Chi Rodriguez Wes Short, Jr. Kevin Sutherland Duffy Waldorf D.A. Weibring Kermit Zarley	2 2 2 2 2 2 2 2 2 2 2 2 2 2 2 2 2 2 2	2006 (3), 2007 (T7) 1996 (T8), 1998 (T4) 1999 (T2), 2003 (T10) 1990 (T5), 1991 (T4) 2001 (1), 2002 (3) 2016 (1st), 2017 (T9) 1997 (T7), 2000 (T8) 1991 (T6), 1992 (T7) 2001 (3), 2002 (T10) 1995 (T8), 1996 (T10) 2014 (T4), 2016 (3rd) 2005 (T9), 2009 (T10) 2013 (T2), 2015 (T4) 2010 (T10), 2012 (T8) 1999 (T5), 2005 (T5) 1990 (4), 1992 (T7) 2016 (T8), 2017 (T9 2016 (T8), 2017 (1) 2015 (T9), 2016 (T6) 2004 (T7), 2008 (T5) 1993 (T6), 1996 (2)
Tommy Aaron Stephen Ames Billy Andrade Woody Austin Don Bies Phil Blackmar Bart Bryant Frank Conner Charles Coody Bruce Crampton John Daly Ed Dougherty Scott Dunlap Joe Durant Bob Duval Doug Garwood Larry Gilbert Stewart Ginn David Graham Walter Hall Joe Inman John Jacobs Brandt Jobe Gene Jones Peter Jacobsen Don January Lee Janzen Don Massengale Billy Mayfair Scott McCarron Gary McCord Mike McCullough Jerry McGee Rocco Mediate Larry Mize Bob Murphy Joe Ozaki Jesper Parnevik Nick Price Gene Sauers Peter Senior Joey Sindelar Vijay Singh Ben Smith Des Smyth Bruce Summerhays Doug Tewell Leonard Thompson Esteban Toledo David Toms Kirk Triplett Denis Watson Walt Zembriski Fuzzy Zoeller		1994 (7) 2015 (T6) 2015 (T6) 2015 (1) 2016 (T4) 1992 (T4) 2009 (5) 2013 (T5) 1996 (T6) 1990 (T7) 1991 (T9) 2017 (T4) 2002 (T10) 2016 (T6) 2015 (8) 1997 (T7) 2016 (T10) 1993 (T2) 2000 (T10) 1998 (T4) 2001 (T7) 1998 (T6) 2000 (2) 2017 (T7) 2008 (2) 2017 (T7) 2008 (2) 2017 (T9) 1991 (T9) 2017 (T9) 1999 (1) 2000 (T3) 1994 (T8) 2013 (T5) 2007 (T10) 2016 (T8) 2008 (T5) 2011 (T7) 2018 (T9) 1993 (5) 2007 (T10) 2016 (T8) 2008 (T5) 2011 (T7) 2017 (T2) 1990 (T9) 2017 (T2) 1990 (T9) 2017 (T9) 1999 (4) 2001 (2) 2001 (T4) 2017 (T4) 2017 (T4) 2015 (T6) 2007 (T2) 1991 (T9) 2007 (T2) 1991 (T9) 2007 (T2) 1991 (T9)

### **Playoff Records Tracker**

	Dominion Energy Charity Classic (2016 - Present)	PowerShares QQQ Championship (2016 - Present)	Charles Schwab Cup Championship (2016 - Present)	
Best 18-hole score	63 (-9) - Kevin Sutherland (2016)	64 (-8) - Tom Pernice Jr. (2016)	62 (-8) - Paul Goydos (2016)	
	63 (-9) - Bernhard Langer (2017)		62 (-9) - Fred Couples (2017)	
	63 (-9) - Vijay Singh (2017)			
Best first-round score	65 (-7) - Tom Byrum (2016)	65 (-7) - Colin Montgomerie (2016)	62 (-8) - Paul Goydos (2016)	
Best second-round score	63 (-9) - Bernhard Langer (2017)	64 (-8) - Tom Pernice Jr. (2016)	63 (-8) - Kevin Sutherland (2017)	
	63 (-9) - Vijay Singh (2017)			
Best final-round score	63 (-9) - Kevin Sutherland (2016)	67 (-5) - Scott Dunlap (2016)	62 (-9) - Fred Couples (2017)	
		67 (-5) - Bernhard Langer (2017)		
		67 (-5) - Miguel Angel Jimenez (2017)		
Best 36 holes	130 (-14) - Bernhard Langer (2017)	133 (-11) - Brandt Jobe (2016)	129 (-11) - Paul Goydos (2016)	
		133 (-11) - Tom Pernice Jr. (2016)		
Best 54 holes	200 (-16) - Bernhard Langer (2017)	203 (-13) - Tom Pernice Jr. (2016)	195 (-15) - Paul Goydos (2016)	
Low finish by a winner	69 (-3) - Scott McCarron (2016)	67 (-5) - Bernhard Langer (2017)	66 (-4) - Paul Goydos (2016)	
High finish by a winner	70 (-2) - Bernhard Langer (2017)	70 (-2) - Tom Pernice Jr. (2016)	66 (-4) - Paul Goydos (2016)	
riigii iiiiisii by a wiiiilei	70 (-2) - Berninaru Lariger (2017)	70 (-2) - Tolli Fellilice 31. (2010)	66 (-5) - Kevin Sutherland (2017)	
Low start by a winner	67 (-5) - Scott McCarron (2016)	69 (-3) - Tom Pernice Jr. (2016)	( )	
LOW Start by a willier	. , , , , , , , , , , , , , , , , , , ,		62 (-8) - Paul Goydos (2016)	
Himb start by a winner	67 (-5) - Bernhard Langer (2017)	69 (-3) - Bernhard Langer (2017)	(O ( O)   Varing Crithagland	
High start by a winner	67 (-5) - Scott McCarron (2016)	69 (-3) - Tom Pernice Jr. (2016)	69 (-2) - Kevin Sutherland	
Lawrent 10 hala land	67 (-5) - Bernhard Langer (2017)	69 (-3) - Bernhard Langer (2017)	2. Paul Caudae (2016)	
Largest 18-hole lead	1 - Tom Byrum (2016)	2 - Colin Montgomerie (2016)	3 - Paul Goydos (2016)	
Largest 36-hole lead	3 - Bernhard Langer (2017)	None (2016)	2 - Paul Goydos (2016)	
Largest margin of victory	1 - Bernhard Langer (2017)	1 - Tom Pernice Jr. (2016)	2 - Paul Goydos (2016)	
Playoffs	2016 - McCarron def. Byrum	None	None	
Best come-from-behind win	None	None	2 - Kevin Sutherland (2017)	
Wire-to-wire winners	None	None	Paul Goydos (2016)	
Two eagles in one round	Mike Goodes (R3, 2016)	None	None	
	Miguel Angel Jimenez (R2, 2017)			
Best birdie streak (five or more)	5 - Paul Goydos (R3, 2016)	None	None	
Birdies (total)	20 - Tom Byrum (2016)	19 - Tom Pernice Jr. (2016)	20 - Vijay Singh (2017)	
Putts (total)	80 - Tod Hamilton (2017)	73 - Bernhard Langer (2017)	75 - David Frost (2017)	
Fairways hit (total)	90.48% (38/42) - Bart Bryant (2017)	89.74% (35/39) - Scott Verplank, Jerry Kelly, Rod Spittle (2017)	79.49% (31/39) - Jeff Sluman (2016)	
Greens hit (total)	49 - Kevin Sutherland (2017)	44 - Joe Durant (2016)	48 - Kevin Sutherland (2017)	
Easiest round (field average, to par)	69.433 (-2.568) - 2017, second round	71.029 (971) - 2016, second round	67.167 (-3.831) - 2017, final round	
Hardest round (field average, to par)	71.566 (434) - 2016, second round	73.791 (+1.791) - 2016, final round	70.686 (+.686) - 2016, first round	
Holes-in-one	None	David Toms (No. 3 / R1)	None	
		Doug Garwood (No. 3 / R3)		

### **Playoff Records Tracker**

	After Regular Season After Playoff Event #1				After Playoff Event #2			
No. 72 No. 1		No. 54	No. 1	Players moving into top 54			Players moving into top 36	
2016	183,192 - Pavin	2,697,459 - Langer	293,741 - Janzen	2,697,459 - Langer	2 - Janzen (56 to 54), Parel (62 to 53)	616,965 - Toledo	2,836,459 - Langer	1 - Toledo (37 to 36)
2017	154,376 - Cochran	3,012,359 - Langer	329,973 - McKenzie	3,622,359 - Langer	2 - Quinn (59 to 53), McKenzie (57 to 54)	590,831 - Short Jr.	4,232,359 - Langer	1 - Short Jr. (40 to 36)





### BERNHARD LANGER

### **2018 TOURNAMENT SUMMARY**

Tournament	Position	Scores	Total Score	Total Par	Money
Mitsubishi Electric Champ	T16	69-67-70	206	-10	\$28,200.00
Boca Raton Championship	2	66-66-70	202	-14	\$140,800.00
Chubb Classic	T36	69-70-72	211	-5	\$8,016.00
Cologuard Classic	T54	68-77-73	218	-1	\$3,655.00
Toshiba Classic	58	70-76-70	216	+3	\$3,600.00
Rapiscan Systems Classic	T9	71-74-66	211	-5	\$43,200.00
Mitsubishi Electric Classic	P2	67-69-69	205	-11	\$144,000.00
Bass Pro Shops Legends of Golf	P2	65-48-34-47	194	-22	\$101,250.00
Insperity Invitational	1	63-72-70	205	-11	\$330,000.00
Regions Tradition	11	70-72-66-67	275	-13	\$57,600.00
Principal Charity Classic	T2	64-69	133	-11	\$117,250.00
American Family Insurance Cham	p T10	68-69-69	206	-10	\$46,000.00
U.S. Senior Open Championship	T16	72-76-66-72	286	+6	\$52,775.00
Constellation SENIOR PLAYERS	T17	68-67-67-74	276	-12	\$42,093.33
The Senior Open Championship	2	67-69-73-68	277	-11	\$209,590.00
DICK'S Sporting Goods Open	T10	70-69-67	206	-10	\$47,150.00
Boeing Classic	T11	68-68-71	207	-9	\$44,625.00
Shaw Charity Classic	T6	69-65-65	199	-11	\$89,300.00
The Ally Challenge	T8	70-67-69	206	-10	\$52,800.00
PURE Insurance Championship	T11	67-76-68	211	-4	\$42,000.00
SAS Championship	1	62-67-65	194	-22	\$315,000.00
			1	otal	\$1,918,904

**Money List Position: 1** 

Charles Schwab Cup Playoffs	Position	Scores	Score	Par	Schwab Cup Points
Dominion Energy Charity Classic	2	70-66-70	206	-10	360,000
Invesco QQQ Championship	T6	68-71-70	209	-7	139,000
			1	<b>Total</b>	2,417,904

Charles Schwab Cup Rank: 1

#### SCOTT PAREL

### **2018 TOURNAMENT SUMMARY**

Tournament	Position	Scores	Total Score	Total Par	Money
*Diamond Resorts Invitational	1	64-67-65	196	-17	\$125,000.00
Boca Raton Championship	T44	70-71-74	215	-1	\$5,600.00
Chubb Classic	T25	68-73-68	209	-7	\$13,942.86
Coloquard Classic	T18	76-69-67	212	-7	\$21,901.66
Toshiba Classic	T33	67-71-73	211	-2	\$10,665.00
Rapiscan Systems Classic	T3	72-70-67	209	-7	\$88,000.00
Mitsubishi Electric Classic	P2	68-73-64	205	-11	\$144,000.00
Bass Pro Shops Legends of Golf	T10	66-37-50-47	200	-16	\$21,600.00
Insperity Invitational	T40	68-74-72	214	-2	\$10,340.00
Regions Tradition	T34	67-75-69-71	282	-6	\$13,885.71
KitchenAid Senior PGA Champ	T45	69-70-72-71	282	-2	\$8,600.00
Principal Charity Classic	T2	67-66	133	-11	\$117,250.00
American Family Insurance Champ	T14	69-69-69	207	-9	\$29,460.00
U.S. Senior Open Championship	T16	69-73-74-70	286	+6	\$52,775.00
Constellation SENIOR PLAYERS	T6	67-66-70-69	272	-16	\$95,200.00
The Senior Open Championship	T43	71-72-72-76	291	+3	\$10,476.00
3M Championship	T10	67-69-68	204	-12	\$42,000.00
DICK'S Sporting Goods Open	T19	69-68-71	208	-8	\$24,248.57
Boeing Classic	1	65-70-63	198	-18	\$315,000.00
Shaw Charity Classic	T2	67-67-62	196	-14	\$172,333.34
The Ally Challenge	T29	68-71-71	210	-6	\$15,450.00
Sanford International	T27	66-70-72	208	-2	\$13,995.00
PURE Insurance Championship	T11	69-73-69	211	-4	\$42,000.00
SAS Championship	2	68-67-65	200	-16	\$184,800.00
			1	otal	\$1,453,523

### Money List Position: 7

Charles Schwab Cup Playoffs	Position	Scores	Score	Par	Schwab Cup Points
Dominion Energy Charity Classic	Т8	71-67-71	209	-7	101,333
Invesco QQQ Championship	1	67-70-68	205	-11	610,000
			1	otal	2 164 856

Charles Schwab Cup Rank: 2

### MIGUEL ANGEL JIMÉNEZ

### **2018 TOURNAMENT SUMMARY**

_		_	Total	Total	
Tournament	Position	Scores	Score	Par	Money
Mitsubishi Electric Champ	4	70-65-66	201	-15	\$102,000.00
Boca Raton Championship	T31	71-70-71	212	-4	\$11,520.00
Chubb Classic	9	64-68-72	204	-12	\$44,800.00
Toshiba Classic	T22	70-71-69	210	-3	\$16,576.37
Rapiscan Systems Classic	T33	72-76-68	216	Ε	\$10,320.00
Mitsubishi Electric Classic	T34	72-73-72	217	+1	\$10,020.00
Bass Pro Shops Legends of Golf	T3	66-48-33-48	195	-21	\$69,750.00
Insperity Invitational	T10	67-69-72	208	-8	\$45,885.71
Regions Tradition	1	64-69-66-70	269	-19	\$360,000.00
KitchenAid Senior PGA Champ	5	70-69-65-68	272	-12	\$120,000.00
American Family Insurance Champ	T28	69-72-68	209	-7	\$15,171.43
U.S. Senior Open Championship	T2	68-68-73-69	278	-2	\$297,439.00
Constellation SENIOR PLAYERS	T10	71-69-67-66	273	-15	\$67,200.00
The Senior Open Championship	1	68-67-72-69	276	-12	\$314,330.00
DICK'S Sporting Goods Open	T37	70-76-66	212	-4	\$10,455.00
Boeing Classic	T3	67-69-67	203	-13	\$138,600.00
Shaw Charity Classic	5	64-66-67	197	-13	\$112,800.00
SAS Championship	T5	69-67-68	204	-12	\$92,400.00
			1	otal	\$1.839.268

### Money List Position: 2

Charles Schwab Cup Playoffs	Position	Scores	Score	Par	Schwab Cup Points
Dominion Energy Charity Classic	T47	69-71-77	217	+1	14,400
Invesco QQQ Championship	T6	68-68-73	209	-7	139,000
			T	otal	1,992,668

Charles Schwab Cup Rank: 3

### JERRY KELLY

### **2018 TOURNAMENT SUMMARY**

Tournament	Position	Coores	Total	Total	Manay
Tournament	Position	Scores	Score	Par	Money
Mitsubishi Electric Champ	1	64-68-66	198	-18	\$305,000.00
Chubb Classic	T36	68-75-68	211	-5	\$8,016.00
Cologuard Classic	T2	70-72-65	207	-12	\$124,666.67
Toshiba Classic	W/D	70-70	140	-2	
Rapiscan Systems Classic	T23	70-78-66	214	-2	\$16,032.00
Mitsubishi Electric Classic	T8	71-65-75	211	-5	\$49,500.00
Bass Pro Shops Legends of Golf	T5	68-32-48-50	198	-18	\$36,675.00
Insperity Invitational	T17	69-72-68	209	-7	\$33,073.33
Regions Tradition	T8	66-69-71-68	274	-14	\$68,800.00
KitchenAid Senior PGA Champ	T3	70-65-70-65	270	-14	\$182,500.00
Principal Charity Classic	T6	66-68	134	-10	\$66,500.00
American Family Insurance Champ		68-69-65	202	-14	\$176,000.00
U.S. Senior Open Championship	T2	66-69-71-72	278	-2	\$297,439.00
Constellation SENIOR PLAYERS	T4	69-71-67-64	271	-17	\$151,200.00
The Senior Open Championship	T14	74-67-72-72	285	-3	\$27,107.00
Boeing Classic	T11	68-69-70	207	-9	\$44,625.00
Shaw Charity Classic	T17	67-70-67	204	-6	\$32,234.17
The Ally Challenge	T29	72-69-69	210	-6	\$15,450.00
Sanford International	T39	68-74-68	210	Е	\$8,640.00
PURE Insurance Championship	T17	71-72-69	212	-3	\$29,694.00
SAS Championship	3	66-67-68	201	-15	\$151,200.00
			1	otal	\$1,824,352

#### **Money List Position: 3**

Charles Schwab Cup Playoffs	Position	Scores	Score	Par	Schwab Cup Points
Dominion Energy Charity Classic	T34	72-67-75	214	-2	23,143
Invesco QQQ Championship	T18	75-68-69	212	-4	53,143
			Т	otal	1,900,638

### SCOTT MCCARRON

### 2018 TOURNAMENT SUMMARY

Tournament	Position	Scores	Total Score	Total Par	Money
Mitsubishi Electric Champ	T6	70-66-67	203	-13	\$70,000.00
Boca Raton Championship	T24	73-69-69	211	-5	\$14,628.57
Chubb Classic	7	66-68-68	202	-14	\$57,600.00
Cologuard Classic	T50	71-73-73	217	-2	\$4,760.00
Toshiba Classic	T2	67-68-68	203	-10	\$132,000.00
Rapiscan Systems Classic	T28	72-70-73	215	-1	\$12,672.00
Mitsubishi Electric Classic	T14	71-72-70	213	-3	\$27,260.00
Bass Pro Shops Legends of Golf	T9	67-47-35-50	199	-17	\$25,200.00
Insperity Invitational	T33	67-76-69	212	-4	\$14,520.00
Regions Tradition	T5	67-68-71-67	273	-15	\$99,200.00
KitchenAid Senior PGA Champ	T3	66-68-66-70	270	-14	\$182,500.00
Principal Charity Classic	T54	72-71	143	-1	\$3,762.50
American Family Insurance Champ	1	70-67-64	201	-15	\$300,000.00
U.S. Senior Open Championship	T52	72-74-74-75	295	+15	\$9,087.00
Constellation SENIOR PLAYERS	T4	67-68-65-71	271	-17	\$151,200.00
The Senior Open Championship	T3	67-73-70-68	278	-10	\$97,380.00
DICK'S Sporting Goods Open	T31	72-71-68	211	-5	\$13,837.50
Boeing Classic	T6	66-67-72	205	-11	\$79,800.00
Shaw Charity Classic	1	67-65-63	195	-15	\$352,500.00
The Ally Challenge	T33	71-63-77	211	-5	\$12,900.00
Sanford International	T14	64-68-73	205	-5 -5	\$32,400.00
PURE Insurance Championship	T9	67-74-69	210	-5	\$56,700.00
SAS Championship	T38	73-70-72	215	-1	\$10,710.00
			1	Γotal	\$1,760,618

Money List Position: 4

Charles Schwab Cup Playoffs	Position	Scores	Score	Par	Schwab Cup Points
Dominion Energy Charity Classic	T28	74-70-69	213	-3	31,000
Invesco QQQ Championship	T15	71-70-70	211	-5	80,000
			T	otal	1.871.618

Charles Schwab Cup Rank: 5

### DAVID TOMS

### 2018 TOURNAMENT SUMMARY

Tournament	Position	Scores	Total Score	Total Par	Money
Mitsubishi Electric Champ	3	67-66-67	200	-16	\$127,000.00
Boca Raton Championship	4	69-68-67	204	-12	\$96,000.00
Chubb Classic	T2	68-68-65	201	-15	\$98,560.00
Cologuard Classic	T30	73-70-71	214	-5	\$12,013.34
Toshiba Classic	5	72-66-67	205	-8	\$86,400.00
Mitsubishi Electric Classic	T51	75-71-75	221	+5	\$4,500.00
Bass Pro Shops Legends of Golf	T5	65-34-47-52	198	-18	\$36,675.00
Insperity Invitational	T10	70-71-67	208	-8	\$45,885.72
Regions Tradition	T27	73-68-69-70	280	-8	\$19,480.00
KitchenAid Senior PGA Champ	T10	68-68-70-69	275	-9	\$70,060.00
Principal Charity Classic	T14	69-68	137	-7	\$30,625.00
American Family Insurance Champ	T14	70-66-71	207	-9	\$29,460.00
U.S. Senior Open Championship	1	70-71-66-70	277	-3	\$720,000.00
Constellation SENIOR PLAYERS	T28	74-69-69-68	280	-8	\$22,680.00
The Senior Open Championship	T32	67-73-80-70	290	+2	\$13,428.00
Boeing Classic	T53	74-75-67	216	Е	\$4,830.00
The Ally Challenge	T5	67-70-68	205	-11	\$82,666.66
Sanford International	T20	67-71-69	207	-3	\$20,108.57
SAS Championship	T9	70-68-69	207	-9	\$56,700.00
			1	<b>Total</b>	\$1,577,072

Money List Position: 5

Charles Schwab Cup Playoffs	Position	Scores	Score	Par	Schwab Cup Points
Dominion Energy Charity Classic	56	72-74-75	221	+5	8,800
Invesco QQQ Championship	T6	72-67-70	209	-7	139,000
-			т	otal	1 724 972

Charles Schwab Cup Rank: 6

### PAUL BROADHURST

### 2018 TOURNAMENT SUMMARY

Tournament	Position	Scores	Total Score	Total Par	Money
Mitsubishi Electric Champ	T16	69-68-69	206	-10	\$28,200.00
Boca Raton Championship	T10	69-66-73	208	-8	\$33,371.42
Chubb Classic	T36	67-75-69	211	-5	\$8,016.00
Cologuard Classic	T18	69-73-70	212	-7	\$21,901.67
Toshiba Classic	T22	75-67-68	210	-3	\$16,576.36
Rapiscan Systems Classic	T57	71-78-74	223	+7	\$3,280.00
Mitsubishi Electric Classic	T45	75-74-70	219	+3	\$7,020.00
Bass Pro Shops Legends of Golf	P1	65-48-33-48	194	-22	\$171,000.00
Insperity Invitational	T33	70-71-71	212	-4	\$14,520.00
Regions Tradition	T16	72-69-68-69	278	-10	\$32,213.33
KitchenAid Senior PGA Champ	1	72-66-64-63	265	-19	\$585,000.00
American Family Insurance Champ	T42	70-73-68	211	-5	\$8,400.00
U.S. Senior Open Championship	T5	71-70-69-69	279	-1	\$141,467.00
Constellation SENIOR PLAYERS	T32	71-72-68-70	281	-7	\$16,341.82
The Senior Open Championship	T32	71-70-73-76	290	+2	\$13,428.00
DICK'S Sporting Goods Open	T14	68-71-68	207	-9	\$34,850.00
Boeing Classic	T35	71-75-67	213	-3	\$11,418.75
The Ally Challenge	1	67-68-66	201	-15	\$300,000.00
Sanford International	T45	69-70-72	211	+1	\$5,940.00
PURE Insurance Championship	T23	68-76-70	214	-1	\$21,525.00
SAS Championship	T52	76-74-69	219	+3	\$5,460.00
			1	otal	\$1,479,929

**Money List Position: 6** 

Charles Schwab Cup Playoffs	Position	Scores	Score	Par	Schwab Cup Points
Dominion Energy Charity Classic	T58	77-73-73	223	+7	7,600
Invesco QQQ Championship	41	74-74-70	218	+2	19,600
					Total

1,507,129 Charles Schwab Cup Rank: 7

### **WOODY AUSTIN**

### **2018 TOURNAMENT SUMMARY**

ZUTU TUUKINAMENT SUMMAI	<b>.</b> .				
Tournament	Position	Scores	Total Score	Total Par	Money
*Diamond Resorts Invitational	8	70-64-71	205	-8	\$31,000.00
Mitsubishi Electric Champ	T12	67-67-71	205	-11	\$37,000.00
Boca Raton Championship	T31	71-70-71	212	-4	\$11,520.00
Chubb Classic	T48	74-71-68	213	-3	\$4,800.00
Coloquard Classic	T9	68-70-72	210	-9	\$42,500.00
Toshiba Classic	T22	69-70-71	210	-3	\$16,576.36
Rapiscan Systems Classic	T43	76-71-72	219	+3	\$6,400.00
Mitsubishi Électric Classic	T34	75-71-71	217	+1	\$10,020.00
Bass Pro Shops Legends of Golf	T5	64-52-34-48	198	-18	\$36,675.00
Insperity Invitational	T36	69-72-72	213	-3	\$12,375.00
KitchenAid Senior PGA Champ	T33	69-70-67-74	280	-4	\$18,120.00
Principal Charity Classic	T2	65-68	133	-11	\$117,250.00
American Family Insurance Champ	T42	70-72-69	211	-5	\$8,400.00
U.S. Senior Open Championship	CUT	72-80	152	+12	
Constellation SENIOR PLAYERS	13	69-67-69-69	274	-14	\$56,000.00
The Senior Open Championship	T12	70-73-71-70	284	-4	\$31,255.00
3M Championship	T16	72-66-68	206	-10	\$27,168.75
DICK'S Sporting Goods Open	T8	66-71-68	205	-11	\$61,500.00
Boeing Classic	T19	73-67-69	209	-7	\$26,166.00
Shaw Charity Classic	9	69-69-63	201	-9	\$65,800.00
The Ally Challenge	T29	72-69-69	210	-6 -7	\$15,450.00
Sanford International	T6	69-64-70	203		\$64,800.00
PURE Insurance Championship	T5	68-71-69	208	-7	\$86,800.00
SAS Championship	T36	72-72-70	214	-2	\$12,285.00
			1	<b>Total</b>	\$768,861

**Money List Position: 19** 

Charles Schwab Cup Playoffs	Position	Scores	Score	Par	Cup Points
Dominion Energy Charity Classic	1	68-68-69	205	-11	610,000
Invesco QQQ Championship	T10	72-71-67	210	-6	96,000
			1	Γotal	1,474,861
Charles Schwab Cup Rank: 8					

### **VIJAY SINGH**

### **2018 TOURNAMENT SUMMARY**

<b>-</b> .	<b>.</b>		Total	Total	
Tournament	Position	Scores	Score	Par	Money
Mitsubishi Electric Champ	T9	71-66-67	204	-12	\$50,000.00
Cologuard Classic	T43	72-72-72	216	-3	\$6,630.00
Toshiba Classic	1	68-68-66	202	-11	\$270,000.00
Rapiscan Systems Classic	T11	73-71-68	212	-4	\$32,000.00
Mitsubishi Électric Classic	6	72-69-68	209	-7	\$72,000.00
Bass Pro Shops Legends of Golf	T3	66-32-47-50	195	-21	\$69,750.00
Regions Tradition	T16	70-69-67-72	278	-10	\$32,213.33
KitchenAid Senior PGA Champ	T19	69-71-68-70	278	-6	\$39,375.00
American Family Insurance Cham	p T49	71-71-71	213	-3	\$5,350.00
U.S. Senior Open Championship	T16	72-74-69-71	286	+6	\$52,775.00
Constellation SENIOR PLAYERS	P1	68-67-66-67	268	-20	\$420,000.00
The Senior Open Championship	T14	68-69-75-73	285	-3	\$27,107.00
Shaw Charity Classic	T31	70-69-69	208	-2	\$15,510.00
The Ally Challenge	T24	66-71-72	209	-7	\$19,120.00
Sanford International	T63	74-69-73	216	+6	\$2,430.00
PURE Insurance Championship	T36	72-73-72	217	+2	\$11,375.00
SAS Championship	T16	69-71-69	209	-7	\$34,650.00
			1	<b>Total</b>	\$1,160,285

#### Money List Position: 11

Charles Schwab Cup Playoffs	Position	Scores	Score	Par	Schwab Cup Points
Dominion Energy Charity Classic	T8	69-69-71	209	-7	101,333
Invesco QQQ Championship	T10	69-72-69	210	-6	96,000
			Т	otal	1.357.619

Charles Schwab Cup Rank: 9

### **JOE DURANT**

### 2018 TOURNAMENT SUMMARY

Tournament	Position	Scores	Total Score	Total Par	Money
*Diamond Resorts Invitational	6	66-65-70	201	-12	\$37,000.00
Mitsubishi Electric Champ	T12	67-70-68	205	-11	\$37,000.00
Boca Raton Championship	T34	70-69-74	213	-3	\$9,632.00
Chubb Classic	1	67-63-67	197	-19	\$240,000.00
Cologuard Classic	T18	69-72-71	212	-7	\$21,901.66
Toshiba Classic	T10	69-66-72	207	-6	\$45,000.00
Rapiscan Systems Classic	T7	66-72-72	210	-6	\$54,400.00
Mitsubishi Electric Classic	T8	70-72-69	211	-5	\$49,500.00
Bass Pro Shops Legends of Golf	T10	65-36-49-50	200	-16	\$21,600.00
Insperity Invitational	T10	68-70-70	208	-8	\$45,885.72
Regions Tradition	T2	66-70-67-69	272	-16	\$176,000.00
KitchenAid Senior PGA Champ	T15	68-67-71-70	276	-8	\$53,566.66
American Family Insurance Champ		72-68-67	207	-9	\$29,460.00
U.S. Senior Open Championship	T44	71-73-70-79	293	+13	\$12,716.00
Constellation SENIOR PLAYERS	T61	73-75-71-69	288	Е	\$4,060.00
The Senior Open Championship	T43	69-72-75-75	291	+3	\$10,476.00
3M Championship	T5	71-65-67	203	-13	\$64,400.00
DICK'S Sporting Goods Open	T8	70-70-65	205	-11	\$61,500.00
Boeing Classic	T11	70-67-70	207	-9	\$44,625.00
Shaw Charity Classic	T2	66-63-67	196	-14	\$172,333.33
The Ally Challenge	T33	69-70-72	211	-5	\$12,900.00
Sanford International	T9	67-72-65	204	-6	\$43,200.00
PURE Insurance Championship	T11	67-72-72	211	-4	\$42,000.00
			1	Γotal	\$1,252,156

### **Money List Position: 8**

Charles Schwab Cup Playoffs	Position	Scores	Score	Par	Schwab Cup Points
Dominion Energy Charity Classic	T15	74-69-68	211	-5	58,500
Invesco QQQ Championship	47	75-70-77	222	+6	14,800
			-	<b>Fotal</b>	1.325.456

Charles Schwab Cup Rank: 10

### KIRK TRIPLETT

### **2018 TOURNAMENT SUMMARY**

Tournament	Position	Scores	Total Score	Total Par	Money
Mitsubishi Electric Champ	5	66-70-66	202	-14	\$90,000.00
Boca Raton Championship	T19	67-73-70	210	-6	\$19,936.00
Chubb Classic	T25	71-65-73	209	-7	\$13,942.85
Cologuard Classic	T13	69-69-73	211	-8	\$30,600.00
Toshiba Classic	T66	79-71-70	220	+7	\$1,980.00
Rapiscan Systems Classic	T63	77-78-70	225	+9	\$2,320.00
Mitsubishi Electric Classic	T14	73-70-70	213	-3	\$27,260.00
Bass Pro Shops Legends of Golf	T1	65-48-33-48	194	-22	\$171,000.00
Insperity Invitational	T24	69-73-69	211	-5	\$19,237.78
KitchenAid Senior PGA Champ	T64	69-74-74-69	286	+2	\$5,560.00
U.S. Senior Open Championship	T8	74-66-68-74	282	+2	\$107,748.00
Constellation SENIOR PLAYERS	T28	72-68-70-70	280	-8	\$22,680.00
The Senior Open Championship	T3	65-71-73-69	278	-10	\$97,380.00
3M Championship	T16	69-68-69	206	-10	\$27,168.75
Boeing Classic	T31	71-71-70	212	-4	\$14,805.00
Shaw Charity Classic	T2	64-67-65	196	-14	\$172,333.33
The Ally Challenge	T17	72-67-69	208	-8	\$26,657.15
Sanford International	T6	66-68-69	203	-7	\$64,800.00
PURE Insurance Championship	T2	68-68-70	206	-9	\$168,000.00
SAS Championship	T7	71-66-69	206	-10	\$71,400.00
			1	otal	\$1.154.809

Money List Position: 12

Charles Schwab Cup Playoffs	Position	Scores	Score	Par	Schwab Cup Points
Dominion Energy Charity Classic	DNS				
Invesco QQQ Championship	T10	75-67-68	210	-6	96,000
•			т	otal	1 250 900

Charles Schwab Cup Rank: 11

### TIM PETROVIC

#### **2018 TOURNAMENT SUMMARY**

Tournament	Position	Scores	Total Score	Total Par	Money
Boca Raton Championship	T39	72-71-71	214	-2	\$7,840.00
Chubb Classic	T2	71-66-64	201	-15	\$98,560.00
Coloquard Classic	T36	77-69-69	215	-4	\$9,034.28
Toshiba Classic	T22	72-69-69	210	-3	\$16,576.37
Rapiscan Systems Classic	T17	73-69-71	213	-3	\$21,946.66
Mitsubishi Électric Classic	T14	69-73-71	213	-3	\$27,260.00
Regions Tradition	T27	69-68-69-74	280	-8	\$19,480.00
KitchenAid Senior PGA Champ	2	66-69-65-69	269	-15	\$347,000.00
Principal Charity Classic	T14	69-68	137	-7	\$30,625.00
American Family Insurance Champ	5 T14	69-75-63	207	-9	\$29,460.00
U.S. Senior Open Championship	T2	72-65-71-70	278	-2	\$297,439.00
Constellation SENIOR PLAYERS	T43	70-73-69-70	282	-6	\$11,200.00
The Senior Open Championship	T28	73-68-75-73	289	+1	\$16,892.00
3M Championship	T5	70-65-68	203	-13	\$64,400.00
Boeing Classic	T58	72-73-72	217	+1	\$3,675.00
Shaw Charity Classic	T46	70-69-72	211	+1	\$6,943.18
The Ally Challenge	T65	72-73-74	219	+3	\$2,068.57
Sanford International	T2	68-68-65	201	-9	\$144,000.00
PURE Insurance Championship	T27	74-69-72	215	Е	\$16,327.50
SAS Championship	T30	73-69-71	213	-3	\$14,840.00
·			1	otal	\$1,185,568

Money List Position: 10

Charles Schwab Cup Playoffs	Position	Scores	Score	Par	Schwab Cup Points
Dominion Energy Charity Classic	T23	68-72-72	212	-4	40,080
Invesco QQQ Championship	T44	74-70-77	221	+5	16,400
			Т	otal	1,242,048

### PAUL GOYDOS

#### **2018 TOURNAMENT SUMMARY**

Tournament	Position	Scores	Total Score	Total Par	Money
Mitsubishi Electric Champ	T24	72-69-68	209	-7	\$19,500.00
Boca Raton Championship	T56	67-75-75	217	+1	\$3,360.00
Chubb Classic	76	73-79-75	227	+11	\$928.00
Cologuard Classic	T61	73-73-74	220	+1	\$2,720.00
Toshiba Classic	T33	71-70-70	211	-2	\$10,665.00
Mitsubishi Electric Classic	T51	76-72-73	221	+5	\$4,500.00
Bass Pro Shops Legends of Golf	T16	66-36-51-49	202	-14	\$14,400.00
Insperity Invitational	T2	70-68-68	206	-10	\$161,333.34
Regions Tradition	T25	71-72-67-69	279	-9	\$23,400.00
KitchenAid Senior PGA Champ	T15	67-69-70-70	276	-8	\$53,566.66
Principal Charity Classic	T60	73-71	144	Е	\$2,800.00
American Family Insurance Champ		69-68-67	204	-12	\$80,000.00
U.S. Senior Open Championship	T5	72-67-70-70	279	-1	\$141,467.00
Constellation SENIOR PLAYERS	T32	74-72-67-68	281	-7	\$16,341.82
The Senior Open Championship	CUT	70-76	146	+2	
3M Championship	T53	71-75-70	216	Е	\$3,850.00
DICK'S Sporting Goods Open	T5	69-70-65	204	-12	\$84,733.34
Boeing Classic	T43	71-72-71	214	-2	\$8,400.00
The Ally Challenge	T56	70-73-73	216	Е	\$4,100.00
Sanford International	T9	64-70-70	204	-6	\$43,200.00
PURE Insurance Championship	T23	72-70-72	214	-1	\$21,525.00
SAS Championship	T21	69-70-72	211	-5	\$23,310.00
			1	otal	\$724,100

Money List Position: 21

Charles Schwab Cup Playoffs	Position	Scores	Score	Par	Schwab Cup Points
Dominion Energy Charity Classic	T15	72-65-74	211	-5	58,500
Invesco QQQ Championship	2	70-69-67	206	-10	360,000
			1	otal	1.142.600

Charles Schwab Cup Rank: 14

### **GENE SAUERS**

### **2018 TOURNAMENT SUMMARY**

Tournament	Position	Scores	Total Score	Total Par	Monov
					Money
Mitsubishi Electric Champ	T9	64-68-72	204	-12	\$50,000.00
Boca Raton Championship	T7	68-70-69	207	-9	\$51,200.00
Chubb Classic	T15	71-68-68	207	-9	\$25,632.00
Cologuard Classic	T2	67-70-70	207	-12	\$124,666.67
Toshiba Classic	T22	75-69-66	210	-3	\$16,576.36
Rapiscan Systems Classic	T3	70-73-66	209	-7	\$88,000.00
Mitsubishi Électric Classic	T14	68-73-72	213	-3	\$27,260.00
Bass Pro Shops Legends of Golf	T19	68-49-35-51	203	-13	\$12,285.00
Insperity Invitational	T50	70-78-68	216	Ε	\$6,380.00
Regions Tradition	T2	66-67-70-69	272	-16	\$176,000.00
KitchenAid Senior PGA Champ	T10	72-69-68-66	275	-9	\$70,060.00
Principal Charity Classic	T14	69-68	137	-7	\$30,625.00
American Family Insurance Cham	p W/D	74-72	146	+2	
U.S. Senior Open Championship	T21	73-71-70-73	287	+7	\$40,676.00
Constellation SENIOR PLAYERS	T54	71-70-71-73	285	-3	\$6,440.00
The Senior Open Championship	T24	72-71-74-71	288	Е	\$19,360.00
3M Championship	T20	72-66-69	207	-9	\$20,545.00
DICK'S Sporting Goods Open	T27	70-68-72	210	-6	\$17,425.00
Boeing Classic	T35	68-73-72	213	-3	\$11,418.75
The Ally Challenge	T5	72-67-66	205	-11	\$82,666.67
PURE Insurance Championship	T27	72-71-72	215	Е	\$16,327.50
SAS Championship	T5	62-67-75	204	-12	\$92,400.00
			1	otal	\$985,944

Money List Position: 13

Charles Schwab Cup Playoffs	Position	Scores	Score	Par	Schwab Cup Points
Dominion Energy Charity Classic	T8	69-68-72	209	-7	101,333
Invesco QQQ Championship	T18	73-68-71	212	-4	53,143
			т	ntal	1 140 420

Charles Schwab Cup Rank: 15

### **KENNY PERRY**

### **2018 TOURNAMENT SUMMARY**

Tournament	Position	Scores	Total Score	Total Par	Money
Bass Pro Shops Legends of Golf	T26	69-37-50-51	207	-9	\$8,370.00
Insperity Invitational	T5	73-65-69	207	-9	\$80,960.00
Regions Tradition	T13	68-69-72-68	277	-11	\$45,600.00
KitchenAid Senior PGA Champ	T38	68-72-71-70	281	-3	\$12,128.57
Principal Charity Classic	T54	71-72	143	-1	\$3,762.50
American Family Insurance Cham	p T14	70-70-67	207	-9	\$29,460.00
U.S. Senior Open Championship	T40	71-74-71-76	292	+12	\$15,950.00
Constellation SENIOR PLAYERS	T6	65-70-69-68	272	-16	\$95,200.00
The Senior Open Championship	T32	68-71-72-79	290	+2	\$13,428.00
3M Championship	1	66-60-69	195	-21	\$262,500.00
DICK'S Sporting Goods Open	T5	68-69-67	204	-12	\$84,733.33
Boeing Classic	T28	69-70-72	211	-5	\$17,430.00
The Ally Challenge	T17	70-67-71	208	-8	\$26,657.14
PURE Insurance Championship	T11	72-69-70	211	-4	\$42,000.00
SAS Championship	T11	67-69-72	208	-8	\$43,260.00
•			1	Total	\$781.440

Money List Position: 18

Charles Schwab Cup Playoffs	Position	Scores	Score	Par	Schwab Cup Points
Dominion Energy Charity Classic	T15	73-69-69	211	-5	58,500
Invesco QQQ Championship	Т3	71-70-67	208	-8	239,200
			T	otal	1 079 140

Charles Schwab Cup Rank: 16

### KEVIN SUTHERLAND

### **2018 TOURNAMENT SUMMARY**

Tournament	Position	Scores	Total Score	Total Par	Money
Mitsubishi Electric Champ	T12	66-70-69	205	-11	\$37,000.00
Boca Raton Championship	T19	68-69-73	210	-6	\$19,936.00
Chubb Classic	T10	66-68-71	205	-11	\$38,400.00
Cologuard Classic	T24	71-69-73	213	-6	\$15,895.00
Toshiba Classic	T12	72-67-69	208	-5	\$33,600.00
Rapiscan Systems Classic	T28	74-73-68	215	-1	\$12,672.00
Mitsubishi Electric Classic	T8	69-70-72	211	-5	\$49,500.00
Bass Pro Shops Legends of Golf	T16	66-36-51-49	202	-14	\$14,400.00
Insperity Invitational	T10	70-69-69	208	-8	\$45,885.72
Regions Tradition	12	69-66-68-73	276	-12	\$52,800.00
KitchenAid Senior PGA Champ	T10	68-66-71-70	275	-9	\$70,060.00
Principal Charity Classic	T18	70-68	138	-6	\$20,863.89
U.S. Senior Open Championship	T8	68-75-67-72	282	+2	\$107,748.00
Constellation SENIOR PLAYERS	T17	71-65-72-68	276	-12	\$42,093.34
The Senior Open Championship	T24	70-71-73-74	288	Е	\$19,360.00
3M Championship	T5	67-70-66	203	-13	\$64,400.00
DICK'S Sporting Goods Open	T27	72-71-67	210	-6	\$17,425.00
Boeing Classic	2	70-60-71	201	-15	\$184,800.00
Sanford International	T4	65-70-67	202	-8	\$97,200.00
PURE Insurance Championship	T47	69-76-75	220	+5	\$7,140.00
SAS Championship	T21	70-73-68	211	-5	\$23,310.00
			1	Total	\$974,489

Money List Position: 14

Charles Schwab Cup Playoffs	Position	Scores	Score	Par	Schwab Cup Points
Dominion Energy Charity Classic	T41	71-70-74	215	-1	18,400
Invesco QQQ Championship	T37	70-74-73	217	+1	21,600
			Т	otal	1 014 489

### **TOM LEHMAN**

#### **2018 TOURNAMENT SUMMARY**

		Total	Total	
Position	Scores	Score	Par	Money
T9	69-68-67	204	-12	\$50,000.00
T44	73-70-72	215	-1	\$5,600.00
T10	69-67-69	205	-11	\$38,400.00
T24	71-72-70	213	-6	\$15,895.00
T50	68-73-74	215	+2	\$4,545.00
T23	71-72-71	214	-2	\$16,032.00
P2	65-48-34-47	194	-22	\$101,250.00
T5	67-72-68	207	-9	\$80,960.00
T27	68-69-72-71	280	-8	\$19,480.00
CUT	70-74	144	+2	
1	66-65	131	-13	\$262,500.00
p T61	69-72-74	215	-1	\$3,000.00
CUT	76-74	150	+10	
T43	69-75-68-70	282	-6	\$11,200.00
T6	68-71-71-69	279	-9	\$52,985.00
T10	69-66-69	204	-12	\$42,000.00
T3	67-67-70	204	-12	\$132,000.00
T45	73-70-68	211	+1	\$5,940.00
4	62-70-71	203	-13	\$126,000.00
		1	<b>Total</b>	\$967,787
	T44 T10 T24 T50 T23 P2 T5 T27 CUT 1 P T61 CUT T43 T6 T10 T3 T45	T9 69-68-67 T44 73-70-72 T10 69-67-69 T24 71-72-70 T50 68-73-74 T23 71-72-71 P2 65-48-34-47 T5 67-72-68 T27 68-69-72-71 CUT 70-74 1 66-65 p T61 69-72-74 CUT 76-74 T43 69-75-68-70 T6 68-71-71-69 T10 69-66-69 T3 67-67-70 T45 73-70-68	Position         Scores         Score           T9         69-68-67         204           T44         73-70-72         215           T10         69-67-69         205           T24         71-72-70         213           T50         68-73-74         215           T23         71-72-71         214           P2         65-48-34-47         194           T5         67-72-68         207           T27         68-69-72-71         280           CUT         70-74         144           1         66-65         131           p T61         69-72-74         150           CUT         76-74         150           T43         69-75-68-70         282           T6         68-71-71-69         279           T10         69-66-69         204           T3         67-67-70         204           T45         73-70-68         211           4         62-70-71         203	Position         Scores         Score         Par           T9         69-68-67         204         -12           T44         73-70-72         215         -1           T10         69-67-69         205         -11           T24         71-72-70         213         -6           T50         68-73-74         215         +2           T23         71-72-71         214         -2           P2         65-48-34-47         194         -22           T5         67-72-68         207         -9           T27         68-69-72-71         280         -8           CUT         70-74         144         +2           1         66-65         131         -13           p         76-74         215         -1           CUT         76-74         215         -1           T43         69-75-68-70         282         -6           T6         68-71-71-69         279         -9           T10         69-66-69         204         -12           T3         67-67-70         204         -12           T45         73-70-68         211         +1

#### Money List Position: 15

Charles Schwab Cup Playoffs	Position	Scores	Score	Par	Schwab Cup Points
Dominion Energy Charity Classic	T41	74-69-72	215	-1	18,400
Invesco QQQ Championship	T42	71-73-75	219	+3	18,400
			Т	otal	1.004.587

### Charles Schwab Cup Rank: 18

### **BRANDT JOBE**

### **2018 TOURNAMENT SUMMARY**

Tournament	Position	Scores	Total Score	Total Par	Money
Mitsubishi Electric Champ	T16	68-70-68	206	-10	\$28,200.00
Boca Raton Championship	T24	69-72-70	211	-5	\$14,628.57
Chubb Classic	T25	70-67-72	209	-7	\$13,942.85
Cologuard Classic	T43	71-69-76	216	-3	\$6,630.00
Toshiba Classic	T22	75-65-70	210	-3	\$16,576.37
Rapiscan Systems Classic	T38	73-74-71	218	+2	\$8,160.00
Bass Pro Shops Legends of Golf	T9	67-47-35-50	199	-17	\$25,200.00
Insperity Invitational	T5	69-70-68	207	-9	\$80,960.00
Regions Tradition	T16	71-73-66-68	278	-10	\$32,213.33
Principal Charity Classic	T18	66-72	138	-6	\$20,863.88
American Family Insurance Champ	T28	69-73-67	209	-7	\$15,171.43
U.S. Senior Open Championship	T5	70-73-66-70	279	-1	\$141,467.00
Constellation SENIOR PLAYERS	3	67-67-70-66	270	-18	\$201,600.00
The Senior Open Championship	T21	70-69-73-75	287	-1	\$21,590.00
The Ally Challenge	2	65-71-67	203	-13	\$176,000.00
Sanford International	T4	63-67-72	202	-8	\$97,200.00
SAS Championship	T43	73-72-71	216	Ε	\$9,030.00
			1	otal	\$909,433

#### Money List Position: 16

					Schwab
Charles Schwab Cup Playoffs Cup Points	Positio	n	Scores S	Score	Par
Dominion Energy Charity Classic	T23	72-67-73	212	-4	40,080
Invesco QQQ Championship	T37	70-74-73	217	+1	21,600
				Γotal	971,113

### Charles Schwab Cup Rank: 19

### JEFF MAGGERT

### 2018 TOURNAMENT SUMMARY

Tournament	Position	Scores	Total Score	Total Par	Money
*Diamond Resorts Invitational	12	68-67-70	205	-8	\$21,000.00
Mitsubishi Electric Champ	T28	71-68-71	210	-6	\$15,625.00
Boca Raton Championship	T53	65-74-77	216	Е	\$3,840.00
Chubb Classic	T13	73-65-68	206	-10	\$31,200.00
Cologuard Classic	T9	69-70-71	210	-9	\$42,500.00
Toshiba Classic	T48	70-72-72	214	+1	\$6,120.00
Rapiscan Systems Classic	T43	74-73-72	219	+3	\$6,400.00
Bass Pro Shops Legends of Golf	T10	63-52-35-50	200	-16	\$21,600.00
Insperity Invitational	T2	66-71-69	206	-10	\$161,333.33
Regions Tradition	T5	68-73-68-64	273	-15	\$99,200.00
KitchenAid Senior PGA Champ	CUT	73-74	147	+5	
American Family Insurance Champ	T35	69-70-71	210	-6	\$11,085.72
U.S. Senior Open Championship	T49	74-71-72-77	294	+14	\$10,226.00
Constellation SENIOR PLAYERS	P2	66-68-66-68	268	-20	\$246,400.00
The Senior Open Championship	T50	70-72-73-78	293	+5	\$7,782.00
DICK'S Sporting Goods Open	T51	70-72-72	214	-2	\$5,381.25
Boeing Classic	T28	68-74-69	211	-5	\$17,430.00
Shaw Charity Classic	T13	68-72-63	203	-7	\$43,475.00
The Ally Challenge	T8	66-68-72	206	-10	\$52,800.00
Sanford International	T39	68-74-68	210	Ε	\$8,640.00
PURE Insurance Championship	T23	71-69-74	214	-1	\$21,525.00
SAS Championship	T30	70-73-70	213	-3	\$14,840.00
			1	otal	\$827,403

#### Money List Position: 17

Charles Schwab Cup Playoffs	Position	Scores	Score	Par	Schwab Cup Points
Dominion Energy Charity Classic	14	70-68-72	210	-6	76,000
Invesco QQQ Championship	T18	69-72-71	212	-4	53,143
			T	otal	956,546

Charles Schwab Cup Rank: 20

### MARCO DAWSON

### 2018 TOURNAMENT SUMMARY

Tournament	Position	Scores	Total Score	Total Par	Money
Mitsubishi Electric Champ	T12	68-67-70	205	-11	\$37,000.00
Boca Raton Championship	T19	69-69-72	210	-6	\$19,936.00
Chubb Classic	T48	70-72-71	213	-3	\$4,800.00
Cologuard Classic	T36	71-69-75	215	-4	\$9,034.28
Toshiba Classic	T50	71-71-73	215	+2	\$4,545.00
Mitsubishi Electric Classic	T51	72-73-76	221	+5	\$4,500.00
Bass Pro Shops Legends of Golf	T19	68-49-35-51	203	-13	\$12,285.00
Insperity Invitational	T20	69-70-71	210	-6	\$26,510.00
Regions Tradition	T46	73-71-70-72	286	-2	\$9,120.00
KitchenAid Senior PGA Champ	T19	69-70-71-68	278	-6	\$39,375.00
American Family Insurance Champ	T35	70-69-71	210	-6	\$11,085.71
U.S. Senior Open Championship	T12	71-74-69-70	284	+4	\$76,640.00
Constellation SENIOR PLAYERS	T24	71-68-70-70	279	-9	\$27,370.00
The Senior Open Championship	T6	71-67-73-68	279	-9	\$52,985.00
3M Championship	T31	73-70-67	210	-6	\$12,075.00
DICK'S Sporting Goods Open	T3	65-70-68	203	-13	\$135,300.00
Boeing Classic	T53	70-74-72	216	Ε	\$4,830.00
The Ally Challenge	T13	70-69-68	207	-9	\$37,000.00
Sanford International	T39	69-72-69	210	Е	\$8,640.00
PURE Insurance Championship	T2	67-68-71	206	-9	\$168,000.00
SAS Championship	T38	76-69-70	215	-1	\$10,710.00
			1	<b>Total</b>	\$711,741

#### Money List Position: 23

Charles Schwab Cup Playoffs	Position	Scores	Score	Par	Schwab Cup Points
Dominion Energy Charity Classic	T8	70-68-71	209	-7	101,333
Invesco QQQ Championship	T18	72-70-70	212	-4	53,143
			T	otal	866,217
Charles Schwab Cup Rank: 21					•

### **GLEN DAY**

#### **2018 TOURNAMENT SUMMARY**

Tournament	Position	Scores	Total Score	Total Par	Money
*Diamond Resorts Invitational	27	74-68-76	218	+5	\$7,250.00
Boca Raton Championship	T10	69-71-68	208	-8	\$33,371.43
Chubb Classic	T20	66-74-68	208	-8	\$18,784.00
Cologuard Classic	60	73-71-75	219	Е	\$3,060.00
Toshiba Classic	T50	68-73-74	215	+2	\$4,545.00
Rapiscan Systems Classic	T9	70-76-65	211	-5	\$43,200.00
Bass Pro Shops Legends of Golf	T23	67-38-52-49	206	-10	\$9,900.00
Insperity Invitational	T24	70-71-70	211	-5	\$19,237.78
Regions Tradition	T16	71-69-71-67	278	-10	\$32,213.34
KitchenAid Senior PGA Champ	T23	70-70-70-69	279	-5	\$27,330.00
Principal Charity Classic	T2	65-68	133	-11	\$117,250.00
American Family Insurance Cham	p T14	68-69-70	207	-9	\$29,460.00
U.S. Senior Open Championship	CUT	80-69	149	+9	
Constellation SENIOR PLAYERS	T10	66-69-69-69	273	-15	\$67,200.00
The Senior Open Championship	CUT	75-75	150	+6	
3M Championship	T3	66-65-70	201	-15	\$115,500.00
DICK'S Sporting Goods Open	T19	69-70-69	208	-8	\$24,248.57
Boeing Classic	T53	70-69-77	216	Ε	\$4,830.00
Shaw Charity Classic	T13	69-66-68	203	-7	\$43,475.00
The Ally Challenge	T33	71-70-70	211	-5	\$12,900.00
Sanford International	T14	68-71-66	205	-5	\$32,400.00
PURE Insurance Championship	T17	71-71-70	212	-3	\$29,694.00
SAS Championship	T18	72-71-67	210	-6	\$29,610.00
· · · · · · · · · · · · · · · · · · ·			T	otal	\$698,209

Money List Position: 25

Charles Schwab Cup Playoffs	Position	Scores	Score	Par	Schwab Cup Points
Dominion Energy Charity Classic	Т8	69-69-71	209	-7	101,333
Invesco QQQ Championship	T34	69-71-75	215	-1	25,200
			т	otal	924742

Charles Schwab Cup Rank: 22

### **DUFFY WALDORF**

### **2018 TOURNAMENT SUMMARY**

			Total	Total	
Tournament	Position	Scores	Score	Par	Money
*Diamond Resorts Invitational	T13	68-68-72	208	-5	\$19,125.00
Mitsubishi Electric Champ	T16	69-67-70	206	-10	\$28,200.00
Boca Raton Championship	T44	67-74-74	215	-1	\$5,600.00
Chubb Classic	T64	74-74-72	220	+4	\$1,920.00
Cologuard Classic	T30	71-74-69	214	-5	\$12,013.33
Toshiba Classic	T59	72-72-73	217	+4	\$3,240.00
Rapiscan Systems Classic	T57	76-73-74	223	+7	\$3,280.00
Mitsubishi Electric Classic	T12	77-67-68	212	-4	\$37,800.00
Bass Pro Shops Legends of Golf	T23	69-35-51-51	206	-10	\$9,900.00
Insperity Invitational	T20	70-71-69	210	-6	\$26,510.00
Regions Tradition	T5	70-71-66-66	273	-15	\$99,200.00
KitchenAid Senior PGA Champ	T23	69-69-70-71	279	-5	\$27,330.00
Principal Charity Classic	T50	68-74	142	-2	\$4,900.00
American Family Insurance Cham		69-69-71	209	-7	\$15,171.43
U.S. Senior Open Championship	T31	73-74-75-68	290	+10	\$22,155.00
Constellation SENIOR PLAYERS	T6	70-71-67-64	272	-16	\$95,200.00
The Senior Open Championship	T28	74-71-69-75	289	+1	\$16,892.00
3M Championship	T13	69-70-66	205	-11	\$33,250.00
DICK'S Sporting Goods Open	T19	73-69-66	208	-8	\$24,248.58
Boeing Classic	T15	71-69-68	208	-8	\$34,650.00
Shaw Charity Classic	T23	68-67-70	205	-5	\$24,675.00
The Ally Challenge	T42	71-71-71	213	-3	\$8,800.00
Sanford International	T14	66-70-69	205	-5	\$32,400.00
PURE Insurance Championship	4	68-68-71	207	-8	\$126,000.00
SAS Championship	T30	71-74-68	213	-3	\$14,840.00
M 11 1 1 1 1 1 1 1 1 1 1 1 1 1 1 1 1 1			1	otal	\$708,175

Money List Position: 24

Charles Schwab Cup Playoffs	Position	Scores	Score	Par	Schwab Cup Points
Dominion Energy Charity Classic	T49	73-72-73	218	+2	11,267
Invesco QQQ Championship	T10	70-70-70	210	-6	96,000
			T	otal	815,442

Charles Schwab Cup Rank: 23

### TOM PERNICE JR.

#### **2018 TOURNAMENT SUMMARY**

Tournament	Position	Scores	Total Score	Total Par	Money
Mitsubishi Electric Champ	T16	68-68-70	206	-10	\$28,200.00
Boca Raton Championship	T10	70-71-67	208	-8	\$33,371.43
Chubb Classic	T32	67-72-71	210	-6	\$10,800.00
Cologuard Classic	T36	71-71-73	215	-4	\$9,034.29
Toshiba Classic	T2	64-70-69	203	-10	\$132,000.00
Rapiscan Systems Classic	T28	71-75-69	215	-1	\$12,672.00
Mitsubishi Electric Classic	T45	74-73-72	219	+3	\$7,020.00
Bass Pro Shops Legends of Golf	T26	68-50-36-53	207	-9	\$8,370.00
Insperity Invitational	T5	68-68-71	207	-9	\$80,960.00
Regions Tradition	T46	71-72-70-73	286	-2	\$9,120.00
KitchenAid Senior PGA Champ	CUT	72-75	147	+5	
Principal Charity Classic	T35	71-69	140	-4	\$10,281.25
American Family Insurance Champ	T28	69-71-69	209	-7	\$15,171.43
U.S. Senior Open Championship	T12	73-71-70-70	284	+4	\$76,640.00
Constellation SENIOR PLAYERS	T32	72-75-69-65	281	-7	\$16,341.82
The Senior Open Championship	T6	70-68-71-70	279	-9	\$52,985.00
3M Championship	T26	68-71-70	209	-7	\$15,225.00
Boeing Classic	5	65-70-69	204	-12	\$100,800.00
Shaw Charity Classic	T26	68-71-67	206	-4	\$21,855.00
The Ally Challenge	72	76-72-73	221	+5	\$1,520.00
Sanford International	T17	67-70-69	206	-4	\$27,060.00
PURE Insurance Championship	T11	67-70-74	211	-4	\$42,000.00
SAS Championship	T56	74-71-76	221	+5	\$3,780.00
•			1	otal	\$715,207

Money List Position: 22

Charles Schwab Cup Playoffs	Position	Scores	Score	Par	Schwab Cup Points
Dominion Energy Charity Classic	T34	76-66-72	214	-2	23,143
Invesco QQQ Championship	T18	71-70-71	212	-4	53,143
			Т	ntal	701 /03

Charles Schwab Cup Rank: 24

### **KEN TANIGAWA**

### **2018 TOURNAMENT SUMMARY**

Tournament	Position	Scores	Total Score	Total Par	Money
Boca Raton Championship	T10	71-68-69	208	-8	\$33,371.43
Chubb Classic	T48	72-69-72	213	-3	\$4,800.00
Coloquard Classic	T36	71-72-72	215	-4	\$9,034.29
Toshiba Classic	T33	68-72-71	211	-2	\$10,665.00
Rapiscan Systems Classic	T43	73-72-74	219	+3	\$6,400.00
Mitsubishi Electric Classic	T26	73-72-70	215	-1	\$15,300.00
KitchenAid Senior PGA Champ	T23	68-68-70-73	279	-5	\$27,330.00
Principal Charity Classic	T18	68-70	138	-6	\$20,863.89
American Family Insurance Champ	o T14	73-67-67	207	-9	\$29,460.00
U.S. Senior Open Championship	T40	77-70-70-75	292	+12	\$15,950.00
Constellation SENIOR PLAYERS	T20	69-68-70-70	277	-11	\$34,720.00
3M Championship	T42	76-69-69	214	-2	\$7,525.00
DICK'S Sporting Goods Open	T14	71-67-69	207	-9	\$34,850.00
Boeing Classic	T3	66-64-73	203	-13	\$138,600.00
Shaw Charity Classic	T31	70-68-70	208	-2	\$15,510.00
The Ally Challenge	T60	71-73-73	217	+1	\$3,400.00
Sanford International	T56	67-70-77	214	+4	\$3,780.00
PURE Insurance Championship	1	67-66-72	205	-10	\$315,000.00
SAS Championship	51	71-76-71	218	+2	\$6,090.00
			1	otal	\$732.650

Money List Position: 20

Charles Schwab Cup Playoffs	Position	Scores	Score	Par	Schwab Cup Points
Dominion Energy Charity Classic	T34	72-71-71	214	-2	23,143
Invesco QQQ Championship	T34	73-69-73	215	-1	25,200
			Т	otal	780,992

### BILLY ANDRADE

#### **2018 TOURNAMENT SUMMARY**

Tournament	Position	Scores	Total Score	Total Par	Money
*Diamond Resorts Invitational	15	68-69-71	208	-5	\$17,500.00
Boca Raton Championship	T10	73-67-68	208	-8	\$33,371.43
Chubb Classic	T25	72-68-69	209	-7	\$13,942.86
Cologuard Classic	T9	70-69-71	210	-9	\$42,500.00
Toshiba Classic	T33	72-67-72	211	-2	\$10,665.00
Rapiscan Systems Classic	2	69-70-69	208	-8	\$140,800.00
Mitsubishi Electric Classic	T34	76-70-71	217	+1	\$10,020.00
Bass Pro Shops Legends of Golf	T10	65-36-49-50	200	-16	\$21,600.00
Insperity Invitational	T63	73-75-72	220	+4	\$3,080.00
Regions Tradition	T34	69-69-73-71	282	-6	\$13,885.72
KitchenAid Senior PGA Champ	T45	70-73-69-70	282	-2	\$8,600.00
Principal Charity Classic	T27	68-71	139	-5	\$13,606.25
American Family Insurance Champ		71-68-70	209	-7	\$15,171.43
U.S. Senior Open Championship	T16	71-71-69-75	286	+6	\$52,775.00
Constellation SENIOR PLAYERS	T59	72-71-72-72	287	-1	\$5,180.00
The Senior Open Championship	T12	70-72-69-73	284	-4	\$31,255.00
DICK'S Sporting Goods Open	T10	68-72-66	206	-10	\$47,150.00
Boeing Classic	T8	67-70-69	206	-10	\$60,200.00
Shaw Charity Classic	T10	70-68-64	202	-8	\$56,400.00
The Ally Challenge	T8	68-70-68	206	-10	\$52,800.00
Sanford International	T59	67-76-72	215	+5	\$3,150.00
SAS Championship	T11	71-65-72	208	-8	\$43,260.00
·			1	otal	\$679,413

Money List Position: 26

Charles Schwab Cup Playoffs	Position	Scores	Score	Par	Schwab Cup Points
Dominion Energy Charity Classic	T15	72-69-70	211	-5	58,500
Invesco QQQ Championship	T25	72-72-69	213	-3	36,480
			Т	otal	774.393

Charles Schwab Cup Rank: 26

### STEPHEN AMES

### **2018 TOURNAMENT SUMMARY**

Tournament	Position	Scores	Total Score	Total Par	Money
Mitsubishi Electric Champ	T28	74-67-69	210	-6	\$15,625.00
Boca Raton Championship	DQ				
Chubb Classic	T15	70-67-70	207	-9	\$25,632.00
Cologuard Classic	T54	71-72-75	218	-1	\$3,655.00
Toshiba Classic	T12	72-67-69	208	-5	\$33,600.00
Rapiscan Systems Classic	T17	71-68-74	213	-3	\$21,946.66
Mitsubishi Electric Classic	T26	71-72-72	215	-1	\$15,300.00
Insperity Invitational	T58	75-74-70	219	+3	\$3,960.00
Regions Tradition	T34	68-69-75-70	282	-6	\$13,885.72
KitchenAid Senior PGA Champ	T38	74-69-68-70	281	-3	\$12,128.57
Principal Charity Classic	T54	70-73	143	-1	\$3,762.50
American Family Insurance Champ	T10	70-68-68	206	-10	\$46,000.00
U.S. Senior Open Championship	T31	70-74-75-71	290	+10	\$22,155.00
Constellation SENIOR PLAYERS	T32	69-75-68-69	281	-7	\$16,341.82
The Senior Open Championship	Т3	66-69-74-69	278	-10	\$97,380.00
DICK'S Sporting Goods Open	T37	71-70-71	212	-4	\$10,455.00
Boeing Classic	T11	71-66-70	207	-9	\$44,625.00
Shaw Charity Classic	T57	71-72-69	212	+2	\$4,347.50
The Ally Challenge	T50	73-68-74	215	-1	\$5,300.00
Sanford International	T20	69-68-70	207	-3	\$20,108.57
PURE Insurance Championship	T27	71-72-72	215	Е	\$16,327.50
SAS Championship	T26	71-73-68	212	-4	\$18,690.00
·			1	otal	\$451,226

Money List Position: 40

Charles Schwab Cup Playoffs	Position	Scores	Score	Par	Schwab Cup Points
Dominion Energy Charity Classic	T15	68-67-76	211	-5	58,500
Invesco QQQ Championship	Т3	72-65-71	208	-8	239,200
•			T	otal	748,926
Charles Schwab Cup Rank: 27					

JAY HAAS

#### **2018 TOURNAMENT SUMMARY**

Tournament	Position	Scores	Total Score	Total Par	Money
Mitsubishi Electric Champ	40	69-73-75	217	+1	\$10,000.00
Boca Raton Championship	T68	76-73-74	223	+7	\$1,456.00
Chubb Classic	W/D	73-76	149	+5	
Toshiba Classic	T50	73-70-72	215	+2	\$4,545.00
Mitsubishi Electric Classic	4	65-71-71	207	-9	\$108,000.00
Bass Pro Shops Legends of Golf	T16	70-32-50-50	202	-14	\$14,400.00
Insperity Invitational	T63	68-74-78	220	+4	\$3,080.00
Regions Tradition	63	74-75-74-71	294	+6	\$3,600.00
KitchenAid Senior PGA Champ	CUT	70-74	144	+2	
Principal Charity Classic	T27	68-71	139	-5	\$13,606.25
American Family Insurance Champ	T10	70-68-68	206	-10	\$46,000.00
U.S. Senior Open Championship	T14	70-69-72-74	285	+5	\$65,797.00
Constellation SENIOR PLAYERS	T32	70-70-67-74	281	-7	\$16,341.81
3M Championship	T20	67-68-72	207	-9	\$20,545.00
DICK'S Sporting Goods Open	T19	68-71-69	208	-8	\$24,248.57
The Ally Challenge	T50	71-71-73	215	-1	\$5,300.00
Sanford International	T20	68-70-69	207	-3	\$20,108.57
PURE Insurance Championship	T56	69-78	147	+4	\$4,515.00
SAS Championship	T65	78-71-73	222	+6	\$2,326.80
			1	otal	\$363 870

Money List Position: 49

Charles Schwab Cup Playoffs	Position	Scores	Score	Par	Schwab Cup Points
Dominion Energy Charity Classic	T3	68-65-74	207	-9	239,200
Invesco QQQ Championship	T6	72-68-69	209	-7	139,000
			T	otal	742,070

Charles Schwab Cup Rank: 28

### WES SHORT, JR.

### **2018 TOURNAMENT SUMMARY**

Tournament	Position	Scores	Total Score	Total Par	Money
*Diamond Resorts Invitational	4	66-66-68	200	-13	\$45,000.00
Boca Raton Championship	T34	71-68-74	213	-3	\$9,632.00
Chubb Classic	T20	68-69-71	208	-8	\$18,784.00
Cologuard Classic	T18	70-74-68	212	-7	\$21,901.67
Toshiba Classic	T50	72-70-73	215	+2	\$4,545.00
Rapiscan Systems Classic	T17	70-73-70	213	-3	\$21,946.67
Mitsubishi Electric Classic	5	69-69-70	208	-8	\$86,400.00
Bass Pro Shops Legends of Golf	T23	71-35-49-51	206	-10	\$9,900.00
Insperity Invitational	T36	72-68-73	213	-3	\$12,375.00
Regions Tradition	T16	66-72-68-72	278	-10	\$32,213.33
KitchenAid Senior PGA Champ	T23	66-73-70-70	279	-5	\$27,330.00
Principal Charity Classic	T18	68-70	138	-6	\$20,863.89
American Family Insurance Champ		70-69-71	210	-6	\$11,085.71
U.S. Senior Open Championship	T24	74-70-71-73	288	+8	\$32,460.00
Constellation SENIOR PLAYERS	T14	67-70-68-70	275	-13	\$50,400.00
The Senior Open Championship	CUT	76-74	150	+6	
3M Championship	2	67-68-63	198	-18	\$154,000.00
DICK'S Sporting Goods Open	T27	71-65-74	210	-6	\$17,425.00
Boeing Classic	T70	78-73-73	224	+8	\$1,722.00
Shaw Charity Classic	T17	68-68-68	204	-6	\$32,234.17
The Ally Challenge	T42	70-71-72	213	-3	\$8,800.00
Sanford International	T17	66-67-73	206	-4	\$27,060.00
PURE Insurance Championship	T69	80-71	151	+8	\$1,848.00
SAS Championship	T26	70-73-69	212	-4	\$18,690.00
· · · · · · · · · · · · · · · · · · ·			1	otal	\$621,616

Money List Position: 30

Charles Schwab Cup Playoffs	Position	Scores	Score	Par	Schwab Cup Points
Dominion Energy Charity Classic	T23	70-70-72	212	-4	40,080
Invesco QQQ Championship	T15	72-69-70	211	-5	80,000
			T	otal	741,696

### **COLIN MONTGOMERIE**

### **2018 TOURNAMENT SUMMARY**

Tournament	Position	Scores	Total Score	Total Par	Money
Mitsubishi Electric Champ	2	65-65-69	199	-17	\$172,000.00
Boca Raton Championship	T17	70-70-69	209	-7	\$24,800.00
Chubb Classic	T15	73-64-70	207	-9	\$25,632.00
Cologuard Classic	DQ				
Toshiba Classic	T62	75-75-68	218	+5	\$2,700.00
Rapiscan Systems Classic	T38	74-72-72	218	+2	\$8,160.00
Mitsubishi Electric Classic	T51	74-76-71	221	+5	\$4,500.00
Bass Pro Shops Legends of Golf	T13	68-52-34-47	201	-15	\$17,100.00
Insperity Invitational	T24	68-72-71	211	-5	\$19,237.77
Regions Tradition	T27	71-72-67-70	280	-8	\$19,480.00
KitchenAid Senior PGA Champ	T6	69-70-67-67	273	-11	\$99,000.00
American Family Insurance Cham		67-72-64	203	-13	\$120,000.00
U.S. Senior Open Championship	T38	71-73-67-80	291	+11	\$18,392.00
Constellation SENIOR PLAYERS	T43	72-68-70-72	282	-6	\$11,200.00
The Senior Open Championship	T14	71-68-72-74	285	-3	\$27,107.00
DICK'S Sporting Goods Open	T51	75-71-68	214	-2	\$5,381.25
Boeing Classic	T15	73-69-66	208	-8	\$34,650.00
Shaw Charity Classic	T31	71-69-68	208	-2	\$15,510.00
The Ally Challenge	T37	69-72-71	212	-4	\$10,600.00
Sanford International	T35	67-71-71	209	-1	\$10,575.00
PURE Insurance Championship	T58	71-77	148	+5	\$3,780.00
SAS Championship	T21	71-69-71	211	-5	\$23,310.00
			1	<b>Total</b>	\$673,115

Money List Position: 27

Charles Schwab Cup Playoffs	Position	Scores	Score	Par	Schwab Cup Points
Dominion Energy Charity Classic	T28	71-72-70	213	-3	31,000
Invesco QQQ Championship	T25	69-71-73	213	-3	36,480
			1	otal	740.595

Charles Schwab Cup Rank: 30

### SCOTT DUNLAP

### **2018 TOURNAMENT SUMMARY**

Tournament	Position	Scores	Total Score	Total Par	Money
*Diamond Resorts Invitational	2	66-67-64	197	-16	\$75,000.00
Boca Raton Championship	T10	69-69-70	208	-8	\$33,371.43
Chubb Classic	T32	71-74-65	210	-6	\$10,800.00
Cologuard Classic	T2	65-71-71	207	-12	\$124,666.66
Toshiba Classic	T50	71-70-74	215	+2	\$4,545.00
Rapiscan Systems Classic	T11	73-72-67	212	-4	\$32,000.00
Mitsubishi Electric Classic	T14	72-70-71	213	-3	\$27,260.00
Insperity Invitational	T10	66-70-72	208	-8	\$45,885.71
Regions Tradition	T27	70-66-73-71	280	-8	\$19,480.00
KitchenAid Senior PGA Champ	T56	68-72-75-70	285	+1	\$6,150.00
Principal Charity Classic	T35	73-67	140	-4	\$10,281.25
American Family Insurance Cham	p W/D	74-75	149	+5	
U.S. Senior Open Championship	T44	73-71-74-75	293	+13	\$12,716.00
Constellation SENIOR PLAYERS	T24	70-70-68-71	279	-9	\$27,370.00
The Senior Open Championship	CUT	73-76	149	+5	
3M Championship	T39	76-65-72	213	-3	\$8,925.00
DICK'S Sporting Goods Open	T44	73-72-68	213	-3	\$7,585.00
Boeing Classic	T6	68-66-71	205	-11	\$79,800.00
Shaw Charity Classic	T31	70-71-67	208	-2	\$15,510.00
The Ally Challenge	T24	70-69-70	209	-7	\$19,120.00
Sanford International	T27	69-72-67	208	-2	\$13,995.00
PURE Insurance Championship	T9	71-70-69	210	-5	\$56,700.00
SAS Championship	T7	67-70-69	206	-10	\$71,400.00
			1	otal	\$627,561

Money List Position: 29

Charles Schwab Cup Playoffs	Position	Scores	Score	Par	Schwab Cup Points
Dominion Energy Charity Classic	T28	67-68-78	213	-3	31,000
Invesco QQQ Championship	T25	76-70-67	213	-3	36,480
			Т	otal	695,041

Charles Schwab Cup Rank: 31

### LEE JANZEN

### **2018 TOURNAMENT SUMMARY**

Tournament	Position	Scores	Total Score	Total Par	Money
*Diamond Resorts Invitational	5	66-67-69	202	-11	\$40,000.00
Boca Raton Championship	T10	70-69-69	208	-8	\$33,371.43
Chubb Classic	T2	66-67-68	201	-15	\$98,560.00
Cologuard Classic	T30	70-72-72	214	-5	\$12,013.33
Toshiba Classic	T18	71-70-68	209	-4	\$24,615.00
Rapiscan Systems Classic	T17	73-73-67	213	-3	\$21,946.67
Mitsubishi Electric Classic	T48	73-73-74	220	+4	\$5,940.00
Bass Pro Shops Legends of Golf	T19	66-52-37-48	203	-13	\$12,285.00
Insperity Invitational	T17	72-66-71	209	-7	\$33,073.33
Regions Tradition	T16	70-69-71-68	278	-10	\$32,213.34
KitchenAid Senior PGA Champ	T15	69-71-67-69	276	-8	\$53,566.66
Principal Charity Classic	T54	72-71	143	-1	\$3,762.50
American Family Insurance Champ	5 T57	72-69-73	214	-2	\$3,900.00
U.S. Senior Open Championship	T10	69-75-69-70	283	+3	\$89,926.00
Constellation SENIOR PLAYERS	T61	70-71-71-76	288	Е	\$4,060.00
3M Championship	T5	66-68-69	203	-13	\$64,400.00
DICK'S Sporting Goods Open	T14	70-69-68	207	-9	\$34,850.00
Boeing Classic	T24	70-71-69	210	-6 -5	\$20,527.50
Shaw Charity Classic	T23	68-70-67	205		\$24,675.00
The Ally Challenge	T37	67-71-74	212	-4	\$10,600.00
Sanford International	T20	64-70-73	207	-3	\$20,108.57
PURE Insurance Championship	T64	77-73	150	+7	\$2,520.00
SAS Championship	T56	77-72-72	221	+5	\$3,780.00
			1	<b>Total</b>	\$610,694

Money List Position: 33

Charles Schwab Cup Playoffs	Position	Scores	Score	Par	Schwab Cup Points
Dominion Energy Charity Classic	T15	69-69-73	211	-5	58,500
Invesco QQQ Championship	T37	70-72-75	217	+1	21,600
			т	otal	600 704

Charles Schwab Cup Rank: 32

#### **KENT JONES**

### **2018 TOURNAMENT SUMMARY**

Tournament	Position	Scores	Total Score	Total Par	Money
Boca Raton Championship	T44	67-73-75	215	-1	\$5,600.00
Chubb Classic	T13	68-67-71	206	-10	\$31,200.00
Cologuard Classic	T18	71-73-68	212	-7	\$21,901.67
Toshiba Classic	T22	69-73-68	210	-3	\$16,576.37
Rapiscan Systems Classic	T33	77-70-69	216	Е	\$10,320.00
Mitsubishi Electric Classic	T48	74-75-71	220	+4	\$5,940.00
KitchenAid Senior PGA Champ	T49	71-72-71-69	283	-1	\$7,100.00
Principal Charity Classic	T9	70-66	136	-8	\$42,000.00
American Family Insurance Cham	p T7	69-67-69	205	-11	\$64,000.00
U.S. Senior Open Championship	CUT	75-74	149	+9	
Constellation SENIOR PLAYERS	T24	76-70-68-65	279	-9	\$27,370.00
3M Championship	T16	70-67-69	206	-10	\$27,168.75
DICK'S Sporting Goods Open	T31	69-71-71	211	-5	\$13,837.50
Boeing Classic	T8	65-70-71	206	-10	\$60,200.00
The Ally Challenge	T37	71-69-72	212	-4	\$10,600.00
Sanford International	T27	67-71-70	208	-2	\$13,995.00
PURE Insurance Championship	T36	69-76-72	217	+2	\$11,375.00
SAS Championship	T11	68-70-70	208	-8	\$43,260.00
			1	otal	\$412,444

Money List Position: 44

Charles Schwab Cup Playoffs	Position	Scores	Score	Par	Schwab Cup Points
Dominion Energy Charity Classic	T3	68-69-70	207	-9	239,200
Invesco QQQ Championship	T25	72-71-70	213	-3	36,480
			Т	otal	688.124

### BART BRYANT

### **2018 TOURNAMENT SUMMARY**

			Total	Total	
Tournament	Position	Scores	Score	Par	Money
Boca Raton Championship	T24	70-64-77	211	-5	\$14,628.57
Chubb Classic	T25	71-69-69	209	-7	\$13,942.86
Cologuard Classic	T24	70-69-74	213	-6	\$15,895.00
Rapiscan Systems Classic	T55	79-72-71	222	+6	\$3,600.00
Mitsubishi Electric Classic	T34	74-73-70	217	+1	\$10,020.00
Insperity Invitational	T2	70-67-69	206	-10	\$161,333.33
Regions Tradition	DQ	69-68-73	210	-6	
KitchenAid Senior PGA Champ	CUT	75-71	146	+4	
Principal Charity Classic	T27	71-68	139	-5	\$13,606.25
American Family Insurance Cham	p T35	71-73-66	210	-6	\$11,085.71
Constellation SENIOR PLAYERS	T6	66-69-65-72	272	-16	\$95,200.00
3M Championship	25	68-69-71	208	-8	\$17,500.00
DICK'S Sporting Goods Open	1	68-67-65	200	-16	\$307,500.00
Boeing Classic	T43	69-75-70	214	-2	\$8,400.00
The Ally Challenge	W/D				
<u> </u>			1	otal	\$672,712

Money List Position: 28

### ROCCO MEDIATE

### 2018 TOURNAMENT SUMMARY

			Total	Total	
Tournament	Position	Scores	Score	Par	Money
Mitsubishi Electric Champ	23	65-74-69	208	-8	\$22,000.00
Boca Raton Championship	6	65-71-70	206	-10	\$64,000.00
Chubb Classic	T10	68-68-69	205	-11	\$38,400.00
Cologuard Classic	T5	72-65-72	209	-10	\$66,300.00
Toshiba Classic	T6	71-68-67	206	-7	\$61,200.00
Rapiscan Systems Classic	T63	75-75-75	225	+9	\$2,320.00
Bass Pro Shops Legends of Golf	T19	66-52-37-48	203	-13	\$12,285.00
Insperity Invitational	T45	70-74-71	215	-1	\$8,140.00
Regions Tradition	T8	68-72-66-68	274	-14	\$68,800.00
KitchenAid Senior PGA Champ	T64	72-69-73-72	286	+2	\$5,560.00
Principal Charity Classic	T60	71-73	144	Е	\$2,800.00
American Family Insurance Champ	48	68-72-72	212	-4	\$7,000.00
U.S. Senior Open Championship	T14	68-74-72-71	285	+5	\$65,797.00
Constellation SENIOR PLAYERS	T20	68-70-69-70	277	-11	\$34,720.00
3M Championship	T31	68-68-74	210	-6	\$12,075.00
Boeing Classic	T43	72-72-70	214	-2	\$8,400.00
The Ally Challenge	T5	70-69-66	205	-11	\$82,666.67
Sanford International	T9	66-70-68	204	-6	\$43,200.00
PURE Insurance Championship	T58	73-75	148	+5	\$3,780.00
SAS Championship	T54	74-69-77	220	+4	\$4,935.00
			1	otal	\$614,379

### Money List Position: 31

Charles Schwab Cup Playoffs	Position	Scores	Score	Par	Schwab Cup Points
Dominion Energy Charity Classic	T34	73-69-72	214	-2	23,143
Invesco QQQ Championship	T44	74-76-71	221	+5	16,400
			T	otal	653,922
Charles Schwab Cup Rank: 35					

### **BILLY MAYFAIR**

### 2018 TOURNAMENT SUMMARY

Tournament	Position	Scores	Total Score	Total Par	Money
*Diamond Resorts Invitational	T17	72-69-70	211	-2	\$14,000.00
Boca Raton Championship	T31	70-71-71	212	-4	\$11,520.00
Chubb Classic	T2	68-69-64	201	-15	\$98,560.00
Cologuard Classic	T13	68-72-71	211	-8	\$30,600.00
Toshiba Classic	T45	74-67-72	213	Ε	\$7,020.00
Rapiscan Systems Classic	T7	69-74-67	210	-6	\$54,400.00
Mitsubishi Électric Classic	T43	70-73-75	218	+2	\$7,920.00
Insperity Invitational	T24	72-69-70	211	-5	\$19,237.78
KitchenAid Senior PGA Champ	T49	73-68-73-69	283	-1	\$7,100.00
Principal Charity Classic	T39	70-71	141	-3	\$7,525.00
American Family Insurance Champ	T24	68-68-72	208	-8	\$19,550.00
U.S. Senior Open Championship	T24	69-74-71-74	288	+8	\$32,460.00
Constellation SENIOR PLAYERS	T61	75-70-70-73	288	Ε	\$4,060.00
The Senior Open Championship	T32	69-70-76-75	290	+2	\$13,428.00
3M Championship	T60	73-73-71	217	+1	\$3,062.50
DICK'S Sporting Goods Open	T31	72-75-64	211	-5	\$13,837.50
Boeing Classic	T24	76-69-65	210	-6	\$20,527.50
Shaw Charity Classic	T10	68-68-66	202	-8	\$56,400.00
The Ally Challenge	T17	69-73-66	208	-8	\$26,657.15
Sanford International	T27	70-72-66	208	-2	\$13,995.00
PURE Insurance Championship	22	68-72-73	213	-2	\$24,360.00
SAS Championship	T36	71-74-69	214	-2	\$12,285.00
			1	otal	\$484.505

### Money List Position: 38

Charles Schwab Cup Playoffs	Position	Scores	Score	Par	Schwab Cup Points
Dominion Energy Charity Classic	T6	69-67-72	208	-8	152,000
Invesco QQQ Championship	48	73-80-71	224	+8	14,000
			T	otal	650,505



### **OCTOBER 18-21, 2018**

THE COUNTRY CLUB OF VIRGINIA

JAMES RIVER COURSE

RICHMOND, VA



## OCTOBER 25-28, 2018 SHERWOOD COUNTRY CLUB

THOUSAND OAKS, CA



NOVEMBER 7-11, 2018

PHOENIX COUNTRY CLUB
PHOENIX, AZ