









2019 MEDIA GUIDE



INNISBROOK RESORT, PALM HARBOR MARCH 18-24







Welcome to The Most Colorful PGA TOUR Tournament in the World!

Now in its sixth year, The Valspar Championship is an exciting tournament for players and fans alike.

About Valspar

Valspar is a well-known, leading paint and coatings brand that was established in 1906 and is now part of The Sherwin-Williams Company. Valspar paint is the most widely-distributed retail paint in America. With a commitment to helping consumers make a "change for the better," we offer nearly endless color, a wide range of helpful color selection tools such as AskVal.com, annual trendsetting Colors of the Year, and industry-leading products that make the work of painting well worth the effort.

Valspar's partnership with the PGA TOUR allows us to showcase color in a fun and meaningful way around the Copperheads course, as well as via telecasts in 225 countries and territories worldwide.

Local Community Benefits

It also allows us to have a positive impact on the Tampa Bay community in partnership with Copperhead Charities, whose mission is to improve the quality of life for local families in need; money raised each year contributes to making "home" possible for more people who need them.

This mission dovetails nicely with Valspar's long-running partnership with Habitat for Humanity™. For more than 25 years, Valspar has provided paint, volunteers and funding to help Habitat create decent, safe and affordable housing worldwide. Every tournament year, we complete at least one Habitat build here in Pinellas County.









2019 Fan Experience

Every year, we up our color game to bring more colorful fun to the tournament day. Check your map for complete listing so you don't miss a thing!

Valspar Block Party- Visit the Valspar Block Party behind the 18th green, where you can see tiny houses with big inspiration, pick up a popsicle and find your Color of the Year in our Color Cabana.

Valspar Color Scouts- Watch for them around the course. If you're dressed colorfully, you could win a prize.

Valspar Shot Spots- Kicky, colorful areas perfect for snaps and social media sharing. This year, we've added larger than life paint chips, along with standard favorites like the giant picture frames and super-oversized Adirondack chairs.

Valspar Chameleon Cove Beach- The Valspar chameleon sand structure returns to the beach with colorful shaded seating at the 3rd green.

Valspar LIVE Concert- Free to Saturday ticketholders, featuring Brad Paisley on the Osprey Driving Range.

Valspar Color Spots- Take a time out in colorful chairs (and hammocks!) around the course.



TOURNAMENT HISTORY

The Copperheads' history of sponsoring professional competitions began in 1977 with a mixed-team event pairing PGA TOUR and LPGA pros together. In 2000, Tampa Bay earned a spot on the official PGA TOUR schedule. The tournament gained further prestige in 2007 when it moved from the fall and joined the Florida Swing of the FedExCup championship season in March.

The final group in 2010 - Two-time winners K.J.Choi and Retief Goosen were paired with Jim Furyk who joined them as a tournament champion with a final round 69.



CHAMPIONS LIST

YEAR	WINNER	SCORE	MARGIN (2nd Place)	WINNER'S \$	PURSE
2018	Paul Casey	274 (-10)	1 (Tiger Woods, Patrick Reed)	\$1.17 mil	\$6.5 mil
2017	Adam Hadwin	270 (-14)	1 (Patrick Cantlay)	\$1.134 mil	\$6.3 mil
2016	Charl Schwartzel*	277 (-7)	playoff (Bill Haas)	\$1.098 mil	\$6.1 mil
2015	Jordan Spieth*	274 (-10)	playoff (P.Reed, S. O'Hair)	\$1.062 mil	\$5.9 mil
2014	John Senden	277 (-7)	1 (Kevin Na)	\$1.026 mil	\$5.7 mil
2013	Kevin Streelman	274 (-10)	2 (Boo Weekley)	\$990,000	\$5.5 mil
2012	Luke Donald*	271 (-13)	playoff (Furyk, Bae, Garrigus)	\$990,000	\$5.5 mil
2011	Gary Woodland	269 (-15)	1 (Webb Simpson)	\$990,000	\$5.5 mil
2010	Jim Furyk	271 (-13)	1 (K.J. Choi)	\$972,000	\$5.4 mil
2009	Retief Goosen	276 (-8)	1 (C. Howell III, B. Quigley)	\$972,000	\$5.4 mil
2008	Sean O'Hair	280 (-4)	2 (6-way tie)	\$954,000	\$5.3 mil
2007	Mark Calcavecchia	274 (-10)	1 (John Senden, Heath Slocum)	\$954,000	\$5.3 mil
2006	K.J. Choi	271 (-13)	4 (P. Goydos, B. Wetterich)	\$954,000	\$5.3 mil
2005	Carl Pettersson	275 (-9)	1 (Chad Campbell)	\$954,000	\$5.3 mil
2004	Vijay Singh	266 (-18)	5 (T. Armour III, J. Parnevik)	\$900,000	\$5 mil
2003	Retief Goosen	272 (-12)	3 (Vijay Singh)	\$864,000	\$4.8 mil
2002	K.J. Choi	267 (-17)	7 (Glen Day)	\$468,000	\$2.6 mil
2001	no tournament due to	events of Sept	ember 11		
2000	John Huston	271 (-13)	3 (Carl Paulson)	\$432,000	\$2.4 mil

*won a playoff



TOURNAMENT HISTORY



YEAR	WINNER	Score	Notes
1999	John Daly/Laura Davies*	260	three-hole playoff with Paul Azinger/Se Ri Pak
1998	Steve Pate/Meg Mallon	255	winners set course record
1997	Clarence Rose/Amy Fruhwirth	264	winners split \$375,000
1996	Mike Hulbert/Donna Andrews	197	Sat only round lost to rain,
			Woods/Kuehne finished 2nd
1995	Davis Love III/Beth Daniel	257	Gamez/Alfredsson second again
1994	Brad Bryant/Marta Figueras-Dotti*	262	Robert Gamez/Helen Alfredsson in playoff
1993	Mike Springer/Melissa McNamara	265	winners split \$240,000
1992	Dan Forsman/Dottie Mochrie	264	Love III/Daniel finish second
1991	Billy Andrade/Kris Tschetter*	266	Ed Humenik/Elaine Crosby are in playoff
1990	Davis Love III/Beth Daniel	266	first Innisbrook tournament, five-shot win
1989	Bill Glasson/Pat Bradley*	267	last tournament at Bardmoor
1988	John Huston/Amy Benz	269	both winners went to Dunedin High
1987	Steve Jones/Jane Crafter	268	two-shot win
1986	Tom Purtzer/Juli Inkster	267	winners split \$130,000
1985	Larry Rinker/Laurie Rinker	267	only brother/sister winners
1984	Mike Donald/Vicki Alvarez	270	Strange/Lopez tie for second
1983	Fred Couples/Jan Stephenson	264	lowest score at Bardmoor
1982	John Mahaffey/JoAnne Carner	268	winners split \$100,000
1981	Tom Kite/Beth Daniel	270	first of record three wins for Daniel
1980	Curtis Strange/Nancy Lopez	268	winners split \$72,000
1979	Dave Eichelberger/Murle Breer	268	winners set 2nd round record with 62
1978	Lon Hinkle/Pat Bradley*	267	first JCPenney Classic at Bardmoor
1977	Jerry Pate/Hollis Stacy	270	called Pepsi-Cola Mixed Team, at Bardmoor







2018 VALSPAR CHAMPIONSHIP SMASHED RECORDS

The 2018 Valspar Championship, featuring the name of Tiger Woods high on a leaderboard for the first time in several years, set attendance records for the event and was one of the most-watched PGA TOUR events in recent years.

Tournament attendance for the week was up to 150,000, from 112,000 in 2017.

The tournament's coverage on NBC and Golf Channel was the highest-rated for a PGA TOUR event since 2013.

The following from Darren Rovell of ESPN. com summarized the impact:

With Tiger Woods looking to be on the cusp of winning his first PGA TOUR tournament in more than 4 1/2 years, media coverage soared this weekend.

Woods finished tied for second at the Valspar Championship, but the Tiger Effect meant that Woods received 4 1/2 times the amount of media coverage from Thursday through Monday morning than any of the winners of the four previous tournaments. The comparison is based on stories done on the champions, according to Eric Smallwood of Apex Marketing Group, a sponsorship evaluation and media tracking company.

In fact, Smallwood said Woods received
12 percent more exposure
than the four previous
winning golfers combined
and three times more

exposure than Valspar winner Paul Casey. The four previous winners includes Phil Mickelson, as well as Ted Potter Jr., Bubba Watson and Justin Thomas.

"When Tiger is at the top of the leader board in a tournament, the sports content he provides increases the viewership and attention that the media outlets crave and thrive off of," Smallwood said. "This makes him an anomaly in sports and has made him a 'must watch' when he plays."

Third-round coverage on Saturday of the event by NBC delivered a 3.26 overnight rating, the highest third round on any broadcast network since the 2006 WGC-Bridgestone Invitational. The final round had a 5.1 overnight rating on NBC, the highest non-major PGA TOUR broadcast since the 2013 PLAYERS Championship.

And those who didn't watch on TV got their fix elsewhere. On Saturday, nearly 5.5 million minutes were streamed on Golf Channel and NBC Sports digital networks, up more than 600 percent compared to the Saturday of the same event last year. The Valspar saw 27.2 million minutes streamed across Golf Channel / NBC Sports' digital platforms, which made it the most-streamed PGA TOUR event ever for the network, according to Adobe Analytics.

"We have so many people and things to be thankful for," says Tournament Director West. "First, to the golf fans of the Tampa Bay area. They came out in great numbers, they understood the situation and they were respectful and supportive of all the golfers. We had a lot of challenges to get ready for so many more patrons and our tournament staff and volunteers did a great job. We think our operations got better every day and from what we hear the vast majority of our fans had a great time. The result of all of it should be a substantial improvement in our final amount of money generated for charity which we will announce in a couple of months."



Tiger Woods

@TigerWoods

Wow, what an amazing week...people, atmosphere, adrenaline, back nine on Sunday, man I've missed this. Getting better. Thank you for all the support!



2018 VALSPAR CHAMPIONSHIP

March 5-11, 2018 Purse: \$6,500,000

CUT: 77 professionals and one amateur at 3-over 145 from a field of 142 professionals and two amateurs.

WEATHER: Thursday: Partly cloudy, with a high of 64. Wind NW 15-20 mph. Friday: Partly cloudy, with high of 66. Wind NNW 5-10 mph. Saturday: Mostly cloudy, with a high of 72. Wind SSW 10-15 mph. Sunday: Partly cloudy with a high of 74. Wind SSW 10-15 mph.

CASEY RALLIES TO EDGE WOODS AND REED

Paul Casey, winner of 13 European Tour events and a three-time Ryder Cup participant, shot a final round 65 to climb back from five shots off the pace and win the 2018 Valspar Championship. His 274 total of 10 under par was one ahead of Tiger Woods and Patrick Reed. The victory vaulted Casey to 12th in the Official World Golf Rankings.

"It just was a great week," said the 40-year-old Englishman afterwards. "The buzz, everything about it, the roars, the course. I loved it. As soon as I turned up (here this week), I had a good feeling and obviously I'll be back next year. But it is one tournament I now will probably have on the schedule forever."

Casey finished early and watched from the locker room as Woods came up one putt short of forcing a playoff. It was the closest Woods has come to winning in nearly five years. After the first hole, Woods went 15 holes without a birdie until he made a birdie putt from just inside 45 feet at the par-3 17th, leaving him one shot behind with one hole to play.

Woods played conservatively with an iron off the 442-yard, uphill 18th. From 185 yards, his approach came up some 40 feet short, and his birdie putt to force a playoff was two feet short. He closed with a 70 — the first time since The Barclays in 2013 that he posted all four rounds under par on the PGA TOUR — and tied for second. That was his best finish since he tied for second at that Barclays tournament.

"I keep getting a little bit better," Woods said. "I had a good shot at winning this golf tournament. A couple putts here and there, it could have

Casey had three straight birdies early on the back nine to take the lead, and he closed with four par saves to post at 10-under 274. When no one caught him, he had his second PGA TOUR title and his first since the Houston Open in 2009. Casey had gone 132 starts on the PGA TOUR since winning in Houston, though he had won five times worldwide, including the European Tour's flagship event at the BMW PGA Championship.

Corey Conners, the Canadian rookie who started the final round with a one-shot lead, fell back quickly after opening with a bogey. He shot 77 and tied for 16th.



Winner: Paul Casey FedExCup Points: 500 \$1,170,000 70-68-71-65 274 (-10

ORDER OF FINISH

been a different story.'

PLAYER	FINISH	SCORES	TOTAL	MONEY	PLAYER	FINISH	SCORES	TOTAL	MONEY	PLAYER	FINISH	SCORES	TOTAL	MONEY
Casey, Paul	1	70-68-71-65	274	\$1,170,000	Vogel, T.J.	16t	73-70-69-69	281	\$77,295	Kim, Whee	49t	68-74-72-72	286	\$15,431
Reed, Patrick	2t	71-69-67-68	275	\$572,000	Palmer, Ryan	28t	72-66-70-74	282	\$46,150	Kirk, Chris	49t	70-71-74-71	286	\$15,431
Woods, Tiger	2t	70-68-67-70	275	\$572,000	Van Aswegen, Tyron	e 28t	75-65-68-74	282	\$46,150	Lowry, Shane	49t	71-70-73-72	286	\$15,431
Garcia, Sergio	4	70-72-69-65	276	\$312,000	Walker, Jimmy	28t	69-71-72-70	282	\$46,150	Saunders, Sam	49t	74-71-73-68	286	\$15,431
Rose, Justin	5t	70-69-66-72	277	\$247,000	Bozzelli, Dominic	31t	70-73-69-71	283	\$35,316	Schniederjans, Ollie	e 49t	72-71-72-71	286	\$15,431
Sabbatini, Rory	5t	70-71-67-69	277	\$247,000	Bradley, Keegan	31t	69-70-73-71	283	\$35,316	Schwartzel, Charl	49t	70-73-70-73	286	\$15,431
Furyk, Jim	7	70-73-69-66	278	\$217,750	Campbell, Chad	31t	72-72-70-69	283	\$35,316	Kim, Si Woo	59t	71-72-74-70	287	\$14,170
Grace, Branden	8t	73-68-68-70	279	\$182,000	Cink, Stewart	31t	70-7275-66	283	\$35,316	Pampling, Rod	59t	72-71-75-69	287	\$14,170
Kokrak, Jason	8t	72-67-72-68	279	\$182,000	Garnett, Brice	31t	73-69-70-71	283	\$35,316	Rodgers, Patrick	59t	75-70-74-68	287	\$14,170
Mullinax, Trey	8t	72-68-69-70	279	\$182,000	Garrigus, Robert	31t	76-68-69-70	283	\$35,316	Schenk, Adam	59t	71-71-72-73	287	\$14,170
Simpson, Webb	8t	71-68-70-70	279	\$182,000	Kraft, Kelly	31t	68-70-70-75	283	\$35,316	Watney, Nick	59t	68-74-75-70	287	\$14,170
Burns, Sam	12t	71-69-67-73	280	\$131,625	Snedeker, Brandt	31t	70-68-67-78	283	\$35,316	Brown, Scott	64t	72-71-72-73	288	\$13,585
Hadwin, Adam	12t	71-70-71-68	280	\$131,625	Stallings, Scott	31t	72-73-65-73	283	\$35,316	Donald, Luke	64t	70-74-71-73	288	\$13,585
O'Hair, Sean	12t	71-68-71-70	280	\$131,625	Armour, Ryan	40t	73-71-71-69	284	\$24,700	Els, Ernie	64t	71-74-72-71	288	\$13,585
Stricker, Steve	12t	70-71-70-69	280	\$131,625	Cejka, Alex	40t	73-72-71-68	284	\$24,700	Lingmerth, David	64t	72-71-73-72	288	\$13,585
Ancer, Abraham	16t	72-73-67-69	281	\$77,295	Cook, Austin	40t	73-70-69-72	284	\$24,700	Couch, Chris	68t	71-72-73-73	289	\$13,000
Barber, Blayne	16t	70-70-70-71	281	\$77,295	Howell III, Charles	40t	75-70-70-69	284	\$24,700	Every, Matt	68t	74-69-73-73	289	\$13,000
Blaum, Ryan	16t	73-69-70-69	281	\$77,295	Kuchar, Matt	40t	71-72-72-69	284	\$24,700	Gomez, Fabian	68t	72-71-77-69	289	\$13,000
Conners, Corey	16t	67-69-68-77	281	\$77,295	McDowell, Graeme	40t	73-72-68-71	284	\$24,700	Ryder, Sam	68t	75-69-69-76	289	\$13,000
Johnson, Zach	16t	73-68-69-71	281	\$77,295	Holmes, J.B.	46t	71-74-67-73	285	\$18,936	Wise, Aaron	68t	76-67-72-74	289	\$13,000
Knox, Russell	16t	69-74-66-72	281	\$77,295	Martin, Ben	46t	75-69-73-68	285	\$18,936	Glover, Lucas	74t	70-72-73-76	291	\$12,415
List, Luke	16t	70-71-69-71	281	\$77,295	Smith, Cameron	46t	71-72-69-73	285	\$18,936	Henry, J.J.	74t	72-71-75-73	291	\$12,415
Lovemark, Jamie	16t	72-73-68-68	281	\$77,295	Baddeley, Aaron	49t	72-71-72-71	286	\$15,431	Meyer, Dylan	74t	70-74-76-71	291	amateur
McGirt, William	16t	71-70-69-71	281	\$77,295	Estes, Bob	49t	70-70-70-76	286	\$15,431	Flores, Martin	77	71-74-75-74	294	\$12,220
Oosthuizen, Louis	16t	71-69-69-72	281	\$77,295	Haas, Bill	49t	73-68-73-72	286	\$15,431	Varner III, Harold	78	72-71-76-76	295	\$12,090
Scott, Adam	16t	70-73-66-72	281	\$77,295	Jaeger, Stephan	49t	71-74-71-70	286	\$15,431					

2017 VALSPAR CHAMPIONSHIP presented by BB&T

March 6-12, 2016 Purse: \$6,300,000

CUT: 70 professionals at even-par 142 from a field of 143 professionals and one amateur.

WEATHER: Thursday: One-hour fog delay at start, partly cloudy with a high of 75 degrees. Wind WNW 8-12 mph. Round suspended with 19 players on course. Friday: Partly cloudy, high of 76. Wind WNW 10-15 mph. Saturday: Sunny, high of 80. Wind NNE 6-15 mph. Sunday: Mostly cloudy, high of 75. Wind WNW 5-10 mph.

CANADA'S HADWIN CLAIMS FIRST PGA TOUR WIN

Continuing a breakthrough 2017 season that had previously included a rare 59, Adam Hadwin won his first PGA TOUR event at the 2017 Valspar Championship. The 29-year-old Canadian survived a 16th hole double bogey, to win by one stroke over Patrick Cantlay.

Hadwin held a 4-shot lead going into the final round and still led by two shots over Cantlay with three holes to play despite the latter's barrage of five birdies in a six-hole stretch. However, Hadwin's drive at 16 wandered right into the water for the six that tied things up. After mutual pars at 17, the final pairing went to 18 tied at 14 under.

In a dramatic finish, Cantlay bogeyed after he was unable to get up-and-down from the right greenside bunker while Hadwin was able to make par from the back fringe with a skillful chip.

Hadwin had enjoyed a string of solid finishes throughout the season including runner up at the CareerBuilder Challenge. With the win, he earned an invite to his first Masters. He was married in the intervening three weeks, but postponed his honeymoon to play in Augusta.

CHAMPION

Winner: Adam Hadwin FedExCup Points: 500 \$1,134,000 68-64-67-71 270 (-14)

Hadwin's winning total of 270 was the lowest for a Valspar Championship winner since Gary Woodland shot 269 in 2011. He is the fourth player to win his first PGA TOUR title on the Copperhead, although each of the other three (Carl Pettersson in 2005, Woodland in '11 and Kevin Streelman in '13) would win again.

He is the tournament's eighth international champion (the 10th total time with K.J. Choi and Retief Goosen winning twice) and the first from Canada. Hadwin is the 14th Canadian to win on the PGA TOUR.

The tournament enjoyed its largest crowds with an estimated attendance of 112,000 for the week. Saturday's activities, including a concert by Toby Keith, resulted in the first sellout in Valspar Championship history...2016 champion Charl Schwartzel conducted a spirited defense of his title, closing with 67-68 on the weekend to finish in 6th place at -9...Tony Finau had the best round of the final day, shooting 7-under 64 and finishing 5th...It was the eighth time in nine tournaments that the Valspar Championship has been decided by one shot or in a playoff. The exception was Kevin Streelman's two-shot win in 2013.

PLAYER	FINISH	SCORES	TOTAL	MONEY	PLAYER	FINISH	SCORES	TOTAL	MONEY	PLAYER	FINISH	SCORES	TOTAL	MONEY	
Adam Hadwin	1	68-64-67-71	270	\$1,134,000	Matt Kuchar	22t	69-69-73-70	281	\$60,480	Byeong Hun An	49t	69-72-71-73	285	\$15,918	
Patrick Cantley	2	71-66-66-68	271	\$680,400	Danny Lee	22t	72-69-70-70	281	\$60,480	Charles Howell III	49t	67-71-73-74	285	\$15,918	
Dominic Bozzelli	3t	67-68-70-67	272	\$365,400	Stewart Cink	27t	69-71-71-71	282	\$39,346	Cameron Smith	49t	74-67-72-72	285	\$15,918	
Herman, Jim	3t	62-71-71-68	272	\$365,400	Bryson DeChambeau	27t	67-70-72-73	282	\$39,346	Robert Garrigus	52t	71-70-75-70	286	\$14,773	
Tony Finau	5	67-72-70-64	273	\$252,000	Harris English	27t	77-65-69-71	282	\$39,346	Morgan Hoffmann	52t	69-72-70-75	286	\$14,773	
Charl Schwartzel	6	70-70-67-68	275	\$226,800	Soren Kjeldsen	27t	68-70-73-71	282	\$39,346	Michael Kim	52t	70-71-75-70	286	\$14,773	
Wesley Bryan	7t	68-68-72-68	276	\$203,175	David Lingmerth	27t	70-72-72-68	282	\$39,346	Ben Martin	52t	75-67-68-76	286	\$14,773	
Henrik Stenson	7t	64-71-71-70	276	\$203,175	Luke List	27t	68-69-75-70	282	\$39,346	Hunter Mahan	56t	71-68-73-75	287	\$14,301	
Russell Henley	9t	64-71-75-67	277	\$176,400	Jamie Lovemark	27t	69-69-74-70	282	\$39,346	Tim Wilkinson	56t	70-72-71-74	287	\$14,301	
John Huh	9t	69-70-69-69	277	\$176,400	Seamus Power	27t	66-74-72-70	282	\$39,346	Keegan Bradley	58t	67-73-75-73	288	\$13,923	
Chad Campbell	11t	71-69-69-69	278	\$144,900	Chez Reavie	27t	72-68-73-69	282	\$39,346	Bud Cauley	58t	70-72-76-70	288	\$13,923	
Dufner, Jason	11t	68-71-72-67	278	\$144,900	Kyle Stanley	27t	69-71-71-71	282	\$39,346	Jason Kokrak	58t	68-71-74-75	288	\$13,923	
Keith Mitchell	11t	69-70-71-68	278	\$144,900	Tyrone Van Aswegen	27t	69-65-75-73	282	\$39,346	Gary Woodland	58t	71-70-76-71	288	\$13,923	
Alex Cejka	14t	68-70-72-69	279	\$110,250	Patrick Reed	38t	70-72-72-69	283	\$28,350	Ben Crane	62t	74-66-76-73	289	\$13,482	
Graeme McDowell	14t	75-67-70-67	279	\$110,250	Brian Stuard	38t	70-72-70-71	283	\$28,350	Charlie Danielson	62t	71-71-73-74	289	\$13,482	
J.T. Poston	14t	69-70-69-71	279	\$110,250	Hudson Swafford	38t	68-69-73-73	283	\$28,350	Nick Taylor	62t	72-70-73-74	289	\$13,482	
Nick Watney	14t	70-69-70-70	279	\$110,250	Blayne Barber	41t	70-67-74-73	284	\$21,451	Kelly Kraft	65t	72-70-74-74	290	\$13,167	
Lucas Glover	18t	68-70-69-73	280	\$85,050	Ryan Blaum	41t	68-73-75-68	284	\$21,451	Lee McCoy	65t	72-68-74-76	290	\$13,167	
David Hearn	18t	68-74-68-70	280	\$85,050	Jim Furyk	41t	69-73-70-72	284	\$21,451	Kyle Reifers	67	69-72-75-75	291	\$12,978	
Ryan Moore	18t	69-72-68-71	280	\$85,050	Bill Haas	41t	70-72-73-69	284	\$21,451	Scott Stallings	68	72-70-78-72	292	\$12,852	
Kevin Streelman	18t	71-68-71-70	280	\$85,050	James Hahn	41t	65-72-77-70	284	\$21,451	Ryo Ishikawa	69	69-73-73-81	296	\$12,726	
Jonas Blixt	22t	69-71-72-69	281	\$60,480	Rod Pampling	41t	70-69-76-69	284	\$21,451						
Graham DeLaet	22t	71-71-72-67	281	\$60,480	Ian Poulter	41t	72-67-76-69	284	\$21,451						
J.J. Henry	22t	72-67-67-75	281	\$60,480	Webb Simpson	41t	67-75-70-72	284	\$21,451						





2016 VALSPAR CHAMPIONSHIP presented by BB&T

March 7-13, 2016 Purse: \$6,100,000

CUT: 70 professionals one amateur at 3-over 145 from a field of 143 professionals and one amateur.

WEATHER: Thursday: Partly cloudy, with a high of 84 degrees. Wind SE 10-20 mph. Friday: Partly cloudy, with a high of 82 degrees. Wind SE 10-20 mph. Saturday: Mostly sunny, with a high of 83 degrees. Wind S-SE 10-20 mph. Sunday: Cloudy, with a high of 78 degrees. Wind SW 10-20 mph.

SCHWARTZEL COMES FROM 5 BACK TO WIN

Five years after his victory in the Masters, South Africa's Charl Schwartzel overcame a five-shot deficit to win the 2016 Valspar Championship. Spurred by birdies at the 13th (65 feet) and 17th (25 feet), he rallied to catch overnight leader Bill Haas in regulation with a 4-under 67, the best score of the final round. Haas had a two-shot lead with three holes to play but bogeyed the 16th as Schwartzel birdied 17. Then, Schwartzel won on the first playoff hole, the 18th, when he parred after Haas could not get up and down from a bunker. Coming up on five years since winning the Masters, Charl Schwartzel was starting to wonder if he would ever win again on American soil.

"I just needed to get over the hurdle of winning out here again," Schwartzel said. "And I think the way today played out with it being really difficult, you're grinding just to make pars and keep the ball in play. I just needed to put it together on the weekend when it counted."



Winner: Charl Schwartzel FedExCup Points: 500 \$1,098,000 71-70-69-67 277 (-7)

Another big story of the week was amateur Lee McCoy, the 22-year-old senior from the University of Georgia who grew up near Innisbrook. Playing with the world's No. 1 player Jordan Spieth in the final round, he finished fourth, the best finish by an amateur in a PGA TOUR event of top players since 17-year-old Justin Rose tied for fourth at the British Open in 1998 at Royal Birkdale.

The winning total of 7-under-par was the highest score to par to win on the PGA TOUR since Spieth won the U.S. Open at 5 under... Schwartzel became the seventh Valspar winner in the last nine years to come from behind in the final round to win...the Schwartzel-Haas playoff marked the Valspar Championship's third playoff, and second consecutive. The first occurred in 2012 when Luke Donald defeated Jim Furyk, Robert Garrigus and Sangmoon Bae, while Jordan Spieth defeated Sean O'Hair and Patrick Reed in 2015... Schwartzel became the seventh international winner of the Valspar Championship, combining for nine wins.

PLAYER	FINISH	SCORES	TOTAL	MONEY	PLAYER	FINISH	SCORES	TOTAL	MONEY	PLAYER	FINISH	SCORES	TOTAL	MONEY
Charl Schwartzel	1	71-70-69-67	277	\$1,098,000	John Huh	22t	71-71-69-74	285	\$52,959	Cameron Smith	42t	70-71-73-74	288	\$19,309
Bill Haas	2	71-67-67-72	277	\$658,800	Sung Kang	22t	72-68-72-73	285	\$52,959	Camilo Villegas	42t	72-73-70-73	288	\$19,309
Ryan Moore	3	70-69-69-71	279	\$414,800	Kevin Na	22t	74-68-72-71	285	\$52,959	Will Wilcox	42t	72-71-73-72	288	\$19,309
Lee McCoy - a	4	74-71-66-69	280		Chez Reavie	22t	69-75-73-68	285	\$52,959	Gary Woodland	42t	73-72-71-72	288	\$19,309
Graham DeLaet	5t	72-66-68-75	281	\$268,400	Sam Saunders	22t	74-71-68-72	285	\$52,959	Whee Kim	53t	72-71-72-74	289	\$14,396
Charles Howell III	5t	67-72-70-72	281	\$268,400	Daniel Summerhay	/s 22t	71-73-69-72	285	\$52,959	Hunter Mahan	53t	73-72-71-73	289	\$14,396
Scott Brown	7t	70-69-72-71	282	\$197,487	Danny Willett	22t	70-72-71-72	285	\$52,959	Kyle Stanley	53t	73-69-77-70	289	\$14,396
Louis Oosthuizen	7t	72-70-70-70	282	\$197,487	Greg Yates	22t	69-73-72-71	285	\$52,959	Ken Duke	56t	67-73-76-74	290	\$13,725
Patrick Reed	7t	71-70-68-73	282	\$197,487	Padraig Harringtor	n 33t	74-71-71-70	286	\$35,303	Russell Knox	56t	75-69-70-76	290	\$13,725
Steve Stricker	7t	71-66-72-73	282	\$197,487	Hiroshi Iwata	33t	71-74-71-70	286	\$35,303	Carlos Ortiz	56t	74-69-77-70	290	\$13,725
Daniel Berger	11t	70-68-73-72	283	\$130,714	Jerry Kelly	33t	70-69-73-74	286	\$35,303	Shawn Stefani	56t	73-72-68-77	290	\$13,725
Retief Goosen	11t	70-69-72-72	283	\$130,714	Patton Kizzire	33t	71-73-70-72	286	\$35,303	Hudson Swafford	56t	73-71-77-69	290	\$13,725
Matt Kuchar	11t	71-70-74-68	283	\$130,714	Tyler Aldridge	37t	70-72-72-73	287	\$28,731	Mark Wilson	56t	74-69-76-71	290	\$13,725
George McNeill	11t	74-66-73-70	283	\$130,714	Branden Grace	37t	72-72-70-73	287	\$28,731	K.J. Choi	62t	74-67-72-78	291	\$13,237
Jason Gore	11t	72-72-67-72	283	\$130,714	Jamie Lovemark	37t	70-71-72-74	287	\$28,731	Justin Hicks	62t	72-72-70-77	291	\$13,237
Charley Hoffman	11t	69-72-67-75	283	\$130,714	Will MacKenzie	37t	70-67-74-76	287	\$28,731	Mark Hubbard	64t	71-73-75-73	292	\$12,932
Henrik Stenson	11t	71-70-70-72	283	\$130,714	Steve Wheatcroft	37t	73-68-74-72	287	\$28,731	Kyle Reifers	64t	71-73-73-75	292	\$12,932
Justin Leonard	18t	72-72-71-69	284	\$88,450	Blayne Barber	42t	71-72-75-70	288	\$19,309	Vijay Singh	64t	75-70-71-76	292	\$12,932
Jordan Spieth	18t	76-68-67-73	284	\$88,450	Matt Every	42t	70-74-74-70	288	\$19,309	Kevin Chappell	67t	72-72-78-71	293	\$12,627
Brett Stegmaier	18t	71-72-73-68	284	\$88,450	Chris Kirk	42t	72-72-75-69	288	\$19,309	Ian Poulter	67t	72-71-75-75	293	\$12,627
Justin Thomas	18t	72-67-72-73	284	\$88,450	Thomas Aiken	42t	75-69-71-73	288	\$19,309	Chesson Hadley	69t	68-76-77-73	294	\$12,383
Jonas Blixt	22t	70-73-74-68	285	\$52,959	Seung-Yul Noh	42t	71-71-75-71	288	\$19,309	Brandon Hagy	69t	70-73-71-80	294	\$12,383
Luke Donald	22t	75-69-71-70	285	\$52,959	Ryan Palmer	42t	71-74-71-72	288	\$19,309	Danny Lee	WD	70-72-70-		
Jason Dufner	22t	72-71-72-70	285	\$52.959	Rory Sabbatini	42t	73-71-73-71	288	\$19.309					

2015 VALSPAR CHAMPIONSHIP presented by BB&T

March 9-15, 2015 Purse: \$5,900,000

CUT: 71 players at 1-over par from a field of 143 professionals and one amateur.

WEATHER: Thursday: Partly cloudy, with a high of 85. Winds SW 10-15 mph. Friday: Partly cloudy with a high of 86. Winds SW 10-15 mph. Saturday: Partly cloudy, with a high of 83. Winds SSW 10-15 mph, 10-15 mph, with gusts to 25 mph.

Sunday: Partly cloudy, with a high of 85. Winds WNW 10 mph.

SPIETH'S WORLD-CLASS SHORT GAME CLINCHES VICTORY

Jordan Spieth capped off an afternoon of back-nine charges, clutch putts and unseemly par saves by making a 30-foot birdie putt on the third extra hole of a playoff at Innisbrook Resort's Copperhead Course to beat Patrick Reed and Sean O'Hair. "A crazy back nine," said Spieth, who won for the second time in his PGA TOUR career and fourth time worldwide to reach a career- high No. 6 in the world.

The 21-year-old Spieth was three shots behind with six holes to play when he made two birdies to catch a faltering Ryan Moore, and then saved par on his final three holes for a 2-under 69 to join the playoff. And these par saves were not what anyone would call routine. With his right foot in the bunker and his left foot on grass well above the ball in the sand, he blasted out to 3 feet on the 16th. From deep rough on a hill, he hit a flop shot to a short pin to 6 feet to stay tied for the lead. And he holed a 12-foot par putt on the 18th that fell in the left side of the cup.



Winner: Jordan Spieth FedExCup Points: 500 \$1.062.000 70-67-68-69 274 (-10)

Reed was just as impressive with his short game to keep his hopes alive in the eighth and perhaps most compelling playoff on the PGA TOUR this season. He buried a 30-foot birdie putt on the 18th hole for a bogey-free 66, pumping his fist as if he were still in Gleneagles at the Ryder Cup. On the 18th hole in a playoff, he was buried in the lip of a bunker, blasted out to just under 10 feet and made par to stay in the game after Spieth missed from 10 feet. On the next playoff hole, the tough 16th, Reed had no chance well behind the green in grass so deep he could barely see his ball. That came out perfectly for another par. Reed, who went the final 29 holes without a bogey on the Copperhead Course, never had a chance to try for a third par save when Spieth hit the winner.

Not to be overlooked was O'Hair, who has had to earn his full PGA TOUR card the last two years in the Web.com Tour Finals. He poured in a pair of big birdies on the back nine, including a 30-footer on the 16th, and made a tough par save on the 18th in regulation. O'Hair had a 12- foot birdie putt for the win on the second extra hole, and the putt caught the right side of the cup.

Spieth earned a small measure of redemption against Reed, a friend and Ryder Cup partner. Reed beat him in a playoff at the Wyndham Championship in 2013 for the first of Reed's four PGA TOUR wins.

PLAYER F	FINISH	SCORES	TOTAL	MONEY	PLAYER	FINISH	SCORES	TOTAL	MONEY	PLAYER	FINISH	SCORES	TOTAL	MONEY
Jordan Spieth	1	70-67-68-69	274	\$1,062,000	Jason Dufner	24t	70-71-71-70	282	\$44,643	Freddie Jacobson	47t	72-71-74-69	286	\$15,359
Sean O'Hair	2t	66-72-69-67	274	\$519,200	Lucas Glover	24t	69-69-72-72	282	\$44,643	Kenny Perry	47t	69-72-71-74	286	\$15,359
Patrick Reed	2t	72-68-68-66	274	\$519,200	Ian Poulter	24t	68-70-75-69	282	\$44,643	D.A. Points	47t	73-69-74-70	286	\$15,359
Henrik Stenson	4	67-70-71-67	275	\$283,200	Andres Romero	24t	74-69-71-68	282	\$44,643	Michael Putnam	47t	70-69-74-73	286	\$15,359
Ryan Moore	5	69-68-67-72	276	\$236,000	Sam Saunders	24t	70-72-69-71	282	\$44,643	Ricky Barnes	53t	66-72-74-75	287	\$13,468
Troy Merritt	6	72-69-71-66	278	\$212,400	Nick Taylor	24t	70-70-70-72	282	\$44,643	Alex Cejka	53t	67-73-73-74	287	\$13,468
Luke Guthrie	7t	68-73-70-68	279	\$183,883	Brendon Todd	24t	70-70-73-69	282	\$44,643	Luke Donald	53t	72-68-73-74	287	\$13,468
Jason Kokrak	7t	68-73-70-68	279	\$183,883	Mark Wilson	24t	70-73-72-67	282	\$44,643	David Hearn	53t	70-73-71-73	287	\$13,468
Danny Lee	7t	72-69-71-67	279	\$183,883	Brendon de Jonge	33t	67-69-75-72	283	\$30,511	Carl Pettersson	53t	71-72-75-69	287	\$13,468
Brian Davis	10t	65-76-70-69	280	\$126,428	John Huh	33t	71-70-72-70	283	\$30,511	Brandt Snedeker	53t	70-73-71-73	287	\$13,468
Harris English	10t	69-72-74-65	280	\$126,428	Russell Knox	33t	69-71-70-73	283	\$30,511	Nick Watney	53t	72-69-71-75	287	\$13,468
Charles Howell III	10t	70-70-72-68	280	\$126,428	Matt Kuchar	33t	70-70-68-75	283	\$30,511	Stewart Cink	60t	69-73-75-71	288	\$12,862
Kevin Na	10t	71-70-73-66	280	\$126,428	Martin Laird	33t	69-72-74-68	283	\$30,511	Kevin Kisner	60t	71-72-73-72	288	\$12,862
Vijay Singh	10t	69-70-70-71	280	\$126,428	S.J. Park	33t	71-71-72-69	283	\$30,511	Spencer Levin	60t	71-71-73-73	288	\$12,862
Daniel Summerhays	10t	70-72-67-71	280	\$126,428	Will Wilcox	33t	68-73-72-70	283	\$30,511	Ken Duke	63t	73-67-75-74	289	\$12,449
Justin Thomas	10t	67-72-73-68	280	\$126,428	Jon Curran	40t	72-71-72-69	284	\$23,600	Scott Langley	63t	71-72-75-71	289	\$12,449
Jason Bohn	17t	70-69-72-70	281	\$77,205	Jim Furyk	40t	69-73-71-71	284	\$23,600	Jeff Overton	63t	69-74-75-71	289	\$12,449
Derek Ernst	17t	67-70-69-75	281	\$77,205	Francesco Molinari	40t	70-72-70-72	284	\$23,600	John Peterson	63t	68-73-73-75	289	\$12,449
Bobby Hurley III	17t	69-71-70-71	281	\$77,205	Kevin Streelman	40t	68-69-74-73	284	\$23,600	Sang Moon Bae	67	71-72-76-71	290	\$12,154
Shawn Stefani	17t	68-72-71-70	281	\$77,205	Rafael Cabrera Bello	44t	74-69-70-72	285	\$19,470	Carlos Ortiz	68	69-73-76-73	291	\$12,036
Nicholas Thompsor	n 17t	67-74-73-67	281	\$77,205	Chesson Hadley	44t	73-69-70-73	285	\$19,470	Andres Gonzales	69t	70-73-77-73	293	\$11,859
Cameron Tringale	17t	71-69-73-68	281	\$77,205	Will MacKenzie	44t	69-72-73-71	285	\$19,470	Retief Goosen	69t	73-70-79-71	293	\$11,859
Lee Westwood	17t	71-70-71-69	281	\$77,205	Greg Chalmers	47t	69-72-73-72	286	\$15,359	Adam Hadwin	71	68-75-75-76	294	\$11,682
Chad Campbell	24t	70-72-69-71	282	\$44,643	Robert Garrigus	47t	71-71-76-68	286	\$15,359					



2014 VALSPAR CHAMPIONSHIP presented by BB&T

March 10-16, 2014 Purse: \$5,700,000

CUT: 84 players at 3-over 145 from a field of 144 professionals. 76 players made the 54-hole cut at 5-over 218.

WEATHER: Thursday: Mostly sunny, with a high of 66. Winds N 10-20 mph, with gusts to 30 mph. Friday: Mostly sunny, with a high of 73. Winds E/SE 7-15 mph. Saturday: Mostly sunny, with a high of 78 degrees. Winds SE/SW 7-15 mph. Sunday: Partly sunny, with a high of 81 degrees. Winds S/SW 10-20, with gusts to 30 mph.

SENDEN SURVIVES SNAKE PIT WITH BIRDIES AT 16 AND 17

John Senden ended a seven-year victory drought on one of his favorite courses in the 2014 Valspar Championship presented by BB&T. A final afternoon of tight competition ended with a one-shot victory for the 42-year-old Australian whose final round 70 left him at 7 under par 277, just ahead of Kevin Na.

The big shot for Senden came on the 16th hole, the toughest on the course, when he chipped in for birdie from just off the green and 70 feet from the pin. He added another birdie on the 17th, this time with a more conventional 20 foot putt, then sealed the win with par at the last. He played the difficult Snake Pit holes in 2 under for the day and 3 under on the weekend.

The victory earned Senden a trip to Augusta for his third consecutive Masters and boosted him from 123rd in the Official World Golf Ranking to 60th. He began the tournament with indifferent rounds of 71-72, before shooting the lowest round of the tournament, a bogey-free 64 on Saturday. His 70 on Sunday was good enough on a windy day that elevated scores throughout the field. Senden finished at 7-under 277, the third straight tournament on the Florida swing won with a single-digit score under par.



Winner: John Senden FedExCup Points: 500 \$1,026,000 72-71-64-70 277 (-7)

- * Although Senden had often been in the OWGR top 50 in the intervening years, his last victory was the 2006 Australian Open, shortly after his one previous PGA TOUR win at the John Deere Classic.
- * Luke Donald, winner of the Valspar in 2012, tied for fourth. He now has finished in the top six in his last four appearances in the tournament.
- * Senden had finished 2nd on the Copperhead in 2007 and '08 (although he missed the cut in '13). He now ranks 3rd on the tournament's career money list with winnings of \$1,956,899.
- * It was the second time in four years that Garrigus finished in the top four. He was part of the four-man playoff won by Donald in '12.
- * The Copperhead played tough in '14 with Senden's winning score of 7 under par the second highest in tournament history (Sean O'Hair, 4 under in 2008). The average score for the tournament of 72.43 was also the second highest (72.97 in '08).

PLAYER	FINISH	SCORES	TOTAL	MONEY	PLAYER	FINISH	SCORES	TOTAL	MONEY	PLAYER	FINISH	SCORES	TOTAL	MONEY
John Senden	1	72-71-64-70	277	\$1,026,000	Russel Knox	25t	70-73-70-72	285	\$42,587	Michael Putnam	54t	69-72-74-74	289	\$13,053
Kevin Na	2	70-68-68-72	278	\$615,600	Josh Teater	25t	73-70-70-72	285	\$42,587	Stuart Appleby	58t	71-73-74-72	290	\$12,426
Scott Langley	3	71-69-69-70	279	\$387,600	Cameron Tringale	25t	74-71-70-70	285	\$42,587	Darren Clarke	58t	71-74-73-72	290	\$12,426
Luke Donald	4t	71-72-67-70	280	\$235,600	Robert Allenby	32t	73-71-70-72	286	\$31,540	Jerry Kelly	58t	76-68-71-75	290	\$12,426
Robert Garrigus	4t	69-66-70-75	280	\$235,600	Jonathan Byrd	32t	70-73-70-73	286	\$31,540	D.H. Lee	58t	74-70-70-76	290	\$12,426
Will MacKenzie	4t	73-70-68-69	280	\$235,600	Erik Compton	32t	72-73-72-69	286	\$31,540	David Lingmerth	58t	73-72-71-74	290	\$12,426
George McNeill	7	73-71-67-70	281	\$190,950	Ben Crane	32t	70-72-71-73	286	\$31,540	Brandt Snedeker	58t	72-73-71-74	290	\$12,426
Graham DeLaet	8t	75-68-71-68	282	\$148,200	Justin Hicks	32t	72-72-70-72	286	\$31,540	Michael Thompson	58t	72-69-72-77	290	\$12,426
Matt Every	8t	68-71-72-71	282	\$148,200	John Merrick	32t	70-70-72-74	286	\$31,540	Stephen Ames	65t	72-70-72-77	291	\$11,742
David Hearn	8t	71-70-70-71	282	\$148,200	Chad Collins	38t	73-71-69-74	287	\$23,940	Jason Bohn	65t	71-74-73-73	291	\$11,742
Matteo Manassero	8t	69-70-71-72	282	\$148,200	Harris English	38t	72-69-74-72	287	\$23,940	Nicolas Colsaerts	65t	69-73-76-73	291	\$11,742
Justin Rose	8t	71-68-69-74	282	\$148,200	James Hahn	38t	69-74-70-74	287	\$23,940	Padraig Harringtor	65t	75-70-72-74	291	\$11,742
Gary Woodland	8t	72-71-70-69	282	\$148,200	Matt Kuchar	38t	73-71-69-74	287	\$23,940	Marc Leishman	65t	75-69-74-73	291	\$11,742
Sang-Moon Bae	14t	72-73-71-67	283	\$94,050	Kevin Streelman	38t	73-69-71-74	287	\$23,940	Paul Goydos	70t	75-69-73-75	292	\$11,229
Jason Dufner	14t	72-73-68-70	283	\$94,050	Y.E. Yang	38t	73-72-70-72	287	\$23,940	Davis Love III	70t	74-70-71-77	292	\$11,229
Bill Haas	14t	69-73-72-69	283	\$94,050	Woody Austin	44t	71-71-74-72	288	\$15,891	Rory Sabbatini	70t	70-72-72-78	292	\$11,229
Chesson Hadley	14t	75-70-67-71	283	\$94,050	Greg Chalmers	44t	68-72-72-76	288	\$15,891	Daniel Summerhays	5 70t	77-68-71-76	292	\$11,229
Charles Howell III	14t	71-70-74-68	283	\$94,050	K.J. Choi	44t	72-72-69-75	288	\$15,891	Sean O'Hair	74	73-71-74-78	296	\$10,944
Jason Kokrak	14t	74-68-68-73	283	\$94,050	Ben Curtis	44t	70-74-71-73	288	\$15,891	John Mallinger	75	71-73-74-80	298	\$10,830
Jim Furyk	20t	71-69-71-73	284	\$64,068	Tommy Gainey	44t	69-72-72-75	288	\$15,891	Eric Axley	77t	72-70-77	219	\$10,431
Freddie Jacobson	20t	70-71-70-73	284	\$64,068	Retief Goosen	44t	72-73-64-79	288	\$15,891	Ricky Barnes	77t	70-72-77	219	\$10,431
Carl Pettersson	20t	71-70-71-72	284	\$64,068	Peter Hanson	44t	75-70-69-74	288	\$15,891	Brian Gay	77t	75-69-75	219	\$10,431
Ted Potter Jr.	20t	73-71-67-73	284	\$64,068	Pat Perez	44t	68-71-77-72	288	\$15,891	Tim Herron	77t	73-72-74	219	\$10,431
Jordan Spieth	20t	71-70-71-72	284	\$64,068	Nicholas Thompson	n 44t	76-69-69-74	288	\$15,891	Luke Guthrie	81	70-70-80	220	\$10,146
Brian Harman	20t	71-70-73-71	285	\$42,587	Brendon Todd	44t	70-75-70-73	288	\$15,891	Tim Clark	82t	73-72-76	221	\$9,975
Charley Hoffman	25t	70-72-67-76	285	\$42,587	James Driscoll	54t	73-70-68-78	289	\$13,053	Ken Duke	82t	71-71-79	221	\$9,975
Morgan Hoffman	25t	74-69-71-71	285	\$42,587	J.B. Holmes	54t	71-74-71-73	289	\$13,053	Boo Weekley	84	74-71-77	222	\$9,804
Ryo Ishikawa	25t	73-72-72-68	285	\$42,587	Justin Leonard	54t	71-71-71-76	289	\$13,053					

2013 TAMPA BAY CHAMPIONSHIP presented by Everbank

March 11-17, 2013

Purse: \$5,500,000

CUT: 77 players at 2-over 144 from a field of 156 professionals.

WEATHER: Thursday: Sunny, with an afternoon high of 63. Winds NNW at 10-15 mph. Friday: Sunny and warmer, with an afternoon high of 75. Saturday: Sunny, with an afternoon high of 75. Winds SSW at 5-10 mph. Sunday: Sunny, with an afternoon high of 76. Winds SSW at 8-15 mph.

STREELMAN BREAKS THROUGH WITH BIRDIE-FREE WEEKEND

Kevin Streelman, a 34-year-old pro from the Chicago area, scored his first PGA TOUR victory in the 2013 event on the Copperhead with a 10-under-par 274, good for a two-shot victory over Boo Weekley.

After playing the first two rounds in even par, Streelman made 10 birdies and not a single bogey in the final two rounds. He jumped into the lead for good with a birdie on the 13th hole on Sunday and added another at the 17th, to assure he would remain ahead of Weekley who had finished a stellar 63 a few hours earlier.

"This is the culmination of a lot of hard work and a lot of time spent late into the evening, and getting up early in the morning." he said, recalling his travels on the minitours and his work at a country club. "And it's really a dream come true."

"Hopefully, we can do it again," Streelman added. "This is a lot of fun." While his second victory did not come in 2013, he did enjoy a stellar season that included three consecutive top 10s shortly thereafter, including a 2nd at the prestigious THE PLAYERS

Championship. He ended up 13th in the season-long FedExCup competition while winning more than \$3 million.

Cameron Tringale had a 66 on Sunday to finish alone in third while Justin Leonard, who started the final round tied for the lead with Streelman, tied for fourth with defending champion Luke Donald (69) and Greg Chalmers (70).

The other big winner was Jordan Spieth, the 19-year-old from Texas who holed a 50-foot chip for birdie on the 17th hole on his way to a tie for seventh. That gave him enough money to earn special temporary membership on the PGA TOUR for the rest of the year. "It's nice to get the crowd excited on 17. That was one of the coolest shots I've ever hit. That was as loud as it gets. Hair on the back of your neck stands up."

The 34-year-old Streelman had the 14th consecutive win by an American in official PGA TOUR events, dating to Tommy Gainey at Sea Island last fall. Americans have won the first 12 events of the season, their best streak since winning 13 in a row in 1989.



Winner: Kevin Streelman FedExCup Points: 500 \$990,000 73-69-65-67 274 (-10)

PLAYER	FINISH	SCORES	TOTAL	MONEY	PLAYER	FINISH	SCORES	TOTAL	MONEY	PLAYER	FINISH	SCORES	TOTAL	MONEY
Kevin Streelman	1	73-69-65-67	274	\$990,000	Scott Brown	27t	70-70-72-71	283	\$40,700	David Lingmerth	51t	74-70-70-73	287	\$13,024
Boo Weekley	2	72-70-71-63	276	\$594,000	Justin Hicks	27t	70-71-69-73	283	\$40,700	Robert Streb	51t	73-70-69-75	287	\$13,024
Cameron Tringale	3	71-70-70-66	277	\$374,000	Rory Sabbatini	27t	73-71-68-71	283	\$40,700	Peter Tomasulo	51t	69-68-75-75	287	\$13,024
Greg Chalmers	4t	71-68-69-70	278	\$227,333	Stephen Ames	30t	72-71-69-72	284	\$31,969	Aaron Baddeley	56t	72-71-72-73	288	\$12,320
Luke Donald	4t	70-72-67-69	278	\$227,333	Erik Compton	30t	75-65-72-72	284	\$31,969	Brian Davis	56t	71-69-73-75	288	\$12,320
Justin Leonard	4t	71-69-67-71	278	\$227,333	Scott Langley	30t	72-70-70-72	284	\$31,969	Robert Garrigus	56t	72-71-72-73	288	\$12,320
Harris English	7t	68-69-73-69	279	\$148,893	George McNeill	30t	72-72-70-70	284	\$31,969	Billy Horschel	56t	70-73-74-71	288	\$12,320
Jim Furyk	7t	72-69-67-71	279	\$148,893	Bryce Molder	30t	72-69-68-75	284	\$31,969	John Mallinger	56t	74-70-71-73	288	\$12,320
Sergio Garcia	7t	71-67-72-69	279	\$148,893	Ryan Palmer	30t	71-70-72-71	284	\$31,969	Stuart Appleby	61t	74-68-74-73	289	\$11,935
Ben Kohles	7t	72-67-69-71	279	\$148,893	Adam Scott	30t	70-66-76-72	284	\$31,969	Geoff Ogilvy	61t	69-72-76-72	289	\$11,935
Pat Perez	7t	71-71-70-67	279	\$148,893	Jimmy Walker	30t	73-68-70-73	284	\$31,969	Angel Cabrera	63t	74-69-75-72	290	\$11,495
Jordan Spieth	7t	72-68-69-70	279	\$148,893	Jonas Blixt	38t	75-69-72-69	285	\$23,650	Tervor Immelman	63t	70-73-75-72	290	\$11,495
Shawn Stefani	7t	65-70-74-70	279	\$148,893	Lucas Glover	38t	69-74-70-72	285	\$23,650	Troy Kelly	63t	72-70-73-75	290	\$11,495
Stewart Cink	14t	76-68-68-68	280	\$99,000	Marc Leishman	38t	70-70-75-70	285	\$23,650	Chez Reavie	63t	69-75-70-76	290	\$11,495
Brian Harman	14t	67-70-72-71	280	\$99,000	Vijay Singh	38t	69-73-72-71	285	\$23,650	Chris Stroud	63t	75-67-74-74	290	\$11,495
Matt Kuchar	14t	72-68-71-69	280	\$99,000	Charlie Wi	38t	71-72-71-71	285	\$23,650	Danial Summerhays	63t	71-73-74-72	290	\$11,495
George Coetzee	17t	71-68-68-74	281	\$79,750	Sang-Moon Bae	43t	73-70-71-72	286	\$16,747	Sean O'Hair	69	73-68-75-75	291	\$11,110
Graham DeLaet	17t	73-71-70-67	281	\$79,750	Jason Day	43t	70-72-75-69	286	\$16,747	Colt Knost	70t	71-72-74-75	292	\$10,835
Tag Ridings	17t	68-70-70-73	281	\$79,750	Brendon de Jonge	e 43t	71-73-72-70	286	\$16,747	Martin Laird	70t	73-71-73-75	292	\$10,835
Webb Simpson	17t	73-69-71-68	281	\$79,750	Tim Herron	43t	71-71-72-72	286	\$16,747	Richard H. Lee	70t	72-72-74-74	292	\$10,835
Roberto Castro	21t	69-73-68-72	282	\$55,000	Jeff Overton	43t	72-72-70-72	286	\$16,747	John Rollins	70t	76-68-71-77	292	\$10,835
K.J. Choi	21t	69-67-76-70	282	\$55,000	Brendan Steele	43t	68-75-74-69	286	\$16,747	Jesper Parnevik	74	72-72-72	293	\$10,560
James Driscoll	21t	74-66-72-70	282	\$55,000	Brian Stuard	43t	75-68-74-69	286	\$16,747	Charley Hoffman	75t	71-70-77-77	295	\$10,395
Jason Dufner	21t	71-66-74-71	282	\$55,000	Nick Watney	43t	70-72-70-74	286	\$16,747	Troy Matteson	75t	71-72-77-75	295	\$10,395
Jerry Kelly	21t	70-70-73-69	282	\$55,000	Martin Flores	51t	73-69-73-72	287	\$13,024	Josh Teater	77	74-69-77-77	297	\$10,230
Dicky Pride	21t	69-73-70-70	282	\$55,000	J.J. Henry	51t	70-74-72-71	287	\$13.024					



2012 TRANSITIONS CHAMPIONSHIP

March 12-18, 2012 Purse: \$5,500,000

CUT: 77 players at 1-under 141 from a field of 143 professionals.

WEATHER: Thursday: Mostly sunny, with an afternoon high of 81. Winds E at 5-10 mph. Friday: Mostly sunny, with afternoon highs in the lower 80s. Winds ESE at 6-10 mph. Saturday: Mostly sunny, with an afternoon high of 81. Winds ESE at 4-7 mph. Sunday: Sunny, with an afternoon high of 85. Winds ESE at 5-8 mph.

DONALD WINS FOUR-MAN PLAYOFF

Holing a six-foot birdie on the first playoff putt after his rivals had missed, Luke Donald won the 2012 tournament in a four-man playoff, and in the process regained the top spot in the Official World Golf Ranking.

It was the only playoff in tournament history, and with four participants, the most crowded on the PGA TOUR in 2012. Donald was joined in the playoff by Jim Furyk, Robert Garrigus and Sang-Moon Bae – and was the only one to miss the fairway with his drive on the 18th hole which was used in the playoff. But his 7-iron from the rough was the closest to the pin and his putt was sure.

"That shot just came out perfectly," Donald said. "You never quite know out of the rough. Sometimes it comes out soft and sometimes it comes out a little hot. That one, just when it was in the air, looked good to me."

It was his fifth win in his last 31 starts around the world, and earned a tweet from Rory McIlroy whom he unseated, "Well I enjoyed it while it lasted! Congrats @LukeDonald! Impressive performance!"

Winner: Luke Donald FedEx Cup Points: 500 \$990,000 67-68-70-66 271 (-13)

Donald's win captured a wild Sunday that saw numerous other players challenge besides the four playoff competitors.

Ernie Els, needing a win to avoid missing the Masters for the first time in nearly 20 years, got to 14-under but missed a short birdie putt at 16 and then bogeyed 17 and 18 to fall one shot back. Ken Duke was another competitor who ended up one shot back after bogeying 17.

Donald started the final round three shots out of the lead, then swiftly moved into position with four birdies in a seven-hole stretch around the turn, showing off his polished iron play on a couple of those birdies.

Garrigus birdied the last two holes for a 64 and was the first to finish at 13-under 271, which turned out to be enough for the playoff. Bae, the South Korean with the fluid swing, made a 6-foot par putt on the final hole for a 68. Furyk had a 69 and was the last one to join the four-man playoff.

PLAYER	FINISH	SCORES	TOTAL	MONEY	PLAYER	FINISH	SCORES	TOTAL	MONEY	PLAYER	FINISH	SCORES	TOTAL	MONEY
Luke Donald	1	67-68-70-66		\$990,000	Chez Reavie	20t	68-70-67-72		\$53,838	Jimmy Walker	51t	70-69-71-72	282	\$13,117
Sang-Moon Bae	2t	69-66-68-68	271	\$410,667	David Toms	20t	67-72-67-71	277	\$53,838	Nick Watney	51t	69-72-70-71	282	\$13,117
Jim Furyk	2t	66-70-66-69	271	\$410,667	Kris Blanks	29t	73-68-70-67	278	\$32,755	Brian Gay	55t	70-70-72-71	283	\$12,265
Robert Garrigus	2t	67-72-68-64	271	\$410,667	Greg Chalmers	29t	70-70-68-70	278	\$32,755	Peter Hanson	55t	70-70-75-68	283	\$12,265
Ken Duke	5t	68-67-69-68	272	\$193,187	Will Claxton	29t	64-74-68-72	278	\$32,755	Sunghoon Kang	55t	68-73-71-71	283	\$12,265
Ernie Els	5t	70-67-68-67	272	\$193,187	Justin Leonard	29t	69-70-72-67	278	\$32,755	Joe Ogilvie	55t	67-73-71-72	283	\$12,265
Jeff Overton	5t	68-69-69-66	272	\$193,187	William McGirt	29t	66-68-73-71	278	\$32,755	Greg Owen	55t	70-70-69-74	283	\$12,265
Scott Piercy	5t	69-68-73-62	272	\$193,187	Kenny Perry	29t	66-70-72-70	278	\$32,755	Pat Perez	55t	71-70-70-72	283	\$12,265
Bo Van Pelt	9	70-68-69-66	273	\$159,500	Justin Rose	29t	67-70-75-66	278	\$32,755	Andres Romero	55t	70-68-75-70	283	\$12,265
Jason Dufner	10t	66-66-71-71	274	\$132,000	Brandt Snedeker	29t	69-72-67-70	278	\$32,755	Mark Wilson	55t	71-70-70-72	283	\$12,265
Matt Kuchar	10t	73-67-69-65	274	\$132,000	Gary Woodland	29t	68-71-68-71	278	\$32,755	James Driscoll	63t	70-70-73-71	284	\$11,660
Webb Simpson	10t	68-69-69-68	274	\$132,000	Brian Davis	38t	69-71-69-70	279	\$23,100	D.A. Points	63t	69-72-73-70	284	\$11,660
Kevin Streelman	10t	68-69-69-68	274	\$132,000	Bill Lunde	38t	68-73-68-70	279	\$23,100	Vijay Singh	63t	71-70-72-71	284	\$11,660
Chris DiMarco	14t	70-67-69-69	275	\$101,750	Shaun Micheel	38t	71-69-66-73	279	\$23,100	Chris Couch	66t	67-68-73-77	285	\$11,275
Charley Hoffman	14t	69-71-67-68	275	\$101,750	Kevin Na	38t	71-68-69-71	279	\$23,100	Tom Gills	66t	72-69-71-73	285	\$11,275
Bud Cauley	16t	68-71-69-68	276	\$85,250	Kyle Reifers	38t	70-68-70-71	279	\$23,100	J.J. Henry	66t	70-71-73-71	285	\$11,275
Sergio Garcia	16t	68-68-70-70	276	\$85,250	John Senden	38t	66-70-70-73	279	\$23,100	Marc Leishman	66t	71-70-71-73	285	\$11,275
Geoff Ogilvy	16t	72-68-70-66	276	\$85,250	Jason Bohn	44t	66-71-70-73	280	\$18,700	Kevin Chappell	70t	69-69-75-73	286	\$10,890
Michael Thompson	n 16t	68-70-71-67	276	\$85,250	Jamie Lovemark	44t	70-67-69-74	280	\$18,700	Stewart Cink	70t	67-74-72-73	286	\$10,890
Jason Day	20t	69-72-67-69	277	\$53,838	Robert Allenby	46t	69-72-69-71	281	\$15,246	Troy Matteson	70t	70-69-71-76	286	\$10,890
Retief Goosen	20t	69-68-65-75	277	\$53,838	K.J. Choi	46t	71-70-73-67	281	\$15,246	Jonathan Byrd	73	72-69-76-71	288	\$10,670
Padraig Harringtor	n 20t	61-73-72-71	277	\$53,838	Zach Johnson	46t	71-68-72-70	281	\$15,246	Rory Sabbatini	74	68-72-72-77	289	\$10,560
Jerry Kelly	20t	69-68-71-69	277	\$53,838	George McNeill	46t	67-68-72-74	281	\$15,246	Michael Bradley	75	71-70-74-75	290	\$10,450
John Mallinger	20t	72-66-66-73	277	\$53,838	Cameron Tringale	46t	66-71-70-74	281	\$15,246	Jesper Parnevik	76	69-72-75-75	291	\$10,340
Bryce Molder	20t	67-71-73-66	277	\$53,838	Arjun Atwal	51t	71-70-67-74	282	\$13,117	Charlie Wi	77	70-71-73-78	292	\$10,230
Louis Oosthuizen	20t	73-68-68-68	277	\$53.838	John Dalv	51t	69-72-70-71	282	\$13.117					

2011 TRANSITIONS CHAMPIONSHIP

March 14-20, 2011 Purse: \$5,500,000

CUT: 72 players at 1-under 141 from a field of 143 professionals and one amateur.

WEATHER: Thursday: Due to fog, the start of the first round was delayed by 70 minutes, from 7:40 a.m. to 8:50 a.m. Fog gave way to sunny skies and afternoon temperatures reaching into the lower 80s. Winds NW 5-10 mph. Friday: Sunny with highs in the lower 80s. Winds WNW 8-12. Saturday: Due to fog, the start of the third round was delayed 10 minutes from 8:20 a.m. to 8:30 a.m. Under sunny skies, afternoon temperatures reached into the lower 80s, with 5-10 mph W winds. Sunday: Sunny and breezy with an afternoon high of 83 degrees. Winds ENE 10-15 mph, with gusts to 20 mph.

HOT PUTTER LEADS TO WOODLAND'S FIRST WIN

The only par of a wild back nine, courtesy of a testing 10-foot putt at the 18th hole, brought Gary Woodland his first PGA TOUR victory in the 2011 Transitions Championship. It capped a four-underpar 67 that otherwise included five birdies and three bogeys from the 10th hole on.

Woodland's win at 15 under par was only assured when Webb Simpson, playing in the next group, missed a similar par attempt a few minutes later.

Known for his prodigious length off the tee, Woodland's first triumph came courtesy of a conservative game plan and deft putting. He went 17-for-17 on putts under 20 feet in length in the final round.

CANPIEXUS.

Winner: Gary Woodland FedExCup Points: 500 \$990,000 67-68-67-67 269 (-15)

Finishing third behind Woodland and Simpson was another young pro, Scott Stallings, who received a sponsor's exemption. By year's end, the trio would all be well known for other TOUR achievements.

Each tasted victory, with Woodland teaming with Matt Kuchar for a win in the WGC World Cup, Simpson taking two tourneys and finishing second in the final FedExCup standings and Stallings winning the Greenbrier Classic.

Some of the largest galleries in tournament history enjoyed an up-and-down four-day event that featured exceptional weather, relatively low scores and a different set of leaders each day.

Paul Casey had a 64 on Thursday for the first round advantage. Chris Couch and Garrett Willis shared the midway lead at 9 under, eight shots ahead of the 1-under cut which was the lowest in tournament history. After Saturday's third round it was Justin Rose with a oneshot advantage over Simpson and Brendon de Jonge. But it was Woodland who closed for the win from two shots off the pace.

	FINISH		TOTAL	MONEY	PLAYER	FINISH	SCORES	TOTAL	MONEY	PLAYER	FINISH	SCORES	TOTAL	MONEY
Gary Woodland	1	67-68-67-67	269	\$990,000	Justin Leonard	20t	67-71-69-71	278	\$55,481	Kevin Sutherland		68-69-71-73	281	\$16,232
Webb Simpson	2	67-67-69	270	\$594,000	Matteo Manassero	20t	68-68-72-70	278	\$55,481	Dean Wilson	44t	71-70-72-68	281	\$16,232
Scott Stallings	3	66-70-66-70	272	\$374,000	John Rollins	20t	70-71-69-68	278	\$55,481	Blake Adams	51t	68-72-71-71	282	\$12,943
Brandt Snedeker	4	72-64-67-70	273	\$264,000	Ricky Barnes	28t	71-67-71-70	279	\$34,283	Jason Day	51t	70-71-65-76	282	\$12,943
Chris Couch	5t	69-64-70-71	274	\$180,125	Cameron Beckmar	n 28t	71-67-73-68	279	\$34,283	Troy Matteson	51t	70-69-69-74	282	\$12,943
Brendon de Jonge	5t	69-66-66-73	274	\$180,125	Chad Campbell	28t	69-69-70-71	279	\$34,283	Ryan Palmer	51t	72-69-67-74	282	\$12,943
Martin Laird	5t	66-70-68-70	274	\$180,125	Brian Davis	28t	70-71-68-70	279	\$34,283	Chris Riley	51t	69-72-72-69	282	\$12,943
Justin Rose	5t	70-65-65-74	274	\$180,125	Jason Dufner	28t	68-70-72-69	279	\$34,283	Vijay Singh	51t	68-70-70-74	282	\$12,943
Roland Thatcher	5t	68-67-69-70	274	\$180,125	Retief Goosen	28t	72-69-68-70	279	\$34,283	Stuart Appleby	57t	67-69-77-70	283	\$12,210
Marc Turnesa	5t	68-67-73-66	274	\$180,125	Trevor Immelman	28t	72-66-68-73	279	\$34,283	Alex Cejka	57t	73-68-67-75	283	\$12,210
Stewart Cink	11t	68-70-67-70	275	\$132,000	Geoff Ogilvy	28t	70-67-73-69	279	\$34,283	Bill Lunde	57t	71-69-72-71	283	\$12,210
Chez Reavie	11t	70-70-65-70	275	\$132,000	Bubby Watson	28t	70-69-72-68	279	\$34,283	Andres Romero	57t	69-72-69-73	283	\$12,210
Jim Furyk	13t	67-70-69-70	276	\$110,000	Woody Austin	37t	71-69-71-69	280	\$23,650	Peter Uihlein	57t	70-69-72-72	283	\$12,210
Nick Watney	13t	66-72-65-73	276	\$110,000	Steven Bowditch	37t	72-68-71-69	280	\$23,650	Mark Wilson	57t	70-66-74-73	283	\$12,210
Sergio Garcia	15t	68-66-72-71	277	\$88,000	Paul Casey	37t	64-71-71-74	280	\$23,650	Chad Collins	63t	68-71-74-71	284	\$11,770
Peter Hanson	15t	69-67-69-72	277	\$88,000	Joe Durant	37t	67-71-73-69	280	\$23,650	Tommy Gainey	63t	71-70-70-73	284	\$11,770
Rory Sabbatini	15t	67-72-67-71	277	\$88,000	Brian Gay	37t	67-73-67-73	280	\$23,650	George McNeill	63t	71-70-68-75	284	\$11,770
John Senden	15t	67-72-68-70	277	\$88,000	Charley Hoffman	37t	68-71-70-71	280	\$23,650	Kevin Stadler	66	72-69-72-72	285	\$11,550
Garrett Willis	15t	66-67-70-74	277	\$88,000	David Toms	37t	69-68-69-74	280	\$23,650	Will Claxton	67t	69-70-73-74	286	\$11,275
Jonathan Byrd	20t	70-67-67-74	278	\$55,481	Kent Jones	44t	70-71-66-74	281	\$16,232	Matt Jones	67t	69-70-71-76	286	\$11,275
Lucas Glover	20t	73-64-72-69	278	\$55,481	Marc Leishman	44t	68-73-72-68	281	\$16,232	Shaun Micheel	67t	70-71-72-73	286	\$11,275
J.J. Henry	20t	69-72-66-71	278	\$55,481	Spencer Levin	44t	70-68-72-71	281	\$16,232	Carl Pettersson	67t	69-68-73-76	286	\$11,275
Zach Johnson	20t	70-68-68-72	278	\$55,481	Ryan Moore	44t	67-69-74-71	281	\$16,232	Bobby Gates	71	72-67-71-78	288	\$11,000
Martin Kaymer	20t	68-70-71-69	278	\$55,481	Kevin Na	44t	69-72-72-68	281	\$16,232	Zack Miller	72	71-70-72-78	291	\$10,890



2010 TRANSITIONS CHAMPIONSHIP

March 15-21, 2010 Purse: \$5,400,000

CUT: 86 players at 2-over 144 from a field of 144 professionals made the 36-hole cut. 71 players at 2-over 215 made the 54-hole cut.

WEATHER: Mostly sunny Thursday, with an afternoon high of 63 degrees. NW winds at 12-15 mph. Mostly cloudy Friday, with afternoon highs in the mid-60s and W winds at 10-15 mph. Sunny and breezy Saturday, with afternoon highs in the lower 70s and NW winds at 10-15 mph. Due to the threat of inclement weather, threesomes tee off Nos. 1 and 10 Sunday. Morning showers delayed the start of the final round from 7:45 a.m. to 9 a.m. Additional thunderstorms led to the suspension of play at 11:02 a.m. Three hours and 43 minutes later, play resumed at 2:45 p.m. Highs in the lower 70s, with SE winds 10-20 mph under cloudy skies.

FURYK'S WIN SERVES AS SPRINGBOARD TO PLAYER OF YEAR HONORS

A world-class player who had inexplicably lost his winning touch, Jim Furyk closed the deal after nearly three years out of the winner's circle to win the 2010 Transitions Championship by one shot over K.J. Choi.

The victory, the 14th of his distinguished career, seemed to jump start Furyk's 2010 season as he went on to win the Heritage Classic and TOUR Championship. The three wins made him the FedExCup champion and earned him the players' vote as the PGA TOUR Player of the Year.



67-68-67-69 271 (-13)

His final round 69 was not without its moments of excitement down the stretch as he had to make a tough sand save on 17 and survive two wayward shots on 18 to take the win with a score of 13 under par 271,

"I made it difficult, there's no doubt," said Furyk, who also had to deal with a rain delay that saw the final hole played in the day's last light. "It seemed like every time K.J. got close ... I was able to bounce right back and hit some really good shots, make a bunch of birdies and get some more distance. And then as soon as I got the distance, I went back to making that same mistake again, or he played well."

Furyk started the final round with a three-shot lead, but Choi erased it with four birdies through six holes. The turning point for Furyk came at the par-3 eighth, when he rolled in a birdie and Choi missed the green and made bogey, a two-shot swing that Choi never made up.

PLAYER	FINISH	SCORES	TOTAL	MONEY	PLAYER	FINISH	SCORES	TOTAL	MONEY	PLAYER	FINISH	SCORES	TOTAL	MONEY
Jim Furyk	1	67-68-67-69	271	\$972,000	Charles Howell III	28t	72-70-70-71	283	\$30,946	Rod Pampling	55t	73-71-70-72	286	\$12,150
K.J. Choi	2	69-69-67-67	272	\$583,200	Jeff Klauk	28t	73-71-67-72	283	\$30,946	Bo Van Pelt	55t	72-71-70-73	286	\$12,150
Bubba Watson	3	70-65-70-68	273	\$367,200	Martin Laird	28t	70-70-73-70	283	\$30,946	Jason Day	61t	72-72-71-72	287	\$11,718
Nick Watney	4	73-70-65-67	275	\$259,200	Geoff Ogilvy	28t	73-71-65-74	283	\$30,946	J.B. Holmes	61t	68-74-73-72	287	\$11,718
Retief Goosen	5	67-68-70-71	276	\$216,000	Corey Pavin	28t	72-68-74-69	283	\$30,946	Ross Fisher	63t	68-70-75-75	288	\$11,340
Stephen Ames	6t	69-71-70-67	277	\$187,650	D.A. Points	28t	70-72-70-71	283	\$30,946	Steve Flesch	63t	70-72-70-76	288	\$11,340
Luke Donald	6t	71-68-67-71	277	\$187,650	Ted Purdy	28t	72-69-71-71	283	\$30,946	Brian Gay	63t	71-70-71-76	288	\$11,340
Jonathan Byrd	8t	67-70-70-71	278	\$145,800	Brett Quigley	28t	70-73-66-74	283	\$30,946	Kenny Perry	63t	71-72-68-77	288	\$11,340
Padraig Harrington	n 8t	69-65-72-72	278	\$145,800	Jeff Quinney	28t	68-70-74-71	283	\$30,946	Tim Petrovic	63t	72-72-71-73	288	\$11,340
Nick O'Hern	8t	72-68-67-71	278	\$145,800	Adam Scott	28t	73-66-74-70	283	\$30,946	Ricky Barnes	68t	70-72-71-76	289	\$10,962
Carl Pettersson	8t	67-68-70-73	278	\$145,800	John Senden	28t	69-72-66-76	283	\$30,946	Scott McCarron	68t	71-72-72-74	289	\$10,962
Steve Stricker	8t	70-66-71-71	278	\$145,800	Kris Blanks	41t	72-70-73-69	284	\$19,980	Josh Teater	70	70-71-73-81	295	\$10,800
Jerry Kelly	13t	70-70-68-71	279	\$104,400	David Duval	41t	72-69-69-74	284	\$19,980	Roland Thatcher	71	70-71-73-81	295	\$10,692
Justin Rose	13t	73-68-67-71	279	\$104,400	Sergio Garcia	41t	73-71-71-69	284	\$19,980	Yuta Ikeda	72t	74-69-73	216	\$10,422
Webb Simpson	13t	73-69-65-72	279	\$104,400	Bob Heintz	41t	73-67-70-74	284	\$19,980	Steve Lowery	72t	70-72-74	216	\$10,422
Greg Chalmers	16t	72-71-67-70	280	\$83,700	Nicholas Thompso	n 41t	70-68-76-70	284	\$19,980	Kevin Na	72t	72-70-74	216	\$10,422
Bill Haas	16t	70-71-71-68	280	\$83,700	Daneil Chopra	46t	72-69-71-73	285	\$14,040	Garrett Willis	72t	65-77-74	216	\$10,422
Jeff Maggert	16t	67-69-70-74	280	\$83,700	Brian Davis	46t	71-73-71-70	285	\$14,040	J.J. Henry	76t	72-72-73	217	\$9,900
Jimmy Walker	16t	70-71-68-71	280	\$83,700	Brendon de Jonge	46t	72-72-71-70	285	\$14,040	John Huston	76t	75-68-74	217	\$9,900
Jason Bohn	20t	75-69-68-69	281	\$60,696	Rickie Fowler	46t	67-71-70-77	285	\$14,040	Will MacKenzie	76t	73-69-75	217	\$9,900
Justin Leonard	20t	71-68-72-70	281	\$60,696	Nathan Green	46t	73-71-70-71	285	\$14,040	Greg Owen	76t	73-70-74	217	\$9,900
James Nitties	20t	71-73-68-69	281	\$60,696	Derek Lamely	46t	73-68-72-72	285	\$14,040	Ryan Moore	80t	71-73-74	218	\$9,666
David Toms	20t	74-63-73-71	281	\$60,696	Brandt Snedeker	46t	69-69-73-74	285	\$14,040	John Rollins	80t	73-71-74	218	\$9,666
Charlie Wi	20t	70-72-70-69	281	\$60,696	Kevin Sutherland	46t	73-71-70-71	285	\$14,040	Aaron Baddeley	82t	72-71-76	219	\$9,396
Steve Elkinton	25t	68-68-76-70		\$44,100	Tim Wilkinson	46t	73-68-73-71	285	\$14,040	Bob Estes	82t	72-71-76	219	\$9,396
Lucas Glover	25t	69-75-69-69		\$44,100	Alex Cejka	55t	69-69-74-74	286	\$12,150	Trevor Immelman	82t	70-74-75	219	\$9,396
Spencer Levin	25t	69-70-72-71	282	\$44,100	John Daly	55t	70-71-72-73	286	\$12,150	Zach Johnson	85t	73-70-77	220	\$9,126
Chris DiMarco	28t	71-71-68-73	283	\$30,946	Fred Funk	55t	70-73-72-71	286	\$12,150	Andres Romero	85t	74-69-77	220	\$9,126
Jason Dufner	28t	70-74-70-69	283	\$30,946	Mathew Goggin	55t	70-69-72-75	286	\$12,150					

2009 TRANSITIONS CHAMPIONSHIP

March 16-22, 2009 Purse: \$5,300,000

CUT: 74 players at 1-over 143 from a field of 144 professionals.

WEATHER: Thursday: Sunny with highs in the mid-80s. Winds N-NW 10-15. Friday: Mostly sunny with afternoon highs in the mid-80s. Winds N-NW 10-15 mph. Saturday: Mostly sunny with highs in the upper 70s. Winds N-NW 8-15 mph. Sunday: Mostly sunny with highs in the low 80s. N-NW winds at 10-15 mph.

GOOSEN TRIUMPHS FOR SECOND TIME

Retief Goosen shot a one-under-par 70 in the final round to win the first Transitions Championship by one shot with a score of 276. Along with his triumph in 2003, he joined K.J. Choi (2002 & 2006) as the only two-time winners on the Copperhead. It was the seventh PGA TOUR win of his career with the U.S. Open (2001 & '04) as the only other event he has won twice.

Goosen entered the final round one shot behind 49-year-old Tom Lehman, but Lehman made three bogeys on the front nine and fell to a tie for eighth with his total of 280.

Charlie Wi took the lead with a birdie at the 11th hole, but made three bogeys thereafter as Goosen, playing in the final group, took command of the tournament with an eagle at the 11th.

His lead fell to one ahead of Brett Quigley and Charles Howell III with a bogey at 16, but he made two clutch pars to finish out the victory.

2009 FINAL LEADERBOARD

1	Retief Goosen	69-68-69-70	276	-8	\$972,000
2t	Charles Howell III	71-66-71-69	277	-7	\$475,200
2t	Brett Quigley	73-68-68-68	277	-7	\$475,200
4t	Mathew Goggin	67-74-70-67	278	-6	\$223,200
4t	Steve Stricker	69-67-73-69	278	-6	\$223,200
4t	Charlie Wi	68-73-68-69	278	-6	\$223,200
7	Steve Flesch	71-67-72-69	279	-5	\$180,900
8t	Stuart Appleby	70-67-71-72	280	-4	\$151,200
8t	Tom Lehman	68-69-68-75	280	-4	\$151,200
8t	Kevin Na	70-72-71-67	280	-4	\$151,200
8t	Bo Van Pelt	71-72-71-66	280	-4	\$151,200

Winner: Retief Goosen FedExCup Points: 500

69-68-69-70 276 (-8)

ORDER OF FINISH

PLAYER	FINISH	SCORES	TOTAL	MONEY	PLAYER	FINISH	SCORES	TOTAL	MONEY	PLAYER	FINISH	SCORES	TOTAL	MONEY
Retief Goosen	1	69-68-69-70	276	\$972,000	Jeff Overton	19t	69-70-73-71	283	\$58,725	Michael Letzig	46t	69-73-74-72	288	\$14,688
Charles Howell III	2t	71-66-71-69	277	\$475,200	Kevin Sutherland	19t	69-71-75-68	283	\$58,725	David Mathis	46t	71-72-71-74	288	\$14,688
Brett Quigley	2t	73-68-68-68	277	\$475,200	Bill Lunde	27t	70-71-73-70	284	\$37,530	Cameron Beckmar	52t	69-72-74-74	289	\$12,466
Mathew Goggin	4t	67-74-70-67	278	\$223,200	John Mallinger	27t	69-73-71-71	284	\$37,530	Matt Bettencourt	52t	70-73-72-74	289	\$12,466
Steve Stricker	4t	69-67-73-69	278	\$223,200	Rocco Mediate	27t	72-71-74-67	284	\$37,530	Jim Furyk	52t	65-78-72-74	289	\$12,466
Charlie Wi	4t	68-73-68-69	278	\$223,200	D.A. Points	27t	73-69-70-72	284	\$37,530	John Hutson	52t	70-73-69-77	289	\$12,466
Steve Flesch	7	71-67-72-69	279	\$180,900	Aron Price	27t	74-69-72-69	284	\$37,530	Spencer Levin	52t	70-73-77-69	289	\$12,466
Stuart Appleby	8t	70-67-71-72	280	\$151,200	Kirk Triplett	27t	73-70-72-69	284	\$37,530	Alvaro Quiros	52t	70-72-75-72	289	\$12,466
Tom Lehman	8t	68-69-68-75	280	\$151,200	Woody Austin	33t	69-73-69-74	285	\$29,160	Boo Weekley	52t	71-72-70-76	289	\$12,466
Kevin Na	8t	70-72-71-67	280	\$151,200	Richard S. Johnson	1 33t	69-72-72-72	285	\$29,160	Eric Axley	59t	71-71-72-76	290	\$11,826
Bo Van Pelt	8t	71-72-71-66	280	\$151,200	Jeff Klauk	33t	71-70-71-73	285	\$29,160	Chris Couch	59t	70-73-72-75	290	\$11,826
Rich Beem	12t	71-67-71-72	281	\$105,840	Heath Slocum	33t	71-69-70-75	285	\$29,160	Stever Elkington	59t	69-74-72-75	290	\$11,826
Jonathan Byrd	12t	67-70-71-73	281	\$105,840	David Toms	33t	68-73-68-76	285	\$29,160	Tim Herron	59t	70-70-72-78	290	\$11,826
Matt Kuchar	12t	72-68-69-72	281	\$105,840	Ken Duke	33t	71-70-74-71	286	\$23,760	Tommy Armour III	63t	73-69-76-73	291	\$11,340
Nick Watney	12t	69-67-74-71	281	\$105,840	Billy Mayfair	38t	72-70-73-71	286	\$23,760	Ben Crane	63t	68-74-73-76	291	\$11,340
Mark Wilson	12t	68-71-74-68	281	\$105,840	Nick O'Hern	38t	69-73-71-73	286	\$23,760	Jonathan Kaye	63t	73-68-72-78	291	\$11,340
Jason Dufner	17t	71-71-70-70	282	\$83,700	D.J. Trahan	38t	68-72-72-74	286	\$23,760	Scott McCarron	63t	69-69-77-76	291	\$11,340
Kenny Perry	17t	67-74-71-70	282	\$83,700	Joe Durant	42t	73-67-69-78	287	\$19,440	Rory Sabbatini	63t	71-72-76-72	291	\$11,340
Stephen Ames	19t	66-74-72-71	283	\$58,725	Steve Lowery	42t	70-70-73-74	287	\$19,440	Brad Adamonis	68t	71-71-77-73	292	\$10,908
Briny Baird	19t	70-71-71-71	283	\$58,725	Joe Ogilvie	42t	71-66-73-77	287	\$19,440	Jason Bohn	68t	74-68-76-74	292	\$10,908
Charley Hoffman	19t	74-68-69-72	283	\$58,725	Tom Pernice Jr.	42t	70-72-71-74	287	\$19,440	Bart Bryant	68t	72-70-74-76	292	\$10,908
Trevor Immelman	19t	68-70-70-75	283	\$58,725	Brendon de Jonge	46t	68-75-72-73	288	\$14,688	Ryo Ishikawa	71	69-73-75-76	293	\$10,692
Troy Matteson	19t	69-68-72-74	283	\$58,725	Brian Gay	46t	71-69-78-70	288	\$14,688	Will Mackenzie	72	70-71-75-78	294	\$10,584
Ryan Moore	19t	70-72-71-70	283	\$58,725	J.J. Henry	46t	69-68-76-75	288	\$14,688	Nathan Green	73	68-74-83-79	304	\$10,476

72-71-73-72 288

Rvuii Imada

\$14.688



2008 PODS CHAMPIONSHIP

March 6-9, 2008 Purse: \$5,300,000

CUT: 79 players at 3-over 145 from a field of 144 professionals. 71 players at 7-over 220 made the 54-hole cut.

WEATHER: Thursday: Play suspended due to a dangerous situation at 2:10 p.m. and resumed at 4:40 p.m. Play suspended for the day at 6:20 p.m. with 72 players yet to complete their round. Friday: First round resumed at 7:30 a.m. with the second round beginning at 8:45 a.m. Play called for the day at 4:38 p.m. due to a dangerous situation. High of 79. Saturday: Second round resumed at 7:30 a.m., with the third roundbeginning at noon. Sunday: Third round resumed at 9:30 a.m., with the final round beginning at 11:09 a.m. Sunny. High of 67.

O'HAIR WINS IN WIND

Overcoming windy weather that drove scores to their highest level ever on the Copperhead, Sean O'Hair claimed a two-shot victory over a pack of six golfers with a score of 4-under, the highest ever to win the tournament.

O'Hair's final round 69 enabled him to make up five shots on third-round leader Stewart Cink who had a two-shot lead through 54 holes (three ahead of O'Hair).

It was the second PGA TOUR victory for the 25-year-old O'Hair, who also became the youngest winner in tournament history. NOTEWORTHY: Sean O'Hair became the youngest player to win the PODS Championship with a 4-under-par 280 winning score, representing the highest winning score in tournament history and the highest on the PGA TOUR since Angel Cabrera won the 2007 U.S. Open (5-over).

2008 FINAL LEADERBOARD

1	Sean O'Hair	69-71-71-69	280	-4	\$954,000
2t	Stewart Cink	66-73-69-74	282	-2	\$294,592
2t	Ryuji Imada	72-70-72-68	282	-2	\$294,592
2t	Troy Matteson	70-72-71-69	282	-2	\$294,592
2t	Billy Mayfair	68-71-71-72	282	-2	\$294,592
2t	George McNeill	70-72-71-69	282	-2	\$294,592
2t	John Senden	67-74-74-67	282	-2	\$294,592
8t	Rod Pampling	70-71-73-69	283	-1	\$159,000
8t	Brandt Snedeker	69-68-73-73	283	-1	\$159,000
10t	Stuart Appleby	66-73-74-71	284	Ε	\$127,200
10t	Lee Janzen	65-74-75-70	284	Ε	\$127,200



Winner: Sean O'Hair FedExCup Points: 4,500 \$954.000 69-71-71-69 280 (-4)

ORDER OF FINISH

PLAYER	FINISH	SCORES	TOTAL	MONEY	PLAYER	FINISH	SCORES	TOTAL	MONEY	PLAYER I	FINISH	SCORES	TOTAL	MONEY
Sean O'Hair	1	69-71-71-69	280	\$954,000	Charlie Wi	23t	69-73-74-70	286	\$44,671	Lucas Glover	52t	71-72-74-74	291	\$12,235
Ryuji Imada	2t	72-70-72-68	282	\$294,591	Nick Watney	23t	68-74-77-67	286	\$44,671	Nicholas Thompson	n 52t	67-75-74-75	291	\$12,235
Troy Matteson	2t	70-72-71-69	282	\$294,591	Nathan Green	30t	67-77-71-72	287	\$32,197	D.J. Trahan	52t	68-74-74-75	291	\$12,235
George McNeillz	2t	70-72-71-69	282	\$294,591	Bill Haas	30t	70-73-72-72	287	\$32,197	Stephen Ames	52t	71-74-73-73	291	\$12,235
John Senden	2t	67-74-74-67	282	\$294,591	Jerry Kelly	30t	67-75-74-71	287	\$32,197	Matt Jones	59t	72-72-73-75	292	\$11,713
Stewart Cink	2t	66-73-69-74	282	\$294,591	Michael Letzig	30t	69-71-75-72	287	\$32,197	Peter Lonard	59t	69-75-73-75	292	\$11,713
Billy Mayfair	2t	68-71-71-72	282	\$294,591	Kenny Perry	30t	66-75-75-71	287	\$32,197	Billy Andrade	61t	69-74-74-76	293	\$11,395
Rod Pampling	8t	70-71-73-69	283	\$159,000	Heath Slocum	30t	69-71-76-71	287	\$32,197	Olin Browne	61t	70-73-75-75	293	\$11,395
Brandt Snedeker	8t	69-68-73-73	283	\$159,000	Shane Bertsch	36t	71-74-73-70	288	\$24,424	James Driscoll	61t	71-74-73-75	293	\$11,395
Stuart Appleby	10t	66-73-74-71	284	\$127,200	Daniel Chopra	36t	70-72-74-72	288	\$24,424	Nick Flanagan	61t	70-75-74-74	293	\$11,395
Lee Janzen	10t	65-74-75-70	284	\$127,200	Shigeki Maruyama	36t	69-71-74-74	288	\$24,424	Charles Howell III	65t	71-74-75-74	294	\$11,077
Geoff Ogilvy	10t	69-72-69-74	284	\$127,200	Tim Petrovic	36t	72-68-74-74	288	\$24,424	Trevor Immelman	65t	72-73-75-74	294	\$11,077
Tom Pernice, Jr	10t	67-73-71-73	284	\$127,200	Jonathan Byrd	36t	67-76-70-75	288	\$24,424	Ken Duke	67t	70-75-75-75	295	\$10,865
Robert Allenby	14t	70-73-73-69	285	\$79,617	Chez Reavie	36t	70-73-76-69	288	\$24,424	Tag Ridings	67t	70-70-75-80	295	\$10,865
Bart Bryant	14t	65-74-73-73	285	\$79,617	Paul Casey	42t	67-72-75-75	289	\$18,550	Frank Lickliter II	69t	68-73-75-80	296	\$10,653
Mathew Goggin	14t	72-72-71-70	285	\$79,617	Fred Couples	42t	69-74-73-73	289	\$18,550	Jeff Overton	69t	68-73-79-76	296	\$10,653
Steve Marino	14t	70-74-71-70	285	\$79,617	Ben Crane	42t	71-73-73-72	289	\$18,550	Derek Lamely	71	70-74-73-82	299	\$10,494
Corey Pavin	14t	75-70-69-71	285	\$79,617	Steve Flesch	42t	72-73-72-72	289	\$18,550	Cameron Beckman	72t	71-74-76	221	\$10,335
Justin Rose	14t	70-74-71-70	285	\$79,617	Robert Garrigus	42t	70-74-75-70	289	\$18,550	Paul Goydos	72t	71-74-76	221	\$10,335
Kevin Sutherland	14t	74-68-70-73	285	\$79,617	Chad Campbell	47t	71-72-73-74	290	\$14,013	Tim Herron	74t	74-71-77	222	\$10,123
Mark Calcavecchi	a 14t	69-70-73-73	285	\$79,617	Alex Cejka	47t	69-72-73-76	290	\$14,013	Jesper Parnevik	74t	73-72-77	222	\$10,123
Steve Stricker	14t	70-74-75-66	285	\$79,617	Todd Hamilton	47t	70-74-76-70	290	\$14,013	Charles Warren	76	71-71-81	223	\$9,964
Ryan Armour	23t	69-73-72-72	286	\$44,671	Patrick Sheehan	47t	69-73-74-74	290	\$14,013	Ted Purdy	77	69-76-79	224	\$9,858
Rich Beem	23t	69-74-71-72	286	\$44,671	Mark Wilson	47t	72-73-73-72	290	\$14,013	Jason Gore	78	69-75-81	225	\$9,752
Jeff Maggert	23t	66-72-77-71	286	\$44,671	Steve Elkington	52t	73-68-73-77	291	\$12,235	Kevin Streelman	79	70-74-84	228	\$9,646
Hunter Mahan	23t	72-70-73-71	286	\$44,671	Bob Estes	52t	71-73-74-73	291	\$12,235					
Carl Pettersson	23t	67-75-74-70	286	\$44,671	Robert Gamez	52t	75-69-74-73	291	\$12,235					

2007 PODS CHAMPIONSHIP

March 8-11, 2007 Purse: \$5,300,000

CUT: 77 players at 2-over-par 144 from a field of 144 professionals.

WEATHER: Thursday: Mostly sunny with ENE winds 5-10 mph becoming W-NW during the early afternoon. High of 75. Friday: Partly to mostly sunny skies with E-NE winds 5-10 mph become W-NW during the afternoon. High of 81. Saturday: Patchy morning fog becoming partly to mostly sunny. Winds E-NE 5-10 mph becoming W-NW during the afternoon. High of 79. Sunday: Mostly sunny skies. Winds E-NE 5-10 mph becoming W-NW during the afternoon. High of 82.

CALCAVECCHIA SURVIVES 72ND HOLE TO WIN

Veteran pro Mark Calcavecchia survived a 72nd hole bogey to win the 2007 PODS Championship by one shot over Heath Slocum and John Senden. The victory was the 13th of his career and pushed him to more than \$20 million in career earnings.

Calcavecchia overcame an opening round 75 to win the tournament, with his big move coming on Saturday when he tied the Copperhead Course record with a sizzling 9-under-par 62.

On Sunday, Calcavecchia played steady golf after a birdie on the second hole. At one point his lead expanded to three shots, but it was down to just one over playing partner Slocum as they played the final hole. Calc missed a seven-foot par putt to give Slocum a chance to force a tie with a par, but Heath's four-foot attempt slid by the hole and Calcavecchia was the winner. NOTEWORTHY: Mark Calcavecchia's openinground 75 was the highest start by a tournament winner since Jeff Sluman's 75 in the first round of the 1995 Tucson Chrysler Classic.

With of the state of the state

Winner: Mark Calcavecchia FedExCup Points: 4,500 \$954,000 75-67-62-70 274 (-10)

2007 FINAL LEADERBOARD

1	Mark Calcavecchia	75-67-62-70	274	-10	\$954,000
2t	John Senden	69-71-69-66	275	-9	\$466,400
2t	Heath Slocum	68-69-67-71	275	-9	\$466,400
4t	Brian Gay	69-72-66-69	276	-8	\$233,200
4t	Lucas Glover	72-68-67-69	276	-8	\$233,200
6t	K.J. Choi	69-69-67-72	277	-7	\$184,175
6t	Charles Howell III	70-74-68-65	277	-7	\$184,175
8t	Jonathan Byrd	69-69-72-68	278	-6	\$148,400
8t	J.B. Holmes	72-68-69-69	278	-6	\$148,400
8t	Stephen Leaney	69-67-72-70	278	-6	\$148,400
8t	Ryan Moore	69-71-68-70	278	-6	\$148,400

PLAYER	FINISH	SCORES	TOTAL	MONEY	PLAYER	FINISH	SCORES	TOTAL	MONEY	PLAYER	FINISH	SCORES	TOTAL	MONEY
Mark Calcavecch	ia 1	75-67-62-70	274	\$954,0000	Dean Wilson	19t	72-70-68-71	281	\$57,637	Jesper Parnevik	48t	68-75-71-72	286	\$13,051
John Senden	2t	69-71-69-66	275	\$466,400	Daniel Chopra	27t	67-71-73-71	282	\$36,040	Brandt Snedeker	48t	69-75-68-74	286	\$13,051
Heath Slocum	2t	68-69-67-71	275	\$466,400	Jeff Gove	27t	70-70-71-71	282	\$36,040	Vaughn Taylor	48t	70-68-71-77	286	\$13,051
Brian Gay	4t	69-72-66-69	276	\$233,200	Paul Goydos	27t	71-69-69-73	282	\$36,040	Nick Watney	48t	71-71-70-74	286	\$13,051
Lucas Glover	4t	72-68-67-69	276	\$233,200	Charley Hoffman	27t	72-69-67-74	282	\$36,040	David Branshaw	56t	71-73-72-71	287	\$11,978
K.J. Choi	6t	69-69-67-72	277	\$184,175	Peter Lonard	27t	71-72-71-68	282	\$36,040	J.J. Henry	56t	72-68-75-72	287	\$11,978
Charles Howell II	l 6t	70-74-68-65	277	\$184,175	Will MacKenzie	27t	71-72-70-69	282	\$36,040	Johnson Wagner	56t	72-70-69-76	287	\$11,978
Jonathan Byrd	8t	69-69-72-68	278	\$148,400	Bo Van Pelt	27t	71-72-73-66	282	\$36,040	Sergio Garcia	59t	70-71-74-73	288	\$11,607
J.B. Holmes	8t	72-68-69-69	278	\$148,400	Rich Beem	34t	73-69-67-74	283	\$27,957	Joe Ogilvie	59t	70-72-75-71	288	\$11,607
Stephen Leaney	8t	69-67-72-70	278	\$148,400	Cliff Kresge	34t	65-74-71-73	283	\$27,957	Joey Sindelar	59t	68-75-73-72	288	\$11,607
Ryan Moore	8t	69-71-68-70	278	\$148,400	Arron Oberholser	34t	67-72-75-69	283	\$27,957	Kirk Triplett	59t	74-67-76-71	288	\$11,607
Bart Bryant	12t	71-69-69-70	279	\$116,600	Ryan Palmer	34t	72-70-73-68	283	\$27,957	Woody Austin	63t	70-73-71-75	289	\$11,289
Nathan Green	12t	70-72-70-67	279	\$116,600	Ken Duke	38t	71-72-71-70	284	\$22,790	D.J. Trahan	63t	73-71-73-72	289	\$11,289
Billy Andrade	14t	69-70-69-72		\$90,100	Tim Herron	38t	73-71-68-72	284	\$22,790	Gavin Coles	65t	70-71-72-77	290	\$11,024
Jason Bohn	14t	69-70-70-71	280	\$90,100	Doug LaBelle II	38t	67-71-74-72	284	\$22,790	Shaun Micheel	65t	72-71-73-74	290	\$11,024
Zach Johnson	14t	71-71-66-72	280	\$90,100	Jeff Quinney	38t	69-71-71-73	284	\$22,790	Michael Putnam	65t	70-73-72-75	290	\$11,024
Anthony Kim	14t	67-73-68-72	280	\$90,100	Mark Wilson	38t	69-71-70-74	284	\$22,790	Glen Day	68t	71-73-74-73	291	\$10,600
Pat Perez	14t	68-70-69-73	280	\$90,100	Cameron Beckmar	1 43t	71-69-72-73	285	\$17,490	Bob Heintz	68t	75-69-73-74	291	\$10,600
Eric Axley	19t	71-72-69-69	281	\$57,637	Chris Couch	43t	70-71-70-74	285	\$17,490	Shigeki Maruyama	68t	73-71-74-73	291	\$10,600
Chris DiMarco	19t	69-69-69-74	281	\$57,637	Trevor Immelman	43t	69-72-71-73	285	\$17,490	Troy Matteson	68t	70-73-74-74	291	\$10,600
Frank Lickliter II	19t	70-73-68-70		\$57,637	Tom Lehman	43t	69-73-73-70	285	\$17,490	Camilo Villegas		68-73-75-75	291	\$10,600
Kenny Perry	19t	73-69-72-67	281	\$57,637	Charlie Wi	43t	72-69-70-74	285	\$17,490	Richard S. Johnson		73-71-76-72	292	\$10,282
John Rollins	19t	74-68-70-69	281	\$57,637	Briny Baird	48t	71-71-68-76	286	\$13,051	Ryan Armour	74t	69-73-75-76	293	\$10,070
Vijay Singh	19t	70-70-72-69		\$57,637	Brian Davis	48t	72-68-72-74	286	\$13,051	Dudley Hart	74t	71-73-77-72	293	\$10,070
Bubba Watson	19t	71-71-69-70	281	\$57,637	Brad Faxon	48t	70-74-73-69	286	\$13,051	Mark Hensby	74t	72-71-77-73	293	\$10,070
					George McNeill	48t	70-70-76-70	286	\$13,051					



2006 CHRYSLER CHAMPIONSHIP

October 26-29, 2006 Purse: \$5,300,000

CUT: 70 players at 2-over-par 144 from a field of 132 professionals.

WEATHER: Thursday: Mostly sunny and pleasant. High of 74 with NE winds 5-12 mph. Friday: Mostly sunny through early afternoon, then becoming partly cloudy. High of 80 with winds south at 10-15 mph. Saturday: Due to expected thunderstorms in the morning, third-round tee times were pushed to 11:04 off two tees in threesomes. Partly cloudy with temperatures reaching the mid 70s, winds W-NW at 10-20 mph. Sunday: Sunny with high of 76 and winds NE at 10-15 mph.

CHOI WINS AGAIN

K.J. Choi became the first golfer to win two PGA TOUR events on the Copperhead as he pulled away from the field in the final round for a four-shot victory in the final fall event at Innisbrook

He started the final round with a two-shot lead and then served further notice he would be hard to catch by eagling the first hole. His bogey-free back nine included a birdie at the 18th for a four-under 67. Brett Wetterich closed with a 66 to earn a tie for second with Paul Goydos. With his performance, Goydos vaulted from #160 on the PGA TOUR Money List to #97 and earned his card for 2007.

Ernie Els, two back when Sunday started, struggled with a final round 72, but his 6th-place finish was still good enough to earn a spot in The TOUR Championship.



Winner: K.J. Choi \$954,000 68-66-70-67 271 (-13)

2006 FINAL LEADERBOARD

1	K.J. Choi	68-66-70-67	271	-13	\$954,000	
2t	Brett Wetterich	72-70-67-66	275	-9	\$466,400	
2t	Paul Goydos	68-68-69-70	275	-9	\$466,400	
4t	Jonathan Byrd	68-67-73-68	276	-8	\$233,200	
4t	Joe Durant	70-71-67-68	276	-8	\$233,200	
6t	Rod Pampling	69-74-69-65	277	-7	\$177,500	
6t	Jesper Parnevik	72-71-68-66	277	-7	\$177,500	
6t	Ernie Els	69-66-70-72	277	-7	\$177,500	
9t	Troy Matteson	70-72-64-72	278	-6	\$148,400	
9t	Brian Gay	64-71-70-73	278	-6	\$148,400	

PLAYER F	FINISH	SCORES	TOTAL	MONEY	PLAYER	FINISH	SCORES	TOTAL	MONEY	PLAYER	FINISH	SCORES	TOTAL	MONEY
K.J. Choi	1	68-66-70-67	271	\$954,000	Ben Crane	25t	71-73-69-69	282	\$40,456	Hunter Mahan	44t	70-72-70-74	286	\$15,642
Paul Goydos	2t	68-68-69-70	275	\$466,400	Bernhard Langer	25t	71-71-71-69	282	\$40,456	Duffy Waldorf	44t	67-76-71-72	286	\$15,642
Brett Wetterich	2t	72-70-67-66	275	\$466,400	Justin Leonard	25t	72-70-70-70	282	\$40,456	David Branshaw	51t	73-64-76-74	287	\$12,640
Jonathan Byrd	4t	68-67-73-68	276	\$233,200	Justin Rose	25t	76-66-69-71	282	\$40,456	Todd Fischer	51t	71-72-73-71	287	\$12,640
Joe Durant	4t	70-71-67-68	276	\$233,200	Ryan Palmer	25t	70-70-69-73	282	\$40,456	Fred Funk	51t	73-70-75-69	287	\$12,640
Ernie Els	6t	69-66-70-72	277	\$177,550	Mike Weir	25t	69-72-68-73	282	\$40,456	Jeff Sluman	51t	72-72-76-67	287	\$12,640
Rod Pampling	6t	69-74-69-65	277	\$177,550	Stuart Appleby	31t	75-69-70-69	283	\$29,415	Bob Estes	55t	69-74-72-73	288	\$12,084
Jesper Parnevik	6t	72-71-68-66	277	\$177,550	Paul Azinger	31t	72-71-73-67	283	\$29,415	Zach Johnson	55t	73-71-72-72	288	\$12,084
Brian Gay	9t	64-71-70-73	278	\$148,400	Lucas Glover	31t	69-71-72-71	283	\$29,415	Dean Wilson	55t	69-74-71-74	288	\$12,084
Troy Matteson	9t	70-72-64-72	278	\$148,400	J.J. Henry	31t	69-71-74-69	283	\$29,415	Eric Axley	58t	72-72-73	289	\$11,713
Kent Jones	11t	70-70-70-69	279	\$127,200	Stephen Leaney	31t	72-71-72-68	283	\$29,415	Shane Bertsch	58t	75-67-74-73	289	\$11,713
Heath Slocum	11t	67-72-73-67	279	\$127,200	Will MacKenzie	31t	68-73-73-69	283	\$29,415	Bill Haas	58t	69-72-75-73	289	\$11,713
Shaun Micheel	13t	71-66-73-70	280	\$93,633	Mark O'Meara	31t	68-74-71-70	283	\$29,415	Nick Watney	58t	71-70-74-74	289	\$11,713
Vaughn Taylor	13t	69-73-69-69	280	\$93,633	Camilo Villegas	31t	71-72-71-69	283	\$29,415	Shigeki Maruyama	62t	70-73-73-74	290	\$11,395
Jason Bohn	13t	70-70-68-72	280	\$93,633	Jeff Brehaut	39t	68-73-71-72	284	\$22,790	Rory Sabbatini	62t	71-70-74-75	290	\$11,395
Ryuji Imada	13t	72-70-68-70	280	\$93,633	Tom Pernice, Jr.	39t	69-74-72-69	284	\$22,790	Scott Verplank	64	73-71-75-73	292	\$11,236
Richard S. Johnson	13t	69-71-69-71	280	\$93,633	Tim Petrovic	39t	69-73-73-69	284	\$22,790	Craig Parry	65t	70-74-75-74	293	\$11,077
Ted Purdy	13t	69-68-73-70	280	\$93,633	Steve Elkington	42t	67-73-71-74	285	\$20,140	John Rollins	65t	71-73-77-72	293	\$11,077
Mark Calcavecchia	19t	66-71-73-71	281	\$62,010	Peter Lonard	42t	70-74-68-73	285	\$20,140	Woody Austin	67t	72-72-73-77	294	\$10,865
Chad Campbell	19t	68-74-71-68	281	\$62,010	Trevor Immelman	44t	70-74-74-68	286	\$15,642	Steve Lowery	67t	70-74-77-73	294	\$10,865
Stewart Cink	19t	69-69-72-71	281	\$62,010	Bart Bryant	44t	72-71-71-72	286	\$15,642	Tom Lehman	69	73-71-76-75	295	\$10,706
Tim Clark	19t	70-72-69-70	281	\$62,010	Daniel Chopra	44t	67-72-71-76	286	\$15,642	Tag Ridings	70	74-70-77-76	297	\$10,600
Frank Lickliter II	19t	70-69-73-69	281	\$62,010	Lee Janzen	44t	70-74-71-71	286	\$15,642					
Vijay Singh	19t	70-70-69-72	281	\$62,010	Brandt Jobe	44t	74-69-74-69	286	\$15,642					

2005 CHRYSLER CHAMPIONSHIP

October 27-30, 2005 Purse: \$5,300,000

CUT: 71 players at 2-over-par 144 from a field of 132 professionals.

WEATHER: Thursday: Mostly sunny with a high of 70 degrees, winds N/NE 8-15 mph. Friday: Warm and partly cloudy with a high of 74, winds N/NE 10-20 mph. Saturday: Mostly sunny with a high of 77, winds NE 15-25 mph. Sunday: Partly cloudy and warmer, with a high of 79 degrees, winds NE 10-20 mph.

PETTERSSON GETS FIRST PGA TOUR VICTORY

Carl Pettersson held off a late charge by Chad Campbell to win the 2005 Chrysler Championship by one stroke. The native of Sweden was tied with Steve Lowery for the lead at 9-under par through three rounds and then calmly put together 16 pars en route to an even-par 71 on Sunday. Lowery faded on the front nine, but Pettersson still needed steady play down the stretch to hold off Campbell who birdied five holes on the back nine. The talented Texan would have caught Pettersson but for a bogey on the 16th hole, but he still vaulted into the top 30 on the PGA TOUR's money list and clinched a spot in the TOUR Championship.

2005 FINAL LEADERBOARD

1	Carl Pettersson	69-68-67-71	275	-9	\$954,000
2	Chad Campbell	70-70-69-67	276	-8	\$572,400
3t	Stewart Cink	71-70-71-67	279	-5	\$216,164
3t	Tim Herron	71-67-71-70	279	-5	\$216,164
3t	Steve Lowery	68-66-70-75	279	-5	\$216,164
3t	Tom Pernice, Jr.	71-66-70-72	279	-5	\$216,164
3t	Tag Ridings	70-72-70-67	279	-5	\$216,164
3t	Hidemichi Tanaka	73-67-72-67	279	-5	\$216,164
3t	Bo Van Pelt	71-65-73-70	279	-5	\$216,164
10t	Jeff Brehaut	65-74-69-72	280	-4	\$132,500
10t	Daniel Chopra	71-68-68-73	280	-4	\$132,500
10t	Sean O'Hair	73-69-69-69	280	-4	\$132 500



Winner: Carl Pettersson \$954,000 69-68-67-71 275 (-9)

PLAYER		FINISH	SCORES	TOTAL	MONEY	PLAYER	FINISH	SCORES	TOTAL	MONEY	PLAYER	FINISH	SCORES	TOTAL	MONEY
Carl Petter	rsson	1	69-68-67-71	275	\$954,000	Dean Wilson	20t	67-72-72-73	284	\$55,271	John Senden	44t	71-70-73-73	287	\$15,317
Chad Cam	pbell	2	70-70-69-67	276	\$572,400	Vaughn Taylor	20t	73-71-72-68	284	\$55,271	Heath Slocum	44t	71-69-74-73	287	\$15,317
Stewart Ci	ink	3t	71-70-71-67	279	\$216,164	Bob Estes	27t	71-72-72-70	285	\$35,278	Bob Tway	44t	72-72-73-70	287	\$15,317
Tim Herro	n	3t	71-67-71-70	279	\$216,164	Brandt Jobe	27t	70-72-72-71	285	\$35,278	Jason Allred	52t	72-72-70-74	288	\$12,359
Tag Riding	gs	3t	70-72-70-67	279	\$216,164	Jerry Kelly	27t	74-68-71-72	285	\$35,278	Len Mattiace	52t	73-70-71-74	288	\$12,359
Hidemichi	Tanaka	3t	73-67-72-67	279	\$216,164	Shigeki Maruyama	27t	71-73-71-70	285	\$35,278	Jesper Parnevik	52t	68-76-69-75	288	\$12,359
Steve Low	ery	3t	68-66-70-75	279	\$216,164	Stephen Ames	27t	70-72-74-69	285	\$35,278	Charles Warren	52t	69-74-73-72	288	\$12,359
Tom Perni	ce, Jr.	3t	71-66-70-72	279	\$216,164	Stuart Appleby	27t	72-72-66-75	285	\$35,278	Mark Wilson	52t	69-75-73-71	288	\$12,359
Bo Van Pe	elt	3t	71-65-73-70	279	\$216,164	Olin Browne	27t	70-72-74-69	285	\$35,278	Marco Dawson	57t	69-72-75-73	289	\$11,819
Jeff Breha	ut	10t	65-74-69-72	280	\$132,500	Robert Gamez	27t	70-70-70-75	285	\$35,278	Brent Geiberger	57t	74-68-76-71	289	\$11,819
Daniel Cho	opra	10t	71-68-68-73	280	\$132,500	Fred Funk	35t	74-68-71-73	286	\$23,938	Kevin Na	57t	72-71-73-73	289	\$11,819
Sean O'Ha	air	10t	73-69-69-69	280	\$132,500	Tom Lehman	35t	67-71-75-73	286	\$23,938	Chris Riley	57t	69-71-73-76	289	\$11,819
Bernhard I	Langer	13	68-69-74-70	281	\$111,300	J.L. Lewis	35t	72-69-72-73	286	\$23,938	Steve Allan	61t	68-73-74-75	290	\$11,501
Billy Mayfa	air	14t	68-75-70-69	282	\$98,050	Woody Austin	35t	71-71-70-74	286	\$23,938	Stephen Leaney	61t	73-70-70-77	290	\$11,501
Patrick Sh	eehan	14t	76-67-69-70	282	\$98,050	Lucas Glover	35t	68-72-72-74	286	\$23,938	Ben Crane	63t	67-74-74-76	291	\$11,289
Tommy Ar	rmour III	16t	72-70-70-71	283	\$82,150	Peter Lonard	35t	68-72-74-72	286	\$23,938	Hunter Mahan	63t	73-71-71-76	291	\$11,289
Bart Bryar	nt	16t	73-69-69-72	283	\$82,150	Adam Scott	35t	69-72-74-71	286	\$23,938	Cameron Beckmar	65t	71-71-71-79	292	\$11,024
Charles Ho	owell III	16t	67-71-74-71	283	\$82,150	Wes Short, Jr.	35t	71-71-70-74	286	\$23,938	Shaun Micheel	65t	72-72-76-72	292	\$11,024
Davis Love	e III	16t	68-69-70-76	283	\$82,150	Joey Sindelar	35t	72-71-69-74	286	\$23,938	Joe Ogilvie	65t	72-72-75-73	292	\$11,024
Alex Cejka	1	20t	70-73-69-72	284	\$55,271	Brian Bateman	44t	73-69-72-73	287	\$15,317	Jason Bohn	68t	75-68-75-75	293	\$10,759
Dan Forsn	nan	20t	74-67-69-74	284	\$55,271	Jonathan Byrd	44t	71-73-69-74	287	\$15,317	Mark Brooks	68t	73-68-74-78	293	\$10,759
John Hust	on	20t	71-68-72-73	284	\$55,271	Brian Davis	44t	73-71-70-73	287	\$15,317	Greg Owen	70t	73-71-74-78	296	\$10,547
Rocco Me	diate	20t	68-71-73-72	284	\$55,271	Retief Goosen	44t	67-71-76-73	287	\$15,317	Chris Smith	70t	73-71-77-75	296	\$10,547
Justin Ros	e	20t	70-68-76-70	284	\$55,271	Nick Price	44t	72-72-74-69	287	\$15,317					





2004 CHRYSLER CHAMPIONSHIP

October 28-31, 2004 Purse: \$5,000,000

CUT: 73 players at even-par 142 from a field of 132 professionals.

WEATHER: Mostly sunny and warm all week with temperatures in the mid-80s and light winds.

SINGH TOPS \$10 MILLION WITH RECORD WIN


Vijay Singh further established himself as the top player in the world in winning the second Chrysler Championship in record fashion on October 31, 2004. Firing a 6-under-par 65 in the final round, Singh pulled away from fellow competitor Tommy Armour III on the back nine for a five-shot win. His 72-hole score of 266 was a tournament record by one shot over K.J. Choi's total in 2002.

With the win Singh pocketed \$900,000 and became the first PGA TOUR golfer to win \$10 million in one season. It was his 9th victory of the year and the 24th of his career.

Singh was a major figure in the tournament from the opening round when he shot 65, although the Thursday lead belonged to Jeff Sluman who shot a course-record 9-under 62. Singh moved into the lead in the 3rd round with a 67, one ahead of Armour. He furthered his advantage with birdies on the first two holes Sunday and carried a 3-shot advantage into the final hole. He ended the tournament with a flourish making birdie, while Armour took bogey to fall into a second-place tie with Jesper Parnevik.

2004 FINAL LEADERBOARD

1	Vijay Singh	65-69-67-65	266	-18	\$900,000
2t	Tommy Armour III	70-64-68-79	271	-13	\$440,000
2t	Jesper Parnevik	68-67-68-68	271	-13	\$440,000
4	Joe Durant	68-71-70-63	272	-12	\$240,000
5	Kirk Triplett	64-71-68-70	273	-11	\$200,000
6t	Robert Allenby	70-67-69-68	274	-10	\$173,750
6t	David Toms	70-69-67-68	274	-10	\$173,750
8t	Spike McRoy	69-72-66-68	275	-9	\$145,000
8t	Kenny Perry	70-68-70-67	275	-9	\$145,000
8t	Carl Pettersson	68-68-70-69	275	-9	\$145.000



Winner: Vijay Singh \$900,000 65-69-67-65 266 (-18

PLAYER	FINISH	SCORES	TOTAL	MONEY	PLAYER	FINISH	SCORES	TOTAL	MONEY	PLAYER	FINISH	SCORES	TOTAL	MONEY
Vijay Singh	1	65-69-67-65	266	\$900,000	Tim Herron	24t	70-69-67-74	280	\$40,500	John Huston	44t	70-68-71-74	283	\$15,116
Tommy Armour III	2t	70-64-68-69	271	\$440,000	Bernhard Langer	24t	70-69-71-70	280	\$40,500	Brian Gay	50t	69-73-73-69	284	\$11,966
Jesper Parnevik	2t	68-67-68-68	271	\$440,000	Shaun Micheel	24t	73-69-70-68	280	\$40,500	Charles Howell III	50t	68-71-72-73	284	\$11,966
Joe Durant	4	68-71-70-63	272	\$240,000	Jose Maria Olazaba	al 24t	67-71-67-75	280	\$40,500	Neal Lancaster	50t	70-72-70-72	284	\$11,966
Kirk Triplett	5	64-71-68-70	273	\$200,000	Hidemichi Tanaka	24t	70-70-70-70	280	\$40,500	Duffy Waldorf	50t	69-73-72-70	284	\$11,966
Robert Allenby	6t	70-67-69-68	274	\$173,750	Woody Austin	30t	68-71-70-72	281	\$29,062	Stephen Ames	50t	70-71-69-74	284	\$11,966
David Toms	6t	70-69-67-68	274	\$173,750	Pat Bates	30t	72-68-73-68	281	\$29,062	Patrick Sheehan	50t	71-71-68-74	284	\$11,966
Spike McRoy	8t	69-72-66-68	275	\$145,000	Jeff Brehaut	30t	72-69-69-71	281	\$29,062	Skip Kendall	56t	70-70-69-76	285	\$11,350
Kenny Perry	8t	70-68-70-67	275	\$145,000	Harrison Frazar	30t	68-74-70-69	281	\$29,062	Billy Mayfair	56t	69-71-73-72	285	\$11,350
Carl Pettersson	8t	68-68-70-69	275	\$145,000	Chris Riley	30t	68-72-67-74	281	\$29,062	Glen Day	58t	71-70-70-75	286	\$11,050
Tim Clark	11t	69-69-70-68	276	\$120,000	Justin Rose	30t	65-71-71-74	281	\$29,062	Peter Jacobsen	58t	71-70-73-72	286	\$11,050
Tag Ridings	11t	72-69-71-64	276	\$120,000	Vaughn Taylor	30t	70-65-73-73	281	\$29,062	Ryan Palmer	58t	70-69-75-72	286	\$11,050
Tom Carter	13t	73-67-65-72	277	\$93,750	Dean Wilson	30t	72-68-68-73	281	\$29,062	Brenden Pappas	58t	70-72-70-74	286	\$11,050
Jay Haas	13t	67-70-70-70	277	\$93,750	David Frost	38t	73-69-73-67	282	\$21,000	Brian Bateman	62t	69-70-78-70	287	\$10,600
Lee Janzen	13t	67-72-70-68	277	\$93,750	Stephen Leaney	38t	67-70-72-73	282	\$21,000	Chad Campbell	62t	70-72-72-73	287	\$10,600
Kevin Na	13t	70-70-68-69	277	\$93,750	Justin Leonard	38t	71-71-68-72	282	\$21,000	Rod Pampling	62t	69-65-76-77	287	\$10,600
Bob Estes	17t	70-70-70-68	278	\$75,000	Rocco Mediate	38t	76-66-69-71	282	\$21,000	Brett Quigley	62t	69-73-73-72	287	\$10,600
Kent Jones	17t	64-71-75-68	278	\$75,000	Arron Oberholser	38t	71-68-73-70	282	\$21,000	Bo Van Pelt	62t	75-67-73-72	287	\$10,600
Craig Parry	17t	68-72-69-69	278	\$75,000	Tom Pernice, Jr.	38t	71-71-70-70	282	\$21,000	Aaron Baddeley	67	70-70-74-74	288	\$10,300
Retief Goosen	20t	69-73-66-71	279	\$58,250	Bart Bryant	44t	70-71-71-71	283	\$15,116	Loren Roberts	68	71-68-81-70	290	\$10,200
Matt Kuchar	20t	69-72-66-72	279	\$58,250	Tom Byrum	44t	68-70-72-73	283	\$15,116	Len Mattiace	69	71-71-74-77	293	\$10,100
Geoff Ogilvy	20t	72-67-70-70	279	\$58,250	Mark Calcavecchia	44t	68-71-73-71	283	\$15,116	Carlos Franco	70t	73-67-73-82	295	\$9,950
Jeff Sluman	20t	62-70-74-73	279	\$58,250	Fred Funk	44t	70-70-76-67	283	\$15,116	J.L. Lewis	70t	68-72-77-78	295	\$9,950
Briny Baird	24t	70-68-72-70	280	\$40,500	Jonathan Byrd	44t	66-66-75-76	283	\$15,116	Jay Williamson	72	72-69-77-82	300	\$9,800

2003 CHRYSLER CHAMPIONSHIP

October 19-22, 2003 Purse: \$4,800,000

CUT: 71 players at 3-over-par 145 from a field of 132 professionals.

WEATHER: Mostly sunny and warm on Thursday with temperatures in the mid-80s and winds out of the NE 10-15 mph. Warmer on Friday with winds up to 20 mph. A mix of sun and clouds on Saturday and Sunday. Breezy with winds out of the NE up to 20 mph and temperatures reaching the high 80s.

GOOSEN CRUISES TO WIN

Retief Goosen, the 10th-ranked player in the world coming into the event, vaulted into the top 10 on the 2003 PGA TOUR Money List with a three-shot victory on November 1, 2003 in the first Chrysler Championship. Goosen matched TOUR money leader Vijay Singh, who finished second, with a final round 1-under par 70 to finish at 12-under 272.

Singh closed to within one shot of Goosen after 12 holes, but Goosen birdied the 13th and 14th holes while Singh parred to build back his lead to three. Goosen won \$864,000 for his efforts while Singh banked \$518,400. Singh widened his lead on the Money List to \$768,494 and went on to clinch his first money title the following week at the TOUR Championship.

The victory was the third for Goosen on the PGA TOUR and his 19th worldwide. Three of the top eight finishers in the tournament rank in the top 10 of the Official World Golf Ranking – Singh 2nd , Davis Love III 4th and Goosen 10th.

Winner: Retief Goosen \$864,000 69-66-67-70 272 (-14)

2003 FINAL LEADERBOARD

1	Retief Goosen	69-66-67-70	272	-12	\$864,000
2	Vijay Singh	70-70-65-70	275	-9	\$518,400
3	Briny Baird	72-66-66-72	276	-8	\$326,400
4t	Chad Campbell	68-69-72-69	278	-6	\$211,200
4t	Tim Petrovic	71-69-66-72	278	-6	\$211,200
6t	Davis Love III	69-72-72-66	279	-5	\$160,800
6t	Dan Forsman	67-75-69-68	279	-5	\$160,800
6t	Thomas Levet	71-67-71-70	279	-5	\$160,800
9t	Stephen Ames	74-67-72-67	280	-4	\$124,800
9t	Peter Lonard	71-71-70-68	280	-4	\$124,800
9t	Brad Faxon	72-71-68-69	280	-4	\$124,800
9t	Geoff Ogilvy	71-71-68-70	280	-4	\$124,800
	3 4t 4t 6t 6t 6t 9t 9t	2 Vijay Singh 3 Briny Baird 4t Chad Campbell 4t Tim Petrovic 6t Davis Love III 6t Dan Forsman 6t Thomas Levet 9t Stephen Ames 9t Peter Lonard 9t Brad Faxon	2 Vijay Singh 70-70-65-70 3 Briny Baird 72-66-66-72 4t Chad Campbell 68-69-72-69 4t Tim Petrovic 71-69-66-72 6t Davis Love III 69-72-72-66 6t Dan Forsman 67-75-69-68 6t Thomas Levet 71-67-71-70 9t Stephen Ames 74-67-72-67 9t Peter Lonard 71-71-70-68 9t Brad Faxon 72-71-68-69	2 Vijay Singh 70-70-65-70 275 3 Briny Baird 72-66-66-72 276 4t Chad Campbell 68-69-72-69 278 4t Tim Petrovic 71-69-66-72 278 6t Davis Love III 69-72-72-66 279 6t Dan Forsman 67-75-69-68 279 6t Thomas Levet 71-67-71-70 279 9t Stephen Ames 74-67-72-67 280 9t Peter Lonard 71-71-70-68 280 9t Brad Faxon 72-71-68-69 280	2 Vijay Singh 70-70-65-70 275 -9 3 Briny Baird 72-66-66-72 276 -8 4t Chad Campbell 68-69-72-69 278 -6 4t Tim Petrovic 71-69-66-72 278 -6 6t Davis Love III 69-72-72-66 279 -5 6t Dan Forsman 67-75-69-68 279 -5 6t Thomas Levet 71-67-71-70 279 -5 9t Stephen Ames 74-67-72-67 280 -4 9t Peter Lonard 71-71-70-68 280 -4 9t Brad Faxon 72-71-68-69 280 -4

PLAYER	FINISH	SCORES	TOTAL	MONEY	PLAYER	FINISH	SCORES	TOTAL	MONEY	PLAYER	FINISH	SCORES	TOTAL	MONEY
Retief Goosen	1	69-66-67-70	272	\$854,000	Robert Damron	24t	71-73-68-72	284	\$35,520	Donnie Hammond	49t	70-74-74-70	288	\$11,976
Vijay Singh	2	70-70-65-70	275	\$518,400	J.J. Henry	24t	69-67-73-75	284	\$35,520	Glen Hnatiuk	49t	74-68-72-74	288	\$11,976
Briny Baird	3	72-66-66-72	276	\$326,400	Charles Howell III	24t	66-71-74-73	284	\$35,520	Lee Janzen	49t	74-70-71-73	288	\$11,976
Chad Campbell	4t	68-69-72-69	278	\$211,200	Jerry Kelly	24t	68-69-73-74	284	\$35,520	John Rollins	49t	70-73-73-72	288	\$11,976
Tim Petrovic	4t	71-69-66-72	278	\$211,200	Skip Kendall	24t	72-71-72-69	284	\$35,520	Craig Barlow	53t	71-71-71-76	289	\$11,059
Dan Forsman	6t	67-75-69-68	279	\$160,800	Kenichi Kuboya	24t	73-69-69-73	284	\$35,520	Brian Bateman	53t	73-72-68-76	289	\$11,059
Thomas Levet	6t	71-67-71-70	279	\$160,800	Neal Lancaster	24t	72-70-68-74	284	\$35,520	Pat Bates	53t	74-69-73-73	289	\$11,059
Davis Love III	6t	69-72-72-66	279	\$160,800	Jesper Parnevik	24t	74-69-70-71	284	\$35,520	Olin Browne	53t	74-71-69-75	289	\$11,059
Stephen Ames	9t	74-67-72-67	280	\$124,800	Brett Quigley	24t	71-74-67-72	284	\$35,520	Jeff Maggert	53t	70-75-71-73	289	\$11,059
Brad Faxon	9t	72-71-68-69	280	\$124,800	Jeff Brehaut	34t	72-69-69-75	285	\$24,240	Stewart Cink	58t	72-72-73-73	290	\$10,608
Peter Lonard	9t	71-71-70-68	280	\$124,800	Ernie Els	34t	70-74-70-71	285	\$24,240	Luke Donald	58t	76-69-72-73	290	\$10,608
Geoff Ogilvy	9t	71-71-68-70	280	\$124,800	Bob Estes	34t	72-69-74-70	285	\$24,240	Steve Flesch	58t	72-72-72-74	290	\$10,608
Jonathan Byrd	13t	72-67-72-70	281	\$90,000	John Huston	34t	72-72-70-71	285	\$24,240	David Gossett	58t	72-72-74-72	290	\$10,608
Justin Leonard	13t	74-71-66-70	281	\$90,000	Brandt Jobe	34t	71-71-69-74	285	\$24,240	Len Mattiace	62t	70-73-75-73	291	\$10,320
Jeff Sluman	13t	71-70-68-72	281	\$90,000	Jay Williamson	34t	74-69-69-73	285	\$24,240	Brenden Pappas	62t	73-72-73-73	291	\$10,320
Mike Weir	13t	71-73-70-67	281	\$90,000	Aaron Baddeley	40t	71-71-70-74	286	\$19,200	Bernhard Langer	64	71-74-73-74	292	\$10,176
Tom Byrum	17t	70-71-71	283	\$62,811	K.J. Choi	40t	71-74-71-70	286	\$19,200	Billy Andrade	65t	75-70-76-72	293	\$9,984
Robert Gamez	17t	68-72-74-69	283	\$62,811	Steve Lowery	40t	69-72-73-72	286	\$19,200	Hank Kuehne	65t	71-69-71-82	293	\$9,984
Pat Perez	17t	70-70-70-73	283	\$62,811	Chris Riley	40t	72-73-71-70	286	\$19,200	Mark Wilson	65t	73-72-76-72	293	\$9,984
Kenny Perry	17t	73-69-70-71	283	\$62,811	Woody Austin	44t	75-65-76-71	287	\$14,918	Mike Grob	68	72-72-75-77	296	\$9,792
Loren Roberts	17t	71-69-68-75	283	\$62,811	Paul Azinger	44t	73-71-73-70	287	\$14,918	Jason Gore	69t	70-75-78-76	299	\$9,648
Duffy Waldorf	17t	69-73-70-71	283	\$62,811	Aaron Barber	44t	71-72-71-73	287	\$14,918	Rory Sabbatini	69t	74-71-79-75	299	\$9,648
Jose Coceres	17t	68-68-72-75	283	\$62,811	Joe Durant	44t	75-68-71-73	287	\$14,918	Carl Paulson	71	70-74-74-82	300	\$9,504
Mark Calcavecch	nia 24t	72-70-71-71	284	\$35,520	David Peoples	44t	72-72-71	287	\$14,918					





2002 TAMPA BAY CLASSIC presented by BUICK

September 19-22, 2002 Purse: \$2,600,000

CUT: 81 players at 1-over-par 143 from a field of 156 professionals.

PRO-AM: \$10,000. Peter Jacobsen, 58, \$2,000.

WEATHER: On Thursday, hot, sunny and humid, with temperatures reaching 91 degrees. Easterly winds 7-12 mph. Play was suspended for the day due to lightning at 6:54 p.m., with 17 players still on the course. Friday, hot and humid with a high of 91 degrees. Play was suspended for the day at 5:57 p.m. due to lightning with 44 players yet to complete the second round. Saturday, high of 92 with increased winds, 10-15 mph out of the southeast. Brief but heavy downpour in the late afternoon. On Sunday, mostly sunny and humid with a high of 92 degrees.

CHOI RUNS THE TABLE

K.J. Choi set a tournament record of 17 under par with a wire-to-wire victory in the Tampa Bay Classic played as an "opposite" event in September (19-22). His seven-shot margin of victory also remains the tournament record. Having won in New Orleans earlier in the year, it was Choi's second career win.

2002 FINAL LEADERBOARD

1	K.J.Choi	63-68-68-68	267	(-17)	\$468,000
2	Glen Day	68-67-70-69	274	(-10)	\$280,800
3	Mark Brooks	73-65-70-67	275	(-9)	\$176,800
4t	John Morse	74-68-67-67	276	(-8)	\$114,400
4t	Rod Pampling	65-68-73-70	276	(-8)	\$144,400
6	Paul Gow	68-72-69-68	277	(-7)	\$93,600
7t	Craig Barlow	68-73-68-69	278	(-6)	\$83,850
7t	Pat Perez	67-67-70-74	278	(-6)	\$83,850
9t	Tommy Armour III	71-69-70-69	279	(-5)	\$67,600
9t	Donnie Hammond	70-66-69-74	279	(-5)	\$67,600
9t	Peter Jacobsen	68-74-67-70	279	(-5)	\$67,600



Winner: K.J. Choi \$468,000 66-73-67-65 267 (-17)

PLAYER	FINISH	SCORES	TOTAL	MONEY	PLAYER	FINISH	SCORES	TOTAL	MONEY	PLAYER	FINISH	SCORES	TOTAL	MONEY
K.J.Choi	1	63-68-68-68	267	\$468,000	Stephen Gangluff	27t	71-71-73-67	282	\$18,850	Jim McGovern	53t	72-69-73-73	287	\$5,963
Glen Day	2	68-67-70-69	274	\$280,800	Glen Hnatiuk	27t	72-71-71-68	282	\$18,850	Mike Springer	53t	70-73-72-72	287	\$5,963
Mark Brooks	3	73-65-70-67	275	\$176,800	Brenden Pappas	27t	71-70-68-73	282	\$18,850	Kenneth Staton	53t	70-69-74-74	287	\$5,963
John Morse	4t	74-68-67-67	276	\$114,400	Woody Austin	31t	74-68-69-72	283	\$15,763	Tommy Tolles	53t	72-70-72-73	287	\$5,963
Rod Pampling	4t	65-68-73-70	276	\$144,400	Bart Bryant	31t	66-74-71-72	283	\$15,763	Michael Bradley	59t	69-74-77-68	288	\$5,668
Paul Gow	6	68-72-69-68	277	\$93,600	Ken Duke	31t	71-70-71-71	283	\$15,763	Brad Elder	59t	70-70-71-77	288	\$5,668
Craig Barlow	7t	68-73-68-69	278	\$83,850	Lee Janzen	31t	68-70-73-72	283	\$15,763	Eduardo Herrera	59t	71-71-74-72	288	\$5,668
Pat Perez	7t	67-67-70-74	278	\$83,850	Brent Geiberger	35t	71-71-72-70	284	\$12,545	Greg Kraft	59t	75-67-75-71	288	\$5,668
Tommy Armour III	9t	71-69-70-69	279	\$67,600	Steve Jones	35t	73-70-72-69	284	\$12,545	Heath Slocum	59t	71-71-73-73	288	\$5,668
Donnie Hammond	9t	70-66-69-74	279	\$67,600	Tim Petrovic	35t	70-71-75-68	284	\$12,545	Matt Peterson	64	69-71-75-74	289	\$5,512
Peter Jacobsen	9t	68-74-67-70	279	\$67,600	Brett Quigley	35t	70-70-69-75	284	\$12,545	David Berganio, Jr.	65t	69-73-75-73	290	\$5,330
Matt Kuchar	9t	70-69-70-70	279	\$67,600	John Senden	35t	74-69-72-69	284	\$12,545	Robin Freeman	65t	74-68-73-75	290	\$5,330
Billy Andrade	13t	66-71-70-73	280	\$41,889	Hidemichi Tanaka	35t	69-68-72-75	284	\$12,545	Scott Gump	65t	71-72-73-74	290	\$5,330
Olin Browne	13t	68-75-67-70	280	\$41,889	Bob Burns	41t	72-71-69-73	285	\$8,620	Per-Ulrik Johansso	n 65t	73-69-74-74	290	\$5,330
Steve Flesch	13t	70-70-70-70	280	\$41,889	Stewart Cink	41t	73-70-72-70	285	\$8,620	Blaine McCallister	65t	69-74-74-73	290	\$5,330
Jay Haas	13t	70-68-71-71	280	\$41,889	Gabriel Hjertsted	41t	72-71-73-69	285	\$8,620	Grant Waite	65t	73-70-69-78	290	\$5,330
Mike Heinen	13t	70-70-71-69	280	\$41,889	Tripp Isenhour	41t	71-71-74-69	285	\$8,620	Carl Paulson	71	71-70-72-78	291	\$5,148
John Huston	13t	69-72-70-69	280	\$41,889	Mike Sposa	41t	69-72-72-72	285	\$8,620	Rory Sabbatini	72t	72-71-75-74	292	\$5,070
Kent Jones	13t	71-69-70-70	280	\$41,889	Hal Sutton	41t	72-71-68-74	285	\$8,620	Stan Utley	72t	70-73-75-74	292	\$5,070
Joey Sindelar	13t	68-71-70-71	280	\$41,889	Ty Tryon	41t	73-65-72-75	285	\$8,620	Michael Clark II	74t	72-71-74-76	293	\$4,888
Jay Williamson	13t	72-68-71-69	280	\$41,889	Duffy Waldorf	41t	75-67-70-73	285	\$8,620	Robert Damron	74t	71-70-75-77	293	\$4,888
Jay Don Blake	22t	71-71-70-69	281	\$24,960	Willie Wood	41t	73-70-69-73	285	\$8,620	Dan Forsman	74t	74-69-78-72	293	\$4,888
Tom Byrum	22t	71-71-70-69	281	\$24,960	Paul Claxton	50t	70-71-72-73	286	\$6,396	Kelly Gibson	74t	70-71-76-76	293	\$4,888
Brandel Chamblee	22t	69-72-68-72	281	\$24,960	Mathew Goggin	50t	70-69-73-74	286	\$6,396	Garrett Willis	74t	71-72-74-76	293	\$4,888
Luke Donald	22t	72-67-72-70	281	\$24,960	Shaun Micheel	50t	70-73-69-74	286	\$6,396	Brett Wetterich	79	72-71-75-76	294	\$4,732
Boo Weekley	22t	71-67-71-72	281	\$24,960	Brad Bryant	53t	68-73-73-73	287	\$5,963	Bo Van Pelt	80	75-68-77-77	297	\$4,680
Joel Edwards	27t	69-73-70-70	282	\$18,850	Franklin Langham	53t	69-74-70-74	287	\$5,963	Larry Rinker	81	72-71-76-81	300	\$4,628

2000 TAMPA BAY CLASSIC presented by BUICK

October 19-22, 2000 Purse: \$2,400,000

CUT: 75 players at 1-over-par 143 from a field of 144.

PRO-AM: \$1,000. Dennis Paulson, Andrew Magee, 53, \$1,800 each.

WEATHER: Mostly sunny skies all week, with highs of 85 degrees.

HUSTON WINS FIRST FULL-FIELD PGA TOUR EVENT ON THE COPPERHEAD

Coming from four shots off the pace after the third round, local favorite John Huston won the first Tampa Bay Classic with a closing round 65.

2000 FINAL LEADERBOARD

1	John Huston	66-73-67-65	271	-13	\$432,000
2	Carl Paulson	66-66-70-72	274	-10	\$259,200
3t	Frank Lickliter	67-68-71-69	275	-9	\$139,200
3t	Len Mattiace	68-66-70-71	275	-9	\$139,200
5	Joe Durant	68-69-73-66	276	-8	\$96,000
6t	Brad Faxon	70-71-71-65	277	-7	\$80,400
6t	Lee Janzen	67-71-71-68	277	-7	\$80,400
6t	Steve Lowery	67-69-69-72	277	-7	\$80,400
9	Tim Herron	67-71-71-69	278	-6	\$69,600
10t	Craig Barlow	70-70-71-68	279	-5	\$57,600
10t	Doug Barron	69-71-70-69	279	-5	\$57,600
10t	Andrew Magee	73-68-66-72	279	-5	\$57,600
1Ot	Bob Tway	71-68-71-69	279	-5	\$57.600



Winner: John Huston \$432,000 66-73-67-65 271 (-13)

ORDER OF FINISH

19t 73-67-69-72 281

\$26,100

Jeff Sluman

PLAYER	FINISH	SCORES	TOTAL	MONEY	PLAYER	FINISH	SCORES	TOTAL	MONEY	PLAYER	FINISH	SCORES	TOTAL	MONEY
John Huston	1	66-73-67-65	271	\$432,000	Omar Uresti	19t	71-72-69-69	281	\$26,100	Stephen Ames	51t	75-66-74-71	286	\$5,683
Carl Paulson	2	66-66-70-72	274	\$259,200	Bob Burns	27t	71-68-71-72	282	\$16,680	Tommy Armour III	51t	71-72-74-69	286	\$5,683
Frank Lickliter	3t	67-68-71-69	275	\$139,200	Bob Friend	27t	66-72-70-74	282	\$16,680	Woody Austin	51t	74-69-70-73	286	\$5,683
Len Mattiace	3t	68-66-70-71	275	\$139,200	Skip Kendall	27t	70-73-72-67	282	\$16,680	Kelly Gibson	51t	70-72-73-71	286	\$5,683
Joe Durant	5	68-69-73-66	276	\$96,000	Billy Mayfair	27t	71-69-72-70	282	\$16,680	John Maginnes	51t	71-72-73-70	286	\$5,683
Brad Faxon	6t	70-71-71-65	277	\$80,400	David Peoples	27t	71-67-72-72	282	\$16,680	Fulton Allem	56t	72-70-75-70	287	\$5,376
Lee Janzen	6t	67-71-71-68	277	\$80,400	Kenny Perry	27t	67-70-73-72	282	\$16,680	Trevor Dodds	56t	69-73-73-72	287	\$5,376
Steve Lowery	6t	67-69-69-72	277	\$80,400	John Cook	33t	71-70-72-70	283	\$12,411	Neal Lancaster	56t	71-70-76-70	287	\$5,376
Tim Herron	9	67-71-71-69	278	\$69,600	Chris DiMarco	33t	68-69-72-74	283	\$12,411	Chris Riley	56t	69-73-73-72	287	\$5,376
Craig Barlow	10t	70-70-71-68	279	\$57,600	Brad Fabel	33t	69-74-70-70	283	\$12,411	Mark Wiebe	56t	70-68-73-76	287	\$5,376
Doug Barron	10t	69-71-70-69	279	\$57,600	Brian Gay	33t	69-72-72-70	283	\$12,411	Michael Bradley	61t	70-72-71-75	288	\$5,208
Andrew Magee	10t	73-68-66-72	279	\$57,600	Mike Hulbert	33t	64-75-75-69	283	\$12,411	Dan Forsman	61t	70-72-77-69	288	\$5,208
Bob Tway	10t	71-68-71-69	279	\$57,600	Bob May	33t	67-75-69-72	283	\$12,411	Ben Bates	63t	72-71-73-73	289	\$5,088
Fred Couples	14t	67-72-71-70	280	\$40,800	Jerry Smith	33t	71-72-70-70	283	\$12,411	Matt Gogel	63t	72-69-75-73	289	\$5,088
Scott Dunlap	14t	70-70-71-69	280	\$40,800	Jay Delsing	40t	69-70-71-74	284	\$8,640	Kevin Wentworth	63t	74-69-71-75	289	\$5,088
Robin Freeman	14t	69-70-68-73	280	\$40,800	Fred Funk	40t	71-69-73-71	284	\$8,640	Nick Faldo	66t	71-72-72-75	290	\$4,896
Justin Leonard	14t	70-71-68-71	280	\$40,800	Dudley Hart	40t	70-68-72-74	284	\$8,640	Garrett Morrison	66t	69-73-76-72	290	\$4,896
Tommy Tolles	14t	72-67-71-70	280	\$40,800	Ryan Howison	40t	72-70-72-70	284	\$8,640	Charles Raulerson	66t	72-70-76-72	290	\$4,896
Cameron Beckmar	n 19t	69-73-68-71	281	\$26,100	Sean Murphy	40t	68-72-74-70	284	\$8,640	Joey Sindelar	66t	71-71-71-77	290	\$4,896
Russ Cochran	19t	72-68-69-72	281	\$26,100	David Toms	40t	71-68-73-72	284	\$8,640	Mike Sposa	66t	67-74-75-74	290	\$4,896
Paul Curry	19t	69-69-71-72	281	\$26,100	Grant Waite	40t	69-72-69-74	284	\$8,640	Esteban Toledo	71	73-69-75-74	291	\$4,752
Scott Gump	19t	66-68-74-73	281	\$26,100	Brian Watts	40t	70-71-70-73	284	\$8,640	Mike Brisky	72	70-73-76-73	292	\$4,704
Jerry Kelly	19t	69-73-71-68	281	\$26,100	Craig Parry	48t	70-69-72-74	285	\$6,288	Jay Haas	73	69-73-79-73	294	\$4,632
Greg Kraft	19t	70-69-75-67	281	\$26,100	Craig Perks	48t	71-67-75-72	285	\$6,288	Shaun Micheel	74	72-70-73-79	294	\$4,632

48t 72-66-71-76 285

\$6,288





TOURNAMENT RECORDS

LOWEST 72-HOLE SCORE

266 (-18) Vijay Singh, 2004

267 (-17) **K.J. Choi**, 2002

269 (-15) Gary Woodland, 2011

(low score in spring event)

270 (-14) Webb Simpson, 2011

270 (-14) **Adam Hadwin**, 2017

LOWEST 18-HOLE SCORE

61 Padraig Harrington, 2012 (1st round)

62 Jeff Sluman, 2004 (1st round)

62 Mark Calcavecchia, 2007 (3rd round)

62 Scott Piercy, 2012 (4th round)

62 Jim Herman, 2017 (1st round)

LOWEST 1ST ROUND SCORE

61 Padraig Harrington, 2012

LOWEST 2ND ROUND SCORE

63 David Toms, 2010

LOWEST 3RD ROUND SCORE

62 Mark Calcavecchia, 2007

LOWEST FINAL ROUND SCORE

62 Scott Piercy, 2012

63 Joe Durant, 2004

63 Boo Weekley, 2013

MOST ROUNDS WITH SCORE OF 65 OR LOWER, ONE TOURNAMENT

Vijay Singh, 2004

2 Justin Rose, 2011

Shaden Staff

MOST ROUNDS WITH SCORE OF 65 OR LOWER, CAREER

3 Vijay Singh

(1 in 2003, 2 in 2004)

3 Rod Pampling

(1 in 2002, 1 in 2004, 1 in 2006)

3 Justin Rose

(1 in 2004, 2 in 2011)

HIGHEST FIRST ROUND SCORE BY A WINNER

75 Mark Calcavecchia, 2007

HIGHEST FINAL ROUND SCORE BY A WINNER

71 Carl Pettersson. 2005

71 **Adam Hadwin**, 2017

LOWEST FIRST ROUND SCORE BY A WINNER

63 **K.J. Choi**, 2002

LOWEST FINAL ROUND SCORE BY A WINNER

65 **Paul Casey**, 2018

65 **John Huston**, 2000

65 **Vijay Singh**, 2004

COMEBACKS TO WIN AFTER 3RD ROUND

5 shots Paul Casey, 2018

5 shots **Charl Schwartzel**, 2016

4 shots **John Huston**, 2000

LOWEST SCORE, 1ST 2 ROUNDS

131 **K.J. Choi**, 2002

LOWEST SCORE, 1ST 3 ROUNDS

199 **K.J. Choi**, 2002

199 **Adam Hadwin**, 2017

LOWEST SCORE IN MIDDLE 2 ROUNDS

129 Mark Calcavecchia, 2007

130 Justin Rose, 2011

(*Names in bold are tournament champions.)

Padraig Harrington set the course record with a 61 in the first round in 2012.

TOURNAMENT RECORDS

LOWEST SCORE IN LAST 3 ROUNDS

199 Mark Calcavecchia, 2007

200 Patrick Cantlay, 2017

LOWEST SCORE IN LAST 2 ROUNDS

132 **John Huston**, 2000

132 Vijay Singh, 2004

132 Mark Calcavecchia, 2007

132 Nick Watney, 2010

132 Robert Garrigus, 2012

132 Kevin Streelman, 2013

HIGH 18-HOLE SCORE

90 John Daly, 2014 (2nd round)

89 Gary Leigh, 2002 (1st round)

HIGH 18-HOLE SCORE AFTER CUT

84 **Kevin Streelman**, 2008 (3rd round)

83 Nathan Green, 2009 (3rd round)

MOST TOURNAMENTS

17 Brian Gay

16 K.J. Choi

MOST 36-HOLE CUTS MADE

12 Charles Howell III

11 Jonathan Byrd, Stewart Cink, Nick Watney

MOST TOP 10 FINISHES

4 K.J. Choi

4 Luke Donald

4 Jim Furyk

4 Charles Howell III

MOST TOP 20 FINISHES

6 Jonathan Byrd

6 Jim Furyk

6 Retief Goosen

6 Charles Howell III

6 Matt Kuchar

6 Justin Leonard

Justin Rose

YOUNGEST WINNER

Jordan Spieth on 3/15/15

21 years, 7 months, 19 days

Sean O'Hair on 3/9/08

25 years, 6 months, 28 days

OLDEST WINNER

Mark Calcavecchia on 3/11/07

46 years, 8 months, 27 days

BEST SCORE BY FIELD

Tournament 70.73, 2012

Round 69.88, 2011, Round 3

HIGHEST SCORE BY FIELD

Tournament 72.97, 2008

Round 74.56, 2008, Round 2

Final Round 72.97, 2014

HIGHEST CUT

+3 2003, 2008, 2014, 2016 & 2018

LOWEST CUT

-1 2011 & 2012

(*Names in bold are tournament champions.)

TOP 25 MONEY WINNERS IN PGA TOUR EVENTS ON THE COPPERHEAD (updated thru 2018)

RANK	PLAYER	MONEY	RANK	PLAYER	MONEY
1	Retief Goosen	2,372,154	14	Kevin Streelman	1,264,236
2	K.J. Choi	2,307,949	15	Paul Casey	1,212,200
3	Jim Furyk	1,980,895	16	Gary Woodland	1,204,187
4	John Senden	1,956,899	17	Mark Calcavecchia	1,146,264
5	Sean O'Hair	1,759,379	18	Chad Campbell	1,129,366
6	Luke Donald	1,742,579	19	Webb Simpson	1,113,601
7	Vijay Singh	1,725,661	20	Kevin Na	1,101,511
8	Carl Pettersson	1,378,283	21	Ryan Moore	968,874
9	Jordan Spieth	1,363,410	22	Stewart Cink	921,409
10	Charles Howell III	1,360,531	23	Bill Haas	917,343
11	Charl Schwartzel	1,340,231	24	Justin Rose	916,888
12	Patrick Reed	1,317,037	25	Jonathan Byrd	875,789
13	Adam Hadwin	1,277,307			



TOURNAMENT RECORDS

HOLE	AVERAGE	RANK	EAGLES	BIRDIES	PAR	BOGEY	D-BOGEY	OTHER
1	4.67	18	80	3048	4042	517	60	11
2	4.11	8	0	931	5227	1435	156	9
3	4.19	3	2	671	5158	1759	152	16
4	3.03	13	0	1072	5474	1140	67	5
5	4.97	15	17	1612	4854	1142	113	9
6	4.21	2	5	719	4888	1943	180	22
7	4.06	12	6	1187	5086	1327	135	16
8	3.16	4	4	733	5185	1721	108	6
9	4.07	11	2	1038	5252	1357	98	10
10	4.104	9	3	915	5246	1473	108	12
11	4.79	16	60	2364	4525	739	62	7
12	3.98	14	5	1321	5340	1003	76	12
13	3.15	5	1	843	5268	1302	303	40
14	4.78	17	77	2284	4719	614	56	7
15	3.100	10	2	771	5492	1439	52	1
16	4.28	1	0	679	4749	1873	382	74
17	3.12	7	3	692	5534	1446	74	8
18	4.14	6	1	862	5070	1686	125	13
			268	21742	91109	23916	2307	278



HOLES-IN-ONE

4th hole None

8th hole Stewart Cink, 2012 (3rd round)

Scott Stallings, 2011 (3rd round) Cameron Tringale, 2011 (1st round)

Stewart Cink, 2003 (4th round)

13th hole Justin Leonard, 2010 (2nd round)

15th hole Mathias Gronberg, 2004 (2nd round)

Jonathan Byrd, 2015 (2nd round)

17th hole Kris Blanks, 2012 (4th round)

Ryan Moore, 2007 (1st round)

Jonathan Kaye, 2004 (1st round)

Stewart Cink is the only player with two aces on the Copperhead.

THE VALSPAR CHAMPIONSHIP AND THE COPPERHEADS

A HISTORY OF GOLF & GIVING



THE COPPERHEADS - PROFESSIONAL GOLF SINCE 1977

The 2019 Valspar Championship marks 43 years in which the Copperheads have presented professional golf to the Tampa Bay area.

THE BEGINNING

The organization now known as the Copperheads began as an effort to acquire professional golf by the government of Pinellas County. The St. Petersburg Open on the PGA TOUR had ended in 1964 and the Pinellas Chamber of Commerce was looking to bring professional golf back to the area. A young county employee named Dick Dailey successfully enlisted the support of Jack Lake, the publisher of the St. Petersburg Times, and Jim Dowdle, the general manager of WTOG-TV, in the effort

They were among those who formed The Founder's Club, the forerunner to the Copperheads, and successfully persuaded the Pepsi Mixed Team Championship to move from Doral Country Club in Miami to Bardmoor Country Club in Largo. The St. Petersburg Times reported on the first tournament:

Dec. 4, 1977: For the first time in 13 years, since the last St. Petersburg Invitational, the stars of the PGA TOUR returned to Tampa Bay, none with more of a flourish than 1976 U.S. Open winner Jerry Pate and 1977 U.S. Women's Open champion Hollis Stacy. They captured the Pepsi Mixed Team Championship (which later became the JCPenney Classic), born a year earlier in Miami, by one stroke over Curtis Strange and Nancy Lopez.

TWO KINDS OF TOURNAMENTS

The first 23 tournaments sponsored by the Copperheads were mixed team events of PGA TOUR and LPGA pros, usually held the week after Thanksgiving. The JCPenney Company took over the sponsorship in 1978 and forged a strong relationship with the Copperheads through the final event in 1999.

The Copperheads then turned to the PGA TOUR. The first two tournaments in 2000 and 2002 were "opposite" events played against World Golf Championship events. In 2003, the tournament moved to October as the final full field event of the year. Then in 2007, the Copperheads fulfilled a dream by taking their current spot on the Florida Swing in

March. The 2019 Valspar Championship marks the organization's 19th PGA TOUR event, not including the 2001 event which was cancelled.

2001

The field was gathered at Innisbrook for the Tampa Bay Classic when the tragic events of Tuesday, September 11, 2001 occurred. The tournament was subsequently cancelled, meaning that although this is the 43rd year for the Copperheads, the 2019 Valspar Championship is the 42nd event.

HALL OF FAMERS

More than 30 members of the World Golf Hall of Fame, including Arnold Palmer, Annika Sorenstam, Nick Faldo, Nancy Lopez, Curtis Strange, Beth Daniel, Phil Mickelson, Nick Price, Juli Inkster, Davis Love III, Meg Mallon, Laura Davies and Fred Couples have played in events sponsored by the Copperheads. Tiger Woods, future Hall of Famer, played in the 1996 JCPenney Classic and the 2018 Valspar Championship.

A HISTORY OF EXCELLENCE

Sixteen men have won PGA TOUR events sponsored by the Copperheads – and among them a winner of each Major Championship is represented. Vijay Singh, Charl Schwartzel and Jordan Spieth have The Masters; Spieth, Retief Goosen (twice) and Jim Furyk have claimed the U.S. Open; Mark Calcavecchia and Spieth won the British Open and Singh has two TOUR Championship victories. THE PLAYERS Championship, is also represented with K.J. Choi winning in 2011.

Winners of the JCPenney Classic also know their way to the victory ceremony at the Majors. Davis Love III, Jerry Pate, John Mahaffey and John Daly claimed PGA Championship titles (with Daly adding a British Open), Fred Couples won The Masters and Tom Kite and Curtis Strange are U.S. Open champions.

On the LPGA side, Laura Davies, Meg Mallon, Donna Andrews, Beth Daniel, Pat Bradley, Nancy Lopez, Juli Inkster, Hollis Stacy, Jan Stephenson, JoAnne Carner and Dottie Pepper have 36 Women's Majors among them.

Three PGA TOUR winners on the Copperhead have gone on later in that year to claim PGA TOUR Player of the Year honors - Spieth in 2015, Singh in 2004 and Furyk in 2010.

ARNOLD PALMER

The King played in four JCPenney Classics, the first in 1977 and the last in 1994. Look inside the Copperhead Clubhouse for an iconic picture of Palmer's last tee shot at Innisbrook.

PADRAIG HARRINGTON

The popular Irish star liked the Copperhead so much from watching on TV, he said he had to play it. He was 8th in his first try in 2010 - then set the course record with an opening round 61 in 12

PGA TOUR EVENT TWO-TIMERS


Retief Goosen (2003 & '09) and K.J. Choi ('02 & '06) are the only two pros to win PGA TOUR events twice on the Copperhead. They were in contention for a third in '10, playing in the final group, but it was Jim Furyk who won. Not surprisingly, Goosen has won the most money on the Copperhead at \$2.372 million followed closely by Choi.

DAVIS LOVE III AND BETH DANIEL

These two Carolinians formed a mighty team, winning the first tournament on the Copperhead, the 1990 JCPenney Classic. Then, five years later they did it again. They also had a 2nd in '92.



BETH DANIEL & DAVIS LOVE III
THE CAROLINA KIDS



LOCAL HERO HUSTON

The first full-field PGA TOUR event on the Copperhead teed off on October 19, 2000 with Mike Hulbert's opening round 64 setting the first PGA TOUR Tournament course record. By Sunday, local hero John Huston, a graduate of nearby Dunedin High School, was the first tournament winner. He closed with a blistering 65 to win by 3 shots.

Huston also teamed with another local, Amy Benz, to win the 1988 JCPenney Classic at Bardmoor. He is the only player to win in both the mixed team event and on the PGA TOUR in an event organized by the Copperheads.

PLAYOFFS

The playoff won by Charl Schwartzel in 2016 over Bill Haas was the eighth in an event organized by the Copperheads. The other two in PGA TOUR events came in 2012 as Luke Donald won a 4-way playoff with Jim Furyk, Robert Garrigus and Sang-Moon Bae and 2015 as Jordan Spieth beat Patrick Reed and Sean O'Hair.

In the last JCPenney Classic in 1999, John Daly and Laura Davies outlasted Paul Azinger and Se Ri Pak in the fifth mixed team playoff.

NUMBER 1

With his dramatic win in 2012, Luke Donald became the first winner on the Copperhead to move to the top spot in the Official World Golf Ranking by virtue of his victory.

In '04, Vijay Singh entered and left the tournament as the World #1.

Jordan Spieth became the OWGR's number one player later in the year he won the 2015 Valspar Championship. His victory advanced him to sixth at the time.



VIJAY SINGH \$10 MILLION MAN

\$10 MILLION MAN

One of the greatest individual years in golf history had a storied landmark at Innisbrook. In the final regular PGA TOUR event of the season, Vijay Singh became the first golfer ever to win \$10 million in a season with a dominating win in the 2004 Chrysler Championship. With a tournament-record score of 18-under 266, it was Singh's 9th win of the year.

MOVING DAY ADVENTURE

Mark Calcavecchia was in the parking lot Friday night heading home to West Palm Beach when he learned his 142 had made the cut for the weekend. He fired a thencourse-record 62 on Saturday and went on to win the 2007 PODS Championship by one shot.

BIG HITTER HAS HOT PUTTER

Gary Woodland is a big hitter even by the inflated standards of the PGA TOUR, but he put on a putting clinic to win for the first time in the 2011 Transitions Championship. Seventeen times he attempted a putt of up to 20 feet - and he made every single one to edge Webb Simpson by one shot.

THE IRON MEN

With his appearance in the 2015 Valspar Championship, Kenny Perry matched Rocco Mediate for the most appearances in events sponsored by the Copperheads at 22. Both played in 12 mixed team and 10 PGA TOUR events. John Huston is the only other player to participate in 20 events organized by the Copperheads.

MULTIPLE WINNERS

All but one of the 16 individuals to win PGA TOUR events on the Copperhead have also won other titles, topped by Vijay Singh with 34. Adam Hadwin (2017) is the exception. Carl Pettersson (2005), Gary Woodland (2011) and Kevin Streelman (2013) are the other three winners whose first PGA TOUR title came in the Valspar Championship.

LARRY PACKARD

The Copperhead was the masterpiece of noted architect Larry Packard who worked on more than 600 courses in his career. He designed the Copperhead with championship golf in mind, and saw his dream come to fruition in 1990 when the first JCPenney Classic was held on it. The course was recently selected in a survey of PGA TOUR pros as one of the 10 best on the PGA TOUR.

Packard made his home at Innisbrook for many years and was a familiar figure during tournament competition, almost always attired in a plaid jacket. He passed away in 2014 at age 101.



BIRDIES FOR TAMPA BAY CHARITIES

Now in its 19th year, the Birdies for Tampa Bay Charities program of the Valspar Championship has become one of the most successful of its kind in the country.

Birdies for Tampa Bay Charities is a fundraising program designed to give charities an opportunity to raise money for their organizations based on the number of birdies made by contestants during the Valspar Championship. Charities retain 100% of the pledges collected for their organization. Birdies for Tampa Bay Charities allows any locally-based non-profit organization to be a part of the Valspar Championship.

28

YEAR	PLACE	NAME	1	2	3	4	TOTAL	TO PAR	WINNINGS
2018	16t	Ancer, Abraham	72	73	67	69	281	-3	\$77,295
2007	74t	Armour, Ryan	69	73	75	76	293	9	\$10,070
2008	23t	Armour, Ryan	69	73	72	72	286	2	\$44,671
010	mc	Armour, Ryan	75	72	, _	, _	147	cut	Ψ 1 1,07 1
1018	40t	Armour, Ryan	73	71	71	69	284	0	\$24,700
2017	41t	Blaum, Ryan	68	73	75	68	284	0	\$21,451
2018	16t	Blaum, Ryan	73	69	70	69	281	-3	\$77,295
								-5 1	
013	38t	Blixt, Jonas	75	69	72	69	285		\$23,650
2014	mc	Blixt, Jonas	75	71			146	cut	
2015	mc	Blixt, Jonas	74	75			149	cut	
2016	22t	Blixt, Jonas	70	73	74	68	285	11	\$52,959
2017	22t	Blixt, Jonas	69	71	72	69	281	-3	\$60,480
:011	mc	Bradley, Keegan	73	69			142	cut	
016	mc	Bradley, Keegan	67	79			146	cut	
017	58t	Bradley, Keegan	67	73	75	73	288	4	\$13,923
2018	31t	Bradley, Keegan	69	70	73	71	283	-1	\$35,316
012	mc	Brown, Scott	75	71			146	cut	
:013	27t	Brown, Scott	70	70	72	71	283	-1	\$40,700
014	mc	Brown, Scott	77	69	<i>,</i> –	, ,	146	cut	ψ . ο,, ο ο
015	mc	Brown, Scott	70	74			144	cut	
	7t		70	69	72	71	282	-2	¢107.407
2016		Brown, Scott			12	/ 1			\$197,487
2017	mc	Brown, Scott	76	76			152	cut	
2018	64t	Brown, Scott	72	71	72	73	288	4	\$13,585
2016	mc	Burgoon, Bronson	80	70			150	cut	
.018	12t	Burns, Sam	71	69	67	73	280	-4	\$131,625
2013	mc	Cantlay, Patrick	70	76			146	cut	
.017	2	Cantlay, Patrick	71	66	66	68	271	-13	\$680,400
008	42t	Casey, Paul	67	72	75	75	289	5	\$18,550
2011	37t	Casey, Paul	64	71	71	74	280	-4	\$23,650
012	mc	Casey, Paul	70	76	, ,	, ,	146	cut	Ψ20,000
014		- ·	72	75			147		
	mc •	Casey, Paul		68	71	65		cut	¢1 170 000
018	1	Casey, Paul	70			65	274	-10	\$1,170,000
013	21t	Castro, Roberto	69	73	68	72	282	-2	\$55,000
014	mc	Castro, Roberto	75	74			149	cut	
2015	mc	Castro, Roberto	76	72			148	cut	
016	mc	Castro, Roberto	75	71			146	cut	
012	16t	Cauley, Bud	68	71	69	68	276	-8	\$85,250
2013	wd	Cauley, Bud	74				74	wd	
017	58t	Cauley, Bud	70	72	76	70	288	4	\$13,923
018	mc	Cauley, Bud	78	73			151	cut	+,
004	mc	Cejka, Alex	72	75			147	cut	
2005	20t	Cejka, Alex	70	73	69	72	284	0	\$55,271
		The state of the s							
800	47t	Cejka, Alex	69	72	73	76	290	6	\$14,013
009	mc	Cejka, Alex	79	77			156	cut	
010	55t	Cejka, Alex	69	69	74	74	286	2	\$12,150
011	57t	Cejka, Alex	73	68	67	75	283	-1	\$12,210
012	mc	Cejka, Alex	70	74			144	cut	
015	53t	Cejka, Alex	67	73	73	74	287	3	\$13,468
017	14t	Cejka, Alex	68	70	72	69	279	-5	\$110,250
018	40t	Cejka, Alex	73	72	71	68	284	0	\$24,700
000	mc	Choi, K.J.	73	72		00	145	cut	Ψ2 1,7 0 0
002	1	Choi, K.J.	63	68	68	68	267	-17	\$468,000
	40t					70		-17	-
003		Choi, K.J.	71	74	71	70	286		\$19,200
004	mc .	Choi, K.J.	73	71			144	cut	
005	wd	Choi, K.J.	79				79	wd	
006	1	Choi, K.J.	68	66	70	67	271	-13	\$954,000
007	6t	Choi, K.J.	69	69	67	72	277	-7	\$184,175
009	mc	Choi, K.J.	70	74			144	cut	
010	2	Choi, K.J.	69	69	67	67	272	-12	\$583,200
011	mc	Choi, K.J.	69	75			144	cut	
012	46t	Choi, K.J.	71	70	73	67	281	-3	\$15,246
012	21t	Choi, K.J.	69	67	76	70	282	-3 -2	\$55,000
014	44t	Choi, K.J.	72	72	69	75	288	4	\$15,891
2015	mc	Choi, K.J.	74	74		70	148	cut	
2016	62t	Choi, K.J.	74	67	72	78	291	7	\$13,237
2017	mc	Choi, K.J.	73	74			147	cut	



YEAR	PLACE	NAME	1	2	3	4	TOTAL	TO PAR	WINNINGS
2002	41t	Cink, Stewart	73	70	72	70	285	1	\$8,620
2003	58t	Cink, Stewart	72	72	73	73	290	6	\$10,608
2004	mc	Cink, Stewart	72	71			143	cut	
2005	3t	Cink, Stewart	71	70	71	67	279	-5	\$216,164
2006	19t	Cink, Stewart	69	69	72	71	281	-3	\$62,010
2008	2t	Cink, Stewart	66	73	69	74	282	-2	\$294,592
2010	mc	Cink, Stewart	78	70			148	cut	
2011	11t	Cink, Stewart	68	70	67	70	275	-9	\$132,000
2012	70t	Cink, Stewart	67	74	72	73	286	2	\$10,890
2013	14t	Cink, Stewart	76	68	68	68	280	-4	\$99,000
2014	mc	Cink, Stewart	74	73			147	cut	
2015	60t	Cink, Stewart	69	73	75	71	288	4	\$12,862
2016	mc	Cink, Stewart	74	80			154	cut	
2017	27t	Cink, Stewart	69	71	71	71	282	-2	\$39,346
2018	31t	Cink, Stewart	70	72	75	66	283	-1	\$35,316
2016	mc	Connelly, Austin	74	79			153	cut	
2018	16t	Conners, Corey	67	69	68	77	281	-3	\$77,295
2018	40t	Cook, Austin	73	70	69	72	284	0	\$24,700
2008	mc	Day, Jason	71	76			147	cut	
2009	mc	Day, Jason	72	73			145	cut	
2010	61t	Day, Jason	72	72	71	72	287	3	\$11,718
2011	51t	Day, Jason	70	71	65	76	282	-2	\$12,943
2012	20t	Day, Jason	69	72	67	69	277	-7	\$53,838
2013	43t	Day, Jason	70	72	75	69	286	2	\$16,74
2017	27t	DeChambeau, Bryson	67	70	72	73	282	-2	\$39,346
2018	wd	DeChambeau, Bryson	76				76	wd	
2002	22t	Donald, Luke	72	67	72	70	281	-3	\$24,960
2003	58t	Donald, Luke	76	69	72	73	290	6	\$10,608
2010	6t	Donald, Luke	71	68	67	71	277	-7	\$187,650
2012	1	Donald, Luke	67	68	70	66	271	-13	\$990,000
2013	4t	Donald, Luke	70	72	67	69	278	-6	\$227,333
2014	4t	Donald, Luke	71	72	67	70	280	-4	\$235,600
2015	53t	Donald, Luke	72	68	73	74	287	3	\$13,468
2016	22t	Donald, Luke	75	69	71	70	285	1	\$52,959
2017	mc	Donald, Luke	71	73	71	77	144	cut	¢17.505
2018	64t	Donald, Luke	70	74	71	73	288	4	\$13,585
2007	mc	Dufner, Jason	75 71	71	70	70	146	cut	¢07.700
2009 2010	17t 28t	Dufner, Jason	71 70	71 74	70 70	70 69	282 283	-2 -1	\$83,700 \$30,946
	28t	Dufner, Jason	68	70	70	69	263 279	-1 -5	\$34,283
2011 2012	10t	Dufner, Jason	66	66	72	71	279 274	-5 -10	\$132,000
2012	21t	Dufner, Jason Dufner, Jason	71	66	74	71	282	-2	\$55,000
2013	14t	Dufner, Jason	71	73	68	70	283	-2 -1	\$94,050
2014	24t	Dufner, Jason	70	73 71	71	70	282	-1 -2	\$44,643
2015	22t	Dufner, Jason	72	71	72	70	285	1	\$52,959
2017	11t	Dufner, Jason	68	71	72	67	278	-6	\$144,900
2017	mc	Dufner, Jason	74	72	12	07	146	cut	\$144,900
2018	mc	Duncan, Tyler	76	74			150	cut	
2003	34t	Els, Ernie	70	74	70	71	285	1	\$24,240
2006	6t	Els, Ernie	69	66	70	72	277	-7	\$177,550
2008	mc	Els, Ernie	73	73	, 0	12	146	cut	Ψ177,550
2012	5t	Els, Ernie	70	67	68	67	272	-12	\$193,187
2012	mc	Els, Ernie	72	74	00	07	146	cut	Ψ133,107
2015	mc	Els, Ernie	69	77			146	cut	
2016	mc	Els, Ernie	77	75			152	cut	
2017	mc	Els, Ernie	71	73			144	cut	
2018	64t	Els, Ernie	71	74	72	71	288	4	\$13,585
2012	mc	English, Harris	76	69	12	7.1	145	cut	Ψ10,000
2012	7t	English, Harris	68	69	73	69	279	-5	\$148,893
2014	38t	English, Harris	72	69	74	72	287	3	\$23,940
2015	10t	English, Harris	69	72	74	65	280	-4	\$126,428
2016	mc	English, Harris	73	74	, ,	33	147	cut	Ψ120,720
2017	27t	English, Harris	77	65	69	71	282	-2	\$39,346
2018	mc	English, Harris	75	75	55		150	cut	Ψ00,0 1 0
2015	mc	Finau, Tony	73	78			151	cut	
2016	mc	Finau, Tony	73	73			146	cut	
2017	5	Finau, Tony	67	72	70	64	273	-11	\$252,000
2018	mc	Finau, Tony	74	74	. 0	0 1	148	cut	\$202,000
	0								

YEAR 2004	PLACE mc	NAME Furyk, Jim	1 72	2 71	3	4	TOTAL 143	TO PAR	WINNINGS
2009	52t	Furyk, Jim	65	78	72	74	289	5	\$12,466
2009 2010	1	Furyk, Jim	67	68	67	69	271	-13	\$972,000
2011	13t	Furyk, Jim	67	70	69	70	276	-8	\$110,000
2012	2t	Furyk, Jim	66	70	66	69	271	-13	\$410,667
2012	7t	Furyk, Jim	72	69	67	71	279	-15 -5	\$148,893
2014	20t	Furyk, Jim	71	69	71	73	284	Ö	\$64,068
2015	40t	Furyk, Jim	69	73	71	71	284	E	\$23,600
2013	40t 41t	Furyk, Jim	69	73	70	72	284	O	\$21,451
2018	7	Furyk, Jim	70	73	69	66	278	-6	\$217,750
2007	59t	Garcia, Sergio	70	71	74	73	288	4	\$11,607
2010	41t	Garcia, Sergio	73	71	71	69	284	Ē	\$19,980
2011	15t	Garcia, Sergio	68	66	72	71	277	-7	\$88,000
2012	16t	Garcia, Sergio	68	68	70	70	276	-8	\$85,250
2013	7t	Garcia, Sergio	71	67	72	69	279	-5	\$148,893
2018	4	Garcia, Sergio	70	72	69	65	276	-8	\$312,000
2015	mc	Garnett, Brice	75	75	03	03	150	cut	Ψ312,000
2013	31t	Garnett, Brice	73	69	70	71	283	-1	\$35,316
2000	33t	Gay, Brian	69	72	72	70	283	-1	\$12,411
2002		Gay, Brian	69	76	12	70	145	cut	\$12,411
2002	mc mc		77	73			150	cut	
	mc EO+	Gay, Brian	69	73	77	69	284		\$11,967
2004	50t	Gay, Brian			73	69		0	\$11,967
2005	mc Ot	Gay, Brian	76 6.4	79 71	70	77	155	cut	¢140.400
2006	9t	Gay, Brian	64	71	70	73	278	-6	\$148,400
2007	4t	Gay, Brian	69	72	66	69	276	-8	\$233,200
2008	mc	Gay, Brian	73	77	70	70	150	cut	#1 4 COO
2009	46t	Gay, Brian	71	69	78	70	288	4	\$14,688
2010	63t	Gay, Brian	71	70	71	76	288	4	\$11,340
2011	37t	Gay, Brian	67	73	67	73	280	-4	\$23,650
2012	55t	Gay, Brian	70	70	72	71	283	-1	\$12,265
2013	mc	Gay, Brian	74	75			149	cut	440.474
2014	77t	Gay, Brian	75	69	75		219	dnf	\$10,431
2016	mc	Gay, Brian	77	79			156	cut	
2017	mc	Gay, Brian	71	72			143	cut	
2018	mc	Gay, Brian	73	74			147	cut	
2004	mc	Glover, Lucas	74	72			146	cut	
2005	35t	Glover, Lucas	68	72	72	74	286	2	\$23,938
2006	31t	Glover, Lucas	69	71	72	71	283	-1	\$29,415
2007	4t	Glover, Lucas	72	68	67	69	276	-8	\$233,200
2008	52t	Glover, Lucas	71	72	74	74	291	7	\$12,235
2009	mc	Glover, Lucas	71	74			145	cut	
2010	25t	Glover, Lucas	69	75	69	69	282	-2	\$44,100
2011	20t	Glover, Lucas	73	64	72	69	278	-6	\$55,481
2012	mc	Glover, Lucas	70	75			145	cut	
2013	38t	Glover, Lucas	69	74	70	72	285	1	\$23,650
2014	mc	Glover, Lucas	75	72			147	cut	// # //
2015	24t	Glover, Lucas	69	69	72	72	282	-2	\$44,643
2016	mc	Glover, Lucas	75	74			149	cut	
2017	18t	Glover, Lucas	68	70	69	73	280	-4	\$85,050
2018	74t	Glover, Lucas	70	72	73	76	291	7	\$12,415
2014	mc	Grace, Branden	74	73			147	cut	
2016	37t	Grace, Branden	72	72	70	73	287	3	\$28,731
2018	8t	Grace, Branden	73	68	68	70	279	-5	\$182,000
2017	mc	Gribble, Cody	74	69			143	cut	
2006	58t	Haas, Bill	69	72	75	73	289	5	\$11,713
2007	mc	Haas, Bill	74	72			146	cut	
2008	30t	Haas, Bill	70	73	72	72	287	3	\$32,197
2009	mc	Haas, Bill	73	73			146	cut	
2010	16t	Haas, Bill	70	71	71	68	280	-4	\$83,700
2011	mc	Haas, Bill	72	71			143	cut	
2014	14t	Haas, Bill	69	73	72	69	283	-1	\$94,050
2016	2	Haas, Bill	71	67	67	72	277	-7	\$658,800
2017	41t	Haas, Bill	70	72	73	69	284	0	\$21,451
2018	49t	Haas, Bill	73	68	73	72	286	2	\$15,431
2014	14t	Hadley, Chesson	75	70	67	71	283	-1	\$94,050
2015	44t	Hadley, Chesson	73	69	70	73	285	1	\$19,470
2016	69t	Hadley, Chesson	68	76	77	73	294	10	\$12,383
		Hadley, Chesson	00	75			150	cut	Ψ.Σ,000



YEAR 2015	PLACE 71	NAME Hadwin, Adam	1 68	2 75	3 75	4 76	TOTAL 294	TO PAR 10	WINNINGS \$11,682
2016	mc	Hadwin, Adam	79	69			148	cut	
2017	1	Hadwin, Adam	68	64	67	71	270	-14	\$1,134,000
2018	12t	Hadwin, Adam	71	70	71	68	280	-4	\$131,625
2016	69t	Hagy, Brandon	70	73	71	80	294	10	\$12,383
2018	mc	Harkins, Brandon	72	74			146	cut	
2012	mc	Harman, Brian	74	69			143	cut	
2013	14t	Harman, Brian	67	70	72	71	280	-4	\$99,000
2014	25t	Harman, Brian	71	70	73	71	285	1	\$42,587
2016	mc	Harman, Brian	70	76			146	cut	
2017	mc	Harman, Brian	75	72			147	cut	
2015	mc	Harman, Brian	72	74			146	cut	
2016	mc	Henley, Russell	72	74			146	cut	
2017	9t	Henley, Russell	64	71	75	67	277	-7	\$176,400
2013	mc	Herman, Jim	72	78			150	cut	
2016	mc	Herman, Jim	73	76			149	cut	
2017	3t	Herman, Jim	62	71	71	68	272	-12	\$365,400
2006	mc	Hoffman, Charley	76	83			159	cut	, ,
2007	27t	Hoffman, Charley	72	69	67	74	282	-2	\$36,040
2008	mc	Hoffman, Charley	70	76	0,	, ,	146	cut	400,010
2009	19t	Hoffman, Charley	74	68	69	72	283	-1	\$58,725
2011	37t	Hoffman, Charley	68	71	70	71	280	-4	\$23,650
2012	14t	Hoffman, Charley	69	71	67	68	275	-9	\$101,75C
2012	75t	Hoffman, Charley	71	70	77	77	295	11	\$10,395
2013	25t	Hoffman, Charley	70	72	67	76	285	1	\$42,587
2014		- · · · · · · · · · · · · · · · · · · ·	70 79	76	07	70	155	cut	Ψ42,307
	mc	Hoffman, Charley Hoffman, Charley	69	70 72	67	75	283	-1	¢17∧ 71 /
2016	11t				67	75			\$130,714
2017	mc	Hoffman, Charley	73	74			147	cut	
2018	mc	Hoffman, Charley	75	75	71	71	150	cut	¢ 40 F03
2014	25t	Hoffmann, Morgan	74	69	71	71	285	1	\$42,587
2015	mc	Hoffmann, Morgan	72	76			148	cut	
2016	mc	Hoffmann, Morgan	74	75			149	cut	
2017	52t	Hoffmann, Morgan	69	72	70	75	286	2	\$14,773
2016	mc	Hoge, Tom	77	69			146	cut	
2018	mc	Hoge, Tom	75	72			147	cut	
2014	mc	Homa, Max	72	75			147	cut	
2015	mc	Homa, Max	73	75			148	cut	
2011	mc	Horschel, Billy	73	75			148	cut	
2013	56t	Horschel, Billy	70	73	74	71	288	4	\$12,320
2017	mc	Horschel, Billy	75	73			148	cut	
2018	mc	Horschel, Billy	74	72			146	cut	
2017	mc	Hossler, Beau	74	69			143	cut	
2018	mc	Hossler, Beau	75	72			147	cut	
2000	mc	Howell III, Charles	71	73			144	cut	
2003	24t	Howell III, Charles	66	71	74	73	284	0	\$35,520
2004	50t	Howell III, Charles	68	71	72	73	284	0	\$11,967
2005	16t	Howell III, Charles	67	71	74	71	283	-1	\$82,150
2006	mc	Howell III, Charles	73	72			145	cut	,
2007	6t	Howell III, Charles	70	74	68	65	277	-7	\$184,175
2008	65t	Howell III, Charles	71	74	75	74	294	10	\$11,077
2009	2t	Howell III, Charles	71	66	71	69	277	-7	\$475,200
2010	28t	Howell III, Charles	72	70	70	71	283	-1	\$30,946
2011	mc	Howell III, Charles	71	71	, 0	, ·	142	cut	ΨΟΟ,Ο ΤΟ
2014	14t	Howell III, Charles	71	70	74	68	283	-1	\$94,050
2015	10t	Howell III, Charles	70	70	72	68	280	-4	\$126,428
2015	5t	Howell III, Charles	67	72	70	72	281	-3	\$268,400
		· · · · · · · · · · · · · · · · · · ·				72 74	285	-3 1	
2017	49t	Howell III, Charles Howell III, Charles	67 75	71	73				\$15,918
2018	40t		75 77	70	70	69	284	0	\$24,700
2018	mc	Hughes, Mackenzie	73	74			147	cut	
2012	mc	Huh, John	74	74			148	cut	
2013	mc	Huh, John	75 77	71			146	cut	
2014	mc	Huh, John	73	74	7.0	7.0	147	cut	***
2015	33t	Huh, John	71	70	72	70	283	-1	\$30,51
2016	22t	Huh, John	71	71	69	74	285	1_	\$52,959
2017	9t	Huh, John	69	70	69	69	277	-7	\$176,400
2018	mc	Huh, John	75	73			148	cut	
2014	mc	Hurley III, Billy	76	73			149	cut	
2015	17t	Hurley III, Billy	69	71	70	71	281	-3	\$77,205
	mc	Hurley III, Billy	76	74			150	cut	
2016	THE	riditely iii, Dilly	, 0						
2016 2017	mc	Hurley III, Billy	71	72			143	cut	

YEAR	PLACE	NAME	1	2	3	4	TOTAL	TO PAR	WINNINGS
2004	mc	Jacobson, Freddie	75	71			146	cut	
2014	20t	Jacobson, Freddie	70	71	70	73	284	0	\$64,068
2015	47t	Jacobson, Freddie	72	71	74	69	286	2	\$15,359
2016	mc	Jacobson, Freddie	74	77			151	cut	
2017	mc	Jacobson, Freddie	77	70			147	cut	
2018	49t	Jaeger, Stephan	71	74	71	70	286	2	\$15,431
2008	mc	Johnson, Dustin	75	75			150	cut	
2010	mc	Johnson, Dustin	72	73			145	cut	
2005	mc	Johnson, Zach	73	73			146	cut	
2006	55t	Johnson, Zach	73	71	72	72	288	4	\$12,084
2007	14t	Johnson, Zach	71	71	66	72	280	-4	\$90,100
2009	mc	Johnson, Zach	74	70			144	cut	
2010	85t	Johnson, Zach	73	70	77		220	dnf	\$9,126
2011	20t	Johnson, Zach	70	68	68	72	278	-6	\$55,481
2012	46t	Johnson, Zach	71	68	72	70	281	-3	\$15,246
2013	mc	Johnson, Zach	77	76			153	cut	
2018	16t	Johnson, Zach	73	68	69	71	281	-3	\$77,295
2008	59t	Jones, Matt	72	72	73	75	292	8	\$11,713
2010	mc	Jones, Matt	71	77			148	cut	
2011	67t	Jones, Matt	69	70	71	76	286	2	\$11,275
2012	mc	Jones, Matt	70	74			144	cut	
1013	mc	Jones, Matt	74	74			148	cut	
.016	22t	Kang, Sung	72	68	72	73	285	1	\$52,959
:017	73	Kang, Sung	74	71	74	71	290	6	\$12,610
2017	mc	Kang, Sung	74	71			145	cut	
1012	55t	Kang, Sung	68	73	71	71	283	-1	\$12,265
:011	20t	Kaymer, Martin	68	70	71	69	278	-6	\$55,481
013	mc	Kaymer, Martin	74	76			150	cut	
016	mc	Kaymer, Martin	70	76			146	cut	
016	mc	Kim, Michael	78	77			155	cut	
017	52t	Kim, Michael	70	71	75	70	286	2	\$14,773
2018	mc	Kim, Michael	74	72			146	cut	*,
2016	mc	Kim, Si Woo	78	76			154	cut	
2018	59t	Kim, Si Woo	71	72	74	70	287	3	\$14,170
2017	mc	Kim, Si Woo	81		, .	, 0	81	wd	Ψ. 1,17 Ο
2016	53t	Kim, Whee	72	71	72	74	289	5	\$14,396
2017	mc	Kim, Whee	75		, _		75	wd	ψ. 1,000
2018	49t	Kim, Whee	68	74	72	72	286	2	\$15,431
2011	mc	Kirk, Chris	75	75	, _	, _	150	cut	Ψ.Θ, 1Θ1
2016	42t	Kirk, Chris	72	72	75	69	288	4	\$19,309
2017	mc	Kirk, Chris	74	73	, 0	03	147	cut	Ψ15,005
2018	49t	Kirk, Chris	70	71	74	71	286	2	\$15,431
2014	mc	Kisner, Kevin	70	76	, ,	, ,	146	cut	φ10, 101
2015	60t	Kisner, Kevin	71	72	73	72	288	4	\$12,862
016	33t	Kizzire, Patton	71	73	70	72	286	2	\$35,303
017	mc	Kizzire, Patton	70	75 75	70	12	145	cut	ψ00,000
012		Knost, Colt	72	73			145		
013	mc 70t	Knost, Colt	71	72	74	75	292	cut 8	\$10,835
015	mc	Knost, Colt	76	71	74	75	147	cut	Ψ10,000
016		Knost, Colt	73	75			148	cut	
018	mc mc	Knost, Colt	77	73 78			155		
	mc		71					cut	
2011	mc 2F+	Knox, Russell	70	74 77	70	72	145	cut	¢ 40 E07
014	25t	Knox, Russell		73	70		285	1	\$42,587
015	33t	Knox, Russell	69	71	70	73	283	-1	\$30,511
016	56t	Knox, Russell	75 70	69	70	76	290	6	\$13,725
017	mc	Knox, Russell	70	74	00	70	144	cut	¢77.00F
018	16t	Knox, Russell	69	74	66	72	281	-3	\$77,295
011	mc	Kokrak, Jason	71	75			146	cut	
012	mc	Kokrak, Jason	74	74			148	cut	
013	mc	Kokrak, Jason	75	73			148	cut	
014	14t	Kokrak, Jason	74	68	68	73	283	-1	\$94,050
015	7t	Kokrak, Jason	68	73	70	68	279	-5 _.	\$183,883
016	mc	Kokrak, Jason	74	73			147	cut	
017	58t	Kokrak, Jason	68	71	74	75	288	4	\$13,923
018	8t	Kokrak, Jason	72	67	72	68	279	-5	\$182,000
:017	65t	Kraft, Kelly	72	70	74	74	290	6	\$13,167
1018	31t	Kraft, Kelly	68	70	70	75	283	-1	\$35,316



YEAR	PLACE	NAME	1	2	3	4	TOTAL	TO PAR	WINNINGS
2002	9t	Kuchar, Matt	70	69	70	70	279	-5	\$67,600
2004	20t	Kuchar, Matt	69	72	66	72	279	-5	\$58,250
2007	mc	Kuchar, Matt	68	78			146	cut	
2009	12t	Kuchar, Matt	72	68	69	72	281	-3	\$105,840
2012	10t	Kuchar, Matt	73	67	69	65	274	-10	\$132,000
2013	14t	Kuchar, Matt	72	68	71	69	280	-4	\$99,000
2014	38t	Kuchar, Matt	73	71	69	74	287	3	\$23,940
2014	33t		70	70	68	75	283	-1	\$30,51
		Kuchar, Matt							
2016	11t	Kuchar, Matt	71	70	74	68	283	-1	\$130,71
2017	22t	Kuchar, Matt	69	69	73	70	281	-3	\$60,480
2018	40t	Kuchar, Matt	71	72	72	69	284	0	\$24,70
2010	28t	Laird, Martin	70	70	73	70	283	-1	\$30,94
2011	5t	Laird, Martin	66	70	68	70	274	-10	\$180,12
2012	mc	Laird, Martin	73	69			142	cut	
2013	70t	Laird, Martin	73	71	73	75	292	8	\$10,83
2015	33t	Laird, Martin	69	72	74	68	283	-1	\$30,5
2016	mc	Laird, Martin	72	75			147	cut	
2017	mc	Laird, Martin	73	73			146	cut	
2018	mc	Laird, Martin	75	72			147	cut	
2013	30t	Langley, Scott	72	70	70	72	284	0	\$31,96
		9 3.							\$31,96 \$387,60
2014	3	Langley, Scott	71	69	69	70	279	-5	
2015	63t	Langley, Scott	71	72	75	71	289	5	\$12,44
2014	mc	Lee, Danny	68	79			147	cut	
2015	7t	Lee, Danny	72	69	71	67	279	-5	\$183,88
2016	wd	Lee, Danny	70	72	70		212	cut	
2017	22t	Lee, Danny	72	69	70	70	281	-3	\$60,480
2018	mc	Lee, Danny	74	77			151	cut	
2003	6t	Love III, Davis	69	72	72	66	279	-5	\$160,80
2003	mc	Love III, Davis	72	73	12	00	145	cut	Ψ100,00
2004			68	69	70	76	283	-1	\$82,15
	16t	Love III, Davis			70	76			\$6Z,IS
2008	mc	Love III, Davis	75	72			147	cut	
2014	70t	Love III, Davis	74	70	71	77	292	8	\$11,22
2018	mc	Love III, Davis	77	75			152	cut	
2011	mc	Lovemark, Jamie	69	76			145	cut	
2012	44t	Lovemark, Jamie	70	67	69	74	280	-4	\$18,700
2016	37t	Lovemark, Jamie	70	71	72	74	287	3	\$28,73
2017	27t	Lovemark, Jamie	69	69	74	70	282	-2	\$39,34
2018	16t	Lovemark, Jamie	72	73	68	68	281	-3	\$77,29
2004	mc	Mahan, Hunter	78	71	00	00	149	cut	Ψ11,23
2005	63t		73	71	71	76	291	7	¢11.20
		Mahan, Hunter				76			\$11,28
2006	44t	Mahan, Hunter	70	72	70	74	286	2	\$15,64
2007	mc	Mahan, Hunter	68	77			145	cut	
2008	23t	Mahan, Hunter	72	70	73	71	286	2	\$44,67
2016	53t	Mahan, Hunter	73	72	71	73	289	5	\$14,39
2017	56t	Mahan, Hunter	71	68	73	75	287	3	\$14,30
2016	mc	Malnati, Peter	75	72			147	cut	
2017	mc	Malnati, Peter	71	72			143	cut	
2018	mc	Malnati, Peter	75	76			151	cut	
2014		Martin, Ben	78	72			150	cut	
2014 2017	mc 52t	Martin, Ben Martin, Ben	78 75	72 67	68	76	286		\$14,77
								2	
2018	46t	Martin, Ben	75	69	73	68	285	1	\$18,93
2018	74t	Meyer, Dylan	70	74	76	71	291	7	amateı
2003	mc	Mickelson, Phil	80	74			154	cut	
2004	mc	Mickelson, Phil	71	76			147	cut	
2017	11t	Mitchell, Keith	69	70	71	68	278	-6	\$144,90
2015	40t	Molinari, Francesco	70	72	70	72	284	E	\$23,60
2016	mc	Molinari, Francesco	71	77		. –	148	cut	+,
2005	mc	Moore, Ryan	73	75			148	cut	
				71	60	70	278	-6	¢140.40
2007	8t	Moore, Ryan	69		68	70			\$148,40
2008	mc	Moore, Ryan	70	80		7.0	150	cut	
2009	19t	Moore, Ryan	70	72	71	70	283	-1	\$58,72
2010	80t	Moore, Ryan	71	73	74		218	dnf	\$9,66
2011	44t	Moore, Ryan	67	69	74	71	281	-3	\$16,23
2012	mc	Moore, Ryan	72	75			147	cut	
2013	mc	Moore, Ryan	78	74			152	cut	
2015	5	Moore, Ryan	69	68	67	72	276	-8	\$236,00
2016	3	Moore, Ryan	70	69	69	71	279	-5	\$414,80
2017	18t	Moore, Ryan	69	72	68	71	280	-4	\$85,05
2018	mc	Moore, Ryan	74	73			147	cut	

2016 22t	YEAR	PLACE	NAME	11	2	3	4	TOTAL	TO PAR	WINNINGS
2004										
2005 57t Na, Kevin 72 73 73 289 5 \$11.81: 2006 mc Na, Kevin 72 73 145 cut 2007 mc Na, Kevin 74 73 147 cut 2008 mc Na, Kevin 76 76 wd 2009 8t Na, Kevin 76 76 wd 2009 8t Na, Kevin 76 76 wd 2009 8t Na, Kevin 70 72 71 67 280 -4 \$151.20 2010 72t Na, Kevin 72 70 74 216 dnf \$10.42 2011 44t Na, Kevin 77 68 68 69 77 27 86 281 -3 \$16.25 2011 44t Na, Kevin 77 68 68 69 77 27 86 281 -3 \$16.25 2012 10t A, Kevin 77 68 68 69 77 27 86 281 -3 \$16.25 2013 10t Na, Kevin 70 68 69 77 27 86 281 -3 \$152.00 2014 37 Na, Kevin 70 68 69 77 27 128 46 \$152.00 2015 10t Na, Kevin 70 68 67 73 76 280 44 \$152.00 2016 22t Na, Kevin 75 70 73 66 280 -4 \$152.00 2017 mc Na, Kevin 75 70 72 285 1 145 cut 2006 10t O'Har, Sean 73 69 69 69 145 cut 2007 mc O'Har, Sean 76 69 145 cut 2008 1 O'Har, Sean 76 77 71 69 280 -4 \$132.50 2009 mc O'Har, Sean 76 69 145 cut 2009 mc O'Har, Sean 77 77 16 9 280 -4 \$152.00 2009 mc O'Har, Sean 72 73 145 cut 2010 mc O'Har, Sean 72 73 145 cut 2010 mc O'Har, Sean 72 73 145 cut 2011 mc O'Har, Sean 74 145 cut 2012 mc O'Har, Sean 75 70 143 cut 2013 mc O'Har, Sean 75 70 143 cut 2014 74 O'Har, Sean 75 77 14 69 280 -4 \$151.00 2016 mc O'Har, Sean 77 77 147 78 296 12 \$10.94 2017 mc O'Har, Sean 78 77 70 143 cut 2018 10t O'Har, Sean 78 77 70 143 cut 2019 mc O'Har, Sean 79 77 70 143 cut 2010 mc O'Har, Sean 79 77 70 142 cut 2011 mc O'Har, Sean 79 79 142 cut 2012 mc O'Har, Sean 79 79 142 cut 2013 69 O'Har, Nck 79 79 144 cut 2014 74 O'Har, Sean 79 79 70 142 cut 2016 74 0'Har, Sean 79 79 79 144 cut 2017 mc O'Har, Sean 79 79 79 142 cut 2018 12t O'Har, Nck 69 73 71 73 286 2 2 2 33.764 2019 mc O'Har, Nck 79 75 77 142 147 cut 2010 mc O'Har, Sean 71 74 147 cut 2011 mc O'Har, Sean 71 74 147 cut 2012 mc O'Har, Nck 79 75 77 147 147 cut 2013 mc O'Har, Nck 79 77 79 147 147 cut 2014 mc O'Har, Nck 79 77 79 147 148 cut 2015 mc O'Har, Nck 79 77 79 147 148 cut 2016 mc O'Har, Nck 79 77 79 147 148 cut 2017 mc O'Har, Nck 79 77 79 79 79 79 79 79 79 79 79 79 79			-							
2006 mc										
2007 mc						/5	/3			\$11,819
2008 mc										
2009 8t					/3					
2010					72	71	67			\$151.200
2011							07			
2012 38t							68			
2014 2										
2015										
2017 mc			· · · · · · · · · · · · · · · · · · ·							\$126,428
2005	2016	22t	Na, Kevin	74	68	72	71	285	1	\$52,959
2006	2017	mc	Na, Kevin	75	70			145	cut	
2008 1	2005	10t	O'Hair, Sean	73	69	69	69	280	-4	\$132,500
2008	2006	mc	O'Hair, Sean	75	74			149	cut	
2009 mc	2007	mc	O'Hair, Sean	76	69			145	cut	
2010 mc		1		69	71	71	69		-4	\$954,000
2011 mc		mc	O'Hair, Sean						cut	
2012		mc								
2013 69 O'Hair, Sean 73 68 75 75 291 7 \$11,100 2014 74 O'Hair, Sean 73 71 74 78 296 12 \$10,944 2015 2t O'Hair, Sean 77 77 77 wd 2016 wd O'Hair, Sean 77 77 wd 2017 mc O'Hair, Sean 77 77 wd 2018 12t O'Hair, Sean 77 77 wd 2018 12t O'Hair, Sean 71 68 71 70 280 -4 \$131,621 2008 mc O'Hern, Nick 72 75 147 cut 2009 38t O'Hern, Nick 69 73 71 73 286 2 \$23,766 2010 8t O'Hern, Nick 72 68 67 71 278 -6 \$145,800 2011 mc O'Hern, Nick 71 74 145 cut 2012 mc O'Hern, Nick 71 74 145 cut 2012 mc O'Hern, Nick 70 75 145 cut 2012 mc O'Hern, Nick 70 75 145 cut 2013 mc Oosthuizen, Louis 73 72 145 cut 2014 mc Oosthuizen, Louis 73 74 147 cut 2015 mc Oosthuizen, Louis 73 74 147 cut 2016 7t Oosthuizen, Louis 75 72 147 cut 2017 mc Oosthuizen, Louis 75 72 147 cut 2018 16t Oosthuizen, Louis 71 69 69 72 281 -3 \$77,291 2019 56 8 O'rtiz, Carlos 69 73 76 73 291 7 \$12,035 2004 58t Palmer, Ryan 70 69 75 72 286 2 \$137,291 2004 58t Palmer, Ryan 70 69 75 72 286 2 \$137,291 2005 mc Palmer, Ryan 70 70 70 282 -2 \$10,500 2006 25t Palmer, Ryan 70 69 75 72 286 2 \$10,500 2007 34t Palmer, Ryan 70 69 75 72 286 2 \$10,500 2008 mc Palmer, Ryan 70 70 70 282 -2 \$10,500 2009 mc Palmer, Ryan 70 77 70 288 4 9 \$13,200 2006 25t Palmer, Ryan 70 69 75 72 286 2 \$10,500 2007 34t Palmer, Ryan 70 70 70 282 -2 \$10,500 2008 mc Palmer, Ryan 70 77 70 288 4 9 \$13,200 2009 mc Palmer, Ryan 70 77 70 288 4 9 \$13,200 2006 25t Palmer, Ryan 70 77 70 288 4 9 \$13,200 2007 34t Palmer, Ryan 70 77 70 288 4 9 \$13,200 2008 mc Palmer, Ryan 70 77 77 147 cut 2011 51t Palmer, Ryan 70 70 77 77 147 cut 2011 51t Palmer, Ryan 70 77 77 147 288 4 9 \$13,000 2009 mc Palmer, Ryan 71 70 72 71 284 0 \$13,000 2009 mc Palmer, Ryan 71 70 72 71 284 0 \$13,000 2009 mc Palmer, Ryan 71 70 72 71 284 0 \$13,000 2009 mc Palmer, Ryan 71 70 72 71 286 2 \$12,944 2016 55t Palmer, Ryan 71 70 72 71 286 2 \$12,944 2017 41t Pampling, Rod 69 67 74 69 69 65 277 7 7 \$17,550 2008 8t Pampling, Rod 70 71 73 69 287 3 \$10,000 2009 mc Pampling, Rod 70 71 73 69 287 3 \$144 cut 2017 41t Pampling, Rod 70 69 76 69 287 3 \$144 cut										
2014			· ·							
2015										
2016 wd O'Hair, Sean 77 77 wd 142 cut 2017 mc O'Hair, Sean 72 70 142 cut 2018 12t O'Hair, Sean 71 68 71 70 280 -4 \$131.62! 2008 mc O'Hern, Nick 72 75 147 cut 2009 38t O'Hern, Nick 72 75 147 cut 2010 8t O'Hern, Nick 72 68 67 71 278 -6 \$145,800 2011 mc O'Hern, Nick 72 68 67 71 278 -6 \$145,800 2011 mc O'Hern, Nick 70 75 145 cut 2012 mc O'Sthuizen, Louis 73 68 68 68 277 -7 \$5.836 cut 2014 mc Oosthuizen, Louis 73 72 145 cut 2014 mc Oosthuizen, Louis 73 72 147 cut 2016 mc Oosthuizen, Louis 75 72 147 cut 2016 mc Oosthuizen, Louis 75 72 147 cut 2016 7t Oosthuizen, Louis 75 72 281 -3 \$77.29\$ 2016 7t Oosthuizen, Louis 71 69 69 72 281 -3 \$77.29\$ 2016 56t Ortiz, Carlos 69 73 76 73 291 7 \$12.036 2016 56t Ortiz, Carlos 69 73 76 70 290 6 \$13.72\$ 2004 58t Ortiz, Carlos 74 69 77 70 290 6 \$13.72\$ 2004 58t Ortiz, Carlos 74 69 75 72 286 2 \$10.50 2004 58t Ortiz, Carlos 74 69 75 72 286 2 \$10.50 2004 58t Ortiz, Carlos 74 69 75 72 286 2 \$10.50 2004 58t Ortiz, Carlos 74 69 75 72 286 2 \$10.50 2005 mc Palmer, Ryan 70 70 69 73 282 -2 \$40.45\$ 2006 25t Palmer, Ryan 70 70 69 73 282 -2 \$40.45\$ 2007 34t Palmer, Ryan 70 70 70 70 280 31 148 cut 2006 25t Palmer, Ryan 70 70 70 290 6 \$13.72\$ 2009 mc Palmer, Ryan 70 70 70 70 280 31 149 200 31 14										
2017 mc					/2	69	6/			\$519,200
2018 12t O'Heir, Siean 71 68 71 70 280 -4 \$131,625 2008 mc O'Hern, Nick 72 75 147 cut 2009 38t O'Hern, Nick 69 73 71 73 286 2 \$23,760 2010 8t O'Hern, Nick 72 68 67 71 278 -6 \$145,800 2011 mc O'Hern, Nick 71 74 145 cut 2012 mc O'Hern, Nick 70 75 145 cut 2012 mc O'Hern, Nick 70 75 145 cut 2012 20t Oosthuizen, Louis 73 68 68 82 277 -7 \$53,836 2013 mc Oosthuizen, Louis 73 74 147 cut 2014 mc Oosthuizen, Louis 73 74 147 cut 2016 mc Oosthuizen, Louis 75 72 147 cut 2017 mc Oosthuizen, 100 75 72 147 cut 2018 16t Oosthuizen, Louis 75 72 147 cut 2019 mc Oosthuizen, 100 75 72 147 cut 2019 16t Oosthuizen, 100 71 69 69 72 281 -3 \$77,295 2018 16t Oosthuizen, 100 71 69 69 72 281 -3 \$77,295 2016 56t Ortiz, Carlos 69 73 76 73 291 7 \$12,036 2016 56t Ortiz, Carlos 74 69 77 70 290 6 \$135,725 2004 58t Palmer, Ryan 70 69 75 72 286 2 \$110,055 2005 mc Palmer, Ryan 70 69 75 72 286 2 \$110,055 2006 25t Palmer, Ryan 70 70 70 69 73 282 -2 \$40,455 2007 34t Palmer, Ryan 70 70 70 69 73 282 -2 \$40,455 2007 34t Palmer, Ryan 70 70 70 69 73 282 -2 \$40,455 2007 34t Palmer, Ryan 70 70 70 69 73 282 -2 \$40,455 2009 mc Palmer, Ryan 70 70 70 69 73 282 -2 \$40,455 2001 30t Palmer, Ryan 70 77 147 cut 2010 51t Palmer, Ryan 70 77 147 cut 2011 51t Palmer, Ryan 71 70 72 71 284 0 \$31,965 2016 42t Palmer, Ryan 71 70 72 71 284 0 \$31,965 2018 28t Palmer, Ryan 71 70 72 71 284 0 \$31,965 2018 28t Palmer, Ryan 71 70 72 71 284 0 \$31,965 2018 28t Palmer, Ryan 72 66 70 74 282 -2 \$40,455 2000 mc Palmer, Ryan 71 70 72 71 284 0 \$31,965 2018 28t Palmer, Ryan 71 70 72 71 284 0 \$31,965 2018 28t Palmer, Ryan 72 66 70 74 282 -2 \$40,455 2000 mc Pampling, Rod 69 65 76 77 287 3 \$10,400 2004 4t Pampling, Rod 69 65 76 77 287 3 \$10,400 2005 mc Pampling, Rod 70 71 73 69 283 -1 \$159,000 2006 mc Pampling, Rod 71 81 144 cut 2017 41t Pampling, Rod 71 73 69 287 3 \$144,700 2017 41t Pampling, Rod 72 71 75 69 287 3 \$144,700 2017 41t Pampling, Rod 70 71 75 69 287 3 \$14,717 2017 2017 2017 2018 2019 2019 2019 2019 2019 2019 2019 2019			*		70					
2008 mc O'Hern, Nick 72 75 147 cut 2009 38t O'Hern, Nick 69 73 71 73 286 2 \$23,760 2010 8t O'Hern, Nick 72 68 67 71 278 -6 \$145,800 2011 mc O'Hern, Nick 70 75 145 cut 2012 20t Oosthuizen, Louis 73 68 68 68 277 -7 \$53,836 2013 mc Oosthuizen, Louis 73 72 145 cut 147 cut 147 cut 2014 mc Oosthuizen, Louis 73 72 147 cut 2015 mc Oosthuizen, Louis 75 72 147 cut 2016 76 Oosthuizen, Louis 73 76 70 70 282 -2 \$197,481 2018 16t Oosthuizen, Louis 71 69 69 72 <						71	70			¢171.60E
2009 38t O'Hern, Nick 69 73 71 73 286 2 \$23,76 2010 8t O'Hern, Nick 72 68 67 71 278 -6 \$145,800 2011 mc O'Hern, Nick 71 74 145 cut 2012 mc O'Hern, Nick 71 74 145 cut 2012 20						/ 1	70			\$131,023
2010 8t O'Hern, Nick 72 68 67 71 278 -6 \$145,800 2011 mc O'Hern, Nick 71 74 145 cut 2012 mc O'Hern, Nick 70 75 145 cut 2012 20t Oosthuizen, Louis 73 68 68 68 277 -7 \$53,836 2013 mc Oosthuizen, Louis 73 72 145 cut 2014 mc Oosthuizen, Louis 73 74 147 cut 2015 mc Oosthuizen, Louis 75 72 147 cut 2016 7t Oosthuizen, Louis 75 72 147 cut 2017 mc Oosthuizen, Louis 75 72 147 cut 2018 16t Oosthuizen, Louis 71 69 69 72 281 -3 \$77,296 2016 56t Ortiz, Carlos 69 73 76 73 291 7 \$12,036 2016 56t Ortiz, Carlos 74 69 77 70 290 6 \$135,726 2004 58t Palmer, Ryan 70 69 75 72 286 2 \$11,050 2005 mc Palmer, Ryan 70 69 75 72 286 2 \$11,050 2006 25t Palmer, Ryan 70 70 69 73 282 -2 \$40,457 2007 34t Palmer, Ryan 70 70 70 69 73 282 -2 \$40,457 2009 mc Palmer, Ryan 70 77 1288 4 0 \$31,968 2019 51t Palmer, Ryan 70 77 1288 4 0 \$31,968 2010 51t Palmer, Ryan 71 70 72 71 284 0 \$31,968 2010 42t Palmer, Ryan 71 70 72 71 284 0 \$31,968 2016 22t Palmer, Ryan 71 70 72 71 288 4 \$19,306 2016 42t Palmer, Ryan 71 70 72 71 288 4 \$19,306 2018 28t Palmer, Ryan 71 70 72 71 288 4 \$19,306 2018 28t Palmer, Ryan 71 70 72 71 288 4 \$19,306 2018 28t Palmer, Ryan 71 70 72 71 287 3 \$10,600 2004 62t Pampling, Rod 69 65 76 77 287 3 \$144, cut 2005 mc Pampling, Rod 69 65 76 77 287 3 \$10,600 2006 61 Pampling, Rod 70 71 73 69 283 -1 \$12,900 2008 8t Pampling, Rod 70 71 73 69 283 -1 \$159,000 2009 mc Pampling, Rod 70 71 73 69 283 -1 \$159,000 2010 55t Pampling, Rod 70 71 73 69 284 0 \$21,150 2010 55t Pampling, Rod 71 73 144 cut 2010 55t Pampling, Rod 72 74 69 65 277 -7 \$177,550 2010 50t Pampling, Rod 71 73 144 cut 2011 41t Pampling, Rod 70 71 73 69 284 0 \$21,150 2012 mc Pampling, Rod 70 71 73 69 284 0 \$21,150 2012 mc Pampling, Rod 70 71 73 69 284 0 \$21,150 2013 59t Pampling, Rod 70 70 69 76 69 284 0 \$21,150 2016 Pampling, Rod 70 71 73 69 284 0 \$21,150 2017 41t Pampling, Rod 70 70 69 76 69 284 0 \$21,150 2017 41t Pampling, Rod 70 70 70 70 70 70 70 70 70 70 70 70 70						71	77			\$23.760
2011										
2012 mc						07	71			Ψ145,000
2012										
2013						68	68			\$53,838
2014 mc Oosthuizen, Louis 73 74 147 cut 2015 mc Oosthuizen, Louis 75 72 147 cut 2016 7t Oosthuizen, Louis 72 70 70 70 282 -2 \$197,488 2018 16t Oosthuizen, Louis 71 69 69 72 281 -3 \$77,293 2015 68 Ortiz, Carlos 69 73 76 73 291 7 \$12,036 2016 56t Ortiz, Carlos 74 69 77 70 290 6 \$13,725 2004 58t Palmer, Ryan 70 69 75 72 286 2 \$11,055 2005 mc Palmer, Ryan 70 70 69 73 282 -2 \$40,455 2006 25t Palmer, Ryan 72 70 73 68 283 -1 \$27,942						00				Ψοσ,σσσ
2015 mc Oosthuizen, Louis 75 72 147 cut 2016 7t Oosthuizen, Louis 72 70 70 70 282 -2 \$197,481 2018 16t Oosthuizen, Louis 71 69 69 73 76 73 291 7 \$12,035 2015 68 Ortiz, Carlos 69 73 76 73 291 7 \$12,035 2016 56t Ortiz, Carlos 74 69 77 70 290 6 \$13,725 2004 58t Palmer, Ryan 70 69 75 72 286 2 \$11,050 2005 mc Palmer, Ryan 70 70 69 73 282 -2 \$40,455 2006 25t Palmer, Ryan 70 70 73 68 283 -1 \$27,955 2009 mc Palmer, Ryan 70 77 73 6										
2016 7t Oosthuizen, Louis 72 70 70 70 282 -2 \$197,482 2018 16t Oosthuizen, Louis 71 69 69 72 281 -3 \$77,293 2015 68 Ortiz, Carlos 69 73 76 73 291 7 \$12,033 2016 56t Ortiz, Carlos 74 69 77 70 290 6 \$13,725 2004 58t Palmer, Ryan 70 69 75 72 286 2 \$11,050 2005 mc Palmer, Ryan 73 75 148 cut 148 cut 148 cut 148 cut 148 <td< td=""><td></td><td></td><td></td><td></td><td></td><td></td><td></td><td></td><td></td><td></td></td<>										
2015 68 Ortiz, Carlos 69 73 76 73 291 7 \$12,036 2016 56t Ortiz, Carlos 74 69 77 70 290 6 \$13,725 2004 58t Palmer, Ryan 70 69 75 72 286 2 \$11,050 2005 mc Palmer, Ryan 73 75 148 cut 2006 25t Palmer, Ryan 70 70 69 73 282 -2 \$40,457 2007 34t Palmer, Ryan 72 70 73 68 283 -1 \$27,958 2009 mc Palmer, Ryan 70 77 7 147 cut 2011 51t Palmer, Ryan 70 77 71 284 0 \$31,968 2013 30t Palmer, Ryan 71 74 71 72 71 284 0 \$31,968		7t		72	70	70	70	282		\$197,487
2016 56t Ortiz, Carlos 74 69 77 70 290 6 \$13,725 2004 58t Palmer, Ryan 70 69 75 72 286 2 \$11,050 2005 mc Palmer, Ryan 73 75 148 cut 2006 25t Palmer, Ryan 70 70 69 73 282 -2 \$40,455 2007 34t Palmer, Ryan 70 70 69 73 282 -2 \$40,455 2009 mc Palmer, Ryan 70 77 147 cut 147 cut 2011 51t Palmer, Ryan 72 69 67 74 282 -2 \$12,943 2013 30t Palmer, Ryan 71 70 72 71 284 0 \$31,966 2016 42t Palmer, Ryan 71 74 71 72 288 4 \$19,309				71	69	69	72			\$77,295
2004 58t Palmer, Ryan 70 69 75 72 286 2 \$11,050 2005 mc Palmer, Ryan 73 75 148 cut 2006 25t Palmer, Ryan 70 70 69 73 282 -2 \$40,455 2007 34t Palmer, Ryan 72 70 73 68 283 -1 \$27,958 2009 mc Palmer, Ryan 70 77 147 cut 2011 51t Palmer, Ryan 72 69 67 74 282 -2 \$12,943 2013 30t Palmer, Ryan 71 70 72 71 284 0 \$31,968 2016 42t Palmer, Ryan 71 74 71 72 288 4 \$19,306 2016 42t Palmer, Ryan 71 74 71 72 288 4 \$19,306 2018	2015	68	Ortiz, Carlos	69	73	76	73	291	7	\$12,036
2005 mc Palmer, Ryan 73 75 148 cut 2006 25t Palmer, Ryan 70 70 69 73 282 -2 \$40,457 2007 34t Palmer, Ryan 72 70 73 68 283 -1 \$27,958 2009 mc Palmer, Ryan 70 77 147 cut 2011 51t Palmer, Ryan 72 69 67 74 282 -2 \$12,943 2013 30t Palmer, Ryan 71 70 72 71 284 0 \$31,963 2016 42t Palmer, Ryan 71 74 71 72 288 4 \$19,309 2018 28t Palmer, Ryan 72 66 70 74 282 -2 \$46,150 2002 4t Pampling, Rod 65 68 73 70 276 -8 \$144,400 2004	2016	56t	Ortiz, Carlos	74	69	77	70	290	6	\$13,725
2006 25t Palmer, Ryan 70 70 69 73 282 -2 \$40,457 2007 34t Palmer, Ryan 72 70 73 68 283 -1 \$27,958 2009 mc Palmer, Ryan 70 77 147 cut 2011 51t Palmer, Ryan 72 69 67 74 282 -2 \$112,943 2013 30t Palmer, Ryan 71 70 72 71 284 0 \$31,968 2016 42t Palmer, Ryan 71 74 71 72 288 4 \$19,309 2018 28t Palmer, Ryan 72 66 70 74 282 -2 \$46,150 2002 4t Pampling, Rod 65 68 73 70 276 -8 \$144,400 2004 62t Pampling, Rod 69 65 76 77 287 3	2004	58t	Palmer, Ryan	70	69	75	72	286	2	\$11,050
2007 34t Palmer, Ryan 72 70 73 68 283 -1 \$27,958 2009 mc Palmer, Ryan 70 77 147 cut 2011 51t Palmer, Ryan 72 69 67 74 282 -2 \$12,943 2013 30t Palmer, Ryan 71 70 72 71 284 0 \$31,965 2016 42t Palmer, Ryan 71 74 71 72 288 4 \$19,309 2018 28t Palmer, Ryan 71 74 71 72 288 4 \$19,309 2018 28t Palmer, Ryan 72 66 70 74 282 -2 \$46,150 2002 4t Pampling, Rod 65 68 73 70 276 -8 \$144,400 2004 62t Pampling, Rod 69 65 76 77 287 3 \$10,600 2005 mc Pampling, Rod 70 71 73	2005		Palmer, Ryan	73	75			148		
2009 mc Palmer, Ryan 70 77 147 cut 2011 51t Palmer, Ryan 72 69 67 74 282 -2 \$12,943 2013 30t Palmer, Ryan 71 70 72 71 284 0 \$31,963 2016 42t Palmer, Ryan 71 74 71 72 288 4 \$19,309 2018 28t Palmer, Ryan 72 66 70 74 282 -2 \$46,150 2002 4t Pampling, Rod 65 68 73 70 276 -8 \$144,400 2004 62t Pampling, Rod 69 65 76 77 287 3 \$10,600 2005 mc Pampling, Rod 69 74 69 65 277 -7 \$177,550 2008 8t Pampling, Rod 70 71 73 69 283 -1										\$40,457
2011 51t Palmer, Ryan 72 69 67 74 282 -2 \$12,943 2013 30t Palmer, Ryan 71 70 72 71 284 0 \$31,968 2016 42t Palmer, Ryan 71 74 71 72 288 4 \$19,308 2018 28t Palmer, Ryan 72 66 70 74 282 -2 \$46,150 2002 4t Pampling, Rod 65 68 73 70 276 -8 \$144,400 2004 62t Pampling, Rod 69 65 76 77 287 3 \$10,600 2005 mc Pampling, Rod 71 81 152 cut 2006 6t Pampling, Rod 69 74 69 65 277 -7 \$177,550 2008 8t Pampling, Rod 70 71 73 69 283 -1 \$159,000 2010 55t Pampling, Rod 73 71 70 <td></td> <td></td> <td></td> <td></td> <td></td> <td>73</td> <td>68</td> <td></td> <td></td> <td>\$27,958</td>						73	68			\$27,958
2013 30t Palmer, Ryan 71 70 72 71 284 0 \$31,969 2016 42t Palmer, Ryan 71 74 71 72 288 4 \$19,309 2018 28t Palmer, Ryan 72 66 70 74 282 -2 \$46,150 2002 4t Pampling, Rod 65 68 73 70 276 -8 \$144,400 2004 62t Pampling, Rod 69 65 76 77 287 3 \$10,600 2005 mc Pampling, Rod 71 81 152 cut 2006 6t Pampling, Rod 69 74 69 65 277 -7 \$177,550 2008 8t Pampling, Rod 70 71 73 69 283 -1 \$159,000 2010 55t Pampling, Rod 72 74 146 cut 2012 mc Pampling, Rod 71 73 70 72 286 2										/////
2016 42t Palmer, Ryan 71 74 71 72 288 4 \$19,309 2018 28t Palmer, Ryan 72 66 70 74 282 -2 \$46,150 2002 4t Pampling, Rod 65 68 73 70 276 -8 \$144,400 2004 62t Pampling, Rod 69 65 76 77 287 3 \$10,600 2005 mc Pampling, Rod 71 81 152 cut 2006 6t Pampling, Rod 69 74 69 65 277 -7 \$177,550 2008 8t Pampling, Rod 70 71 73 69 283 -1 \$159,000 2010 55t Pampling, Rod 72 74 146 cut 2012 mc Pampling, Rod 71 73 70 72 286 2 \$12,150 2015 mc Pampling, Rod 71 73 144 cut 2017 <td></td>										
2018 28t Palmer, Ryan 72 66 70 74 282 -2 \$46,150 2002 4t Pampling, Rod 65 68 73 70 276 -8 \$144,400 2004 62t Pampling, Rod 69 65 76 77 287 3 \$10,600 2005 mc Pampling, Rod 71 81 152 cut 2006 6t Pampling, Rod 69 74 69 65 277 -7 \$177,550 2008 8t Pampling, Rod 70 71 73 69 283 -1 \$159,000 2009 mc Pampling, Rod 72 74 146 cut 2010 55t Pampling, Rod 73 71 70 72 286 2 \$12,150 2012 mc Pampling, Rod 71 73 144 cut 2015 mc Pampling, Rod 68 77 145 cut 2017 41t Pampling, Rod										
2002 4t Pampling, Rod 65 68 73 70 276 -8 \$144,400 2004 62t Pampling, Rod 69 65 76 77 287 3 \$10,600 2005 mc Pampling, Rod 71 81 152 cut 2006 6t Pampling, Rod 69 74 69 65 277 -7 \$177,550 2008 8t Pampling, Rod 70 71 73 69 283 -1 \$159,000 2009 mc Pampling, Rod 72 74 146 cut 2010 55t Pampling, Rod 73 71 70 72 286 2 \$12,150 2012 mc Pampling, Rod 71 73 144 cut 2015 mc Pampling, Rod 68 77 145 cut 2017 41t Pampling, Rod 70 69 76 69 284 0 \$21,45 2018 59t Pampling, Rod <										
2004 62t Pampling, Rod 69 65 76 77 287 3 \$10,600 2005 mc Pampling, Rod 71 81 152 cut 2006 6t Pampling, Rod 69 74 69 65 277 -7 \$177,550 2008 8t Pampling, Rod 70 71 73 69 283 -1 \$159,000 2009 mc Pampling, Rod 72 74 146 cut 2010 55t Pampling, Rod 73 71 70 72 286 2 \$12,150 2012 mc Pampling, Rod 71 73 144 cut 2015 mc Pampling, Rod 68 77 145 cut 2017 41t Pampling, Rod 70 69 76 69 284 0 \$21,45 2018 59t Pampling, Rod 72 71 75 69 287 3 \$14,170 2017 mc Pan, C.T. 73<										
2005 mc Pampling, Rod 71 81 152 cut 2006 6t Pampling, Rod 69 74 69 65 277 -7 \$177,550 2008 8t Pampling, Rod 70 71 73 69 283 -1 \$159,000 2009 mc Pampling, Rod 72 74 146 cut 2010 55t Pampling, Rod 73 71 70 72 286 2 \$12,150 2012 mc Pampling, Rod 71 73 144 cut 2015 mc Pampling, Rod 68 77 145 cut 2017 41t Pampling, Rod 70 69 76 69 284 0 \$21,45 2018 59t Pampling, Rod 72 71 75 69 287 3 \$14,170 2017 mc Pan, C.T. 73 74 147 cut <td></td>										
2006 6t Pampling, Rod 69 74 69 65 277 -7 \$177,550 2008 8t Pampling, Rod 70 71 73 69 283 -1 \$159,000 2009 mc Pampling, Rod 72 74 146 cut 2010 55t Pampling, Rod 73 71 70 72 286 2 \$12,150 2012 mc Pampling, Rod 71 73 144 cut 2015 mc Pampling, Rod 68 77 145 cut 2017 41t Pampling, Rod 70 69 76 69 284 0 \$21,45 2018 59t Pampling, Rod 72 71 75 69 287 3 \$14,170 2017 mc Pan, C.T. 73 74 147 cut						76	//			\$10,600
2008 8t Pampling, Rod 70 71 73 69 283 -1 \$159,000 2009 mc Pampling, Rod 72 74 146 cut 2010 55t Pampling, Rod 73 71 70 72 286 2 \$12,150 2012 mc Pampling, Rod 71 73 144 cut 2015 mc Pampling, Rod 68 77 145 cut 2017 41t Pampling, Rod 70 69 76 69 284 0 \$21,45 2018 59t Pampling, Rod 72 71 75 69 287 3 \$14,170 2017 mc Pan, C.T. 73 74 147 cut						60	65			¢177.55∩
2009 mc Pampling, Rod 72 74 146 cut 2010 55t Pampling, Rod 73 71 70 72 286 2 \$12,150 2012 mc Pampling, Rod 71 73 144 cut 2015 mc Pampling, Rod 68 77 145 cut 2017 41t Pampling, Rod 70 69 76 69 284 0 \$21,45 2018 59t Pampling, Rod 72 71 75 69 287 3 \$14,170 2017 mc Pan, C.T. 73 74 147 cut										
2010 55t Pampling, Rod 73 71 70 72 286 2 \$12,150 2012 mc Pampling, Rod 71 73 144 cut 2015 mc Pampling, Rod 68 77 145 cut 2017 41t Pampling, Rod 70 69 76 69 284 0 \$21,45 2018 59t Pampling, Rod 72 71 75 69 287 3 \$14,170 2017 mc Pan, C.T. 73 74 147 cut						/3	03			Ψ133,000
2012 mc Pampling, Rod 71 73 144 cut 2015 mc Pampling, Rod 68 77 145 cut 2017 41t Pampling, Rod 70 69 76 69 284 0 \$21,45 2018 59t Pampling, Rod 72 71 75 69 287 3 \$14,170 2017 mc Pan, C.T. 73 74 147 cut						70	72			\$12.150
2015 mc Pampling, Rod 68 77 145 cut 2017 41t Pampling, Rod 70 69 76 69 284 0 \$21,45 2018 59t Pampling, Rod 72 71 75 69 287 3 \$14,170 2017 mc Pan, C.T. 73 74 147 cut						, 0	, _			Ψ12,130
2017 41t Pampling, Rod 70 69 76 69 284 0 \$21,45 2018 59t Pampling, Rod 72 71 75 69 287 3 \$14,170 2017 mc Pan, C.T. 73 74 147 cut			. 0.							
2018 59t Pampling, Rod 72 71 75 69 287 3 \$14,170 2017 mc Pan, C.T. 73 74 147 cut			· —			76	69			\$21,451
2017 mc Pan, C.T. 73 74 147 cut										
										Ţ, O
	2018	mc	Pan, C.T.	73	78			151	cut	



YEAR	PLACE	NAME	1	2	3	4	TOTAL	TO PAR	WINNINGS
2002	7t	Perez, Pat	67	67	70	74	278	-6	\$83,850
2003	17t	Perez, Pat	70	70	70	73	283	-1	\$62,811
2004	mc	Perez, Pat	71	73			144	cut	1 - 7 -
2005	wd	Perez, Pat	78				78	wd	
2007	14t	Perez, Pat	68	70	69	73	280	-4	\$90,100
2008	mc	Perez, Pat	72	79			151	cut	,
2010	mc	Perez, Pat	75	72			147	cut	
2011	mc	Perez, Pat	74	68			142	cut	
2012	55t	Perez, Pat	71	70	70	72	283	-1	\$12,265
2013	7t	Perez, Pat	71	71	70	67	279	-5	\$148,893
2014	44t	Perez, Pat	68	71	77	72	288	4	\$15,891
2000	27t	Perry, Kenny	67	70	73	72	282	-2	\$16,680
2003	17t	Perry, Kenny	73	69	70	71	283	-1	\$62,811
2004	8t	Perry, Kenny	70	68	70	67	275	-9	\$145,000
2007	19t	Perry, Kenny	73	69	72	67	281	-3	\$57,638
2008	30t	Perry, Kenny	66	75	75	71	287	3	\$32,197
2009	17t	Perry, Kenny	67	74	71	70	282	-2	\$83,700
2010	63t	Perry, Kenny	71	72	68	77	288	4	\$11,340
2011	mc	Perry, Kenny	74	75			149	cut	
2012	29t	Perry, Kenny	66	70	72	70	278	-6	\$32,755
2015	47t	Perry, Kenny	69	72	71	74	286	2	\$15,359
2006	mc	Perry, Rod	73	73			146	cut	
2010	mc	Perry, Rod	74	73			147	cut	
2013	mc	Perry, Rod	79	79			158	cut	
2014	mc	Perry, Rod	76	71			147	cut	
2015	mc	Perry, Rod	74	77			151	cut	
2016	mc	Perry, Rod	74	74			148	cut	
2017	mc	Perry, Rod	75	81			156	cut	
2018	mc	Perry, Rod	76	77			153	cut	
2009	27t	Points, D.A.	73	69	70	72	284	0	\$37,530
2010	28t	Points, D.A.	70	72	70	71	283	-1	\$30,946
2012	63t	Points, D.A.	69	72	73	70	284	0	\$11,660
2013	mc	Points, D.A.	77	71			148	cut	
2014	mc	Points, D.A.	77	70	7.4	70	147	cut	¢15.750
2015	47t	Points, D.A.	73	69	74	70	286	2	\$15,359
2018	mc	Points, D.A.	72	77	60	71	149	cut	¢110.050
2017	14t	Poston, J.T.	69	70	69	71	279	-5	\$110,250
2013	mc	Potter, Jr., Ted	73	72	C7	77	145	cut	¢C40C0
2014	20t	Potter, Jr., Ted	73	71	67	73	284	0	\$64,068
2018 2017	mc 27t	Potter, Jr., Ted Power, Seamus	76 66	70 74	72	70	146 282	cut -2	\$39,346
2017		Power, Seamus	76	74 74	12	70	150	cut	\$39,340
2008	mc 36t	Reavie, Chez	70	73	76	69	288	4	\$24,424
2010	mc sot	Reavie, Chez	70 74	73 74	70	09	148	cut	\$24,424
2010	11t	Reavie, Chez	70	70	65	70	275	-9	\$132,000
2012	20t	Reavie, Chez	68	70	67	72	277	-7	\$53,838
2012	63t	Reavie, Chez	69	75	70	76	290	6	\$11,495
2015	mc	Reavie, Chez	74	76	, 0	70	150	cut	Ψ11,-133
2016	22t	Reavie, Chez	69	75	73	68	285	1	\$52,959
2017	27t	Reavie, Chez	72	68	73	69	282	-2	\$39,346
2017	mc	Reavie, Chez	71	75	, 0	00	146	cut	Ψ00,010
2013	mc	Reed, Patrick	73	77			150	cut	
2015	2t	Reed, Patrick	72	68	68	66	274	-10	\$519,200
2016	7t	Reed, Patrick	71	70	68	73	282	-2	\$197,487
2017	38t	Reed, Patrick	70	72	72	69	283	-1	\$28,350
2018	2t	Reed, Patrick	71	69	67	68	275	-9	\$572,000
2016	mc	Rodgers, Patrick	77	71	· · ·		148	cut	Ψ072,000
2017	mc	Rodgers, Patrick	77	74			151	cut	
2018	59t	Rodgers, Patrick	75	70	74	68	287	3	\$14,170
2004	30t	Rose, Justin	65	71	71	74	281	-3	\$29,062
2005	20t	Rose, Justin	70	68	76	70	284	Ö	\$55,271
2006	25t	Rose, Justin	76	66	69	71	282	-2	\$40,457
2008	14t	Rose, Justin	70	74	71	70	285	1	\$79,618
2010	13t	Rose, Justin	73	68	67	71	279	-5	\$104,400
2011	5t	Rose, Justin	70	65	65	74	274	-10	\$180,125
2012	29t	Rose, Justin	67	70	75	66	278	-6	\$32,755
2014	8t	Rose, Justin	71	68	69	74	282	-2	\$148,200
2015	mc	Rose, Justin	74	72			146	cut	Ţ. 10,200
2018	5t	Rose, Justin	70	69	66	72	277	-7	\$247,000
		,	, 0			_		•	,000

YEAR	PLACE	NAME	1	2	3	4	TOTAL	TO PAR	WINNINGS
2018	68t	Ryder, Sam	75	69	69	76	289	5	\$13,000
2002	72t	Sabbatini, Rory	72	71	75	74	292	8	\$5,070
2003	69t	Sabbatini, Rory	74	71	79	75	299	15	\$9,648
2005	mc	Sabbatini, Rory	74	71			145	cut	
2006	62t	Sabbatini, Rory	71	70	74	75	290	6	\$11,395
2009	63t	Sabbatini, Rory	71	72	76	72	291	7	\$11,340
2010	mc	Sabbatini, Rory	74	74			148	cut	, ,-
2011	15t	Sabbatini, Rory	67	72	67	71	277	-7	\$88,000
2012	74	Sabbatini, Rory	68	72	72	77	289	5	\$10,560
2013	27t	Sabbatini, Rory	73	71	68	71	283	-1	\$40,700
2014	70t	Sabbatini, Rory	70	72	72	78	292	8	\$11,229
2014	mc	Sabbatini, Rory	71	73	12	70	144	cut	Ψ11,229
2016	42t	Sabbatini, Rory	73	71	73	71	288	4	\$19,309
2018	5t	Sabbatini, Rory	70	71	67	69	277	-7	\$247,000
	24t	· ·	70	72	69	71	282	-2	
2015		Saunders, Sam							\$44,643
2016	22t	Saunders, Sam	74	71	68	72	285	1	\$52,959
2017	mc	Saunders, Sam	74	72	77	60	146	cut	↑1 □ 4 7 1
2018	49t	Saunders, Sam	74	71	73	68	286	2	\$15,431
2018	59t	Schenk, Adam	71	71	72	73	287	3	\$14,170
2015	mc	Schniederjans, Ollie	71	75			146	cut	
2017	mc	Schniederjans, Ollie	71	72			143	cut	
2018	49t	Schniederjans, Ollie	72	71	72	71	286	2	\$15,431
2012	mc	Schwartzel, Charl	76	73			149	cut	
2016	1	Schwartzel, Charl	71	70	69	67	277	-7	\$1,098,000
2017	6	Schwartzel, Charl	70	70	67	68	275	-9	\$226,800
2018	49t	Schwartzel, Charl	70	73	70	73	286	2	\$15,431
2002	35t	Senden, John	74	69	72	69	284	0	\$12,545
2005	44t	Senden, John	71	70	73	73	287	3	\$15,317
2006	mc	Senden, John	70	76			146	cut	
2007	2t	Senden, John	69	71	69	66	275	-9	\$466,400
2008	2t	Senden, John	67	74	74	67	282	-2	\$294,592
2009	mc	Senden, John	74	71			145	cut	
2010	28t	Senden, John	69	72	66	76	283	-1	\$30,946
2011	15t	Senden, John	67	72	68	70	277	-7	\$88,000
2012	38t	Senden, John	66	70	70	73	279	-5	\$23,100
2013	mc	Senden, John	71	75			146	cut	
2014	1	Senden, John	72	71	64	70	277	-7	\$1,026,000
2015	mc	Senden, John	74	71			145	cut	* 1,0=0,000
2016	mc	Senden, John	72	74			146	cut	
2017	mc	Senden, John	72	74			146	cut	
2009	mc	Simpson, Webb	77	72			149	cut	
2010	13t	Simpson, Webb	73	69	65	72	279	-5	\$104,400
2010	2	Simpson, Webb	67	67	67	69	270	-14	\$594,000
2012	10t	Simpson, Webb	68	69	69	68	274	-10	\$132,000
2012	17t	Simpson, Webb	73	69	71	68	281	-3	\$79,750
2013	mc	Simpson, Webb	73	75	/ 1	00	147	cut	Ψ/9,/30
2014			70	73 77			147		
	mc 41+	Simpson, Webb			70	70		cut	¢01.4E1
2017	41t	Simpson, Webb	67	75 C0	70	72	284	0	\$21,451
2018	8t	Simpson, Webb	71 70	68	70 65	70	279 275	-5 -9	\$182,000 \$518,400
	2	Singh, Vijay		70 60	65 67	70			
2004	1	Singh, Vijay	65	69	67	65	266	-18	\$900,000
2005	mc	Singh, Vijay	74	71	60	70	145	cut	¢c0.010
2006	19t	Singh, Vijay	70	70	69	72	281	-3	\$62,010
2007	19t	Singh, Vijay	70	70	72	69	281	-3	\$57,638
2011	51t	Singh, Vijay	68	70	70	74	282	-2	\$12,943
2012	63t	Singh, Vijay	71	70	72	71	284	0	\$11,660
2013	38t	Singh, Vijay	69	73	72	71	285	1	\$23,650
2014	mc	Singh, Vijay	73	75			148	cut	
2015	10t	Singh, Vijay	69	70	70	71	280	-4	\$126,428
2016	64t	Singh, Vijay	75	70	71	76	292	8	\$12,932
2017	mc	Singh, Vijay	73	73			146	cut	
		Constalla Constant	70	71	73	74	288	4	\$19,309
2016	42t	Smith, Cameron	70						
	42t 49t 46t	Smith, Cameron Smith, Cameron Smith, Cameron	70 74 71	67 72	72 69	72 73	285 285 285	1	\$15,918 \$18,936



YEAR	PLACE	NAME	1	2	3	4	TOTAL	TO PAR	WINNINGS
2007	48t	Snedeker, Brandt	69	75	68	74	286	2	\$13,051
2008	8t	Snedeker, Brandt	69	68	73	73	283	-1	\$159,000
2009	mc	Snedeker, Brandt	77	73			150	cut	+,
2010	46t	Snedeker, Brandt	69	69	73	74	285	1	\$14,040
2011	4	Snedeker, Brandt	72	64	67	70	273	-11	\$264,000
2012	29t	Snedeker, Brandt	69	72	67	70	278	-6	\$32,755
2012	58t	Snedeker, Brandt	72	73	71	74	290	6	\$12,426
		•							
2015	53t	Snedeker, Brandt	70	73	71	73	287	3	\$13,468
2018	31t	Snedeker, Brandt	70	68	67	78	283	-1	\$35,316
2017	mc	Spaun, J.J.	72	76			148	cut	
2013	7t	Spieth, Jordan	72	68	69	70	279	-5	\$148,893
2014	20t	Spieth, Jordan	71	70	71	72	284	0	\$64,068
2015	1	Spieth, Jordan	70	67	68	69	274	-10	\$1,062,000
2016	18t	Spieth, Jordan	76	68	67	73	284	0	\$88,450
2018	mc	Spieth, Jordan	76	71			147	cut	
2011	3	Stallings, Scott	66	70	66	70	272	-12	\$374,000
2012	mc	Stallings, Scott	73	72			145	cut	
2013	mc	Stallings, Scott	77	76			153	cut	
2014	mc	Stallings, Scott	72	77			149	cut	
2015	mc	Stallings, Scott	73	76			149	cut	
2016	mc	Stallings, Scott	73	73			146	cut	
2017	68	Stallings, Scott	72	70	78	72	292	8	\$12,852
			72		65			-1	
2018	31t	Stallings, Scott		73	65	73	283		\$35,316
2011	mc	Steele, Brendan	72	73	7.4	60	145	cut	#1C 7 47
2013	43t	Steele, Brendan	68	75	74	69	286	2	\$16,747
2015	4	Stenson, Henrik	67	70	71	67	275	-9	\$283,200
2016	11t	Stenson, Henrik	71	70	70	72	283	-1	\$130,714
2017	7t	Stenson, Henrik	64	71	71	70	276	-8	\$203,175
2018	mc	Stenson, Henrik	74	74			148	cut	
2013	51t	Streb, Robert	73	70	69	75	287	3	\$13,024
2017	mc	Streb, Robert	77	71			148	cut	
2018	mc	Streb, Robert	75	75			150	cut	
2008	79	Streelman, Kevin	70	74	84		228	-56	\$9,646
2009	mc	Streelman, Kevin	72	74			146	cut	, -,-
2012	10t	Streelman, Kevin	68	69	69	68	274	-10	\$132,000
2013	1	Streelman, Kevin	73	69	65	67	274	-10	\$990,000
2014	38t	Streelman, Kevin	73	69	71	74	287	3	\$23,940
2015	40t	Streelman, Kevin	68	69	74	73	284	Ē	\$23,600
2016	mc	Streelman, Kevin	79	74	74	75	153	cut	Ψ25,000
					71	70			¢05.050
2017	18t	Streelman, Kevin	71	68	71	70	280	-4	\$85,050
2018	mc	Streelman, Kevin	73	74			147	cut	
2004	mc	Stricker, Steve	71	74			145	cut	
2007	mc	Stricker, Steve	73	74			147	cut	
2008	14t	Stricker, Steve	70	74	75	66	285	1	\$79,618
2009	4t	Stricker, Steve	69	67	73	69	278	-6	\$223,200
2010	8t	Stricker, Steve	70	66	71	71	278	-6	\$145,800
2016	7t	Stricker, Steve	71	66	72	73	282	-2	\$197,487
2017	mc	Stricker, Steve	75	69			144	cut	
2018	12t	Stricker, Steve	70	71	70	69	280	-4	\$131,625
2008	mc	Stroud, Chris	74	72			146	cut	
2010	mc	Stroud, Chris	78	71			149	cut	
2011	mc	Stroud, Chris	72	71			143	cut	
2013	63t	Stroud, Chris	75	67	74	74	290	6	\$11,495
2016	mc	Stroud, Chris	75	75	74	7-4	150	cut	Ψ11,433
2010			70				147		
	mc	Stuard, Brain		77	71	60		cut	¢1C 747
2013	43t	Stuard, Brian	75 74	68	74	69	286	2	\$16,747
2014	mc	Stuard, Brian	74	74			148	cut	
2015	mc	Stuard, Brian	71	74		7.	145	cut	
2017	38t	Stuard, Brian	70	72	70	71	283	-1	\$28,350
2018	mc	Stuard, Brian	76	70			146	cut	
2015	mc	Swafford, Hudson	69	75			144	cut	
2016	56t	Swafford, Hudson	73	71	77	69	290	6	\$13,725
2017	38t	Swafford, Hudson	68	69	73	73	283	-1	\$28,350
2018	mc	Swafford, Hudson	74	72			146	cut	

YEAR	PLACE	NAME	1	2	3	4	TOTAL	TO PAR	WINNINGS
2015	24t	Taylor, Nick	70	70	70	72	282	-2	\$44,643
2016	mc	Taylor, Nick	74	74			148	cut	
2017	62t	Taylor, Nick	72	70	73	74	289	5	\$13,482
2018	mc	Taylor, Nick	73	76	, 0		149	cut	Ψ.0, .02
2004	30t	Taylor, Vaughn	70	65	73	73	281	-3	\$29,062
005	20t	Taylor, Vaughn	73	71	72	68	284	Õ	\$55,271
006	13t	Taylor, Vaughn	69	73	69	69	280	-4	\$93,633
007	48t	Taylor, Vaughn	70	68	71	77	286	2	\$13,051
2008	mc	Taylor, Vaughn	69	78			147	cut	
2009	mc	Taylor, Vaughn	77	83			160	cut	
1010	mc	Taylor, Vaughn	75	76			151	cut	
1011	mc	Taylor, Vaughn	73	70			143	cut	
016	mc	Taylor, Vaughn	74	72			146	cut	
2012	16t	Thompson, Michael	68	70	71	67	276	-8	\$85,250
013	mc	Thompson, Michael	77	71			148	cut	
014	58t	Thompson, Michael	72	69	72	77	290	6	\$12,426
015	mc	Thompson, Michael	71	73			144	cut	Ψ.2, .20
017	mc	Thompson, Michael	73	77			150	cut	
008	52t	•	67	75	74	75	291	7	¢10.07E
		Thompson, Nicholas			74	75			\$12,235
009	mc	Thompson, Nicholas	71	78	7.0	7.0	149	cut	#10.000
010	41t	Thompson, Nicholas	70	68	76	70	284	Е	\$19,980
:013	mc	Thompson, Nicholas	78	73			151	cut	
2014	44t	Thompson, Nicholas	76	69	69	74	288	4	\$15,891
015	17t	Thompson, Nicholas	67	74	73	67	281	-3	\$77,205
018	mc	Tway, Kevin	75	72			147	cut	
016	mc	Varner III, Harold	76	73			149	cut	
017	mc	Varner III, Harold	77	68			145	cut	
018	78	Varner III, Harold	72	71	76	76	295	11	\$12,090
006	58t	Watney, Nick	71	70	74	74	289	5	\$11,713
007	48t	Watney, Nick	71	71	70	74	286	2	\$13,051
			68	74	77	67	286		
800	23t	Watney, Nick						2	\$44,671
009	12t	Watney, Nick	69	67	74	71	281	-3	\$105,840
010	4	Watney, Nick	73	70	65	67	275	-9	\$259,200
011	13t	Watney, Nick	66	72	65	73	276	-8	\$110,000
012	51t	Watney, Nick	69	72	70	71	282	-2	\$13,117
013	43t	Watney, Nick	70	72	70	74	286	2	\$16,747
015	53t	Watney, Nick	72	69	71	75	287	3	\$13,468
017	14t	Watney, Nick	70	69	70	70	279	-5	\$110,250
018	59t	Watney, Nick	68	74	75	70	287	3	\$14,170
006	mc	Watson, Bubba	74	78			152	cut	
007	19t	Watson, Bubba	71	71	69	70	281	-3	\$57,638
008	mc	Watson, Bubba	72	74			146	cut	+,
009	mc	Watson, Bubba	73	71			144	cut	
010	3	Watson, Bubba	70	65	70	68	273	-11	\$367,200
2011	28t	Watson, Bubba	70	69	72	68	279	-5	\$34,283
017	mc	Watson, Bubba	73	71			144	cut	
017	mc	Werenski, Richy	74	73			147	cut	
018	mc	Werenski, Richy	76	77			153	cut	
016	22t	Willett, Danny	70	72	71	72	285	1	\$52,959
O11	1	Woodland, Gary	67	68	67	67	269	-15	\$990,000
012	29t	Woodland, Gary	68	71	68	71	278	-6	\$32,755
013	mc	Woodland, Gary	71	74			145	cut	
014	8t	Woodland, Gary	72	71	70	69	282	-2	\$148,200
015	mc	Woodland, Gary	74	73	. 0		147	cut	Ψ110,200
016	42t	Woodland, Gary	73	73 72	71	72	288	4	\$19,309
		The state of the s			71 76				
017	58t	Woodland, Gary	71	70	76	71	288	4	\$13,923
2018	mc	Woodland, Gary	71	75	-	7.0	146	cut	A 26
2018	2t	Woods, Tiger	70	68	67	70	275	-9	\$572,000









MINWAX

KRYLON

valspar





INNISBROOK*









A HISTORY OF EXCELLENCE

John Huston - 2000 KJ Choi - 2002 & 2006 Retief Goosen - 2003 & 2009

Vijay Singh - 2004

Carl Pettersson - 2005

Mark Calcavecchia - 2007

Sean O'Hair - 2008

Jim Furyk - 2010

Gary Woodland - 2011

Luke Donald - 2012

Kevin Streelman - 2013


John Senden - 2014

Jordan Spieth - 2015

Charl Schwartzel - 2016

Adam Hadwin - 2017

Paul Casey - 2018





INNISBROOK RESORT, PALM HARBOR MARCH 18-24

