





MEDIA GUIDE

SEPTEMBER 19-25, 2022 Quail Hollow Club | Charlotte, North Carolina

Table of Contents

Presidents Cup Tournament Summary	2
Presidents Cup History	3-4
Presidents Cup Fact Sheet	5-7
Schedule of Events	8-9
1994 Teams and Results/Player Records	10-11
1996 Teams and Results/Player Records	12-13
1998 Teams and Results/Player Records	14-15
2000 Teams and Results/Player Records	16-17
2003 Teams and Results/Player Records	18-19
2005 Teams and Results/Player Records	20-21
2007 Teams and Results/Player Records	22-23
2009 Teams and Results/Player Records	24-25
2011 Teams and Results/Player Records	26-27
2013 Teams and Results/Player Records	28-29
2015 Teams and Results/Player Records	30-31
2017 Teams and Results/Player Records	32-33
2019 Teams and Results/Player Records	34-35
2022 International Team	36
2022 United States Team	37
All-Time Presidents Cup Records/United States	38-39
All-Time Presidents Cup Records/International	40-41
All-Time Records	42-48
The Teams	49-76
United States Team Members	50-65
United States Team CaptainDavis Love III	51
United States Team Captain's Assistant Fred Couples	47
United States Team Captain's Assistant Zach Johnson .	47
United States Team Captain's Assistant Steve Stricker	48
United States Team Captain's Assistant Webb Simpson	53
Sam Burns	54
Patrick Cantlay	55
Tony Finau	56

Max Homa	5/
Billy Horschel	58
Kevin Kisner	59
Collin Morikawa	60
Xander Schauffele	61
Scottie Scheffler	62
Jordan Spieth	63
Justin Thomas	64
Cameron Young	65
International Team Members	. 66-81
International Team Captain Trevor Immelman	67
International Team Captain's Assistant K.J. Choi	68
International Team Captain's Assistant Geoff Ogilvy	68
International Team Captain's Assistant Camilo Villegas	69
International Team Captain's Assistant Mike Weir	69
Christiaan Bezuidenhout	70
Corey Conners	71
Cam Davis	72
Sungjae Im	73
K.H. Lee	74
Hideki Matsuyama	75
Sebastian Munoz	76
Tom Kim	77
Si Woo Kim	78
Taylor Pendrith	79
Mito Pereira	80
Adam Scott	81
Quail Hollow Club	. 82-85
Quail Hollow Club Hole-by-Hole	. 83-84
Quail Hollow Club Course Map	85
Future Presidents Cup Sites	86

Presidents Cup Tournament Summary

Dates	Site	Score
Sept. 16-18, 1994	Robert Trent Jones GC, Prince William County, Va., USA	U.S. 20, International 12
Sept. 13-15, 1996	Robert Trent Jones GC, Prince William County, Va., USA	U.S. 16½, International 15½
Dec. 11-13, 1998	The Royal Melbourne Golf Club, Melbourne, Victoria, Australia	International 20½, U.S. 11½
Oct. 19-22, 2000	Robert Trent Jones GC, Prince William County, Va., USA	U.S. 21½, International 10½
Sept. 20-23, 2003	The Links at Fancourt, George, South Africa	U.S. 17, International 17
Sept. 22-25, 2005	Robert Trent Jones GC, Prince William County, Va., USA	U.S. 18½, International 15½
Sept. 27-30, 2007	The Royal Montreal GC, Montreal, Quebec, Canada	U.S. 19½, International 14½
Oct. 8-11, 2009	TPC Harding Park, San Francisco, Calif., USA	U.S. 19½, International 14½
Nov. 17-20, 2011	The Royal Melbourne Golf Club, Melbourne, Victoria, Australia	U.S. 19, International 15
Oct. 3-6, 2013	Muirfield Village Golf Club, Dublin-Columbus, Ohio, USA	U.S. 18½, International 15½
Oct. 8-11, 2015	Jack Nicklaus Golf Club Korea, Songdo IBD, Incheon City, Korea	U.S. 15½, International 14½
Sept. 28-Oct. 1, 2017	Liberty National Golf Club, Jersey City, N.J., USA	U.S. 19, International 11
Dec. 9-15, 2019	The Royal Melbourne Golf Club, Melbourne, Victoria, Australia	U.S. 16, International 14
Sept. 19-25, 2022	Quail Hollow Club, Charlotte, N.C., USA	
2024	The Royal Montreal GC, Montreal, Quebec, Canada	
2026	Medinah Country Club, Chicago, Illinois, USA	
2028	TBA, Melbourne, Victoria, Australia	
2030	Bellerive Country Club, St. Louis, Missouri, USA	

Total: U.S. 11, International 1, Tie 1

2 / 2022 Presidents Cup Media Guide PRESIDENTS CUP. COM

Presidents Cup History

The 14th Presidents Cup will be contested at Quail Hollow Club in Charlotte, North Carolina, bringing the biennial event to the Southeastern United States for the first time in its 25-year history. Both captains will make their debuts, with Trevor Immelman set to lead the International Team and Davis Love III leading the U.S. Team in their attempt to retain the Cup.

1994 – The 1994 Presidents Cup was the first in the event's illustrious history. Robert Trent Jones Golf Club in Prince William County, Virginia, USA, welcomed the 38th President of the United States, Gerald R. Ford, as Honorary Chairman, and World Golf Hall of Fame members Hale Irwin (United States Team) and David Graham (International Team) as team captains. The U.S. Team was the first to etch its name onto the cup after winning the inaugural event, 20-12.

1996 – The 1996 Presidents Cup reigned as the closest score – aside from 2003's tie – until 2015. With Arnold Palmer at the helm, the United States Team edged Peter Thomson's International Team 16.5-15.5 at the Robert Trent Jones Golf Club in Prince William County, Virginia, USA. The Honorary Chairman for the event was the 41st United States President, George H.W. Bush.

1998 – The 1998 Presidents Cup was one of victory for the International Team under the direction of Peter Thomson. For the first time in the event's history, the Internationals defeated the United States Team and Jack Nicklaus, who was serving as captain for the first of four terms, 20.5 to 11.5 in the second-largest margin of victory in the cup's history. The Royal Melbourne Golf Club in Melbourne, Victoria, Australia, hosted the event for the first time, and Prime Minister of Australia John Howard was appointed the Honorary Chairman

2000 – The 2000 Presidents Cup was the end of an era for the International Team as they followed the leadership of three-time captain Peter Thomson for the final time. Ken Venturi led the U.S. Team in the event held at Robert Trent Jones Golf Club in Prince William County, Virginia, USA. The 42nd President of the United States, William Jefferson Clinton, acted as the Honorary Chairman for the event, which crowned the U.S. Team victors in decisive fashion, 21.5-10.5.

2003 – The 2003 Presidents Cup ventured to George, South Africa, for the first time, fittingly, as the nation is home to Gary Player, who led the International Team for the first time that year in a contest against Jack Nicklaus' United States Team. The host venue, The Links at Fancourt Hotel and Country Club Estate, witnessed the first tie in Presidents Cup history, and the Republic of South Africa President Thabo Mbeki served as the Honorary Chairman.

2005 – The 2005 Presidents Cup crowned a Jack Nicklaus-led United States Team champions with an 18.5-15.5 decision over a Gary Player-led International Team. Robert Trent Jones Golf Club in Prince William County, Virginia, USA, hosted the event for the fourth time in the competition's history and the 43rd President of the United States, George W. Bush, acted as the Honorary Chairman.

2007 – The 2007 Presidents Cup marked the third and final time legendary captains Jack Nicklaus and Gary Player would lead the U.S. and International Teams, respectively. The Prime Minister of Canada Stephen Harper served as the Honorary Chairman for the event held in Montreal, Quebec, Canada, at The Royal Montreal Golf Club. In the end, the United States would retain the cup after a 19.5-14.5 score, but Canadian hero Mike Weir sent his local supporters home happy with a 1-up Singles victory over Tiger Woods.

2009 – The 2009 Presidents Cup showcased a U.S. Team led by Fred Couples defeating the International Team captained by Greg Norman, with Tiger Woods having one of the most memorable appearances in tournament history with a 5-0-0 record and leading the U.S. Team to victory by a margin of 19.5-14.5. The Cup was contested at TPC Harding Park in San Francisco, California and welcomed the 44th President of the United States, Barack Obama as the Honorary Chairman.

2011 – In 2011, the Presidents Cup descended upon The Royal Melbourne Golf Club in Melbourne, Victoria, Australia, for the second time in the event's history, offering a 2009 rematch of the U.S. Team's Captain Fred Couples against an International Team once again led by Greg Norman. Ultimately, the U.S. Team retained the Cup with a wire-to-wire 19-15 decision with Jim Furyk delivering a perfect 5-0-0 record to solidify the finish. Prime Minister of Australia, Julia Gillard, served as Honorary Chairwoman, marking the first time in event history a woman held the role.

2013 – The 2013 Presidents Cup welcomed the 44th U.S. President Barack Obama as Honorary Chairman of the event for a second time, the only world leader to hold that distinction more than once. The event teed off at Muirfield Village Golf Club in Dublin, Columbus, Ohio. Fred Couples and Nick Price assumed captains' duties for the U.S. Team and the International Team, respectively. In the end, it was the U.S. Team's Cup to keep after a decisive 18.5-15.5 victory, with Tiger Woods earning the deciding point for the United States for the third consecutive time.

Presidents Cup History

2015 – The 2015 Presidents Cup was contested in Songdo, IBD, Incheon City, South Korea, at Jack Nicklaus Golf Club Korea, marking the event's first trip to South Korea. The U.S. Team was led by Jay Haas and at the helm of the International Team was two-time captain Nick Price. The U.S. Team clinched the final point on the final hole to win 15.5-14.5. The Honorary Chairwoman of the event was Korean President Park Guen-Hye.

2017 – For the first time in the event's history, three former United States presidents and the current U.S. president were on site for the 2017 Presidents Cup, held at Liberty National Golf Club in Jersey City, New Jersey. The International Team welcomed Captain Nick Price back for a third term, while the U.S. Team was led by Steve Stricker. Following the four-day competition on the banks of the Hudson River, the U.S. Team delivered a decisive victory by a 19-11 margin.

2019 – The magic in Melbourne inspired what could be considered as the most exciting Presidents Cup in history at The Royal Melbourne Golf Club in Melbourne, Victoria, Australia. In an historic effort, Captain Ernie Els led the Internationals to the lead after round one by a 4-1 margin. After fighting back through the next three sessions, the Captain Tiger Woods-led United States Team edged the Internationals in a dramatic Sunday singles comeback, winning eight of the 12 available points to retain the Cup.

4 / 2022 Presidents Cup Media Guide PRESIDENTS CUP. COM

Presidents Cup Fact Sheet

DATES: September 19-25, 2022

LOCATION: Quail Hollow Club, Charlotte, North Carolina

GOLF COURSE ARCHITECT: George Cobb/1961

PAR/YARDAGE: Par: 71 / 7,571 yards

DEFENDING CHAMPIONS: United States Team

PAST CHAMPIONS:

 1994 - United States (20-12)
 1996 - United States (16.5-15.5)
 1998 - International (20.5-11.5)

 2000 - United States (21.5-10.5)
 2003 - Tie (17-17)
 2005 - United States (18.5-15.5)

 2007 - United States (19.5-14.5)
 2009 - United States (19.5-14.5)
 2011 - United States (19-15)

 2013 - United States (18.5-15.5)
 2015 - United States (15.5-14.5)
 2017 - United States (19-11)

2019 - United States (16-14)

HONORARY CHAIRMEN:

1994 – 38th United States President, Gerald R. Ford
1996 – 41st United States President George H. W. Bush
1998 – Prime Minister of Australia, John Howard
2003 – President Thabo Mbeki, Republic of South Africa
2007 – Prime Minister of Canada, Stephen Harper
2011 – Prime Minister of Australia, Julia Gillard
2015 – President of Korea, Park Geun-hye
2019 – Prime Minister of Australia, Scott Morrison
2018 – 41st United States President, William Jefferson Clinton
2000 – 42rd United States President, George W. Bush
2009 – 44th United States President, Barack Obama
2013 – 44th United States President, Barack Obama
2017 – 45th United States President, Donald J. Trump
2022 – 46th United States President, Joe Biden

2022 CAPTAINS:

INTERNATIONAL TEAM U.S. TEAM

Captain – Trevor Immelman Captain – Davis Love III

Captain's Assistants – Mike Weir, K.J. Choi, Captain's Assistants – Fred Couples,

Geoff Ogilvy, Camilo Villegas Zach Johnson, Steve Stricker, Webb Simpson

PAST CAPTAINS:

ELIGIBILITY CRITERIA

INTERNATIONAL TEAM

• The 2022 Presidents Cup International Team qualification period ran from the 2021 Open Championship through the 2022 BMW Championship. The Team was comprised of the top eight (8) players from the Presidents Cup International Team Points List, followed by four (4) selections made by Captain Immelman on Sept. 6, 2022. Captain Immelman received two additional picks based on inelible automatic qualifiers.

Tiger Woods - 2019

- The International Team Points System operates similarly to that of the Official World Golf Ranking, except it uses a proprietary calculation to determine field strength and the quantity of points awarded per event. While Major Championship winners will receive 100 points and PLAYERS Championship winners will receive 80, there are no other alternative minimum event points.
- International Team Points earned from the 2022 PGA Championship through the 2022 BMW Championship are be given a 25% premium. The ranking is determined by the average points awarded in the qualifying period.

Presidents Cup Fact Sheet

U.S. TEAM

- The top six (6) U.S. PGA TOUR members who earn the most FedExCup points from the 2019 A Military Tribute at the Greenbrier through the 2022 BMW Championship, weighted as follows:
 - 2019 A Military Tribute at the Greenbrier through 2020 BMW Championship:
 - 1 FedExCup point = 0.5 point
 - 2020 Fortinet Championship through 2021 BMW Championship:
 - 1 FedExCup point = 1 points
 - 2021 Fortinet Championship through 2022 BMW Championship:
 - 1 FedExCup point = 3 points
- Six (6) captain's selections, named on Sept. 7, 2022

NOTE: Presidents Cup points for FedExCup Playoffs Events will be weighted the same as World Golf Championships.

FORMAT:

Presidents Cup competition consists of 30 matches. Host Team Captain Love chose to begin with Foursomes for Thursday's matches. The following segments will then alternate accordingly, with 12 Singles matches played Sunday.

Thursday: 5 Foursomes Matches Friday: 5 Four-ball Matches

Saturday Morning: 4 Foursomes Matches

Saturday Afternoon: 4 Four-ball Matches

Sunday: 12 Singles Matches

All matches are worth one point each, for a total of 30 points. There are no playoffs, with each side receiving a half point if a match is tied after 18 holes. In a change inspired by the events of the 2003 Presidents Cup, if the competition is deadlocked at the end of Singles play the competition will be deemed a tie and the teams will share the Presidents Cup.

Format Change: In 2019, a minor format change was implemented, stating each player shall only be required to play a minimum of one match prior to the Sunday Singles matches. This was a change from previous years when players were required to compete in two matches prior to Singles matches.

PURSE:

Unlike many other events, the players do not receive prize money based on performance. Instead, the PGA TOUR pledges to contribute to charities, which are nominated by players, captains and captains' assistants from both teams.

IMPACT:

Since the inception of the Presidents Cup in 1994, more than \$54.4 million has been generated from event proceeds. Over the past 25 years, the Presidents Cup has impacted more than 460 charities in 18 countries worldwide.

CHARITABLE CONTRIBUTIONS

1994 - US \$750,000 | 1996 - US \$800,000 | 1998 - US \$2.9 million | 2000 - US \$2.8 million | 2003 US \$2.8 million | 2005 - US \$3.5 million | 2007 - US \$4.2 million | 2009 - US \$4.2 million | 2011 - US \$4.5 million | 2013 - US \$4.65 million | 2015 - US \$6.1 million | 2017 - US \$10.7 million | 2019 - U.S. \$5.3 million

TROPHY:

Created by Tiffany & Company, the Presidents Cup trophy weighs a total of 28 pounds. The trophy is spun by a spinner from five sterling silver circles into five different shapes. The spun components then are put together by a silversmith to create the cup. The smith runs a roller die to create the beaded embellishment that goes around the cup and the foot of the trophy. The oval logo is etched and applied to the cup. Labor dedicated to creating the trophy totaled 80 hours. The entire trophy is vermeil in 24-carat golf, and the original trophy is housed at the PGA TOUR's Global Headquarters in Ponte Vedra Beach, Florida.

GLOBAL PARTNERS:

Citi, Rolex, Cognizant

6 / 2022 Presidents Cup Media Guide PRESIDENTS CUP. COM

Presidents Cup Fact Sheet

TELEVISION COVERAGE:

The PGA TOUR has long-term domestic distribution partnerships for broadcast coverage on CBS, NBC and Golf Channel and video streaming service on ESPN+. Internationally, PGA TOUR coverage is available across 200+ countries and territories in 27 languages via 43 local broadcast partners, in addition to the digital streaming service platform GOLFTV powered by the PGA TOUR.

Thursday, Sept. 22 1 – 6 p.m. GOLF Channel

Friday, Sept. 23 11:30 a.m. – 6 p.m. GOLF Channel

Saturday, Sept. 24 7 – 8 a.m. GOLF Channel

8 a.m. - 6 p.m. NBC

Sunday, Sept. 25 12 – 6 p.m. NBC

*all times Eastern

Schedule of Events

Date/Time	Event	Location
Monday, September 19	Course closed to the Public	
Tuesday, September 20 8 a.m. 8 a.m12 p.m. (Approximate) 9 a.m1 p.m. (Approximate) 12 p.m. 1 p.m. 2 p.m.	Gates open to public U.S. Team practices International Team practices Captains' press conference Press conference with six (6) U.S. Team players Press conference with six (6) INT Team players	QHC QHC Media Center Media Center Media Center
Wednesday, September 21 9 a.m. 8:30 - 11:30 a.m. 9 a.m. 10 a.m. 9:30 a.m. 10:30 a.m. 1:30 p.m. 2:30-3 p.m. 3-3:30 p.m. 4 p.m. 4:10 p.m.	Gates open to public Charlie Sifford Leadership Summit International Team photos U.S. Team photos International Team Practices U.S. Team Practices Captains' Assistants press conference Press conference with six (6) INT Team players Press conference with six (6) U.S. Team players Captains' Pairings (for Thursday Foursomes matches) Press conference with Captains to discuss Round One pairings	Knight Theater, Charlotte QHC Practice Range QHC Practice Range QHC QHC Media Center Media Center Media Center Media Center Media Center Media Center
Thursday, September 22 10 a.m. 30 minutes before first tee time 1:05 - 1:53 p.m. Immediately following play At conclusion of matches	Gates open to public Trophy Presentation Round One – Foursomes – 5 matches Captains' Pairings (for Friday Round Two matches) Press conference with Captains and/or Captains' Assistants plus 2-4 players from each team	#1 Tee QHC Media Center Media Center
Friday, September 23 9 a.m. 11:35 a.m. – 12:35 p.m. Immediately following play At conclusion of matches	Gates open to public Round Two – Four-ball – 5 matches Captains' Pairings (for Saturday Round Three matches) Press conference with Captains and/or Captains' Assistants plus 2-4 players from each team	QHC Media Center Media Center

8 / 2022 Presidents Cup Media Guide PRESIDENTS CUP. COM

Schedule of Events

Saturday, September 24

6:30 a.m. Gates open to public 7:12 - 7:48 a.m. Round Three - Foursomes - 4 matches OHC Approx. 10 a.m. Captains' Pairings (for Round Four Saturday matches) Media Center Round Four - Four-ball - 4 matches 12:05 - 12:50 p.m. OHC Immediately following p.m. play Captains' Pairings (for Sunday matches) Media Center At conclusion of matches Press conference with Captains and/or Captains' Assistants Media Center plus 2-4 players from each team

Sunday, September 25

9 a.m. Gates open to public

12:02 - 2:14 p.m. Round Five - Singles - 12 matches QHC

Immediately following play Closing Ceremony QHC #15 Green
Following Closing Ceremony Press conference with Captain and Losing Team Media Center

30-45 minutes after Press conference with Captain and Winning Team Media Center

ROBERT TRENT JONES GC

Prince William County, Va., USA

Par: 36-36-72 Yards: 7,239

September 16-18, 1994

Honorary Chairman: Former U.S. President

Gerald Ford

Captains: Hale Irwin, David Graham



International Team

David Graham (Captain), Australia

Fulton Allem, South Africa (CP)

Robert Allenby, Australia

Steve Elkington, Australia

David Frost, South Africa

Bradley Hughes, Australia (replaced Greg Norman)

Mark McNulty, Zimbabwe

Frank Nobilo, New Zealand

Greg Norman (withdrew due to illness)

Craig Parry, Australia

Nick Price. Zimbabwe

Peter Senior, Australia

Vijay Singh, Fiji

Tsukasa Watanabe, Japan (CP)



United States Team

Hale Irwin (Captain)

Paul Azinger (Captain's Assistant)

Fred Couples

Jim Gallagher, Jr.

Jay Haas (CP)

Scott Hoch

John Huston

Tom Lehman

Davis Love III

L CCLA

Jeff Maggert

Phil Mickelson (CP)

Corey Pavin

Loren Roberts

(CP) = Captain's Pick

DAY ONE

Four-Ball-United States 5, International 0

Corey Pavin/Jeff Maggert (U.S.) def. Steve Elkington/Vijay Singh, 2 and 1 Jay Haas/Scott Hoch (U.S.) def. Fulton Allem/David Frost, 6 and 5 Davis Love III/Fred Couples (U.S.) def. Nick Price/Bradley Hughes, 1-up John Huston/Jim Gallagher, Jr. (U.S.) def. Craig Parry/Robert Allenby, 4 and 2 Tom Lehman/Phil Mickelson (U.S.) def. Frank Nobilo/Peter Senior, 3 and 2

Foursomes-United States 21/2, International 21/2

Hale Irwin/Loren Roberts (U.S.) def. Frost/Allem, 3 and 1 Haas/Hoch (U.S.) def. Parry/Tsukasa Watanabe, 4 and 3 Nobilo/Allenby (Int.) def. Pavin/Maggert, 2 and 1 Elkington/Singh (Int.) def. Mickelson/Lehman, 2 and 1 Price/Mark McNulty halved with Love/Gallagher

Totals: United States 71/2, International 21/2

DAY TWO

Four-Ball-International 3¹/₂, United States 1¹/₂

Allem/McNulty (Int.) def. Gallagher/Huston, 4 and 3 Watanabe/Singh (Int.) def. Haas/Hoch, 3 and 1 Parry/Hughes (Int.) def. Roberts/Lehman, 4 and 3 Couples/Love (U.S.) def. Nobilo/Allenby, 2-up Price/Elkington halved with Mickelson/Pavin

Totals: United States 9, International 6

Foursomes-United States 3, International 2

Frost/Senior (Int.) def. Irwin/Haas, 6 and 5
Pavin/Roberts (U.S.) def. Parry/Allem, 1-up
Singh/Elkington (Int.) def. Maggert/Huston, 3 and 2
Love/Gallagher (U.S.) def. Nobilo/Allenby, 7 and 5
Mickelson/Lehman (U.S.) def. Hughes/McNulty, 3 and 2

Totals: United States 12, International 8

DAY THREE

Singles-United States 8, International 4

Irwin (U.S.) def. Allenby, 1-up
Haas (U.S.) def. McNulty, 4 and 3
Gallagher (U.S.) def. Watanabe, 4 and 3
Mickelson halved with Allem
Singh halved with Lehman
Senior (Int.) def. Huston, 3 and 2
Hoch halved with Frost
Maggert (U.S.) def. Hughes, 2 and 1
Nobilo halved with Roberts
Couples (U.S.) def. Price, 1-up
Love (U.S.) def. Elkington, 1-up

Totals: United States 20, International 12

10 / 2022 Presidents Cup Media Guide PRESIDENTS CUP. COM

Parry (Int.) def. Pavin, 1-up

INTERNATIONAL TEAM

Player	Overall W-L-H	Four-Ball W-L-H	Foursomes W-L-H	Singles W-L-H
Fulton Allem	1-3-1	1-1-0	0-2-0	0-0-1
Robert Allenby	1-4-0	0-2-0	1-1-0	0-1-0
Steve Elkington	2-2-1	0-1-1	2-0-0	0-1-0
David Frost	1-2-1	0-1-0	1-1-0	0-0-1
Bradley Hughes	1-3-0	1-1-0	0-1-0	0-1-0
Mark McNulty	1-2-1	1-0-0	0-1-1	0-1-0
Frank Nobilo	1-3-1	0-2-0	1-1-0	0-0-1
Craig Parry	2-3-0	1-1-0	0-2-0	1-0-0
Nick Price	0-2-2	0-1-1	0-0-1	0-1-0
Peter Senior	2-1-0	0-1-0	1-0-0	1-0-0
Vijay Singh	3-1-1	1-1-0	2-0-0	0-0-1
Tsukasa Watanabe	1-2-0	1-0-0	0-1-0	0-1-0

U.S. TEAM

	Overall	Four-Ball	Foursomes	Singles	
Player	W-L-H	W-L-H	W-L-H	W-L-H	
Fred Couples	3-0-0	2-0-0	0-0-0	1-0-0	
Jim Gallagher, Jr.	3-1-1	1-1-0	1-0-1	1-0-0	
Jay Haas	3-2-0	1-1-0	1-1-0	1-0-0	
Scott Hoch	2-1-1	1-1-0	1-0-0	0-0-1	
John Huston	1-3-0	1-1-0	0-1-0	0-1-0	
Hale Irwin	2-1-0	0-0-0	1-1-0	1-0-0	
Tom Lehman	2-2-1	1-1-0	1-1-0	0-0-1	
Davis Love III	4-0-1	2-0-0	1-0-1	1-0-0	
Jeff Maggert	2-2-0	1-0-0	0-2-0	1-0-0	
Phil Mickelson	2-1-2	1-0-1	1-1-0	0-0-1	
Corey Pavin	2-2-1	1-0-1	1-1-0	0-1-0	
Loren Roberts	2-1-1	0-1-0	2-0-0	0-0-1	

ROBERT TRENT JONES GC

Prince William County, Va., USA

Par: 36-36-72 Yards: 7,239

September 13-15, 1996

Honorary Chairman: Former U.S. President

George H.W. Bush

Captains: Arnold Palmer, Peter Thomson



International Team

Peter Thomson (Captain), Australia
lan Baker-Finch (Captain's Assistant), Australia
Robert Allenby, Australia (CP)
Steve Elkington, Australia
Ernie Els, South Africa
David Frost, South Africa
Mark McNulty, Zimbabwe
Frank Nobilo, New Zealand
Greg Norman, Australia
Masashi (Jumbo) Ozaki, Japan
Craig Parry, Australia
Nick Price, Zimbabwe
Peter Senior, Australia (CP)
Vijay Singh, Fiji



United States Team

Arnold Palmer (Captain)

Mark Brooks

Fred Couples

David Duval (CP)

Scott Hoch

Tom Lehman

Justin Leonard

Davis Love III

Phil Mickelson

Mark O'Meara

Corey Pavin

Kenny Perry (CP)

Steve Stricker

(CP) = Captain's Pick

DAY ONE

Four-Ball-United States 4, International 1

Fred Couples/Davis Love III (U.S.) def. Greg Norman/Robert Allenby, 2 and 1 Ernie Els/Mark McNulty (Int.) def. Scott Hoch/Mark Brooks, 2-up Phil Mickelson/Corey Pavin (U.S.) def. Vijay Singh/Jumbo Ozaki, 2 and 1 Mark O'Meara/David Duval (U.S.) def. Steve Elkington/Frank Nobilo, 3 and 2 Tom Lehman/Steve Stricker (U.S.) def. Nick Price/Peter Senior, 4 and 2

Foursomes-United States 31/2, International 11/2

Kenny Perry/Justin Leonard (U.S.) def. Price/David Frost, 3 and 2 O'Meara/Duval (U.S.) def. Nobilo/Craig Parry, 2 and 1 Elkington/Singh (Int.) def. Lehman/Stricker, 2-up Mickelson/Pavin halved with Els/McNulty Couples/Love (U.S.) def. Norman/Allenby, 1-up

Totals: United States 71/2, International 21/2

DAY TWO

Four-Ball-International 3, United States 2

Price/Elkington (Int.) def. Leonard/Lehman, 2-up Norman/Allenby (Int.) def. Stricker/Pavin, 1-up Perry/Hoch (U.S.) def. Parry/Nobilo, 2 and 1 Ozaki/Singh (Int.) def. Love/Couples, 2 and 1 O'Meara/Duval (U.S.) def. Els/McNulty, 4 and 3

Totals: United States 91/2, International 51/2

Foursomes-International 4, United States 1

Senior/Frost (Int.) def. Pavin/Mickelson, 3 and 2 Nobilo/Allenby (Int.) def. Love/Brooks, 3 and 2 Price/McNulty (Int.) def. Perry/Leonard, 3 and 1 Norman/Els (Int.) def. Lehman/Stricker, 1-up O'Meara/Hoch (U.S.) def. Elkington/Singh, 1-up

Totals: United States 101/2, International 91/2

DAY THREE

Singles-United States 6, International 6

Parry (Int.) def. Brooks, 5 and 4 Duval (U.S.) def. Senior, 3 and 2 O'Meara (U.S.) def. Price, 1-up Frost (Int.) def. Perry, 7 and 6 Stricker (U.S.) def. Allenby, 6 and 5 Hoch (U.S.) def. McNulty, 1-up Love (U.S.) def. Ozaki, 5 and 4 Elkington (Int.) def. Leonard, 1-up Els (Int.) def. Mickelson, 3 and 2 Norman (Int.) def. Pavin, 3 and 1 Nobilo (Int.) def. Lehman, 3 and 2 Couples (U.S.) def. Singh, 2 and 1

Totals: United States 161/2, International 151/2

12 / 2022 Presidents Cup Media Guide PRESIDENTSCUP.COM

INTERNATIONAL TEAM

Player	Overall W-L-H	Four-Ball W-L-H	Foursomes W-L-H	Singles W-L-H
Robert Allenby	2-3-0	1-1-0	1-1-0	0-1-0
Steve Elkington	3-2-0	1-1-0	1-1-0	1-0-0
Ernie Els	3-1-1	1-1-0	1-0-1	1-0-0
David Frost	2-1-0	0-0-0	1-1-0	1-0-0
Mark McNulty	2-2-1	1-1-0	1-0-1	0-1-0
Frank Nobilo	2-3-0	0-2-0	1-1-0	1-0-0
Greg Norman	3-2-0	1-1-0	1-1-0	1-0-0
Jumbo Ozaki	1-2-0	1-1-0	0-0-0	0-1-0
Craig Parry	1-2-0	0-1-0	0-1-0	1-0-0
Nick Price	2-3-0	1-1-0	1-1-0	0-1-0
Peter Senior	1-2-0	0-1-0	1-0-0	0-1-0
Vijay Singh	2-3-0	1-1-0	1-1-0	0-1-0

U.S. TEAM

	Overall	Four-Ball	Foursomes	Singles	
Player	W-L-H	W-L-H	W-L-H	W-L-H	
Mark Brooks	0-3-0	0-1-0	0-1-0	0-1-0	
Fred Couples	3-1-0	1-1-0	1-0-0	1-0-0	
David Duval	4-0-0	2-0-0	1-0-0	1-0-0	
Scott Hoch	3-1-0	1-1-0	1-0-0	1-0-0	
Tom Lehman	1-4-0	1-1-0	0-2-0	0-1-0	
Justin Leonard	1-3-0	0-1-0	1-1-0	0-1-0	
Davis Love III	3-2-0	1-1-0	1-1-0	1-0-0	
Phil Mickelson	1-2-1	1-0-0	0-1-1	0-1-0	
Mark O'Meara	5-0-0	2-0-0	2-0-0	1-0-0	
Corey Pavin	1-3-1	1-1-0	0-1-1	0-1-0	
Kenny Perry	2-2-0	1-0-0	1-1-0	0-1-0	
Steve Stricker	2-3-0	1-1-0	0-2-0	1-0-0	

THE ROYAL MELBOURNE GC

Melbourne, Victoria, Australia

Par: 36-36-72 Yards: 6,981

December 11-13, 1998

Honorary Chairman: Australian Prime Minister

John Howard

Captains: Jack Nicklaus, Peter Thomson



International Team

Peter Thomson (Captain), Australia
Wayne Grady (Captain's Assistant), Australia
Stuart Appleby, Australia
Steve Elkington, Australia
Ernie Els, South Africa
Carlos Franco, Paraguay
Shigeki Maruyama, Japan
Frank Nobilo, New Zealand (CP)
Greg Norman, Australia
Joe Ozaki, Japan
Craig Parry, Australia
Nick Price, Zimbabwe



Vijay Singh, Fiji

United States Team

Jack Nicklaus (Captain)

Jack Nicklaus II (Captain's Assistant)

Greg Turner, New Zealand (CP)

Mark Calcavecchia

Fred Couples (CP)

David Duval

Jim Furyk

Scott Hoch

John Huston (CP)

Lee Janzen (replaced Hal Sutton)

Justin Leonard

Davis Love III

Phil Mickelson

Mark O'Meara

Hal Sutton (withdrew due to death in the family)

Tiger Woods

(CP) = Captain's Pick

DAY ONE

Foursomes-International 31/2, United States 11/2

Frank Nobilo/Greg Turner (Int.) def. Mark O'Meara/David Duval, 1-up Greg Norman/Steve Elkington (Int.) def. Jim Furyk/John Huston, 2-up Shigeki Maruyama/Craig Parry (Int.) def Lee Janzen/Scott Hoch, 3 and 2 Tiger Woods/Fred Couples (U.S.) def. Ernie Els/Vijay Singh, 5 and 4 Davis Love III/Justin Leonard halved with Stuart Appleby/Nick Price

Four-Ball-International 31/2, United States 11/2

Norman/Elkington (Int.) def. O'Meara/Furyk, 2 and 1 Maruyama/Joe Ozaki (Int.) def. Mark Calcavecchia/Huston, 4 and 3 Duval/Phil Mickelson halved with Els/Price Couples/Love (U.S.) def. Parry/Carlos Franco, 1-up Appleby/Singh (Int.) def. Leonard/Woods, 2 and 1

Totals: International 7, United States 3

DAY TWO

Foursomes-International 41/2, United States 1/2

Nobilo/Turner (Int.) def. Leonard/Love, 2-up Janzen/Calcavecchia halved with Norman/Elkington Maruyama/Parry (Int.) def. Woods/Couples, 1-up Appleby/Price (Int.) def. Duval/Mickelson, 1-up Els/Singh (Int.) def. Hoch/Furyk, 6 and 4

Totals: International 11½, United States 5½

Four-Ball—International 3, United States 2

O'Meara/Hoch (U.S.) def. Nobilo/Turner, 1-up Els/Singh (Int.) def. Woods/Huston, 1-up Maruyama/Ozaki (Int.) def. Duval/Mickelson, 3 and 2 Janzen/Calcavecchia (U.S.) def. Price/Franco, 3 and 2 Norman/Elkington (Int.) def. Couples/Love, 2 and 1

Totals: International 141/2, United States 51/2

DAY THREE

Singles-United States 6, International 6

Parry (Int.) def. Leonard, 5 and 3
Price (Int.) def. Duval, 2 and 1
Furyk (U.S.) def. Nobilo, 4 and 2
Mickelson (U.S.) halved with Franco
Maruyama (Int.) def. Huston, 3 and 2
Hoch (U.S.) def. Ozaki, 4 and 3
Calcavecchia halved with Turner
Janzen halved with Elkington
Els (Int.) def. Love, 1-up
Couples halved with Singh
Woods (U.S.) def. Norman, 1-up
O'Meara (U.S.) def. Appleby, 1-up

Totals: International 20 1/2, United States 111/2

INTERNATIONAL TEAM

	Overall	Four-Ball	Foursomes	Singles
Player	W-L-H	W-L-H	W-L-H	W-L-H
Stuart Appleby	2-1-1	1-0-0	1-0-1	0-1-0
Steve Elkington	3-0-2	2-0-0	1-0-1	0-0-1
Ernie Els	3-1-1	1-0-1	1-1-0	1-0-0
Carlos Franco	0-2-1	0-2-0	0-0-0	0-0-1
Shigeki Maruyama	5-0-0	2-0-0	2-0-0	1-0-0
Frank Nobilo	2-2-0	0-1-0	2-0-0	0-1-0
Greg Norman	3-1-1	2-0-0	1-0-1	0-1-0
Joe Ozaki	2-1-0	2-0-0	0-0-0	0-1-0
Craig Parry	3-1-0	0-1-0	2-0-0	1-0-0
Nick Price	2-1-2	0-1-1	1-0-1	1-0-0
Vigay Singh	3-1-1	2-0-0	1-1-0	0-0-1
Greg Turner	2-1-1	0-1-0	2-0-0	0-0-1

U.S. TEAM

Dlover	Overall	Four-Ball W-L-H	Foursomes	Singles W-L-H	
Player	W-L-H		W-L-H		
Mark Calcavecchia	1-1-2	1-1-0	0-0-1	0-0-1	
Fred Couples	2-2-1	1-1-0	1-1-0	0-0-1	
David Duval	0-4-1	0-1-1	0-2-0	0-1-0	
Jim Furyk	1-3-0	0-1-0	0-2-0	1-0-0	
Scott Hoch	2-2-0	1-0-0	0-2-0	1-0-0	
John Huston	0-4-0	0-2-0	0-1-0	0-1-0	
Lee Janzen	1-1-2	1-0-0	0-1-1	0-0-1	
Justin Leonard	0-3-1	0-1-0	0-1-1	0-1-0	
Davis Love III	1-3-1	1-1-0	0-1-1	0-1-0	
Phil Mickelson	0-2-2	0-1-1	0-1-0	0-0-1	
Mark O'Meara	2-2-0	1-1-0	0-1-0	1-0-0	
Tiger Woods	2-3-0	0-2-0	1-1-0	1-0-0	

ROBERT TRENT JONES GC

Prince William County, Va., USA

Par: 36-36-72 Yards: 7,315

October 19-22, 2000

Honorary Chairman: U.S. President

Bill Clinton

Captains: Ken Venturi, Peter Thomson



International Team

Peter Thomson (Captain), Australia Wayne Grady (Captain's Assistant), Australia Robert Allenby, Australia (CP) Stuart Appleby, Australia Michael Campbell, New Zealand Steve Elkington, Australia (CP) Ernie Els, South Africa Carlos Franco, Paraguay Retief Goosen, South Africa Shigeki Maruyama, Japan Greg Norman, Australia Nick Price, Zimbabwe Vijay Singh, Fiji Mike Weir, Canada



United States Team

Ken Venturi (Captain)

Paul Marchand (Captain's Assistant)

Paul Azinger (CP)

Notah Begay III

Stewart Cink

David Duval

Jim Furyk

Tom Lehman

Davis Love III

Phil Mickelson

Loren Roberts (CP)

Hal Sutton

Kirk Triplett

Tiger Woods

(CP) = Captain's Pick

DAY ONE

Foursomes-United States 5, International 0

Phil Mickelson/Tom Lehman (U.S.) def. Steve Elkington/Greg Norman, 5 and 4 Hal Sutton/Jim Furyk (U.S.) def. Robert Allenby/Stuart Appleby, 1-up Stewart Cink/Kirk Triplett (U.S.) def. Mike Weir/Retief Goosen, 3 and 2 Tiger Woods/Notah Begay III (U.S.) def. Vijay Singh/Ernie Els, 1-up David Duval/Davis Love III (U.S.) def. Nick Price/Carlos Franco, 1-up

DAY TWO

Four-Ball-International 4, United States 1

Michael Campbell/Goosen (Int.) def. Sutton/Paul Azinger, 4 and 3 Weir/Elkington (Int.) def. Lehman/Loren Roberts, 3 and 2 Price/Norman (Int.) def. Furyk/Duval, 6 and 5 Shigeki Maruyama/Franco (Int.) def. Woods/Begay, 3 and 2 Mickelson/Love (U.S.) def. Singh/Els, 2 and 1

Totals: United States 6, International 4

Foursomes-United States 4, International 1

Cink/Triplett (U.S.) def. Allenby/Appleby, 2 and 1 Roberts/Azinger (U.S.) def. Franco/Maruyama, 5 and 4 Woods/Begay (U.S.) def. Singh/Els, 6 and 5 Sutton/Lehman (U.S.) def. Campbell/Goosen, 4 and 2 Price/Weir (Int.) def. Mickelson/Duval, 6 and 4

Totals: United States 10, International 5

DAY THREE

Four-Ball-United States 4, International 1

Sutton/Furyk (U.S.) def. Campbell/Norman, 6 and 5 Lehman/Mickelson (U.S.) def. Weir/Elkington, 2 and 1 Love/Duval (U.S.) def. Price/Els, 3 and 2 Triplett/Cink (U.S.) def. Allenby/Franco, 1-up Singh/Goosen (Int.) def. Woods/Begay, 2 and 1

Totals: United States 14, International 6

DAY FOUR

Singles-United States 71/2, International 41/2

Allenby (Int.) def. Azinger, 2 and 1 Duval (U.S.) def. Price, 2 and 1 Roberts (U.S.) def. Appleby, 3 and 2 Weir (Int.) def. Mickelson, 4 and 3 Love (U.S.) def. Els, 4 and 3 Elkington (Int.) def. Lehman, 1-up Woods (U.S.) def. Singh, 2 and 1 Cink (U.S.) def. Norman, 2 and 1

Franco (Int.) def. Sutton, 6 and 5

Furyk (U.S.) def. Maruyama, 5 and 4

Triplett halved with Campbell

Begay (U.S.) def. Goosen, 1-up

Totals: United States 211/2, International 101/2

16 / 2022 Presidents Cup Media Guide PRESIDENTS CUP. COM

INTERNATIONAL TEAM

Player	Overall W-L-H	Four-Ball W-L-H	Foursomes W-L-H	Singles W-L-H
Robert Allenby	1-3-0	0-1-0	0-2-0	1-0-0
Stuart Appleby	0-3-0	0-0-0	0-2-0	0-1-0
Michael Campbell	1-2-1	1-1-0	0-1-0	0-0-1
Steve Elkington	2-2-0	1-1-0	0-1-0	1-0-0
Ernie Els	0-5-0	0-2-0	0-2-0	0-1-0
Carlos Franco	2-3-0	1-1-0	0-2-0	1-0-0
Retief Goosen	2-3-0	2-0-0	0-2-0	0-1-0
Shigeki Maruyama	1-2-0	1-0-0	0-1-0	0-1-0
Greg Norman	1-3-0	1-1-0	0-1-0	0-1-0
Nick Price	2-3-0	1-1-0	1-1-0	0-1-0
Vijay Singh	1-4-0	1-1-0	0-2-0	0-1-0
Mike Weir	3-2-0	1-1-0	1-1-0	1-0-0

U.S. TEAM

	Overall	Four-Ball	Foursomes	Singles	
Player	W-L-H	W-L-H	W-L-H	W-L-H	
Paul Azinger	1-2-0	0-1-0	1-0-0	0-1-0	
Notah Begay III	3-2-0	0-2-0	2-0-0	1-0-0	
Stewart Cink	4-0-0	1-0-0	2-0-0	1-0-0	
David Duval	3-2-0	1-1-0	1-1-0	1-0-0	
Jim Furyk	3-1-0	1-1-0	1-0-0	1-0-0	
Tom Lehman	3-2-0	1-1-0	2-0-0	0-1-0	
Davis Love III	4-0-0	2-0-0	1-0-0	1-0-0	
Phil Mickelson	3-2-0	2-0-0	1-1-0	0-1-0	
Loren Roberts	2-1-0	0-1-0	1-0-0	1-0-0	
Hal Sutton	3-2-0	1-1-0	2-0-0	0-1-0	
Kirk Triplett	3-0-1	1-0-0	2-0-0	0-0-1	
Tiger Woods	3-2-0	0-2-0	2-0-0	1-0-0	

THE LINKS COURSE AT FANCOURT HOTEL AND COUNTRY CLUB ESTATE

George, Western Cape Province, South Africa Par: 35-37-73 Yards: 6,858

November 20-23, 2003

Honorary Chairman: South African President

Thabo Mbeki

Captains: Jack Nicklaus, Gary Player



International Team

Gary Player (Captain), South Africa
lan Baker-Finch (Captain's Assistant), Australia
Robert Allenby, Australia
Stuart Appleby, Australia
K.J. Choi, Korea (CP)
Tim Clark, South Africa (CP)
Ernie Els, South Africa
Retief Goosen, South Africa
Stephen Leaney, Australia
Peter Lonard, Australia
Nick Price, Zimbabwe
Adam Scott, Australia
Vijay Singh, Fiji
Mike Weir, Canada



United States Team

Jack Nicklaus (Captain) Jeff Sluman (Captain's Assistant)

Chris DiMarco

Fred Funk (CP)

Jim Furyk

Jay Haas (CP)

Charles Howell III

Jerry Kelly

Justin Leonard

Davis Love III

Phil Mickelson

Kenny Perry

David Toms

Tiger Woods

(CP) = Captain's Pick

DAY ONE

Foursomes-International 31/2, United States 21/2

Nick Price/Mike Weir (Int.) def. David Toms/Phil Mickelson, 1-up Retief Goosen/Vijay Singh (Int.) def. Chris DiMarco/Jerry Kelly, 3 and 2 Davis Love III/Kenny Perry (U.S.) def. Peter Lonard/Tim Clark, 4 and 2 Ernie Els/Adam Scott (Int.) def. Justin Leonard/Jim Furyk, 1-up Jay Haas/Fred Funk halved with Robert Allenby/Stephen Leaney Tiger Woods/Charles Howell III (U.S.) def. Stuart Appleby/K.J. Choi, 4 and 3

DAY TWO

Four-Ball-United States 3, International 2

Allenby/Weir (Int.) def. Mickelson/Toms, 3 and 1 Perry/Love III (U.S.) def. Goosen/Choi, 2 and 1 Furyk/Haas (U.S.) def. Appleby/Scott, 6 and 5 DiMarco/Leonard (U.S.) def. Singh/Price, 1-up Els/Clark (Int.) def. Woods/Howell III, 5 and 3 **Totals: International 5½, United States 5½**

Foursomes-United States 4, International 1

Perry/Kelly (U.S.) def. Choi/Lonard, 2 and 1 Funk/Toms (U.S.) def. Allenby/Leaney, 4 and 3 Woods/Howell III (U.S.) def. Clark/Goosen, 1-up Els/Scott (Int.) def. DiMarco/Mickelson, 1-up Furyk/Leonard (U.S.) def. Singh/Weir, 5 and 4

Totals: United States 91/2, International 61/2

DAY THREE

Four-Ball-International 6, United States 0

Lonard/Leaney (Int.) def. Funk/Mickelson, 2 and 1 Els/Clark (Int.) def. Furyk/Haas, 3 and 2 Scott/Choi (Int.) def. Perry/Kelly, 5 and 4 Singh/Goosen (Int.) def. Woods/Howell, 2 and 1 Weir/Allenby (Int.) def. DiMarco/Leonard, 1-up Price/Appleby (Int.) def Love/Toms, 2 and 1

Totals: International 121/2, United States 91/2

DAY FOUR

Singles-United States 71/2, International 41/2

Furyk (U.S.) def. Weir, 3 and 1
Kelly (U.S.) def. Clark, 1-up
Perry (U.S.) def. Price, 1-up
Choi (Int.) def. Leonard, 4 and 2
Howell (U.S.) def. Scott, 5 and 4
Haas (U.S.) def. Leaney, 4 and 3

Goosen (Int.) def. Mickelson, 2 and 1
Lonard (Int.) def. Funk, 4 and 3

DiMarco (U.S.) def. Appleby, 1-up
Singh (Int.) def. Toms, 4 and 3

Woods (U.S.) def. Els, 4 and 3

Love halved with Allenby

Totals: International 17, United States 17

Playoff: Woods (U.S.) and Els (Int.) halved three sudden-death holes with pars. The match was called because of darkness and deemed a tie. The teams opted to share The Presidents Cup for the next two years.

18 / 2022 Presidents Cup Media Guide PRESIDENTSCUP.COM

INTERNATIONAL TEAM

	Overall	Four-Ball	Foursomes	Singles
Player	W-L-H	W-L-H	W-L-H	W-L-H
Robert Allenby	2-1-2	2-0-0	0-1-1	0-0-1
Stuart Appleby	1-3-0	1-1-0	0-1-0	0-1-0
K.J. Choi	2-3-0	1-1-0	0-2-0	1-0-0
Tim Clark	2-3-0	2-0-0	0-2-0	0-1-0
Ernie Els	4-1-0	2-0-0	2-0-0	0-1-0
Retief Goosen	3-2-0	1-1-0	1-1-0	1-0-0
Stephen Leaney	1-2-1	1-0-0	0-1-1	0-1-0
Peter Lonard	2-2-0	1-0-0	0-2-0	1-0-0
Nick Price	2-2-0	1-1-0	1-0-0	0-1-0
Adam Scott	3-2-0	1-1-0	2-0-0	0-1-0
Vijay Singh	3-2-0	1-1-0	1-1-0	1-0-0
Mike Weir	3-2-0	2-0-0	1-1-0	0-1-0

U.S. TEAM

	Overall	Four-Ball	Foursomes	Singles	
Player	W-L-H	W-L-H	W-L-H	W-L-H	
Chris DiMarco	2-3-0	1-1-0	0-2-0	1-0-0	
Fred Funk	1-2-1	0-1-0	1-0-1	0-1-0	
Jim Furyk	3-2-0	1-1-0	1-1-0	1-0-0	
Jay Haas	2-1-1	1-1-0	0-0-1	1-0-0	
Charles Howell III	3-2-0	0-2-0	2-0-0	1-0-0	
Jerry Kelly	2-2-0	0-1-0	1-1-0	1-0-0	
Justin Leonard	2-3-0	1-1-0	1-1-0	0-1-0	
Davis Love III	2-1-1	1-1-0	1-0-0	0-0-1	
Phil Mickelson	0-5-0	0-2-0	0-2-0	0-1-0	
Kenny Perry	4-1-0	1-1-0	2-0-0	1-0-0	
David Toms	1-4-0	0-2-0	1-1-0	0-1-0	
Tiger Woods	3-2-0	0-2-0	2-0-0	1-0-0	

ROBERT TRENT JONES GC

Prince William County, Va., USA

Par: 36-36-72 Yards: 7,335

September 22-25, 2005

Honorary Chairman: U.S. President

George W. Bush

Captains: Jack Nicklaus, Gary Player



International Team

Gary Player (Captain), South Africa
lan Baker-Finch (Captain's Assistant), Australia
Stuart Appleby, Australia
Angel Cabrera, Argentina
Michael Campbell, New Zealand
Tim Clark, South Africa
Retief Goosen, South Africa
Mark Hensby, Australia
Trevor Immelman, South Africa (CP)
Peter Lonard, Australia (CP)
Nick O'Hern, Australia
Adam Scott, Australia
Vijay Singh, Fiji
Mike Weir, Canada



United States Team

Jack Nicklaus (Captain)

Jeff Sluman (Captain's Assistant)

Stewart Cink

Fred Couples (CP)

Chris DiMarco

Fred Funk

Jim Furyk

Justin Leonard (CP)

Davis Love III

Phil Mickelson

Kenny Perry

David Toms

Scott Verplank

Tiger Woods

(CP) = Captain's Pick

DAY ONE

Foursomes-International 31/2, United States 21/2

Adam Scott/Retief Goosen (Int.) def. Tiger Woods/Fred Couples, 4 and 3 Fred Funk/Jim Furyk halved with Vijay Singh/Mark Hensby Phil Mickelson/Chris DiMarco (U.S.) def. Nick O'Hern/Tim Clark, 1-up Justin Leonard/Scott Verplank (U.S.) def. Stuart Appleby/Peter Lonard, 4 and 2 Angel Cabrera/Michael Campbell (Int.) def. Davis Love III/Kenny Perry, 2 and 1 Trevor Immelman/Mike Weir (Int.) def. David Toms/Stewart Cink, 6 and 5

DAY TWO

Four-Ball-International 3, United States 3

Mickelson/DiMarco (U.S.) halved with Campbell/Cabrera Scott/Goosen (Int.) def. Couples/Toms, 3 and 1 Leonard/Verplank (U.S.) def. Immelman/Weir, 2 and 1 Funk/Cink halved with Singh/Clark Lonard/O'Hern (Int.) def. Love/Perry, 3 and 2 Woods/Furyk (U.S.) def. Appleby/Hensby, 3 and 2

Totals: International 61/2, United States 51/2

DAY THREE

Foursomes-United States 3, International 2

Leonard/Verplank halved with Goosen/Scott Mickelson/DiMarco (U.S.) def. Cabrera/Campbell, 5 and 3 Woods/Furyk halved with Singh/Appleby Clark/O'Hern (Int.) def. Funk/Toms, 2 and 1 Love/Cink (U.S.) def. Immelman/Weir, 1-up

Totals: International 81/2, United States 81/2

Four-Ball-International 21/2, United States 21/2

Goosen/Scott (Int.) def. Verplank/Leonard, 5 and 4 Mickelson/DiMarco (U.S.) def. Lonard/O'Hern, 6 and 5 Love/Couples halved with Campbell/Cabrera Hensby/Clark (Int.) def. Perry/Cink, 5 and 3 Woods/Furyk (U.S.) def. Singh/Appleby, 2-up

Totals: International 11, United States 11

DAY FOUR

Singles-United States 71/2, International 41/2

Leonard (U.S.) def. Clark, 4 and 3 Toms (U.S.) def. Immelman, 2 and 1 Goosen (Int.) def. Woods, 2 and 1 Perry (U.S.) def. Hensby, 4 and 3 Couples (U.S.) def. Singh, 1-up Weir (Int.) def. Verplank, 3 and 2 Furyk (U.S.) def. Scott, 3 and 2 Lonard (Int.) def. Cink, 3 and 2

Campbell (Int.) def. Funk, 3 and 2 Love (U.S.) def. O'Hern, 4 and 3

Mickelson halved with Cabrera

DiMarco (U.S.) def. Appleby, 1-up

Totals: United States 181/2, International 151/2

20 / 2022 Presidents Cup Media Guide PRESIDENTS CUP. COM

INTERNATIONAL TEAM

Player	Overall W-L-H	Four-Ball W-L-H	Foursomes W-L-H	Singles W-L-H	
Stuart Appleby	0-4-1	0-2-0	0-1-1	0-1-0	
Angel Cabrera	1-1-3	0-0-2	1-1-0	0-0-1	
Michael Campbell	2-1-2	0-0-2	1-1-0	1-0-0	
Tim Clark	2-2-1	1-0-1	1-1-0	0-1-0	
Retief Goosen	4-0-1	2-0-0	1-0-1	1-0-0	
Mark Hensby	1-2-1	1-1-0	0-0-1	0-1-0	
Trevor Immelman	1-3-0	0-1-0	1-1-0	0-1-0	
Peter Lonard	2-2-0	1-1-0	0-1-0	1-0-0	
Nick O'Hern	2-3-0	1-1-0	1-1-0	0-1-0	
Adam Scott	3-1-1	2-0-0	1-0-1	0-1-0	
Vijay Singh	0-2-3	0-1-1	0-0-2	0-1-0	
Mike Weir	2-2-0	0-1-0	1-1-0	1-0-0	

U.S. TEAM

	Overall	Four-Ball	Foursomes	Singles	
Player	W-L-H	W-L-H	W-L-H	W-L-H	
Stewart Cink	1-3-1	0-1-1	1-1-0	0-1-0	
Fred Couples	1-2-1	0-1-1	0-1-0	1-0-0	
Chris DiMarco	4-0-1	1-0-1	2-0-0	1-0-0	
Fred Funk	0-2-2	0-0-1	0-1-1	0-1-0	
Jim Furyk	3-0-2	2-0-0	0-0-2	1-0-0	
Justin Leonard	3-1-1	1-1-0	1-0-1	1-0-0	
Davis Love III	2-2-1	0-1-1	1-1-0	1-0-0	
Phil Mickelson	3-0-2	1-0-1	2-0-0	0-0-1	
Kenny Perry	1-3-0	0-2-0	0-1-0	1-0-0	
David Toms	1-3-0	0-1-0	0-2-0	1-0-0	
Scott Verplank	2-2-1	1-1-0	1-0-1	0-1-0	
Tiger Woods	2-2-1	2-0-0	0-1-1	0-1-0	

THE ROYAL MONTREAL GC

lle Bizard, Montreal, Quebec, Canada Par: 35-35-70 Yards: 7,171

September 27-30, 2007

Honorary Chairman: Canadian Prime Minister

Stephen Harper

Captains: Jack Nicklaus, Gary Player



International Team

Gary Player (Captain), South Africa lan Baker-Finch (Captain's Assistant), Australia Stuart Appleby, Australia Angel Cabrera, Argentina K.J. Choi, Korea Ernie Els, South Africa Retief Goosen, South Africa Trevor Immelman, South Africa Nick O'Hern, Australia (CP) Geoff Ogilvy, Australia Rory Sabbatini, South Africa Adam Scott, Australia Vijay Singh, Fiji Mike Weir, Canada (CP)



United States Team

Jack Nicklaus (Captain) Jeff Sluman (Captain's Assistant) Woody Austin

Stewart Cink

Jim Furyk

Lucas Glover (CP)

Charles Howell III

Zach Johnson

Hunter Mahan (CP)

Phil Mickelson

Steve Stricker

David Toms

Scott Verplank

Tiger Woods

(CP) = Captain's Pick

DAY ONE

Foursomes-United States 51/2, International 1/2

Hunter Mahan/Steve Stricker (U.S.) def. Geoff Ogilvy/Adam Scott, 3 and 2 Phil Mickelson/Woody Austin halved with Vijay Singh/Mike Weir Stewart Cink/Zach Johnson (U.S.) def. Rory Sabbatini/Trevor Immelman, 1-up David Toms/Jim Furyk (U.S) def. Ernie Els/Angel Cabrera, 1-up Lucas Glover/Scott Verplank (U.S.) def. Stuart Appleby/Retief Goosen, 2-up Tiger Woods/Charles Howell III (U.S.) def. K.J. Choi/Nick O'Hern, 3 and 1

DAY TWO

Four-Ball-International 41/2, United States 11/2

Cabrera/Goosen (Int.) def. Mickelson/Mahan, 1-up Singh/Appleby (Int.) def. Woods/Furyk, 5 and 4 Els/Weir (Int.) def. Johnson/Howell III, 3 and 1 Stricker/Verplank (U.S.) def. Scott/Choi, 2 and 1 Ogilvy/O'Hern (Int.) def. Cink/Glover, 1-up Austin/Toms halved with Immelman/Sabbatini

Totals: United States 7, International 5

DAY THREE

Foursomes-United States 5, International 0

Stricker/Mahan (U.S.) def. Immelman/Sabbatini, 2-up Mickelson/Austin (U.S.) def. Goosen/Appleby, 5 and 4 Woods/Furyk (U.S.) def. Scott/Els, 4 and 3. Glover/Verplank (U.S.) def. Singh/Weir, 2 and 1 Johnson/Toms (U.S.) def. O'Hern/Ogilvy, 2 and 1

Totals: United States 12, International 5

Four-Ball-United States 21/2, International 21/2

Cink/Furyk (U.S.) def. Cabrera/Choi, 2-up Mickelson/Austin halved with Goosen/Scott Weir/Els (Int.) def. Glover/Howell III, 4 and 2 Appleby/Singh (Int.) def. Stricker/Mahan, 1-up Woods/Toms (U.S.) def. O'Hern/Ogilvy, 5 and 3

Totals: United States 141/2, International 71/2

DAY FOUR

Singles-International 7, United States 5

Verplank (U.S.) def. Sabbatini, 2 and 1 Els (Int.) def. Glover, 2-up Mickelson (U.S.) def. Singh, 5 and 4 Weir (Int.) def. Woods, 1-up Cabrera (Int.) def. Austin, 2 and 1 Scott (Int.) def. Johnson, 2 and 1 Toms (U.S.) def. Immelman, 2-up Cink (U.S.) def. O'Hern, 6 and 4 Ogilvy (Int.) def. Stricker, 1-up Choi (Int.) def. Mahan, 3 and 2 Howell III (U.S.) def. Appleby, 2 and 1 Goosen (Int.) def. Furyk, 2 and 1

Totals: United States 191/2, International 141/2

22 / 2022 Presidents Cup Media Guide PRESIDENTS CUP. COM

INTERNATIONAL TEAM

	Overall	Four-Ball	Foursomes	Singles
Player	W-L-H	W-L-H	W-L-H	W-L-H
Stuart Appleby	2-3-0	2-0-0	0-2-0	0-1-0
Angel Cabrera	2-2-0	1-1-0	0-1-0	1-0-0
K.J. Choi	1-3-0	0-2-0	0-1-0	1-0-0
Ernie Els	3-2-0	2-0-0	0-2-0	1-0-0
Retief Goosen	2-2-1	1-0-1	0-2-0	1-0-0
Trevor Immelman	0-3-1	0-0-1	0-2-0	0-1-0
Nick O'Hern	1-4-0	1-1-0	0-2-0	0-1-0
Geoff Ogilvy	2-3-0	1-1-0	0-2-0	1-0-0
Rory Sabbatini	0-3-1	0-0-1	0-2-0	0-1-0
Adam Scott	1-3-1	0-1-1	0-2-0	1-0-0
Vijay Singh	2-2-1	2-0-0	0-1-1	0-1-0
Mike Weir	3-1-1	2-0-0	0-1-1	1-0-0

U.S. TEAM

Player	Overall W-L-H	Four-Ball W-L-H	Foursomes W-L-H	Singles W-L-H	
Woody Austin	1-1-3	0-0-2	1-0-1	0-1-0	
Stewart Cink	3-1-0	1-1-0	1-0-0	1-0-0	
Jim Furyk	3-2-0	1-1-0	2-0-0	0-1-0	
Lucas Glover	2-3-0	0-2-0	2-0-0	0-1-0	
Charles Howell III	2-2-0	0-2-0	1-0-0	1-0-0	
Zach Johnson	2-2-0	0-1-0	2-0-0	0-1-0	
Hunter Mahan	2-3-0	0-2-0	2-0-0	0-1-0	
Phil Mickelson	2-1-2	0-1-1	1-0-1	1-0-0	
Steve Stricker	3-2-0	1-1-0	2-0-0	0-1-0	
David Toms	4-0-1	1-0-1	2-0-0	1-0-0	
Scott Verplank	4-0-0	1-0-0	2-0-0	1-0-0	
Tiger Woods	3-2-0	1-1-0	2-0-0	0-1-0	

TPC HARDING PARK

San Francisco, Calif., USA

Par: 36-35-71 Yards: 7,137

October 8-11, 2009

Honorary Chairman: U.S. President Barack Obama

Captains: Fred Couples, Greg Norman



International Team

Greg Norman (Captain), Australia
Frank Nobilo (Captain's Assistant), New Zealand
Robert Allenby, Australia
Angel Cabrera, Argentina
Tim Clark, South Africa
Ernie Els, South Africa
Retief Goosen, South Africa
Ryo Ishikawa, Japan (CP)
Geoff Ogilvy, Australia
Adam Scott, Australia (CP)
Vijay Singh, Fiji
Camilo Villegas, Colombia
Mike Weir, Canada
Y.E. Yang, Korea



United States Team

Fred Couples (Captain)
Jay Haas (Captain's Assistant)
Stewart Cink
Jim Furyk
Lucas Glover (CP)

Zach Johnson

Anthony Kim

Justin Leonard

Hunter Mahan (CP)

Phil Mickelson

Sean O'Hair

Kenny Perry

Steve Stricker

Tiger Woods

(CP) = Captain's Pick

DAY ONE

Foursomes-United States 3½, International 2½

Anthony Kim/Phil Mickelson (U.S.) def. Mike Weir/Tim Clark, 3 and 2 Adam Scott/Ernie Els (Int.) def. Hunter Mahan/Sean O'Hair, 2 and 1 Vijay Singh/Robert Allenby (Int.) def. Lucas Glover/Stewart Cink, 1-up Kenny Perry/Zach Johnson (U.S.) def. Angel Cabrera/Camilo Villegas, 2-up Tiger Woods/Steve Stricker (U.S.) def. Geoff Ogilvy/Ryo Ishikawa, 6 and 4 Jim Furyk/Justin Leonard halved with Retief Goosen/Y.E. Yang

DAY TWO

Four-Ball-International 3, United States 3

Mickelson/Leonard (U.S.) def. Goosen/Scott, 3 and 2 Els/Weir (Int.) def. Furyk/Kim, 2-up Ishikawa/Yang (Int.) def. Perry/O'Hair, 4 and 3 Singh/Clark (Int.) def. Glover/Cink, 1-up Johnson/Mahan (U.S.) def. Allenby/Villegas, 2 and 1 Sticker/Woods (U.S.) def. Ogilvy/Cabrera, 5 and 3

Totals: United States 6½, International 5½

DAY THREE

Foursomes-United States 3½, International 1½

Mickelson/O'Hair (U.S.) def. Goosen/Villegas, 5 and 3 Leonard/Furyk (U.S.) def. Els/Scott, 4 and 2 Cink/Mahan halved with Allenby/Singh Woods/Stricker (U.S.) def. Weir/Clark, 1-up Yang/Ishikawa (Int.) def. Perry/Johnson, 3 and 2

Totals: United States 10, International 7

Four-Ball-International 2½, United States 2½

Kim/Furyk (U.S.) def. Cabrera/Scott, 2-up Ogilvy/Allenby (Int.) def. Cink/Glover, 2 and 1 Els/Weir (Int.) def. Johnson/Leonard, 5 and 3 Woods/Stricker (U.S.) def. Ishikawa/Yang, 4 and 2 Mickelson/O'Hair halved with Singh/Clark

Totals: United States 12½, International 9½

DAY FOUR

Singles-United States 7, International 5

Mahan (U.S.) def. Villegas, 2 and 1 Cink (U.S) def. Scott, 4 and 3 Leonard halved with Weir Kim (U.S.) def. Allenby, 5 and 3 Ogilvy (Int.) def. Stricker, 2 and 1 O'Hair (U.S.) def. Els, 6 and 4 Ishikawa (Int.) def. Perry, 2 and 1 Clark (Int.) def. Johnson, 4 and 3 Woods (U.S.) def. Yang, 6 and 5 Glover halved with Singh Mickelson (U.S.) def. Goosen, 2 and 1 Cabrera (Int.) def. Furyk, 4 and 3

Totals: United States 19½, International 14½

INTERNATIONAL TEAM

	Overall	Four-Ball	Foursomes	Singles
Player	W-L-H	W-L-H	W-L-H	W-L-H
Robert Allenby	2-2-1	1-1-0	1-0-1	0-1-0
Angel Cabrera	1-3-0	0-2-0	0-1-0	1-0-0
Tim Clark	2-2-1	1-0-1	0-2-0	1-0-0
Ernie Els	3-2-0	2-0-0	1-1-0	0-1-0
Retief Goosen	0-3-1	0-1-0	0-1-1	0-1-0
Ryo Ishikawa	3-2-0	1-1-0	1-1-0	1-0-0
Geoff Ogilvy	2-2-0	1-1-0	0-1-0	1-0-0
Adam Scott	1-4-0	0-2-0	1-1-0	0-1-0
Vijay Singh	2-0-3	1-0-1	1-0-1	0-0-1
Camilo Villegas	0-4-0	0-1-0	0-2-0	0-1-0
Mike Weir	2-2-1	2-0-0	0-2-0	0-0-1
Y.E. Yang	2-2-1	1-1-0	1-0-1	0-1-0

U.S. TEAM

	Overall	Four-Ball	Foursomes	Singles	
Player	W-L-H	W-L-H	W-L-H	W-L-H	
Stewart Cink	1-3-1	0-2-0	0-1-1	1-0-0	
Jim Furyk	2-2-1	1-1-0	1-0-1	0-1-0	
Lucas Glover	0-3-1	0-2-0	0-1-0	0-0-1	
Zach Johnson	2-3-0	1-1-0	1-1-0	0-1-0	
Anthony Kim	3-1-0	1-1-0	1-0-0	1-0-0	
Justin Leonard	2-1-2	1-1-0	1-0-1	0-0-1	
Hunter Mahan	2-1-1	1-0-0	0-1-1	1-0-0	
Phil Mickelson	4-0-1	1-0-1	2-0-0	1-0-0	
Sean O'Hair	2-2-1	0-1-1	1-1-0	1-0-0	
Kenny Perry	1-3-0	0-1-0	1-1-0	0-1-0	
Steve Stricker	4-1-0	2-0-0	2-0-0	0-1-0	
Tiger Woods	5-0-0	2-0-0	2-0-0	1-0-0	

THE ROYAL MELBOURNE GOLF CLUB

Melbourne, Victoria, Australia

Par: 36-36-72 Yards: 6,981

November 17-20, 2011

Honorary Chairman: Australian Prime Minister Julia Gillard

Captains: Fred Couples, Greg Norman



International Team

Greg Norman (Captain), Australia Frank Nobilo, (Captain's Assistants), New Zealand Tim Clark (Captain's Assistants), South Africa Robert Allenby, Australia (CP) Aaron Baddeley, Australia (CP) K.J. Choi, Korea Jason Day, Australia Ernie Els, South Africa Retief Goosen, South Africa Ryo Ishikawa, Japan K.T. Kim, Korea Geoff Ogilvy, Australia Charl Schwartzel, South Africa



United States Team

Adam Scott, Australia Y.E. Yang, Korea

Fred Couples (Captain) Jay Haas (Captain's Assistant)

John Cook (Captain's Assistant)

Jim Furyk

Bill Haas (CP)

Dustin Johnson

Matt Kuchar

Hunter Mahan

Phil Mickelson

Webb Simpson

Steve Stricker

David Toms

Nick Watney

Bubba Watson

Tiger Woods (CP)

(CP) = Captain's Pick

DAY ONE

Foursomes-United States 4, International 2

Bubba Watson/Webb Simpson (U.S.) def. Ernie Els/Ryo Ishikawa, 4 and 2 Bill Haas/Nick Watney halved with Geoff Ogilvy/Charl Schwartzel Dustin Johnson/Matt Kuchar halved with Aaron Baddeley/Jason Day Phil Mickelson/Jim Furyk (U.S.) def. Retief Goosen/Robert Allenby, 4 and 3 Hunter Mahan/David Toms (U.S.) def. K.T. Kim/Y.E. Yang, 6 and 5 K.J. Choi/Adam Scott (Int.) def. Tiger Woods/Steve Stricker, 7 and 6

DAY TWO

Four-Ball-United States 3, International 3

Watson/Simpson (U.S.) def. Els/Ishikawa, 3 and 1 Day/Baddeley (Int.) def. Woods/Johnson, 1-up Mickelson/Furyk (U.S.) def. Scott/Kim, 2 and 1 Ogilvy/Choi (Int.) def. Haas/Watney, 1-up Stricker/Kuchar (U.S.) def. Yang/Allenby, 4 and 3 Schwartzel/Goosen (Int.) def. Mahan/Toms, 2 and 1

Totals: United States 7, International 5

DAY THREE

Foursomes-United States 4, International 1

Watson/Simpson (U.S.) def. Allenby/Ogilvy, 3 and 2 Els/Ishikawa (Int.) def. Kuchar/Haas, 1-up Mahan/Toms (U.S.) def. Goosen/Schwartzel, 5 and 4 Johnson/Woods (U.S.) def. Scott/Choi, 3 and 2 Mickelson/Furyk (U.S.) def. Baddeley/Day, 2 and 1

Totals: United States 11, International 6

Four-Ball-International 3, United States 2

Goosen/Schwartzel (Int.) def. Watson/Simpson, 2 and 1 Kim/Yang (Int.) def. Woods/Johnson, 1-up Ogilvy/Choi (Int.) def. Stricker/Kuchar, 1-up. Mahan/Haas (U.S.) def. Baddeley/Day, 2 and 1 Furyk/Watney (U.S.) def. Scott/Els, 1-up

Totals: United States 13, International 9

DAY FOUR

Singles-United States 6, International 6

Kim (Int.) def. Simpson, 1-up Schwartzel (Int.) def. Johnson, 2 and 1 Ishikawa (Int.) def. Watson, 3 and 2 Ogilvy (Int.) def. Haas, 2-up Mahan (U.S.) def. Day, 5 and 3 Watney (U.S.) def. Choi, 3 and 2 Scott (Int.) def. Mickelson, 2 and 1 Goosen (Int.) def. Kuchar, 1-up Furyk (U.S.) def. Els, 4 and 3 Toms (U.S.) def. Allenby, 7 and 5 Woods (U.S.) def. Baddeley, 4 and 3 Stricker (U.S.) def. Yang, 2 and 1

Totals: United States 19, International 15

INTERNATIONAL TEAM

	Overall	Four-Ball	Foursomes	Singles
Player	W-L-H	W-L-H	W-L-H	W-L-H
Robert Allenby	0-4-0	0-1-0	0-2-0	0-1-0
Aaron Baddeley	1-3-1	1-1-0	0-1-1	0-1-0
K.J. Choi	3-2-0	2-0-0	1-1-0	0-1-0
Jason Day	1-3-1	1-1-0	0-1-1	0-1-0
Ernie Els	1-4-0	0-2-0	1-1-0	0-1-0
Retief Goosen	3-2-0	2-0-0	0-2-0	1-0-0
Ryo Ishikawa	2-2-0	0-1-0	1-1-0	1-0-0
K.T. Kim	2-2-0	1-1-0	0-1-0	1-0-0
Geoff Ogilvy	3-1-1	2-0-0	0-1-1	1-0-0
Charl Schwartzel	3-1-1	2-0-0	0-1-1	1-0-0
Adam Scott	2-3-0	0-2-0	1-1-0	1-0-0
Y.E. Yang	1-3-0	1-1-0	0-1-0	0-1-0

U.S. TEAM

	Overall	Four-Ball	Foursomes	Singles	
Player	W-L-H	W-L-H	W-L-H	W-L-H	
Jim Furyk	5-0-0	2-0-0	2-0-0	1-0-0	
Bill Haas	1-3-1	1-1-0	0-1-1	0-1-0	
Dustin Johnson	1-3-1	0-2-0	1-0-1	0-1-0	
Matt Kuchar	1-3-1	1-1-0	0-1-1	0-1-0	
Hunter Mahan	4-1-0	1-1-0	2-0-0	1-0-0	
Phil Mickelson	3-1-0	1-0-0	2-0-0	0-1-0	
Webb Simpson	3-2-0	1-1-0	2-0-0	0-1-0	
Steve Stricker	2-2-0	1-1-0	0-1-0	1-0-0	
David Toms	3-1-0	0-1-0	2-0-0	1-0-0	
Nick Watney	2-1-1	1-1-0	0-0-1	1-0-0	
Bubba Watson	3-2-0	1-1-0	2-0-0	0-1-0	
Tiger Woods	2-3-0	0-2-0	1-1-0	1-0-0	

MUIRFIELD VILLAGE GOLF CLUB

Dublin-Columbus, Ohio, USA

Par: 36-36-72 Yards: 7,354

October 1-6, 2013

Honorary Chairman: U.S. President

Barack Obama

Captains: Fred Couples, Nick Price



International Team

Nick Price (Captain), Zimbabwe Shigeki Maruyama (Captain's Assistant), Japan Mark McNulty (Captain's Assistant), Zimbabwe Tony Johnstone (Captain's Assistant), Zimbabwe Angel Cabrera, Argentina Jason Day, Australia Brendon de Jonge, Zimbabwe (CP) Graham DeLaet, Canada Ernie Els. South Africa Branden Grace, South Africa Marc Leishman, Australia (CP) Hideki Matsuyama, Japan Louis Oosthuizen, South Africa Charl Schwartzel, South Africa Adam Scott, Australia Richard Sterne, South Africa



United States Team

Fred Couples (Captain)
Jay Haas (Captain's Assistant)
Davis Love III (Captain's Assistant)
Keegan Bradley
Jason Dufner
Bill Haas
Zach Johnson
Matt Kuchar
Phil Mickelson
Hunter Mahan
Webb Simpson (CP)
Brandt Snedeker
Jordan Spieth (CP)
Steve Stricker
Tiger Woods

(CP) = Captain's Pick

DAY ONE

Four-Ball - United States 3½, International 2½

Jason Day/Graham DeLaet (Int.) def. Hunter Mahan/Brandt Snedeker, 1-up Bill Haas/Webb Simpson halved with Adam Scott/Hideki Matsuyama Louis Oosthuizen/Charl Schwartzel (Int.) def. Phil Mickelson/Keegan Bradley, 2 and 1 Steve Stricker/Jordan Spieth (U.S.) def. Ernie Els/Brendon de Jonge, 1-up Matt Kuchar/Tiger Woods (U.S.) def. Angel Cabrera/Marc Leishman, 5 and 4 Zach Johnson/Jason Dufner (U.S.) def. Branden Grace/Richard Sterne, 5 and 3

DAY TWO

Foursomes - United States 3, International 3

Mickelson/Bradley (U.S.) def. Day/DeLaet, 4 and 3 Els/de Jonge (Int.) def. Haas/Mahan, 4 and 3 Stricker/Spieth (U.S.) def. Grace/Sterne, 2 and 1 Cabrera/Leishman (Int.) def. Simpson/Snedeker, 2 and 1 Kuchar/Woods (U.S.) def. Oosthuizen/Schwartzel, 4 and 2 Scott/Matsuyama (Int.) def. Johnson/Dufner, 2 and 1

Totals: United States 6½, International 5½

DAY THREE

Four-Ball - United States 4, International 1

Bradley/Mickelson (U.S.) def. Els/de Jonge, 2 and 1 Day/DeLaet (Int.) def. Stricker/Spieth, 2-up Haas/Simpson (U.S.) def. Cabrera/Grace, 4 and 3 Snedeker/Mahan (U.S.) def. Oosthuizen/Schwartzel, 2-up Woods/Kuchar (U.S.) def. Scott/Matsuyama, 1-up

Totals: United States 10½, International 6½

Foursomes - United States 3½, International 1½

Day/DeLaet halved with Bradley/Mickelson Dufner/Johnson (U.S.) def. Sterne/Leishman, 4 and 3 Haas/Stricker (U.S.) def. Scott/Matsuyama, 4 and 3 Els/de Jonge (Int.) def. Woods/Kuchar, 1-up Simpson/Snedeker (U.S.) def. Oosthuizen/Schwartzel, 1-up

Totals: United States 14, International 8

DAY FOUR

Singles - International 7½, United States 4½

Els (Int.) def. Stricker, 1-up
Mahan (U.S.) def. Matsuyama, 3 and 2
Dufner (U.S.) def. de Jonge, 4 and 3
Day (Int.) def. Snedeker, 6 and 4
DeLaet (Int.) def. Spieth, 1-up
Scott (Int.) def. Haas, 2 and 1
Johnson (U.S.) def. Grace, 4 and 2
Leishman (Int.) def. Kuchar, 1-up
Woods (U.S.) def. Sterne, 1-up
Schwartzel (Int.) def. Bradley, 2 and 1
Oosthuizen halved with Simpson
Cabrera (Int.) def. Mickelson, 1-up

Totals: United States 18½, International 15½

28 / 2022 Presidents Cup Media Guide PRESIDENTSCUP.COM

INTERNATIONAL TEAM

	Overall	Four-Ball	Foursomes	Singles
Player	W-L-H	W-L-H	W-L-H	W-L-H
Angel Cabrera	2-2-0	0-2-0	1-0-0	1-0-0
Jason Day	3-1-1	2-0-0	0-1-1	1-0-0
Brendon de Jonge	2-3-0	0-2-0	2-0-0	0-1-0
Graham DeLaet	3-1-1	2-0-0	0-1-1	1-0-0
Ernie Els	3-2-0	0-2-0	2-0-0	1-0-0
Branden Grace	0-4-0	0-2-0	0-1-0	0-1-0
Marc Leishman	2-2-0	0-1-0	1-1-0	1-0-0
Hideki Matsuyama	1-3-1	0-1-1	1-1-0	0-1-0
Louis Oosthuizen	1-3-1	1-1-0	0-2-0	0-0-1
Charl Schwartzel	2-3-0	1-1-0	0-2-0	1-0-0
Adam Scott	2-2-1	0-1-1	1-1-0	1-0-0
Richard Sterne	0-4-0	0-1-0	0-2-0	0-1-0

U.S. TEAM

	Overall	Four-Ball	Foursomes	Singles	
Player	W-L-H	W-L-H	W-L-H	W-L-H	
Keegan Bradley	2-2-1	1-1-0	1-0-1	0-1-0	
Jason Dufner	3-1-0	1-0-0	1-1-0	1-0-0	
Bill Haas	2-2-1	1-0-1	1-1-0	0-1-0	
Zach Johnson	3-1-0	1-0-0	1-1-0	1-0-0	
Matt Kuchar	3-2-0	2-0-0	1-1-0	0-1-0	
Hunter Mahan	2-2-0	1-1-0	0-1-0	1-0-0	
Phil Mickelson	2-2-1	1-1-0	1-0-1	0-1-0	
Webb Simpson	2-1-2	1-0-1	1-1-0	0-0-1	
Brandt Snedeker	2-3-0	1-1-0	1-1-0	0-1-0	
Jordan Spieth	2-2-0	1-1-0	1-0-0	0-1-0	
Steve Stricker	3-2-0	1-1-0	2-0-0	0-1-0	
Tiger Woods	4-1-0	2-0-0	1-1-0	1-0-0	

JACK NICKLAUS GOLF CLUB KOREA

Songdo IBD, Incheon City, Korea Par: 36-36-72 Yards: 7,380

October 8-11, 2015

Honorary Chairman: President of

Korea Park Guen-hye

Captains: Jay Haas, Nick Price



International Team

Nick Price (Captain), Zimbabwe K.J. Choi (Vice-Captain), Korea Tony Johnstone (Captain's Assistant), Zimbabwe Mark McNulty (Captain's Assistant), Zimbabwe Sangmoon Bae, Korea (CP) Steven Bowditch, Australia (CP) Jason Day, Australia Branden Grace, South Africa Thongchai Jaidee. Thailand Anirban Lahiri, India Danny Lee. New Zealand Marc Leishman, Australia Hideki Matsuyama, Japan Louis Oosthuizen, South Africa Charl Schwartzel, South Africa Adam Scott, Australia



United States Team

Jay Haas (Captain) Fred Couples (Captain's Assistant) Davis Love III (Captain's Assistant) Steve Stricker (Captain's Assistant) Jim Furyk (Captain's Assistant) Rickie Fowler Bill Haas (CP) J.B. Holmes (Replaced Furyk) Dustin Johnson Zach Johnson

Chris Kirk Matt Kuchar Phil Mickelson (CP) Patrick Reed Jordan Spieth Jimmy Walker

Bubba Watson

(CP) = Captain's Pick

DAY ONE

Foursomes - United States 4, International 1

Bubba Watson/J.B. Holmes (U.S.) def. Adam Scott/Hideki Matsuyama, 3 and 2 Louis Oosthuizen/Branden Grace (Int.). def. Matt Kuchar/Patrick Reed, 3 and 2 Rickie Fowler/Jimmy Walker (U.S.) def. Anirban Lahiri/Thongchai Jaidee, 5 and 4 Phil Mickelson/Zach Johnson (U.S.) def. Jason Day/Steven Bowditch, 2-up Jordan Spieth/Dustin Johnson (U.S.) def. Danny Lee/Marc Leishman, 4 and 3

DAY TWO

Four-Ball - International 3½, United States 1½

Oosthuizen/Grace (Int.) def. Spieth/D. Johnson, 4 and 3 Lee/Sangmoon Bae (Int.) def. Fowler/Walker, 1-up Mickelson/Z. Johnson halved with Scott/Day Holmes/Watson (U.S.) def. Leishman/Bowditch, 2-up Jaidee/Charl Schwartzel (Int.) def. Bill Haas/Chris Kirk, 2 and 1

Totals: United States 5½ International 4½

DAY THREE

Foursomes - United States 2, International 2

Oosthuizen/Grace (Int.) def. Reed/Fowler, 3 and 2 Watson/Homes halved with Scott/Leishman Haas/Kuchar halved with Matsuvama/Bae Spieth/D. Johnson (U.S.) def. Day/Schwartzel, 1-up

Totals: United States 7½ International 6½

Four-Ball-United States 2, International 2

Matsuyama/Bae (Int.) def. Walker/Kirk, 6 and 5 Mickelson/Z. Johnson (U.S.) def. Scott/Lahiri, 3 and 2 Oosthuizen/Grace (Int.) def. Watson/Holmes, 1-up Spieth/Reed (U.S.) def. Day/Schwartzel, 3 and 2

Totals: United States 9½ International 8½

DAY FOUR

Singles-United States 6, International 6

Reed halved with Oosthuizen Scott (Int.) def. Fowler, 6 and 5 D. Johnson (Int.) def. Lee, 2 and 1 Matsuyama (Int.) def. Holmes, 1-up Watson halved with Jaidee Bowditch (Int.) def. Walker, 2-up Mickelson (U.S.) def. Schwartzel, 5 and 4 Kirk (U.S.) def. Lahiri, 1-up Leishman (Int.) def. Spieth, 1-up Z. Johnson (U.S.) def. Day, 3 and 2 Grace (Int.) def. Kuchar, 2 and 1 Haas (U.S.) def. Bae, 2-up

Totals: United States 15% International 14%

30 / 2022 Presidents Cup Media Guide PRESIDENTS CUP. COM

INTERNATIONAL TEAM

	Overall	Four-Ball	Foursomes	Singles
Player	W-L-H	W-L-H	W-L-H	W-L-H
Sangmoon Bae	2-1-1	2-0-0	0-0-1	0-1-0
Steven Bowditch	1-2-0	0-1-0	0-1-0	1-0-0
Jason Day	0-4-1	0-1-1	0-2-0	0-1-0
Branden Grace	5-0-0	2-0-0	2-0-0	1-0-0
Thongchai Jaidee	1-1-1	1-0-0	0-1-0	0-0-1
Anirban Lahiri	0-3-0	0-1-0	0-1-0	0-1-0
Danny Lee	1-2-0	1-0-0	0-1-0	0-1-0
Marc Leishman	1-2-1	0-1-0	0-1-1	1-0-0
Hideki Matsuyama	2-1-1	1-0-0	0-1-1	1-0-0
Louis Oosthuizen	4-0-1	2-0-0	2-0-0	0-0-1
Charl Schwartzel	1-3-0	1-1-0	0-1-0	0-1-0
Adam Scott	1-2-2	0-1-1	0-1-1	1-0-0

U.S. TEAM

	Overall	Four-Ball	Foursomes	Singles	
Player	W-L-H	W-L-H	W-L-H	W-L-H	
Rickie Fowler	1-3-0	0-1-0	1-1-0	0-1-0	
Bill Haas	1-1-1	0-1-0	0-0-1	1-0-0	
J.B. Holmes	2-2-1	1-1-0	1-0-1	0-1-0	
Dustin Johnson	3-1-0	0-1-0	2-0-0	1-0-0	
Zach Johnson	3-0-1	1-0-1	1-0-0	1-0-0	
Chris Kirk	1-2-0	0-2-0	0-0-0	1-0-0	
Matt Kuchar	0-2-1	0-0-0	0-1-1	0-1-0	
Phil Mickelson	3-0-1	1-0-1	1-0-0	1-0-0	
Patrick Reed	1-2-1	1-0-0	0-2-0	0-0-1	
Jordan Spieth	3-2-0	1-1-0	2-0-0	0-1-0	
Jimmy Walker	1-3-0	0-2-0	1-0-0	0-1-0	
Bubba Watson	2-1-2	1-1-0	1-0-1	0-0-1	

LIBERTY NATIONAL GOLF CLUB Jersey City, New Jersey, USA

Par: 36-35-71 Yards: 7,345 September 28 – October 1, 2017

Honorary Chairman: 45th President of the

United States, Donald J. Trump Captains: Steve Stricker, Nick Price



International Team

Nick Price (Captain), Zimbabwe Ernie Els, (Captain's Assistant), South Africa Tony Johnstone (Captain's Assistant), Zimbabwe Geoff Ogilvy (Captain's Assistant), Australia Mike Weir (Captain's Assistant), Canada Jason Day, Australia Branden Grace, South Africa Emiliano Grillo, Argentina (CP) Adam Hadwin, Canada Si Woo Kim, Korea Anirban Lahiri, India (CP) Marc Leishman, Australia Hideki Matsuyama, Japan Louis Oosthuizen, South Africa Charl Schwartzel, South Africa Adam Scott, Australia Jhonattan Vegas, Venezuela



United States Team

Steve Stricker (Captain) Fred Couples (Captain's Assistant)

Davis Love III (Captain's Assistant)

Jim Furyk (Captain's Assistant)

Tiger Woods (Captain's Assistant)

Daniel Berger

Kevin Chappell

Rickie Fowler

Charley Hoffman (CP)

Dustin Johnson

Kevin Kisner

Brooks Koepka

Matt Kuchar

Phil Mickelson (CP)

Patrick Reed

Jordan Spieth

Justin Thomas

DAY ONE

Foursomes-United States 3½, International 1½

Justin Thomas/Rickie Fowler (U.S.) def. Charl Schwartzel/Hideki Matsuyama, and 4

6

Matt Kuchar/Dustin Johnson (U.S.) def. Jhonattan Vegas/Adam Scott, 1-up Patrick Reed/Jordan Spieth (U.S.) def. Emiliano Grillo/Si Woo Kim, 5 and 4 Branden Grace/Louis Oosthuizen (Int.) def. Daniel Berger/Brooks Koepka, 3 and 1 Phil Mickelson/Kevin Kisner halved with Marc Leishman/Jason Day

DAY TWO

Four-Ball-United States 4½, International ½

Reed/Spieth halved with Adam Hadwin/Matsuyama Thomas/Fowler (U.S.) def. Grace/Oosthuizen, 3 and 2 Kisner/Mickelson (U.S.) def. Leishman/Day, 1-up Charley Hoffman/Kevin Chappell (U.S.) def. Anirban Lahiri/Schwartzel, 6 and 5 Koepka/Johnson (U.S.) def. Vegas/Scott, 3 and 2

Totals: United States 8, International 2

DAY THREE

Foursomes-United States 3½, International ½

Spieth/Reed (U.S.) def. Leishman/Day, 4 and 3 Kuchar/Johnson (U.S.) def. Hadwin/Scott, 4 and 3 Kisner/Mickelson (U.S.) def. Grillo/Vegas, 2 and 1 Fowler/Thomas halved with Grace/Oosthuizen

Totals: United States 11½. International 2½

Four-Ball-United States 3, International 1

Spieth/Reed (U.S.) def. Oosthuizen/Day, 2 and 1 Berger/Thomas (U.S.) def. Vegas/Matsuyama, 3 and 2 Lahiri/Kim (Int.) def. Chappell/Hoffman, 1-up Koepka/Johnson (U.S.) def. Leishman/Grace, 3 and 2

Totals: United States 14½, International 3½

DAY FOUR

Singles-International 7½, United States 4½

Chappell halved with Leishman Day (Int.) def. Hoffman, 2 and 1 Matsuyama (Int.) def. Thomas, 3 and 1 Berger (U.S.) def. Kim, 2 and 1 Schwartzel (Int.) def. Kuchar, 1-up Oosthuizen (Int.) def. Reed, 1-up Johnson halved with Grace Scott (Int.) def. Koepka, 3 and 2

Vegas (Int.) def. Spieth, 2 and 1

Kisner halved with Lahiri

Mickelson (U.S.) def. Hadwin, 2 and 1

Fowler (U.S.) def. Grillo, 6 and 4

Totals: United States 19, International 11

32 / 2022 Presidents Cup Media Guide PRESIDENTS CUP. COM

INTERNATIONAL TEAM

Player	Overall W-L-H	Four-Ball W-L-H	Foursomes W-L-H	Singles W-L-H	
Jason Day	1-3-1	0-2-0	0-1-1	1-0-0	
Branden Grace	1-2-2	0-2-0	1-0-1	0-0-1	
Emiliano Grillo	0-3-0	0-0-0	0-2-0	0-1-0	
Adam Hadwin	0-2-1	0-0-1	0-1-0	0-1-0	
Si Woo Kim	1-2-0	1-0-0	0-1-0	0-1-0	
Anirban Lahiri	1-1-1	1-1-0	0-0-0	0-0-1	
Marc Leishman	0-3-2	0-2-0	0-1-1	0-0-1	
Hideki Matsuyama	1-2-1	0-1-1	0-1-0	1-0-0	
Louis Oosthuizen	2-2-1	0-2-0	1-0-1	1-0-0	
Charl Schwartzel	1-2-0	0-1-0	0-1-0	1-0-0	
Adam Scott	1-3-0	0-1-0	0-2-0	1-0-0	
Jhonattan Vegas	1-4-0	0-2-0	0-2-0	1-0-0	

U.S. TEAM

	Overall	Four-Ball	Foursomes	Singles	
Player	W-L-H	W-L-H	W-L-H	W-L-H	
Daniel Berger	2-1-0	1-0-0	0-1-0	1-0-0	
Kevin Chappell	1-1-1	1-1-0	0-0-0	0-0-1	
Rickie Fowler	3-0-1	1-0-0	1-0-1	1-0-0	
Charley Hoffman	1-2-0	1-1-0	0-0-0	0-1-0	
Dustin Johnson	4-0-1	2-0-0	2-0-0	0-0-1	
Kevin Kisner	2-0-2	1-0-0	1-0-1	0-0-1	
Brooks Koepka	2-2-0	2-0-0	0-1-0	0-1-0	
Matt Kuchar	2-1-0	0-0-0	2-0-0	0-1-0	
Phil Mickelson	3-0-1	1-0-0	1-0-1	1-0-0	
Patrick Reed	3-1-1	1-0-1	2-0-0	0-1-0	
Jordan Spieth	3-1-1	1-0-1	2-0-0	0-1-0	
Justin Thomas	3-1-1	2-0-0	1-0-1	0-1-0	

THE ROYAL MELBOURNE GOLF CLUB

Melbourne, Victoria, Australia Par: 71, Yards: 7,047

December 12-15, 2019

Honorary Chairman: Prime Minister of

Australia Scott Morrison

Captains: Ernie Els, Tiger Woods



International Team

Ernie Els (Captain), South Africa K.J. Choi, (Captain's Assistant), Korea Trevor Immelman (Captain's Assistant), South Africa

Geoff Ogilvy (Captain's Assistant), Australia Mike Weir (Captain's Assistant), Canada Byeong Hun An (for Jason Day), Korea (CP)

Abraham Ancer, Mexico Adam Hadwin, Canada (CP)

Sungjae Im, Korea (CP)

Marc Leishman, Australia

Haotong Li, China

Hideki Matsuyama, Japan

Joaquin Niemann, Chile (CP)

Louis Oosthuizen, South Africa

C.T. Pan, Chinese Taipei

Adam Scott, Australia

Cameron Smith, Australia



United States Team

Tiger Woods (Captain/Playing Captain) (CP)

Fred Couples (Captain's Assistant)

Zach Johnson (Captain's Assistant)

Steve Stricker (Captain's Assistant)

Patrick Cantlay

Bryson DeChambeau

Tony Finau (CP)

Rickie Fowler (for Brooks Koepka)

Dustin Johnson

Matt Kuchar

Patrick Reed (CP)

Xander Schauffele

Webb Simpson

Justin Thomas

Gary Woodland (CP)

ROUND ONE

Four-ball-International 4, United States 1

Tiger Woods/Justin Thomas (U.S.) def. Marc Leishman/Joaquin Niemann, 4 and 3 Adam Hadwin/Sungjae Im (INT) def. Xander Schauffele/Patrick Cantlay, 1-up Adam Scott/Byeong Hun An (INT) def. Bryson DeChambeau/Tony Finau, 2 and 1 Hideki Matsuyama/C.T. Pan (INT) def. Webb Simpson/Patrick Reed, 1-up Abraham Ancer/Louis Oosthuizen (INT) def. Dustin Johnson/Gary Woodland, 4 and 3

ROUND TWO

Foursomes -International 2½, United States 2½

Oosthuizen/Scott (INT) def. Johnson/Kuchar, 3 and 2 Schauffele/Cantlay (U.S.) def. Hadwin/Niemann, 1-up Leishman/Ancer (INT) def. Simpson/Reed, 3 and 2 Thomas/Woods (U.S.) def. An/Matsuyama, 1-up Im/Smith halved with Woodland/Fowler

Totals: International 6½, United States 3½

ROUND THREE

Four-ball-International 2½, United States 1½

Thomas/Fowler (U.S.) def. Leishman/Li, 3 and 2 Im/Ancer (INT) def. Schauffele/Cantlay, 3 and 2 Matsuyama/Pan (INT) def. Reed/Simpson, 5 and 3 Scott/An halved with Kuchar/Finau

Totals: International 9, United States 5

ROUND FOUR

Foursomes-United States 3, International 1

Johnson/Woodland (U.S.) def. Oosthuizen/Scott, 2 and 1 Leishman/Ancer halved with Thomas/Fowler Schauffele/Cantlay (U.S.) def. Smith/Im, 2 and 1 An/Niemann halved with Kuchar/Finau

Totals: International 10, United States 8

ROUND FIVE

Singles-United States 8, International 4

Woods (U.S.) def. Ancer, 3 and 2
Matsuyama halved with Finau
Reed (U.S.) def. Pan, 4 and 2
Johnson (U.S.) def. Li, 4 and 3
Hadwin halved with DeChambeau
Im (INT) def. Woodland, 4 and 3
Cantlay (U.S.) def. Niemann, 3 and 2
Schauffele (U.S.) def. Scott, 2 and 1
Simpson (U.S.) def. An, 2 and 1
Smith (INT) def. Thomas, 2 and 1
Oosthuizen halved with Kuchar

Totals: United States 16, International 14

34 / 2022 Presidents Cup Media Guide PRESIDENTSCUP.COM

Leishman halved with Fowler

INTERNATIONAL TEAM

	Overall	Four-ball	Foursomes	Singles
Player	W-L-H	W-L-H	W-L-H	W-L-H
Byeong Hun An	1-2-2	1-0-1	0-1-1	0-1-0
Abraham Ancer	3-1-1	2-0-0	1-0-1	0-1-0
Adam Hadwin	1-1-1	1-0-0	0-1-0	0-0-1
Sungjae Im	3-1-1	2-0-0	0-1-1	1-0-0
Marc Leishman	1-2-2	0-2-0	1-0-1	0-0-1
Haotong Li	0-2-0	0-1-0	0-0-0	0-1-0
Hideki Matsuyama	2-1-1	2-0-0	0-1-0	0-0-1
Joaquin Niemann	0-3-1	0-1-0	0-1-1	0-1-0
Louis Oosthuizen	2-1-1	1-0-0	1-1-0	0-0-1
C.T. Pan	2-1-0	2-0-0	0-0-0	0-1-0
Adam Scott	2-2-1	1-0-1	1-1-0	0-1-0
Cameron Smith	1-1-1	0-0-0	0-1-1	1-0-0

U.S. TEAM

	Overall	Four-Ball	Foursomes	Singles	
Player	W-L-H	W-L-H	W-L-H	W-L-H	
Patrick Cantlay	3-2-0	0-2-0	2-0-0	1-0-0	
Bryson DeChambeau	0-1-1	0-1-0	0-0-0	0-0-1	
Tony Finau	0-1-3	0-1-1	0-0-1	0-0-1	
Rickie Fowler	1-0-3	1-0-0	0-0-2	0-0-1	
Dustin Johnson	2-2-0	0-1-0	1-1-0	1-0-0	
Matt Kuchar	0-1-3	0-0-1	0-1-1	0-0-1	
Patrick Reed	1-3-0	0-2-0	0-1-0	1-0-0	
Xander Schauffele	3-2-0	0-2-0	2-0-0	1-0-0	
Webb Simpson	1-3-0	0-2-0	0-1-0	1-0-0	
Justin Thomas	3-1-1	2-0-0	1-0-1	0-1-0	
Gary Woodland	1-2-1	0-1-0	1-0-1	0-1-0	
Tiger Woods	3-0-0	1-0-0	1-0-0	1-0-0	

2022 International Team

QUAIL HOLLOW CLUB Charlotte, North Carolina Par: 71, Yards: 7,571 September 22-25, 2022

Honorary Chairman: 46th United States

President Joe Biden

Captains: Davis Love III, Trevor

Immelman



International Team

Trevor Immelman (Captain) K.J. Choi (Captain's Assistant) Geoff Ogilvy (Captain's Assistant) Camilo Villegas (Captain's Assistant) Mike Weir (Captain's Assistant) Christiaan Bezuidenhout (CP) Corey Conners Cam Davis (CP) Sungjae Im K.H. Lee (CP) Hideki Matsuyama Sebastian Munoz (CP) Tom Kim Si Woo Kim (CP) Taylor Pendrith (CP) Mito Pereira



































(CP) = Captain's Pick

Adam Scott

36 / 2022 Presidents Cup Media Guide PRESIDENTS CUP.COM

2022 United States Team

QUAIL HOLLOW CLUB Charlotte, North Carolina Par: 71, Yards: 7,571 September 22-25, 2022

Honorary Chairman: 46th United States

President Joe Biden

Captains: Davis Love III, Trevor

Immelman



United States Team

Davis Love III (Captain) Fred Couples (Captain's Assistant) Zach Johnson (Captain's Assistant) Webb Simpson (Captain's Assistant) Steve Stricker (Captain's Assistant) Sam Burns Patrick Cantlay Tony Finau Max Homa (CP) Billy Horschel (CP) Kevin Kisner (CP) Collin Morikawa (CP) Xander Schauffele Scottie Scheffler Jordan Spieth (CP) **Justin Thomas**




































Cameron Young (CP)



	Four-Ball (W-L-H)	Foursomes (W-L-H)	Singles (W-L-H)
1-1-3	0-0-2	1-0-1	0-1-0
1-2-0	0-1-0	1-0-0	0-1-0
3-2-0	0-2-0	2-0-0	1-0-0
2-1-0	1-0-0	0-1-0	1-0-0
2-2-1	1-1-0	1-0-1	0-1-0
0-3-0	0-1-0	0-1-0	0-1-0
1-1-2	1-1-0	0-0-1	0-0-1
3-2-0	0-2-0	2-0-0	1-0-0
1-1-1	1-1-0	0-0-0	0-0-1
9-7-2	2-4-1	4-2-1	3-1-0
9-5-2	4-3-1		3-0-1
	0-1-0		0-0-1
			2-0-0
			1-0-0
			2-1-0
			0-0-1
			1-1-1
			0-2-0
20-10-3	8-5-0	7-3-3	5-2-0
			1-0-0
			0-1-1
			1-2-0
			2-0-0
			2-0-1
			0-1-0
			0-1-0
			2-0-0
			0-2-0
			1-0-0
			0-0-1
			2-1-1
			2-2-0
			1-0-0
			1-0-0
			1-0-0
			0-0-1
			0-1-0
			0-4-1
			0-2-1
			1-3-1
0 11 7	0 0 0	7 0 0	101
16-8-4	7_1_1	5-2-7	4-1-1
			1-0-0
			3-1-0
			4-5-3
20-10-13	10-5-0	12-0-4	4-0-0
	3-2-0 2-1-0 2-2-1 0-3-0 1-1-2 3-2-0 1-1-1	3-2-0 0-2-0 2-1-0 1-0-0 2-2-1 1-1-0 0-3-0 0-1-0 1-1-2 1-1-0 3-2-0 0-2-0 1-1-1 1-1-0 9-7-2 2-4-1 9-5-2 4-3-1 0-1-1 0-1-0 6-3-1 2-1-1 3-1-0 1-0-0 7-6-1 3-2-1 0-1-3 0-1-1 5-3-4 2-1-0 1-4-3 1-1-1 20-10-3 8-5-0 3-1-1 1-1-0 2-6-1 0-4-0 4-6-3 2-2-1 5-3-1 2-2-0 7-4-1 3-2-0 1-2-0 1-1-0 2-2-1 1-1-0 2-2-1 1-1-0 2-2-1 1-1-0 2-2-1 1-1-0 2-2-1 1-1-0 2-2-1 1-1-0 2-2-1 1-1-0 1-2-0 1-1-0 1-2-0 0-0-0 1-1-2 1-0-0	3:2:0 0:2:0 2:0:0 2:1:0 1:0:0 0:1:0 2:2:1 1:1:0 1:0:1 0:3:0 0:1:0 0:1:0 1:1:2 1:1:0 0:0:1 3:2:0 0:2:0 2:0:0 1:1:1 1:1:0 0:0:0 9:7:2 2:4:1 4:2:1 9:5:2 4:3:1 2:2:0 0:1:1 0:1:0 0:0:0 6:3:1 2:1:1 2:2:0 3:1:0 1:0:0 1:1:0 7:6:1 3:2:1 2:3:0 0:1:3 0:1:1 0:0:1 5:3:4 2:1:0 2:1:3 1:4:3 1:1:1 2:1:3 20:10:3 8:5:0 7:3:3 3:1:1 1:1:0 1:0:1 2:0:1 1:2:3 20:10:3 8:5:0 7:3:3 3:1:1 1:1:0 1:0:1

38 / 2022 Presidents Cup Media Guide PRESIDENTS CUP.COM



Player (Years)	Overall (W-L-H)	Four-Ball (W-L-H)	Foursomes (W-L-H)	Singles (W-L-H)
Sean O'Hair (2009)	2-2-1	0-1-1	1-1-0	1-0-0
Mark O'Meara (1996, 1998)	7-2-0	3-1-0	2-1-0	2-0-0
Corey Pavin (1994, 1996)	3-5-2	2-1-1	1-2-1	0-2-0
Kenny Perry (1996, 2003, 2005, 2009)	8-9-0	2-4-0	4-3-0	2-2-0
Patrick Reed (2015, 2017, 2019)	5-6-2	2-2-1	2-3-0	1-1-1
Loren Roberts (1994, 2000)	4-2-1	0-2-0	3-0-0	1-0-1
Xander Schauffele (2019)	3-2-0	0-2-0	2-0-0	1-0-0
Webb Simpson (2011, 2013, 2019)	6-6-2	2-3-1	3-2-0	1-1-1
Brandt Snedeker (2013)	2-3-0	1-1-0	1-1-0	0-1-0
Jordan Spieth (2013, 2015, 2017)	8-5-1	3-2-1	5-0-0	0-3-0
Steve Stricker (1996, 2007, 2009, 2011, 2013)	14-10-0	6-4-0	6-3-0	2-3-0
Hal Sutton (2000)	3-2-0	1-1-0	2-0-0	0-1-0
Justin Thomas (2017, 2019)	6-2-2	4-0-0	2-0-2	0-2-0
David Toms (2003, 2005, 2007, 2011)	9-8-1	1-4-1	5-3-0	3-1-0
Kirk Triplett (2000)	3-0-1	1-0-0	2-0-0	0-1-0
Scott Verplank (2005, 2007)	6-2-1	2-1-0	3-0-1	1-1-0
Jimmy Walker (2015)	1-3-0	0-2-0	1-0-0	0-1-0
Nick Watney (2011)	2-1-1	1-1-0	0-0-1	1-0-0
Bubba Watson (2011, 2015)	5-3-2	2-2-0	3-0-1	0-1-1
Gary Woodland (2019)	1-2-1	0-1-0	1-0-1	0-1-0
Tiger Woods (1998, 2000, 2003, 2005, 2007, 2009, 2011, 2013, 2019)	27-15-1	8-9-0	12-4-1	7-2-0



Player (Years)	Overall (W-L-H)	Four-Ball (W-L-H)	Foursomes (W-L-H)	Singles (W-L-H)
Fulton Allem (1994)	1-3-1	1-1-0	0-2-0	0-0-1
Robert Allenby (1994, 1996, 2000, 2003,				
2009, 2011)	8-17-3	4-6-0	3-7-2	1-4-1
Byeong Hun An (2019)	1-2-2	1-0-1	0-1-1	0-1-0
Abraham Ancer (2019)	3-1-1	2-0-0	1-0-1	0-1-0
Stuart Appleby (1998, 2000, 2003, 2005, 2007)	5-14-2	4-3-0	1-6-2	0-5-0
Aaron Baddeley (2011)	1-3-1	1-1-0	0-1-1	0-1-0
Sangmoon Bae (2015)	2-1-1	2-0-0	0-0-1	0-1-0
Steven Bowditch (2015)	1-2-0	0-1-0	0-1-0	1-0-0
Angel Cabrera (2005, 2007, 2009, 2013)	6-8-3	1-5-2	2-3-0	3-0-1
Michael Campbell (2000, 2005)	3-3-3	1-1-2	1-2-0	1-0-1
K.J. Choi (2003, 2007, 2011)	6-8-0	3-3-0	1-4-0	2-1-0
Tim Clark (2003, 2005, 2009)	6-7-2	4-0-2	1-5-0	1-2-0
Jason Day (2011, 2013, 2015, 2017)	5-11-4	3-4-1	0-5-3	2-2-0
Brendon de Jonge (2013)	2-3-0	0-2-0	2-0-0	0-1-0
Graham DeLaet (2013)	3-1-1	2-0-0	0-1-1	1-0-0
Steve Elkington (1994, 1996, 1998, 2000)	10-6-3	4-3-1	4-2-1	2-1-1
Ernie Els (1996, 1998, 2000, 2003,				
2007, 2009, 2011, 2013)	20-18-2	8-7-1	8-7-1	4-4-0
Carlos Franco (1998, 2000)	2-5-1	1-3-0	0-2-0	1-0-1
David Frost (1994, 1996)	3-3-1	0-1-0	2-2-0	1-0-1
Retief Goosen (2000, 2003, 2005, 2007,				
2009, 2011)	14-12-3	8-2-1	2-8-2	4-2-0
Branden Grace (2013, 2015, 2017)	6-6-2	2-4-0	3-1-1	1-1-1
Emiliano Grillo (2017)	0-3-0	0-0-0	0-2-0	0-1-0
Adam Hadwin (2017, 2019)	1-3-2	1-0-1	0-2-0	0-1-1
Mark Hensby (2005)	1-2-1	1-1-0	0-0-1	0-1-0
Bradley Hughes (1994)	1-3-0	1-1-0	0-1-0	0-1-0
Sungjae Im (2019)	3-1-1	2-0-0	0-1-1	1-0-0
Trevor Immelman (2005, 2007)	1-6-1	0-1-1	1-3-0	0-2-0
Ryo Ishikawa (2009, 2011)	5-4-0	1-2-0	2-2-0	2-0-0
Thongchai Jaidee (2015)	1-1-1	0-0-0	1-0-0	0-0-1
Kyung-tae Kim (2011)	2-2-0	1-1-0	0-1-0	1-0-0
Si Woo Kim (2017)	1-2-0	1-0-0	0-1-0	0-1-0
Anirban Lahiri (2015, 2017)	1-4-1	1-2-0	0-1-0	0-1-1
Stephen Leaney (2003)	1-2-1	1-0-0	0-1-1	0-1-0
Danny Lee (2015)	1-2-0	1-0-0	0-1-0	0-1-0
Marc Leishman (2013, 2015, 2017, 2019)	4-9-5	0-6-0	2-3-3	2-0-2
Haotong Li (2019)	0-2-0	0-1-0	0-0-0	0-1-0
Peter Lonard (2003, 2005)	4-4-0	2-1-0	0-3-0	2-0-0
Shigeki Maruyama (1998, 2000)	6-2-0	3-0-0	2-1-0	1-1-0
Hideki Matsuyama (2013, 2015, 2017, 2019)	6-7-4	3-2-2	1-4-1	2-1-1
Mark McNulty (1994, 1996)	3-4-2	2-1-0	1-1-2	0-2-0
Joaquin Niemann (2019)	0-3-1	0-1-0	0-1-1	0-1-0
Frank Nobilo (1994, 1996, 1998)	5-8-1	0-5-0	4-2-0	1-1-1
Greg Norman (1996, 1998, 2000)	7-6-1	4-2-0	2-2-1	1-2-0
Geoff Ogilvy (2007, 2009, 2011)	7-6-1	4-2-0	0-4-1	3-0-0
Nick O'Hern (2005, 2007)	3-7-0	2-2-0	1-3-0	0-2-0
(, = = /		-		

40 / 2022 Presidents Cup Media Guide PRESIDENTS CUP. COM



Player (Years)	Overall (W-L-H)	Four-ball (W-L-H)	Foursomes (W-L-H)	Singles (W-L-H)
Louis Oosthuizen (2013, 2015, 2017, 2019)	9-6-4	4-3-0	4-3-1	1-0-3
Joe Ozaki (1998)	2-1-0	2-0-0	0-0-0	0-1-0
Jumbo Ozaki (1996)	1-2-0	1-1-0	0-0-0	0-1-0
C.T. Pan (2019)	2-1-0	2-0-0	0-0-0	0-1-0
Craig Parry (1994, 1996, 1998)	6-6-0	1-3-0	2-3-0	3-0-0
Nick Price (1994, 1996, 1998, 2000, 2003)	8-11-4	3-5-2	4-2-2	1-4-0
Rory Sabbatini (2007)	0-3-1	0-0-1	0-2-0	0-1-0
Charl Schwartzel (2011, 2013, 2015, 2017)	7-9-1	4-3-0	0-5-1	3-1-0
Adam Scott (2003, 2005, 2007, 2009, 2011, 2013,				
2015, 2017, 2019)	16-22-6	4-9-4	7-9-2	5-4-0
Peter Senior (1994, 1996)	3-3-0	0-2-0	2-0-0	1-1-0
Vijay Singh (1994, 1996, 1998, 2000, 2003,				
2005, 2007, 2009)	16-15-9	9-5-2	6-6-4	1-4-3
Cameron Smith (2019)	1-1-1	0-0-0	0-1-1	1-0-0
Richard Sterne (2013)	0-4-0	0-1-0	0-2-0	0-1-0
Greg Turner (1998)	2-1-1	0-1-0	2-0-0	0-0-1
Jhonattan Vegas (2017)	1-4-0	0-2-0	0-2-0	1-0-0
Camilo Villegas (2009)	0-4-0	0-1-0	0-2-0	0-1-0
Tsukasa Watanabe (1994)	1-2-0	1-0-0	0-1-0	0-1-0
Mike Weir (2000, 2003, 2005, 2007, 2009)	13-9-2	7-2-0	3-6-1	3-1-1
Y.E. Yang (2009, 2011)	3-5-1	2-2-0	1-1-1	0-2-0

Largest margin of victory:

11 points United States def. International 2000, 21½ – 10½ International def. United States, 1998, 20½ - 11½ 9 points 8 points United States def. International, 2017, 19-11

Smallest margin of victory:

1 point United States def. International, 1996, 16½ – 15½ United States def. International, 2015, 15½ - 14½

Most matches played:

- 55 Phil Mickelson, U.S. (1994, 1996, 1998, 2000, 2003, 2005, 2007, 2009, 2011, 2013, 2015, 2017)
- 44 Adam Scott, International (2003, 2005, 2007, 2009, 2011, 2013, 2015, 2017, 2019)
- 43 Tiger Woods, U.S. (1998, 2000, 2003, 2005, 2007, 2009, 2011, 2013, 2019)
- 40 Ernie Els, International (1996, 1998, 2000, 2003, 2007, 2009, 2011, 2013)
- 40 Vijay Singh, International (1994, 1996, 1998, 2000, 2003, 2005, 2007, 2009)

Most matches won:

- 27 Tiger Woods, U.S. (27-15-1)
- 26 Phil Mickelson, U.S. (26-16-13)
- 20 Ernie Els, International (20-18-2)
- 20 Jim Furyk, U.S. (20-10-3)
- 16 Adam Scott, International (16-22-6)
- 16 Davis Love III, U.S. (16-8-4)
- 16 Vijay Singh, International (16-15-9)

Most matches lost:

- 22 Adam Scott, International (16-22-6)
- 18 Ernie Els, International (20-18-2)
- 17 Robert Allenby, International (8-17-3)
- 16 Phil Mickelson, U.S. (26-16-13)
- 15 Vijay Singh, International (16-15-9)
- 15 Tiger Woods, U.S. (27-15-1)
- 14 Stuart Appleby, International (5-14-2)

Most matches halved:

- 13 Phil Mickelson, U.S. (26-16-13)
- 9 Vijay Singh, International (16-15-9)
- Adam Scott, International (16-22-6)
- 5 Marc Leishman, International (4-9-5)

Most matches won in one year:

- Mark O'Meara, U.S. (1996)
- Shigeki Maruyama, International (1998)
- Tiger Woods, U.S. (2009)
- Jim Furyk, U.S. (2011)
- Branden Grace, International (2015)

Most matches lost in one year:

- Ernie Els, International (2000)
- 5 Phil Mickelson, U.S. (2003)

Most matches halved in one year:

- Angel Cabrera, International (2005)
- Woody Austin, U.S. (2007)
- 3 Vijay Singh, International (2009)
- 3 Vijay Singh, International (2009)
- 3 Tony Finau, U.S. (2019)
- 3 Rickie Fowler, U.S. (2019)
- 3 Matt Kuchar, U.S. (2019)

Players who went undefeated in one year (those with no halves in bold):

Fred Couples (3-0-0), U.S., 1994

Davis Love III (4-0-1), U.S., 1994

David Duval (4-0-0), U.S., 1996

Mark O'Meara (5-0-0), U.S., 1996

Steve Elkington (3-0-2), International, 1998

Shiqeki Maruvama (5-0-0), International, 1998

Stewart Cink (4-0-0), U.S., 2000

Davis Love III (4-0-0), U.S., 2000

Kirk Triplett (3-0-1). U.S., 2000

Retief Goosen (4-0-1), International, 2005

Chris DiMarco (4-0-1), U.S., 2005

Jim Furyk (3-0-2), U.S., 2005

Phil Mickelson (3-0-2), U.S., 2005

David Toms (4-0-1), U.S., 2007

Scott Verplank (4-0-0), U.S., 2007

Vijay Singh (2-0-3), International, 2009

Phil Mickelson (4-0-1), U.S., 2009

Tiger Woods (5-0-0), U.S., 2009

Jim Furyk (5-0-0), U.S., 2011

Branden Grace (5-0-0), International, 2015

Louis Oosthuizen (4-0-1), International, 2015

Zach Johnson (3-0-1), U.S., 2015

Phil Mickelson (3-0-1), U.S., 2015

Dustin Johnson (4-0-1), U.S., 2017

Rickie Fowler (3-0-1), U.S., 2017

Phil Mickelson (3-0-1), U.S., 2017

Kevin Kisner (2-0-2), U.S., 2017

Tiger Woods (3-0-0), U.S., 2019

Rickie Fowler (1-0-3), U.S., 2019

Most Four-ball matches played:

- 21 Phil Mickelson, U.S. (10-5-6)
- 17 Tiger Woods, U.S. (8-9-0)
- 17 Adam Scott, International (4-9-4)
- 16 Ernie Els, International (8-7-1)
- 16 Vijay Singh, International (9-5-2)
- 13 Jim Furyk, U.S. (8-5-0)
- 12 Davis Love III, U.S. (7-4-1)

Most Four-ball matches won:

- 10 Phil Mickelson, U.S. (10-5-6)
- Vijay Singh, International (9-5-2)
- Tiger Woods, U.S. (8-9-0)
- Ernie Els, International (8-7-1)
- Jim Furyk, U.S. (8-5-0)

- 8 Retief Goosen, International (8-2-1)
- 7 Davis Love III, U.S. (7-4-1)
- 7 Mike Weir, International (7-2-0)

Most Four-ball matches lost:

- 9 Tiger Woods, U.S. (8-9-0)
- 9 Adam Scott, International (4-9-4)
- 7 Ernie Els, International (8-7-1)
- 6 Robert Allenby, International (4-6-0)
- 6 Marc Leishman, International (0-6-0)
- 5 Phil Mickelson, U.S. (10-5-6)
- 5 Jim Furyk, U.S. (8-5-0)
- 5 Justin Leonard, U.S. (3-5-0)
- 5 Vijay Singh, International (9-5-2)
- 5 Nick Price, International (3-5-2)
- 5 Angel Cabrera, International (1-5-2)
- 5 Frank Nobilo, International (0-5-0)

Most Foursomes matches played:

- 22 Phil Mickelson, U.S. (12-6-4)
- 18 Adam Scott, International (7-9-2)
- 17 Tiger Woods, U.S. (12-4-1)
- 16 Ernie Els, International (8-7-1)
- 16 Vijay Singh, International (6-6-4)
- 13 Jim Furyk, U.S. (7-3-3)

Most Foursomes matches won:

- 12 Tiger Woods, U.S. (12-4-1)
- 12 Phil Mickelson, U.S. (12-6-4)
- 8 Ernie Els, International (8-7-1)
- 7 Adam Scott, International (7-9-2)
- 7 Jim Furyk, U.S. (7-3-3)
- 6 Vijay Singh, International (6-6-4)
- 6 Steve Stricker, U.S. (6-3-0)

Most Foursomes matches lost:

- 9 Adam Scott, International (7-9-2)
- 8 Retief Goosen, International (2-8-2)
- 7 Robert Allenby, International (3-7-2)
- 7 Ernie Els, International (8-7-1)
- 6 Stuart Appleby, International (1-6-2)
- 6 Phil Mickelson, U.S. (12-6-4)
- 6 Vijay Singh, International (6-6-4)
- 6 Mike Weir, International (3-6-1)

Most Singles matches played:

- 12 Phil Mickelson, U.S. (4-5-3)
- 9 Tiger Woods, U.S. (7-2-0)
- 9 Adam Scott, International (5-4-0)
- 8 Ernie Els, International (4-4-0)
- 8 Vijay Singh, International (1-4-3)
- 7 Jim Furyk, U.S. (5-2-0)

Most Singles matches won:

- 7 Tiger Woods, U.S. (7-2-0)
- 5 Jim Furyk, U.S. (5-2-0)

- 5 Adam Scott, International (5-4-0)
- 4 Ernie Els, International (4-4-0)
- 4 Retief Goosen, International (4-2-0)
- 4 Davis Love III, U.S. (4-1-1)
- 4 Phil Mickelson, U.S. (4-5-3)

Most Singles matches lost:

- 5 Stuart Appleby, International (0-5-0)
- 5 Phil Mickelson, U.S. (4-5-3)
- 4 Robert Allenby, International (1-4-1)
- 4 Ernie Els, International (4-4-0)
- 4 Nick Price, International (1-4-0)
- 4 Vijay Singh, International (1-4-3)
- 4 Matt Kuchar, U.S. (0-4-1)

Players who clinched the Presidents Cup for their respective teams (captain's picks in bold):

1994 Fred Couples (10th Singles Match; defeated Nick Price, 1-up)

1996 Fred Couples (12th Singles Match, defeated Vijay Singh, 2 and 1)

1998 Nick Price (Second Singles Match, defeated David Duval, 2 and 1)

2000 Davis Love III (Fifth Singles Match, defeated Ernie Els, 4 and 3)

2003 TIE

2005* Chris DiMarco (12th Singles Match, defeated Stuart Appleby, 1-up)

2007 Stewart Cink (Eighth Singles Match, defeated Nick O'Hern, 6 and 4)

2009 Tiger Woods (Ninth Singles Match, defeated *Y.E. Yang*, 6 and 5)

2011 Tiger Woods (11th Singles Match, defeated Aaron Baddelev. 4 and 3)

2013 Tiger Woods (Ninth Singles Match, defeated *Richard Sterne*, 1-up)

2015* Bill Haas (12th Singles Match, defeated Sangmoon Bae, 2-up)

2017 Daniel Berger (Fourth Singles Match, defeated Si Woo Kim, 2 and 1

2019 Matt Kuchar (11th Singles Match, halved with Louis Oosthuizen)

*The Presidents Cup was decided by the final match on the 18th

Presidents Cup first-timers are noted in italics (not including 1994)

Shortest match:

12 holes David Frost (International) def. Kenny Perry (U.S.), 7

and 6 (1996 Sunday Singles)

12 holes Adam Scott & K.J. Choi (International) def. Tiger

Woods & Steve Stricker (U.S.), 7 and 6 (2011

Thursday Foursomes)

13 holes 15 times

Larges	t comeb	ack to win or hal	ve (2019-):		2003	6.5	4.5	U.S. +2
2019		5-up thru 10	Abraham A	Incer/Marc	2005	5.5	5.5	TIED
Leishm		halved with Justi	n Thomas/Ricki	e Fowler (U.S.)	2007	10.5	.5	U.S. +10
		s came back to wir			2009	7	4	U.S. +3
					2011	8	3	U.S. +5
Played	with sa	me partner most	times:		2013	6.5	4.5	U.S. +2
7		n Grace/Louis Oos		tional	2015	6	3	U.S. +3
6		s/Adam Scott, Inte			2017	7	2	U.S. +5
	Ernie Els	s/Vijay Singh, Inte	rnational		2019	5.5	3.5	U.S. +2
		oosen/Adam Scot						
	Phil Mic	kelson/Chris DiMa	arco, U.S.		Singles record	s for U.S. and	International T	eams, by year:
		kelson/Tom Lehm			Year	U.S.	Int'l	Differential
5	Tiger W	oods/Jim Furyk, L	J.S.		1994	8	4	U.S. +4
	_	oods/Charles Hov			1996	6	6	Tied
		oods/Steve Strick			1998	6	6	Tied
5	Jordan	Spieth/Patrick Red	ed, U.S.		2000	7.5	4.5	U.S. +3
		homas/Rickie Fo			2003	7.5	4.5	U.S. +3
					2005	7.5	4.5	U.S. +3
Partne	rs to wi	n three or more p	oints in a singl	e Presidents Cup:	2007	5	7	INT +2
4	2009	Tiger Woods/St			2009	7	5	U.S. +2
4	2015	Louis Oosthuize			2011	6	6	Tied
3.5	1998	Steve Elkington			2013	4.5	7.5	INT +3
3.5	2000	Stewart Cink/Ki	5 (3-0-1	2015	6	6	Tied
3.5	2005	Phil Mickelson/			2017	4.5	7.5	INT +3
3.5	2005	Adam Scott/Ret	,	,	2019	8	4	U.S. +4
3.5	2017	Jordan Spieth/F	`	,				
3	1996	Mark O'Meara/D			Point differentials	s after Round (One, by year:	
3	2011	Phil Mickelson/			Year	U.S.	Int'l	Differential
3	2011	Bubba Watson/			1994	7.5	2.5	U.S. +5
3	2013	Tiger Woods/Ma	att Kuchar (U.S.	3-1-0	1996	7.5	2.5	U.S. +5
			•		1998	3	7	INT +4
		UND RECORDS			2000	5	0	U.S. +5
Four-b	all reco	rds for U.S. and	International Te	eams, combined,	2003	2.5	3.5	INT +1
by yea	r:				2005	2.5	3.5	INT +1
	Year	U.S.	Int'l	Differential	2007	5.5	0.5	U.S. +5
	1994	6.5	3.5	U.S. +3	2009	3.5	2.5	U.S. +1
	1996	6	4	U.S. +2	2011	4	2	U.S. +2
	1998	3.5	6.5	INT +3	2013	3.5	2.5	U.S. +1
	2000	5	5	Tied	2015	4	1	U.S. +3
	2003	3	8	INT +5	2017	3.5	1.5	U.S. +2
	2005	5.5	5.5	Tied	2019	1	4	INT +3
	2007	4	7	INT +3				
	2009	5.5	5.5	Tied	Point differentials			
	2011	5	6	INT +1	Year	U.S.	int'i	Differential
	2013	7.5	3.5	U.S. +4	1994*	12	8	U.S. +4
	2015	3.5	5.5	INT +2	1996*	10.5	9.5	U.S. +1
	2017	7.5	1.5	U.S. +6	1998*	5.5	14.5	INT +9
	2019	2.5	6.5	INT +4	2000	10	5	U.S. +5
					2003	9.5	6.5	U.S. +3
		records for U.S.	and Internation	al Teams,	2005	5.5	6.5	INT +1
com	bined, b				2007	7	5	U.S. +2
	Year	U.S.	Int'l	Differential	2009	6.5	5.5	U.S. +1
	1994	5.5	4.5	U.S. +1	2011	7	5	U.S. +2
	1996	4.5	5.5	INT +1	2013	6.5	5.5	U.S. +1

44 / 2022 Presidents Cup Media Guide PRESIDENTSCUP.COM

2015

2017

5.5

8

4.5

2

U.S. +1

U.S. +6

INT+6

U.S. +8

1998

2000

2

8

2019	3.5	6.5	INT +3
4F	41	4-4-1:- 1004 10	06 1000

*Format was three days total in 1994, 1996, 1998

Point differentials heading into Singles, by year:

Year	U.S.	Int'l	Differential
1994*	12	8	U.S. +4
1996*	10.5	9.5	U.S. +1
1998*	5.5	14.5	INT +9
2000	14	6	U.S. +8
2003	9.5	12.5	INT +3
2005	11	11	Tied
2007	14.5	7.5	U.S. +7
2009	12.5	9.5	U.S. +3
2011	13	9	U.S. +4
2013	14	8	U.S. +6
2015	9.5	8.5	U.S. +1
2017	14.5	3.5	U.S. +11
2019	8	10	INT +2

^{*}Format was three days total in 1994, 1996, 1998

Shutout Rounds

Year	Round	Format	Score
2000	One	Foursomes	U.S., 5-0
2003	Four	Four-ball	INT, 6-0
2007	Three	Foursomes	U.S., 5-0

Largest Sunday Singles comeback

2 points 2019 U.S. Team down 10-8

CAPTAINS' PICKS

Captains' picks by year:

1994: International Team, David Graham (Captain), Australia Fulton Allem, South Africa (1½ points, 1-3-1) Tsukasa Watanabe, Japan (1 point, 1-2-0)

United States Team, Hale Irwin (Captain)

Jay Haas (3 points, 3-2-0) Phil Mickelson (3 points, 2-1-2)

1996: International Team, Peter Thomson (Captain), Australia Robert Allenby, Australia (2 points, 2-3-0)

Peter Senior, Australia (1 point, 1-2-0)

United States Team, Arnold Palmer (Captain)

David Duval (4 points, 4-0-0) Kenny Perry (2 points, 2-2-0)

1998: International Team, Peter Thomson (Captain), Australia

Frank Nobilo, New Zealand (2 points, 2-2-0) Greg Turner, New Zealand (2 ½ points, 2-1-1)

United States Team, Jack Nicklaus (Captain)

Fred Couples (2 ½ points, 2-2-1) John Huston (0 points, 0-4-0) 2000: International Team, Peter Thomson (Captain), Australia

Robert Allenby, Australia (1 point, 1-3-0) Steve Elkington, Australia (2 points, 2-2-0)

United States Team, Ken Venturi (Captain)

Paul Azinger (1 point, 1-2-0) Loren Roberts (2 points, 2-1-0)

2003: International Team, Gary Player (Captain), South Africa

K.J. Choi, Korea (2 points, 2-3-0) Tim Clark, South Africa (2 points, 2-3-0)

United States Team, Jack Nicklaus (Captain)

Fred Funk (1 ½ points, 1-2-1) Jay Haas (2 ½ points, 2-1-1)

2005: International Team, Gary Player (Captain), South Africa

Trevor Immelman, South Africa (1 point, 1-3-0) Peter Lonard, Australia (2 points, 2-2-0)

United States Team, Jack Nicklaus (Captain)

Fred Couples (1 ½ points, 1-2-1) Justin Leonard (3 ½ points, 3-1-1)

2007: International Team, Gary Player (Captain), South Africa

Nick O'Hern, Australia (1 point, 1-4-0) Mike Weir, Canada (3 ½ points, 3-1-1)

United States Team, Jack Nicklaus (Captain)

Lucas Glover (2 points, 2-3-0) Hunter Mahan (2 points, 2-3-0)

2009: International Team, Greg Norman (Captain), Australia

Ryo Ishikawa, Japan (3 points, 3-2-0) Adam Scott, Australia (1 point, 1-4-0)

United States Team, Fred Couples (Captain)

Lucas Glover (½ point, 0-3-1) Hunter Mahan (2 ½ points, 2-1-1)

2011: International Team, Greg Norman (Captain), Australia

Robert Allenby, Australia (0 points, 0-4-0) Aaron Baddeley, Australia (1 ½ points, 1-3-1)

United States Team, Fred Couples (Captain)

Bill Haas (1 ½ points, 1-3-1) Tiger Woods (2 points, 2-3-0)

2013: International Team, Nick Price (Captain), Zimbabwe

Marc Leishman, Australia (2 points, 2-2-0) Brendon de Jonge, Zimbabwe (2 points, 2-3-0)

United States Team, Fred Couples (Captain)

Webb Simpson (3 points, 2-1-2) Jordan Spieth (2 points, 2-2-0)

1

2015: International Team, Nick Price (Captain), Zimbabwe Sangmoon Bae, Korea (2 ½ points, 2-1-1) Steven Bowditch, Australia (1 point, 1-2-0)

United States Team, Jay Haas (Captain) Bill Haas (1 ½ points, 1-1-1)

Phil Mickelson (3 ½ points, 3-0-1)

2017 International Team, Nick Price (Captain), Zimbabwe Emiliano Grillo, Argentina (0 points, 0-3-0)
Anirban Lahiri, India (1 ½ points, 1-1-1)

United States Team, Steve Stricker (Captain) Charley Hoffman (1 point, 1-2-0) Phil Mickelson (3 ½ points, 3-0-1)

2019 International Team, Ernie Els (Captain), South Africa Jason Day, Australia (WD); replaced by Byeong Hun An, Korea (1-2-2)

> Adam Hadwin, Canada (1-1-1) Sungjae Im, Korea (3-1-1) Joaquin Niemann, Chile (0-3-1)

United States Team, Tiger Woods (Captain)

Tony Finau (0-1-3) Patrick Reed (1-3-0) Gary Woodland (1-2-1) Tiger Woods (3-0-0)

2022 Int'l Team, Trevor Immelman (Captain), South Africa Christiaan Bezuidenhout

Cam Davis Si Woo Kim K.H. Lee

Sebastian Munoz Taylor Pendrith

United States Team, Davis Love III (Captain)

Max Homa Billy Horschel Kevin Kisner Collin Morikawa Jordan Spieth Cameron Young

Most points scored by a captain's pick:

- 4 David Duval (U.S.), 1996, 4-0-0
- 3 ½ Justin Leonard (U.S.), 2005, 3-1-1
- 3 ½ Mike Weir (International), 2007, 3-1-1
- 3 ½ Phil Mickelson (U.S.), 2015, 3-0-1
- 3 ½ Phil Mickelson (U.S.), 2017, 3-0-1
- 3 ½ Sungiae Im (International), 2019, 3-1-1

Fewest points scored by a captain's pick:

46 / 2022 Presidents Cup Media Guide

- 0 John Huston (U.S.), 1998, 0-4-0
- 0 Robert Allenby (International), 2011, 0-4-0

- 0 Emiliano Grillo (International), 2017, 0-3-0
- ½ Lucas Glover (U.S.), 2009, 0-3-1
- ½ Joaquin Niemann (International), 2019, 0-3-1
- 1 Tsukasa Watanabe (International), 1994, 1-2-0
- 1 Peter Senior (International), 1996, 1-2-0
- 1 Paul Azinger (U.S.), 2000, 1-2-0
- 1 Trevor Immelman (International), 2005, 1-3-0
- 1 Nick O'Hern (International), 2007, 1-4-0
- 1 Adam Scott (International), 2009, 1-4-0
- 1 Steven Bowditch (International), 2015, 1-2-0
 - Charley Hoffman (U.S.), 2017, 1-2-0

Players who were named captain's pick more than once:

- Robert Allenby (International), 1996, 2000, 2011
- 3 Phil Mickelson (U.S.), 1994, 2015, 2017
- 2 Fred Couples (U.S.), 1998, 2005
- 2 Lucas Glover (U.S.), 2007, 2009
- 2 Bill Haas (U.S.), 2011, 2015
- 2 Jay Haas (U.S.), 1994, 2003
- 2 Hunter Mahan (U.S.), 2007, 2009
- 2 Jordan Spieth (U.S.), 2013, 2022
- 2 Tiger Woods (U.S.), 2011, 2019

Players who won the weekend before being named a captain's nick:

Ryo Ishikawa, 2009 Fujisakei Classic Bill Haas, 2011 TOUR Championship

Lowest-ranked players in their respective team standings to be named a captain's pick (eventual record that year):

Phil Mickelson, 30th in U.S. Team standings, 2015 (3-0-1) Tiger Woods, 29th in U.S. Team standings, 2011 (2-3-0)

Paul Azinger, 24th in U.S. Team standings, 2000 (1-2-0) Fulton Allem, 22nd in International Team standings, 1994 (1-3-1)

Trevor Immelman, 22nd in International Team standings, 2005 (1-3-0)

Jordan Spieth, 22nd in U.S. Team standings, 2013 (2-2-0)

Cam Davis, 21st in International Team Standings, 2022

Tsukasa Watanabe, 20th in International Team standings, 1994 (1-2-0)

Mike Weir, 20th in International Team standings, 2007 (3-1-1) Ryo Ishikawa, 20th in International Team standings, 2009 (3-2-0) Si Woo Kim, 20th in International Team standings, 2022

MISCELLANEOUS RECORDS

Total international representation:

17 Argentina, Australia, Canada, Chile, China, Chinese Taipei, Colombia, Fiji, India, Japan, New Zealand, Paraguay, South Africa, South Korea, Thailand, Venezuela, Zimbabwe

Most countries/territories represented by International Team (players only), by year

- 2019
- 8 2000, 2009, 2017
- 7 1998, 2015, 2022
- 6 1994, 1996, 2003, 2005, 2007, 2013
- 4

Total representation in the Presidents Cup by International Team members (players only)

Australia: 55 South Africa: 36

Korea: 14 Japan: 12 Canada: 10 Fiii: 8

Zimbabwe: 8 New Zealand: 7 Argentina: 5 Paraguay: 2 India: 2

Chile: 2 Colombia: 2 Mainland China: 1 Chinese Taipei: 1

Mexico: 1 Thailand: 1 Venezuela: 1

Most Presidents Cup appearances

- Phil Mickelson 12
- 10 Adam Scott
- 9 Tiger Woods

Best record for Presidents Cup first-timer

5-0-0 Mark O'Meara, U.S. (1996)

5-0-0 Shigeki Maruyama, International (1998)

Most first-time Presidents Cup participants, combined teams (not including 1994; captain's picks in bold)

- 2022 (INT): Christiaan Bezuidenhout, Corey Conners, Cam Davis, Tom Kim, K.H. Lee, Sebastian Munoz, Mito Pereira, Taylor Pendrith; (USA): Sam Burns, Max Homa, Billy Horschel, Collin Morikawa, Scottie Scheffler, **Cameron Young**
- 12 2019 (INT): **Byeong Hun An**, Abraham Ancer, Sungjae Im, Haotong Li, **Joaquin Niemann,** C.T. Pan, Cameron Smith; (USA): Patrick Cantlay, Bryson DeChambeau, Tony Finau, Xander Schauffele, Gary Woodland
- 2013 (INT): Louis Oosthuizen, Hideki Matsuvama. Branden Grace, Graham DeLaet, Richard Sterne, Marc Leishman, Brendon de Jonge; (USA): Brandt Snedeker, Keegan Bradley, Jason Dufner, Jordan Spieth
- 2003 (INT): Stephen Leaney, Peter Lonard, Adam Scott, 10 K.J. Choi, Tim Clark; (USA): Chris DiMarco, Charles Howell III, Jerry Kelly, David Toms, Fred Funk

- 2011 (USA): Matt Kuchar, Dustin Johnson, Webb Simpson. Nick Watney, Bubba Watson, Bill Haas; (INT): Jason Day, Charl Schwartzel, K.T. Kim, Aaron Baddeley
- 10 2015 (INT): Sangmoon Bae, Steven Bowditch, Thongchai Jaidee, Anirban Lahiri, Danny Lee; (USA): Rickie Fowler, J.B. Holmes, Chris Kirk, Patrick Reed, Jimmy Walker
- 2017 (INT): Emiliano Grillo, Adam Hadwin, Si Woo Kim, 10 Jhonattan Vegas; (USA): Daniel Berger, Kevin Chappell, Charley Hoffman, Kevin Kisner, Brooks Koepka, Justin Thomas

Fewest first-time Presidents Cup participants, combined teams (not including 1994; captain's picks in bold)

- 2005 (USA): Scott Verplank; (INT): Angel Cabrera, Mark Hensby, Nick O'Hern, Trevor Immelman
- 5 2009 (USA): Anthony Kim, Sean O'Hair; (INT): Camilo Villegas, Y.E. Yang, **Rvo Ishikawa**
- 6 2007 (INT): Geoff Ogilvy, Rory Sabbatini; (USA): Woody Austin, Zach Johnson, Lucas Glover, Hunter Mahan

Most first-time Presidents Cup participants, per team (not including 1994; captain's picks in bold)

- 2022 (INT): Christiaan Bezuidenhout, Corey Conners, Cam Davis, Tom Kim, K.H. Lee, Sebastian Munoz, Mito Pereira, **Taylor Pendrith**
- 2013 (INT): Louis Oosthuizen, Hideki Matsuyama, Branden Grace, Graham DeLaet, Richard Sterne, Marc Leishman, Brendon de Jonae
 - 2019 (INT): Byeong Hun An, Abraham Ancer, Sungjae Im, Haotong Li, **Joaquin Niemann,** C.T. Pan, Cameron Smith
- 6 1996 (USA): Mark Brooks, Justin Leonard, Mark O'Meara, Steve Stricker, David Duval, Kenny Perry 2011 (USA): Matt Kuchar, Dustin Johnson, Webb Simpson, Nick Watney, Bubba Watson, Bill Haas 2017 (USA): Daniel Berger, Kevin Chappell, Charley **Hoffman**, Kevin Kisner, Brooks Koepka, Justin Thomas 2019 (INT): Abraham Ancer, Sungjae Im, Haotong Li, Joaquin Niemann, C.T. Pan, Cameron Smith 2022 (USA): Sam Burns. Max Homa. Billy Horschel. Collin
- Morikawa, Scottie Scheffler, Cameron Young 5 1998 (INT): Stuart Appleby, Carlos Franco, Shigeki
- Maruyama, Joe Ozaki, Greg Turner 2003 (INT): Stephen Leaney, Peter Lonard, Adam Scott,

K.J. Choi. Tim Clark

2015 (INT): Sangmoon Bae, Steven Bowditch, Thongchai Jaidee, Anirban Lahiri, Danny Lee

2000 (USA): Notah Begay III, Stewart Cink, Hal Sutton, Kirk Triplett, Paul Azinger

2003 (USA): Chris DiMarco, Charles Howell III, Jerry Kelly, David Toms. Fred Funk

2015 (USA): Rickie Fowler, J.B. Holmes, Chris Kirk, Patrick Reed. Jimmy Walker

2019 (USA): Patrick Cantlay, Bryson DeChambeau, Tony Finau, Xander Schauffele, Gary Woodland

2005 (INT): Angel Cabrera, Mark Hensby, Nick O'Hern,
 Trevor Immelman
 2011 (INT): Jason Day, Charl Schwartzel, K.T. Kim, Aaron Baddeley
 1998 (USA): Mark Calcavecchia, Jim Furyk, Lee Janzen, Tiger Woods
 2007 (USA): Woody Austin, Zach Johnson, Lucas Glover, Hunter Mahan

2013 (USA): Brandt Snedeker, Keegan Bradley, Jason Dufner, **Jordan Speith**

2017 (INT): **Emiliano Grillo**, Adam Hadwin, Si Woo Kim, Jhonattan Vegas

- 3 1996 (INT): Ernie Els, Greg Norman, Jumbo Ozaki 2000 (INT): Michael Campbell, Retief Goosen, Mike Weir 2009 (INT): Camilo Villegas, Y.E. Yang, **Ryo Ishikawa**
- 2 2007 (INT): Geoff Ogilvy, Rory Sabbatini
- 3 2009 (USA): Anthony Kim, Sean O'Hair
- 1 2005 (USA): Scott Verplank

Oldest participants (first-time participants in bold):

Year	Player	Age	Record
2003	Jay Haas	49/11/21	2-1-1
1996	Jumbo Ozaki	49/7/22	1-2-0
1994	Hale Irwin	49/3/15	2-1-0
2005	Fred Funk	49/3/11	0-2-2
2009	Kenny Perry	49/2/1	1-3-0
2003	Fred Funk	47/5/9	1-2-1
2017	Phil Mickelson	47/3/12	3-0-1
2003	Nick Price	46/9/26	2-2-0
2009	Vijay Singh	46/7/19	2-0-3
2013	Steve Stricker	46/7/13	3-2-0
2005	Fred Couples	45/11/22	1-2-1
2015	Thongchai Jaidee	45/11/0	1-1-1
2000	Greg Norman	45/8/12	1-3-0
2000	Loren Roberts	45/3/28	2-1-0
2015	Phil Mickelson	45/3/22	3-0-1
2005	Kenny Perry	45/1/15	1-3-0

Youngest participants (first-time participants in bold):

Year	Player	Age	Record
2009	Ryo Ishikawa	18/0/24	3-2-0
2011	Ryo Ishikawa	20/2/3	2-2-0
2013	Jordan Spieth	20/2/29	2-2-0
2022	Tom Kim	20/3/1	
2013	Hideki Matsuyama	21/7/11	1-3-1
2017	Si Woo Kim	22/3/0	1-2-0
2015	Jordan Spieth	22/3/1	3-2-0
1998	Tiger Woods	22/11/13	2-3-0
1994	Robert Allenby	23/1/27	1-4-0
2003	Adam Scott	23/4/7	3-2-0

Youngest average age of International Teams:

Year	Average Age
2022	28.8
2019	28.9
2017	30.3
2015	30.4
2013	31.3
1994	32.8
2011	32.9
2005	33.6

Youngest average age of U.S. Teams:

Year	Average Age
2022	29.6
2017	31.4
2019	31.8
2015	32.8
1996	32.8
1998	33.1
2013	33.6
2000	34.1
2011	34.3

48 / 2022 Presidents Cup Media Guide PRESIDENTSCUP.COM

The Teams **Justin Thomas celebrates after** winning his Foursomes match with Tiger Woods during the 2019 Presidents Cup.

UNITED STATES TEAM



Davis Love III (Captain)

Fred Couples (Captain's Assistant)

Zach Johnson (Captain's Assistant)

Webb Simpson (Captain's Assistant)

Steve Stricker (Captain's Assistant)

Sam Burns

Patrick Cantlay

Tony Finau

Max Homa

Billy Horschel

Kevin Kisner

Collin Morikawa

Xander Schauffele

Scottie Scheffler

Jordan Spieth

Justin Thomas

Cameron Young

50 / 2022 Presidents Cup Media Guide PRESIDENTSCUP.COM

work they

DAVIS LOVE III

United States



HEIGHT: 6-3 WEIGHT: 175 CAPTAIN, UNITED STATES TEAM

BIRTHDATE: April 13, 1964

BIRTHPLACE: Charlotte, North Carolina **RESIDENCE:** St. Simons Island, Georgia **TURNED PROFESSIONAL:** 1985

Davis Love III is the ninth player to lead the United States Presidents Cup Team, with his selection for the 2022 Presidents Cup taking on added meaning for the Charlotte native and University of North Carolina product.

Love represented the United States in the Presidents Cup six times in his career, including the inaugural event in 1994, where he compiled a 4-0-1 record while leading the U.S. Team to a 20-12 victory over the International Team. He served as an assistant captain in the 2013, 2015 and 2017 Presidents Cups, while also guiding the United States as captain in the 2012 and 2016 Ryder Cups. Love holds a 16-8-4 all-time record in Presidents Cup play, while accounting for 18 points in 28 total matches played.

Love, the son of legendary instructor Davis Love, Jr., was born in Charlotte before the family moved to suburban Atlanta later that same year. They eventually settled into Georgia's Golden Isles, where Love spent his youth before attending the University of North Carolina – Chapel Hill, where he was a three-time All-America selection and winner of six collegiate titles, including the 1984 ACC Championship.

PGA TOUR VICTORIES (21): 1987 (1) MCI Heritage Golf Classic. 1990 (1) The International. 1991 (1) MCI Heritage Golf Classic. 1992 (3) THE PLAYERS Championship, MCI Heritage Golf Classic, KMart Greater Greensboro Open. 1993 (2) Infiniti Tournament of Champions, Las Vegas Invitational. 1995 (1) Freeport-McMoRan Classic. 1996 (1) Buick Invitational. 1997 (2) PGA Championship, Buick Challenge. 1998 (1) MCI Classic. 2001 (1) AT&T Pebble Beach National Pro-Am. 2003 (4) AT&T Pebble Beach National Pro-Am, THE PLAYERS Championship, MCI Heritage, The INTERNATIONAL. 2006 (1) Chrysler Classic of Greensboro. 2008 (1) Children's Miracle Network Classic presented by Wal-Mart. 2015 (1) Wyndham Championship.

INTERNATIONAL VICTORIES (3): 1992 Kapalua International. **1997** Kapalua International. **1998** Chunichi Crowns [Jpn].

OTHER VICTORIES (13): 2018 PNC Father/Son Challenge [with Dru Love]. 2012 PNC Father/Son Challenge [with Dru Love]. 2003 Target World Challenge. 2000 CVS Charity Classic [with Justin Leonard]. 2000 Target World Challenge. 1998 Lincoln-Mercury Kapalua International. 1995 World Cup [with Fred Couples]. 1995 JC Penney Classic [with Beth Daniel]. 1994 World Cup [with Fred Couples]. 1993 World Cup [with Fred Couples]. 1992 Franklin Funds Shark Shootout [with Tom Kite]. 1990 JC Penney Classic [with Beth Daniel].



FRED COUPLES

United States



HEIGHT: 5-11 WEIGHT: 185

CAPTAIN'S ASSISTANT, UNITED STATES TEAM BIRTHDATE: October 3, 1959

BIRTHPLACE: Seattle, WA **RESIDENCE:** Newport Beach, California

TURNED PROFESSIONAL: 1980


Fred Couples was the victorious captain of the U.S. Team for three editions of the Presidents Cup (2009, 2011, 2013), the only 3-0 captain in event history, and he was a player four times in 1994, 1996, 1998 and 2005, during which he compiled a 9-5-2 record. This is his fourth stint as captain's assistant, after serving for Captain Jay Haas in 2015, Captain Steve Stricker in 2017 and Captain Tiger Woods in 2019.

Couples won the Masters Tournament in 1992 with a two-stroke victory over Raymond Floyd and captured THE PLAYERS Championship in 1984 and 1996. He was 1991 and 1992 PGA TOUR Player of the Year and Vardon Trophy winner. With 15 career PGA TOUR titles, 13 PGA TOUR Champions titles and two PGA TOUR Champions majors, he was inducted into the World Golf Hall of Fame in 2013. In addition to his Presidents Cup pedigree, Couples competed on the U.S. Ryder Cup Team five times (1989, 1991, 1993, 1995, 1997), won the World Cup of Golf for the United States four times in succession from 1992 to 1995 and the Dunhill Cup at St. Andrews in 1993.

PGA TOUR VICTORIES (15): 1983 Kemper Open. 1984 Tournament Players Championship. 1987 Byron Nelson Golf Classic. 1990 Nissan Los Angeles Open. 1991 Federal Express St. Jude Classic, B.C. Open. 1992 Nissan Los Angeles Open, Nestle Invitational, Masters Tournament. 1993 Honda Classic. 1994 Buick Open. 1996 THE PLAYERS Championship. 1998 Bob Hope Chrysler Classic, Memorial Tournament. 2003 Shell Houston Open.

INTERNATIONAL VICTORIES (5): 1991 Johnnie Walker World Championship. 1994 World Cup [indiv]. 1995 Dubai Desert Classic [Eur], Johnnie Walker Classic [Eur], Johnnie Walker World Championship [Eur].

OTHER VICTORIES: (27): 1983 JC Penney Classic [with Jan Stephenson]. 1990 Franklin Templeton Shark Shootout [with Raymond Floyd], Sazale Classic, RMCC Invitational. 1992 World Cup [with Davis Love III]. 1993 Telus Skins Game, World Cup [with Davis Love III], Dunhill Cup [with John Daly and Payne Stewart]. 1994 Telus Skins Game, Franklin Templeton Shark Shootout [with Brad Faxon], World Cup [with Davis Love III]. 1995 Skins Game, World Cup [with Davis Love III]. 1996 Telus Skins Game. Skins Game. 1998 Telus Skins Game. 1999 Franklin Templeton Shark Shootout [with David Duval], Skins Game, Diners Club Matches [with Mark Calcavecchia]. 2000 Telus Skins Game. 2001 Hyundai Team Matches [with Mark Calcavecchia]. 2003 Skins Game, Tylenol Par-3 Shootout at Treetops Resort. 2004 Skins Game, Tylenol Par-3 Shootout at Treetops Resort. 2006 ING Par-3 Shootout.



ZACH JOHNSON

HEIGHT: 5-11

WEIGHT: 164

CAPTAIN'S ASSISTANT. **UNITED STATES TEAM**

BIRTHDATE: February 24, 1976 BIRTHPLACE: Cedar Rapids, Iowa RESIDENCE: St. Simons Island. Georgia **TURNED PROFESSIONAL: 1998**

Zach Johnson will join the U.S. Team as a captain's assistant for the second time after being selected by Captain Tiger Woods at Royal Melbourne in 2019. With four Presidents Cup appearances on his resume (2007, 2009, 2013, 2015), Johnson owns an overall Presidents Cup record of 10-6-1 and delivered his most impressive performance in 2015 with a 3-0-1 record, which included two victorious Four-ball matches with partner Phil Mickelson and a Singles win over Jason Day.

A 12-time PGA TOUR winner, including the 2007 Masters and 2015 Open Championship at St. Andrews, Johnson will captain his first U.S. Team at the 2023 Ryder Cup.

United States



PGA TOUR VICTORIES (12): 2004 BellSouth Classic. 2007 Masters Tournament, AT&T Classic.2008 Valero Texas Open. 2009 Sony Open in Hawaii, Valero Texas Open. 2010 Crowne Plaza Invitational at Colonial. 2012 Crowne Plaza Invitational at Colonial, John Deere Classic. 2013 BMW Championship. 2014 Hyundai Tournament of Champions. 2015 The Open Championship

OTHER VICTORIES: (2): 2011 JCVS Caremark Charity Classic [with Matt Kuchar]. 2006 Wendy's 3-Tour Challenge [with Stewart Cink and Scott Verplank]

52 / 2022 Presidents Cup Media Guide PRESIDENTS CUP. COM



STEVE STRICKER

United States



HEIGHT: 6-0 **WEIGHT:** 190

BIRTHDATE: February 23, 1967 BIRTHPLACE: Edgerton, WI RESIDENCE: Madison, WI TURNED PROFESSIONAL: 1990 CAPTAIN'S ASSISTANT, UNITED STATES TEAM

Steve Stricker will take on the role of captain's assistant for the third time after leading the 2017 U.S. Team to victory at Liberty National Golf Club as Team Captain. A five-time Presidents Cup competitor (1996, 2007, 2009, 2011, 2013), Stricker boasts a 14-10 record and was paired with current Presidents Cup participant Jordan Spieth during Spieth's debut at the 2013 event, which proved to be Stricker's final Presidents Cup as a competitor.

PGA TOUR VICTORIES (12): 1996 Kemper Open, Motorola Western Open. **2001** Accenture Match Play Championship. **2007** The Barclays. **2009** Crowne Plaza Invitational at Colonial, John Deere Classic, Deutsche Bank Championship. **2010** Northern Trust Open, John Deere Classic. **2011** the Memorial Tournament presented by Nationwide Insurance, John Deere Classic. **2012** Hyundai Tournament of Champions.

INTERNATIONAL VICTORIES (2): 1990 Victoria Open [Can]. 1993 Canadian PGA.

OTHER VICTORIES: (3): 2009 Shark Shootout [with Jerry Kelly]. 2013 CVS Caremark Charity Classic [with Bo Van Pelt]. 2018 OBE Shootout [with Sean O'Hair]



WEBB SIMPSON

HEIGHT: 6-2 CAPTAIN'S ASSISTANT, WEIGHT: 185 UNITED STATES TEAM

BIRTHDATE: August 8, 1985 BIRTHPLACE: Raleigh, North Carolina RESIDENCE: Charlotte, North Carolina TURNED PROFESSIONAL: 2008

Webb Simpson, who lives in Charlotte and is a member at Quail Hollow Club, will serve as a captain's assistant for the first time in his career. The former Wake Forest University standout has compiled an all-time Presidents Cup record of 5-3-2 while helping the U.S. Team to victory in 2011, 2013 and 2019.

Simpson owns seven career PGA TOUR titles, including the 2012 U.S. Open and 2018 PLAYERS Championship.

United States



PGA TOUR Victories (7): 2011 (2) Wyndham Championship, Deutsche Bank Championship. **2012** U.S. Open. **2014** Shriners Hospitals for Children Open. **2018** THE PLAYERS Championship. **2020** Waste Management Phoenix Open, RBC Heritage.



SAM BURNS

United States



HEIGHT: 6-1 WEIGHT: 185

BIRTHDATE: July 23, 1996

BIRTHPLACE: Shreveport, Louisiana RESIDENCE: Choudrant, Louisiana TURNED PROFESSIONAL: 2017

PGA TOUR VICTORIES (4): 2021 Valspar Championship. 2022 Sanderson Farms Championship, Valspar Championship, Charles Schwab Challenge.

KORN FERRY TOUR VICTORIES (1): 2018 Savannah Golf Championship.

2021-22 TOURNAMENT SUMMA	ARY				
			Total	Total I	FedExCu
Tournament	Position	Scores	Score	Par	Point
Sanderson Farms Champ.	1	68-66-65-67	266	-22	500
Shriners Children's Open	T14	66-63-68-72	269	-15	51
THE CJ CUP @ SUMMIT	T5	67-68-66-66	267	-21	96
Houston Open	T7	70-67-71-67	275	-5	82
Hero World Challenge	T3	71-65-68-69	273	-15	0
QBE Shootout	T2	61-62-61	184	-32	0
Sentry T of C	T19	72-64-68-69	273	-19	46
Farmers Insurance Open	CUT	67-76	143	-1	0
WM Phoenix Open	CUT	68-73	141	-1	0
The Genesis Invitational	CUT	71-76	147	+5	0
Arnold Palmer Invt'l	T9	72-69-75-71	287	-1	80
THE PLAYERS Championship	T26	68-69-71-76	284	-4	33
Valspar Championship	1	64-67-67-69	267	-17	500
Masters Tournament	CUT	75-74	149	+5	0
Zurich Classic of New Orl	2	62-68-63-68	261	-27	162
AT&T Byron Nelson	CUT	73-67	140	-4	0
PGA Championship	T20	71-67-71-72	281	+1	48
Charles Schwab Challenge	1	71-68-67-65	271	-9	500
RBC Canadian Open	T4	67-69-65-65	266	-14	122
U.S. Open	T27	71-67-71-76	285	+5	34
Travelers Championship	CUT	70-70	140	E	0
Genesis Scottish Open	T66	67-76-71-74	288	+8	3
The Open Championship	T42	72-69-77-64	282	-6	13

			Total	Total F	edExCup
Tournament	Position	Scores	Score	Par	Points
FedEx St. Jude Champ	T20	65-69-67-71	272	-8	153
BMW Championship	T19	69-69-70-70	278	-6	176
TOUR Championship	24	69-74-67-68	278	-2	0

PGA TOUR Regular Season	l	
FedexCup Points (Rank):	-7 (24)	
Official Money (Rank):	\$7,073,986 (7)	

PRESIDENTS CUP SUMMARY			_	
Years	Overall	Four-Ball	Foursomes	Singles
First Appearance				
PRESIDENTS CUP MATCHES				

First Appearance

54 / 2022 Presidents Cup Media Guide PRESIDENTS CUP. COM



PATRICK CANTLAY

United States

0-0-1

2-0-0



1-0-0

HEIGHT: 6-0 WEIGHT: 190

BIRTHDATE: March 17, 1992 **BIRTHPLACE:** Long Beach, California

RESIDENCE: Jupiter, Florida **TURNED PROFESSIONAL:** 2012

PGA TOUR VICTORIES (8): 2018 Shriners Hospitals. 2019 the Memorial Tournament. 2021 the Memorial Tournament, BMW Championship, TOUR Championship. 2022 ZOZO CHAMPION-SHIP, Zurich Classic of New Orl, BMW Championship.

KORN FERRY TOUR VICTORIES (1): 2013 Colombia Championship.

2021-22 TOURNAMENT SUMMA	ARY				
			Total	Total F	edExCup
Tournament	Position	Scores	Score	Par	Points
Sentry T of C	4	66-67-66-67	266	-26	135
The American Express	9	62-68-72-68	270	-18	80
AT&T Pebble Beach	T4	65-68-68-71	272	-15	122
WM Phoenix Open	2	67-66-68-67	268	-16	300
The Genesis Invitational	T33	70-72-66-71	279	-5	23
THE PLAYERS Championship	CUT	72-77	149	+5	0
Dell Tech Match Play	T26	69-56-61	0	-27	31
Masters Tournament	T39	70-75-79-71	295	+7	17
RBC Heritage	2	66-67-70-68	271	-13	300
Zurich Classic of New Orl	1	59-68-60-72	259	-29	400
PGA Championship	CUT	76-75	151	+11	0
the Memorial Tournament	T3	72-69-69-71	281	-7	170
U.S. Open	T14	72-71-70-69	282	+2	55
Travelers Championship	T13	64-67-63-76	270	-10	54
Genesis Scottish Open	T4	70-70-69-67	276	-4	122
The Open Championship	T8	70-67-71-68	276	-12	88
Rocket Mortgage	T2	70-65-66-66	267	-21	208

			Total	Total F	edExCup
Tournament	Position	Scores	Score	Par	Points
FedEx St. Jude Champ	T57	67-68-71-72	278	-2	21
BMW Championship	1	68-68-65-69	270	-14	2000
TOUR Championship	T7	70-66-66-70	272	-8	0

PGA TOUR Regular Season

FedexCup Points (Rank): -16 (7)
Official Money (Rank): \$9,369,605 (4)

PRESIDENTS CUP SUMMA	RY			
Years	Overall	Four-Ball	Foursomes	Singles
2019	3-2-0	0-2-0	2-0-0	1-0-0
RYDER CUP SUMMARY				
Years	Overall	Four-Ball	Foursomes	Singles

PRESIDENTS CUP MATCHES (3-2-0)
2019: (3-2-0)
Four-ball: Im/Hadwin (INT) def. Schauffele/Cantlay, 1-up
Foursomes: Schauffele/Cantlay (U.S.) def. Hadwin/Niemann, 1-up
Four-ball: Im/Ancer (INT) def. Schauffele/Cantlay, 3 and 2
Foursomes: Schauffele/Cantlay (U.S.) def. Smith/Im, 2 and 1
Singles: Cantlay (U.S.) def. Niemann, 3 and 2

3-0-1

2021



TONY FINAU

United States



HEIGHT: 6-4 WEIGHT: 200

BIRTHPLACE: September 14, 1989 **BIRTHPLACE:** Salt Lake City, Utah

RESIDENCE: Lehi, Utah TURNED PROFESSIONAL: 2007

PGA TOUR VICTORIES (4): 2016 Puerto Rico Open. 2021 THE NORTHERN TRUST. 2022 Rocket Mortgage Classic, 3M Open.

KORN FERRY TOUR VICTORIES (1): 2014 Stonebrae Classic.

2021-22 TOURNAMENT SUMMA	RY				
			Total	Total I	edExCup
Tournament	Position	Scores	Score	Par	Points
THE CJ CUP @ SUMMIT	T45	68-71-70-65	274	-14	10
World Wide Tech Champ	T45	67-69-70-70	276	-8	8
Houston Open	CUT	69-73	142	+2	0
Hero World Challenge	T7	68-66-70-71	275	-13	0
Sentry T of C	T19	70-69-69-65	273	-19	46
The American Express	T40	72-70-67-69	278	-10	12
Farmers Insurance Open	CUT	67-77	144	Ε	0
WM Phoenix Open	CUT	74-68	142	Е	0
The Genesis Invitational	T33	69-71-71-68	279	-5	23
THE PLAYERS Championship	CUT	76-75	151	+7	0
Dell Tech Match Play	T35	61-67-57	0	-28	13
Valero Texas Open	T29	70-71-72-69	282	-6	25
Masters Tournament	T35	71-75-74-74	294	+6	22
Mexico Open at Vidanta	T2	71-68-66-63	268	-16	208
Wells Fargo Championship	T41	69-69-74-73	285	+5	13
PGA Championship	T30	69-72-74-68	283	+3	29
Charles Schwab Challenge	T4	71-68-67-67	273	-7	115
RBC Canadian Open	2	66-71-62-64	263	-17	300
U.S. Open	CUT	73-72	145	+5	0
Travelers Championship	T13	68-68-65-69	270	-10	54
The Open Championship	T28	73-71-70-66	280	-8	30
3M Open	1	67-68-65-67	267	-17	500
Rocket Mortgage	1	64-66-65-67	262	-26	500

			Total	Total I	edExCup
Tournament	Position	Scores	Score	Par	Points
FedEx St. Jude Champ	T5	64-68-69-68	269	-11	348
BMW Championship	T28	77-68-67-68	280	-4	115
TOUR Championship	9	72-66-67-64	269	-11	0

PGA TOUR Regular Season
FedexCup Points (Rank): -15 (9)
Official Money (Rank): \$6,117,886 (11)

PRESIDENTS CUP SUP	MMARY			
Years	Overall	Four-Ball	Foursomes	Singles
2019	0-1-3	0-1-1	0-0-1	0-0-1
RYDER CUP SUMMAR	?Y			
Years	Overall	Four-Ball	Foursomes	Singles
2018, 2021	3-3-0	2-2-0	0-0-0	1-1-0

2010, 2021	0 0 0		0 0 0	
PRESIDENTS CUP MATC	HES (0-1-3)			
2019: (0-1-3)				
Four-ball: Scott/An (INT) d	ef. DeChambeau/Fi	inau, 2 and 1		
Four-ball: Scott/An halved	with Kuchar/Finau			
Foursomes: Finau/Kuchar	halved with An/Nie	mann		
Singles: Finau halved with	Matsuyama			

56 / 2022 Presidents Cup Media Guide PRESIDENTS CUP. COM



MAX HOMA

United States



HEIGHT: 6-1 **WEIGHT:** 180

BIRTHDATE: November 19, 1990 BIRTHPLACE: Burbank, California **RESIDENCE:** Scottsdale, Arizona **TURNED PROFESSIONAL: 2013**

PGA TOUR VICTORIES (5): 2019 Wells Fargo Championship. 2021 The Genesis Invitational. 2022 Fortinet Championship, Wells Fargo Championship. 2023 Fortinet Championship.

KORN FERRY TOUR VICTORIES (2): 2014 BMW Charity Pro-Am. 2016 Rust-Oleum Champion-

2021-22 TOURNAMENT SUMMARY					
			Total	Total I	FedExCup
Tournament	Position	Scores	Score	Par	Points
Fortinet Championship	1	67-72-65-65	269	-19	500
THE CJ CUP @ SUMMIT	T72	67-70-70-75	282	-6	2
Houston Open	T35	72-67-73-69	281	+1	18
The RSM Classic	CUT	66-75	141	-1	0
QBE Shootout	T5	61-66-61	188	-28	0
Sentry T of C	T15	72-67-65-68	272	-20	52
Farmers Insurance Open	CUT	68-74	142	-2	0
WM Phoenix Open	T14	69-65-68-71	273	-11	51
The Genesis Invitational	T10	66-70-67-71	274	-10	73
Arnold Palmer Invt'l	T17	69-74-73-74	290	+2	53
THE PLAYERS Championship	T13	72-73-71-66	282	-6	57
Dell Tech Match Play	T35	55-72-68	0	-18	13
Masters Tournament	T48	74-73-77-78	302	+14	10
Zurich Classic of New Orl	T21	66-68-64-73	271	-17	9
Wells Fargo Championship	1	67-66-71-68	272	-8	500
PGA Championship	T13	70-69-70-71	280	Е	59
Charles Schwab Challenge	T23	69-69-73-68	279	-1	36
the Memorial Tournament	T5	69-74-70-69	282	-6	97
U.S. Open	T47	69-73-75-72	289	+9	11
Genesis Scottish Open	T16	71-71-66-71	279	-1	46
The Open Championship	CUT	73-72	145	+1	0
Rocket Mortgage	T24	72-68-67-69	276	-12	33

			Total	Total F	FedExCup
Tournament	Position	Scores	Score	Par	Points
FedEx St. Jude Champ	T42	66-69-69-71	275	-5	50
BMW Championship	T23	72-69-68-70	279	-5	142
TOUR Championship	T5	71-62-66-66	265	-15	0

PGA TOUR Regular Season FedexCup Points (Rank): Official Money (Rank): -17 (5) \$5,289,842 (14)

2022-23 TOURNAMENT SUMMARY							
			Total	Total I	FedExCup		
Tournament	Position	Scores	Score	Par	Points		
Fortinet Championship	1	65-67-72-68	272	-16	500		
PGA TOUR Regular Season							
FedexCup Points (Rank):	500 (1)						
Official Money (Rank):	\$1,440,000 (1)						

PRESIDENTS CUP SUMMARY								
Years	Overall	Four-Ball	Foursomes	Singles				
First Appearance								
PRESIDENTS CUP MATCHES	S							
First Appearance								



BILLY HORSCHEL

United States



HEIGHT: 6-0 **WEIGHT:** 175

BIRTHDATE: December 07, 1986 **BIRTHPLACE:** Grant, Florida

RESIDENCE: Ponte Vedra Beach, Florida

TURNED PROFESSIONAL: 2009

PGA TOUR VICTORIES (7): 2013 Zurich Classic of New Orl. 2014 BMW Championship, TOUR Championship. 2017 AT&T Byron Nelson. 2018 Zurich Classic of New Orl. 2021 WGC-Dell Tech Match Play. 2022 the Memorial Tournament presented by Workday.

INTERNATIONAL VICTORIES (1): 2021 BMW PGA CHAMPIONSHIP.

			Total	Total	FedExCup
Tournament	Position	Scores	Score	Par	Points
World Wide Tech Champ	T33	64-69-70-71	274	-10	20
QBE Shootout	T2	61-62-61	184	-32	0
Sentry T of C	T23	72-67-70-66	275	-17	38
Sony Open in Hawaii	T36	65-67-70-67	269	-11	18
Farmers Insurance Open	T11	63-73-69-71	276	-12	61
WM Phoenix Open	T6	67-69-68-66	270	-14	95
The Honda Classic	T16	68-74-68-70	280	Е	45
Arnold Palmer Invt'l	T2	67-71-71-75	284	-4	218
THE PLAYERS Championship	W/D	74-70	144	Е	0
Dell Tech Match Play	T9	60-65-67-66	0	-26	68
Masters Tournament	43	74-73-79-70	296	+8	14
RBC Heritage	T21	69-69-67-71	276	-8	39
Zurich Classic of New Orl	2	62-68-63-68	261	-27	162
PGA Championship	68	75-69-77-69	290	+10	3
Charles Schwab Challenge	CUT	72-71	143	+3	0
the Memorial Tournament	1	70-68-65-72	275	-13	550
U.S. Open	CUT	73-71	144	+4	0
Genesis Scottish Open	CUT	75-70	145	+5	0
The Open Championship	T21	73-69-70-67	279	-9	42
Wyndham Championship	T27	67-69-68-68	272	-8	26

			Total	Total F	edExCup
Tournament	Position	Scores	Score	Par	Points
FedEx St. Jude Champ	CUT	68-71	139	-1	0
BMW Championship	T35	69-73-69-71	282	-2	68
TOUR Championship	T21	68-70-66-69	273	-7	0

PGA TOUR Regular Season		
FedexCup Points (Rank):	-8 (21)	
Official Money (Rank):	\$4,940,600 (18)	

PRESIDENTS CUP SUMMARY				
Years	Overall	Four-Ball	Foursomes	Singles
First Appearance				
PRESIDENTS CUP MATCHES				

First Appearance

58 / 2022 Presidents Cup Media Guide	PRESIDENTS CUP. COM
--------------------------------------	---------------------



KEVIN KISNER

United States



HEIGHT: 5-10 WEIGHT: 165

BIRTHDATE: February 15, 1984 BIRTHPLACE: Aiken, South Carolina RESIDENCE: Aiken, South Carolina TURNED PROFESSIONAL: 2006

PGA TOUR VICTORIES (4): 2016 The RSM Classic. 2017 DEAN & DELUCA Invt'l. 2019 WGC-Dell Tech Match Play. 2021 Wyndham Championship.

KORN FERRY TOUR VICTORIES (2): 2010 Mylan Classic. 2013 Chile Classic.

2021-22 TOURNAMENT SUMMAI	RY				
			Total	Total F	edExCup
Tournament	Position	Scores	Score	Par	Points
Shriners Children's Open	CUT	70-70	140	-2	0
THE CJ CUP @ SUMMIT	T54	70-68-68-70	276	-12	6
The RSM Classic	CUT	76-71	147	+5	0
QBE Shootout	T5	61-66-61	188	-28	0
Sentry T of C	T8	69-68-66-65	268	-24	82
Sony Open in Hawaii	T3	68-64-65-64	261	-19	162
AT&T Pebble Beach	CUT	69-76-72	217	+2	0
WM Phoenix Open	T38	67-69-74-69	279	-5	16
Arnold Palmer Invt'l	CUT	75-77	152	+8	0
THE PLAYERS Championship	4	68-74-68-68	278	-10	150
Valspar Championship	T33	70-66-73-69	278	-6	20
Dell Tech Match Play	2	56-71-48-67	0	-71	315
Masters Tournament	T44	75-70-75-77	297	+9	13
RBC Heritage	CUT	69-74	143	+1	0
Zurich Classic of New Orl	35	66-70-65-74	275	-13	3
AT&T Byron Nelson	CUT	73-70	143	-1	0
PGA Championship	CUT	72-73	145	+5	0
Charles Schwab Challenge	CUT	73-70	143	+3	0
U.S. Open	CUT	73-71	144	+4	0
Travelers Championship	T6	67-64-66-71	268	-12	95
The Open Championship	T21	74-70-65-70	279	-9	42
Rocket Mortgage	CUT	72-71	143	-1	0
Wyndham Championship	W/D	73	73	+3	0

			Total	Total F	edExCup
Tournament	Position	Scores	Score	Par	Points
FedEx St. Jude Champ	T20	69-64-70-69	272	-8	153
BMW Championship	T48	71-75-70-68	284	Е	35

PGA TOUR Regular Season

FedexCup Points (Rank): 1,095 (39)
Official Money (Rank): \$3,757,424 (25)

PRESIDENTS CUP SUMMARY							
Years	Overall	Four-Ball	Foursomes	Singles			
2017	2-0-2	1-0-0	1-0-1	0-0-1			

PRESIDENTS CUP MATCHES (2-0-2) 2017: (2-0-2) Foursomes: Mickelson/Kisner halved with Marc Leishman/Jason Day Four-ball: Kisner/Mickelson (U.S.) def. Leishman/Day, 1-up Foursomes: Kisner/Mickelson (U.S.) def. Grillo/Vegas, 2 and 1 Singles: Kisner halved with Lahiri



COLLIN MORIKAWA

United States



HEIGHT: 5-9 **WEIGHT:** 160

BIRTHDATE: February 06, 1997 BIRTHPLACE: Los Angeles, California **RESIDENCE:** Las Vegas, Nevada **TURNED PROFESSIONAL: 2019**

PGA TOUR VICTORIES (5): 2019 Barracuda Championship. 2020 PGA Championship, Workday Charity Open. 2021 WGC-Workday Championship, The Open Championship.

INTERNATIONAL VICTORIES (1): 2021 DP World Tour Championship.

2021-22 TOURNAMENT SUMMAR	Υ				
			Total	Total F	edExCup
Tournament	Position	Scores	Score	Par	Points
THE CJ CUP @ SUMMIT	2	67-70-65-62	264	-24	300
ZOZO CHAMPIONSHIP	T7	71-68-67-69	275	-5	72
Hero World Challenge	T5	68-66-64-76	274	-14	0
Sentry T of C	T5	68-70-67-62	267	-25	100
The Genesis Invitational	T2	67-67-68-65	267	-17	257
THE PLAYERS Championship	CUT	73-75	148	+4	0
Valspar Championship	T68	68-70-74-73	285	+1	3
Dell Tech Match Play	T9	67-64-63-48	0	-42	68
Masters Tournament	5	73-70-74-67	284	-4	120
RBC Heritage	T26	70-70-69-68	277	-7	28
Zurich Classic of New Orl	T29	65-70-65-72	272	-16	5
PGA Championship	T55	72-72-74-70	288	+8	6
Charles Schwab Challenge	T40	70-71-70-71	282	+2	12
the Memorial Tournament	CUT	71-77	148	+4	0
U.S. Open	T5	69-66-77-66	278	-2	115
Genesis Scottish Open	CUT	71-74	145	+5	0
The Open Championship	CUT	72-73	145	+1	0

			Total	Total F	FedExCup
Tournament	Position	Scores	Score	Par	Points
FedEx St. Jude Champ	T5	67-69-66-67	269	-11	348
BMW Championship	T44	67-72-65-79	283	-1	43
TOUR Championship	T21	66-69-65-73	273	-7	0

PGA TOUR Regular Season FedexCup Points (Rank): Official Money (Rank): -8 (21) \$4,837,271 (20)

Years	Overall	Four-Ball	Foursomes	Singles
First Appearance				
RYDER CUP SUMM	IARY			
RYDER CUP SUMM Years	IARY Overall	Four-Ball	Foursomes	Singles

PRESIDENTS CUP MATCHES

First Appearance

60 / 2022 Presidents Cup Media Guide PRESIDENTS CUP. COM



XANDER SCHAUFFELE

United States



HEIGHT: 5-10 **WEIGHT:** 175

BIRTHDATE: October 25, 1993 BIRTHPLACE: La Jolla, California **RESIDENCE:** Las Vegas, Nevada **TURNED PROFESSIONAL: 2015**

PGA TOUR VICTORIES (7): 2017 TOUR Championship, The Greenbrier Classic. 2019 Sentry T of C, WGC-HSBC Champions. 2022 Zurich Classic of New Orl, Travelers Championship, Genesis Scottish Open.

INTERNATIONAL VICTORIES (1): 2020 Olympic Games.

2021-22 TOURNAMENT SUMMAR	RY				
			Total	Total I	edExCup
Tournament	Position	Scores	Score	Par	Points
THE CJ CUP @ SUMMIT	T18	69-69-69-63	270	-18	43
ZOZO CHAMPIONSHIP	T28	70-74-68-68	280	Ε	26
Hero World Challenge	T12	70-70-70-68	278	-10	0
Sentry T of C	12	69-67-68-66	270	-22	65
Farmers Insurance Open	T34	68-72-69-72	281	-7	20
WM Phoenix Open	Т3	67-65-69-68	269	-15	145
The Genesis Invitational	T13	69-70-66-70	275	-9	63
THE PLAYERS Championship	CUT	73-78	151	+7	0
Valspar Championship	T12	67-67-68-71	273	-11	59
Dell Tech Match Play	T35	60-70-61	0	-22	13
Masters Tournament	CUT	74-77	151	+7	0
Zurich Classic of New Orl	1	59-68-60-72	259	-29	400
AT&T Byron Nelson	T5	72-67-65-61	265	-23	100
PGA Championship	T13	68-73-69-70	280	Е	59
the Memorial Tournament	T18	70-73-73-70	286	-2	47
U.S. Open	T14	70-69-75-68	282	+2	55
Travelers Championship	1	63-63-67-68	261	-19	500
Genesis Scottish Open	1	72-65-66-70	273	-7	500
The Open Championship	T15	69-70-72-67	278	-10	56

			Total	Total FedExCu	
Tournament	Position	Scores	Score	Par	Points
FedEx St. Jude Champ	T57	68-68-73-69	278	-2	21
BMW Championship	T3	67-69-66-71	273	-11	650
TOUR Championship	4	66-63-70-69	268	-12	0

PGA TOUR Regular Season FedexCup Points (Rank): Official Money (Rank):

-18 (4) \$7,427,299 (6)

PRESIDENTS CUP S	UMMARY			
Years	Overall	Four-Ball	Foursomes	Singles
2019	3-2-0	0-2-0	2-0-0	1-0-0
RYDER CUP SUMM	ARY			
Years	Overall	Four-Ball	Foursomes	Singles
2021	3-1-0	1-0-0	2-0-0	0-1-0

PRESIDENTS CUP MATCHES (3-2-0)
2019: (3-2-0)
Four-ball: Im/Hadwin (INT) def. Schauffele/Cantlay, 1-up
Foursomes: Schauffele/Cantlay (U.S.) def. Hadwin/Niemann, 1-up
Four-ball: Im/Ancer (INT) def. Schauffele/Cantlay, 3 and 2
Foursomes: Schauffele/Cantlay (U.S.) def. Smith/Im, 2 and 1
Singles: Schauffele (U.S.) def. Scott, 2 and 1



SCOTTIE SCHEFFLER

United States



HEIGHT: 6-3 WEIGHT: 200

BIRTHDATE: June 21, 1996

BIRTHPLACE: Ridgewood, New Jersey **RESIDENCE:** Dallas, Texas

TURNED PROFESSIONAL: 2018

PGA TOUR VICTORIES (4): 2022 WM Phoenix Open, Arnold Palmer Invt'l, WGC-Dell Tech Match Play, Masters Tournament.

KORN FERRY TOUR VICTORIES (2): 2019 Nationwide Children's, Evans Scholars Invitation.

2021-22 TOURNAMENT SUMMA	RY				
			Total	Total F	edExCup
Tournament	Position	Scores	Score	Par	Points
Shriners Children's Open	CUT	74-67	141	-1	0
THE CJ CUP @ SUMMIT	T38	66-71-71-65	273	-15	15
World Wide Tech Champ	4	67-64-70-66	267	-17	135
Houston Open	T2	72-62-69-69	272	-8	245
The RSM Classic	T57	63-73-75-68	279	-3	5
Hero World Challenge	2	71-68-66-66	271	-17	0
The American Express	T25	69-70-70-67	276	-12	30
Farmers Insurance Open	T20	70-67-70-71	278	-10	41
WM Phoenix Open	1	68-71-62-67	268	-16	500
The Genesis Invitational	T7	66-72-65-69	272	-12	92
Arnold Palmer Invt'l	1	70-73-68-72	283	-5	550
THE PLAYERS Championship	T55	70-76-68-76	290	+2	6
Dell Tech Match Play	1	62-64-49-65	0	-81	550
Masters Tournament	1	69-67-71-71	278	-10	600
Zurich Classic of New Orl	T18	64-72-63-71	270	-18	18
AT&T Byron Nelson	T15	67-68-65-69	269	-19	54
PGA Championship	CUT	71-75	146	+6	0
Charles Schwab Challenge	2	66-65-68-72	271	-9	300
RBC Canadian Open	T18	69-67-71-66	273	-7	47
U.S. Open	T2	70-67-71-67	275	-5	270
Travelers Championship	T13	68-67-65-70	270	-10	54
Genesis Scottish Open	CUT	73-72	145	+5	0
The Open Championship	T21	68-68-69-74	279	-9	42

			Total	Total I	FedExCup
Tournament	Position	Scores	Score	Par	Points
FedEx St. Jude Champ	CUT	71-68	139	-1	0
BMW Championship	Т3	68-67-68-70	273	-11	650
TOUR Championship	T2	65-66-66-73	270	-10	0

PGA TOUR Regular Season		
FedexCup Points (Rank):	-20 (2)	
Official Money (Rank):	\$14,046,910 (1)	

Years	Overall	Four-Ball	Foursomes	Singles
First Appearance				
RYDER CUP SUMM	ARY			
RYDER CUP SUMM Years	ARY Overall	Four-Ball	Foursomes	Singles

PRESIDENTS CUP MATCHES	
First Appearance	

62 / 2022 Presidents Cup Media Guide PRESIDENTS CUP.COM



JORDAN SPIETH

United States



HEIGHT: 6-1 **WEIGHT:** 175

BIRTHDATE: July 27, 1993 BIRTHPLACE: Dallas, Texas RESIDENCE: Dallas, Texas TURNED PROFESSIONAL: 2012

PGA TOUR VICTORIES (13): 2013 John Deere Classic. 2015 Masters Tournament, U.S. Open, John Deere Classic, TOUR Championship, Valspar Championship. 2016 Hyundai T of C, DEAN & DELUCA Invt'l. 2017 AT&T Pebble Beach, Travelers Championship, The Open Championship. 2021 Valero Texas Open. 2022 RBC Heritage.

INTERNATIONAL VICTORIES (2): 2014 Emirates Australian Open [Aus]. 2016 Australian Open [Aus].

OTHER VICTORIES (1): 2015 Hero World Challenge.

2021-22 TOURNAMENT SUMMAR	Υ				
			Total	Total	FedExCup
Tournament	Position	Scores	Score	Par	Points
THE CJ CUP @ SUMMIT	T18	66-65-72-67	270	-18	43
Hero World Challenge	20	71-72-75-76	294	+6	0
Sentry T of C	T21	71-69-68-66	274	-18	42
Farmers Insurance Open	CUT	70-78	148	+4	0
AT&T Pebble Beach	2	68-70-63-69	270	-17	300
WM Phoenix Open	T60	70-69-72-73	284	Ε	4
The Genesis Invitational	T26	66-67-73-72	278	-6	33
THE PLAYERS Championship	CUT	72-79	151	+7	0
Dell Tech Match Play	T35	70-65-63	0	-15	13
Valero Texas Open	T35	72-70-74-67	283	-5	18
Masters Tournament	CUT	74-76	150	+6	0
RBC Heritage	1	69-68-68-66	271	-13	500
AT&T Byron Nelson	2	67-65-64-67	263	-25	300
PGA Championship	T34	72-69-74-69	284	+4	21
Charles Schwab Challenge	T7	69-66-70-70	275	-5	80
the Memorial Tournament	T18	70-74-69-73	286	-2	47
U.S. Open	T37	72-70-71-74	287	+7	18
Travelers Championship	CUT	75-66	141	+1	0
Genesis Scottish Open	T10	68-72-66-72	278	-2	63
The Open Championship	T8	71-69-68-68	276	-12	88

			Total	Total F	edExCup
Tournament	Position	Scores	Score	Par	Points
FedEx St. Jude Champ	CUT	70-74	144	+4	0
BMW Championship	T19	68-67-74-69	278	-6	176
TOUR Championship	T13	68-68-69-65	270	-10	0

PGA TOUR Regular Season
FedexCup Points (Rank): -12 (13)
Official Money (Rank): \$5,018,444 (17)

PRESIDENTS CUP SUMMAR	RY			
Years	Overall	Four-Ball	Foursomes	Singles
2013, 2015, 2017	8-5-1	3-2-1	5-0-0	0-3-0
RYDER CUP SUMMARY				
Years	Overall	Four-Ball	Foursomes	Singles
2014, 2016, 2018, 2021	8-7-3	5-2-0	3-2-2	0-3-1

				J
2014, 2016, 2018, 2021	8-7-3	5-2-0	3-2-2	0-3-1
PRESIDENTS CUP MATCHE	S (8-5-1)			
2017 (3-1-1)	- \			
Foursomes: Reed/Spieth (U.				
Four-ball: Reed/Spieth halve			а	
Foursomes: Spieth/Reed (U.				
Four-ball: Spieth/Reed (U.S.)	def. Oosthuizer	n/Day, 2 and 1		
Singles: Scott (Int.) def. Koe	pka, 3 and 2			
2015 (3-2-0)				
Foursomes: Spieth/D. Johns	on (U.S.) def. Le	ee/Leishman, 4 a	and 3	
Four-ball: Oosthuizen/Grace				
Foursomes: Spieth/D. Johns	on (U.S.) def. D	ay/Schwartzel, 1	-up	
Four-ball: Spieth/Reed (U.S.)	def. Day/Schwa	artzel, 3 and 2		
Singles: Leishman (Int.) def.	Spieth, 1-up			
2013 (2-2-0)				
Four-ball: Stricker/Spieth (U.	S.) def. Els/de J	longe, 1-up		
Foursomes: Stricker/Spieth	(U.S.) def. Grace	/Sterne, 2 and 1		
Four-ball: Day/DeLaet (Int.	def. Stricker/S	Spieth. 2-up		
Singles: DeLaet (Int.) def. Sp				
	,			



JUSTIN THOMAS

United States



HEIGHT: 5-10 **WEIGHT:** 160

BIRTHDATE: April 29, 1993 BIRTHPLACE: Louisville, Kentucky RESIDENCE: Jupiter, Florida TURNED PROFESSIONAL: 2013

PGA TOUR VICTORIES (15): 2016 CIMB Classic. 2017 Sony Open in Hawaii, SBS Tournament of Champ, PGA Championship, Dell Technologies Champ, CIMB Classic. 2018 The Honda Classic, WGC-Bridgestone Invit'l, THE CJ CUP @ NINE BRIDGES. 2019 BMW Championship. 2020 Sentry T of C, WGC-FedEx St Jude Invit'l, THE CJ CUP @ NINE BRIDGES. 2021 THE PLAYERS Championship. 2022 PGA Championship.

KORN FERRY TOUR VICTORIES (1): 2014 Nationwide Children's.

OTHER VICTORIES (1): 2020 PNC Championship [with Mike Thomas].

2021-22 TOURNAMENT SUMMAR	RY				
			Total	Total	FedExCup
Tournament	Position	Scores	Score	Par	Points
THE CJ CUP @ SUMMIT	T18	69-67-70-64	270	-18	43
World Wide Tech Champ	3	68-65-64-69	266	-18	190
Hero World Challenge	T5	67-72-71-64	274	-14	0
Sentry T of C	T5	74-67-61-65	267	-25	100
Farmers Insurance Open	T20	68-63-73-74	278	-10	41
WM Phoenix Open	T8	67-70-68-66	271	-13	82
The Genesis Invitational	6	67-64-70-70	271	-13	105
THE PLAYERS Championship	T33	72-69-72-72	285	-3	21
Valspar Championship	Т3	66-66-66-70	268	-16	162
Dell Tech Match Play	T35	60-51-51	0	-51	13
Masters Tournament	T8	76-67-72-72	287	-1	91
RBC Heritage	T35	70-71-70-67	278	-6	18
AT&T Byron Nelson	T5	68-66-64-67	265	-23	100
PGA Championship	1	67-67-74-67	275	-5	600
Charles Schwab Challenge	CUT	71-72	143	+3	0
RBC Canadian Open	3	69-69-63-64	265	-15	190
U.S. Open	T37	69-72-72-74	287	+7	18
Genesis Scottish Open	CUT	73-77	150	+10	0
The Open Championship	T53	72-70-72-70	284	-4	6

			Total	Total F	edExCup
Tournament	Position	Scores	Score	Par	Points
FedEx St. Jude Champ	T13	67-67-71-66	271	-9	212
BMW Championship	T52	66-73-75-71	285	+1	29
TOUR Championship	T.5	67-68-63-68	266	-14	0

PGA TOUR Regular Season

FedexCup Points (Rank): -17 (5)
Official Money (Rank): \$6,829,576 (9)

PRESIDENTS CUP SU	MMARY			
Years	Overall	Four-Ball	Foursomes	Singles
2017, 2019	6-2-2	4-0-0	2-0-2	0-2-0
RYDER CUP SUMMAR	?Y			
Years	Overall	Four-Ball	Foursomes	Singles
0010 0001	6.0.1	0.0.1	0.0.0	0 0 0

2018, 2021	6-2-1	2-0-1	2-2-0	2-0-0
PRESIDENTS CUP MATCHE	S (6-2-2)			
2019 (3-1-1)				
Four-ball: Woods/Thomas (U.	S.) def. Leishma	an/Niemann, 4 ai	nd 3	
Foursomes: Thomas/Woods	(U.S.) def. An/N	/latsuyama, 1-up		
Four-ball: Thomas/Fowler (U.	S.) def. Leishma	an/Li, 3 and 2		
Foursomes: Thomas/Fowler	halved with Leis	hman/Ancer		
Singles: Smith (INT) def. Tho	mas, 2 and 1			
2017 (3-1-1)				
Foursomes: Thomas/Fowler	(U.S.) def. Schw	artzel/Matsuyar	na, 6 and 4	
Four-ball: Thomas/Fowler (U	.S.) def. Oosthu	izen/Grace, 3 an	d 2	
Foursomes: Thomas/Fowler	(U.S.) halved wi	th Oosthuizen/G	race	
Four-ball: Berger/Thomas (U.	S.) def. Matsuy	ama/Vegas, 3 ar	nd 2	
Singles: Matsuyama (Int.) de	f. Thomas, 3 an	d 1		

64 / 2022 Presidents Cup Media Guide PRESIDENTSCUP.COM



CAMERON YOUNG

United States



HEIGHT: 5-11 **WEIGHT:** 185

BIRTHDATE: May 07, 1997 BIRTHPLACE: Scarborough, New York RESIDENCE: Jupiter, Florida

TURNED PROFESSIONAL: 2019

BEST PGA TOUR CAREER FINISH: 2-2022 The Genesis Invitational, Sanderson Farms Championship, The Open Championship, Wells Fargo Championship, Rocket Mortgage Classic.

KORN FERRY TOUR VICTORIES (2): 2020 AdventHealth Championship, Evans Scholars Invita-

2021-22 TOURNAMENT SUMM	ARY				
			Total	Total I	FedExCu
Tournament	Position	Scores	Score	Par	Points
Fortinet Championship	CUT	75-73	148	+4	0
Sanderson Farms Champ.	T2	67-65-67-68	267	-21	245
Shriners Children's Open	CUT	70-68	138	-4	0
The RSM Classic	T29	65-71-71-67	274	-8	24
Sony Open in Hawaii	CUT	71-67	138	-2	0
The American Express	T40	64-68-69-77	278	-10	12
Farmers Insurance Open	T20	67-74-64-73	278	-10	41
WM Phoenix Open	T26	68-69-72-67	276	-8	29
The Genesis Invitational	T2	66-62-69-70	267	-17	257
The Honda Classic	T16	68-73-74-65	280	Е	45
Arnold Palmer Invt'l	T13	70-71-76-72	289	+1	60
THE PLAYERS Championship	CUT	71-77	148	+4	0
Dell Tech Match Play	T35	70-57-68	0	-18	13
Masters Tournament	CUT	77-77	154	+10	0
RBC Heritage	T3	63-73-70-66	272	-12	112
Wells Fargo Championship	T2	68-71-69-66	274	-6	208
PGA Championship	T3	71-67-67-71	276	-4	180
the Memorial Tournament	T60	67-71-73-84	295	+7	5
U.S. Open	CUT	72-72	144	+4	0
Genesis Scottish Open	CUT	76-77	153	+13	0
The Open Championship	2	64-69-71-65	269	-19	330
Rocket Mortgage	T2	71-63-65-68	267	-21	208

			Total	Total F	edExCup
Tournament	Position	Scores	Score	Par	Points
FedEx St. Jude Champ	T31	67-71-70-66	274	-6	81
BMW Championship	T23	67-68-72-72	279	-5	142
TOUR Championship	19	67-67-70-69	273	-7	0

PGA TOUR Regular Season		
FedexCup Points (Rank):	-10 (19)	
Official Money (Rank):	\$6,520,598 (10)	

PRESIDENTS CUP SUMMARY				
Years	Overall	Four-Ball	Foursomes	Singles
First Appearance				
PRESIDENTS CUP MATCHES				

First Appearance

INTERNATIONAL TEAM



Trevor Immelman (Captain)

K.J. Choi (Captain's Assistant)

Geoff Ogilvy (Captain's Assistant)

Camilo Villegas (Captain's Assistant)

Mike Weir (Captain's Assistant)

Christiaan Bezuidenhout

Corey Conners

Cam Davis

Sungjae Im

K.H. Lee

Hideki Matsuyama

Sebastian Munoz

Tom Kim

Si Woo Kim

Taylor Pendrith

Mito Pereira

Adam Scott

66 / 2022 Presidents Cup Media Guide PRESIDENTSCUP.COM



TREVOR IMMELMAN

South Africa



HEIGHT: 5-9 CAPTAIN, WEIGHT: 178 INTERNATIONAL TEAM

BIRTHDATE: December 16, 1979
BIRTHPLACE: Cape Town, South Africa
RESIDENCE: Windermere, Florida
TURNED PROFESSIONAL: 1999

Trevor Immelman will take on the captain's role for the first time and is the seventh person to serve as a captain for the International Team. Immelman made two Presidents Cup appearances for the International Team (2005, 2007) and served as a captain's assistant in 2019 under fellow countryman Ernie Els before being named the International Team's youngest team captain at 42 years old.

The native South African earned two PGA TOUR titles, including his triumphant victory at the Masters in

PGA TOUR VICTORIES (2): 2006 Cialis Western Open. **2008** Masters Tournament.

INTERNATIONAL VICTORIES (6): 2000 Vodacom Players Championship [SAf], 2003 South African Airways Open [Eur], Dimension Data Pro-Am [SAf], 2004 South African Airways Open [Eur], Deutsche Bank-SAP Open TPC of Europe [Eur], 2007 Nedbank Challenge [SAf]

OTHER VICTORIES (1): 2013 Hotel Fitness Championship [KFT]



K.J. CHOI

South Korea



HEIGHT: 5-8 WEIGHT: 185

competitor (2003, 2007, 2011), Choi owns a 6-8 overall record.

BIRTHDATE: May 19, 1970 BIRTHPLACE: Wando, South Korea RESIDENCE: Westlake, Texas TURNED PROFESSIONAL: 1994

CAPTAIN'S ASSISTANT, INTERNATIONAL TEAM

K.J. Choi will return as an assistant for the third time after serving as vice captain to Nick Price when K.J. Choi will return as an assistant for the third time after serving as vice captain to Nick Price when the Presidents Cup made its debut in Korea in 2015. A three-time Presidents Cup

Choi's more than 20 professional victories worldwide included eight career PGA TOUR titles, which were highlighted by his dramatic playoff win at THE PLAYERS Championship in 2011. Considered Asia's most successful golfer to date, Choi spent 40 weeks inside the top 10 of the Official World Golf Ranking.

Choi will provide added assistance to the International Team's four players from South Korea, an International Team record.

PGA TOUR VICTORIES (8): 2002 Compaq Classic of New Orleans, Tampa Bay Classic presented by Buick. **2005** Chrysler Classic of Greensboro. **2006** Chrysler Championship. **2007** the Memorial Tournament presented by Morgan Stanley, AT&T National. **2008** Sony Open in Hawaii. **2011** THE PLAYERS Championship.

INTERNATIONAL VICTORIES (10): 1996 Korean Open. 1999 Kolon Korean Open, Kirin Open [Jpn], Ube Kosan Open [Jpn]. 2003 S.K. Telecom Open [Asia]. 2003 Linde German Masters [Eur]. 2005 S.K. Telecom Open [Asia]. 2009 Iskandar Johor Open [Asia]. 2011 CJ Invitational [Asia]. 2012 CJ Invitational [Asia].



2009, 2011), where he accumulated a 7-6-1 record.

GEOFF OGILVY (OH-GIL-VEE)

HEIGHT: 6-2 CAPTAIN'S ASSISTANT, WEIGHT: 155 INTERNATIONAL TEAM

BIRTHDATE: June 11, 1977 BIRTHPLACE: Melbourne, Australia RESIDENCE: Melbourne, Australia TURNED PROFESSIONAL: 1998

Geoff Ogilvy will join Captain Immelman for his third tour as a captain's assistant, after being selected by Nick Price for the 2017 event and assisting Ernie Els outside his home of Melbourne, Australia in 2019. Ogilvy played on three consecutive International Presidents Cup Teams (2007,

Ogilvy collected eight career PGA TOUR victories during his career, including the 2006 U.S. Open and three World Golf Championships events. Ogilvy also won two of his native Australia's biggest titles, the Australian PGA in 2008 and the Australian Open in 2010.



Australia

PGA TOUR VICTORIES (8): 2005 Chrysler Classic of Tucson. **2006** World Golf Championships-Accenture Match Play Championship, U.S. Open Championship. **2008** World Golf Championships-CA Championship. **2009** Mercedes-Benz Championship, World Golf Championships-Accenture Match Play Championship. **2010** SBS Championship. **2014** Barracuda Championship.

INTERNATIONAL VICTORIES (2): 2008 Australian PGA [Aus], 2010 Australian Open [Aus]

68 / 2022 Presidents Cup Media Guide PRESIDENTSCUP.COM

CAMILO VILLEGAS

Colombia



HEIGHT: 5-9 WEIGHT: 160

BIRTHDATE: January 7, 1982 BIRTHPLACE: Medellin, Colombia RESIDENCE: Jupiter, Florida TURNED PROFESSIONAL: 2004 CAPTAIN'S ASSISTANT, INTERNATIONAL TEAM

CAPTAIN'S ASSISTANT.

INTERNATIONAL TEAM

INTERNATIONAL VICTORIES (1): 2007 Coca-Cola Tokai Classic [Jpn].

OTHER VICTORIES (1): 2008 CVS/Caremark Charity Classic [with Bubba

PGA TOUR VICTORIES (4): 2008 (2) BMW Championship, THE TOUR

Championship presented by Coca-Cola. 2010 (1) The Honda Classic.

2014 (1) Wyndham Championship.

Joining Captain Immelman's roster of veteran leadership as a first-time captain's assistant is Colombia's Camilo Villegas. Villegas has one Presidents Cup appearance (2009), contested at TPC Harding Park in San Francisco. In addition to being a four-time PGA TOUR winner, Villegas reached as high as No. 7 in the Official World Golf Ranking and represented Colombia in the World Cup of Golf in 2006 and 2011.

Villegas was the first player from Colombia to compete in the Presidents Cup, but has now been joined by Sebastian Munoz, who makes his Presidents Cup debut in 2022.

Canada



MIKE WEIR

HEIGHT: 5-9 **WEIGHT:** 180

BIRTHDATE: May 12, 1970

BIRTHPLACE: Sarnia, Ontario, Canada

RESIDENCE: Sandy, Utah **TURNED PROFESSIONAL:** 1992

PGA TOUR VICTORIES (8): 1999 Air Canada Championship. **2000** World Golf Championships-American Express Championship. **2001** THE TOUR Championship. **2003** Bob Hope Chrysler Classic, Nissan Open, Masters Tournament. **2004** Nissan Open. **2007** Fry's Electronics Open.

INTERNATIONAL VICTORIES (2): 1997 BC TEL Pacific Open [Can], Canadian Masters [Can].

OTHER VICTORIES: (3): 2003 Champions Challenge [with Dean Wilson] 1999 Telus Skins Game. 2004 Champions Challenge [with Dean Wilson].

Weir will make his third appearance as captain's assistant after serving for Price at the 2017 Presidents Cup and in 2019 for Els. The Canadian has competed in five Presidents Cups (2000, 2003, 2005, 2007, 2009) and was teammates with Captain Immelman in 2005 and 2007. An eight-time PGA TOUR winner, Weir is 13-9-2 all-time at the Presidents Cup and one of five International Team members with 10 or more match wins in competition.

In 2007, the Presidents Cup was staged in Canada for the first time, and Weir put on a show for his Canadian fans with a 3-1-1 record that was capped by a thrilling 1-up victory over Tiger Woods in Singles. Of his eight PGA TOUR titles, the breakthrough moment came with his remarkable playoff win at the 2003 Masters – one of the three victories he collected that season.



CHRISTIAAN BEZUIDENHOUT

South Africa



HEIGHT: 6-1 WEIGHT: 195

BIRTHDATE: May 18, 1994

BIRTHPLACE: Delmas, South Africa **RESIDENCE:** Johannesburg, South Africa

TURNED PROFESSIONAL: 2015

BEST PGA TOUR CAREER FINISH: 2-2022 John Deere Classic.

INTERNATIONAL VICTORIES (5): 2016 Sun Fish River Challenge. 2019 Estrella Damm N.A. Andalucía Masters hosted by the Sergio Garcia Foundation. 2020 Dimension Data Pro-Am, Alfred Dunhill Championship, South African Open.

OTHER VICTORIES (2): 2015 The Kings Cup - Big Easy Tour, Glendower GC - Big Easy Tour.

2021-22 TOURNAMENT SUMM	AKY				
			Total	Total F	edExCu
Tournament	Position	Scores	Score	Par	Points
Butterfield Bermuda Champ	T57	71-68-70-74	283	-1	5
World Wide Tech Champ	T15	69-68-67-67	271	-13	49
Houston Open	CUT	71-73	144	+4	0
Sony Open in Hawaii	T17	65-69-65-67	266	-14	49
The American Express	T40	66-72-68-72	278	-10	12
Farmers Insurance Open	T46	69-69-72-73	283	-5	8
AT&T Pebble Beach	T14	71-70-66-69	276	-11	56
The Genesis Invitational	CUT	74-73	147	+5	0
The Honda Classic	T25	69-71-75-66	281	+1	32
Arnold Palmer Invt'l	T20	73-74-69-75	291	+3	45
Valspar Championship	T62	70-69-73-70	282	-2	4 5
Dell Tech Match Play	T60	64-69-50	0	-30	5
Masters Tournament	T44	73-71-77-76	297	+9	13
Zurich Classic of New Orl	T32	67-68-65-73	273	-15	4
AT&T Byron Nelson	T12	67-70-64-67	268	-20	60
PGA Championship	CUT	73-73	146	+6	0
Charles Schwab Challenge	T15	68-68-69-72	277	-3	50
Travelers Championship	CUT	69-75	144	+4	0
John Deere Classic	T2	69-65-66-66	266	-18	245
Genesis Scottish Open	T16	73-70-70-66	279	-1	46
The Open Championship	T68	73-71-68-74	286	-2	3
Wyndham Championship	T47	66-70-68-70	274	-6	8

			Total	Total FedExCup	
Tournament	Position	Scores	Score	Par	Points
FedEx St. Jude Champ	T64	69-66-76-70	281	+1	16
BMW Championship	T12	67-73-67-69	276	-8	242

PGA TOUR Regular Season

FedexCup Points (Rank): 957 (51)
Official Money (Rank): \$2,233,289 (60)

PRESIDENTS CUP SUMM	ARY			
Years	Overall	Four-Ball	Foursomes	Singles
First Appearance				
PRESIDENTS CUP MATO	CHES			
First Annearance				

70 / 2022 Presidents Cup Media Guide PRESIDENTSCUP.COM



COREY CONNERS

Canada



HEIGHT: 6-0 **WEIGHT:** 190

BIRTHDATE: January 06, 1992

BIRTHPLACE: Listowel, Ontario, Canada **RESIDENCE:** Listowel, Ontario, Canada **TURNED PROFESSIONAL: 2015**

PGA TOUR VICTORIES (1): 2019 Valero Texas Open.

PRESIDENTS CUP SUMMARY				
Years	Overall	Four-Ball	Foursomes	Singles
First Appearance				
PRESIDENTS CUP MATCHES				
First Appearance				

			Total	Total F	edExCup
Tournament	Position	Scores	Score	Par	Points
Sanderson Farms Champ.	T17	67-69-66-70	272	-16	43
Shriners Children's Open	T40	66-70-70-68	274	-10	14
The RSM Classic	T22	62-71-72-67	272	-10	38
QBE Shootout	T5	57-67-64	188	-28	0
Sony Open in Hawaii	11	64-67-69-64	264	-16	70
The American Express	CUT	75-66-72	213	-3	0
Farmers Insurance Open	CUT	75-68	143	-1	0
WM Phoenix Open	T38	72-66-69-72	279	-5	16
The Genesis Invitational	CUT	72-71	143	+1	0
Arnold Palmer Invt'l	T11	72-73-69-74	288	Е	71
THE PLAYERS Championship	T26	70-69-75-70	284	-4	33
Dell Tech Match Play	3	7-61-60-50	0	-118	200
Valero Texas Open	T35	70-71-75-67	283	-5	18
Masters Tournament	T6	70-73-72-70	285	-3	105
RBC Heritage	T12	66-72-68-69	275	-9	53
Wells Fargo Championship	T21	69-71-70-70	280	Е	40
PGA Championship	CUT	76-73	149	+9	0
the Memorial Tournament	T13	69-73-74-69	285	-3	59
RBC Canadian Open	6	71-69-66-62	268	-12	100
U.S. Open	CUT	71-73	144	+4	0
Genesis Scottish Open	T61	70-73-71-73	287	+7	4
The Open Championship	T28	71-71-71-67	280	-8	30
Wyndham Championship	T21	70-69-66-66	271	-9	38

			Total	Total FedExCup	
Tournament	Position	Scores	Score	Par	Points
FedEx St. Jude Champ	T28	67-71-67-68	273	-7	118
BMW Championship	T5	68-67-70-69	274	-10	400
TOUR Championship	26	74-66-71-67	278	-2	0

PGA TOUR Regular Season FedexCup Points (Rank): Official Money (Rank): -3 (26) \$3,876,590 (24)

2022-23 TOURNAMENT SUM	MARY				
			Total	Total F	edExCup
Tournament	Position	Scores	Score	Par	Points
Fortinet Championship	CUT	70-74	144	Е	0



CAM DAVIS

Australia



HEIGHT: 6-4 **WEIGHT:** 181

BIRTHDATE: February 21, 1995

BIRTHPLACE: Sydney, New South Wales, Australia **RESIDENCE:** Seattle, Washington

TURNED PROFESSIONAL: 2016

PGA TOUR VICTORIES (1): 2021 Rocket Mortgage Classic.

KORN FERRY TOUR VICTORIES (1): 2018 Nashville Golf Open.

INTERNATIONAL VICTORIES (1): 2017 Emirates Australian Open [Aus].

Tournament Position Scores Score Par Points Sanderson Farms Champ. CUT 72-74 146 +2 0 Shriners Children's Open T27 67-68-71-66 272 -12 27 THE CJ CUP @ SUMMIT T64 68-69-74-69 280 -8 3 Houston Open CUT 70-73 143 +3 0 The RSM Classic CUT 73-70 143 +1 0 Sentry T of C T10 69-68-66-66 269 -23 72 Sony Open in Hawaii T27 66-66-66-70 268 -12 26 Farmers Insurance Open T56 68-72-71-73 284 -4 5 WM Phoenix Open CUT 75-69 144 +2 0 The Genesis Invitational T48 71-71-70-69 281 -3 9 Arnold Palmer Invt'l CUT 75-76 151 +7 0 THE PLAYERS Championship CUT <	2021-22 TOURNAMENT SUMMA	RY				
Sanderson Farms Champ. CUT 72-74 146 +2 0 Shriners Children's Open T27 67-68-71-66 272 -12 27 THE CJ CUP @ SUMMIT T64 68-69-74-69 280 -8 3 Houston Open CUT 70-73 143 +3 0 The RSM Classic CUT 73-70 143 +1 0 Sentry T of C T10 69-68-66-66 269 -23 72 Sony Open in Hawaii T27 66-66-66-60 269 -23 72 Sony Open in Hawaii T27 66-66-66-70 268 -12 26 WM Phoenix Open CUT 75-69 144 +2 0 The Genesis Invitational T48 71-71-70-69 281 -3 9 Arnold Palmer Invt'l CUT 75-76 151 +7 0 THE PLAYERS Championship CUT 71-76 147 +3 0 Masters Tournament 46 75-73				Total	Total	FedExCup
Shriners Children's Open T27 67-68-71-66 272 -12 27 THE CJ CUP @ SUMMIT T64 68-69-74-69 280 -8 3 Houston Open CUT 70-73 143 +3 0 The RSM Classic CUT 73-70 143 +1 0 Sentry T of C T10 69-68-66-66 269 -23 72 Sony Open in Hawaii T27 66-66-66-70 268 -12 26 Farmers Insurance Open T56 68-72-71-73 284 -4 5 WM Phoenix Open CUT 75-69 144 +2 0 The Genesis Invitational T48 71-77-069 281 -3 9 Arnold Palmer Invt'l CUT 75-76 151 +7 0 THE PLAYERS Championship CUT 71-76 147 +3 0 Masters Tournament 46 75-73-79-73 300 +12 11 RBC Heritage T3 69-73-67-	Tournament	Position	Scores	Score	Par	Points
THE CJ CUP @ SUMMIT T64 68-69-74-69 280 -8 3 Houston Open CUT 70-73 143 +3 0 The RSM Classic CUT 73-70 143 +1 0 Sentry T of C T10 69-68-66-66 269 -23 72 Sony Open in Hawaii T27 66-66-66-70 268 -12 26 Farmers Insurance Open T56 68-72-71-73 284 -4 5 WM Phoenix Open CUT 75-69 144 +2 0 The Genesis Invitational T48 71-71-70-69 281 -3 9 Arnold Palmer Invt'l CUT 75-76 151 +7 0 THE PLAYERS Championship CUT 71-76 147 +3 0 Masters Tournament 46 75-73-79-73 300 +12 11 RBC Heritage T3 69-73-67-63 272 -12 112 Wells Fargo Championship CUT 67-75<	Sanderson Farms Champ.	CUT	72-74	146	+2	0
Houston Open	Shriners Children's Open	T27	67-68-71-66	272	-12	27
The RSM Classic CUT 73-70 143 +1 0 Sentry T of C T10 69-68-66-66 269 -23 72 Sony Open in Hawaii T27 66-66-66-70 268 -12 26 Farmers Insurance Open T56 68-72-71-73 284 -4 5 WM Phoenix Open CUT 75-69 144 +2 0 The Genesis Invitational T48 71-71-70-69 281 -3 9 Arnold Palmer Invt'l CUT 75-76 151 +7 0 THE PLAYERS Championship CUT 71-76 147 +3 0 Masters Tournament 46 75-73-79-73 300 +12 11 RBC Heritage T3 69-73-67-63 272 -12 112 Wells Fargo Championship CUT 67-75 142 +2 0 PGA Championship T48 72-72-72-70 286 +6 9 Charles Schwab Challenge T7 <t< td=""><td>THE CJ CUP @ SUMMIT</td><td>T64</td><td>68-69-74-69</td><td>280</td><td>-8</td><td>3</td></t<>	THE CJ CUP @ SUMMIT	T64	68-69-74-69	280	-8	3
Sentry T of C T10 69-68-66-66 269 -23 72 Sony Open in Hawaii T27 66-66-66-70 268 -12 26 Farmers Insurance Open T56 68-72-71-73 284 -4 5 WM Phoenix Open CUT 75-69 144 +2 0 The Genesis Invitational T48 71-77-76-9 281 -3 9 Arnold Palmer Invt'I CUT 75-76 151 +7 0 THE PLAYERS Championship CUT 71-76 147 +3 0 Masters Tournament 46 75-73-79-73 300 +12 11 RBC Heritage T3 69-73-67-63 272 -12 112 Wells Fargo Championship CUT 67-75-61 142 +2 0 PGA Championship T48 72-72-72-70 286 +6 9 Charles Schwab Challenge T7 66-68-69-72 275 -5 80 the Memorial Tournament T5	Houston Open	CUT	70-73	143	+3	0
Sony Open in Hawaii T27 66-66-66-70 268 -12 26 Farmers Insurance Open T56 68-72-71-73 284 -4 5 WM Phoenix Open CUT 75-69 144 +2 0 The Genesis Invitational T48 71-77-069 281 -3 9 Arnold Palmer Invt'l CUT 75-76 151 +7 0 THE PLAYERS Championship CUT 71-76 147 +3 0 Masters Tournament 46 75-73-79-73 300 +12 11 RBC Heritage T3 69-73-67-63 272 -12 112 Wells Fargo Championship CUT 67-75 142 +2 0 PGA Championship T48 72-72-72-70 286 +6 9 Charles Schwab Challenge T7 66-68-69-72 275 -5 80 the Memorial Tournament T53 71-75-78-70 294 +6 6 Travelers Championship <td< td=""><td>The RSM Classic</td><td>CUT</td><td>73-70</td><td>143</td><td>+1</td><td>0</td></td<>	The RSM Classic	CUT	73-70	143	+1	0
Farmers Insurance Open T56 68-72-71-73 284 -4 5 WM Phoenix Open CUT 75-69 144 +2 0 The Genesis Invitational T48 71-71-70-69 281 -3 9 Arnold Palmer Invt'l CUT 75-76 151 +7 0 THE PLAYERS Championship CUT 71-76 147 +3 0 Masters Tournament 46 75-73-79-73 300 +12 11 RBC Heritage T3 69-73-67-63 272 -12 112 Wells Fargo Championship CUT 67-75 142 +2 0 PGA Championship T48 72-72-72-70 286 +6 9 Charles Schwab Challenge T7 66-68-69-72 275 -5 80 the Memorial Tournament T53 71-75-78-70 294 +6 6 Travelers Championship T56 65-66-73-74 278 -2 5 John Deere Classic	Sentry T of C	T10	69-68-66-66	269	-23	72
WM Phoenix Open CUT 75-69 144 +2 0 The Genesis Invitational T48 71-71-70-69 281 -3 9 Arnold Palmer Invt'l CUT 75-76 151 +7 0 THE PLAYERS Championship CUT 71-76 147 +3 0 Masters Tournament 46 75-73-79-73 300 +12 11 RBC Heritage T3 69-73-67-63 272 -12 112 Wells Fargo Championship CUT 67-75 142 +2 0 PGA Championship T48 72-72-72-70 286 +6 9 Charles Schwab Challenge T7 66-68-69-72 275 -5 80 the Memorial Tournament T53 71-75-78-70 294 +6 6 Travelers Championship T56 65-66-73-74 278 -2 5 John Deere Classic T8 68-68-65-68 269 -15 82 Barracuda Championship <td< td=""><td>Sony Open in Hawaii</td><td>T27</td><td>66-66-66-70</td><td>268</td><td>-12</td><td>26</td></td<>	Sony Open in Hawaii	T27	66-66-66-70	268	-12	26
The Genesis Invitational T48 71-71-70-69 281 -3 9 Arnold Palmer Invt'l CUT 75-76 151 +7 0 THE PLAYERS Championship CUT 71-76 147 +3 0 Masters Tournament 46 75-73-79-73 300 +12 11 RBC Heritage T3 69-73-67-63 272 -12 112 Wells Fargo Championship CUT 67-75 142 +2 0 PGA Championship T48 72-72-72-70 286 +6 9 Charles Schwab Challenge T7 66-68-69-72 275 -5 80 the Memorial Tournament T53 71-75-78-70 294 +6 6 Travelers Championship T56 65-66-73-74 278 -2 5 John Deere Classic T8 68-68-65-68 269 -15 82 Barracuda Championship 6 70-69-67-70 34 -8 60 3M Open T16	Farmers Insurance Open	T56	68-72-71-73	284	-4	5
Arnold Palmer Invt'l CUT 75-76 151 +7 0 THE PLAYERS Championship CUT 71-76 147 +3 0 Masters Tournament 46 75-73-79-73 300 +12 11 RBC Heritage T3 69-73-67-63 272 -12 112 Wells Fargo Championship CUT 67-75 142 +2 0 PGA Championship T48 72-72-72-70 286 +6 9 Charles Schwab Challenge T7 66-68-69-72 275 -5 80 the Memorial Tournament T53 71-75-78-70 294 +6 6 Travelers Championship T56 65-66-73-74 278 -2 5 John Deere Classic T8 68-68-65-68 269 -15 82 Barracuda Championship 6 70-69-67-70 34 -8 60 3M Open T16 70-68-70-69 277 -7 46	WM Phoenix Open	CUT	75-69	144	+2	0
THE PLAYERS Championship CUT 71-76 147 +3 0 Masters Tournament 46 75-73-79-73 300 +12 11 RBC Heritage T3 69-73-67-63 272 -12 112 Wells Fargo Championship CUT 67-75 142 +2 0 PGA Championship T48 72-72-72-70 286 +6 9 Charles Schwab Challenge T7 66-68-69-72 275 -5 80 the Memorial Tournament T53 71-75-78-70 294 +6 6 Travelers Championship T56 65-66-73-74 278 -2 5 John Deere Classic T8 68-68-65-68 269 -15 82 Barracuda Championship 6 70-69-67-70 34 -8 60 3M Open T16 70-68-70-69 277 -7 46	The Genesis Invitational	T48	71-71-70-69	281	-3	9
Masters Tournament 46 75-73-79-73 300 +12 11 RBC Heritage T3 69-73-67-63 272 -12 112 Wells Fargo Championship CUT 67-75 142 +2 0 PGA Championship T48 72-72-72-70 286 +6 9 Charles Schwab Challenge T7 66-68-69-72 275 -5 80 the Memorial Tournament T53 71-75-78-70 294 +6 6 Travelers Championship T56 65-66-73-74 278 -2 5 John Deere Classic T8 68-68-65-68 269 -15 82 Barracuda Championship 6 70-69-67-70 34 -8 60 3M Open T16 70-68-70-69 277 -7 46	Arnold Palmer Invt'l	CUT	75-76	151	+7	0
RBC Heritage T3 69-73-67-63 272 -12 112 Wells Fargo Championship CUT 67-75 142 +2 0 PGA Championship T48 72-72-72-70 286 +6 9 Charles Schwab Challenge T7 66-68-69-72 275 -5 80 the Memorial Tournament T53 71-75-78-70 294 +6 6 Travelers Championship T56 65-66-73-74 278 -2 5 John Deere Classic T8 68-68-65-68 269 -15 82 Barracuda Championship 6 70-69-67-70 34 -8 60 3M Open T16 70-68-70-69 277 -7 46	THE PLAYERS Championship	CUT	71-76	147	+3	0
Wells Fargo Championship CUT 67-75 142 +2 0 PGA Championship T48 72-72-72-70 286 +6 9 Charles Schwab Challenge T7 66-68-69-72 275 -5 80 the Memorial Tournament T53 71-75-78-70 294 +6 6 Travelers Championship T56 65-66-73-74 278 -2 5 John Deere Classic T8 68-68-65-68 269 -15 82 Barracuda Championship 6 70-69-67-70 34 -8 60 3M Open T16 70-68-70-69 277 -7 46	Masters Tournament	46	75-73-79-73	300	+12	11
PGA Championship T48 72-72-72-70 286 +6 9 Charles Schwab Challenge T7 66-68-69-72 275 -5 80 the Memorial Tournament T53 71-75-78-70 294 +6 6 Travelers Championship T56 65-66-73-74 278 -2 5 John Deere Classic T8 68-68-65-68 269 -15 82 Barracuda Championship 6 70-69-67-70 34 -8 60 3M Open T16 70-68-70-69 277 -7 46	RBC Heritage	Т3	69-73-67-63	272	-12	112
Charles Schwab Challenge T7 66-68-69-72 275 -5 80 the Memorial Tournament T53 71-75-78-70 294 +6 6 Travelers Championship T56 65-66-73-74 278 -2 5 John Deere Classic T8 68-68-65-68 269 -15 82 Barracuda Championship 6 70-69-67-70 34 -8 60 3M Open T16 70-68-70-69 277 -7 46	Wells Fargo Championship	CUT	67-75	142	+2	0
the Memorial Tournament T53 71-75-78-70 294 +6 6 Travelers Championship T56 65-66-73-74 278 -2 5 John Deere Classic T8 68-68-65-68 269 -15 82 Barracuda Championship 6 70-69-67-70 34 -8 60 3M Open T16 70-68-70-69 277 -7 46	PGA Championship	T48	72-72-72-70	286	+6	9
Travelers Championship T56 65-66-73-74 278 -2 5 John Deere Classic T8 68-68-65-68 269 -15 82 Barracuda Championship 6 70-69-67-70 34 -8 60 3M Open T16 70-68-70-69 277 -7 46	Charles Schwab Challenge	T7	66-68-69-72	275	-5	80
John Deere Classic T8 68-68-65-68 269 -15 82 Barracuda Championship 6 70-69-67-70 34 -8 60 3M Open T16 70-68-70-69 277 -7 46	the Memorial Tournament	T53	71-75-78-70	294	+6	
Barracuda Championship 6 70-69-67-70 34 -8 60 3M Open T16 70-68-70-69 277 -7 46	Travelers Championship	T56	65-66-73-74	278	-2	5
3M Open T16 70-68-70-69 277 -7 46	John Deere Classic	Т8	68-68-65-68	269	-15	82
	Barracuda Championship	6	70-69-67-70	34		60
Rocket Mortgage T14 68-73-65-67 273 -15 55	3M Open	T16	70-68-70-69	277	-7	46
	Rocket Mortgage	T14	68-73-65-67	273	-15	55

			Total	Total F	edExCup
Tournament	Position	Scores	Score	Par	Points
FedEx St. Jude Champ	T13	67-71-67-66	271	-9	212
BMW Championship	T35	69-67-75-71	282	-2	68

PGA TOUR Regular Season FedexCup Points (Rank): Official Money (Rank): 895 (56) \$1,989,011 (66)

2022-23 TOURNAMENT SUMI	MARY				
			Total	Total F	edExCup
Tournament	Position	Scores	Score	Par	Points
Fortinet Championship	CUT	74-70	144	Е	0

Years	Overall	Four-Ball	Foursomes	Singles
First Appearance				
PRESIDENTS CUP MATCHES	S			

72 / 2022 Presidents Cup Media Guide PRESIDENTS CUP. COM



SUNGJAE IM

South Korea



HEIGHT: 6-0 WEIGHT: 200

BIRTHDATE: March 30, 1998 BIRTHPLACE: Cheongju, South Korea RESIDENCE: Jeju, South Korea TURNED PROFESSIONAL: 2015

PGA TOUR VICTORIES (2): 2020 The Honda Classic. 2022 Shriners Children's Open.

 ${\bf KORN}$ FERRY TOUR VICTORIES (2): 2018 WinCo Foods Portland Open, The Bahamas Great Exuma.

INTERNATIONAL VICTORIES (1): 2019 Genesis Championship.

2021-22 TOURNAMENT SUMMA	RY				
			Total	Total I	FedExCup
Tournament	Position	Scores	Score	Par	Points
Sanderson Farms Champ.	T31	67-69-70-69	275	-13	24
Shriners Children's Open	1	63-65-70-62	260	-24	500
THE CJ CUP @ SUMMIT	T9	68-69-67-64	268	-20	70
Houston Open	T19	68-70-73-67	278	-2	41
Sentry T of C	T8	67-67-65-69	268	-24	82
Sony Open in Hawaii	CUT	71-67	138	-2	0
The American Express	T11	69-67-70-66	272	-16	67
Farmers Insurance Open	T6	70-66-68-71	275	-13	86
The Genesis Invitational	T33	71-66-75-67	279	-5	23
The Honda Classic	CUT	74-70	144	+4	0
Arnold Palmer Invt'l	T20	68-77-70-76	291	+3	45
THE PLAYERS Championship	T55	72-72-70-76	290	+2	6
Dell Tech Match Play	T35	58-53-64	0	-38	13
Masters Tournament	T8	67-74-71-75	287	-1	91
RBC Heritage	T21	70-70-67-69	276	-8	39
Zurich Classic of New Orl	T14	65-69-64-70	268	-20	27
Charles Schwab Challenge	T15	70-70-67-70	277	-3	50
the Memorial Tournament	T10	70-70-75-69	284	-4	73
U.S. Open	CUT	72-72	144	+4	0
Genesis Scottish Open	CUT	75-72	147	+7	0
The Open Championship	T81	71-73-74-74	292	+4	2
3M Open	T2	65-70-67-68	270	-14	245
Wyndham Championship	T2	63-69-65-68	265	-15	245

			Total	Total F	FedExCup
Tournament	Position	Scores	Score	Par	Points
FedEx St. Jude Champ	12	70-68-63-69	270	-10	260
BMW Championship	T15	70-69-67-71	277	-7	208
TOUR Championship	T2	67-65-66-66	264	-16	0

PGA TOUR Regular Season		
FedexCup Points (Rank):	-20 (2)	
Official Money (Rank):	\$5,567,974 (13)	

PRESIDENTS CUP S	UMMARY			
Years	Overall	Four-Ball	Foursomes	Singles
2019	3-1-1	2-0-0	0-1-1	1-0-0
PRESIDENTS CUP	MATCHES (3-1-1)			
2019: (3-1-1)				
Four-ball: Im/Hadwi	n (INT) def. Schauffele/ (Cantlay, 1-up		
Foursomes: Im/Smi	th halved with Woodland	/Fowler		

Four-ball: Im/Ancer (INT) def. Schauffele/Cantlay, 3 and 2

Singles: Im (INT) def. Woodland, 4 and 3

Foursomes: Schauffele/Cantlay (U.S.) def. Smith/Im, 2 and 1



TOM KIM

South Korea



HEIGHT: 6-0 **WEIGHT:** 220

BIRTHDATE: June 21, 2002 **BIRTHPLACE:** Seoul, South Korea **RESIDENCE:** Dallas, Texas

TURNED PROFESSIONAL: 2018

PGA TOUR VICTORIES (1): 2022 Wyndham Championship.

INTERNATIONAL VICTORIES (6): 2019 Panasonic Open India, Raya Pakistan Open, Ciputra Golfpreneur Tournament, PGM ADT Championship. 2020 KPGA Gunsan CC Open. 2022 The Singapore International.

2021-22 TOURNAMENT SUMMARY						
			Total	Total I	FedExCup	
Tournament	Position	Scores	Score	Par	Points	
THE CJ CUP @ SUMMIT	T49	68-73-68-66	275	-13	0	
AT&T Byron Nelson	T17	70-67-66-67	270	-18	0	
PGA Championship	CUT	78-76	154	+14	0	
U.S. Open	23	72-68-73-70	283	+3	0	
Genesis Scottish Open	3	68-71-69-67	275	-5	0	
The Open Championship	T47	69-71-72-71	283	-5	0	
3M Open	T26	73-68-67-71	279	-5	0	
Rocket Mortgage	7	69-72-66-63	270	-18	0	
Wyndham Championship	1	67-64-68-61	260	-20	0	

			Total	Total F	edExCup
Tournament	Position	Scores	Score	Par	Points
FedEx St. Jude Champ	T13	66-70-66-69	271	-9	212
BMW Championship	T54	71-71-74-70	286	+2	23

PGA TOUR Regular Season FedexCup Points (Rank): Official Money (Rank): 1,154 (35) \$2,824,580 (45)

PRESIDENTS CUP SUMMA Years	Overall	Four-Ball	Foursomes	Singles
First Appearance				
PRESIDENTS CUP MATCH	ES			
First Appearance				

74 / 2022 Presidents Cup Media Guide PRESIDENTS CUP. COM



K.H. LEE

South Korea



HEIGHT: 5-9 **WEIGHT:** 176

BIRTHDATE: August 24, 1991 BIRTHPLACE: Seoul, South Korea RESIDENCE: Goyang City, Korea TURNED PROFESSIONAL: 2010

PGA TOUR VICTORIES (2): 2021 AT&T Byron Nelson. 2022 AT&T Byron Nelson.

INTERNATIONAL VICTORIES (4): 2012 Nagashima Shigeo Invitational Sega Sammy Cup [Jpn]. 2015 Honma Tourworld Cup [Jpn], Kolon Korea Open [OneAsia]. 2016 Kolon Korea Open [OneAsia].

2021-22 TOURNAMENT SUMMA	RY				
			Total	Total I	edExCup
Tournament	Position	Scores	Score	Par	Points
Sanderson Farms Champ.	CUT	72-70	142	-2	0
Shriners Children's Open	T14	68-64-71-66	269	-15	51
THE CJ CUP @ SUMMIT	T25	67-72-66-66	271	-17	31
ZOZO CHAMPIONSHIP	T18	70-69-72-67	278	-2	43
QBE Shootout	T11	62-68-65	195	-21	0
Sentry T of C	T33	72-71-69-67	279	-13	22
Sony Open in Hawaii	T48	69-66-69-68	272	-8	8
The American Express	T63	64-71-71-76	282	-6	4
WM Phoenix Open	T38	65-70-74-70	279	-5	16
The Genesis Invitational	T26	72-67-67-72	278	-6	33
The Honda Classic	T48	70-72-69-73	284	+4	8
Arnold Palmer Invt'l	T42	70-76-72-77	295	+7	11
THE PLAYERS Championship	T55	70-73-76-71	290	+2	6
Valero Texas Open	CUT	75-77	152	+8	0
Masters Tournament	CUT	74-75	149	+5	0
RBC Heritage	CUT	72-74	146	+4	
Wells Fargo Championship	T25	66-73-70-72	281	+1	31
AT&T Byron Nelson	1	64-68-67-63	262	-26	500
PGA Championship	T41	69-73-71-72	285	+5	13
Charles Schwab Challenge	CUT	70-72	142	+2	0
the Memorial Tournament	T53	67-70-75-82	294	+6	6
U.S. Open	T37	71-72-73-71	287	+7	18
Travelers Championship	T19	68-64-66-73	271	-9	42
Genesis Scottish Open	CUT	72-73	145	+5	0
The Open Championship	CUT	69-77	146	+2	0
Wyndham Championship	T61	67-71-66-72	276	-4	4

			Total	Total I	FedExCup
Tournament	Position	Scores	Score	Par	Points
FedEx St. Jude Champ	T20	64-69-69-70	272	-8	153
BMW Championship	T5	68-70-71-65	274	-10	400
TOUR Championship	27	68-72-69-70	279	-1	0

PGA TOUR Regular Season
FedexCup Points (Rank): -1 (27)
Official Money (Rank): \$3,347,180 (30)

Years	Overall	Four-Ball	Foursomes	Singles
First Appearance				
PRESIDENTS CUP MATO	CHES			

PRESIDENTSCUP.COM 2022 Presidents Cup Media Guide / **75**



HIDEKI MATSUYAMA (MAH-TSU-YAH-MAH)

Japan



HEIGHT: 5-11 **WEIGHT:** 198

BIRTHDATE: February 25, 1992 BIRTHPLACE: Ehime, Japan RESIDENCE: Sendai, Japan TURNED PROFESSIONAL: 2013

PGA TOUR VICTORIES (8): 2014 the Memorial Tournament. 2016 Waste Management Phoenix. 2017 Waste Management Phoenix, WGC-Bridgestone Invit'l, WGC-HSBC Champions. 2021 Masters Tournament (2021). 2022 Sony Open in Hawaii, ZOZO CHAMPIONSHIP.

INTERNATIONAL VICTORIES (8): 2011 Mitsui Sumitomo Visa Taiheiyo [Jpn]. 2013 Tsuruya Open [Jpn], Diamond Cup Golf [Jpn], Fujisankei Classic [Jpn], Casio World Open [Jpn]. 2014 Dunlop Phoenix [Jpn]. 2016 Japan Open Golf Championship [Jpn], Taiheiyo Masters [Jpn].

OTHER VICTORIES (1): 2016 Hero World Challenge.

2021-22 TOURNAMENT SUMMAR	Y				
			Total	Total F	edExCup
Tournament	Position	Scores	Score	Par	Points
Fortinet Championship	T6	69-69-71-66	275	-13	86
Shriners Children's Open	T67	65-72-71-72	280	-4	3
THE CJ CUP @ SUMMIT	T59	66-70-74-68	278	-10	4
ZOZO CHAMPIONSHIP	1	64-68-68-65	265	-15	500
Sentry T of C	T13	69-65-68-69	271	-21	58
Sony Open in Hawaii	1	66-65-63-63	257	-23	500
Farmers Insurance Open	T30	72-67-73-68	280	-8	25
WM Phoenix Open	T8	68-68-66-69	271	-13	82
The Genesis Invitational	T39	72-70-68-70	280	-4	14
Arnold Palmer Invt'l	T20	73-72-76-70	291	+3	45
Valero Texas Open	W/D	74	74	+2	0
Masters Tournament	T14	72-69-77-72	290	+2	55
AT&T Byron Nelson	T3	67-66-69-62	264	-24	162
PGA Championship	T60	72-72-73	289	+9	4
U.S. Open	4	70-70-72-65	277	-3	150
Genesis Scottish Open	CUT	73-74	147	+7	0
The Open Championship	T68	71-72-76-67	286	-2	3
3M Open	W/D	77	77	+6	0

			Total	Total F	edExCup
Tournament	Position	Scores	Score	Par	Points
BMW Championship	T35	70-67-71-74	282	-2	68
TOUR Championship	T11	70-66-63-70	269	-11	0

PGA TOUR Regular Season

FedexCup Points (Rank): -13 (11)
Official Money (Rank): \$5,776,298 (12)

2022-23 TOURNAMENT S	UMMARY				
			Total	Total I	FedExCup
Tournament	Position	Scores	Score	Par	Points
Fortinet Championship	T25	69-72-75-65	281	-7	28
PGA TOUR Regular Season	<u> </u>				
FedexCup Points (Rank):	28 (25)				
Official Money (Rank):	\$55,273 (25)				

PRESIDENTS CUP SUMMARY							
Years	Overall	Four-Ball	Foursomes	Singles			
2013, 2015, 2017, 2019	6-7-4	3-2-2	1-4-1	2-1-1			
PRESIDENTS CUP MATCHES (6-7-4)							
2019 (2-1-1)							

2013, 2013, 2017, 2019	0-7-4	J-Z-Z	1-4-1	Z-1-1
PRESIDENTS CUP MATCHES	S (6-7-4)			
2019 (2-1-1)	,			
Four-ball: Matsuyama/Pan (IN	NT) def. Simpso	n/Reed. 1-up		
Foursomes: Thomas/Woods				
Four-ball: Matsuyama/Pan (II)				
Singles: Matsuyama halved w	rith Finau			
2017 (1-2-1)				
Foursomes: Thomas/Fowler			na, 6 and 4	
Four-ball: Spieth/Reed halved			1.0	
Four-ball: Berger/Thomas (U.			d 2	
Singles: Matsuyama (Int.) def	. Thomas, 3 and	d 1		
2015 (2-1-1)	(IIC) def Ceet	t/Matauusanaa O	and 0	
Foursomes: Watson/Holmes			anu z	
Foursomes: Haas/Kuchar hal Four-ball: Matsuyama/Bae (Ir				
Singles: Matsuyama (Int.) def		NIIK, O aliu 3		
2013 (1-3-1)	. Hollines, rup			
Four-ball: Haas/Simpson halv	ed with Scott/N	Matsuvama (Int.)		
Foursomes: Scott/Matsuyam			ind 1	
Four-ball: Woods/Kuchar (U.S				
Foursomes: Haas/Stricker (U			d 3	
Singles: Mahan (U.S.) def. Ma				

76 / 2022 Presidents Cup Media Guide PRESIDENTSCUP.COM



SEBASTIÁN MUÑOZ

Colombia

HEIGHT: 6-0 **WEIGHT:** 185

BIRTHDATE: January 04, 1993 BIRTHPLACE: Bogota, Colombia **RESIDENCE:** Bogota, Colombia **TURNED PROFESSIONAL: 2015**

PGA TOUR VICTORIES (1): 2020 Sanderson Farms Championship. KORN FERRY TOUR VICTORIES (1): 2016 Colombia Championship.

INTERNATIONAL VICTORIES (2): 2015 Abierto CC de Medellin [Colombia/DevSeries], Abierto de Bucaramanga [Colombia/DevSeries].

2021-22 TOURNAMENT SUMMARY					
			Total	Total F	edExCup
Tournament	Position	Scores	Score	Par	Points
Fortinet Championship	CUT	76-80	156	+12	0
Sanderson Farms Champ.	CUT	71-72	143	-1	0
Shriners Children's Open	CUT	75-70	145	+3	0
THE CJ CUP @ SUMMIT	T49	69-67-71-68	275	-13	8
ZOZO CHAMPIONSHIP	T4	70-66-68-70	274	-6	115
Houston Open	CUT	73-70	143	+3	0
The RSM Classic	3	60-70-69-65	264	-18	190
The American Express	CUT	75-72-73	220	+4	0
Farmers Insurance Open	T39	74-65-70-73	282	-6	14
WM Phoenix Open	T23	70-67-70-68	275	-9	37
The Genesis Invitational	T21	70-66-69-72	277	-7	44
Arnold Palmer Invt'l	T26	72-74-71-75	292	+4	34
THE PLAYERS Championship	T33	70-73-65-77	285	-3	21
Dell Tech Match Play	T26	64-68-67	0	-14	31
Mexico Open at Vidanta	T29	66-69-71-70	276	-8	27
AT&T Byron Nelson	T3	60-69-66-69	264	-24	162
PGA Championship	T55	74-70-69-75	288	+8	6
Charles Schwab Challenge	T48	70-70-70-73	283	+3	8
RBC Canadian Open	T25	69-70-65-71	275	-5	34
U.S. Open	T14	74-69-69-70	282	+2	55
Genesis Scottish Open	CUT	73-71	144	+4	0
The Open Championship	T62	73-71-71-70	285	-3	4
Wyndham Championship	CUT	67-73	140	Е	0

			Total	Total F	edExCup
Tournament	Position	Scores	Score	Par	Points
FedEx St. Jude Champ	T46	68-68-71-69	276	-4	38
BMW Championship	T35	70-74-69-69	282	-2	68

PGA TOUR Regular Season FedexCup Points (Rank): Official Money (Rank): 901 (55) \$2,545,121 (52)

PRESIDENTS CUP SUMMA	RY			
Years	Overall	Four-Ball	Foursomes	Singles
First Appearance				
PRESIDENTS CUP MATCH	IES			
First Appearance				

PRESIDENTSCUP.COM 2022 Presidents Cup Media Guide / 77



SI WOO KIM

South Korea



HEIGHT: 5-11 **WEIGHT:** 182

BIRTHDATE: June 28, 1995 BIRTHPLACE: Seoul, South Korea **RESIDENCE:** Dallas, Texas **TURNED PROFESSIONAL: 2012**

PGA TOUR VICTORIES (3): 2016 Wyndham Championship. 2017 THE PLAYERS Championship. 2021 The American Express.

KORN FERRY TOUR VICTORIES (1): 2015 Stonebrae Classic.

2021-22 TOURNAMENT SUMMA	RV				
2021 22 TOOKKAMERT SOMMA	\		Total	Total	FedExCup
Tournament	Position	Scores	Score	Par	Points
Fortinet Championship	T11	68-70-68-70	276	-12	61
Sanderson Farms Champ.	T8	66-71-66-66	269	-19	80
Shriners Children's Open	CUT	70-72	142	Е	0
THE CJ CUP @ SUMMIT	76	71-69-71-77	288	E E	2
ZOZO CHAMPIONSHIP	T18	69-70-71-68	278	-2	43
Sentry T of C	T23	71-65-69-70	275	-17	38
Sony Open in Hawaii	T55	68-66-69-70	273	-7	5
The American Express	T11	68-68-69-67	272	-16	67
Farmers Insurance Open	T11	71-64-70-71	276	-12	61
WM Phoenix Open	T26	70-68-71-67	276	-8	29
The Genesis Invitational	73	69-69-74-75	287	+3	3
Arnold Palmer Invt'l	T26	69-76-73-74	292	+4	34
THE PLAYERS Championship	W/D	76	76	+4	0
Dell Tech Match Play	T18	68-68-45	0	-32	47
Valero Texas Open	T13	69-72-68-71	280	-8	55
Masters Tournament	T39	76-70-73-76	295	+7	17
RBC Heritage	T42	69-70-71-69	279	-5	11
Wells Fargo Championship	T37	67-72-70-75	284	+4	17
AT&T Byron Nelson	CUT	72-69	141	-3	0
PGA Championship	T60	71-72-76-70	289	+9	4
the Memorial Tournament	T13	72-71-71-71	285	-3	59
U.S. Open	CUT	76-69	145	+5	0
Travelers Championship	CUT	72-67	139	-1	0
Genesis Scottish Open	CUT	74-73	147	+7	0
The Open Championship	T15	69-69-67-73	278	-10	56
Rocket Mortgage	T14	67-68-68-70	273	-15	55
Wyndham Championship	W/D	69-68-72	209	-1	0

			Total	Total I	FedExCup
Tournament	Position	Scores	Score	Par	Points
FedEx St. Jude Champ	T42	62-73-72-68	275	-5	50
BMW Championship	67	78-70-68-78	294	+10	14

PGA TOUR Regular Season FedexCup Points (Rank): 815 (58) Official Money (Rank): \$2,234,151 (59)

PRESIDENTS CUP S	UMMARY			
Years	Overall	Four-Ball	Foursomes	Singles
2017	1-2-0	1-0-0	0-1-0	0-1-0

PRESIDENTS CUP MATCHES (1-2-0)

2017 (1-2-0)

Foursomes Reed/Spieth (U.S.) def. Grillo/Kim, 5 and 4 Four-Ball: Lahiri/Kim (INT) def. Chappell/Hoffman, 1-up Singles: Berger (U.S.) def. Kim, 2 and 1

78 / 2022 Presidents Cup Media Guide PRESIDENTS CUP. COM



TAYLOR PENDRITH

Canada



HEIGHT: 6-2 **WEIGHT:** 200

BIRTHDATE: May 30, 1991

BIRTHPLACE: Richmond Hill, Ontario, Canada RESIDENCE: Palm Beach Gardens, Florida

TURNED PROFESSIONAL: 2014

BEST PGA TOUR CAREER FINISH: 2-2022 Rocket Mortgage Classic.

			Total	Total F	edExCup
Tournament	Position	Scores	Score	Par	Points
Fortinet Championship	T36	71-68-71-71	281	-7	17
Sanderson Farms Champ.	T39	71-66-71-69	277	-11	14
Shriners Children's Open	T47	65-70-73-68	276	-8	8
Butterfield Bermuda Champ	T5	70-61-65-76	272	-12	105
World Wide Tech Champ	CUT	76-68	144	+2	0
Houston Open	CUT	75-74	149	+9	0
The RSM Classic	T26	68-69-69-67	273	-9	32
Sony Open in Hawaii	CUT	71-70	141	+1	0
The American Express	CUT	71-72-67	210	-6	0
Farmers Insurance Open	T16	67-71-68-71	277	-11	50
AT&T Pebble Beach	T49	70-69-69-74	282	-5	6
The Genesis Invitational	CUT	73-72	145	+3	0
The Honda Classic	T25	69-69-74-69	281	+1	32
Arnold Palmer Invt'l	T42	71-72-74-78	295	+7	11
THE PLAYERS Championship	T13	68-71-74-69	282	-6	57
Barbasol Championship	T13	71-68-67-66	272	-16	30
Barracuda Championship	T11	69-69-68-67	28	-11	36
Rocket Mortgage	T2	64-65-66-72	267	-21	208
Wyndham Championship	T13	71-67-65-67	270	-10	52

			Total	Total F	edExCup
Tournament	Position	Scores	Score	Par	Points
FedEx St. Jude Champ	68	66-70-74-73	283	+3	13
BMW Championship	Т8	71-68-67-69	275	-9	310

PGA TOUR Regular Season FedexCup Points (Rank): Official Money (Rank): 987 (47) \$2,330,840 (56)

2022-23 TOURNAMENT SU	MMARY				
			Total	Total I	FedExCup
Tournament	Position	Scores	Score	Par	Points
Fortinet Championship	T67	71-70-71-77	289	+1	3
PGA TOUR Regular Season					
FedexCup Points (Rank):	3 (64)				
Official Money (Rank):	\$16,720 (64)				

Years	Overall	Four-Ball	Foursomes	Singles
First Appearance				
PRESIDENTS CUP MATCHE	S			

PRESIDENTSCUP.COM 2022 Presidents Cup Media Guide / 79



MITO PEREIRA

Chile



HEIGHT: 6-0 **WEIGHT:**

BIRTHDATE: March 31, 1995 BIRTHPLACE: Santiago, Chile RESIDENCE: Jupiter, Florida TURNED PROFESSIONAL: 2015

BEST PGA TOUR CAREER FINISH: 3-2022 PGA Championship, Fortinet Championship.

KORN FERRY TOUR VICTORIES (3): 2020 CC de Bogota Championship, BMW Charity Pro-Am, REX Hospital Open.

OTHER VICTORIES (3): 2015 Abierto de Marina Golf Rapel [Chile], Abierto del Club de Polo [Chile]. 2016 Abierto de Cachagua [Chile].

2021-22 TOURNAMENT SUMMA	RY				
			Total	Total F	edExCup
Tournament	Position	Scores	Score	Par	Points
Fortinet Championship	3	67-67-70-68	272	-16	190
Sanderson Farms Champ.	T31	71-67-70-67	275	-13	24
Shriners Children's Open	T40	66-71-68-69	274	-10	14
Butterfield Bermuda Champ	T30	73-68-65-72	278	-6	25
World Wide Tech Champ	CUT	70-78	148	+6	0
Houston Open	T29	69-72-70-69	280	Ε	25
The RSM Classic	T29	67-70-67-70	274	-8	24
Farmers Insurance Open	T25	69-69-70-71	279	-9	32
AT&T Pebble Beach	CUT	70-71-73	214	-1	0
WM Phoenix Open	CUT	70-71	141	-1	0
The Genesis Invitational	T15	70-68-68-70	276	-8	54
The Honda Classic	T30	68-71-72-71	282	+2	20
THE PLAYERS Championship	CUT	72-77	149	+5	0
Valspar Championship	T27	69-70-68-70	277	-7	28
Valero Texas Open	T13	71-70-69-70	280	-8	55
RBC Heritage	T26	66-71-69-71	277	-7	28
Zurich Classic of New Orl	W/D	67	67	-5	0
AT&T Byron Nelson	T17	64-69-70-67	270	-18	44
PGA Championship	T3	68-64-69-75	276	-4	180
Charles Schwab Challenge	T7	70-66-68-71	275	-5	80
the Memorial Tournament	T13	73-72-70-70	285	-3	59
U.S. Open	CUT	70-74	144	+4	0
Travelers Championship	CUT	73-66	139	-1	0
Genesis Scottish Open	CUT	66-81	147	+7	0
The Open Championship	CUT	75-74	149	+5	0

			Total	Total F	edExCup
Tournament	Position	Scores	Score	Par	Points
FedEx St. Jude Champ	T42	67-71-68-69	275	-5	50
BMW Championship	T54	74-73-70-69	286	+2	23

PGA TOUR Regular Season
FedexCup Points (Rank): 962 (50)
Official Money (Rank): \$2,797,925 (46)

PRESIDENTS CUP SUMMARY				
Years	Overall	Four-Ball	Foursomes	Singles
First Appearance				
PRESIDENTS CUP MATCHES				
First Appearance				

80 / 2022 Presidents Cup Media Guide PRESIDENTS CUP. COM



ADAM SCOTT

Australia



HEIGHT: 6-0 **WEIGHT:** 180

BIRTHDATE: July 16, 1980 BIRTHPLACE: Adelaide, Australia **RESIDENCE:** Crans sur Sierre, Switzerland

TURNED PROFESSIONAL: 2000

PGA TOUR VICTORIES (14): 2003 Deutsche Bank Champ. 2004 THE PLAYERS Championship, Booz Allen Classic. 2006 THE TOUR Championship. 2007 Shell Houston Open. 2008 EDS Byron Nelson Champ. 2010 Valero Texas Open. 2011 WGC-Bridgestone Invit'l. 2013 Masters Tournament, The Barclays. 2014 Crowne Plaza Invitational. 2016 The Honda Classic, WGC-Cadillac Championship. 2020 The Genesis Invitational.

INTERNATIONAL VICTORIES (14): 2001 Alfred Dunhill PGA Championship [SAf]. 2002 Qatar Masters [Eur], Gleneagles Scottish PGA Championship [Eur]. 2003 Scandic Carlsberg Scandinavian Masters [Eur]. 2005 Singapore Open [Asia], Johnnie Walker Classic [Eur]. 2006 Singapore Open [Asia]. 2008 Commercialbank Qatar Masters [Eur]. 2009 Australian Open [Aus]. 2010 Barclays Singapore Open [Asia]. 2012 Talisker Masters [Aus]. 2013 Australian PGA Championship [Aus], Talisker Masters [Aus]. 2019 Australian PGA Championship.

OTHER VICTORIES (3): 2005 Nissan Open [unofficial, 36 holes]. 2013 PGA Grand Slam of Golf, ISPS Handa World Cup [with Jason Day].

2021-22 TOURNAMENT SUMMA	RY				
			Total	Total I	FedExCup
Tournament	Position	Scores	Score	Par	Points
Shriners Children's Open	T35	70-67-67-69	273	-11	19
THE CJ CUP @ SUMMIT	T5	68-63-67-69	267	-21	96
Houston Open	T54	68-73-71-73	285	+5	5
The RSM Classic	T37	67-71-70-67	275	-7	18
WM Phoenix Open	T38	68-70-69-72	279	-5	16
The Genesis Invitational	T4	68-65-71-66	270	-14	127
Arnold Palmer Invt'l	T26	68-76-74-74	292	+4	34
THE PLAYERS Championship	CUT	78-70	148	+4	0
Dell Tech Match Play	T9	66-69-60-68	0	-21	68
Masters Tournament	T48	74-74-80-74	302	+14	10
AT&T Byron Nelson	T32	67-69-71-65	272	-16	21
PGA Championship	CUT	77-70	147	+7	0
the Memorial Tournament	T67	70-76-73-80	299	+11	3
U.S. Open	T14	69-73-72-68	282	+2	55
The Open Championship	T15	72-65-70-71	278	-10	56
Rocket Mortgage	T37	69-66-78-65	278	-10	16
Wyndham Championship	T76	68-70-74-68	280	Е	2

			Total	Total F	edExCup
Tournament	Position	Scores	Score	Par	Points
FedEx St. Jude Champ	T5	66-67-70-66	269	-11	348
BMW Championship	T5	65-69-69-71	274	-10	400
TOUR Championship	25	68-70-68-70	276	-4	0

PGA TOUR Regular Season


FedexCup Points (Rank): -4 (25) Official Money (Rank): \$2,913,198 (40)

PRESIDENTS CUP SUMMARY				
Years	Overall	Four-Ball	Foursomes	Singles
2003, 2005, 2007, 2009,				
2011, 2013, 2015, 2017, 2019	16-22-6	4-9-4	7-9-2	5-4-0

rears	Overali	Four-Ball	Foursomes	Singles
2003, 2005, 2007, 2009,				
2011, 2013, 2015, 2017, 2019	16-22-6	4-9-4	7-9-2	5-4-0
PRESIDENTS CUP MATCHES	S (16-22-6)			
2019 (2-2-1)				
Four-ball: Scott/An (INT) def.	DeChambeau/F	inau, 2 and 1		
Foursomes: Oosthuizen/Scott	t (INT) def. Johi	nson/Kuchar, 3	and 2	
Four-ball: Scott/An halved wit				
Foursomes: Johnson/Woodla	ind (U.S.) def. O	osthuizen/Scott	t, 2 and 1	
Singles: Schauffele (U.S.) def.	. Scott, 2 and 1			
2017 (1-3-0)				
Foursomes: Kuchar/Johnson				
Four-ball: Johnson/Koepka (U				
Foursomes: Johnson/Kuchar		t/Hadwin, 4 and	13	
Singles: Scott (Int.) def. Koep	ka, 3 and 2			
2015 (1-2-2)				
Foursomes: Watson/Holmes			and 2	
Four-ball: Mickelson/Z. Johns				
Foursomes: Watson/Homes h				
Four-ball: Mickelson/Z. Johns		cott/Lahiri, 3 aı	nd 2	
Singles: Scott (Int.) def. Fowle	er, 6 and 5			
2013 (2-2-1)				
Four-ball: Haas/Simpson halv				
Foursomes: Scott/Matsuyama			and 1	
Four-ball: Woods/Kuchar (U.S				
Foursomes: Haas/Stricker (U.		1atsuyama, 4 ar	nd 3	
Singles: Scott (Int.) def. Haas	, 2 and 1			
2011 (2-3-0)				
Foursomes: Choi/Scott (Int.)				
Four-ball: Mickelson/Furyk (U				
Foursomes: Johnson/Woods(
Four-ball: Furyk/Watney (U.S.)		1-up		
Singles: Scott (Int.) def. Micke	elson, 2 and 1			
2009 (1-4-0)				
Foursomes: Scott/Els (Int.) de				
Four-ball: Mickelson/Leonard	(U.S.) def. Goo:	sen/Scott, 3 and	12	
Foursomes: Leonard/Furyk (L	J.S.) def. Els/Sc	ott, 4 and 2		
Four-ball: Kim/Furyk (U.S.) de		t, 2-up		
Singles: Cink (U.S.) def. Scott	, 4 and 3			
2007 (1-3-1)		/O :1 O 1 O		
Foursomes: Mahan/Stricker (
Four-ball: Stricker/Verplank (U				
Four ball: Spott / Coopen balls				
Four-ball: Scott/Goosen halve		III/AUSUII		
Singles: Scott (Int.) def. Z. Jo	ririson, z and 1			
2005 (3-1-1)	+ \ - - \ \\ \\ - - \ \	0	2	
Foursomes: Scott/Goosen (In			3	
Four-ball: Scott/Goosen (Int.)				
Four ball: Coopen/Scott (Int.)			5 and 4	
Four-ball: Goosen/Scott (Int.) Singles: Furyk (U.S.) def. Scot		iustili Leolidiu, :	J dIIU 4	
Singles. Furyk (0.5.) del. 5001	ıı, ə dilü Z			

2003 (3-2-0) Foursomes Els/Scott (Int.) def. Leonard/Furyk, 1-up
Four-ball: Furyk/Haas (U.S.) def. Appleby/Scott, 6 and 5
Foursomes: Els/Scott (Int.) def. DiMarco/Mickelson, 1-up
Four-ball: Scott/Choi (Int.) def. Perry/Kelly, 5 and 4
Singles: Howell (U.S.) def. Scott, 5 and 4

PRESIDENTSCUP.COM 2022 Presidents Cup Media Guide / 81



82 / 2022 Presidents Cup Media Guide PRESIDENTS CUP.COM

Quail Hollow Club - Hole-by-Hole

No. 1

A par 5 for member play, this opener plays as a long par 4 for championships. A left to right tee shot is guarded by two bunkers down the left side of the fairway. The green is narrow, undulating and protected by three large bunkers.

No. 2

A hard dogleg left with a left to right camber in the fairway makes this one of the most difficult fairways to hit on the course. The second shot plays uphill to a green that slopes off dramatically to right side into a closely mown area 6-8 feet below the putting surface. The green slopes severely from back to front making putts from above the hole very slick.

No. 3

The number one handicap hole on the course and it is a wellearned position. This long, straight par 4 is protected off of the tee with a deep bunker down the right side of the fairway. A raised two tier green guarded by three bunkers is very difficult to get close to hole locations with a long iron.

No. 4

This par-3 is framed beautifully by a group of tall pines, with a large undulating green fronted by three bunkers. Shots that fly long will end up below the green surface resulting in a difficult up and down.

No. 5

The fifth hole plays down and back up a shallow valley to a green that sits on a hillside behind the sixth tee. This slight dogleg right requires a well-placed tee shot to find a fairway protected by bunkers on either side. On their approach, players will face a narrow green that is well-quarded by a front right bunker.

No. 6

This is the longest par 3 on the course and plays downhill. A false front in the front center of the green rejects quality shots and makes for difficult pitches. The green is severely sloped from back to front and players do not want to go long of this green complex.

No. 7

This is the shortest par 5 on the course and presents players with a wonderful opportunity for scoring. It is a tight driving hole and tee shots must navigate bunkers on the left, plus a creek that runs down the entire right side. The sloped green is tucked behind water and is surrounded by bunkers, making this hole the epitome of a risk reward par 5.

No. 8

This short par 4 gives players options off the tee. Two bunkers down the left side of the fairway starting at 250 yards from the tee cause trouble for the longer players attempting to drive the green. The shallow green has 5 distinct sections requiring a precise second shot to get the ball close to the hole.

No. 9

This demanding hole favors a left-to-right tee shot. The fairway is narrow with trees guarding both sides. The severely sloping green features a large ridge separating the green into front and back sections. Hole locations on the back tier are some of the most difficult on the course. The false front can push second shots some 10 yards short of the green.

No. 10

This long par 3 is guarded by the most severe false front on the course. Shots not reaching the putting surface can move down the fairway 20 yards short of the green. The front right of the green also features a closely mown area that can leave a player 5 feet below the surface. The green is dramatically pitched from back to front and has one low point on the right side that collects shots and moves them off into the closely mown area.

No. 11

The shortest par 4 on the course presents players with two options. The layup area is protected by water down the left and a deep bunker also down the left. A precise second shot is required to this long narrow green. If players choose to go for the green off the tee, a right to left slope in the fairway assists balls with the correct shape to get on to the putting surface. The green is protected with water on the left, two bunkers and a closely mown area to the front right of the green. Any shot missing the green to the left will likely run all the way into the water.

No. 12

This par 5 is open off the tee but favors a right to left flight down the left side. The second shot plays uphill and the fairway is protected with a bunker down the left side in the layup zone. The green is pitched back to front and has a spine bisecting the front section making a front left and a front right sections. The front of the green features a large bunker in the center and closely mown areas to the right and front left.

No. 13

This demanding tee shot favors a left to right ball flight and the fairway is guarded with 1 bunker down the right side and a steep hill leading to water down the left. The second shot plays downhill to a large peninsula green with a bunker on the ride side and water on the left and long.

No. 14

This treacherous par 3 plays slightly down hill and features water in front and down the entire left side of the green. The bail out area to the right is closely mown and leaves an uphill pitch shot to a green sloping away from the player running towards the water. The green has a central ridge splitting the green into front and back sections. The rear section pitches towards the back of the green forcing a precise tee shot to hold the putting surface.

Quail Hollow Club - Hole-by-Hole

No. 15

This par 4 is one of the most difficult on the course. The tee shot plays downhill and has a bunker on the right side. A creek runs down the left side of the fairway all the way to the green. The second shot plays slightly uphill and the green is guarded by two right bunkers and the creek on the left. The green features a false front and a central ridge dividing the green into two sections.

No. 16

The longest par 5 on the course favors a right to left tee shot. The fairway has a large left bunker off the tee and another large bunker 50 yards short of the green. The closely mown area on the front right of the green is one of the most severe and challenging on the course. The back half of the green runs away from the approach and makes rear hole locations very tricky.

No. 17

This dogleg left par 4 has two deep bunkers in the landing area down the left side of the fairway. The second plays uphill to a raised green with two bunkers guarding the left side. The green complex features a false front and a central ridge. The back half of the greens slopes away from the approach shot.

No. 18

This long par 4 favors a right to left tee shot. The fairway is protected with a large bunker on the right side and tall pine trees down the left. The second shot plays to a green with a front left bunker and a large right bunker. The green complex is pitched from back to front and has very subtle features.

84 / 2022 Presidents Cup Media Guide PRESIDENTSCUP.COM

Quail Hollow Club Course Map





FUTURE SITES

2024	The Royal Montreal Golf Club, Montreal, Quebec, Canada
2026	Medinah Country Club, Chicago, Illinois
2028	TBA, Melbourne, Victoria, Australia
2030	Rellerive Country Club St. Louis Missouri