
The TOUR BOOK 1986

Official Media Guide of the PGA TOUR



PGA TOUR, STADIUM GOLF, BIRDIE, TOURNAMENT PLAYERS CHAMPIONSHIP, TOURNAMENT PLAYERS CLUB, TPC, WEE LINKS and WORLD SERIES OF GOLF are trademarks of the PGA TOUR.

PGA TOUR

Deane R. Beman, Commissioner Sawgrass Ponte Vedra, Fla. 32082 Telephone: 904-285-3700

Copyright 1985 by the PGA TOUR, Inc. All rights reserved. No portion of this book may be reproduced — electronically, mechanically or by any other means, including photocopying — without the written permission of the PGA TOUR.



PGA TOUR BOOK 1986

- 1986 TOURNAMENT SCHEDULE
- CURRENT PLAYER BIOGRAPHIES
- 1985 TOURNAMENT RESULTS

TABLE OF CONTENTS

Tournament Policy Board
Commissioner Deane R. Beman 5
PGA TOUR Administrators 6
Tournament Administrators
Tournament Staff 8
Communications Department
Brief History of the PGA TOUR
All-Exempt TOUR Priority Rankings
Vantage Cup/Nabisco Challenge
Tournament Players Clubs
Diversified Products Fitness Center
Centinela Hospital Medical Center
Vantage Scoreboards
Nissan World Money List
PGA TOUR Licensee's
1986 PGA TOUR Tournament Schedule
Pronunciation Guide
Biographies of Tournament Players
Other Prominent Members of the TOUR171
1985 Qualifying Tournament Graduates
Summary of Qualifying Tournaments
1985 PGA TOUR Tournament Summaries196
PGA TOUR Facts and Figures
1985 PGA TOUR Tournament Summary
1985 Tournament Players Series Tournament Summary251
1985 Official Money List252
Career Money Leaders255
1985 Official Statistics/Epson256
Year-By-Year Statistical Leaders
1985 Statistical Highs/Lows
1980-85 Cumulative Statistics261
1985 Toughest Holes on the PGA TOUR262
1985 PGA TOUR Facts and Figures

All-Time PGA TOUR Records
Number of \$100,000 Winners in a Single Year270
\$200,000 + Gains in One Season
Players Earning \$200,000 in One Year
Past Leading Money Winners272
Growth of TOUR Purses
All-Time TOUR Winners
Most TOUR Wins Year-By-Year
Million Dollar Winners274
Individual Playoff Records
Past Winners of PGA TOUR Events284
Past Winners, TPC292
Past Winners, NEC World Series of Golf293
Past Winners, Masters Tournament294
Past Winners, United States Open Championship295
Past Winners, The British Open Championship297
Past Winners, PGA Championship299
Past Winners, World Cup
History, Ryder Cup Matches302
1985 Ryder Cup Results
Vardon Trophy Winners304
PGA Player of the Year Winners
PGA Hall of Fame305
World Golf Hall of Fame
Winners of Major U.S. Amateur Events306
1985 National Long Driving Championship306
Prize Money Distribution Charts307
PGA TOUR Media/Photography Regulations309
Frequently Used Telephone Numbers



E.M. (Del) deWindt Lyndhurst, Ohio Independent Director Chairman



Robert E. Kirby Pittsburgh, PA Independent Director



Card Walker Burbank, CA Independent Directo



Roger Maltbie San Jose, CA Player Director Secretary

THE TOURNAMENT POLICY BOARD

The Tournament Policy Board establishes goals and policies for the operation of the PGA TOUR. The 10-member Board is composed of the following:

Four Player Directors, elected by the PGA TOUR membership. A Player Director also serves as Vice President of the PGA of America.

Three Independent Directors, representing the public interest. One serves as Chairman of the Board.

Three PGA Directors, who are national officers of the PGA of America.

A Players Advisory Council consults with the Policy Board.

The Policy Board appoints the Commissioner as chief executive and administrative officer of the PGA TOUR. The Tournament Staff, serving under the Commissioner, conducts tournament play.



Jim Colbert Las Vegas, NV Player Director Treasurer



John Mahaffey Houston, TX Player Director



Gary McCord Escondido, CA Player Director



Mickey Powell Lebanon, IN PGA Director Vice Chairman



James Ray Carpenter Hattiesburg, MS PGA Director



Pat Rielly Pasadena, CA PGA Director

ABOUT THE COMMISSIONER

Deane R. Beman

Born: April 22, 1938 Birthplace: Washington, DC Family: Wife, Judy; five children

Entering his 13th year as Commissioner of the PGA TOUR, Deane R. Beman has overseen the most explosive period of growth in the TOUR's history, since succeeding Joseph C. Dey, Jr., on March 1, 1974.

During the Beman administration, the "business side" of the PGA TOUR has shown dramatic growth and now includes many heretofore uncharted paths, each designed to help encourage continued prosperity and to ensure the future of the game.

PGA TOUR Investments, Inc., though still in its relative infancy after just four years, has already

grown to include 12 "Stadium Golf" facilities nationally. In addition to providing state-ofthe-art tournament golf arenas, Tournament Players Clubs have been instrumental in the growth of PGA TOUR assets, which have climbed from \$730,000 to more than \$32 million during the Beman era.

PGA TOUR Properties, the joint marketing venture of the TOUR and PGA of America, continues to make steady progress in its quest to open new opportunities in golf for commercial sponsors and the TOUR's members. This year's introduction of the enormous Vantage Cup/Nabisco Challenge promotion is the latest example of marketing's efforts.

PGA TOUR Productions, introduced last year, is the TOUR's first-ever in-house TV/audio-visual production entity, the creative possibilities of which are nearly limitless. The long-range goals of Productions include the ability to produce the TOUR's non-network, live golf telecasts, though a prudent step-at-a-time approach is being followed in the startup years.

Other important innovations introduced during the Beman administration include a professional Agronomy department, the Official Statistics program, electronic Vantage

Scoreboards, and the Diversified Products physical conditioning facility.

Competitively, the Beman era has witnessed the birth of the Senior PGA TOUR which has increased playing opportunities for professional golfers from 45 events to more than 80. Prize money has increased from \$8.2 million in 1974 to over \$30 million this year.

The Player Retirement Plan, inaugurated in 1983, has already contributed \$3 million toward the future benefit of active Plan participants, and larger contributions are expected in future years.

Charity, easily the TOUR's leading money winner during the Beman era, continues to benefit at a yearly record pace. Contributions by American Golf Sponsors to charitable organizations rose to another unprecedented total of \$11.3 million in 1985 and will be substantially supplemented this year by \$2 million in the new Nabisco Challenge Program.


During his active years as a player, Beman established an enviable slate of accomplishments, compiling one of the great amateur records of all time. He won United States Amateur titles in 1960 and 1963 and the British Amateur championship in 1959. As an amateur, Beman was a member of four Walker Cup teams, four World Amateur Cup teams and three U.S. Americas Cup squads.

At the age of 29, in 1967, he left a prosperous insurance brokerage firm in Bethesda, MD, to join the PGA TOUR as a full-time player. During his six-year professional career, he won the 1969 Texas Open, 1970 Greater Milwaukee Open, 1972 Quad Cities Open

and 1973 Shrine-Robinson Classic.



PGA TOUR ADMINISTRATORS



TIMOTHY G. SMITH Deputy Commissioner and Chief Operating Officer

After completing assignments in the United States Justice Department and the White House, Tim Smith joined the PGA TOUR as General Counsel and Director of Business Affairs in 1981.

Tim, a 1975 graduate of the University of Virginia's law school, was recently appointed to the new position of Deputy Commissioner and Chief Operating Officer of PGA TOUR, Inc., a position from which he will assist TOUR Commissioner Deane Beman in overall management of the TOUR, including its various new business projects and subsidiaries.



Dale Antram
Director of Headquarters
Administration
Senior PGA TOUR



Mike Crosthwaite Director of Sponsor/ Player Relations



Steve Rankin Assistant to the Commissioner

TOURNAMENT ADMINISTRATORS

JACK TUTHILL

Tournament Director

Lillian, AL



Jack Tuthill has been a prominent part of professional golf since he joined the PGA TOUR staff in 1960. He was named Tournament Director in 1964 and directs, supervises and administers co-sponsored events on the PGA TOUR.

Jack was graduated from Cortland State College and has a master's degree from Ithaca State College, both in his native State of New York.

He received one of the game's highest honors in 1980 as the Golf Writers Association of America named him the recipient of its distinguished Richardson Award for outstanding service to the game of golf.



David EgerDir. of Tourn. Admin.
Ponte Vedra Beach, FL



Billy Buchanan Agronomist Atlantic Beach, FL

THE TOURNAMENT STAFF



Wade Cagle Tournament Supervisor Marietta, GA



Mike Shea Tournament Supervisor Ponte Vedra Bch, FL



Bob Dickson Tournament Official Ponte Vedra Bch, FL



Arvin Ginn Tournament Official Clinton, MS



Frank Kavanaugh Tournament Official West Palm Bch, FL



Dennis Leger Assistant Agronomist Jacksonville, FL



Vaughn Moise Tournament Official Missouri City, TX



Mark Russell Tournament Official Orlando, FL



Jack Stirling Tournament Official Wheat Ridge, CO



Glenn Tait Tournament Official LaMesa, CA



Carlton White Tournament Official Howell, NJ



Cheryl Freedman Membership Assistant St. Augustine, FL

COMMUNICATIONS DEPARTMENT



Tom Place Director of Information



Terry Hanson Director of Communications and Broadcasting



Ruffin Beckwith Dir. of Admin., PGA TOUR Productions



Ric Clarson Media Official



Dave Lancer Media Official



Denise Taylor Media Relations Coordinator



Holly Lile



Janie Montgomery



Wanda Allen

ALL EXEMPT TOUR PRIORITY RANKINGS

Each PGA TOUR player has earned a rung on the priority ranking system that will be used in selecting tournament fields. The complete ranking system, in order of priority, is as follows:

I. SPECIAL EXEMPTIONS

Winners of PGA Championship or U.S. Open prior to 1970 or in the last 10 calendar years. Ray Floyd Doug Ford Ed Furgol Jerry Barber Dave Stockton Hal Sutton Lee Trevino Ken Venturi Hale Irwin Jack Nicklaus Tommy Bolt Julius Boros Jack Burke Don January Gene Littler Andy North Arnold Palmer Al Geiberger David Graham John Mahaffey Dave Marr Billy Casper Jim Ferrier Gary Player Bob Rosburg Lanny Wadkins Tom Watson Hubert Green Orville Moody Dow Finsterwald Larry Nelson Sam Snead Fuzzy Zoeller Jack Fleck Jav Hebert Bobby Nichols

Winners of the TOURNAMENT PLAYERS CHAMPIONSHIP in the last 10 calendar years, beginning in 1976.

Mark Hayes

Fred Couples

Calvin Peete

3. Winners of the WORLD SERIES OF GOLF in the last 10 calendar years.

Gil Morgan

Roger Maltbie Nick Price Bill Rogers

Craig Stadler

Denis Watson

4. Winners of The Masters in the last 10 calendar years.

Ben Crenshaw

Bernhard Langer

The leader in PGA TOUR official earnings in each of the last five calendar years.
 Tom Kite Curtis Strange

6. Winners of PGA TOUR co-sponsored or approved events (except Team events) within the last two calendar years, or during the current year. (Note: Former tournament winners who previously were exempt from performance review under previous Tournament Regulations will be exempt for open events as follows: Winners of tournaments since 1983 and thereafter are exempt for two years following the end of the calendar year in which they won the events.)

George Archer Andy Bean Ronnie Black Woody Blackburn Phil Blackmar George Burns Bob Eastwood

David Edwards Danny Edwards Nick Faldo Dan Forsman Bill Glasson Ken Green Scott Hoch Peter Jacobsen Gary Koch Bill Kratzert Wayne Levi Bruce Lietzke Mark McCumber Greg Norman Mark O'Meara Corey Pavin Tom Purtzer Jack Renner Scott Simpson Tim Simpson Joey Sindelar Jim Thorpe Scott Verplank (AM)

- Members of the last-named U.S. Ryder Cup team.
- 8. Leaders in official PGA TOUR career earnings, as follows:
 - a. Players among the Top 50 in career earnings as of the end of the preceding calendar year may elect to use a one-time, one-year exemption for the next year, provided such player has not previously used (under previous versions of these regulations) one or more years of career money list exemption.

Lou Graham

- b. Players among the Top 25 in career earnings as of the end of the preceding calendar year may elect to use this special exemption for a second year, provided that the player has not previously used both years of this exemption and that the player remains among the Top 25 on the career money list.
- Sponsor exemptions (a maximum of eight, which may include amateurs with handicaps of two or less), on the following basis:
 - Not less than two sponsor invitees shall be PGA TOUR Regular, Life or Past Champion members not otherwise exempt.
 - Not less than two of the top 50 finishers from the last Qualifying Tournament, if not all of them can otherwise be accommodated.

(Note: PGA TOUR members may receive unlimited number of sponsor invitations. Non-TOUR members may receive maximum of five per year.)

- 10. Two foreign players designated by the Commissioner.
- The current PGA Club Professional Champion for a maximum of three open events, in addition to any sponsor selections.

Ed Dougherty

- 12. PGA Section Champion of the Section in which the tournament is played.
- Four members of the PGA Section in which the tournament is played, who qualify through Sectional qualifying competitions.

The All Exempt TOUR: (cont'd)

- Four low scorers at Open Qualifying, which shall normally be held on Monday of tournament week.
- Past champions of the particular event being contested that week, if co-sponsored by the PGA TOUR and the same tournament sponsor (except for Team events), as follows:

Winners prior to July 28, 1970 – unlimited exemptions for such events. Winners after July 28, 1970 – ten years of exemptions for such events.

II. TOP 125, PREVIOUS YEAR'S OFFICIAL MONEY LIST—If not exempt under "Special Exemptions," the top 125 finishers on the previous year's Official Money List, in order of their positions on the list.

Larry Mize
Payne Stewart
Mac O'Grady
Dan Pohl
Larry Rinker
Jodie Mudd
Mike Reid
Wayne Grady
Bob Tway
Don Pooley
Mike Smith
Willie Wood
D. A. Weibring
Ron Streck
Doug Tewell

Keith Fergus Brett Upper Clarence Rose Johnny Miller Dave Barr Tony Sills Buddy Gardner Jay Haas David Frost Ed Fiori Mark Lye Dan Halldorson Gary Hallberg Donnie Hammond

Bobby Clampett David Ogrin Morris Hatalsky Bob Murphy Robert Lohr Howard Twitty Loren Roberts Chip Beck Tze-Chung Chen Andrew Magee Isao Aoki Mike Donald Brad Fabel Russ Cochran Richard Zokol Jim Colbert Pat McGowan Frank Conner J. C. Snead Bobby Wadkins Tim Norris Jim Simons Barry Jaeckel Joe Inman

Chris Perry Kikuo Arai Jim Nelford Ken Brown Rex Caldwell Bill Sander Mark Pfeil Pat Lindsey Lennie Clements Gene Sauers Leonard Thompson Bob Gilder Brad Faxon Jay Delsing

- III. TPS LEADING MONEY WINNER—The leader of the Tournament Players Series Official Money List for the previous calendar year Jim Gallagher, Jr.
- IV. QUALIFYING TOURNAMENT—The low 50 scorers from the previous year's PGA TOUR Qualifying Tournament, in order of their finish in the tournament.

Tom Sieckmann
Tom Pernice, Jr.
Tom Byrum
Dick Mast
Peter Senior
Brian Mogg
Blaine McCallister
Davis Love III
Stu Ingraham
Jeff Grygiel

Robert Wrenn Eduardo Romero Mike Hulbert Bill Israelson Billy Pierot Gregory Ladehoff Dave Rummells David Peoples Mike West Rick Fehr eir finish in the Andy Dillard Mike McCullough Charles Bolling Kris Moe Antonio Cerda Doug Johnson Rocco Mediate Mark Brooks John McCornish Jim Dent

Mike Miles Rod Curl Jeff Lewis Rick Cramer Denny Hepler Danny Briggs Tom Gleeton John Adams Rick Dalpos Mike Nicolette Dennis Trixler
David Lundstrom
Bob Pancratz
Harry Taylor
Trevor Dodds
Mike Sullivan
Brian Claar
Adrian Stills
Mike Gove
Ernie Gonzalez

V. 126-150, PREVIOUS YEAR'S OFFICIAL MONEY LIST—If needed to fill the field, finishers from 126th through 150th on the previous year's Official Money List, in order of their positions on the list.

Tze-Ming Chen Steve Jones Peter Oosterhuis Sandy Lyle Chi Chi Rodriguez Tommy Valentine Gibby Gilbert Greg Twiggs Gary McCord Vance Heafner Kenny Knox Charles Coody Steve Bowman

VI. SPECIAL MEMBERS/MEDICAL—If granted by the Commissioner, if not otherwise eligible, and if needed to fill the field, Special Members/Medical.

Brad Bryant

- VII. PAST CHAMPION MEMBERS If not otherwise eligible and if needed to fill the field, Past Champion Members, in order of the total number of co-sponsored or approved events won, excluding Team events. If two or more players are tied, the player who is higher on the PGA TOUR Career Money List shall be eligible.
- VIII. SPECIAL TEMPORARY—If during the course of a PGA TOUR season, a non-member of the PGA TOUR wins an amount of official money (e.g., by playing in PGA TOUR events through sponsor exemptions, Open Qualifying, etc.) equal to the amount won in the preceding year by the 150th finisher on the official money winning list will be eligible for the remainder of the year.
- IX. TEAM CHAMPIONSHIP WINNERS If not otherwise eligible and if needed to fill the field, winners of cosponsored team championships, in order of the total number of team championship tournaments won. If two or more players are tied based on the number of such tournaments won, the player who is higher on the official PGA TOUR career money list shall be eligible.
- X. VETERAN MEMBERS If not otherwise eligible and if needed to fill the field, Veteran Members (players who have made a minimum of 150 cuts during their career), in order of their standing on the PGA TOUR career money list.

A BRIEF HISTORY OF THE PGA TOUR

The precise start of the PGA TOUR defies documentation. We know, for example, that professionals competed against each other from the earliest days of the game in this country. We know, too, that the first United States Open, held in 1895 at Newport, R.I., attracted a field of 10 professionals and one amateur. A second professional tournament, the Western Open, was first held in 1899. It has now observed its 80th anniversary and continues to thrive on the PGA TOUR with a youthful spirit.

However, it would be stretching history beyond reason to say the PGA TOUR started with the Western Open in 1899 because there was not a "tour" at that time. Tournaments continued to spring up across the country during the first decade of this century but they lacked continuity. American-born professionals were rapidly improving and, in 1911, John McDermott

became the first home-bred to win the U.S. Open.

In 1913 a commercially-backed "tour" by Englishmen Harry Vardon and Ted Ray helped to popularize the game in this country as the pair attracted "record" crowds everywhere they played. That September a 20-year-old "local boy," Francis Ouimet, defeated both of the visitors in a playoff for the United States Open Championship at Brookline, Mass., and his victory became a golf benchmark. Suddenly, golf became Page One news and a game for everyone.

The forerunner of today's PGA TOUR is traced to the early Twenties when, in the winter, tournaments were held on the West Coast, Texas, and Florida. Golfers played their way into the East and up to Pinehurst in the spring. Those years have been recalled by Johnny Farrell, one of the most active players of that decade and the next, as well as the 1928 U.S. Open champion: "Those tournaments gave the boys some activity in the off-season because most were busy at their clubs in the summer. The summer was when the golf associations would hold regional and national title events."

Resorts, hotels, and Chambers of Commerce realized the publicity value that professional golf brought to their facilities and more tournaments sprang up. Walter Hagen, Gene Sarazen,

and Bobby Jones became folk heroes and the Tour was taking shape.

By the Thirties the Tour was growing, and with the PGA of America providing leadership, it attracted throngs despite the financially depressed years at the beginning of the decade. One statistic from those days stands out now with economic poignancy: Paul Runyan was the leading money winner of 1934 with \$6,767. Late in the decade the name of Sam Snead started to appear in headlines with regularity. Then, as the Forties started, Ben Hogan, Byron Nelson, and a host of others gained fame.

After World War II, the Tour became more structured than ever before and continued to grow in popularity until it exploded as the Fifties were turning into the Sixties. (Elsewhere in this TOUR Book, our records such as leading money winner, growth of our purses, etc.,

reflect this growth)

About this time television began playing a dual role. Telecasts of PGA TOUR events inspired millions to try the game, and, at the same time, the TV rights fees sent purses rolling upward. The bulk of rights fees, which are distributed by the PGA TOUR to all co-sponsors, have gone back into purses, accounting for the tripling of prize money in the last decade.

It was late in 1968 when the touring professionals picked up the reins of control of the Tour. Joseph C. Dey was the first Commissioner of what was then called the Tournament Players Division. He served from early 1969 through February 28, 1974, and was succeeded by Deane R. Beman, who took office on March 1, 1974.

During the Beman administration, the value of tournament purses has escalated at an unprecedented rate, PGA TOUR assets have grown from \$730,000 in 1974 to more than \$32 million today, and total revenues have increased from \$3.9 million to nearly \$29 million in the same time span.

The competitive scope of the PGA TOUR is much broader than a decade ago, due to the introduction of the Senior PGA TOUR, the sports success story of the 1980's.

In October of 1980, the PGA TOUR moved to its present National Headquarters Building in Ponte Vedra, FL, and just three weeks later, the Tournament Players Club at Sawgrass (owned and operated by the TOUR) beckoned in the era of Stadium Golf.

The Tournament Players Club concept has since been expanded to other cities, and a burgeoning family of such facilities is already a reality.

VANTAGE CUP/NABISCO CHALLENGE EXCITING NEW PROGRAMS IN 1986

In the fall of 1985, the PGA TOUR entered into an agreement with R. J. Reynolds Tobacco Company's Vantage Cigarette brand and Nabisco Brands, Inc., both subsidiaries of R. J. Reynolds Industries, Inc., in one of the largest sports promotions of all time.

Starting with this season, Vantage will sponsor a \$2 million player point competition to be called the Vantage Cup, while Nabisco Brands will match a \$1 million contribution by the PGA TOUR in subsidizing a charity team competition called the Nabisco Challenge.

In addition, Nabisco will also sponsor a major advertising campaign to promote the program, including increased support of PGA TOUR televised events.

The Vantage Cup will award \$500,000 to the player who accumulates the most points during the year-long competition. Vantage Cup points will be awarded to players finishing in the top 25 in each PGA TOUR official money event during the year. At the conclusion of the season (Nov. 2), the top 25 cumulative point-earners will share in the \$2 million payoff.

The Nabisco Challenge will distribute \$2 million to the charities of local tournament sponsors through a season-long team competition. At a Nov. 14, 1985, Player Draft meeting in Dallas, each participating tournament selected a five-man team to represent its event. Vantage Cup points earned during the season by each player are credited to his team's account, with the team accumulating the most points earning a \$500,000 bonus for the local charity(ies) involved.

The \$2 million of the Nabisco Challenge will benefit all 41 participating tournaments while the \$2 million of the Vantage Cup will go to the top 25 players on the point list at season's end. In addition, each member of the Nabisco Challenge winning team will pocket \$5,000.

The winner of each official money TOUR event will receive 200 Vantage Cup points, second place finishers receive 195, and so on in decrements of five points through the 25th-place finisher who gets 80 points.

In addition, a bonus of 25 points is awarded for a win, 50 points for two wins, and so on in increments of 25 for each victory posted during the season, up to a maximum of 125.

"It's difficult to overstate the positive effects these programs will have on our game," said PGA TOUR Commissioner Deane R. Beman. "We're delighted that Vantage and Nabisco have joined us in establishing programs that will benefit players, sponsors, charities and golf enthusiasts alike."

VANTAGE CUP/NABISCO CHALLENGE PRIZE MONEY DISTRIBUTION

Place	Prize Money	Place	Prize Money
1st	\$500,000	14th	\$32,000
2nd	300,000	15th	29,000
3rd	200,000	16th	26,000
4th	140,000	17th	24,000
5th	120,000	18th	22,000
6th	100,000	19th	20,000
7th	80.000	20th	18,000
8th	70.000	21st	16,000
9th	60.000	22nd	14,000
10th	50,000	23rd	12,500
11th	45,000	24th	11,500
12th	40,000	25th	10,000
13th	35,000		\$1,975,000

NOTE: The remaining \$25,000 from the Vantage Cup will be divided equally (\$5,000 each) among the five members of the winning Nabisco Challenge team. The remaining \$25,000 from the Nabisco Challenge will be divided equally among all participating tournaments not finishing in the top 25.

VANTAGE CUP POINTS BREAKDOWN

(Top 25 finishers in each official money event earn Vantage Cup Points)

1st-200	14th - 135
2nd-195	15th - 130
3rd-190	16th - 125
4th - 185	17th-120
5th - 180	18th - 115
6th - 175	19th-110
7th — 170	20th - 105
8th-165	21st-100
9th - 160	22nd- 95
10th - 155	23rd- 90
11th - 150	24th - 85
12th - 145	25th - 80
13th - 140	



Bonus Points For Wins

1 win - 25 points 2 wins- 50 points 3 wins- 75 points 4 wins-100 points 5 wins-125 points

NABISCO CHALLENGE PLAYER DRAFT



(November 14, 1985; Dallas, TX)

1. GREATER GREENSBORO OPEN

- 1. Lanny Wadkins
- 2. Clarence Rose
- 3. Bobby Wadkins
- 4. John Inman
- 5. Billy Pierot

2. TOURNAMENT PLAY-**ERS CHAMPIONSHIP**

- Curtis Strange
- 2. Tony Sills
- 3. Chip Beck
- 4. Mark James 5. Q-School #6

3. AT&T PEBBLE BEACH PRO-AM

- Tom Kite
 Mike Nicolette
- 3. Bobby Clampett
- 4. Q-School #5
- 5. Eric Batten

4. SHEARSON LEHMAN BROS. ANDY WILLIAMS OPEN

- 1. Tom Watson
- 2. Lon Hinkle 3. Dan Forsham
- 4. Q-School #4
- 5. Q-School #7

- 5. DEPOSIT GUARANTY CLASSIC
 - Joey Sindelar
 - 2. Woody Blackburn
 - 3. Howard Twitty
 - 4. Mike Gove
 - 5. Kenny Knox

6. KEMPER OPEN

- Greg Norman
- Bob Eastwood 3. David Edwards
- 4. Jay Don Blake
- 5. Larry Rentz

7. TALLAHASSEE OPEN

- Fred Couples
- 2. Russ Cochran
- Rex Caldwell
- 4. Charlie Bolling
- 5. Jim Dent

8. SEIKO TUCSON MATCH PLAY

- 1. Jim Thorpe
- 2. Ronnie Black 3. Ken Green
- 4. Mark Brooks
- 5. Q-School #8

9. PHOENIX OPEN

- Fuzzy Zoeller
 Mark Lye
- 3. Robert Lohr
- 4. Q-School #3 5. Q-School #9

10. J.C. PENNEY CLASSIC

- 1. Payne Stewart
- 2. Brett Upper
- 3. Steve Pate
- 4. John Adams
- 5. Q-School #10

11. MANUFACTURERS HANOVER WESTCHESTER

Roger Maltbie Mark Wiebe

- 3. Andrew Magee
- 4. David Lundstrom
- 5. Q-School #13

12. ST. JUDE MEMPHIS CLASSIC

- 1. Larry Nelson
- 2. Dave Barr
- 3. Buddy Gardner
- 4. Bobby Cole
- 5. Q-School #11

13. HOUSTON OPEN

- Phil Blackmar
- David Frost
- Steven Elkington
- Steve Bowman
- 5. Hicks Malanson

14. LOS ANGELES OPEN

- Bernhard Langer
- 2. Johnny Miller
- 3. Nick Price
- 4. Kikuo Arai
- 5. Keith Clearwater

15. PGA CHAMPIONSHIP

- Hubert Green
- 2 Jim Gallagher, Jr.
- 3. Ed Fiori
- 4. Q-School #2
- 5. Mike McCullough

16. WESTERN OPEN

- Scott Simpson
- Keith Fergus
- 3. Brad Faxon
- Trevor Dodds
- 5. Eduardo Romero

17. NEC WORLD SERIES

- OF GOLF 1. Hale Irwin
- Isao Aoki
- 3. Chris Perry
- Philip Parkin
- 5. Dick Mast

18. HARDEE'S GOLF CLASSIC

- Gil Morgan
- Danny Edwards
- Brad Fabel
- T.M. Chen
- 5. Q-School #12

19. THE INTERNATIONAL

- Bruce Lietzke
- 2. John Cook
- 3. Jim Simons
- Lou Graham
- 5. Gibby Gilbert

20. GEORGIA-PACIFIC ATLANTA CLASSIC

- Wayne Levi
- Tim Simpson
- Mike Smith 3.
- Frank Conner
- 5. Charles Coody

21. PROVIDENT CLASSIC

- 1. Bill Kratzert
- Gary Koch 2.
- 3. Mark Hayes
- Greg Twiggs
 John McComish

22. B.C. OPEN

- Don Pooley
- Jeff Sluman
- 3. Duffy Waldorf 4. Wayne J. Smith
- 5. Jim Rutledae

23. USF&G CLASSIC

- 1. Larry Rinker
- George Burns 3. Tom Purtzer
- 4. Leonard Thompson
- 5. Jamie Howell

24. BUICK OPEN

- Lee Trevino
- David Graham
- 3. Tommy Valentine
- John Fought
- 5. Steve Melnyk

25. SEA PINES HERITAGE GOLF CLASSIC

- Mark McCumber
- Denis Watson
- 3. Dan Halldorson
- Bob Murphy
- 5. Bob Boyd

26. COLONIAL NATIONAL INVITATION

- Scott Hoch
- 2. Mike Reid
- Tim Norris
- Q-School #1
- 5. Dave Stockton

BOB HOPE CHRYSLER CLASSIC

- Wayne Grady
- Dan Pohl
- Sandy Lyle
- Robert Wrenn
- Tom Sieckmann

28. BYRON NELSON GOLF CLASSIC

- Scott Verplank
- D. A. Weibring
- Loren Roberts
- Gary McCord
- 5. Peter Senior

29. HAWAIIAN OPEN

- Jack Renner
- 2. Willie Wood
- 3. Peter Oosterhuis
- Jim Nelford
- 5. Q-School #14

30. SOUTHERN OPEN

- 1. Bob Tway 2. Larry Mize
- 3. Davis Love, Jr.
- 4. Jerry Pate
- 5. Griff Moody

31. MONY T OF C

- 1. Gary Hallberg 2 Ben Crenshaw
- 3. Bill Rogers
- 4. Phil Hancock
- 5. Jim Carter

32. WALT DISNEY WORLD/OLDSMOBILE

- CLASSIC 1. Jay Haas
- Ray Floyd
- 3. Pat McGowan

4. Nick Faldo 5. Scott Dunlap

33. GREATER MILWAUKEE OPEN

- 1. Andy North
- Jack Nicklaus
- 3. Mark Pfeil
- 4. Vance Heafner

5. Jeff Sanders

- 34. TEXAS OPEN Ron Streck
 - Peter Jacobsen
 - Mike Sullivan
 - 4. Steve Jones

5. Q-School #15 CHRYSLER TEAM

- INVITATIONAL
- 1. Donnie Hammond
- 2. Andy Bean 3. Tom Weiskopf
- T.C. Chen

5. Q-School #16 SOUTHWEST GOLF

- CLASSIC
- Bill Glasson Craig Stadler
- 3. Gene Sauers
- 4. J. C. Snead

5. Andy Dillard 37. BANK OF BOSTON

- Paul Azinger John Mahaffey
- 3. Morris Hatalsky
- Jim Hallet

5. Brendall Chamblee

- 38. PENSACOLA OPEN
 - Doug Tewell
 Calvin Peete
 - 3. David Ogrin
 - 4. Jay Delsing

5. Adrian Stills 39. CANON SDJ/HART-

- FORD OPEN
- Jodie Mudd
- 2. Mark O'Meara
- 3. Lennie Clements 4. Pat Lindsey

5. Stan Utley PANASONIC LAS

- VEGAS INVIT.
- 1. Jim Colbert 2. Corey Pavin
- 3. Ken Brown

4. Richard Zokol 5. Dave Eichelberger

- 41. THE HONDA CLASSIC
 - Mike Donald
 - Hal Sutton 3. Barry Jaeckel
 - 4 Bill Sander 5. Mark Calcavecchia



The new Tournament Players Club at Plum Creek blends into the terrain of the Colorado Rocky Mountains.

"STADIUM GOLF"...DESIGN CONCEPT OF THE FUTURE

Born in 1980 with the opening of the Tournament Players Club at Sawgrass, a bold new concept in golf course design has swept the country, as the PGA TOUR's Tournament Players Club network had grown to 12 members by late 1985, with several others in negotiation stages.

While all of the courses vary in design, and though a number of architects are being utilized, the one common thread which binds them and makes them unique from anything seen previously is the concept of "Stadium Golf," as conceived by PGA TOUR Commissioner Deane Bernan and demonstrated by the design of Pete Dye, who created the TPC at Sawgrass.

The TPC at Sawgrass was designed to be the site of the annual Tournament Players Championship and as a home course for the members of the PGA TOUR. It was also intended, however, for the course to serve as a prototype for future "Stadium Golf" facilities the TOUR might develop.

The success of the original course, because of its revolutionary design and its Stadium effects, has spawned a flurry of demand across the nation for courses which embody the elements that made the TPC at Sawgrass unique.

The most prominent feature of the courses is the attention paid to making the sites a most enjoyable experience for the galleries. Large spectator mounds and amphitheaters abound, affording fans the best possible vantage points for viewing golf tournaments.

In fact, Tournament Players Clubs are developed only in places where such courses will substantially improve tournament sites. In short, they are built with the guidance and expertise of the PGA TOUR and financed by the local real estate developers, to provide fans with the best possible atmosphere in which to enjoy tournament golf, and to offer a challenging and rewarding golf experience for members. Only in cases where local tournament sponsoring organizations whole-heartedly endorse such deals are Tournament Players Clubs practical or prudent.

Indeed the first six "offspring" of the Players Club at Sawgrass—the TPC at Plum Creek, the TPC at Eagle Trace, the TPC of Connecticut—TPC at The Woodlands, TPC at Monte Carlo, and TPC at Las Colinas—have all hosted a PGA TOUR or Senior PGA TOUR event already.

Tournament Players Clubs (cont'd.)

Not only do the Players Clubs provide for the fans' comfort and enjoyment, the courses are also designed so as to be cost-efficient in terms of maintenance for member play.

Future Tournament Players Clubs either under construction or in the planning stages as of late 1985 include the layouts at PGA West (Palm Springs, CA), at Avenel (Potomac, MD), at Prestancia (Sarasota, FL), at Star Pass (Tucson, AZ), and Scottsdale, AZ

In keeping with the already established Players Clubs, all of the new courses are destined to host a PGA TOUR cosponsored event upon completion.

While there is ultimately no definitive number of Tournament Players Clubs planned, the PGA TOUR will always judge a potential site's merits with the concerns of the fans, the developer and the local tournament sponsors in mind.

Suffice it to say, though, the concept of "Stadium Golf" and Tournament Players Clubs will have a significant impact on the golf world for years to come.

	Club	Location	Open	Tournament
	 Tournament Players Club at Sawgrass 	Ponte Vedra Bch., FL	Open	Tournament Players Championship
-	2. Tournament Players Club at Eagle Trace	Coral Springs, FL	Open	Honda Classic
1	 Tournament Players Club at Plum Creek 	Castle Rock, CO	Open	Denver Post Champions of Golf (Senior PGA TOUR)
1	Tournament Players Club of Connecticut	Cromwell, CT	Open	Canon Sammy Davis, Jr. Greater Hartford Open
	 Tournament Players Club at Prestancia 	Sarasota, FL	Open	Senior event
	Tournament Players Club at Monte Carlo	Fort Pierce, FL	Open	Treasure Coast Classic
	 Tournament Players Cou at The Woodlands 	rse The Woodlands, TX	Open	Houston Open
	Tournament Players Cou at Las Colinas	rse Irving, TX	Open	Byron Nelson Golf Classic
	Tournament Players Clul at Avenel	Potomac, MD	Summer 1986	Kemper Open
1	Tournament Players Clul at Star Pass	Tucson, AZ	Fall 1986	Seiko Tucson Match Play Championship
1	Tournament Players Clu- of Scottsdale	Scottsdale, AZ	Fall 1986	Phoenix Open
1	Tournament Players Cou at PGA West	urse La Quinta, CA	Early 1986	TBA



The gallery surrounds the 18th green at the Tournament Players Club at Eagle Trace.

DIVERSIFIED PRODUCTS FITNESS TRAINING CENTER



Last season, the PGA TOUR Marketing Department, in conjunction with Diversified Products, Centinela Hospital Medical Center and Dr. Frank Jobe of the National Athletic Health Institute introduced a program to assist PGA TOUR players in the areas of injury prevention, physical conditioning and rehabilitation.

The program proved to be not only extremely popular, but extremely beneficial and the DP Fitness Training Center has become a fixture at PGA TOUR events.

Diversified Products (DP) provides a mobile Fitness Center that includes: a training room housing a whirlpool and massage table; an exercise room housing state of the art exercise equipment and a players' lounge featuring a television, stereo, wet bar and a full line of vitamins and nutritional products.

In addition, DP provides each TOUR player with a personal physical conditioning program based on that individual's current level of physical conditioning and/or that individual's desires.

The facility is staffed by TOUR employees Paul Callaway and Gene Lane who are well versed in the areas of physical therapy, athletic training and injuries. In addition, a licensed physican will be available at most TOUR events to diagnose and treat player injuries.

The mobile Fitness Training Center is housed in a 45' trailer (expandable to 24' wide when parked) and provides the player with the opportunity to maintain his peak level of performance through

good health at absolutely no charge to the individual player.

The Fitness Training Center will travel to nearly all of the PGA TOUR's 1986 events and the unit will be powered around the circuit by an International Harvester truck. International Harvester is once again providing the TOUR with the finest trucks available in the industry.

Dr. Jobe, a noted Orthopedic Surgeon, serves as the Medical Consultant for the facility and

assists in the implementation and guidance of this important program.

One goal of the PGA TOUR is to provide its players with the best possible atmosphere in which to compete. The Diversified Products Fitness Training Center proved to be a worthy addition to the TOUR in 1985 and should continue to benefit the TOUR immeasurably in the years to come.



CENTINELA HOSPITAL MEDICAL CENTER



In 1985, the PGA TOUR named the Centinela Hospital Medical Center as the "Official Hospital of the PGA TOUR," Working in conjunction with the PGA TOUR and Diversified Products, the Centinela Hospital team is headed by the internationally recognized orthopedist, Dr. Frank Jobe.

Dr. Jobe, an expert on sports medicine and team physician for several major league teams, makes periodic visits to TOUR events for personal consultations with the players regarding their

physical problems and fitness programs.

Chosen as an "Offical Hospital of the 1984 Olympic Games," Centinela Hospital has long enjoyed a reputation as a leader in the medical field. This reputation is so well recognized that both the White House and the State Department have chosen the facility as its treatment center whenever

the President or other major dignitaries are in the Los Angeles area.

A major aspect of Centinela Hospital's reputation is its expertise in sports medicine. Centinela staff orthopedists are the team physicians for most of the Los Angeles professional teams, as well as many teams and individual athletes in all sports throughout the United States and Canada. In addition to sports medicine, Centinela Hospital is dedicated to injury prevention, performance testing, research and education.

Housing the National Athletic Health Institute at its Inglewood, California complex, Centinela Hospital stands at the forefront of treatment and research into athletic related health problems. When the PGA TOUR sought to protect the health and enhance the fitness of its players, the obvious choice was for TOUR officials to name Centinela as the "Official Hospital of the PGA TOUR."

As it did at the beginning of the 1985 season, Centinela Hospital will again provide health examinations and physical fitness testing for TOUR players, and then will develop fitness programs

for each participant.

In addition, Centinela will continue to assist in the further development of a computer program for the monitoring of the activities associated with the Diversified Products Fitness Training Center.

Centinela Hospital is expected to play an even more expanded role in 1986, with the center becoming involved in publishing several books and brochures based on results of the golf-related research already completed.

Finally, Centinela Hospital will continue to conduct research and develop data to use as a

foundation for the continued good health of the participating PGA TOUR members.

A combination of two leaders in their prospective fields, Centinela Hospital and Diversified Products should again prove to be a winning one for PGA TOUR professionals with increased fitness, improved performances, and injury prevention the end result.



VANTAGE SCOREBOARDS

Despite the many advances made for the spectator at PGA TOUR events over the years, one area was always sadly lagging behind. While new concepts such as "Stadium Golf" made the event more enjoyable for the fan, up-to-the-minute information about action on the course was difficult to obtain. However, that was before the advent of the Vantage Scoreboards.

The electronic Vantage Scoreboard systems that travel the PGA TOUR are indeed a phenomenon. Not only do they bring status reports, current scores, biographical and statistical information, special reports and messages to players and fans spread out over many acres, but they also survive a gamut of weather conditions as well as the vagaries of travel as the two systems leapfrog around the nation.

International Harvester, the number one name in trucks, has provided the PGA TOUR with two diesel engine tractors to power the Vantage trailers around the country.

The trailers will need all the pulling power that the powerful International Harvester tractors can provide as each of the self-contained units contain 20 scoreboards, one "big board" for the 18th green, two Digital PDP computers, scoring terminals for each green, a 1,000-pound capacity crane, 30,000 feet of cable and the rest of the lesser hardware necessary for the system to function.

Since introduced to the TOUR in 1981 through the sponsorship of the R.J. Reynolds Tobacco Company, the Vantage Scoreboards have amazed millions of spectators with the speed and accuracy of the information provided, and more is planned in 1986. As the Vantage Scoreboard computers are made compatible with the TOUR's on-site statistical computer and the main computer system at TOUR headquarters, the scoreboards will be providing more up-to-date information on players' statistical standings, how particular holes are playing in relation to par, and a wealth of other information that will add to the enjoyment of attending a PGA TOUR event.

As part of its ongoing commitment to golf, R.J. Reynolds will also continue to bring the Vantage World of Golf display to tournament cities prior to TOUR events and on-site during the event itself. This modern exhibit includes information and displays on the origin of golf, leading players and tournaments, a film on the PGA TOUR, details on the manufacture of modern golf equipment, a putting green for public use and much more.

The Vantage Scoreboards and the Vantage World of Golf are major components of the PGA TOUR's commitment to attract new interest in the game and to make professional golf the world's greatest spectator sport.





Helping to make tournament golf a more enjoyable experience for the fans are the Vantage Scoreboard systems. The two complete systems race around the country powered by International Harvester tractors.

NISSAN WORLD MONEY LIST A TRUE PERFORMANCE STANDARD

The Nissan World Money List consists of all official money won in cosponsored events on each of the four participating golf circuits (U.S. PGA TOUR, PGA European Tour, Japan PGA, Australia/New Zealand PGA Tour).

The Nissan World Money List was formulated as a qualification vehicle for the 1985 Nissan Cup World Championship of Golf, contested at Kapalua Golf Club, Maui, HI, in November. It soon became evident, however, that the Nissan World Money List also provided a standard by which world-class players could be compared, regardless of whether or not they competed regularly in head-to-head competition.

Since the initial World Money List was compiled, comments from players and golf officials alike have overwhelmingly indicated that they believe the Nissan World Money List will quickly become the world standard for judging professional golfers' performances on an international basis.

For this year, plans call for the Nissan World Money List to be compiled from the first cosponsored event on any of the four circuits after the 1985 Nissan Cup World Championship of Golf to approximately 60 days prior to the 1986 event.

The following illustrates the Nissan World Money List standings of the 24 players who competed in the inaugural Nissan Cup World Championship of Golf last November:

(Note: In U.S. dollars)

	U.S. PGA TO	OUR		PGA EUROPEAN	TOUR
1	Curtis Strange	\$537,667	1	Bernhard Langer	\$543,518
	Ray Floyd	378,989	2	Sandy Lyle	382,475
	Mark O'Meara	378,945	3	Sam Torrance	158,807
4	Lanny Wadkins	362,486	4	Howard Clark	150,351
	Corey Pavin	357,054	5	Gordon Brand, Jr.	138,575
6	Calvin Peete	354,139	6	lan Woosnam	124,522

JAPAN PGA

1	Isao Aoki	\$260,772	- 1	Greg Norman	\$222,383
2	Shinsaku Maeda	207,115	2	Wayne Grady	173,133
3	Kikuo Arai	201,391	3	Graham Marsh	139,433
4	Tommy Nakajima	196,067	4	lan Baker-Finch	128,361
	Naomichi Ozaki	153,499	5	Brian Jones	117,882
	Tateo Ozaki	146,023	6	David Graham	112,171

AUSTRALIA/NEW ZEALAND

PGA TOUR



LICENSEE'S OF THE PGA TOUR

BUICK-

"Official Automobile of the PGA TOUR"

CENTINELA HOSPITAL-

"Official Hospital of the PGA TOUR"

DELTA AIR LINES-

"Official Airline of the PGA and/or PGA TOUR"

DIVERSIFIED PRODUCTS -

"Official Exercise Equipment and Nutritional Products of the PGA and/or PGA TOUR"

EPSON-

"Official Computer of the PGA and/or PGA TOUR"

FOOT-JOY-

"Official Athletic/Fitness Shoe of the PGA TOUR Fitness Training Center"

GATORADE -

"Official Thirst Quencher of the PGA TOUR"

HERTZ-

"Official Rent-A-Car Company of the PGA TOUR"

INTERNATIONAL HARVESTER-

"Official Truck of the PGA TOUR"

JAMAICA TOURIST BOARD-

"Official PGA TOUR Golf Destination"

MASTERCARD -

"Official Card of the PGA and/or PGA TOUR"

NIKON-

"Official Camera of the PGA, PGA Championship and PGA TOUR"

PIPER -

"Official Aircraft of the PGA TOUR"

ROYAL CARIBBEAN CRUISE LINE, INC .-

"Official Cruise Line of the PGA"

SEIKO-

"Official Timepiece or Timer of the PGA TOUR"

SHERATON -

"Official Hotel of the PGA and/or PGA TOUR"

1986 PGA TOUR TOURNAMENT SCHEDULE

ABC – American Broadcasting Company CBS – Columbia Broadcasting System

NBC – National Broadcasting Company ESPN – Entertainment and Sports Network

Date	Tournament	Location	Official/Total Money	Pro-Am	TV	1985 Winner
Jan. 2-5	Bahamas Classic 809/326-3000	Paradise Island GC Paradise Island Resort Paradise Island Nassau, Bahamas	\$300,000 (unofficial)	1 1 1	ESPN	First year event
Jan. 8-11	MONY Tournament of Champions 619/438-9111	La Costa CC Costa del Mar Road Carlsbad, CA 92008	\$500,000/\$510,000	\$10,000	NBC	Tom Kite
Jan. 15-19	Bob Hope Chryster Classic 619/345-2271	Bermuda Dunes CC indian Wells CC Eldorado CC La Quinta CC	\$600,000/\$640,000	\$21,000	NBC	Lanny Wadkins
Jan. 23-26	Phoenix Open 602/263-5208	Phoenix CC Seventh St. & E. Thomas Phoenix, AZ 85014	\$500,000/\$507,500	\$ 7,500	CBS	Calvin Peete
Jan. 30. Feb. 2	AT&T Pebble Beach National Pro-Am 408/624-3811	Pebble Beach GL Spyglass Hill GC Cypress Point GC	\$600,000/\$640,000	\$40,000	CBS	Mark O'Meara
Feb. 6-9	Shearson Lehman Brothers Andy Williams Open 619/453-0380	Torrey Pines GC North & South courses 11480 Torrey Pines Rd. La Jolla, CA 92037	\$450,000/\$465,000	\$15.000	NBC	Woody Blackburn
Feb. 13-16	Hawaiian Open 808/734-2151	Waialae CC 4997 Kahaia Avenue Honolulu, HI 96816	\$500,000/\$510,000	\$10.000	NBC	Mark O'Meara
Feb. 20-23	Los Angeles Open 213/454-6591	Riviera CC 1250 Capri Drive Pacific Palisades, CA 90272	\$450,000/\$457,500	\$ 7,500	1	Lanny Wadkins
Feb. 27. Mar. 2	The Honda Classic 305/753-7222	TPC at Eagle Trace 1111 Eagle Trace Blvd. Coral Springs, FL 33065	\$500,000/\$507,500	\$ 7,500	NBC	Curtis Strange

Date	Tournament	Location	Official/Total Money	Pro-Am	TV	1985 Winner
May 22:25	Memorial Tournament 614/889-6700	Murfield Village GC 5750 Memorial Dr. Dublin, OH 43017	\$577,730/\$607,730	\$ 7.500	CBS	Hale Irwin
May 29- June 1	Kemper Open 301/365-1600	Congressional CC 8500 River Road Bethesda, MD 20817	\$500.000/\$507.500	\$ 7.500	CBS	Bill Glasson
June 5-8	Manufacturers Hanover Westchester Classic 914/967-6000	Westchester CC Rye, NY 10580	\$600,000/\$607,500	\$ 7.500	CBS	Roger Maltbie
June 12-15	United States Open 516/283-1310	Shinnecock Hills GC N. Highway & Tuckahoe Rd. Southampton, NY 11968	(\$650.000)	1 1 1	ABC	Andy North
June 12-15	Provident Classic 615/842-4646	Valleybrook G&CC Valleybrook Rd. Hixson, TN 37343	\$300,000/\$307,500	\$ 7.500		Billy Pierot
June 19-22	Georgia-Pacific Atlanta Golf Classic 404/953-2100	Atlanta CC 500 Atlanta CC Dr. Atlanta, GA 30328	\$500,000/\$507,500	\$ 7.500	CBS	Wayne Levi
June 26-29	Canadian Open 416/844-1800	Glen Abbey GC Rural Route #2 Oakville, Ontario Canada, L6J 4Z3	(\$480,000/\$487,500) U.S. Funds	\$ 7,500 U.S. Funds	CBS	Curtis Strange
July 3-6	Canon Sammy Davis, Jr. Greater Harfford Open 203/635-5000	TPC of Connecticut Golf Club Rd Cromwell, CT 06416	\$600,000/\$607,500	\$ 7,500	CBS	Phil Blackmar
July 10-13	Anheuser-Busch Golf Classic 804/253-3900	Kingsmill GC 100 Golf Club Rd. Williamsburg, VA 23185	\$500,000/\$510,000	\$10,000	NBC	Mark Wiebe
July 17-20	Hardee's Golf Classic 309/799-3153	Oakwood CC Route 6 Coal Valley, IL 61240	\$400,000/\$407,500	\$ 7.500	1	Dan Forsman
July 17-20	British Open (not PGA TOUR co-sponsored)	Turnberry, Scotland				Sandy Lyle

July 31 Buick Open G9057 Saggraw Rd. G9057	Date	Tournament	Location	Official/Total Money	Pro-Am	ΛL	1985 Winner
Western Open Buller National GC \$500 0000\$507.500 \$7.500 312/654 4454 Oak Buller National GC \$500 0000\$507.500 \$7.500 419/636-4671 The Inverness Club (\$700.000) The International at 19/636-4671 Castle Pines GC \$1.002.300/\$1.002.300 The International at 1000 Hummingbard Dr. Castle Pines GC Castle Pines GC \$1.002.300/\$1.002.300 NEC World Series of Golf Freshore CC \$1.002.300/\$1.002.300 \$1.000 NEC World Series of Golf Freshore CC \$1.000 \$1.000 \$1.000 NEC World Series of Golf Freshore CC \$1.000 \$1.000 \$1.000 \$1.000 NEC August Freshore CC \$1.000 \$1.000 \$1.000 \$1.000 St. Jude Memphis Classic Colonial CC \$2.736 Countrywood Pkwy \$5.000 \$1.500 B.C. Open Endoin Classic Frankin NY 13760 \$4.000 \$1.500 Bank of Boston Classic Pressent Valley CC \$4.000 \$1.500 617/85-4441 Satologolf	July 24-27	Buick Open 313/694-4103	Warwick Hills G&CC G-9057 S. Saginaw Rd Grand Blanc, MI 48439	\$500,000/\$507,500	\$ 7,500	CBS	Ken Green
PGA Championship The Inverness Club (\$700,000) − − − 419/536-4671 The International Toledou Site of Toledou Site of Castle Pines GC 303/6816 6000 \$1,002,300/\$1,002.300 − − − The International Castle Pines GC 303/686 6000 Castle Pines GC 1000 Hummingbird Dr. Castle Pines GC 20104 \$1,002,300/\$1,000.0 − − − − NEC World Series of Golf Firestone CC 216/644 0448 Firestone CC 20104 \$7,000.000/\$710,000 \$10,000 \$1. Jude Memphis Classic St. Jude Memphis Classic Colonial Co	July 31 Aug. 3	Western Open 312/654-4454	Butler National GC 2616 S. York Rd. Oak Brook, IL 60521	\$500.000/\$507.500	\$ 7,500	CBS	Scott Verplank (amateur)
The International Castle Pines GC 51,002,300/\$1,002,300	Aug. 7-10	PGA Championship 419/536-4671	The Inverness Club 4601 Door Street Toledo, OH 43615	(\$700,000)	1	ABC	Hubert Green
NEC World Series of Golf 2 216/644-0448 Firestone CC 200 2 216/644-0408 (\$700.000/\$710.000) (\$10.000) 2 16/644-0448 South Course 452 E Warner Rd Akron. 104 4319 \$5. Jude Memphis Classic \$7.500 5t. Jude Memphis Classic 601/388-6150 Colonial CC 2736 Countrywood Pkwy Cordova. TN 38018 \$5.00,000/\$507.500 \$7.500 Bank of Boston Classic 607/785-1661 Endoctt. NY 13760 \$400,000/\$407.500 \$7.500 Bank of Boston Classic 617/865-4441 Pleasant Valley CC Armsby Rd Office Southwest Golf Classic 6901 W Drexel Ave Franklin, WI 53132 \$400,000/\$407.500 \$7.500 Southwest Golf Classic 915/698-4971 Fairway Oaks G&RC 5400.000/\$407.500 \$7.500 \$7.500 Southern Open 6501 Standing Boy Rd Columbus, GA 31904 Green Island CC 640 31904 \$7.500 \$7.500	Aug. 13-17	The International 303/688-6000	Castle Pines GC 1000 Hummingbird Dr. Castle Rock, CO 80104	\$1,002,300/\$1,002,300	i i i	CBS	First year event
St. Jude Memphis Classic Colonial CC 2736 Countrywood Pkwy 901/388-6150 \$500,000/\$507,500 901/388-6150 En. Joine GC 2736 Countrywood Pkwy 901/388-6150 \$400,000/\$407,500 Bank of Boston Classic 617/865-4441 Enclocit. NY 13760 \$400,000/\$407,500 Greater Milwaukee Open 617/865-4441 Pleasant Valley CC Armsby Rd. Sutton, MA 01527 \$400,000/\$407,500 Greater Milwaukee Open 6901 W. Drexel Ave. Franklin, WI 53132 Fairway Oaks G&RC 34 Fairway Oaks G&RC 34 Fairway Oaks Blvd. Abliene, TX 79606 \$400,000/\$407,500 Southwest Golf Classic 740/324-2184 Green Island CC 6501 Slanding Boy Rd. Golf Slanding Boy Rd. Columbus, GA 31904 \$350,000/\$357,500	21-24	77	Firestone CC South Course 452 E. Warner Rd. Akron, OH 44319	(\$700.000/\$710.000)	(\$10.000)	CBS	Roger Maltbie
B.C. Open En-Joie GC \$400,000/\$407.500 607/785-1661 Endicott. NY 13760 \$400,000/\$407.500 Bank of Boston Classic Pleasant Valley CC (\$400,000/\$407.500) 617/865-4441 Armsby Rd \$400,000/\$407.500 Attable Classic Tuckaway CC \$400,000/\$407.500 5outhwest Golf Classic Franklin, WI 53132 \$400,000/\$407.500 915/698-4971 Fairway Oaks G&RC \$400,000/\$407.500 Abilene, TX 79606 \$350,000/\$357.500 Southern Open Green Island CC \$350,000/\$357.500 6501 Standing Boy Rd. Columbus, GA 31904	Aug. 28-31	St. Jude Memphis Classic 901/388-6150	Colonial CC 2736 Countrywood Pkwy Cordova, TN 38018	\$500,000/\$507,500	\$ 7,500	f	Hal Sutton
Bank of Boston Classic Pleasant Valley CC (\$400,000/\$407,500) 617/865.4441 Sutton, MA 01527 \$400,000/\$407,500 Greater Milwaukee Open 414/425.4280 Tuckaway CC 6901 W. Drexel Ave. Franklin, WI 53132 \$400,000/\$407,500 Southwest Golf Classic 915/698.4971 Fairway Oak Blvd. Abilene. TX 79606 \$400,000/\$357,500 Southern Open 6501 Standing Boy Rd. Columbus, GA 31904 Columbus, GA 31904	Sept.	B.C. Open 607/785-1661	En-Joie GC 722 W. Main St. Endicott. NY 13760	\$400,000/\$407,500	\$ 7,500	1	Joey Sindelar
Greater Milwaukee Open Tuckaway CC \$400,000/\$407,500 414/425.4280 \$400,000/\$407,500 5outhwest Golf Classic Fanway Oaks G&RC 915/698.4971 Abilene, TX 78006 Southern Open Green Island CC 404/324.2184 Columbus, GA 31904	Sept. 11-14	Bank of Boston Classic 617/865-4441	Pleasant Valley CC Armsby Rd. Sutton, MA 01527	(\$400.000/\$407.500)	(\$ 7.500)	1	Geòrge Burns
Southwest Golf Classic Fairway Oaks G&RC \$400,000/\$407.500 915/698-4971 Abilene, TX 79606 \$350,000/\$357.500 Southern Open Green Island CC \$350,000/\$357.500 404/324-2184 6501 Standing Boy Rd. Columbus, GA 31904	Sept. 8-21	Greater Milwaukee Open 414/425.4280	Tuckaway CC 6901 W. Drexel Ave. Franklin, WI 53132	\$400,000/\$407,500	\$ 7.500	1	Jim Thorpe
Southern Open Green Island CC \$350,000/\$357,500 404/324-2184 6501 Standing Boy Rd. Columbus, GA 31904	Sept. 25-28	Southwest Golf Classic 915/698-4971	Fairway Oaks G&RC 34 Fairway Oak Blvd. Abilene, TX 79606	\$400,000/\$407,500	\$ 7.500	ľ	Hal Sutton
	Oct. 2-5	Southern Open 404/324-2184	Green Island CC 6501 Standing Boy Rd. Columbus, GA 31904	\$350,000/\$357,500	\$ 7,500	1	Tim Simpson

Date	Tournament	Location	Official/ Lotal Money	Pro-Am	^	1985 Winner
Oct. 9-12	Pensacola Open 904/492-1212	Perdido Bay CC #1 Doug Ford Dr. Pensacola, FL 32507	(\$300,000/\$305,000)	(\$ 5,000)	1	Danny Edwards
Oct. 16-19	Walt Disney World/ Oldsmobile Golf Classic 305/824-2250	Magnolia, Palm & Buena Vista Golf Courses	(\$400,000/\$451,000)	(\$25,000)	ı	Lanny Wadkins
Oct. 23-26	Vantage Championship 512/349-5151	Oak Hills CC 5403 Fredericksburg Rd. San Antonio, TX 78229	\$1,000,000/\$1,007,500	\$ 7,500	1	John Mahaffey
Oct. 30- Nov. 2	Seiko-Tucson Match Play Champiorishp 602/882-0471	TPC at Star Pass Tucson, AZ	(\$700,000)	\$10,000	ТВА	Jim Thorpe
Oct. 30- Nov. 2	Tallahassee Open 904/893-2186	Killearn G&CC 100 Tyron Cir. Tallahassee, FL 32308	\$200,000/\$205,000	\$ 5,000	1	Jeff Sluman
Nov.	Nissan Cup 904-285-3700	Course in Japan TBA	(\$800,000)	f I I	ESPN	Team: U.S. Ind: Sandy Lyle
Nov. 13-16	lsuzu Kapalua mtl. 808/669-4844	Kapalua GC Bay Course Maui, HI	(\$500,000)	t E	NBC/ ESPN	Mark O'Meara
Nov. 20-23	World Cup	Course TBA	(\$743,000)	1	ESPN	Canada: Barr/Halldorson
Nov. 29-30	Skins Game	Course TBA	(\$450,000)	1	NBC	Fuzzy Zoeller
Dec. 4-7	JC Penney Classic 813/398-5566	Bardmoor CC 7998 Bardmoor Blvd. Largo, FL 33543	(\$600,000/\$615,000)	\$15,000	TBA	N/A
Dec. 11-14	Chrysler Team Invitational 305/483-9200	Boca West CC 7763 West Glades Rd. Boca Raton, FL 33432	(\$424,000/\$550,000)	(\$50,000)	TBA	N/A

PRONUNCIATION GUIDE

ISAO AOKI Ih-sah'-oh Ah-oh'-k PAUL AZINGER A'-zing TZE-CHUNG CHEN Say-Chung Ch BRIAN CLAAR Cla	ger en ere
NICK FALDOFoul'd	oe
RICK FEHR	air
JEFF GRYGIEL Gry-g	ell
DAN HALLDORSON	un
MORRIS HATALSKY Huh-tall'-sk	ee
SCOTT HOCH	ke
GARY KOCH	ke
GREG LADEHOFFLad-o-hi	off
WAYNE LEVI Levv'-	ee
BRUCE LIETZKE Lits'-k ROCCO MEDIATE Meed-e-a	ey
MIKE NICOLETTE Nick-uh-le	ett'
MARK O'MEARA Oh-mee'-ri	uh
PETER OOSTERHUIS	se
COREY PAVIN	/in
BILLY PIEROT. Pier	1-0
DAN POHL	ole
TOM SIECKMANN	an
DOUG TEWELL	CK
D.A. WEIBRING	na
TOM WEISKOPF Wize'-co	off
FUZZY ZOELLERZell'-	er



BIOGRAPHIES OF TOURNAMENT PLAYERS

Official Statistics apply to official 1985 schedule, which ended with the Pensacola Open.

Official money ended with Seiko-Tucson Match Play Championship

Isao Aoki

EXEMPT STATUS: 84th on 1985 money list.

FULL NAME: Isao Aoki HEIGHT: 6' WEIGHT: 170

BIRTH DATE: Aug. 31, 1942 BIRTHPLACE: Abiko, Chiba,

Japan

RESIDENCE: Tokyo, Japan

FAMILY: Wife, Chie; Joanne (4/17/67) SPECIAL INTERESTS: Fishing

TURNED PROFESSIONAL: 1964 JOINED TOUR: March,

1981

CAREER EARNINGS: \$380,977

TOUR VICTORIES: 1983 Hawaiian Open

(TOTAL: 1)

MONEY & POSITION: 1981-\$46,420-88

1982-\$30,657-12

1983-\$146,467-34 1984-\$ 64,449-90

1985-\$92.659-84

BEST 1985 FINISHES: T2-Greater Greensboro Open; T7-Tournament Players Championship. 1985 SUMMARY: Tournaments entered-7; in money-7; top ten finishes-2; stroke average-71.50.

OTHER ACHIEVEMENTS: Winner of 44 tournaments, 41 of them in Japan, plus 1978 World Match Play and 1983 European Open in England . . Winner 1983 Japan Open, Winner of five Japan PGA Match Play Titles. Played for Japan in 1982, 1983 and 1984 USA vs. Japan Team Matches. Leading money winner five times on Japan PGA

Tour. Member, 1985 Japan Nissan Cup team.

Isao Aoki hit the shot that was heard around the golfing world in 1983, and Jack Renner

still shakes his head in disbelief whenever someone mentions it.

The stage was the Waialae Country Club at the Hawaiian Open and the set was the 18th hole. Renner was in the scoring tent behind the green, carefully going over his card. He was finished with a 19-under par total of 269.

The final group of the day was walking down the 18th fairway and Isao Aoki was in it. At this point, as he headed for his golf ball in the left rough, some 128 yards from the flagstick on

the par five hole, he was one-stroke behind Renner. He needed a birdle to tie, but it would not be easy to get, coming from the tall grass with his third shot.

As Renner studied his card,he heard a roar from the crowd that would shake the palm trees.

He assumed Isao had hit the ball close.

Instead, Japan's greatest player had holed out with a pitching wedge for an eagle three and the victory. "This is the greatest thrill of my career," he was to say later. He thus became the first player from Japan ever to win on the PGA TOUR.

He came close to winning again in the Buick Open, but Wayne Levi came from well back to win by one over Aoki and Calvin Peete.

Last year, he tied for second with Craig Stadler in the Greater Greensboro Open, just one stroke behind Joey Sindelar. He also finished in a tie for seventh in the Tournament Players Championships, thanks to a seven-under par 65 the last day.

Isao was introduced to golf as a caddy at the Abiko Golf Club while attending Abiko Junior High School. During that time, he was known as the "Tower," after the Tokyo Tower, which resembles

the Eiffel Tower, for he was the tallest among the caddies.

He practiced early in the mornings and every evening when there were no members playing the course. Even at that time,it was said he was a good putter and short-game player. Today, if you ask him what is the strongest part of his game, without hesitation, he would say, "putting." The 1983 TOUR statistics support his claim. He was No. 1 in sand saves, No. 2 in putting

and No. 3 in driving accuracy.

He turned professional in 1964 but it took him seven long years to win his first tournament, the Kanto PGA. In his 20-year professional career, he has won 41 tournaments in Japan — including five PGA Match Play titles. Twice, he has won in England — the 1978 World Match Play Championship and the 1983 European Open. Five times, he has been Japan's leading money winner.

He has won most of the important events in his homeland, but his most cherished victory came in the Fall of 1983 when he won the Japan Open for the first time. He had been a runner-up

on four previous occasions.

Although he had played in the United States for several years at such slected events as the Masters Tournament and the World Series of Golf, he first received prominent national attention when he was paired with Jack Nicklaus for four rounds in the 1980 U.S. Open at Baltusrol. He finished second, only two strokes back.

Kikuo Arai

EXEMPT STATUS: 111th on 1985 money list

FULL NAME: Kikuo Arai

HEIGHT: 5' 8" WEIGHT: 180

BIRTH DATE: Dec. 11, 1943 BIRTHPLACE: Saitama-Ken,

Japan

RESIDENCE: Saitama-Ken, Japan FAMILY: Wife, Misao; Kiichiro (10/1/73) COLLEGE: Toyo University in Japan

SPECIAL INTERESTS: Reading, playing Mahjong game
TURNED PROFESSIONAL: 1967 JOINED TOUR: 1985

CAREER EARNINGS: \$22,020

BEST 1985 FINISH: T2-1985 Bing Crosby Pro-Am

MONEY & POSITION: 1985-\$60,523-111

BEST 1985 FINISHES: T2-Bing Crosby Pro-Am; T6-USF&G Classic.

1985 SUMMARY: Tournaments entered -7; in money -4; top ten finishes -2; stroke average -71.09.

OTHER ACHIEVEMENTS: Winner of 14 tournaments in Japan. Member 1982, 1983 and 1984 Japan team in U.S. vs. Japan matches and member 1985 Japan Team for Nissan Cup mat-

ches at Kapalua, Maui, Hawaii.

Kikuo Arai had an important decision to make after he was graduated from Toyo University in Japan. His father owned a prosperous lumber business and he thought his first son should join him and carry on the family tradition.

Instead, while a student at Toyo, Kikuo became infatuated with golf and whenever he had a spare moment, he was working on his game. It wasn't easy to tell his father that he wanted to forsake the family business and become a golf professional.

The time was 1967 and he convinced his father that he would not be happy until he at least gave the game a try. He wanted to enter the Japan PGA's professional school and he did promise his father that if he didn't make it, he would return to the business.

Of course, he did make it and Kikuo Arai has been one of Japan's fine playing pros for many years. He has won 14 tournaments during his career and, in 1982, 1983 and 1984, he finished fourth on the Japan PGA Order of Merit.

Three times he earned a position on the Japan team that faced the best from the PGA TOUR in the Goldwin Cup matches. Last Fall, he was one of six Japan PGA players in the inaugural Nissan Cup matches at Kapalua Resort on Maui, Hawaii.

He made a few appearances on the TOUR in 1984 and earned \$4,649. Last year, however, it was a little different. His first start was the Bob Hope Classic and he missed the 72-hole cut by one stroke. The next week in the Phoenix Open, he finished at one-under par and tied for 46th place.

His next tournament was the Bing Crosby National Pro-Amateur and it was there at Pebble Beach where he had his finest hour. He was five strokes out of the lead after the first day and then moved to within three strokes of the top spot after the second day and stayed there through the third round.

Mark O'Meara was the leader as the field set out on the Pebble Beach links the last afternoon with a six-under par score of 210. Curtis Strange was in second place at 212 and Arai was at 213 with Jay Haas.

It wasn't an easy afternoon for O'Meara but he held on to win, shooting a closing 73 for a five-under par 283. Arai managed a fine 71 and finished at four-under par 284 and in a tie for second place with Strange and Larry Rinker. He earned \$37,333.

He had two more good finishes in his short stay in the United States. A closing 67 moved him into a tie for 12th place in the Hertz-Bay Hill Classic and the following week he tied for sixth place in the rain-shortened USF&G Classic in New Orleans.

In seven starts, he put away \$60,523 which was more than enough to qualify him for membership on the PGA TOUR.

Incidentally, he is known as the "Hat Man" in Japan and if you see him, you will know why. He always wears a snappy-looking hat when playing.



George Archer

EXEMPT STATUS: 1984 tournament winner

FULL NAME: George William Archer HEIGHT: 6' 5" WEIGHT: 195

BIRTH DATE: Oct. 1, 1939 BIRTHPLACE: San Francisco, CA

RESIDENCE: Gilroy, CA

FAMILY: Wife, Donna Garmen; Elizabeth (10/15/63) Marilyn

(12/30/65)

SPECIAL INTERESTS: Hunting and fishing.

TURNED PROFESSIONAL: 1964 **JOINED TOUR: 1964**

CAREER EARNINGS: \$1,627,671

TOUR VICTORIES: 1965 Lucky International. 1967 Greensboro. 1968 Pensacola, New Orleans, National (TOTAL: 13)

Team (with Bobby Nichols). 1969 Masters, Bing Crosby National. 1971 Williams-San Diego, Hartford. 1972 Campbell-Los Angeles, Greensboro. 1976 Del Webb Sahara Invitational. 1984 Bank of Boston Classic.

1972-\$145,027- 3 1973-\$ 58,841- 50 1974-\$ 18,794-111 1975-\$ 9,777-127 1976-\$ 43,484- 63 MONEY & POSITION: 1964-\$ 14,867-51 1965-\$ 29,197-31 1981-\$111,093-31 1982-\$ 88,118-47 1966-\$ 44,572-19 1983-\$ 61,066-85 1984-\$207,543-28 1967-\$ 84,344- 8 1968 - \$150,972 - 4 1969 - \$102,707 - 11 1977-\$113,944- 20 1970-\$ 63,607-28 1971-\$147,769-4 1978-\$ 6,617-163 1979-\$ 9,524-156

BEST 1985 FINISHES: T9-Kemper Open; T10-Bing Crosby National Pro-Am; Doral-Eastern Open. 1985 SUMMARY: Tournaments entered - 31; in money - 25; top ten finishes - 3; stroke average - 71.70.

BEST 1985 STATISTIC: 31-birdies (320).

OTHER ACHIEVEMENTS: Winner, 1963 Trans-Mississippi Amateur, Northern California Open. All-time TOUR record, fewest putts one tournament, 94, 1980 Heritage Classic.

George Archer keeps telling people it's nice to be able to enjoy the scenery and play golf for a living. "I try not to let anything bother me. I'm delighted to be out here playing the game I enjoy."

You can imagine how "delighted" he was in 1984 when he was able to win again—at age 44—in the Bank of Boston Classic. It was his first victory in eight injury-riddled years. He trailed Joey Sindelar by one stroke at the start of the final round at the Pleasant Valley Country Club and then shot a six-under par 65 to win by six strokes.

It was a great year, as he won \$ 207,543. He said it was all due to the "strict exercise program" his wife devised for him. He has made the variety of exercises part of his daily routine.

Last year, he won more than \$100,000 for the eighth time in his long career, due mainly to consistently good play.

George has been one of the TOUR's finest players for a number of years-when health permitted – but one has to wonder how great he could have been if he had been able to remain health. He grins and says," I'd like to thank my wife publicly for putting up with me and my ailments for the 20-plus years I've been on TOUR!

Twice in the last nine years, George has had major surgery. In 1975, he underwent the knife to repair a torn tendon in his left wrist and his effectiveness in 1974, 1975 and part of 1976 was seriously affected.

He had an excellent 1977, winning \$113,944, but he then encountered a back problem that required surgery in early 1979. He had two discs fused and it wasn't until July of that year that he was able to return to the front line.

Over his lengthy career, which started in 1964, George has been known for his putting stroke, so it seems appropriate that he owns the all-time TOUR record for fewest putts in a tournament. In the 1980 Sea Pines Heritage Classic, he only needed 94.

Archer began playing golf at age 12 around his native San Francisco and he gathered an exceptional amateur record before he turned pro 13 years later. In 1963 alone he won the Trans-Mississippi Amateur, the Northern California Open and the San Francisco City title, reached the semifinals of the U.S. Amateur and was low amateur for the third straight year in the Lucky International in his home town.

As a pro he has won 13 events, including three in 1968, but the year following was his most memorable when he captured the Bing Crosby National Pro-Am and his one major championship when he beat out Billy Casper, George Knudson and Tom Weiskopf to take The Masters.

Paul Azinger

EXEMPT STATUS: 93rd on 1985 money list

FULL NAME: Paul William Azinger HEIGHT: 6' 2" WEIGHT: 170

BIRTH DATE: January 6, 1960 BIRTHPLACE: Holyoke, MA

RESIDENCE: Bradenton, FL

FAMILY: Wife, Toni.

COLLEGE: Brevard Junior College and Florida State University

SPECIAL INTERESTS: Fishing, boating

TURNED PROFESSIONAL: 1981 Q SCHOOL: Fall, 1981;

Fall, 1983

CAREER EARNINGS: \$119,655

BEST-EVER FINISH: T5-1985 Hertz Bay Hill Classic.

MONEY & POSITION: 1982-\$10,655-171

1984-\$27,821-144

1985-\$81,179-93

BEST 1985 FINISHES: T5-Hertz Bay Hill Classic; T10-Memorial Tournament, Southern Open. 1985 SUMMARY: Tournaments entered - 33; in money - 18; top ten finishes - 3; stroke average - 71.69.

BEST 1985 STATISTIC: 6-eagles (10)

OTHER ACHIEVEMENTS: Winner 1980 Florida State match play championship; Gator Invitational and Metro Collegiate Conference. Medalist in Qualifying School in Fall of 1984.

Paul Azinger says his career in the game is "amazing, really."

When he tells you how he has advanced up the ladder, you tend to agree with him. His story

is "amazing, really."

As a senior in high school, he couldn't break 40, he said, because "I didn't play much and didn't practice at all." He was busy working in his father's marina in Sarasota pumping gas along with scraping and painting boats.

When it was time to go to college, he decided he wanted to play more golf. His first stop was Brevard Junior College where Jim Suttle was his coach. "He introduced me to John Redman

and John has taken me to the level I'm at now."

As Paul points out, back in 1979, "my average score was about 77. The next year, working with John, it was down to around 72. Two years later, in the Fall of 1981, I earned my TOUR card in the Qualifying School

He only won \$10,655 in 1982 and lost his playing privileges. Nevertheless, Paul thought he had a great year. "I idolized everyone out here so much and I went from hardly being able to play at all to suddenly being on the TOUR in about three years."

He'll never forget his first tournament. He qualified for the 1982 Phoenix Open and he ended

up playing the final day with Don January and Bill Rogers. Nervous? You bet.

He went back to the Q-School in the Fall of 1982 and didn't make it. So, he played the minitours in 1983. It was what he needed for his confidence because he played very well. In the Fall

of 1983, he did make it through the School.

He finished 144th on the 1984 money list which meant he could continue to play in 1985, but would be near the end of the exempt priority list. He went back to the School in the Fall at La Quinta, CA, hoping to improve his position. He did, indeed. He was the medalist.

La Quinta, CA, hoping to improve his position. He did, indeed. He was the medalist.

He made the most of his opportunity in 1985 with his best week coming in the Spring when he tied for fifth place in the Hertz Bay Hill Classic. A second-round 65 gave him a one-stroke lead. He faltered to a 74 the third day but rebounded with a 70 on Sunday.

"It was very timely," he said of his effort at Bay Hill. "It definitely was a breakthrough and let me break the five-digit barrier." He won \$18,250. He broke the "five-digit barrier" on three other occasions as he finished tie 10th in the Memorial Tournament and was 11th in the Sea Pines Heritage

After his second round at Bay Hill, he admitted to the media, "playing the last couple of holes, I knew I'd have to come in here (News center) and I was scared to death. I thought about what

I'd have to say and what you'd ask me."

Paul first played the game as a five-year old because "my parents played and they took me along. They're still good players around Florida." He played on his junior high school team and was progressing well when he entered high school, but by the time he was a senior, he had lost some of his interest. He needed a year-or-two away from golf to re-kindle the flames.



Dave Barr

EXEMPT STATUS: 65th on 1985 money list

HEIGHT: 6' 1" WEIGHT: 195

BIRTH DATE: March 1, 1952 BIRTHPLACE: Kelowna, British

Columbia

RESIDENCE: Richmond, B.C.

FAMILY: Wife, Lu Ann; Brent Jason (10/11/80); Teryn Amber

(4/13/83)

COLLEGE: Oral Roberts University
SPECIAL INTERESTS: All Sports

TURNED PROFESSIONAL: 1974 Q SCHOOL: 1977

CAREER EARNINGS: \$390,584 PLAYOFF RECORD: 1-0

TOUR VICTORIES: 1981 Quad Cities Open

(TOTAL: 1)

MONEY & POSITION: 1978-\$11,897-133

: 1978 – \$11,897 – 133 1979 – \$13,022 – 142

1980-\$14,664-141

1981-\$46,214- 90 1982-\$12,474-166

1982-\$12,474-166 1983-\$52,800-96 1984-\$113,336-62

1985-\$126,177-65

BEST 1985 FINISHES: T2-U.S. Open. T8-Honda Classic. T9-Kemper Open.

1985 SUMMARY: Tournaments entered - 28; in money - 19; top ten finishes - 3; stroke average - 71.65.

BEST 1985 STATISTIC: 9-greens in regulation (.697)

OTHER ACHIEVEMENTS: Winner of nine events on Canadian Tour, Winner of 1977 and 1985 Canadian

Order of Merit. Member 1977, 1978, 1982, 1983 and 1985 Canadian World Cup teams. Winner 1983 World Cup individual title. Winner 1977 Washington State Open, Winner 1985 Canadian PGA. Winner of 1985 World Cup team title (with

Dan Halldorson). Winner, 1985 Canadian PGA.

It took a few years but Dave Barr has developed into a solid PGA TOUR player. It wasn't easy for the big fellow from Canada, but he learned to manage his game and he was rewarded with \$ 100,000-plus years in 1984 and 1985.

Dave did win the Quad Cities Open in 1981 but he received considerable national attention in the 1985 United States Open championship when he battled Andy North all the way to the wire before finishing in a tie for second place with Denis Watson and Tze-Chung Chen.

A torn rib muscle slowed him down early in the year, but once he was healthy again, he made money in 15 straight tournaments. "When I was hurt," he said, "I never lost confidence because I had such a good year in 1984. I knew I could play well when I was healthy again. And, I did,"

Dave has always been successful in his native Canada, too. Last year won the Canadian — PGA and the Quebec Open. He also was named to represent his homeland in the World Cup for the fifth time. In 1983, he won the World Cup individual title.

During his first three years on the TOUR, Dave had his problems. "I used to believe I was a pretty good player," he said, "but during the tough years, you begin to wonder about that."

When the final round started at the 1981 Quad Cities Open, Dave was five strokes behind Victor Regalado. A closing 66 shot him into a tie at the end of regulation play with Halldorson, Woody Blackburn, Frank Conner and Regalado.

It was eight holes later (only one playoff in TOUR history has been longer), that Dave managed a par and that was all he needed to gain his elusive triumph.

It was worth \$36,000 and that nearly equaled his entire career earnings to that point, and nearly doubled the amount he won in 1980.

"This is great," he said. "It's what we all play for out here. When things are not going well, you sometimes wonder if you made the right decision. Winning makes it all worth it."

Andy Bean

EXEMPT STATUS: 1984 tournament winner

FULL NAME: Thomas Andrew Bean WEIGHT: 220 HEIGHT: 6' 4"

BIRTH DATE: March 13, 1953 BIRTHPLACE: Lafayette, GA RESIDENCE: Lakeland, FL; Plays out of River Wilderness and

Windstar CC, Naples, FL

FAMILY: Wife, Debbie; Lauren Ashley (4/17/82); Lindsay Ann

(6/10/84)

COLLEGE: University of Florida (1975, Marketing-Business)

SPECIAL INTERESTS: Hunting and fishing

TURNED PROFESSIONAL: 1975 Q SCHOOL: Fall 1975 CAREER EARNINGS: \$1,992,094 PLAYOFF RECORD: 2-3

TOUR VICTORIES: 1977 Doral-Eastern Open. 1978 Kemper Open, Danny Thomas Memphis Classic, (TOTAL: 9) Western Open. 1979 Atlanta Classic, 1980 Hawaiian Open. 1981 Bay Hill Classic, 1982 Doral Eastern Open. 1984 Greater Greensboro Open.

MONEY & POSITION: 1976-\$ 10,761-139 1980-\$269,033- 4 1977-\$127,312- 12 1981-\$105,755-35

1982-\$208,627-15 1978-\$268,241- 3 1983-\$181,246-24 1979-\$208.253- 7

BEST 1985 FINISHES: T3-PGA Championship. T5-Doral-Eastern Open, Southwest Golf Classic. 7-Walt Disney World Oldsmobile Classic. T7-St. Jude Memphis Classic. T8-Honda

Classic, Hertz Bay Hill Classic, T9-Buick Open.

1985 SUMMARY: Tournaments entered - 28; in money - 24; top ten finishes - 8; stroke average - 71.28. BEST 1985 STATISTICS: 1-driving distance (278.2); 3-par breakers (.208); 5-greens in regulation (.708)

OTHER ACHIEVEMENTS: 1974 Eastern Amateur and Falstaff Amateur champion. 1975 Dixie Amateur and Western Amateur champion, semifinalist U.S. Amateur. All-American selection and captain of University of Florida golf team. Winner, 1978 Dunlop Phoenix. Japan Member 1984 USA Team vs. Japan.

Andy Bean has all the tools necessary to be one of the truly great players in the game, and he came close to being the very best in the business in 1984.

You can't look back and think about what might have been, but his followers know he won the Greater Greensboro Open for the ninth victory of his fine career, but they also know he came within a stroke of winning two others. He lost the Honda Classic in a playoff to Bruce Lietzke and the Memorial Tournament in a playoff to Jack Nicklaus.

In addition, he was in the heart of the battle in the Panasonic-Las Vegas Invitational to the final hole before bowing to Denis Watson.

He still enjoyed his most successful money year, finished in third place with \$422,995. He had 10 top 10 finishes in 30 starts. It wasn't as productive last year. "Just say it was a slow year," he said. "My overall game wasn't as solid, but it wasn't because I didn't practice. I worked just as hard as ever." And, he is one of the hardest workers on TOUR.

Although he has played well the last few years, a wrist injury in 1981 slowed his progress. He only played about one-third of the campaign that year because of a slight fracture near the base of the left thumb.

Even though he was able to cash some healthy checks, Andy revealed in the Fall of 1983,

"for the first time since I hurt my wrist, I feel I can play the way I want to play. About midway through the year, I could feel the shots coming back. I just have to work on my putting."

In his first TOUR victory at Doral, Andy led all four days on the Blue Monster course, shooting 67-67-71-72 – 277. The win became a birthday present; he turned 24 on the final day, March 13. He also won the Doral-Eastern in 1982.

Andy certainly had the background to become a professional golfer. As a youngster, he lived on Jekyll Island, GA, where his father was associated with a golf course. When he was 15, the family moved to Lakeland, FL, where his father bought a course.

"I've been lucky," says Bean, "because my parents never made me do much work around the course. They let me go play." And play he did.

This year, he will be representing both the River Wilderness and Windstar Country Club in Naples, Florida.

1984-\$422,995- 3

1985-\$190,871-33

Chip Beck

EXEMPT STATUS: 97th on 1985 money list

FULL NAME: Charles Henry Beck HEIGHT: 5' 10" WEIGHT: 170

BIRTH DATE: Sept. 12, 1956 BIRTHPLACE: Fayetteville, NC

RESIDENCE: Fayetteville, NC; plays out of Sea Palms, St.

Simons Island, GA

FAMILY: Wife, Terri; Charles (11/12/83).

COLLEGE: University of Georgia (1978, Journalism).

SPECIAL INTERESTS: Tennis, landscaping

TURNED PROFESSIONAL: 1978 Q SCHOOL: Fall, 1978

CAREER EARNINGS: \$512,154

BEST-EVER FINISHES: 2-1981 Walt Disney Team; T2-1983 Danny Thomas-Memphis Classic;

Georgia-Pacific Atlanta Golf Classic.

MONEY & POSITION: 1979-\$ 4,166-194 1980-\$17,109-131 1982-\$ 57,608-76 1983-\$149,909-33

1981-\$30,034-110 1984-\$177,289-34

BEST 1985 FINISHES: T4-Los Angeles Open; T11-Bob Hope Classic

1985 SUMMARY: Tournaments entered - 30; in money -18; top ten finishes -1; stroke average -71.74.

BEST 1985 STATISTIC: 18-Eagles (8).

OTHER ACHIEVEMENTS: Named Senior Athlete of Year at Universty of Georgia, 1978. Winner of six college tournaments, including Southern Intercollegiate three years and 1976 All-America tournament. Three-time All-America. Twice winner Carolinas Junior title

1985-\$76.038-97

and Carolinas Amateur championship.

When Chip Beck first came on the PGA TOUR, those who knew him well from his college days, put out the good word. "Watch this young man. He's a winner."

One two occasions in 1983 he came close to getting the elusive first victory, as he tied for second twice. He won nearly \$150,000 and it is interesting to note that he led the TOUR in eagles, making 15 of them, and was second in scoring birdies, with 394, just five fewer than leader Hal Sutton.

He followed a similar pattern in 1984 and enjoyed his best money year. He had four third-place finishes in the Isuzu-Andy Williams San Diego Open, where he was one stroke out of the Gary Koch-Gary Hallberg playoff; in the Hawaiian Open; in the Memorial Tournament and also in the Walt Disney World Classic.

His week in Hawaii was highlighted by a 65 the second day and a superb eight-under par 64 in the final round.

Even though his productivity dropped in 1985, he wasn't too discouraged. "Say it was a rebuilding year," he said. "I felt my game reached a certain platsau in 1983 and 1984 and I needed to make a couple of minor swing changes to get better. I worked hard on it and believe my game will become more consistent because of it."

He considers driving the ball and chipping as two of the stronger parts of his game and when everything is right, he prefers to play with a slight draw.

Chip well remembers the day he was introduced to golf. He was only 10-years old at the time, and his mother was going to the Highland Golf Club in Fayetteville, NC, to attend a clinic that was to be given by the head professional.

"I really didn't want to go," Chip says with a laugh, "but she woke me up a 7 a.m. so that we could go together. It was being given on the course where Ray Floyd played as a boy."

Once he started to hit balls, he was hooked. He played all summer and the golf career of Chip Beck was well under way. By the end of the summer, he won the Pee Wee division at the club.

A journalism major at the University of Georgia, he enjoyed considerable success on the Bulldog golf team before setting his sights on the TOUR. As a senior, he was named the Athlete of the Year, and that's the first time a golfer had ever been honored at Georgia. He won six collegiate events, such as the Southern Intercollegiate three times and the All-America championship hosted by the University of Houston. He also won the Dixie Intercollegiate and was an All-America choice three years, twice being on the first team.

Incidentally, in 1973 he was nosed out of the North Cardina State interscholastic title by Scott Hoch. Twice he won the Carolinas Junior title and followed with two victories in the Carolinas Amateur championship.

Ronnie Black

EXEMPT STATUS: 1984 tournament winner

FULL NAME: Ronald Jay Black HEIGHT: 6' 2" WEIGHT: 170

BIRTH DATE: May 26, 1958 BIRTHPLACE: Hobbs, NM

RESIDENCE: North Shore CC, Portland, TX

FAMILY: Wife, Sandra COLLEGE: Lamar University

SPECIAL INTERESTS: Hunting, basketball, movies.

TURNED PROFESSIONAL: 1981 Q SCHOOL: Fall, 1981, and

CAREER EARNINGS: \$328,173 PLAYOFF RECORD: 1-0

TOUR VICTORIES: 1983 Southern Open. 1984 Anheuser-Busch

(TOTAL: 2) Classic

MONEY & POSITION: 1982-\$ 6,329-191 1983-\$ 87,524- 63

1984-\$172.636- 35

1985-\$ 61 684-109

BEST 1985 FINISHES: T12-Hertz Bay Hill Classic, Kemper Open.

1985 SUMMARY: Tournaments entered - 30; in money - 19; top ten finishes - 0; stroke average - 72.03

BEST 1985 STATISTIC: 21-birdies (332).

OTHER ACHIEVEMENTS: Winner 1976 and 1977 New Mexico State high school titles. Winner 1981 Southland Collegiate Conference.

A few days before he headed for the Southern Open in Columbus, GA, in the Fall of 1983, Ronnie Black confided: "I know I belong on the TOUR after the year I've had. I'm not satisfied, but I know I've played even better than what the money list shows

At that point, he had quietly accumulated more than \$40,000 and was assured of exempt

status for 1984. The finest was yet to come.

He was at his career best on the Green Island course and, when most people were cheering Sam Torrance, the flamboyant Scot who stopped off on his way to the Ryder Cup matches, Ronnie came from three-strokes behind the last day to tie Sam at nine-under par 271. Then, Black gained the victory with a six-foot putt for a birdle on the fourth extra hole.

It was just a warm-up for the 1984 campaign. His biggest day came on the Kingsmill course in the Anheuser-Busch Classic. He trailed Willie Wood by seven strokes entering the last round,

but he shot an eight-under par 63 to edge Wood by a stroke.

The 1985 season was a disappointing one for Black on the golf course, but it was quite a year for him overall. In addition to getting married, he also moved into a new home. It had some effect on his game.

"This was a transition year for me," stated Black. "I got married and moved into a new home so golf was not the priority it had been in the past.

"I felt like I had a real good year in 1984 and maybe I had a little letdown last year," he added. "I'm going to put in a lot of work this off season and mayby I'll get off to a good start in 1986."

Ronnie was nine-years-old when he first picked up a golf club. His father was the basketball coach at Lovington (NM) High School, so he grew up in a sports atmosphere. "Dad told me then that I couldn't go to the course until I was able to hit the ball from our front yard, across the road and over a fence on the other side. It was a shot of about 75 yards."

His older brother, James, became the head professional at Pinewood Country Club in Beau-

His older brother, James, became the head professional at Pinewood Country Club in Beaumont, TX, and as Ronnie became of age, James took him under his wing. "He récruited me for Lamar University and I worked in his shop for a while," Ronnie said. "Mostly, though, he let me play

Until he went to Lamar, he had never played on a course with bunkers or one of champion-ship caliber, but he always dreamed of someday playing on the PGA TOUR. He went to the Qualifying School in the Fall of 1981 and made it. His first stop was the Joe Garagiola-Tucson Open in January of 1982 and he recalls, "That was the very first TOUR tournament I had ever seen in person. I was low qualifier at Randolph Park with a 66 and thought I was going to knock everyone dead. I have to admit, I had a rude awakening coming

"I did a lot of watching the first year," he said, "and I definitely was intimidated. I had never seen talent like that and I had to be the greenest person ever to come on TOUR in recent years." He only won \$6,329 for the year, so it was back to the Qualifying School in the Fall. He finish-

ed 39th in his class and headed back out for the 1983 campaign.

Most important, though, when he steps on the first tee now, he has no doubts about his ability to pay on the PGA TOUR. He knows this is where he belongs.

Woody Blackburn

EXEMPT STATUS: 1985 tournament winner FULL NAME: Woody Thomas Blackburn

HEIGHT: 6' 2" WEIGHT: 180

BIRTH DATE: Luly 26, 1951 BIRTHPLACE: Pikeville, KY

RESIDENCE: Orange Park, FL

FAMILY: Wife, Brenda; Todd (1/7/80), Richard (7/28/83), Brian

(7/28/83)

COLLEGE: University of Florida (1973, Journalism)

SPECIAL INTERESTS: All sports, music

TURNED PROFESSIONAL: 1974 Q SCHOOL: Fall 1976, 1984

CAREER EARNINGS: \$290,555 PLAYOFF RECORD: 2-1



MONEY & POSITION: 1976-\$1,859-213 1980-\$ 9,319-166 1983-\$ 18 105-157 1977-\$7,600-163 1981-\$24,167-118 1984-\$ 29,074-141 1978-\$5,172-171 1982-\$54,165-84 1985-\$139.257- 57

1979-\$1 837-222 BEST 1985 FINISHES: 1-Isuzu Andy Williams San Diego Open; T7-NEC World Series of Golf.

1985 SUMMARY: Tournaments entered - 28; in money - 19; top ten finishes - 2; stroke average - 72.32.

OTHER ACHIEVEMENTS: Medalist with Bob Shearer in 1976 Q-School. Member of 1973 NCAA Championship team. All-SEC in 1973.

If you're looking for the most improved golfer on the PGA TOUR in 1985, you could put up a strong argument for Woody Blackburn as your choice.

In his first nine years on TOUR, Blackburn had only about \$150,000 although he had won a TOUR event, the 1976 Walt Disney World National Team Play Championship where he combined with Bill Kratzert to beat Gay brewer and Bobby Nichols in a playoff

However, that was his only taste of glory for several years although he did lose in a five-man playoff at the 1981 Quad Cities Open to Dave Barr.

His best season prior to 1985 was the 1982 campaign in which he won \$54,165. He fell back off the next two years, though, and in 1984 he won only \$29,074 to finish 141st on the money list. He returned to the Qualifying Tournament in the Fall of 1984 and finished in a T31 to improve his position on TOUR for the 1985 season and he took full advantage of the opportunity.

After an indifferent start, Blackburn came to life in the Isuzu-Andy Williams San Diego Open. where his opening rounds of 66-66-66 gave him the lead heading into the final round. Ron Streck caught him on Sunday though at 19-under par 269, and a playoff ensued.

Both players matched pars on the first three extra holes, but when Streck dropped his second shot into the water on the par-five 18th hole at Torrey Pines, Blackburn merely needed to play

He didn't do that, though. Instead he went for the green and made it and then made a three-putt par to clinch his first individual title.

"My purpose when I joined the TOUR was to win tournaments," said Blackburn afterward. "Just winning is enought to me; money is not the reason I'm playing golf."

After a solid career at the University of Florida where he had helped the Gators to the NCAA Championship in 1973, Blackburn was a co-medalist with Bob Shearer at the 1976 Qualifying Tournament, but it wasn't until he visited Peter Kostis at the end of 1983 season that Blackburn started to realize his potential.

"The best thing I ever did was go to see Peter Kostis," said Blackburn. "My swing is much more consistent now.

"We mainly worked on the basics," he added. "If you do the basics well, you can play pretty good. Sometimes you can get too technical."

Blackburn used his victory and a strong effort in the NEC World Series of Golf to finish 57th on the 1985 money list with \$139,257. That figure represented nearly as much as he had won on TOUR in his previous nine years.

With a new found sense of confidence, don't be surprised to see Woody Blackburn's name on the leader board many times in the future.

Phil Blackmar

EXEMPT STATUS: 1985 tournament winner

FULL NAME: Philip Arnold Blackmar HEIGHT: 6' 7" WEIGHT: 250

BIRTH DATE: Sept. 22, 1957 BIRTHPLACE: San Diego, CA

RESIDENCE: Corpus Christi. TX

FAMILY: Wife, Carol; Kristin (3/21/84); Kelli Michelle (9/20/85)

COLLEGE: University of Texas (1979, Finance)

SPECIAL INTERESTS: Fishing

TURNED PROFESSIONAL: 1980 Q SCHOOL: Fall, 1984 CAREER EARNINGS: \$198.537 PLAYOFF RECORD: 1-0

BEST 1985 FINISH:

TOUR VICTORIES: 1985 Canon Sammy Davis, Jr.-Greater Hartford Open

(TOTAL: 1)

MONEY & POSITION: 1984-\$ 3,374-T209

BEST 1985 FINISHES: 1-Canon Sammy Davis, Jr.-Greater Hartford Open; T5-Seiko-Tucson Match Play

Championship; T8-Houston Open, Byron Nelson Classic;

1985 SUMMARY: Tournaments entered -27; in money -16; top ten finishes -4; stroke average -72.39.

BEST 1985 STATISTIC: 3-Eagles (11).

OTHER ACHIEVEMENTS: All-Southwest Conference three years. ... Winner of 1983 Missouri State Open. Won four mini-tour events. . second at 1985 National Long Drive

championship...second at 1984 Qualifying Tournament.

At 6' 7" and 250 pounds, Phil Blackmar had just the kind of year that you'd expect from someone of that stature - big.

The rookie from Corpus Christi broke onto the PGA TOUR scene in a big way becoming only the 12th rookie in TOUR history to win over \$100,000 and he collected a victory along the way

The victory came at the Canon Sammy Davis, Jr-Greater Hartford Open where he won in a playoff with Jodie Mudd and Dan Pohl by birdieing the first extra hole. The win was worth \$108,000 and while it may have surprised some people to see a rookie win, it didn't especially surprise Blackmar.

"It wasn't really a surprise, but I hadn't planned on it, either," said Blackmar. "I did know that if I got hot, I could win. It's just a question of being lucky and getting hot at the right time

Phil started in the game as a youngster and he had a teacher with good credentials - his father. Phil's dad won the National Lefthanders title in 1965 and he introduced Phil to the game.

In fact, Phil's dad caddied for him during the early part of the season last year and Phil says that it won't be the last time, either.

"I wanted to take him to the West Coast last year until I got my feet on the ground," he said. "He'll continue to caddy for me in all of the big tournaments for quite some time.

Phil was a three-time All-Southwest Conference selection while at the University of Texas and he enjoyed similar success on the mini-tour circuit after graduation from UT in 1979.

He won four mini-tour events and he also collected the 1983 Missouri State Open championship before attending the Fall, 1984 Qualifying Tournament.

He performed splendidly at the final Qualifying Tournament in the Palm Springs, CA, area shooting rounds of 69-72-70-66-70-72—419 to finish one shot in back of medalist Paul Azinger.

With his TOUR card firmly in hand, Blackmar headed out on TOUR with a good attitude and a plan of attack.

"I recognize my limitations, I'm not one of the pure strikers out here," said the biggest man on TOUR. "However, when I get hot I'm going to try and run the table."

After tying for eighth at both the Houston Open and the Byron Nelson Classic, Blackmar did just that at the Canon Sammy Davis, Jr.-Greater Hartford Open.



Ken Brown

EXEMPT STATUS: 113th on 1985 money list

FULL NAME: Ken Brown HEIGHT: 6' WEIGHT: 155

BIRTHDATE: January 9, 1957 BIRTHPLACE: Harpenden,

Hertfordshire. England.

RESIDENCE: Harpenden, England

FAMILY: Wife, Dawn

SPECIAL INTERESTS: Gardening

TURNED PROFESSIONAL: 1975 Q SCHOOL: Fall, 1983

CAREER EARNINGS: \$106,763

BEST-EVER FINISH: T2-1984 Pensacola Open

MONEY & POSITION: 1984-\$47,625-112 1985 - \$59.138 - 113

BEST 1985 FINISHES: T12-Texas Open, Pensacola Open.

1985 SUMMARY: Tournaments entered - 23; in money - 16; top ten finishes - 0; stroke average - 71.55.

BEST 1985 STATISTIC: 12-sand saves (.520).

OTHER ACHIEVEMENTS: Member 1977, 1979, 1983 and 1985 European Ryder Cup team. Member

Scotland's 1977, 1978, 1979, 1983 World Cup team. Winner 1978 Irish Open; 1983 Dutch Open and Kenya Open; 1984 Glasgow Classic; 1985 Four Star Na-

tional Pro-Celebrity (England).

Ken Brown has enjoyed success on his home tour in Europe and now he would like to enjoy the same level of success on the PGA TOUR. During the last two years, he split his time, travelling back and fourth across the pond. Both years, he has needed strong finishes at the end of the year to qualify for exempt status.

"Last year, I wanted to play well enough on the European tour to make the Ryder Cup team. I did that, especially after I won the Four Star National Pro-Celebrity tournament."

It was his fourth Ryder Cup experience but this one was the best since the European team

upset the United States at the Belfry Club in England.

As a result of his shuttling, however, he didn't play as well on the PGA TOUR as he knows he can. When he did come back in mid-September, he played well and easily clinched his position among the leading 125 money winners.

In 1986, he said he plans to concentrate more on the U.S. tour. "I don't think I'm the type

of player who can win two-or-three times in a year," he said, "but I feel I'm good enough to win over

here."

Two years ago, when he headed for the Pensacola Open, which was the final official event of the year, he was in 151st place on the money list. He played exceptionally well, finishing in a tie for second place and earning \$26,400. He leaped into 112th place.

"Once you get into the heat of it," he said, "you bear down more. I knew I had to play well at Pensacola and at the end of lastyear, too, so I think you tend to concentrate more on every shot. Earlier in the year, I was trying to do too many things."

Ken started in the game at age 12. There was a golf course nearby his home, and he said, "It was a natural thing to go over there and caddy and play."

When he was 15-years old, he thought he'd like to play on the professional tour, and did turn pro when he was 18. He worked in a golf shop for a year, and then headed ou on the British/European circuit.

He advanced rapidly, and as a 20-year old in 1977, found himself on the Ryder Cup team for the matches against the U. S. at Royal Lytham in England. He won the Irish Open in 1978 and again played in the Ryder Cup competition in 1979.

During his first six years, he only had the one victory but a lot of good finishes. "I was putting too much pressure on myself, especially the last day," he explained, "Once I learned to relax, I played much better"

much better.

Three years ago, after winning the Dutch and Kenya Opens, he decided to give the PGA TOUR a try. In the Qualifying School in the Fall, he tied for 20th place. Two years ago, in a break from the U. S. tour, he won the Glasgow Classic.

George Burns, III

EXEMPT STATUS: 1985 tournament winner

FULL NAME: George Burns, III
HEIGHT: 6' 2" WEIGHT: 195

BIRTH DATE: July 29, 1949 BIRTHPLACE: Brooklyn, NY

RESIDENCE: Fox Hollow G&CC, Baiting Hollow, NY FAMILY: Wife, Irene; Kelly Ann (4/2/76); Eileen (8/25/80) COLLEGE: Univ. of Maryland (1972, Phys. Ed. & Recreation)

SPECIAL INTERESTS: Traveling, reading

TURNED PROFESSIONAL: 1975 Q SCHOOL: Fall 1975 CAREER EARNINGS: \$1,327,845 PLAYOFF RECORD: 0-2

TOUR VICTORIES: 1979 Walt Disney World Team Championship (TOTAL: 3) (with Ben Crenshaw).1980 Bing Crosby National Pro-Am.1985 Bank of Boston Classic.



1978-\$ 71,498- 38 1982-\$161,664- 16 1979-\$107,830- 33 1982-\$ 62,371- 83

BEST 1985 FINISHES: 1 – Bank of Boston Classic; T2 – Manufacturers Hanover Westchester Classic; T4 – Memorial, Buick Open; T7 – St. Jude Memphis Classic.

1985 SUMMARY: Tournaments entered - 29; in money - 24; top ten finishes - 5; stroke average - 71.37

OTHER ACHIEVEMENTS: Winner 1973 Canadian Amnateur and 1974 Porter Cup, North-South Amateur, and New York State Amateur. As professional, won 1975 Scandinavian Open and 1975 Kerrygold (Ireland). 1975 Walker Cup team and 1975 World Amateur.

When George Burns suffered through a disappointing 1983 season, he put himself to work on his game. The 1984 season paid dividends on that effort, but last year made all the work seem worthwhile.

Last year saw Burns pick up his first victory in five years when he tore up the field at the Bank of Boston Classic where his scores of 67-66-68-66—267 gave him a six-shot victory. Earlier in the season he lost in a playoff at the Manufacturers Hanover Westchester Classic to Roger Maltbie. In all, it was his best year ever as he won \$223,352.

"Everything just sort of came together," Burns recalled. "I'd been working hard on my game and it paid off. I drove the ball well, hit a lot of greens and putted well."

Burns credits Jim Flick with helping him get his swing on track saying, "I really didn't know how to play with the swing I had."

George's first victory came in 1979 at the Walt Disney World National Team Play event and he had Ben Crenshaw for a partner. At the time, he said Ben gave him the boost he needed, and certain it would pay off, confidence-wise.

Early the next year, it did just that as he won the Bing Crosby National Pro-Amateur and soared on to a \$219,928 year.

Burns was too busy playing all sports in high school on Long Island to concentrate on golf. He lettered in football and basketball and entered the University of Maryland with the primary purpose of playing football, in addition to earning a degree.

He was a defensive end for the Terps, but recalls, "I realized I wasn't going to go anywhere in football," He concentrated on golf from his freshman year forward.

However, it was a full year after his graduation before he blossomed as a force in amateur golf. While working for two years in the New York City area in sales and promotion, he had a chance to play often, and in 1973 he won the Canadian Amateur. The following year Burns won the Porter Cup, North-South Amateur and the New York State Amateur.

Burns was selected to play on the Walker Cup team in 1975 and also on the U.S. side in the World Amateur team championship. "Playing for my country on those teams always will be among the biggest enjoyments I've had in sports," he says.

Rex Caldwell

EXEMPT STATUS: 114th on 1985 money list

FULL NAME: Rex Allen Caldwell HEIGHT: 6' 2" WEIGHT: 195

BIRTH DATE: May 5, 1950 BIRTHPLACE: Everett, Wash. RESIDENCE: Abilene, TX; plays out of Santa Maria GC, Baton

Rouge, LA

FAMILY: Wife: Jana; Nerissa (5/1/75); Nyle (6/6/79) and Michael (1/9/77); Shannon (4/1/79)

COLLEGE: San Fernando Valley State SPECIAL INTERESTS: Basketball, jogging

TURNED PROFESSIONAL: 1972 Q SCHOOL: Fall, 1974

CAREER EARNINGS: \$839,267 PLAYOFF RECORD: 0-2

TOUR VICTORIES: 1983 LaJet Classic

MONEY & POSITION: 1975 - \$ 3,094 - 178 1976 - \$24,912 - 87 1977 - \$11,693 - 137 1979-\$96,088- 36 1980 - \$64,859 - 62 1981 - \$33,945 - 102 1982 - \$64,622 - 68 1984-\$126,400-53 1985-\$ 58,689-114 1978-\$68 451- 42

BEST 1985 FINISHES: T4-Isuzu Andy Williams San Diego Open. T5-Bing Crosby National Pro-Am.

1985 SUMMARY: Tournaments entered - 29; in money - 14; top ten finishes - 2; stroke average - 72.70.

BEST 1985 STATISTICS: 5 sand saves (.591); 6 putting (28.91).

OTHER ACHIEVEMENTS: College Division All-American, 1971 and 1972. Winner 1978 California State Open. Winner of 1983 World Cup team title with John Cook as partner.

Rex Caldwell was tied for the lead after three rounds of the 1983 Las Vegas Pro-Celebrity Classic, and he made it very clear what he wanted to do.

"I want to win," he said. "I've been on the TOUR for nine years now, and I think I'm the only guy out here who hasn't won. Just one week, I would like to be able to say I was the best; I beat them all. I don't care about the money. They can give me just \$10 if they want. I want to win."

He didn't have to wait long. He finished second for the fourth time in the year at Vegas; but the very next week, he won in his new home town of Abilene, TX, in the LaJet Golf Classic.

Rex simply went out and won it. He was six-strokes behind Lee Trevino going into the windy final day, and proceeded to shoot a nifty little six-under par 66 for a six-under par total of 282. He put his number on the board early and no one could catch him. Trevino finished second, one-shot behind.

"It's the thrill of a lifetime," he said. "I'm kind of speechless, and as you know, that's unusual for me." He said of the 66, "Yes, under the circumstances, it was the best round of my life.

Earlier in 1983, Rex gained national attention for finishing second three straight weeks, twice losing in playoffs. Keith Fergus bumped him on the first extra hole in the Bob Hope Classic. Bob Gilder needed eight extra holes to beat him in the Phoenix Open, and the he tied for second in the Bing Crosby

Incidentally, when he did win LaJet, he accepted his check for \$63,000. Interestingly enough, the biggest check of his career came the week before when he was second to Fuzzy Zoeller in Las Vegas. \$81.000.

In December of 1983, he joined with John Cook to represent Uncle Sam in the World Cup competition, and they combined to win the team title.

Rex went over the \$100,000 mark again in 1984 but his driving cost him more. "I broke the driver I had been using for six years," he said, "and couldn't find a replacement." He came on strong toward the end of the year and made it his second most profitable.

After he joined the TOUR for the start of 1975, he experienced three slow years and blamed most of it on his putting. After three-putting himself out of the 1978 Hawaiian Open, he went home and spent an entire week practicing his putting, from dawn to dusk, as he said. He went to the Bob Hope Desert Classic the next week and finished fourth, and has been cruising ever since.

Rex started to play the game at age 14. He was convinced that this was his game after a few trips to the club with father. He made the Lompoc (CA) High School team as a sophomore.

After two years at junior college, he earned a golf scholarship to San Fernando Valley State and began to take his game seriously. He had dreams of playing on the PGA TOUR, but it wasn't until after he worked one summer at the Arnold Palmer Golf Academy at Stratton, CT, and then spent two years on the mini-tours that he felt his game was ready

He entered the 1974 Fall Qualifying School and made it.

Billy Casper

EXEMPT STATUS: Winner 1959 United States Open

FULL NAME: William Earl Casper, Jr. HEIGHT: 5' 11" WEIGHT: 215

BIRTH DATE: June 24, 1931 BIRTHPLACE: San Diego, CA

RESIDENCE: Mapleton, UT; Club Affiliation: Gleneagles CC,

Delray Beach, FL

FAMILY: Wife, Shirley Franklin; Linda (8/11/57); William (11/2/58); Robert (7/14/60); Byron (2/24/68); Jennifer (4/31/68); Judith (4/31/68); Charles (3/3/70); David (4/29/73); Julia (6/1/74); Sarah (5/3/75); Tommy (12/25/76); six grandchildren.

SPECIAL INTERESTS: Fishing, church work, family activities. TURNED PROFESSIONAL: 1954 JOINED TOUR: 1955

CAREER EARNINGS: \$1,686,458 PLAYOFF RECORD: 8-8



TOUR VICTORIES: 1956 Labatt 1957 Phoenix, Kentucky Derby. 1958 Bing Crosby, New Orleans, Buick, (TOTAL: 51)

Havana. 1959 U.S. Open, Portland, Lafayette, Mobile. 1960 Portland, Hesperia, Orange County, Bakersfield. 1961 Portland. 1962 Doral, "500" Festival. 1963 Bing Crosby, Insurance City. 1964 Doral, Colonial, Seattle, Almaden. 1965 Bob Hope, Insurance City, Western, Sahara. 1966 U. S. Open, San Diego, "500" Festival, Western 1967 Canadian, Carling. 1968 Los Angeles, Greensboro, Colonial "500" Festival, Hartford, Lucky. 1969 Bob Hope, Western, Alcan. 1970 Los Angeles, Masters, IVB-Philadelphia, Avco. 1971 Kaiser. 1973 Western Open, Sammy Davis, Jr.-Greater Hartford Open. 1975 New Orleans Open.

```
MONEY & POSITION: 1955-$ 3,253- 58
1956-$ 18,733- 12
                                           1966-$121,944-
                                                                   1977-$ 28,929- 85
                                           1967-$129,423- 3
                                                                   1978-$ 13,310-128
                   1957-$ 20,807- 9
                                          1968-$205,168- 1
                                                                   1979-$ 11,840-146
                   1958-$ 41,232- 2
                                           1969-$104,689- 10
                                                                   1980-$
                   1959-$ 33,899- 4
                                           1970-$147,372- 2
                                                                   1981-$
                                           1971-$107,276- 10
                   1960-$ 31.060- 4
                                                                   1982-$
                                                                           1,110-242
                                                                   1983 - Did not play
                   1961-$ 37,766- 4
                                           1972-$ 55,455- 41
                   1962-$ 61,842-
                                           1973-$129,474- 8
                                                                   1984-$
                   1963-$ 32,726- 11
                                          1974-$ 66,175- 35
                                                                   1985-$ 1,730-231
                   1964-$ 90,653- 3
                                           1975-$102,275- 14
                   1965-$ 99,931- 3
                                           1976-$ 47,931- 59
```

SENIOR PGA TOUR SUMMARY

SENIOR PGA TOUR VICTORIES (5): 1981 U.S. National Seniors*. 1982 Shootout at Jeremy Ranch, Merrill Lynch/Golf Digest Commemorative Pro-Am. 1983 U.S. Senior Open. 1984 Senior PGA TOUR Roundup, Legends of Golf (with Gay Brewer). *Unofficial.

1985 SUMMARY: Tournaments entered - 23; top ten finishes - 16; stroke average - 71.46.

1985 EARNINGS: \$154,232 SR. TOUR PLAYOFF RECORD: 2-2 CAREER EARNINGS (Regular/Senior TOURS combined): \$2,236,075.

OTHER ACHIEVEMENTS: 1966 and 1970 PGA Player of the Year, Winner 1960, 1963, 1965, 1966, and 1968 Vardon Trophy. Winner 1974 Lancome (France) and 1975 Italian Open. 1961 through 1975 Ryder Cup team. Won 1977 Mexican Open. Captain. 1979 Ryder Cup team. Member PGA Hall of Fame and World Golf Hall of

There have been so many highlights in the brilliant career of Billy Casper that it is difficult to know where to begin. One thing is for certain: he has found a new life on the Senior PGA TOUR. Two of his great victories came in the 1959 and 1966 United States Open Championships, and to help make his record complete, he won the U.S. Seniors' Open in 1983.

One of the great players of all time, Billy won 51 tournaments on the regular TOUR from 1956 through 1975. He played on eight straight Ryder Cup teams and, in 1979, was honored to serve as the Captain of the U.S. team. Twice he has been the Player-of-the-Year.

Arnold Palmer was the first man to pass the \$1 million mark in TOUR earnings, and Billy was the second, reaching the figure in 1970.

was the second, reaching the figure in 1970.

There have been few in the game any better than this Hall of Famer.

Tze-Chung Chen

EXEMPT STATUS: 98th on 1985 money list

FULL NAME: Tze-Chung Chen HEIGHT: 5' 10" WEIGHT: 145

BIRTH DATE: June 24, 1958 BIRTHPLACE: Taipei, Taiwan

RESIDENCE: Taipei, Taiwan

SPECIAL INTERESTS: Music, fishing

TURNED PROFESSIONAL: 1980 Q SCHOOL: 1983

CAREER EARNINGS: \$209.462

BEST-EVER FINISHES: T2-1983 Kemper Open (Lost playoff to

Fred Couples) - 1985 U.S. Open.

MONEY & POSITION: 1983-\$79,030-68

1984-\$54,570-100

1985-\$ 75,862-98

BEST 1985 FINISH: T2-United States Open

1985 SUMMARY: Tournaments entered -18; in money -12; top ten finishes -1; stroke average -71.31.

BEST 1985 STATISTIC: 8-par breakers (.202)

OTHER ACHIEVEMENTS: Winner, 1981 Sapporo (Japan) Open. Lost two tournaments in playoffs. 1981

Asian International Open and 1981 KBC Augusta (Japan) Open.

Tze-Chung Chen was 17-years old when he started to play golf in his native Taiwan, but eight years later, he found himself challenging the finest players in the world.

He gained a certain level of notoriety when he tied for the lead in the 1983 Kemper Open with four other players, only to lose in the playoff to Fred Couples. He gained world-wide attention at the 1985 United States Open championship at Oakland Hills, Michigan.

He equaled the competitive course record with a first-day five-under par 65. He added a 69 for a six-under par 134 and held a one-stroke lead after two rounds. He increased it to two strokes over Andy North after another 69 put him at seven-under par 203.

His dream came to a shattering halt on the fifth hole when he suffered a quadruple-bogey eight (at one point he double hit the ball trying to pitch from deep rough) and then bogeyed the next three. He finished the day with a 77 and finished in a tie for second place with Denis Watson and Dave Barr, one stroke behind the new champion, North.

T.C., as he generally is known, finished fifth in the Qualifying School in the Fall of 1982 and went on to have a very successful first year in 1983. In fact, the only player who did better from the particular class was Ronnie Black.

The TOUR is very hard," he said, "and a difficult way to make money. For me, travel and transportation was the biggest problem my first year because I had to go pretty much on my own:

His older brother, Tze-Ming Chen, started him in the game, and he still does very well on the Asian/Japan Tours. In the fall of 1983, Tze-Ming won the Dunlop Phoenix tournament in Japan by defeating Tom Watson in a playoff. Tze-Ming qualified for the 1984 World Series of Golf, and during the week at Firestone Country Club, T.C. caddied for his brother.

The Chens lived near a golf course in Taipei, and he said, "everyday, I would watch people play golf, and then I would caddy for my brother.

He progressed so rapidly, that in 1980, he was selected to play on Taiwan's World Amateur Cup team and competition was held in Pinehurst. "I finished second to Hal Sutton," he said proudly.

He turned professional just after that, and played on the Asian Tour for two years, "I thought it would be good for me to come over here and try for the experience," he said. Driving the ball is his strong point. "I'm not very long, but I can hit it straight," he said.

When he needs help he goes to his brother, but it is difficult since he is so far away. "It takes 15 hours from Los Angeles," he pointed out. It will be easier this year since T.M. is also playing on the PGA TOUR

Bobby Clampett

EXEMPT STATUS: 94th on 1985 money list **FULL NAME:** Robert Daniel Clampett, Jr. **HEIGHT:** 5' 10" **WEIGHT:** 146

BIRTH DATE: April 22, 1960 BIRTHPLACE: Monterey, CA RESIDENCE: Cary, NC; plays out of Carmel Valley Ranch, CA

FAMILY: Wife, Ann

COLLEGE: Brigham Young University (Associates in French,

1980)

TURNED PROFESSIONAL: 1980 JOINED TOUR: August, 1980 CAREER EARNINGS: \$589.034 PLAYOFF RECORD: 0-2

TOUR VICTORIES: 1982 Southern Open

(TOTAL: 1)

MONEY & POSITION: 1980-\$ 10,190-163

1981-\$184,710- 14 1983-

1982-\$184,600-17 1983-\$ 86,575-64 1984 - \$41.837 - 117 1985 - \$81.121 - 94

50,373-04

BEST 1985 FINISHES: T4-Western Open. T6-Southern Open.

1985 SUMMARY: Tournaments entered - 30; in money - 21; top ten finishes - 2; stroke average - 71.74.

BEST 1985 STATISTIC: 2-putting (28.634).

OTHER ACHIEVEMENTS: Winner 1978 and 1980 California State Amateur. Low Amateur, 1978 U.S. Open. winner 1978 World Amateur medal. Three-time All-American, 1978 through

1980. Two-time winner Fred Haskins Award, presented to top collegiate player. Winner, 1978 Western Amateur and 1980 Sunnehanna Amateur. Medalist, 1981

U.S. vs. Japan Team Matches.

Few players have come on the PGA TOUR with the fanfare that greeted Bobby Clampett back in the summer of 1980. During the next two years, he proceeded to demonstrate how genuine his credentials really were.

In 1981, he finished second four times, twice losing in playoffs. His first victory came near the end of 1982 in the Southern Open. It seemed likely that his star would shine brightly for many years.

His consistency level slipped in 1983 and 1984. He said, "I probably learned more about golf and my game (in 1984) than during any previous year of my career."

He always has been one of the keenest students of the game. "This past year, I showed some progress over 1984, mostly in ball-striking, and if I can continue with this progress, I should see some real positive signs in the next year or so. I'll continue to work hard at it."

Bobby joined the TOUR in August of 1980. His big check came in the Buick Open, when he won \$7,250 and that, added to his previous winnings, provided more than enough to meet the minimum money guideline of \$8,000 that was needed to become a member without going through the rigors of the Qualifying School.

Bobby started to play golf at age 10, using his father's old clubs. Lee Martin, who was the pro at the Carmel Valley Ranch at the time, gave him his first lessons. "I worked at the club, doing odd jobs," he recalls, "and my pay was playing privileges. Mainly, I picked up range balls."

When he was 13, Ben Doyle assumed duties at the club, and he became Bobby's tutor-and he still is.

He started playing tournament golf at age 11, and the next summer, he made a big decision. "I gave up a chance to be a starting pitcher on a Little League team to concentrate on golf," he recalls.

He was successful in California Junior golf, and in 1976 and 1977, he was the state's leading point getter. In 1977, he won the California State junior title.

He moved on to Brigham Young University, where, for three years, he worked on his golfing skills and his education. "I wanted that balance," he said, "and that is why I chose BYU."

He received an associates degree in French in 1980, and speaks the language fluently.

Since he played in six tournaments in 1980, he was not eligible for rookie-of-the-year honors in 1981. However, Bobby Clampett is destined to win many other honors in golf before he leaves the tournament trail.

Lennie Clements

EXEMPT STATUS: 120st on 1985 money list

FULL NAME: Leonard Clyde Clements
HEIGHT: 5' 8 " WEIGHT: 160

BIRTH DATE: January 20, 1957 BIRTHPLACE: Cherry Point,

NC

RESIDENCE: San Diego, CA

FAMILY: Wife, Jan; Elizabeth (11/19/83). COLLEGE: San Diego State University

SPECIAL INTERESTS: Jogging, collecting golf clubs, all sports.

TURNED PROFESSIONAL: 1980 JOINED TOUR: April, 1981 CAREER EARNINGS: \$172,113.

BEST-EVER FINISH: T3-1983 Miller High Life QCO.

BEST-EVER FINISH. 13-1903 WILLER FIIGHT EILE QUO

MONEY & POSITION: 1981-\$7,766-178 1983-\$44,455-110

1982-\$44,796-97 1984-\$25,712-146

BEST 1985 FINISH: T7-Bank of Boston Classic

1985 SUMMARY: Tournaments entered -24; in money -16; top ten finishes -1; stroke average -72.10

BEST 1985 STATISTIC: 52-driving accuracy (.668)

OTHER ACHIEVEMENTS: Winner 1975 California State High School championship; medalist 1979 California State Amateur; winner 1979 Southwestern Amateur. Winner of five collegiate

nia State Amateur, winner 1979 Southwestern Amateur. Winner of five collegiate events. Two-time All-American choice. Winner 1982 Timex Open in France; 1983

1985-\$49.383-120

Sahara Nevada Open.

Lennie Clements is another of those fellows who was so determined that he would make in onto the PGA TOUR, that he worked exceptionally hard until he did. And, when he earned his TOUR card in April of 1981, he proved he belonged.

He earned the right to play in the big time the hard way. After failing to make it in the TOUR school, he made it via the Open Qualifying, finally meeting the minimum money guideline in his 10th and final chance at the Magnolia Classic. He won \$3,150 there after a tie for fifth, and became a member the next week at the Tallahassee Open.

This past year turned out to be his finest in several different areas. He not only won more money than ever, but he was pleased with his consistency. He made a higher percentage of cuts and added, "I know I had more rounds in the 60s. Several weeks, one bad round would cost me a higher finish."

He had two strong finishes in 1982 on two of the toughest courses on TOUR. He tied for fourth in the Glen Campbell-Los Angeles Open after making five straight birdies in the last round en route to a closing 66 at the Riviera Country Club.

He tied for fifth place in the Colonial National Invitation. He was informed on the Tuesday morning of the tournament that he was in the field and he proceeded to shoot 66-69 at the Colonial Country Club to take the lead by one stroke over Jack Nicklaus and Tom Kite.

He said it was a special treat to be paired with Nicklaus for the third round, but before play began, he was asked if he knew Jack. Grinning, he replied, "I met him once at Pebble Beach, but I'm sure he doesn't remember me."

He said he has been working to lengthen his game off the tee. "I've made a couple of other positive changes in my swing, changes I had to make to stay on TOUR."

Two fellows from San Diego, Jack Harden and Ben Stewart, have been the most instrumental in molding his game. Driving, short irons and putting are the strong points, and, when things are going well, he plays the ball left to right.

Russ Cochran

EXEMPT STATUS: 87th on 1985 money list.

FULL NAME: Russell Earl Cochran
HEIGHT: 64 WEIGHT: 160

BIRTH DATE: October 31, 1958 BIRTHPLACE: Paducah, KY

RESIDENCE: Paducah, KY

FAMILY: Wife, Jackie; Ryan (9/4/83); Russell Reed (9/28/85).

COLLEGE: University of Kentucky SPECIAL INTERESTS: Basketball

TURNED PROFESSIONAL: 1979 Q SCHOOL: Fall, 1982

CAREER EARNINGS: \$228,641

BEST-EVER FINISH: T2-1984 B. C. Open.

MONEY & POSITION: 1983-\$ 7.968-188

1984-\$133,342- 51

1985-\$ 87.331- 87

BEST 1985 FINISHES: T3-St. Jude Memphis Classic; T4-Houston Open; T8-Byron Nelson Classic.

1985 SUMMARY: Tournaments entered - 27; in money - 14; top ten finishes - 3; stroke average - 72.09

BEST 1985 STATISTIC: 33-greens in regulation (.670).

OTHER ACHIEVEMENTS: Winner of two Tournament Players Series events in 1983, Magnolia Classic and Greater Baltimore Open. He won \$100,863 in eight events to be the leading money winner. Winner 1975 Kentucky State High School Championship.

It is safe to say Russ Cochran is the finest lefthanded golfer on the PGA TOUR and probably is the best since Bob Charles of New Zealand was winning TOUR events in the 60's and early 70's.

The Tournament Players Series in 1983 gave him the break he needed for 1984, and he certainly made the most of his opportunity. He won \$133,342 with a tie for second place in the B.C. Open his best.

"The Magnolia Classic (opposite the Masters Tournament) was the first of the Tournament Players Series. I wanted to go there to see how I would do, but if I didn't do well, I would have to go home and try to find a sponsor for the rest of the year. I was hoping to get a sponsor's exemption at Magnolia, and I did."

The result was a victory and a check for \$27,000, setting him up for the rest of the year.

He only won \$7,968 in 18 regular TOUR events, but he added another victory in the Greater Baltimore Open on the TPS circuit and won \$100,863 in eight starts. He was the leading money winner and thus gained exempt status on the regular TOUR for 1984.

This past season was a little bit disappointing to Russ as he made most of his money in three events - a T3 at Memphis, a T4 at Houston and a T8 at the Byron Nelson.

"I made the bulk of my money in three events and didn't do much the rest of the year," said Cochran. "I wasn't healthy enough to be as consistent as I was in 1984, but I'm excited about my new son (Russell L, Reed) and I'm looking forward to getting back on track this year."

Russ started in golf when he was about 10-years-old. He used to go to a neighboring course with his older brother. A couple of years later, when he won a state age-group tournament, he truly was hooked. He played junior golf in the area and then through high school, winning the state scholastic title in 1975. He went to the University of Kentucky and played for three more years.

"I had friends who were playing the mini-tours, so I decided to give it a try," he recalls. "I went to the TOUR school but didn't make it until my third try in the Fall of 1982."

Oh, yes, he does play lefthanded. "When I was younger, I used ladies' clubs because they were the only lefthanded ones I could find. Several people told me I should switch around and try to play right-handed, but no one made a real effort to change me, so I stayed with it. I do everything left-handed, anyway."

Including, as it turned out, accepting healthy checks on the PGA TOUR.

Jim Colbert

EXEMPT STATUS: 88th on 1985 money list

FULL NAME: James Joseph Colbert HEIGHT: 5'9" WEIGHT: 165

BIRTH DATE: March 9, 1941 BIRTHPLACE: Elizabeth, NJ

RESIDENCE: Las Vegas. NV

FAMILY: Wife, Marcia; Debbie (9/25/59); Christy (11/24/61); Kelly

(7/19/65)

COLLEGE: Kansas State University (1964, Political Science)

SPECIAL INTERESTS:

TURNED PROFESSIONAL: 1965 Q SCHOOL: 1965
CAREER EARNINGS: \$1,427,677 PLAYOFF RECORD: 2-0



TOUR VICTORIES: 1969 Monsanto Open. 1972 Greater Milwaukee Open. 1973 Greater Jacksonville
(TOTAL: 8) Open.1974 American Golf Classic. 1975 Walt Disney World Team Championship (with Dean Refram). 1980 Joe Garagiola-Tucson Open. 1983 Colonial National Invitation,

MONEY & POSITION: 1966-\$ 1,897-139	1973-\$68,891- 38	1980-\$150,411-21
1967-\$25,425- 46	1974-\$96,734- 21	1981-\$100,847-38
1968-\$12,171-104	1975-\$50,111- 45	1982-\$ 80,804-50
1969-\$43,693- 41	1976-\$52,722- 55	1983-\$223,810-15
1970-\$49,212- 45	1977-\$20,102-106	1984-\$110,875-64
1971-\$42,743- 59	1978-\$46,260- 70	1985-\$ 86,214-88
1972-\$85.302- 23	1979 - \$91 139 - 40	

BEST 1985 FINISHES: 5-Texas Open. T8-Georgia-Pacific Atlanta Golf Classic. T9-Canadian Open.

1985 SUMMARY: Tournaments entered - 24; in money - 15; top ten finishes - 3; stroke average - 71.66.

BEST 1985 STATISTIC: 45-driving accuracy (.673).

OTHER ACHIEVEMENTS: 1974 to 1976, and 1981 to 1983, member Tournament Policy Board. Re-elected to Policy Board in Fall of 1983.

Jim Colbert set a couple of goals when 1983 started and for a fellow heading for his 42nd birthday and 18th year on the PGA TOUR, they seemed rather lofty. He wanted to win at least two tournaments during the year and also \$200,000.

"They were not pipe dreams," he said, event though he had never accomplished either one during his career. He even went so far as to promise his secretary that if he achieved them, he would give her an all-expense paid vacation to Hawaii.

Well, she got her trip because Jim did have the greatest year of his life, winning the Colonial National Invitation after a playoff with Fuzzy Zoeller, and then the Texas Open in San Antonio. He also raked in \$223,810.

He knew that sooner or later he would win in San Antonio. It has a special place in his heart. It was there in 1966 that he won his first check as a member of the TOUR, and it was there in the 1982 Texas Open that he went over the \$1 million mark in career earnings.

He went over the \$100,000 mark for the fourth time in his career in 1984 but he slipped just under the mark in 1985. He said of last year, "It was a good year for our golf course business (in Las Vegas) but not so good for my golf game. I just didn't devote enough time to it."

Jim was an all-state football player in Kansas and went to Kansas State University on a scholarship, but he switched to golf full-time when he lost his desire for combat after his freshman year.

He won the Kansas State junior golf title at age 11, so he knew at an early age he could play this game, too. He was second in the 1964 NCAA tournament and won the 1965 Kansas Amateur. That fall, he went to the TOUR's Qualifying School and made it.

The first victory was a long time coming, in the 1969 Monsanto Open in Pensacola. His most memorable victory might have been in the 1974 American Golf Classic at Firestone Country Club in Akron. He had to defeat Raymond Floyd, Gay Brewer and Forrest Fezler in the playoff.

The next few years, Jim suffered with knee and back problems, but he continued to work hard at his game, grinding out whatever he could. His perseverance finally paid off in 1979 and he has been playing well since.

He has served four terms as a member of the TOUR's Policy Board as a Player Director. His first term was in 1974-to-1976, and he was re-elected to his last term in the Fall of 1983.

Frank Conner

EXEMPT STATUS: 103rd on 1985 money list

FULL NAME: Frank Joseph Conner HEIGHT: 5' 9" WEIGHT: 180

BIRTH DATE: January 11, 1946 BIRTHPLACE: Vienna, Austria

RESIDENCE: San Aritonio, TX

FAMILY: Wife, Joy; Michelle (5/9/73); Nicole (1/28/75)

COLLEGE: Trinity University (1969, Business Administration)

SPECIAL INTERESTS: Tennis

TURNED PROFESSIONAL: 1971 Q SCHOOL: 1974 CAREER EARNINGS: \$476,042 PLAYOFF RECORD: 0-2

BEST-EVER FINISHES: 2-1982 Sea Pines Heritage; T2-1979 New Orleans Open, 1981 Quad Cities

Open, 1984 Bank of Boston Classic.

MONEY & POSITION: 1975-\$ 4,418-165

1976-\$ 9,273-147

1977-\$15,138-122 1978-\$11,325-136

1982-\$72,181-58

1983-\$71,320- 75 1984-\$55,405- 98

1985-\$68,804-103

BEST 1985 FINISHES: T7-Anheuser-Busch Golf Classic. T10-Bank of Boston Classic.

1985 SUMMARY: Tournaments entered - 33; in money - 20; top ten finishes - 2; stroke average - 72.28.

1979-\$46.020-87

1980-\$37,149-87

1981-\$85,009-51

BEST 1985 STATISTIC: 5-putting (28.86).

OTHER ACHIEVEMENTS: Winner 1982 King Hassan Open in Morocco.

There are only two men in sports who can claim they have played in United States Open Championships in golf and tennis. Frank Conner is one of them and Ellsworth Vines is the other.

While Frank started to play tennis as a 10-year old in Belleville, IL, he didn't begin to swing the clubs until 1970, when he was 24 years old.

"When I decided to switch to golf," he says, "I did so with the intention of being a professional. I felt I wasn't going anywhere in tennis, beyond what I had already done."

As a sophomore and junior at Trinity University, he was an All-American choice in tennis. He won the National Junior tennis title at age 17 and played in three Opens at Forest Hills.

During the transition period, he would teach tennis at Northern Hills Country Club in San Antonio five days a week, and play the mini-tour golf series that was in San Antonio the other two. When that series was completed, he moved on to the mini-tours in Phoenix area, and was quite

"I knew then that I could earn money playing golf, but not that much playing tennis," he admits. Four times he attempted to earn his TOUR card, but missed in the Qualifying Schools. Finally, in the Fall of 1974, he made it. In recent years, he has played numerous practice rounds with Lee Trevino, and says, "That has helped me tremendously, just watching how he plays the game and thinks his way around a course."

Frank has had his good moments on the TOUR, such as finishing in a tie for second in the 1979 New Orleans Open, one behind Hubert Green. He led the 1980 IVB-Philadelphia Classic after three rounds, but Doug Tewell came on strong to win.

In 1981, he tied with four others in the Quad Cities Open but Canadian Dave Barr won the playoff. He played the strong courses well, as he tied for sixth in the U.S. Open at Merion, was sixth alone in the Colonial National Invitation and tied for eighth in the Tournament Players Championship at Sawgrass.

He made another strong bid for victory in the 1982 Sea Pines Heritage Classic. He led by one after three rounds, but Tom Watson caught him the last afternoon and then won on the third extra hole of the playoff. Actually, Watson was in the lead until Frank holed a 30 footer for birdle at the par three 17th.

He had a chance to win it on the second extra hole, but missed a 12 footer for birdie, and then on the third extra hole (the 18th on the course), his two iron approach slid left of the green and he suffered a bogey.

He called last year "an average one," but he did start to work with noted teacher Peter Kostis. "I feel confident that his help will let me improve: let me become a better all-around player."

John Cook

EXEMPT STATUS: 106th on 1985 money list

FULL NAME: John Neuman Cook HEIGHT: 6' WEIGHT: 160

BIRTH DATE: October 2, 1957 BIRTHPLACE: Toledo, OH RESIDENCE: Mission Hills Country Club Rancho Mirage, CA

FAMILY: Wife, Jan; Kristin (7/20/81); Courtney (4/11/84).

COLLEGE: Oh o State University

SPECIAL INTERESTS: Auto racing, skiing, all sports

TURNED PROFESSIONAL: 1979 Q SCHOOL: Fall, 1979 CAREER EARNINGS: \$574,559 PLAYOFF RECORD: 2-0

TOUR VICTORIES: 1981 Bing Crosby National Pro-Am. 1983 (TOTAL: 2) Canadian Open.

MONEY & POSITION: 1980 - \$ 43,316 - 78 1981 - \$127,608 - 25

1982-\$ 57,483-77 1983-\$216,868-16

1985 - \$63,573 - 106

BEST 1985 FINISHES: T10-Canon Sammy Davis Jr. Greater Hartford Open. T12-Byron Nelson Classic,

1985 SUMMARY: Tournaments entered - 29; in money - 17; top ten finishes - 1; stroke average - 72.06.

BEST 1985 STATISTIC: 18-eagles (8).

OTHER ACHIEVEMENTS: Winner, 1974 World Juniors; 1978 U.S. Amateur; 1977 and 1979 Sunnehanna.

1978 and 1979 Northeast Amateur. Member 1979 World Amateur Cup team. All American 1977, 1978, 1979. Member 1979 Ohio State NCAA Championship team. Winner, 1982 San Paulo-Brazilian Open. Winner 1983 World Cup team ti-

tle with Rex Caldwell as partner.

Everyone loves to see a young man rewarded for hard work, so it was especially pleasing to see John Cook enjoy a great year such as he experienced in 1983. As they say, nice things happen to nice people.

John was injured a good part of 1982, and unfortunately, he was below par physically in 1984, too. The results on the TOUR reflect it. He took some time off in the spring when a new addition to the family came along, and the he re-injured an elbow in mid-summer and was off the TOUR for more than a month.

Last year was not a good one financially on TOUR, but he said, "I learned more about my game and learned how to relax more. I'm becoming a better player mentally, too, and believe I'm on the verge of playing very well."

In 1983 when he earned \$216,868, he won the Canadian Open in a stirring six-hole playoff over Johnny Miller and accumulated seven top ten finishes. The one that got away, though, left a scar for awhile.

Hal Sutton was in the scoring tent behind the 18th green after his final round of the Tournament Players Championship with a five-under par 283. John was on the 18th tee, needing a par four to tie. Unfortunately, he hooked his tee shot into the water at the Players' Club, suffered a double bogey and tied for third place.

In 1982 John suffered an injury to his left wrist and elbow at the Honda-Inverrary Classic, but instead of taking the necessary time to recover, he continued to play, this aggravating the situation.

One of his best-ever efforts on TOUR came in the 1981 Bing Crosby National Pro-Amateur, when he was ted with Hale Irwin, Ben Crenshaw, Bobby Clampett and Barney Thompson. John finally won the title on the third extra hole, ousting Irwin. Crenshaw, Clampett and Thompson were eliminated on the first extra hole. Due to heavy rains, it was a 54-hole tournament.

He has always known of the thrill of victory. He tasted it early when in 1974 he defeated Gary Hallberg for the World Junior crown. John's biggest title came in 1978 when he won the U.S. Amateur Championship The next year, he lost in the final to Mark O'Meara.

At Ohio State University, he was an All-American choice three years, and in 1979, he helped the Buckeyes win the NCAA team title. That same year, he represented the United States in the World Amateur Cup team. In December of 1983, he was on the U.S. World Cup team with Rex Caldwell and they combined to win the team championship.

John started to play golf at an early age, and while his parents encouraged him, they didn't

push. He played high school basketball and some football.

Jack Nicklaus and Tom Weiskopf convinced him he should go to Ohio State, even though his school years were spent in southern California. Years ago, his father had coached in Ohio, and also worked for Firestone Tire & Rubber Company in Akron

John earned his player's card in the Qualifying School in the Fall of 1979. For most of his golfing career, Ken Venturi has been his primary tutor.

Fred Couples

EXEMPT STATUS: Winner, 1984 Tournament Players Championship

FULL NAME: Frederick Stephen Couples

HEIGHT: 5' 11" WEIGHT: 185

BIRTH DATE: October 3, 1959 BIRTHPLACE: Seattle, WA

RESIDENCE: LaQuinta Hotel & CC, LaQuinta, CA

FAMILY: Wife, Deborah Morgan COLLEGE: University of Houston

SPECIAL INTERESTS: Following all sports, tennis, antiques. TURNED PROFESSIONAL: 1980 Q SCHOOL: Fall, 1980

CAREER EARNINGS: \$872,124 PLAYOFF RECORD: 1-0

TOUR VICTORIES: 1983 Kemper Open, 1984 Tournament Players Championship. (TOTAL: 2)

MONEY & POSITION: 1981-\$78,939-53

1982-\$77,606-53

1983-\$209,733-19

1984-\$334.573-7

1985-\$171,272-38

BEST 1985 FINISHES: T4-Honca Classic, Panasonic Las Vegas Invitational; T6-Isuzu-Andy Williams San

Diego Open, PGA Championship; T9-Hawaiian Open; T10-Doral-Eastern Open,

1985 SUMMARY: Tournaments ertered - 26; in money - 23; top ten finishes - 7; stroke average - 71.58.

BEST 1985 STATISTICS: 2-driving distance (276.9); 6-eagles (10); 10-par breakers (200).

OTHER ACHIEVEMENTS: Led 1981 rookies in earnings (\$70,939). Was All-American at Houston in 1978 and 1979. Won 1978 Washington State Open and Washington State Amateur. Was low amateur in 1978 U.S. Open. Member, 1984 USA Team vs. Japan.

There are few young players in the game with the potential for greatness that is possessed by Fred Couples. During his years on the TOUR, he continually displayed an ability to rise to the

occasion, especially on the more difficult courses It was never more clearly demonstrated than in the 1984 Tournament Players Championship

on the Tournament Players Club course where every shot must be precise.

Fred took the lead the second day with a brilliant record-tying eight-under par 64 and he stayed in front the rest of the way. He had to fight off the challenges of the game's finest players to get the victory. Seve Ballesteros and Tom Watson were chasing him after the third round and the final margin was only one stroke over Lee Trevino.

"Winning here was something I never thought would happen," he said modestly. "My biggest

accomplishment was beating the course."

Last year, he didn't win but a big disappointment came in the Honda Classic. He was tied with Curtis Strange for the third-round lead and then shot a closing 78 to tie for fourth. "Bad last days cost me a couple of chances to win," he said.

Fred's first victory came the hard way in the Kemper Open on the demanding Congressional Country Club course. He had to defeat Gil Morgan, Scott Simpson, Barry Jaeckel and Tze-Chung Chen in a playoff. On the second extra hole, the 211-yard 16th, he hit a splendid five-iron shot within two feet of the hole and he made it for his victory. "I felt like crying," he said. "I've never hit a shot that amounted to so much

Fred has worked with former Masters champion Gay Brewer in recent years, and although bothered by a bad back at times, he has learned to harness his immense power off the tee and

thus become a more consistent player.

He convinced a lot of people at the 1982 PGA Championship at Southern Hills in Tulsa that his future is very bright indeed. Fred shot a closing four-under par 66 to gain a tie for third place, but during the first round, he really had eyes popping. He birdled the last six holes for a championship record score of 29.

Couples was introduced to golf by his father, who works for the Seattle Parks & Recreation Department. So all sports were a natural with him. Within a few years, he was competing in junior events in the Seattle area, and then, in high school, came the big decision, one forced because

the golf and baseball seasons overlapped.

At the University of Houston, Couples became a standout, earning All-American honors in 1978 and 1979. After a somewhat disappointing junior season, when Fred finished a solid eighth individually in the NCAA Championship but watched as his Cougar team missed the cut, he decided to drop out of school and tackle the TOUR a year early.

Ben Crenshaw

EXEMPT STATUS: Winner, 1984 Masters Tournament

FULL NAME: Ben Daniel Crenshaw HEIGHT: 5' 9" WEIGHT: 170

BIRTH DATE: Lanuary 11, 1952 BIRTHPLACE: Austin, TX

RESIDENCE: Austin, TX FAMILY: Wife, Julie

COLLEGE: University of Texas

SPECIAL INTERESTS: Fishing, bird watching, and collecting

golf artifacts; golf course architecture.

TURNED PROFESSIONAL: 1973 Q SCHOOL: Fall, 1973 CAREER EARNINGS: \$1,948,722 PLAYOFF RECORD: 0-5



TOUR VICTORIES: 1973 San Antonio-Texas Open. 1976 Bing Crosby National Pro-Am, Hawaiian Open. Ohio Kings Island Open. 1977 Colonial National Invitation. 1979 Phoenix Open, Walt (TOTAL: 10) Disney World Team Championship (with George Burns), 1980 Anheuser-Busch Classic. 1983 Byron Nelson Classic. 1984 Masters Tournament.

MONEY & POSITION: 1973-\$ 76,749-34 1978-\$108,305-21 1983-\$275 474- 7 1974-\$ 71,065-31 1979-\$236,769-5 1984-\$270,989- 16 1975-\$ 63,528-32 1980-\$237,727- 5 1985-\$ 25,814-149 1976-\$257,759- 2 1981-\$151,038-20

1977-\$123,841-16 1982-\$ 54,277-83

BEST 1985 FINISH: T12-Southwest Golf Classic.

1985 SUMMARY: Tournaments entered - 23; in money - 9; top ten finishes - 0; stroke average - 73.70.

BEST 1985 STATISTIC: 81-sand saves (.473)

OTHER ACHIEVEMENTS: 1971, 1972 and 1973 NCAA champion (was co-champion with Tom Kite in 1972). 1972 World Cup team: 1973 Western Amateur match and medal play champion. Winner 1976 Irish Open. Winner, 1980 Texas State Open. 1981 and 1983 Ryder Cup team. 1983 USA team vs. Japan.

As Ben Crenshaw thought about what he had accomplished in winning the Masters Tournament in the Spring of 1984, he said slowly, "It's a sweet, sweet thing. I don't think there ever will

His victory at the Augusta National Golf Club was one of the more popular of the year - or any year-for there probably is not a player in the game who is more loved by his colleagues.

Ben's 67 gave him the first-round lead over Lee Trevino by one stroke, but he slipped back the next two days. He was four-strokes behind Mark Lye after two days and two-strokes behind Tom Kite after the third.

Through the final round, he shot a four-under par 68 and won by two over Tom Watson with an 11-under par 277. "Ben deserved it," Watson said later. "He's been in the hunt in a lot of major championships. This is his first, and I know what it must mean to him."

He went on to have a very good year, his second straight prosperous year, but it was a totally different story in 1985. He struggled through the poorest season of his 13-year TOUR career.

Rather than getting into details, he said with a grin, "just say it was a lean year, but I did play a lot better towards the end of the year."

His most profitable year on TOUR was in 1983 when he won the Byron Nelson Classic and was a standout performer in the Ryder Cup matches against the Great Britain-European team. Incidentally, he also finished second in the Masters Tournament to Seve Ballesteros.

He joined the TOUR in the Fall of 1973 after compiling an excellent amateur record. He won the NCAA Championship three straight years for the University of Texas, although he shared it in 1974 with tear mate Tom Kite.

Ben earned his TOUR card in the Fall of 1973, gaining medalist honors by an incredible 12 strokes over runner-up Gil Morgan. In his first start, the San Antonio-Texas Open, he won by two over Orville Moody. The next event was the 144-hole \$500,000 World Open at Pinehurst, and he finished second to Miller Barber.

Jay Delsing

EXEMPT STATUS: 125th on 1985 money list

FULL NAME: James Patrick Delsing HEIGHT: 6' 51/2" WEIGHT: 185

BIRTH DATE: October 17, 1960 BIRTHPLACE: St. Louis, MO

RESIDENCE: St. Louis MO FAMILY: Wife, Kathy

COLLEGE: UCLA (1983, Economics).

SPECIAL INTERESTS: Fishing, all sports

TURNED PROFESSIONAL: 1984 Q SCHOOL: 1984

CAREER EARNINGS: \$46,480

BEST-EVER FINISH: T7–1985 B. C. Open **MONEY & POSITION:** 1985 – \$46,480 – 125

BEST 1985 FINISHES: T7-B. C. Open; T9-Hawaiian Open

1985 SUMMARY: Tournaments entered - 27; in money - 14; top ten finishes - 2; stroke average - 72.30.

BEST 1985 STATISTIC: 18-eagles (8)

OTHER ACHIEVEMENTS: Two-time All-American. Medalist in Missouri Amateur.

Jay Delsing had a day to remember in the second round of the 1985 B. C. Open. He played a near flawless round as he matched the En Joie Golf Club tournament record with a nine-under par 62. He equaled the mark established by Fuzzy Zoeller in the 1982 tournament.

"I finally had the hole get in the way most of the day," the lanky former UCLA standout said. "I had almost the identical putts yesterday in the first round when I shot a 73, but they didn't go in. It's a crazy game."

It was Delsing's first year on the PGA TOUR and he made the most of it. He went on to tie for seventh place in the B. C. Open and he also had a tie for ninth place in the Hawaiian Open, his second start of the year. Those two events served as the springboard to a 125th place finish on the money list with \$46,480.

He was born into a sports atmosphere. His father, Jim Delsing, played for many years as an outfielder in the major leagues with such teams as the Yankees, White Sox, Tigers, St. Louis Browns and Kansas City As.

I love baseball probably more than golf," Jay said, "but I took up golf when I was about 14 because I wanted something I could do my myself."

During his days at St. Louis University High School in St. Louis, the 6' 51/2" Delsing was an outstanding basketball player, but UCLA recruited him for his golf and not basketball. With the Bruins, he was a teammate of Corey Pavin and Steve Pate.

After earning his degree in economics, he played the mini-tours for a year to gain more experience. Then he tried the TOUR's Qualifying School in 1984. He finished 24th and was on his way.

He missed the cut in the Bing Crosby Pro-Am, his first start. The next week, he finished with a six-under par 66 and tied for ninth in the Hawaiian Open, earning \$13,000.

He displayed considerable talent as the year progressed, but it took the 62 at the B. C. to put his name in the headlines. He had nine birdies and only twice did he miss greens. On both occasions, excellent pitches helped him save his pars. "I once shot 61 when I was in high school," he said, "but this is my best in competition."

Going into the week, he said he made up his mind, "to go out and play and have some fun. I've been putting too much pressure on myself. My style always has been aggressive, but I've backed away from it too often this year."

Incidentally, Jay never had the pleasure of watching his dad in the major leagues. He was the fourth of five children and Jimmy had put his spikes away by the time Jay was old enough to know what was going on. "I did see him play in an old-timers game, though, and that was special."

Last Fall, Jay was married to Kathy Lyons, his UCLA sweetheart.



Mike Donald

EXEMPT STATUS: 85th on 1985 money list

FULL NAME: Michael William Donald HEIGHT: 5' 11' WEIGHT: 180

BIRTH DATE: July 11, 1955 BIRTHPLACE: Grand Rapids, MI

RESIDENCE: Hollywood, FL

FAMILY: Single

COLLEGE: Broward Community College and Georgia Southern

Colege

TURNED PROFESSIONAL: 1978 Q SCHOOL: Fall, 1979

CAREER EARNINGS: \$413,551

BEST-EVER FINISH: T2-1985 Walt Disney World/Oldsmobile

Classic

MONEY & POSITION: 1980-\$12,365-151

1981-\$50,665-83

1982-\$39,967-101

1984-\$146,324-46

1983-\$72,343- 73

43 - 73 1985 - \$ 91,888 - 85

BEST 1985 FINISHES: T2-Walt Disney World/Oldsmobile Golf Classic.

1985 SUMMARY: Tournaments entered-32; in money-23; top ten finishes-1; stroke average-72.23.

BEST 1985 STATISTIC: 4 putting (28.84).

OTHER ACHIEVEMENTS: Winner 1974 National Junior College championship for Broward CC. Winner 1973 Florida State Junior Championship. Winner 1984 JC Penney Classic with Vickl Alvarez.

If you are looking for a good example of what perseverance can do for you, you need look no further than to Mike Donald.

He has had to work hard in order to move up the ladder on the PGA TOUR - harder than most people, but in 1984, he was able to enjoy some of the game's rewards.

For the first time in his career, he earned well over \$100,000. "It was a good step upward," he said. "The only thing better would be to win a tournament. I've become more patient with myself and my game I'm not forcing things to happen."

He has been working with Gardner Dickinson since 1980, refining the swing.

Twice in 1984 he finished third—in the Kemper Open and the Georgia-Pacific Atlanta Classic—so he knows the feeling of challenging. Then, in December, he joined with Vicki Alvarez of the LPGA to win the J.C. Penney Mixed Team Classic.

Last year, he struggled early on but some consistency returned to his game in the latter half of the year. "I can't pinpoint what happened," he said. "When I hit the ball well, my putting was off."

When Mike was in the ninth grade, he gave up baseball to concentrate on golf. It was a good move. He went on to Broward Community College and won the National Junior College championship. It earned him a Chris Schenkel scholarship to Georgia Southern College.

In his first tournament at Georgia Southern, he finished fifth, not bad at all when you consider the players who were 1-2 respectively were Jay Haas of Wake Forest and Chip Beck of Georgia. His parade didn't last long though, because "I had a conflict with the coach and they took my scholar-ship away."

So Mike headed for home. "I didn't have any money, so I delivered flowers and umpired baseball games for a year." Georgia Southern brought in a new coach the next year and Mike was back in school. Before he returned though, Mike was impressive again as he went to the finals of the 1978 North and South Amateur before losing to Gary Hallberg.

His first attempt at the TOUR Qualifying School was in the Spring of 1979 but he didn't make it. Determined as always, he went back in the Fall of that year and passed with flying colors.

Mike started in the game at age 12. "My parents bought me a set of clubs because they didn't know what else to buy me. I loved to play baseball and I had everything I needed for that sport. They jus: wanted to get me something different and, even though they didn't play golf, they thought it would be a good sport for me."

And, as is usually the case, Mom and Dad were right.

Bob Eastwood

EXEMPT STATUS: 1984 tournament winner.

FULL NAME: Robert Fred Eastwood HEIGHT: 5' 10" WEIGHT: 175

BIRTH DATE: February 9, 1946 BIRTHPLACE: Providence, RI


RESIDENCE: Stockton, CA.

FAMILY: Wife, Connie; Scott (8/19/71); Steven (12/29/73).

COLLEGE: San Jose State University SPECIAL INTERESTS: Hunting, fishing.

TURNED PROFESSIONAL: 1969 Q SCHOOL: Spring, 1969

CAREER EARNINGS: \$881,508 PLAYOFF RECORD: 1-0



TOUR VICTORIES: 1984 USF&G Classic, Danny Thomas-Memphis Classic. 1985 Byron Nelson Classic (TOTAL: 3)

MONEY & POSI	TION: 1972-\$ 9,528-	1977-\$19,706-107	1982-\$ 91,633-44
	1973-\$14,918-	1978-\$24,681-100	1983-\$157,640-30
	1974-\$18,535-114	1979-\$29,630-110	1984-\$232,742-24
	1975-\$16,812-110	1980-\$36,751- 90	1985 - \$152,839 - 51
	1076 014 520 122	1001 \$66.017 67	

BEST 1985 FINISHES: 1-Byron Nelson Classic. T14-Canon-Sammy Davis Jr.-Greater Hartford Open.

1985 SUMMARY: Tournaments entered - 29; in money - 17; top ten finishes - 1; stroke average - 72.35.

BEST 1985 STATISTIC: 3-sand saves (.597).

OTHER ACHIEVEMENTS: Winner 1973 mini-Kemper Open, 1976 Little Bing Crosby (both second Tour); 1965 Sacramento City Amateur, 1966 California State Amateur, 1968 West Coast Athletic Conference, 1981 Morocco Grand Prix. Medalist, Spring 1969

Qualifying School. Led TOUR in sand save statistic in 1980.

Bob Eastwood found it difficult to sum up his performances in 1984. So, he simply said, "Incredible. I knew I was capable of winning. It was just a matter of time for me to get everything together." "Time" turned out to be in his 13th year as an active player, and he not only broke through with his first victory, but he won his second as well.

"A lot of players have told me I have a good swing," he said. "I wasn't a super-star when I came out on TOUR. I'm still learning.

Last year, he added the Byron Nelson Classic to his list of victories but it came in an unexpected fashion. He trailed Payne Stewart but Payne double bogeyed the final hole at the Las Colinas Sports Club and Bob suddenly found himself in a playoff. He won it with a bogey on the first

He had increased his winnings each season for eight straight years until he slipped a little last year, but he says, "I'm just getting better with age. Physically, I'm in good shape and each year I seem to think a little better on the course. I know I'm striking the ball better and understand my swing better."

His first victory was in the 1984 USF&G Classic in New Orleans and then he won the Danny Thomas-Memphis Classic. He also tied for third in the World Series of Golf that year and said it was a "most satisfying" effort.

He was four years old when he started to play golf. His father was in the golf business in Stockton, CA., and helped to build the Dry Creek Ranch golf club in the 1960s. It was a family affair.

His skills surfaced early, as he won city amateur titles in Stockton and Sacramento. He won the 1966 California State Amateur and while at San Jose State, he won the West Coast Athletic Conference title.

Bob headed for the TOUR Qualifying school in the Spring of 1969 and he not only made it through, but he was the medalist. His life on the TOUR had to wait awhile, though. In October of that year, he went into the Army and was not discharged until October of 1971. So, he really didn't join the TOUR full-time until 1972.

Several people have helped him along the way, such as Bob Warner in junior golf, Tom LoPresti during his college and early days on TOUR; but in recent years, Butch Baird has been his guilding hand on the practice tee.

Danny Edwards

EXEMPT STATUS: 1985 tournament winner

FULL NAME: Richard Dan Edwards
HEIGHT: 5' 11" WEIGHT: 155

BIRTH DATE: June 14, 1951 BIRTHPLACE: Ketchikan, AK RESIDENCE: Edmond. OK; plays out of Oak Tree Golf Club.

COLLEGE: Oklahoma State University

SPECIAL INTERESTS: Car collecting and racing.

TURNED PROFESSIONAL: 1973 Q SCHOOL: 1974

CAREER EARNINGS: \$856,637 PLAYOFF RECORD: 1-0

TOUR VICTORIES: 1977 Greater Greensboro Open. 1980 Walt (TOTAL: 5) Disney World National Team Play (with David

Edwards). 1982 Greater Greensboro Open. 1983 Miller High Life-QCO. 1985 Pensacola Open.

 MONEY & POSITION:
 1975-\$27,301-80
 1979-\$21,238-120
 1983-\$104,942-54
 54

 1976-\$25,859-85
 1980-\$73,196-57
 1984-\$54,472-102
 1984-\$54,472-102
 1985-\$206,891-25

 1977-\$96,811-28
 1981-\$66,567-66
 1985-\$206,891-25
 1985-\$206,891-25

BEST 1985 FINISHES: 1-Pensacola Open. T3-Anheuser-Busch Golf Classic. T5-Seiko-Tucson Match

Play Championship. T6 - Georgia-Pacific Atlanta. T7 - Sea Pines Heritage.

T9-Western Open

1985 SUMMARY: Tournaments entered - 28; in money - 24; top ten finishes - 6; stroke average - 71.34.

BEST 1985 STATISTIC: 11-greens in regulation (.690)

OTHER ACHIEVEMENTS: Collegiate All-American, 1972 & 1973. Winner 1972 North and South Amateur; member 1973 Walker Cup team, Low amateur 1973 British Open, Winner 1972

& 1973 Big Eight Conference; 1972 Southeastern Amateur; 1981 Toshiba

Taiheiyo Masters.

Danny Edwards has been able to enjoy the best of two worlds in recent years, competing primarily on the PGA TOUR, but also sitting behind the wheel of one of his racing cars.

He will tell you that golf is his profession, while racing is more of an avocation. In his life, he knows one compliments the other. He had been racing approximately 12 weekends a year in Formula Fords, and then switched to endurance races.

After enjoying good years in 1982 and 1983 — winning a tournament plus more than \$100,000 each season — he had a disappointing year in 1984. "It wasn't much fun," he said. "I put a lot of work into my game and didn't get the results."

He did get the results last year and it turned out to be a profitable one. "I was back in contention several times and in position to win," he said. "I made some improvements in my golf swing and hit the ball a lot better. Now, I'm devoting more of my time to the TOUR and my corporate golf schools and a little less on racing."

It was after a mediocre year in 1981 that Danny developed a "more relaxed" attitude to the game, and the results were almost immediate, winning the Greater Greensboro Open in 1982. The next year, he won the Miller High Life-QCO in a playoff over Morris Hatalsky.

After a splendid amateur career, Danny joined the TOUR for the start of 1975. His first victory came in the 1977 Greater Greensboro Open by four strokes over George Burns and Larry Nelson. In 1980, he joined with brother David and they won the Walt Disney World National Team Play title.

Danny was 14 when he started to play golf and he knew at an early age that golf would be his game. He went on to Oklahoma State University and won the 1972 and 1973 Big Eight championships. In 1973, he was named to Uncle Sam's Walker Cup team.

He turned professional in 1973 and played on the world circuit for a year. He went to the TOUR's Qualifying School in the Fall of that year and made it.

During his years on TOUR, brother David has been his biggest booster and helper. "David knows my game better than anyone." Danny says. "We don't work together as much as we used to, but when one of us does have a problem, we talk it over."

David Edwards

EXEMPT STATUS: 1984 tournament winner

FULL NAME: David Wayne Edwards HEIGHT: 5' 8" WEIGHT: 155

BIRTH DATE: April 18, 1956 BIRTHPLACE: Neosho, MO RESIDENCE: Edmond, OK; plays out of Oak Tree Country Club

FAMILY: Wife, Jonnie

COLLEGE: Oklahoma State University

SPECIAL INTERESTS: Automobiles, motorcycles, radio controll-

ed miniature cars.

TURNED PROFESSIONAL: 1978 Q SCHOOL: Fall, 1978

CAREER FARNINGS: \$596,978

TOUR VICTORIES: 1980 Walt Disney World National Team Championship (with Danny Edwards). 1984 Los

1985-\$21.506-157

Angeles Open. (TOTAL: 2)

MONEY & POSITION: 1979-\$44,456-88 1982-\$ 49.896-91 1980-\$35,810-93 1983-\$114,037-48

1984 - \$236.061 - 23 1981-\$68.211-65

BEST 1985 FINISH: T30 - Bank of Boston Classic.

1985 SUMMARY: Tournaments entered - 26; in money - 12; top ten finishes - 0; stroke average - 72.16.

BEST 1985 STATISTIC: 2-driving accuracy (.793).

OTHER ACHIEVEMENTS: 1978 NCAA champion. Collegiate All-America, 1977, 1978. Winner, 1973

Oklahoma State Junior title

It was a strange but rather pleasant experience in 1984 for David Edwards, one he had never encountered in his golf career. 'I surpassed so many of the goals I had set for myself by the end of May, that I didn't know what to do.

What he did, was take most of the rest of the year off. After the Memorial Tournament the last weekend in May, he only played in three offficial PGA TOUR events the rest of the year. "It was by far my best year," he said. "After I had the good year in 1983, I wanted to build on it and keep improving. I did what I wanted to do in 1984 and more.

David's biggest week of 1984 came in the Los Angeles Open on the famed Riviera Country Club course. He shot a magnificent final-round seven-under par 64 to win by three over Jack Renner.

"Riviera always has been one of my favorite courses, and because of that, the Los Angeles Open always has been my No 1 choice. So, to win there was something very special to me."

The victory put him in the Masters Tournament for the first time and the experience was all he expected it to be-and more. A final-round 67 boosted him into a tie for third place.

"I had some very good final rounds." he pointed out, such as the 65 at the Byron Nelson to give him a second-place finish; and a 66 in the Tournament Players Championship. "They were the key to my successes," he said.

Last year was one for him to forget. It was, by far, his poorest. "I drove the ball well," he said, "but that was the sum total of my game. Nothing else seemed to work."

David enjoys telling poeple how he got started in the game. "I was about 12-years old," he said, "and I played because my brother Danny (who is five years older) played. That's all there was to it. All I did when I was growing up was tag along. I did whatever he did. He was the one who talked me into getting a set of clubs."

In the fall of 1980, they carried their brother relationship to the ultimate, winning the Walt Disney World National Team Championship.

David has enjoyed his share of success during his career, but he said it hasn't been easy. "At every level, from juniors, through high school, then college and now on the TOUR, I have had to start at the bottom and work my way up. I haven't been any instant success

He always found that success, though. He won the Oklahoma State Junior title in 1973, and won the National Collegiate championship for Oklahoma State in 1978, and twice was named to the collegiate All-America team

While Danny has been his biggest booster and helper through the years, David also gave credit to Art Proctor, the head professional at the municipal course in Edmond for getting him started properly. He worked for Proctor during his high school years.

Brad Fabel

EXEMPT STATUS: 100th on 1985 money list

FULL NAME: Bradley Scott Fabel HEIGHT: 6'0" WEIGHT: 185

BIRTH DATE: November 30, 1955 BIRTHPLACE: Louisville, KY

RESIDENCE: Madisonville, KY

FAMILY: Wife, Beth

COLLEGE: Western Kentucky (1982, Public Relations)

SPECIAL INTERESTS: Fishing, hunting

TURNED PROFESSIONAL: 1982 JOINED TOUR: Fall 1984

CAREER EARNINGS: \$ 74,425

BEST-EVER FINISH: T3-1985 Quad Cities Open, 1985 Greater

Milwaukee Open

MONEY & POSITION: 1985-\$ 74,425-100

BEST 1985 FINISHES: T3-Quad Cities Open, Greater Milwaukee Open; T7-Bank of Boston Classic.

1985 SUMMARY: Tournaments entered -30; in money -13; top ten finishes -3; stroke average -72.04

BEST 1985 STATISTIC: 7-putting (28.99).

OTHER ACHIEVEMENTS: 1974 Kentucky State Amateur champ. . . Semi-finalist in 1974 Western

Amateur. . Winner of eight Mini-tour events

It didn't take a ton of bricks to fall on his head, but it did take a life-threatening rockfall to convince Brad Fabel that life as a professional golfer wasn't so bad.

After a standout high school career in Kentucky, Fabel enrolled at the University of Houston to play golf. One season later, though, Fabel had transferred out to Brevard JC in Florida where he stayed for another year.

He then returned home to Kentucky "burned out on golf" and went to work in the coal mines of his native state. He quit playing altogether for three years before a mining accident changed his mind about the game.

"I just about got killed in a rockfall and I never went back down into the mines again," recalled Fabel. "After that, those four footers didn't look so bad."

Fabel then enrolled at Western Kentucky University and resumed playing golf with an eye on joining the PGA TOUR eventually.

I didn't intend to be out here until now," Fabel said last fall. "I was patient, I thought it would take me about three years to get out on TOUR."

He finished in a T8 at the Fall 1984 Qualifying Tournament and immediately enjoyed success on the West Coast swing picking up a check in four of his first five outings including a T11 at the Phoenix Open that was worth \$10,350 to him.

After another T11 at the Honda Classic, Fabel went into a slump that saw him miss the cut in 11 of his next 13 outings. However, he regained his stride at the Lite Quad Cities Open when his scores of 69-67-68-65-269 were good for a T3 and a check of \$17,400.

"Once finished third at the Quad Cities Open and made over \$17,000, I figured that I was safe and would keep my card for 1986," said Fabel.

Fabel then went on to post a couple more strong finishes down the stretch including another T3, this one at the Greater Milwaukee Open and finished his rookie season with \$74,425, 100th on the Official Money List.

"My first year was a struggle," Fabel related. "I played well early and late, but I had a frustrating dry spell in the middle.

"I was just happy to survive my rookie year and I'm looking forward to coming out swinging the next time around," he added.

It figured that he would make it, though. Anyone who can survive a rockfall in the coal mines can survive his rookie year on the PGA TOUR.



Nick Faldo

EXEMPT STATUS: 1984 tournament winner. **FULL NAME:** Nicholas Alexander Faldo

HEIGHT: 6' 3" WEIGHT: 195

BIRTH DATE: July 18, 1957 BIRTHPLACE: Hertfordshire,

England

RESIDENCE: Surrey, England

SPECIAL INTERESTS: Motor racing

TURNED PROFESSIONAL: 1976 JOINED TOUR: March,

198

CAREER EARNINGS: \$368,743

TOUR VICTORIES: 1984 Sea Pines Heritage Classic.

(TOTAL: 1)

MONEY & POSITION: 1981-\$23.320-119 1983-\$ 67,851-79

1982 - \$56.667 - 79 1984 - \$166.845 - 38

1985-\$54,060-117

BEST 1985 FINISHES: T4-Phoenix Open. T10-Greater Greensboro Open.

1985 SUMMARY: Tournaments entered -17; in money -13; top ten finishes -2; stroke average -72.51.

OTHER ACHIEVEMENTS: Member British-European Ryder Cup team five times, 1977, 1979, 1981, 1983 and 1985. Rookie-of-Year on European Tour, 1977. Winner British PGA Championship 1978, 1980, 1981. Leading money winner on European Tour, 1983; winning five times, including French and Swiss Opens. Had 11 top ten finishes in

ning five times, including French and Swiss Opens. Had 11 top ten finishes in 16 European starts in 1983, and compiled a 69.03 stroke average. Winner 1984

Car Care Plan International (England).

Nick Faldo knew he had the game to win on the PGA TOUR. It simply was a case of putting the good rounds together and he certainly did that in the 1984 Sea Pines Heritage Classic.

The lanky Englishman took the lead the second day on the precise Harbour Town Golf Links and went on to win by two strokes over Tom Watson. Nick shot all four rounds in the 60s and his 14-under par 270 equaled the cournament record.

Although he has been one of the stars on the European Tour for several years, he may never experience a year quite like 1983. After playing in 11 tournaments on the PGA TOUR and winning \$32,652, he headed for home with the intention of competing in a few events and then returning to the United States.

So, what did he do? He won three straight events, starting with the French Open. "That changed my plans," he said. "I realized I now had a chance to be Europe's No. 1 player, so I stayed."

He went on to win two more tournaments, finished second in two and third in three others. In 16 tournaments, he had 11 too 10 finishes and compiled an astonishing stroke average of 69.03 He easily finished as the leading money winner with nearly \$180,000.

He then came back to the United States and starred on the European Ryder Cup team that nearly pulled an upset. At that point, he found himself 126th on the money list, \$631 behind the man in 125th place. He entered the Walt Disney World Cassic, knowing he needed a good finish to retain his exempt status on the PGA TOUR.

After a first-round 72, he followed with a seven-under par 65 and went on to tie with Mark McCumber for second place, two strokes behind Payne Stewart.

He said late in the year, 'I never would have had the year in Europe that I had without the experience I gained in the States. My play has improved so much just by playing here."

Nick has been one of the better players on the European Tour almost from the start. He was the Rookie-of-the-Year in 1977, and has won the PGA Championship three times. He won it in 1978 at Royal Birkdale. He won it again at Royal St. George's in 1980 and followed with another victory in 1981 at Ganton.

Although he had played the TOUR on a few special occasions, it wasn't until the start of 1981 that he decided to give it a try. By the Glen Campbell-Los Angeles Open, where he tied for ninth, he easily passed the minimum money guideline for membership. He officially became a member the next week at the Bay Hill Classic.

He has been a fine player in Ryder Cup competition. The former English Amateur champion was unbeaten in singles competition, having defeated Tom Watson, Lee Elder, Johnny Miller and Jay Haas in his first four matches, but this past year, he lost to Hubert Green.

Brad Faxon

EXEMPT STATUS: 124th on 1985 money list

FULL NAME: Bradford John Faxon Jr. HEIGHT: 6' 1 " WEIGHT: 170

BIRTH DATE: August 1, 1961 BIRTHPLACE: Oceanport, NJ

RESIDENCE: Orlando, FL; plays out of Barrington, RI COLLEGE: Furman University (1983, Economics)

SPECIAL INTERESTS: Racquet sports, sports psychology TURNED PROFESSIONAL: 1983 Q SCHOOL: Fall, 1983

CAREER EARNINGS: \$118,500

BEST-EVER FINISH: T3-1984 Walt Disney World Classic

MONEY & POSITION: 1984-\$71.688-82 1985-\$46.813-124

BEST 1985 FINISH: T10-Greater Greenshoro Open.

1985 SUMMARY: Tournaments entered - 31; in money - 15; top ten finishes - 1; stroke average - 72.38

BEST 1985 STATISTIC: 19-sand saves (.538)

OTHER ACHIEVEMENTS: Winner 1979, 1980 Rhode Island Amateur; 1980, 1981 New England Amateur. Winner 11 collegiate tournaments. All-American, 1982, 1983. In 1983, winner of

three awards, Fred Haskins, Golf Magazine and NCAA Coaches as collegiate

player of year. Member 1983 U.S. Walker Cup team.

When Brad Faxon was enjoying a very successful season during his final year at Furman University, he started to think about the game of golf as a career. "It wasn't until then," he said, "that I realized I was good enough to play on the TOUR."

There wasn't any doubt in the minds of those who followed him through his young career

that he was good enough. Brad has enjoyed success at all levels of the game.

Three times he won the Rhode Island State Junior championship. Twice he won the Rhode Island State Amateur and on two other occasions, in 1980 and 1981, he won the New England Amateur titles.

He won 11 times during his collegiate days, and in 1983, won three of the finest awards given to college golfers, the Fred Haskins, Golf Magazine and the NCAA Coaches award as the Player-of-the-Year. He also was named to the U.S. Walker Cup team that year.

During those later years, he had a taste of TOUR competition. He played in three U.S. Opens.

and in 1983 at Oakmont, was the low amateur.

At one time, Brad's grandfather owned a golf course on Cape Cod, and that's where his father, a scratch golfer, learned to play. "I was about five-or-six years old when Dad started me," Brad said, "and I played in my first tournament when I was 13. The next year, I won the Rhode Island State Juniors for the first time."

It was with that sort of background that Brad launched his PGA TOUR career in the Fall

of 1983. He entered the Qualifying School and had little trouble making the grade.

He quickly established himself as a solid performer when he survived the cut in his first seven tournaments. He will tell you though, "I didn't play as well through most of the year as I know I can."

He says the past two years have been "part of the learning experience," and, although he enjoyed more success in his first year, he believes he learned things in 1985 that will benefit him in the years to come.

David Leadbeater of Grenelefe, FL, has been his primary teacher for the last couple of years and the results of their work together have been gratifying.

"When I was in college," he said, "I had an erratic swing. I could have a bad round and still win. That's not possible out here. David and I have been working on refining the swing, making it as simple as we can.

In the Summer of 1984, he visited with Dr. Bob Rotella, the noted sports psychologist. "I had heard of Dr. Rotella when I was in college," Brad said, "and I've always been interested in sports psychology. He has helped me with the mental aspects of the game."

Shortly after their first conference, Brad tied for sixth in the Greater Milwaukee Open and later in the year, had a tie for third in the Walt Disney World Classic. While 1985 may not have been as productive as he had hoped it would be, he was able to retain his exempt status.

Brad said his natural shot "probably is a draw," but has the ability to play the ball both ways, depending on the circumstances.

Keith Fergus

EXEMPT STATUS: 60th on 1985 money list

FULL NAME: Keith Carlton Fergus HEIGHT: 6' 1" WEIGHT: 185

BIRTH DATE: March 3, 1954 BIRTHPLACE: Temple, TX

RESIDENCE: Sugarland, TX

FAMILY: Wife, Cyndy; Steven (9/4/79); Laura (3/5/84). COLLEGE: University of Houston (1976, Business)

SPECIAL INTERESTS: Fishing

TURNED PROFESSIONAL: 1976 Q SCHOOL: Fall, 1976
CAREER EARNINGS: \$946,081 PLAYOFF RECORD: 2-0

TOUR VICTORIES: 1981 Memorial. 1982 Georgia-Pacific Atlanta

(TOTAL: 3) Classic. 1983 Bob Hope Classic.

BEST 1985 FINISHES: T4-Houston Open, Memorial Tournament. 6-Anheuser-Busch Golf Classic.

1985 SUMMARY: Tournaments entered-26; in money-21; top ten finishes-3; stroke average-71.10.

BEST 1985 STATISTIC: 17-scoring average (71.10).

OTHER ACHIEVEMENTS: Runner-up 1975 U. S. Amateur. Winner 1976 Texas State Open. All-American 1974, 1975, 1976, Winner 1971 Texas State Juniors.

Keith Fergus has clearly demonstrated that when his game is right, he can play with anyone on any type of course. He will be the first to tell you, though, that he has a tendency to become a little lackadaisical.

He said that's "probably what happened" after he won the 1983 Bob Hope Classic in a playoff over Rex Caldwell. "I still worked hard on my game the rest of the year," he said, "but I probably lost a little aggressiveness."

After having his best year moneywise in 1983, he was looking forward to a profitable 1984. Yet, it turned out to be the first time since 1979 that he did not win at least \$100,000.

"When the year started," he explained, "I didn't have a method in my mind. I usually start well and I assumed I would again, but I didn't."

He finished strong at the end of 1984, however, and it carried over into a profitable 1985 when he went over the \$100,000 mark for the fifth time in the last six years. Grinning, he said, "it was a nice, smooth year."

Keith started on TOUR in 1977 but his first victory did not come until May of 1981 when he won the Memorial Tournament on the demanding Muirfield Village course in Ohio.

"I wondered what it would feel like to win." he said moments after the victory, "and often wondered if it really was worth the effort. Now, I can tell you it is worth it."

Kelth, an All-American choice at the University of Houston for three years, had gone 4½ years without tasting victory, and "I've always believed winning is what sports is all about. You have to forget about the money, because if you win and play well, the money will be there."

In 1982, facing the pressure of having to battle Raymond Floyd in a playoff at the rain-interrupted Georgia-Pacific Atlanta Classic, Keith won again on the first extra hole with a birdie. He posted six-under par 66s in the first and third round.

Keith started to play golf at age eight. "My Dad played a lot," he recalls, "and I would go out and caddy for him." He says his father and Lee Williams, the head pro at Killeen Municipal Course, helped him with his game through the early stages.

He played football and basketball through the first couple of years in high school, "but I started to concentrate on golf after that." He said he realized he enjoyed practicing golf more than he did practicing the other sports.

He won the Texas State Junior championship in 1971 and was runner-up in the state high school tournament the following year. In the summer of 1975, he lost to Fred Ridley in the final of the United States Amateur.

He believes the strongest part of his game is his driving. "I found out a long time ago that it is easier to make par or birdle from the middle of the fairway than it is from the trees." Generally, he prefers to draw the ball, athough he can work it both ways.

Ed Fiori

EXEMPT STATUS: 71st on 1985 money list

FULL NAME: Edward Ray Fiori HEIGHT: 5' 7" WEIGHT: 190

BIRTH DATE: April 21, 1953 BIRTHPLACE: Lynwood, CA

RESIDENCE: Stafford, TX

FAMILY: Wife, Debbie; Kelly Ann (1/29/82); Michael Ray


(10/21/84).

COLLEGE: University of Houston

SPECIAL INTERESTS: Fishing, bird hunting.

TURNED PROFESSIONAL: 1977 Q SCHOOL: Fall, 1977.

CAREER EARNINGS: \$694,074 PLAYOFF RECORD: 2-0



1980-\$79,488-52 1983-\$175,619-26

BEST 1985 FINISHES: T3-Hawaiian Open. T5-Greater Greensboro Open. T8-Bob Hope Classic, Isuzu-Andy Williams San Diego Open. 10-Phoenix Open.

1985 SUMMARY: Tournaments entered - 29; in money - 19; top ten finishes - 5; stroke average - 71.55.

OTHER ACHIEVEMENTS: Medalist 1977 Fall Q-School. Member of Houston's NCAA championship team in 1977. All-American, 1977. Winner 1981 Southern California Open. Winner, 1984 Jerry Ford Invitational.

Ed Fiori returned to the leader boards last year after struggling through the season of 1984. He played very well early in the year, with four top 10 finishes in five starts on the West Coast. He injured his back at the Hertz-Bay Hill Classic and his game wasn't quite as sharp the rest of the way, but he did prove that the previous year was something of a "fluke."

Those who know him well, knew he would rebound since he is one of the toughest battlers on the TOUR.

During his years on the PGA TOUR, he has demonstrated an ability to win. His first victory came in the 1979 Southern Open when he defeated Tom Weiskopf in a playoff. Two years later, he won the Western Open by four strokes. He started the week with a 74, but fought back with rounds of 67, 69 and 67 on the difficult Butler National course.

He was at his finest in the 1982 Bob Hope Classic. He played brilliantly with rounds of 70, 65, 66, 67 and 67 to tie Tom Kite and then won the title in a playoff.

In 1984, for reasons even he can't explain, he never was a serious challenger, Although it was a non-Tour event, he did find one ray of sunshine in Vail, CO, when he won \$20,000 in the annual Jerry Ford Invitational.

His game started to improve once he returned to the TOUR. He commented, "It's been a lack of confidence. I've been driving it poorly and at the wrong time."

The stocky Fiori started in the game at the age seven. "We lived next to a course in Downey, CA and I used to sneak through the strands of barbed wire to play. About twice a week, they would catch me and my pal and chase us off. A neighbor had given me a few clubs to use."

After high school, Ed started to work at odd jobs around southern California, mainly in construction work. He also found enough time to play considerable golf, "wherever I could find a game."

One of those golf excursions took him to a tournament in Guadalajara, Mexico. He birdied the last four holes to get into a playoff with Craig Stadler and Jack Renner. Stadler won the playoff, but a University of Houston alumnus was there and was impressed. He recommended him to the Cougars.

"I had been out of high school for four years, so I went to Wharton Junior College for a semester, sat out a semester and then transferred to Houston."

His second year, the Cougars won the NCAA team title, and Ed was named to the All-American team. "Until then, I had not thought much about joining the PGA TOUR, but that was all the guys on the team talked about... getting on the TOUR."

He dropped out of Houston in the spring of 1977, played in a few mini-Tour events and then headed for the Q-School.

Ray Floyd

EXEMPT STATUS: Winner 1969 PGA Championship

FULL NAME: Raymond Loran Floyd HEIGHT: 6' 1 " WEIGHT: 200

BIRTH DATE: Sept. 4, 1942 BIRTHPLACE: Fort Bragg, N.C.

RESIDENCE: Miami, FL; Plays out of Monte Carlo CC, Ft.

Pierce, FL.

FAMILY: Wife, Maria; Raymond Jr. (9/20/74); Robert Loran

(1/23/76); Chirstina Loran (3/29/79)

COLLEGE: University of North Carolina

TURNED PROFESSIONAL: 1961 JOINED TOUR: 1963 CAREER EARNINGS: \$2,868,952 PLAYOFF RECORD: 4-7

TOUR VICTORIES: 1963 St. Petersburg Open. 1965 St. Paul

Open. 1969 Jacksonville Open, American Golf Classic, PGA Championship. 1975 Kemper Open. 1976 Masters, World Open. 1977 Byron Nelson Classic, Pleasant Valley Classic. 1979 Greensboro Open. 1980 Doral-Eastern Open. 1981 Doral-Eastern Oper Tournament Players Championship, Manufacturers Hanover-Weshshester Classic. 1983 Memorial Tournament, Danny Thomas-Memphis Classic, PGA Championship. 1985

Houston Open

MONEY & POSITION: 1963-\$ 10,529.-58 1964-\$ 21,407.-30 1965-\$ 36,692.-25 1971-\$ 70,607.-32 1972-\$ 35,624.-70 1979-\$122 872 - 26 1982 - \$359,360 - 2 1982 - \$386,809 - 2 39,646. -771974 - \$119,365. - 1 1975 - \$103,627. - 13 1966-\$ 29,712,-32 1967-\$ 25,254.-47 1983 - \$208,353. - 20 1984 - \$102,813. - 68 1968-\$ 63,002.-24 1976-\$178,318.-

1969-\$109,957.- 8 1970-\$ 47,632.-24 1977 - \$163,261. - 7 1978 - \$77,595. - 30

BEST 1985 FINISHES: 1 - Houston Open; T2 - Manufacturers Hanover Westchester Classic (lost Playoff),

Masters Tournament; 3—Georgia-Pacific Atlanta Classic; T4—Honda Classic; Canon-Sammy Davis Jr.-Greater Hartford Open; T5—Bob Hope Classic; 6—NEC World Series of Golf; T7—MONY-Tournament of Champions.

1985 SUMMARY: Tournaments entered - 22; in money - 20; top ten finishes - 9; stroke average - 70.53. **BEST 1985 STATISTICS:** 3-putting (28.77); 5-par breakers (.206), scoring average (70.53); 7-sand saves (.579).

OTHER ACHIEVEMENTS: 1960 National Jaycees champion. 1969, 1975, 1977, 1981, 1983 and 1985
Ryder Cup team. Player Director on Tournament Policy Board 1976-77. 1978
Brazillian Open. 1979 Costa Rica Cup. 1981 Canada PGA. Member 1982 USA
Team vs. Japan. 1981-1982 Sieko Point leader. Winner 1982 \$1 Million Sun City
Challenge (Southern Africa). Winner, 1983 Vardon Trophy. Member, 1985 Nissan

Raymond Floyd surely will be remembered as one of the most remarkable players in the history of the PGA TOUR. Just when people begin to wonder if his clubs are starting to cool, he responds by playing brilliantly.

Toward the end of the 1970s, there were indications that maybe, just maybe, he was nearing the end of his career. Instead, he carre back with years that made him the envy of the TOUR. He won well over \$350,000 in 1981 and 1982 and a total of six tournaments.

Another slide started to set in, but Raymond returned last year with the second most-profitable season of his astonishing career. He won \$378,989. He won the Houston Open and lost in a playoff in the Manufacturers Hanover Westchester Classic. He also finished second in the Masters Tournament

Even though he did not win in 1983, he teed it up in 22 tournaments and made the cut in them all, for one of the best consistency marks on TOUR. At the beginning of 1984, he switched to lightweight clubs, and says that was a mistake. "I didn't perform up to my capabilities early in the year, and I'm sure it was because of that," he said.

His victory in the 1982 PGA Championship at Southern Hills in Tulsa was extremely impressive. He started with a seven-under par 63 and led all the way. He said of the 63, "without a doubt, it was

the best round of golf I've ever played, anywhere in my life."

His second and third round totals of 132 and 200 respectively established PGA Championship

mis second and third round totals of 132 and 200 respectively established PGA Championship records and he was heading for a 72-hole mark until be double bogeyed the last hole for a 272, missing the record by one. "I wasn't concerned about the record at all," he said, "I just wanted the victory."

Floyd grew up in Ft. Bragg N. C., the son of an Army man who now is co-owner of the Cypress Lakes Golf Club in Fayetteville. Although he was exposed to golf at an early age, Ray chose to pursue baseball until he won the National Jaycees golf title in 1960. He turned pro the following year, joined the TOUR in 1963 and won the St. Petersburg Open as a rookie. At age 20 years and six months, he was the fourth youngest ever to win on TOUR.

1985-\$378.989.- 5

Dan Forsman

EXEMPT STATUS: 1985 tournament winner.

FULL NAME: Daniel Bruce Forsman HEIGHT: 6' 4" WEIGHT: 195

BIRTH DATE: July 15, 1958 BIRTHPLACE: Rhinelander, WI

RESIDENCE: Provo, Utah

FAMILY: Wife, Trudy; Ricky (1/18/85) COLLEGE: Arizona State University

SPECIAL INTERESTS: Snow skiing, reading

TURNED PROFESSIONAL: 1982 Q SCHOOL: Fall, 1982

CAREER EARNINGS: \$240,345

TOUR VICTORIES: 1985 Lite Quad Cities Open.

(TOTAL: 1)

MONEY & POSITION: 1983-\$37,859-118 1984-\$52,152-105

1985-\$150.334-53

BEST 1985 FINISHES: 1-Lite Quad Cities Open; T4-Phoenix Open; T8-Honda Classic; T9-Seiko-

Tucson Match Play Championship.

1985 SUMMARY: Tournaments entered - 26; in money - 16; top ten finishes - 4; stroke average - 72.06.

BEST 1985 STATISTIC: 12-putting (29.11)

OTHER ACHIEVEMENTS: Two-time collegiate All-American.

Dan Forsman knew he had the game to play on the PGA TOUR and after the Lite Quad Cities Open last year, everyone else knew it too.

He was six strokes behind Bob Tway after two rounds, but then shot a superb seven-under par 63 at the Oakwood Country Club the third day and suddenly found himself in the lead by one stroke. A solid 67 the next afternoon let him win by one over Tway.

"It gave me a sense of belonging out here," he said of his first victory. "I have refined my game and I'm better able to eliminate the mistakes. I'm more relaxed."

As he talked of his first year on TOUR in 1983, he said, "It was a tremendous learning experience. You think you have the game when you come out, but you soon realize you need a lot of fine tuning. You have to learn how and when to use every club in your bag, playing a variety of shots'

During his first three years, this young man has shown that he can play this game and figures to be around for a long time. As he once said, "There are a lot of people who believe in me. It's time now for me to believe in me."

Dan started to play golf at age 13, being introduced to the game by his father, an avid golfer. Although he was born in Wisconsin, the family moved to the San Francisco area "When I was about

He played his golf at the Los Altos Country Club and started to play in the Northern California junior program, competing against the likes of Bobby Clampett and Joey Rassett.


After high school, where he also played basketball and some football, he headed for Arizona State University. "I wanted to keep playing golf," he said, "and I knew thay had a good program there with such players as Tom Purtzer and Howard Twitty on the TOUR."

One of their matches was against an Alumni team, and Joe Porter, who played the TOUR for many years, said to him, "You can play out there. Just be patient with your game, work on it and it'll come."

Dan qualified for the 1982 U.S. Open at Pebble Beach and it was the first time he had ever competed against the TOUR pros. He was fortunate one day to have a practice round with Seve Ballesteros. At the time, Dan was working as an apprentice at the Camelback Country Club.

After enjoying some success in sectional PGA events, he felt it was time to try the TOUR. He went to the School in the Fall of 1982 and made it.

Dan and Trudy Forsman have found a home for many years.



David Frost

EXEMPT STATUS: 70th on 1985 money list.

FULL NAME: David Laurence Frost HEIGHT: 5' 11" WEIGHT: 172

BIRTH DATE: Sept. 11, 1959 BIRTHPLACE: Cape Town, South

Africa

RESIDENCE: Johannesburg, South Africa, and Grenelefe, FL

FAMILY: Wife, Linda

SPECIAL INTERESTS: Fishing, rugby

TURNED PROFESSIONAL: 1981 Q SCHOOL: Fall, 1984

CAREER EARNINGS: \$118,537

BEST-EVER FINISH: T2-1985 Houston Open MONEY & POSITION: 1985-\$118,537-70

BEST 1985 FINISHES: T2-Houston Open: T4-Georgia-Pacific Atlanta Classic; T8-Greater Milwaukee

Open

1985 SUMMARY: Tournaments entered - 28; in money - 18; top ten finishes - 3; stroke average - 71.86

BEST 1985 STATISTIC: 6-driving accuracy (.743)

OTHER ACHIEVEMENTS: Winner, 1984 Cannes (France) Open, 1983 Gordon's Gin Classic (South Africa).

Runner-up 1984 South Africa PGA Order of Merit

When David Frost joined the PGA TOUR for the start of the 1985 campaign, he wasn't that well known on this side of the pond. It didn't take him long, though, to establish himself as one of the better young players in the game.

In fact, there were only three players who were in their first-full year in 1985 who earned more money than this handsome South African. He came close to getting his first victory in the Houston Open. He was only one-stroke away from the lead after three rounds and even though he shot a closing 69, he still finished one behind Raymond Floyd. It was worth \$44,000.

A few weeks later, he was in position to win the Georgia-Pacific Atlanta Classic. A third-round 64 at the Atlanta Country Club moved him into a third round tie with Danny Edwards. Unfortunately, he shot a closing 74 and dropped back into a tie for fourth place. It was worth another \$22,000, so in those two events, he more than earned enough to gain exempt status for 1986.

David started in the game at age 14. "I would caddy for my Dad," he said. He played in his first South African Amateur when he was 18. At age 20, he won the Western Province match play title in Cape Town as an amateur and in 1980, he still was an amateur when he lost in the final of the South African match play. He also played in the British Amateur that year. Three times he was selected to play on the South African National amateur team.

The trend was being established as he steadily refined his game. He turned professional in 1981. The following year, he ventured to the United States and "I tried to play on the mini-tour, but I didn't do much."


He went back home and in the 1982-83 season, he finished second in the South African Order of Merit. Then he was off to the European tour and he continued to play well. In 1984, he won the Cannes Open in France as he made a 20-footer to save par at the 17th hole and another 20-footer for a birdie to win at the 18th.

He said he had planned to play for four years in Europe but was successful enough in his first two that he headed for the PGA TOUR Qualifying School in the Fall of 1984. He made it rather easily.

It was the experience he gained in Europe and South Africa that helped him to his strong finish in Houston. He shot 67, 71, 71 and 69. "As a rookie," he said, "the first three-or-four times you're in a position to win, people expect you to hold back a bit, but I have experience equivalent to perhaps three years on this TOUR."

In recent years, he has been working under the eye of David Leadbetter in Florida, joining such others as Denis Watson and Nick Price in his camp. He also points out that "I've always looked up to Gary Player as a man and a player."

It is interesting to note that at age 18, he was "drafted" into national service as a police constable in Cape Town. His duties, however, called for him to be a clerk in the salary department and "play golf with a lot of generals."



Jim Gallagher, Jr.

EXEMPT STATUS: Leading money winner, 1985 Tournament

Players Series

FULL NAME: James Thomas Gallagher, Jr.

WEIGHT: 170 HEIGHT: 6'0"

BIRTH DATE: March 24, 1961 BIRTHPLACE: Johnstown, PA

RESIDENCE: Palm Beach Gardens, FL; plays out of Meshingomesia CC, Marion, IN

FAMILY: Single

COLLEGE: University of Tennessee (1983, Marketing) SPECIAL INTERESTS: Music, photography, all sports

TURNED PROFESSIONAL: 1983 Q SCHOOL: Fall, 1983

CAREER EARNINGS: \$41,310

BEST-EVER FINISH: T8-1983 Miller High Life Quad Cities

1985-\$19.061-159 MONEY & POSITION: 1984-\$22,249-148

BEST 1985 FINISH: T12-Manufacturers Hanover Westchester Classic

SUMMARY: Tournaments entered -16; in money -8; top ten finishes -0; stroke average -72.19.

OTHER ACHIEVEMENTS: Winner of two 1985 TPS events, Magnolia Classic and Charley Pride Golf Fiesta. 1982 (as amateur) and 1983 Indiana State Open champ. Winner of 1982 Indiana State Amateur. Honorable mention All-American at Tennessee. AJGA Jr.

When Jim Gallagher Jr., set out on the 1985 Tournament Players Series (TPS) trail, he had one goal in mind - to be the leading money winner and re-gain his exempt status on the PGA TOUR.

After winning the rain-shortened Magnolia Classic in a playoff to start the TPS season, he was well on his way towards achieving that goal. In his next TPS start he was eighth at the Tallahassee Open and then, in his third outing of the year, he rolled home a 25-foot birdie putt on the final hole to win the Charley Pride Golf Fiesta, and he was home free.

He eventually wound up winning \$70,857 on the TPS circuit and the wins on the TPS gave the young man from Indiana a boost heading into this season.

"I want to raise my goals for this year and maybe even win out here," said the personable Gallagher. "The wins on the TPS got me used to winning again and it was a good feeling,"

A former star at the University of Tennessee, Gallagher comes from a golfing family and there was little doubt that Jim Jr., would be a golfer.

"My dad has been a club professional for 25 years and he started me at age two," remembered Gallagher. "He didn't always have time to teach me, though, so I learned together with my Mom."

His father is the professional at Meshingomesia CC in Marion, IN, and that's where Jim played most of his early golf

I used to sneak out on the course, but my Dad would always catch me," laughed Gallagher. "I wasn't old enough to be out there and he caught me every single time."

Like most youngsters, Gallagher played all sports. However, he was cut from his high school basketball team when he was s sophomore and he decided to cast his lot with golf.

"Getting cut was the best thing that ever happened to me," he said.

After attending Tennessee, Gallagher joined the PGA TOUR and qualified in the Fall of 1983 on his first try. His first year, though, was a bit of a disappointment to him as he finished 148th on the money list earning \$22,249.

"I didn't play a whole lot early in the year, but I finished in the Top 150," said Gallagher of 1984. "It was a good first year, but I was disappointed that I had to go back and play in the Fall (1984) Q-School.

"Losing my card was good for me because it got me hungry again," he said. "I went out on the TPS last year with a goal and accomplished what I wanted

Playing when he was able to last year on the regular TOUR, Gallagher managed to perform well winning a total of \$19,061. He was the first round co-leader at the Canadian Open along with Greg Norman before falling back.

"It was a good year overall and I'm looking forward to this year," said Gallagher. "It will be a heck of a lot easier to be able to make out a schedule in advance.

Now that the young man from Indiana has tasted the winners circle in the professional ranks, he may be around for a long time to come.

Buddy Gardner

EXEMPT STATUS: 67th on 1985 money list

FULL NAME: Frank Webb Gardner, Jr.

HEIGHT: 5' 11" WEIGHT: 175

BIRTH DATE: August 24, 1955 BIRTHPLACE: Montgomery, AL

RESIDENCE: Birmingham, AL

FAMILY: Wife, Susan

COLLEGE: Auburn University

TURNED PROFESSIONAL: 1977 Q SCHOOL: Fall, 1977;

Fall, 1978 & Fall, 1982

CAREER EARNINGS: \$426.143

BEST-EVER FINISH: T2-1979Tucsan Open; 1979 Anheuser-

Busch Classic; 2-1984 Houston Coca-

Cola Open.

MONEY & POSITION: 1978-\$ 5,637-170

1981-\$14,635-151 1979-\$71.468- 56

1984-\$118,945-55 1982-\$ 6,214-192 1985-\$121,809-67

1980-\$30.907-102 1983-\$56.529- 91

BEST 1985 FINISHES: 5-Hawaiian Open; T5-Bob Hope Classic; T6-PGA Championship; T7-Byron

Nelson Classic.

1985 SUMMARY: Tournaments entered - 30; in money - 23; top ten finishes - 4; stroke average - 71.29.

BEST 1985 STATISTICS: 9-birdies (357); 11-eagles (9).

OTHER ACHIEVEMENTS: Winner 1974 and 1975 Alabama Amateur; 1976 Dixie Amateur. 1977 NCAA All-American

The golfing career of Buddy Gardner continues on the upward swing as he has been able to put together two very good years. Those who know him well are delighted because they know he has had to overcome numerous obstacles to reach his present level of success.

In 1984, for example, he won more money than he had won in the previous four campaigns combined. The high point was a second in the Houston Coca-Cola Open as he finished one stroke in back of Corey Pavin.

Buddy first qualified for the TOUR in the Fall of 1977, but in his first full year of 1978, he won only \$5,637 and lost his card. He went back to the Q-School the Fall of that year and earned it back. Starting in 1979, he falled to qualify for the first four events, and then hit paydirt. He tied for second behind Bruce Lietzke in the Joe Garagiola-Tucson Open. It set up a very good year, winning \$71,468. He also tied for second in the Anheuser-Busch Classic in the fall.
"I wasn't ready the next year," he admits. "I didn't use the time to my advantage. I enjoyed

the exempt status and paid dearly for it because I didn't perform."

To make matters worse, at the Walt Disney World Team Championship, he was in a pick-up football game. Running for a pass, he tripped over a lawn chair and tore all the ligaments in his left wrist. He tried to play with it, but eventually had to have the wrist put in a cast for two months.

"It still hurt after the cast was off," he said, "and I altered my golf swing so I could play. It destroyed my game, but I fought it for a year-and-a-half."

He reached a low of \$6,214 in 1982, finishing 192nd on the money list. It was back to the

Qualifying School.

In the regional qualifier at Dalas, he made an adjustment in his alighment after the first round because of the high winds. "All did was move the ball back six-seven inches in my stance and tried to hit three-quarter shots. By the time I hit the third ball, I knew it was right, and I played well all the way through the school." He was sixth in the final qualifier at the Tournament Players Club.

A big change in his life occurred on May 28 in 1983 when he married Susan, a nurse from Birmingham, AL. "It certainly changed my lifestyle," he said, "and it also gave me the reason I needed to work hard on my game."

Buddy started in the game at age five. "We lived about 100 yards from the first tee of the Bonnie Crest Country Club in Montgomery (AL). Everyone in the family played golf, so it was natural for me to slow the?" for me to play, too."

At one time, Buddy recalls, the juniors competition in that area was pretty tough, "with the likes of Bill Rogers, Mike Reid, Mac McLendon and myself competing against each other."

He won the Alabama State high school golf championship as a senior and went to Auburn University on a scholarship. His most important amateur title was the 1976 Dixie Amateur, and he edged Ron Streck in that one.

Al Geiberger

EXEMPT STATUS: Winner 1966 PGA Championship

FULL NAME: Allen Lee Geiberger HEIGHT: 6' 2" WEIGHT: 185

BIRTH DATE: Sept. 1, 1937 BIRTHPLACE: Red Bluff, CA

RESIDENCE: Santa Barbara, CA; plays out of Beaver Creek Resort, Vail, CO.

FAMILY: Wife, Carolyn; Lee Ann (9/14/63); John (5/20/68); Brent (5/22/63); Robby (10/11/63); Bryan (9/28/76).

COLLEGE: University of Southern California. (1959, Business)

SPECIAL INTERESTS: Photography

TURNED PROFESSIONAL: 1959 JOINED TOUR: 1960

CAREER EARNINGS: \$1,248,335 PLAYOFF RECORD: 1-1

TOUR VICTORIES: 1962 Ontario Open. 1963 Almaden Open. 1965 American Golf Classic. 1966 PGA Championship. 1974 Sahara Invitational. 1975 Tournament of Champions, Tournament (TOTAL: 11) Players Championship. 1976 Greater Greensboro Open, Western Open. 1977 Danny Thomas-Memphis Classic. 1979 Colonial National Invitation.

MONEY & POSITION	1960 - \$10,511 - 37 1961 - \$18,656 - 30 1962 - \$26,045 - 20 1963 - \$34,126 - 8 1964 - \$36,323 - 13 1965 - \$59,699 - 8 1966 - \$63,220 - 10 1967 - \$63,315 - 14 1968 - \$64,931 - 22	1969-\$ 26,868-65 1970-\$ 21,233-91 1971-\$ 20,848-99 1972-\$ 29,710-80 1973-\$ 63,467-45 1974-\$ 91,628-23 1975-\$175,693-6 1976-\$194,821-5 1977-\$ 88,645-30	1978 - \$20,477 - 107 1979 - \$70,625 - 58 1980 - \$15,379 - 139 1981 - \$ 8,508 - 176 1982 - \$21,089 - 148 1983 - \$13,477 - 172 1984 - \$ 9,807 - 181 1985 - \$11,001 - 176
------------------	--	---	---

BEST 1985 FINISH: T19-Isuzu-Andy Williams San Diego Open.

1985 SUMMARY; Tournaments entered -14; in money -5; top ten finishes -0; stroke average -72.63.

OTHER ACHIEVEMENTS: 1954 National Jaycee champion. 1967 and 1975 Ryder Cup team. Winner, 1962 Caracas Open; 1982 Frontier Airline Open; 1985 Colorado Open.

As long as golf is played, Al will be remembered for the afternoon at the Colonial Country Club during the 1977 Danny Thomas-Memphis Classic when he became the first player ever to break 60 in a PGA TOUR event. He had a 13-under par 59. It came on June 10, during the second round and was a master blend of 11 birdies and one eagle. He used only 23 putts in the 30-29 effort, culminating in an eight footer for a birdie on the final hole.

He went on to win the tournament, although he had to hold off late challenges by Gary Player

and Jerry McGee to do it.

All represents the Beaver Creek Resort course in Vail, CO, and last Fall the resort hosted a Mr. 59 tournament. Several LPGA players were invited and if anyone had been able to shoot 59 or lower, the reward would have been \$1 million. Laughing, Al said, "Fortunately, no one came close and the best I could do was 69."

Over the years, he has done well on the toughest tracks, such as Firestone Country Club in winning the 1965 American Golf Classic and the 1966 PGA Championship; 1975 Tournament Players Championship and the 1979 Colonial National Invitation, both at the Colonial Country Club in Fort Worth; and the 1976 Western Open at the Butler National.

If there were such a category as "most comebacks from surgery" in the all-time PGA TOUR records, Al Gaiberger would be leading it by such a wide margin that no one would ever catch him.

Yet, this lanky fellow keeps smiling and telling everyone that what has happened is history, and it's just creat to be able to play on the TOUR again. One wonders how brilliant a record he would have had if he had been healthy for the past decade.

First, If was a nervous stomach disorder that nearly ended his career late in the 1960's and

early 1970's. He battled back from that to win the 1974 Sahara Invitational, ending a victory drought

of more than eight years

Just when his long irons were whistling with incredible accuracy, he was struck down again early in 1978 when he needed intestinal surgery, and then late in 1979 with knee surgery. Seemingly healthy again, he suffered a severe attack while in Vail, CO, for the Jerry Ford Invitational in July of 1980 and emergency surgery had to be performed for the removal of his colon. In all, he underwent three separate operations in approximately two months for an ileostomy.

Bob Gilder

EXEMPT STATUS: 123rd on the 1985 money list

FULL NAME: Robert Bryan Gilder HEIGHT: 5' 91/2 " WEIGHT: 165

BIRTH DATE: Dec. 31, 1950 BIRTHPLACE: Corvallis, OR

RESIDENCE: Corvallis, OR; Plays out of Carmel Valley Ranch,

FAMILY: Wife, Peggy; Bryan (3/24/75); Cammy Lynn (6/10/77);

Brent (3/3/81)

COLLEGE: Arizona State (1973, Business Administration)

SPECIAL INTERESTS: All sports, car racing

TURNED PROFESSIONAL: 1973 Q SCHOOL: Fall, 1975

CAREER EARNINGS: \$1,091,444 PLAYOFF RECORD: 1-0

TOUR VICTORIES: 1976 Phoenix Open. 1980 Canadian Open. 1982 Byron Nelson Classic, Manufacturers

Hanover Westchester Classic, Bank of Boston Classic. 1983 Phoenix Open.

MONEY & POSITION: 1976-\$101,262-24 1977-\$ 36,844-72

1981-\$ 74,756-59 1978-\$ 72,515-36 1982-\$308,648- 6

1979-\$134,428-22 1983-\$139,125-39

BEST 1985 FINISH: T18-PGA Championship

1985 SUMMARY: Tournaments entered -28; in money-19; top ten finishes-0; stroke average -72.26

BEST 1985 STATISTIC: 45-driving distance, 263.9

OTHER ACHIEVEMENTS: Winner 1974 New Zealand Open. Winner 1973 Western Athletic Conference title. Member 1982 USA Team vs. Japan, U.S. World Cup team; 1983 Ryder Cup

team. Winner, 1982 Bridgestone International (Japan).

Bob Gilder is trying to find a way to light the flame again, to find a way to get his old en-

thusiasm for the game back. It hasn't been easy the last couple of years.

It's hard to imagine a player of Gilder's skills having to battle to retain his exempt status and finish among the leading 125 money winners. Yet, that has been the case.

Players dream of having years such as he enjoyed in 1982 when he won three times and earned \$308,648. He was sixth on the money list and his exceptional play earned him a position on the 1983 Ryder Cup team.

"Maybe I played too much in 1982 and 1983," he said at the end of last year. "I was worn out mentally and physically and now it's tough mentally trying to find a way to play."

One thing he did do in mid-summer was switch to using a cross-handed grip on his putter. "It did help with the longer putts," he said.

Last year, he made the cut in his last seven starts and earned just enough to finish in the 123rd spot

Each time he won in 1982, he put on a marvelous display of scoring. His winning total of 14-under par 266 in the Byron Nelson Classic was the lowest ever shot in the 16 years the tournament was played at Preston Trail.

His 19-under par 261 in the Manufacturers Hanover Westchester Classic set a tournament standard and his week was highlighted by a double eagle two on the 509-yard 18th hole the third day. He only needed a driver and three wood. Finally, he won the Bank of Boston Classic.

After the first five weeks of 1983, he was heading for another terrific year. He won the Phoenix Open in a playoff over Rex Caldwell, Johnny Miller and Mark O'Meara.

Bob starred for the Arizona State University golf team—winning the 1973 Western Athletic Conference title—and was a teammate of Howard Twitty and Tom Purtzer. After he was graduated in 1973, he tried for his TOUR card three times without success. Meanwhile, in 1974, he won the New Zealand Open in a playoff over Jack Newton and Bob Charles.

In the Fall of 1975, he did earn his playing privileges.

In his first start of 1976, he missed the cut in the Tucson Open. The next week at the Phoenix Country Club, he overtook Roger Maltbie the final afternoon to win by two strokes.

He became only the fourth first-year player to win more that \$100,000, and would have been the "rookie-of-the-year," if Jerry Pate had not won the U.S. and Canadian Opens and \$153,102.

Bill Glasson

EXEMPT STATUS: 1985 tournament winner

FULL NAME: William Lee Glasson, Jr. HEIGHT: 5' 11" WEIGHT: 165

BIRTH DATE: April 29, 1960 BIRTHPLACE: Fresno, CA

RESIDENCE: Friant, CA

COLLEGE: Oral Roberts University (1982, Business) SPECIAL INTERESTS: Sailing, skiing, surfing

TURNED PROFESSIONAL: 1983 Q SCHOOL: Fall 1983,

Fall 1984

CAREER EARNINGS: \$213,294

TOUR VICTORIES: 1985 Kemper Open

(TOTAL: 1)

MONEY & POSITION: 1984-\$ 17,845-162 1985-\$195,449- 29

BEST 1985 FINISHES: 1-Kemper Open; 3-B. C. Open; T5-Hertz Bay Hill Classic; T8-Isuzu-Andy

Williams San Diego Open.

1985 SUMMARY: Tournaments entered - 28; in money - 20; top ten finishes - 4; stroke average - 71.76

OTHER ACHIEVEMENTS: 1984 PGA TOUR Driving Distance champion (276.5)... Two-time All-American.

When Bill Glasson won the PGA TOUR's Driving Distance title in 1984 and then lost his player's card, a lot of people probably thought that this was just another long hitter who couldn't play the game.

Well, in 1985 Bill Glasson proved those people wrong.

After earning only \$17,845 in his rookie season of 1984 to finish 162nd on the money list, Giasson returned to the Fall, 1984 Qualifying Tournament in hopes of regaining his playing privileges.

At the conclusion of six grueling days of play, Glasson and five other players were forced to enter into a sudden death playoff for the final four available spots. He made it and returned to the PGA TOUR in 1985 with a renewed confidence.

"It's kind of scary when you first come out here being around all the superstars of the game," recalls Glasson. "Of course, I'm still a little intimidated by them, but I felt a lot more comfortable this past season.

"It takes awhile to get familiar with the courses and the people," he added.

Once Glasson got more comfortable out on TOUR, though, there was no stopping him.

After missing the cut in his first outing of the year, he promptly turned in the first top ten effort of his young career at the Isuzu-Andy Williams San Diego Open, grabbing eighth place and with it a check for \$11,200.

Two stops later he took home another big check, this one for \$18,250 after his T5 at the Hertz Bay Hill Classic and in his next stop, he collected another \$18,050 at the Panasonic Las Vegas Invitational.

Feeling instilled with confidence, and with his card all but assured for 1986, Glasson travelled to the long and difficult Congressional Country Club for the Kemper Open.

After three rounds, Glasson stood at four-under par 212, six shots back of Larry Mize.


However, Glasson caught fire on Sunday while Mize struggled and when Glasson reached the par-four 18th hole, he needed a 50-foot putt to claim the lead. His long putt ran true and dropped in the hole for a stunning birdie that held up as the final groups finished behind him.

His long putt was one of the most exciting moments on the PGA TOUR in 1985 and the victory was worth \$90,000 to the blonde youngster from Oral Roberts.

Pained by bad knees that have faced surgery three times, the victory had a second benefit beyond the money. It allowed Bill to pick his spots the rest of the season and to rest his knees whenever necessary, something hell continue to do this year.

"I don't have to play as much as before," he said. "I'll be able to pick my tournaments and I'm going to strive to be a more accomplished player."

This is one long hitter who indeed can play the game.



Wayne Grady

EXEMPT STATUS: 41st on 1985 money list **FULL NAME:** Wayne Desmond Grady

HEIGHT: 5' 9 " WEIGHT: 160

BIRTH DATE: July 26, 1957 BIRTHPLACE: Brisbane,

Australia

RESIDENCE: Queensland, Australia

FAMILY: Wife, Lyn

SPECIAL INTERESTS: Cricket, fishing, all sports

TURNED PROFESSIONAL: 1978 Q SCHOOL: Fall, 1984

CAREER EARNINGS: \$167,497

BEST-EVER FINISH: 2-1985 Buick Open **MONEY & POSITION:** 1985-\$167,497-41

BEST 1985 FINISHES: 2-Buick Open; T4-Canon-Sammy Davis Jr-Greater Hartford Open; T7-St. Jude

Memphis Classic, Anheuser-Busch Classic

1985 SUMMARY: Tournaments entered - 30, in money - 26; top ten finishes - 4; stroke average - 71.12.

BEST 1985 STATISTIC: 2-birdies (388).

OTHER ACHIEVEMENTS: Winner, 1978 West Lakes Classic (Australia), 1984 German Open. Member 1978 and 1983 Australian World Cup team; 1985 Australian Nissan Cup team.

There is a good reason why the 1984 German Open holds a special place in Wayne Grady's heart. He went through a stretch of nearly six years without winning, but he had 17 second-place finishes during that time.

With a laugh, he adds, "Now I've been second in 20 tournaments since I finished as the runner-up in the Buick Open (last year)."

Wayne has come along this past year to be another in the long line of very good players from Australia. He admits, "I've had better success than I thought I would have for my first year over here."

He was in excellent position to win the Buick Open in mid-August, but said, "I sort of let it get away. I was two-strokes ahead with eight holes to play." Ken Green, however, came on strong at the finish to win his first PGA TOUR event.

As a youngster, Wayne wanted to be a pilot in the Australian Air Force. He didn't start to play golf until he was 14 years of age and then turned professional two-years later. He worked in pro shops, but realized it was not the life he wanted, at least not at that time.

He applied to get his amateur status back and was able to do so later in the year. He played a lot a amateur golf around Queensland and then turned professional again in 1978 when he was 21-years old. During those years, he worked under the wing of Charlie Earp at Royal Queensland. He's the same man who has worked with Greg Norman for years.

He's the same man who has worked with Greg Norman for years.

Later in 1978, he did win the West Lakes Classic in Australia and collected \$12,000. "I thought this was an easy way to make a living," he says, "and I got lazy. I was only 21 and had a load of money in my pocket. I wanted to enjoy life."

He continued to play on the Asian tour but with little success. Along about 1983, he realized it was time to buckle down and go to work on his game. It was the start of his success story.

He played for a short while in Europe in 1983 and showed a little profit. The next year, his earnings leaped, thanks to the victory in the German Open. The week prior to his triumph, he was second in the Benson & Hedges International after Sam Torrance birdied the last hole to beat him.

Wayne made a few appearances on the PGA TOUR in 1984 because "I wanted to see what it was like." He shot a 68 the first day in the Byron Nelson Classic and was only one-stroke out of the lead. A last-day 77, however, dropped him well off the pace. It was enough to let him know that this was where he wanted to play his golf.

"I played in about seven tournaments on a foreign exemption," he said, "and didn't feel all that comfortable, but I was determined to give it a try in the Qualifying School." He finished in sixth place at LaQuinta, CA.

It has been hard work this past year, but he's known as one of the harder workers in the game. "It's the only way I know how to get the job done," he said.

He believes his long iron play is the weakest part of his game, "but the rest of it is good." It seems likely he will be on the TOUR for many years, following in the footsteps of Peter Thomson, Bruce Crampton, Bruce Devlin and David Graham.

David Graham

EXEMPT STATUS: Winner, 1981 United States Open

FULL NAME: Anthony David Graham HEIGHT: 5' 10" WEIGHT: 162

BIRTH DATE: May 23, 1946 BIRTHPLACE: Windsor,

Australia

RESIDENCE: Dallas, TX; Plays out of Preston Trail GC

FAMILY: Wife, Maureen Burdett; Andrew (11/8/74); Michael

(10/8/77).

SPECIAL INTERESTS: Hunting, golf club design, cars. TURNED PROFESSIONAL: 1962 Q SCHOOL: 1971 CAREER EARNINGS: \$1,566,850 PLAYOFF RECORD: 2-1



TOUR VICTORIES: 1972 Cleveland Open. 1976 Westchester Classic, American Golf Classic. 1979 PGA (TOTAL: 8) Championship 1980 Memorial Tournament. 1981 Phoenix Open, U.S. Open. 1983 (TOTAL: 8) Houston Coca-Cola Open.

1981-\$188.286- 13 MONEY & POSITION: 1971-\$10,062-135 1972-\$57,827-38 1976-\$176,174-8 1982-\$103,616- 35 1977-\$ 72,086-44 1978-\$ 66,909-43 1979-\$177,683-16 1983-\$244,924- 11 1973-\$43,062- 71 1984-\$116,627-58 1974-\$61,625- 41 1985-\$ 72.802-101 1980-\$137,819-27 1975-\$51,642- 44

BEST 1985 FINISHES: T9-Buick Open; T10-Masters Tournament.

1985 SUMMARY: Tournaments entered - 21; in money - 16; top ten finishes - 2; stroke average - 71.97.

BEST 1985 STATISTIC: 6-eagles (10).

OTHER ACHIEVEMENTS: Winner 1970 World Cup team championship (with Bruce Devlin) for Australia. Foreign victories include 1970 French Open, 1970 Thailand Open, 1971 Caracas Open, 1971 JAL Open, 1975 Wills Masters, 1976 Chunichi Crowns Invitational (Japan), 1976 Picadilly World Match Play, 1977 Australian Open and 1977 South African PGA. 1978 Mexico Cup. 1979 West Lakes Classic (Australia), New Zealand Open. 1980 Mexican Open, Rolex Japan, Brazilian Classic. 1981, 1982 Lancome (France). 1983 USA Team vs. Japan. Winner, 1985 Queensland Open.

There have been many highlights in the spectacular career of David Graham, too many to mention, but everyone knows his victories in the 1979 PGA Championship and the 1981 United States Open Championship would be enough to last many a man a lifetime.

David, the proud man that he is, will treasure those moments forever, but he also is particularly pleased to be ranked as the all-time money winner among the talented Austrailians who have played

the TOUR. He slipped past Bruce Crampton in 1983.

He won well over \$100,000 in six straight seasons, with the high mark being reached in 1983. He collected the tidy sum of \$244,924. One of the highlights of that year was a victory in the Houston Coca-Cola Open when he came from five strokes behind the last afternoon.

David has established a remarkable record for a fellow who started in the game with a pick-up

set of left-handed clubs

At the Merion Golf Club in the 1981 U.S. Open championship, he trailed George Burns by three strokes after three rounds. He then played what many have called one of the finest finishing rounds in the history of the tournament. He shot a three-under par 67 for a total of seven-under 273, one stroke better than Burns and Bill Rogers.

As Rogers said at the awards ceremony, "David Graham hit 18 greens in regulation and in

the last round of the U.S. Open, that is unbelievable."

Not many of his eight victories have been easy. His first was in the 1972 Cleveland Open and he had to defeat his close friend, Bruce Devlin, in a playoff.

When he won the PGA Championship in 1979, he was cruising and then he double bogeyed the 18th hole to let Ben Crenshaw tie him. He won it with a birdie on the third extra hole. In the Memorial Tournament in 1980, Tom Watson was headed for an apparent victory, but

David won it with a 30-foot birdie putt at the 18th.

David was only 14-years old when he found the left-handed clubs in his garage in Windsor, Australia. He played with them for two years before making the switch to righthanded. As a 16-year old, he worked in a golf shop in Melbourne and, after a three-year apprenticeship, took a head job at a nine-hole course in Tasmania.

Late in the 1960's, he embarked on the tournament circuit, first through Australia and the Far

East. It was a road that has taken him to the very top

Lou Graham

EXEMPT STATUS: Top 50 career earnings

FULL NAME: Louis Krebs Graham HEIGHT: 6' WEIGHT: 175

BIRTH DATE: Jan. 7, 1938 BIRTHPLACE: Nashville, TN

RESIDENCE: Nashville, TN

FAMILY: Wife, Patsy; Louann [4/1/61); Phyllis (10/4/62)

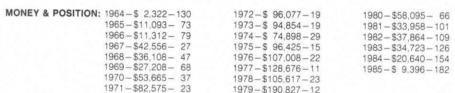
COLLEGE: Memphis State University

TURNED PROFESSIONAL: 1962 JOINED TOUR: 1964
CAREER EARNINGS: \$1,344,648 PLAYOFF RECORD: 3:1

TOUR VICTORIES: 1967 Minnesota Classic. 1972 Liggett & (TOTAL: 6) Myers. 1975 U.S. Open. 1979 IVB-

Myers. 1975 U.S. Open. 1979 IVB-Philadelphia Classic, American Optical

Classic, San Antonio-Texas Open.



BEST 1985 FINISH: T23 - Georgia-Pacific Atlanta Classic

1985 SUMMARY: Tournaments entered - 26; in money - 6; top ten finishes - 0; stroke average - 74.11.

OTHER ACHIEVEMENTS: 1973, 1975, and 1977 Ryder Cup team. 1975 World Cup team.

There may never have been another week in the life of Lou Graham quite like the one he experienced in June of 1975 at wet-and-soggy Medinah Country Club in Chicago. That's when he over-came the challenges of many, and expecially John Mahaffey, to win the United States Open Championship.

He has been reaping the benefits ever since and it couldn't have happened to a nicer guy. At Medinah, he was 11-strokes off the pace being set by Tom Watson after 36 holes, but a splendid 67 the third day let him leap to within four strokes of Frank Beard, who became the third-round leader.

Despite the thunderstorms and delays, Lou managed a two-over par 73 the last afternoon and that left him in a tie with Mahaffey at three-over par 287. Lou won it all the next day, 71 to 73.

That came in Lou's 12th year on TOUR, and he posted only two other victories. Yet, for some unexplained reason, he went on a tear late in 1979 and won three more tournaments wihin a space of eight weeks. He couldn't begin to explain the new-found success. He defeated Bobby Wadkins in a playoff at the IVB-Philadelphia Classic, then won the American Optical Classic at Pleasant Valley and finally the San Antonio-Texas Open.

Lou started to play the game at age 10 in his native Nashville, TN. He earned a scholarship to Memphis State University and he stayed for three years. Golf was his game, though, and not text-books.

He enlisted in the Army and served in the President's Honor Guard, but he didn't care for the service any more than he did the textbooks. He says with his sly grin, "I wanted out the day I got in."

After his discharge in 1962, he worked at two clubs near Baltimore before he found the financial backing to head for the TOUR in 1964. He has been en exempt player ever since 1967 except for 1969 when he was 68th on the money list. He underwent surgery to repair tendonitis in his left hand.

As en example of his strong consistent play, he was selected to three United States Ryder Cup teams.

The last couple of years, Lou says with a smile, "I'm trying to re-discover my golf game. I'm looking forward to the Seniors' TOUR, and that's definitely the reason I'm still out here."

He said his consistency has been a problem the last year or so. "One week my driving would be off a little, and the next week it would be my putting."

Hubert Green

EXEMPT STATUS: Winner, 1977 United States Open

FULL NAME: Hubert Myatt Green HEIGHT: 6' 1" WEIGHT: 175

BIRTH DATE: Dec. 28, 1946 BIRTHPLACE: Birmingham, AL

RESIDENCE: Birmingham, AL

FAMILY: Wife, Karen; Hubert Myatt, Jr. (8/18/75); Patrick

(10/17/78); J. T. (2/11/84)

COLLEGE: Florida State University (1968) SPECIAL INTERESTS: Fishing, gardening

TURNED PROFESSIONAL: 1970 Q SCHOOL: Fall, 1970 CAREER EARNINGS: \$2,041,384 PLAYOFF RECORD: 2-2

TOUR VICTORIES: 1971 Houston Open. 1973 Tallahassee Open. B.C. Open. 1974 Bob Hope Classic, Gr. Jacksonville Open, Philadelphia, Walt Disney World National Team Play (with Mac McLendon). 1975 Southern Open. 1976 Doral-Eastern, Jacksonville Open, Sea Pines Heritage Classic. 1977 U.S. Open. 1978 Hawaiian Open, Sea Pines Heritage Classic. 1979 Hawaiian Open, New Orleans Open.

1981 Sammy Davis, Jr.-Greater Hartford Open. 1984 Southern Open. 1985 PGA

Championship.

MONEY & POSITION: 1970-\$ 1,690-218 1971-\$ 73,439-29 1972-\$ 44,113-58 1973-\$114,397-11 1974-\$211,709-3 1982-\$ 77,448- 54 1983-\$ 29,171-135 1984-\$181,585- 33 1976-\$228,031- 4 1977-\$140,255- 9 1978-\$247,406- 5 1979-\$183,111-13 1980-\$83,307-50 1985-\$233.527- 16 1975-\$113,569- 12 1981-\$110,133-32

BEST 1985 FINISHES: 1-PGA Championship; 3-Bob Hope Classic

1985 SUMMARY: Tournaments entered - 26; in money - 16; top ten finishes - 2; stroke average - 71.71.

BEST 1985 STATISTIC: 17-putting (29.17).

OTHER ACHIEVEMENTS: 1971 Rookie of the Year. Winner 1975 Dunlop Phoenix (Japan). 1977, 1979 and 1985 Ryder Cup team. Winner 1977 Irish Open. Winner of two Southern Amateurs. Player Director on Policy Board. Co-winner 1980 Jerry Ford

Toward the end of 1984, when Hubert Green was asked to summarize his performance during the year, he crinned and answered, "Just say it was a little bit better."

As a matter of fact, it became considerably better before the season was over as he ended a threeyear winless stretch and captured the Southern Open. His strong play continued into 1985 and the highlight of the campaign had to be his stirring victory over Lee Trevino in the PGA Championship at Cherry Hills.

He was two strokes behind Trevino after two rounds, but moved three strokes in front of Lee after the third round. Hubert was able to hold his game together on the treacherous greens and win by two over Trevino for the 19th victory of a very fine career.

The last two years have been especially satisfying because he had to come back from a disappointing 1983. At the end of that year, he underwent microscopic surgery on his shoulder.

Throughout his career, Hubert has been a hard worker. As a result, he says, "I want to do everything well. I've always been hard on myself and that's a trait of Hubert Green.

Hubert had stretch of about seven years through the 1970s when he was devastating and certainly one of the outstanding players in the world. During one three-week period in 1976, he won three straight tournaments – Doral-Eastern Open, Greater Jacksonville Open and the Sea Pines Heritage Classic.

The next year, he won the United States Open in a gutty performance at Southern Hills in Tulsa. While his swing may have appeared a little unorthodox, it was highly effective.

Hubert started to swing a club at age five, but as he was going through the teen years, he played all sports. "My father was a believer in sports," he says. "He wanted me to play them all, but as I became older, I eliminated one after the other as I realized I wasn't good enough or big enough to play them."

As a result, he began to concentrate more on golf and during his high school days spent considerable time during the summer months playing in the many special invitationals held throughout his native Alabama. The next step was Florida State University.

He turned professional in 1970 and worked for a summer as an assistant pro at Merion Golf Club in Ardmore, PA. He qualified for his TOUR card in the fall of that year.

Success came quickly. In the Houston Champions International, he tied Don January and then birdied the first extra hole for the victory. He was named the "Rookie-of-the year."

Ken Green

EXEMPT STATUS: 1985 tournament winner

FULL NAME: Kenneth J. Green HEIGHT: 5' 10" WEIGHT: 175

BIRTH DATE: July 23, 1958 BIRTHPLACE: Danbury, CT RESIDENCE: Marblehead, CT, plays out of Watertown CC

FAMILY: Single

COLLEGE: Palm Beach JC

SPECIAL INTERESTS: Bowling, platform Tennis

TURNED PROFESSIONAL: 1979 Q SCHOOL: Fall, 1981;

1982, 1984

CAREER EARNINGS: \$223,676

TOUR VICTORIES: 1985 Buick Open

(TOTAL: 1)

MONEY & POSITION: 1982-\$ 11,899-167

1983-\$ 40,263-114

1984-\$ 20,160-156

1985-\$151.355- 52

BEST 1985 FINISHES: 1-Buick Open; T7-B. C. Open

1985 SUMMARY: Tournaments entered - 30; in money - 24; top ten finishes - 2; stroke average - 71.67

BEST 1985 STATISTIC: 8-Sand saves (.574).

OTHER ACHIEVEMENTS: Winner of 1985 Connecticut Open. ... Winner of four mini-tour events. . . Winner

of 1979 Azalea Open.

The Ken Green story is one of perseverence and this past year, his fourth on the PGA TOUR, his dedication and trust in himself paid off handsomely.

After struggling for three years on TOUR and having to regain his playing privileges twice, Green broke through in a big way in 1985 making the top 125 for the second time in his career. He also picked up his first PGA TOUR victory at the Buick Open and he did it in record style.

When Ken travelled to the Warwick Hills CC last August, he had already posted his best money winning year ever and looked like a cinch bet to retain his player's card. By the end of the week there was no question that Green would be around for the next few years at least after he fired rounds of 69-65-67-67—268, 20-under par as he breezed to a four-shot win and set a new tournament record in winning the \$81,000 first place check.

"I've been waiting for this for a long, long time," said Green in the inteview after the round. "No matter what happens in the future, I can say I won on the PGA TOUR and that's not an easy thing to do.

"I've thought about this ever since I was a kid sneaking on golf courses." he added.

Ken started playing golf at age 12 when his family moved to Honduras where his father was the principal at the American School.

"The only choices we had in Honduras were to play soccer or golf," Green recalled. "I didn't want to kick the ball, so I just went to golf."

Three years later the family moved back to Connecticut where Ken continued his interest in golf by playing and caddying whenever possible. He also snuck out on a few golf courses during those days.

"I got kicked off the course about 800 times," Green laughed. "I didn't figure they would throw a kid in jail, so I just kept trying,"

After playing a little high school golf, Green headed south for Palm Beach JC where his game started to blossom. He then headed for the PGA TOUR's Qualifying Tournament, but failed to earn his card on his first two tries. He finally succeeded in the Fall of 1981, but lost his card when he won only \$11,899 in 1982 and returned to the Q-School.

He regained his playing privileges and broke through into the top 125 in 1983 by winning \$40,263, but he slumped in 1984 to only \$20,160 and again had to re-qualify at the Q-Tournament. He did so and went on to make 1985 a season to remember and the fulfillment of a childhood dream.

"I've thought of nothing else but playing on the TOUR since I was 15 years old," said Green. "Even though I wasn't any good, I still had the dream."

It's a dream no longer for Ken Green.

Jay Haas

EXEMPT STATUS: 69th on 1985 money list

FULL NAME: Jay Dean Haas
HEIGHT: 5' 101/2" WEIGHT: 170

BIRTH DATE: Dec. 2, 1953 BIRTHPLACE: St. Louis, MO

RESIDENCE: Greenville, SC


FAMILY: Wife, Janice; Jay, Jr. (3/8/81); William Harlan (5/24/82);

Haley (1/18/84)

COLLEGE: Wake Forest University SPECIAL INTERESTS: All sports

TURNED PROFESSIONAL: 1976 Q SCHOOL: Fall, 1976

CAREER EARNINGS: \$1.197,495



TOUR VICTORIES: 1978 Andy Williams-San Diego Open. 1981 Greater Milwaukee Open, B.C. Open. 1982 (TOTAL: 5) Hall of Fame Classic, Texas Open.

BEST 1985 FINISHES: 5 - Masters: T7 - Panasonic Las Vegas Invitational, Anheuser-Busch Golf Classic.

1985 SUMMARY: Tournaments entered - 29; in money - 20; top ten finishes - 3; stroke average - 71.92.

BEST 1985 STATISTIC: 38-driving accuracy (.678).

OTHER ACHIEVEMENTS: Winner, 1975 NCAA, 1976 Southwestern Amateur and Missouri Open. Member 1975 Walker Cup team. 1975 and 1976 collegiate All-American. 1983 Ryder Cup team.

Jay Haas has been one of the more highly-regarded players on the PGA TOUR for several years and one of the most popular among his colleagues.

Jay quietly goes about his business, wins a few tournaments, challenges numerous times and collects a healthy amount of money. Even when he is in a stretch of sub-par golf—for him—he finds something positive and cheerful to say.

He had his seventh straight \$100,000-plus year in 1985, but he wasn't overly happy with his play. "More than anything, it probably was my putting. I hit the ball well but wasn't able to score."

With a grin, he added, "Maybe I need to practice more than I have in the last two or three years. And I need to play more. It's just that I enjoy being at home, and when I'm there, I rarely play or practice."

Jay's biggest seasons were in 1981 and 1982. He won twice each year, and it was his performance late in 1982 and early 1983 that earned him a position on the U. S. Ryder Cup team.

With former Masters champion Bob Goalby as his uncle, it was a foregone conclusion that Jay would become a professional golfer. Bob started him early, and has helped him through every stage of his career.

"I was about five years old when I started to swing a golf club," Jay recalls. With a wide grin, he went on, "Bob had a club that was broken in half, so it actually was about my size. He put a grip on it, and that was the start. It wasn't long after that he put several more clubs together."

Jay was seven when he played his first tournament—and won his first trophy. It was the National Pee Wee Championship in Orlando, Fla. "We played five holes each day and I scored 26-26-52 to finish third," he said.

Under the tutelage of Goalby, Jay went on to win the Illinois state high school championship in 1972 and then headed for Wake Forest. His junior year was the big one. "I had one stretch when I played some of the best golf of my life," he said. It started with him winning three of his Walker Cup matches, then advancing to the fifth round of the British Amateur; the third week he was low amateur in the U.S. Open at Medinah; and finally, he won the NCAA championship at Ohio State University.

He earned his TOUR card in the Qualifying School in the Fall of 1976.

Gary Hallberg

EXEMPT STATUS: 75th on 1985 money list

FULL NAME: Gary George Hallberg HEIGHT: 5' 10 " WEIGHT: 155

BIRTH DATE: May 31, 1958 BIRTHPLACE: Berwyn, IL

RESIDENCE: Barrington, IL COLLEGE: Wake Forest University

SPECIAL INTERESTS: Cars, outdoor activities TURNED PROFESSIONAL: July 2, 1980

JOINED TOUR: July, 1980

CAREER EARNINGS: \$562,530 PLAYOFF RECORD: 0-1 TOUR VICTORIES: 1983 Isuzu-Andy Williams San Diego Open

(TOTAL: 1)

MONEY & POSITION: 1980-\$64,244-63

1981-\$45.793-91

1982-\$ 36,192-111 1983-\$120,140- 45 1984-\$187,260-30

1985-\$108,872-75

BEST 1985 FINISHES: 4-Tournament Players Championship; T4-Buick Open; T6-Masters Tournament.

1985 SUMMARY: Tournaments entered - 29; in money - 11; top ten finishes - 3; stroke average - 72.59

OTHER ACHIEVEMENTS: Only four-time first-team All-America choice in history. Winner 1979 NCAA Championship; 1978, 1979 North-and-South Open; 1977 Illinois Open; 1978, 1979 Illinois Amateur; 1981 Lillie Open (France); 1982 Chunich Crowns Invitational (Japan).

Gary Hallberg enjoyed his finest year in 1984 due mainly to improved consistency, but it was the same element of his game that haunted him through 1985. When he was good a year ago, he was very good indeed.

He went over the century mark in earnings for his third straight season, but more than three-fourths of it was earned in three events. He finished fourth in the Tournament Players Championship to collect \$43,000; he tied for fourth in the Buick Open to earn \$18,600; and tied for sixth place in the Masters Tournament to win \$22,663.

Gary's first TOUR victory came in the 1983 Isuzu-Audy Williams-San Diego Open and he nearly won it again in 1984. He would have too, except that Gary Koch shot a final-round 65 at Torrey Pines to tie him and then Koch won the playoff with a birdie on the second extra hole. Last year, he tied for 12th place.

His victory was something of a surprise. He trailed Tom Kite by four strokes entering the last round at Torrey Pines, and proceeded to shoot a six-under par 66 to edge Kite by one. He had an eight-foot birdie putt at the final hole and he made it. "My heart was pumping like it's never pumped before," he said.

His first two full years were a disappointment. He explained, "When I first started on TOUR, I thought all I had to do was play golf. It came so easy the first few weeks, but I now know there is a lot more

Gary was an impressive winner all through his amateur career and instant stardom was expected once he joined the PGA TOUR. He did very well through his first few months out of the chute. He was the first player ever to earn his TOUR card by winning the minimum \$8,000 needed at the time to obtain playing privileges without going through the Qualifying School. In 11 tournaments, he won \$64,244. He finished the year with six top 10 finishes.

Gary started in the game at age nine when his father brought home a set of old clubs. He thought it would be a fine idea for his son to play golf instead of baseball.

"Dad figured he could drop me off at the course on his way to work and pick me up on his way

home," Gary said. "If I played baseball, it would only take two-or-three hours."

Once he started to play, he loved the game and worked diligently at it. So much so, in fact, that his Dad finally had to tell him to ease up and not be so serious. He eventually earned a scholarship to Wake Forest, and he went on to become the first four-time, first-team All-America choice. He was the NCAA champion in 1979 and won a total of 14 college tournaments.

During his early teen years, he also played hockey, and it wasn't until he went to Wake Forest that he started to think about being a professional golfer.

Dan Halldorson

EXEMPT STATUS: 73rd on 1985 money list

FULL NAME: Daniel Albert Halldorson HEIGHT: 5' 10" WEIGHT: 180

BIRTH DATE: April 2, 1952 BIRTHPLACE: Winnipeg, Mani-

toba, Canada

RESIDENCE: Brandon, Manitoba, Canada

FAMILY: Wife Pat

SPECIAL INTERESTS: Hockey. Blue Jays baseball

TURNED PROFESSIONAL: 1971 Q SCHOOL: Fall, 1974

CAREER EARNINGS: \$510.017 PLAYOFF RECORD: 0-1

TOUR VICTORIES: 1980 Pensacola Open.

MONEY & POSITION: 1975-\$ 619-243 1979-\$ 24.559-116 1980-\$111.553- 36

1981-\$90.064- 47 1982-\$93.705- 43

1983-\$21,458-146

1984 - \$ 55.215 - 99 1985 - \$112.102 - 73

BEST 1985 FINISHES: T4-Western Open; T5-Tournament Players Championship. Lite Quad Cities Open.

1985 SUMMARY: Tournaments entered - 27; in money - 19; top ten finishes - 3; stroke average - 71.85.

BEST 1985 STATISTIC: 34-sand saves (.520)

OTHER ACHIEVEMENTS: Member Canada World Cup Team, 1978, 1979, 1980, 1982 and 1985. Winner 1980 World Cup Team title with Jim Nelford. Winner, 1969 Manitoba Juniors; 1971 Manitoba PGA: 1977, 1978, 1983 and 1984 Manitoba Open, 1977 Saskatchewan Open, 1980, Quebec Open, 1981 and 1982 Canadian Playing Professional of year 1982 Colorado Open. Leader, 1983 Canadian PGA Order of Merit. Winner of 1985 World Cup team title (with Dave Barr).

Dan Halldorson is another of the fine players to come out of Canada and, after some physical

problems in 1983 and in early 1984, he appears to be on the winning track again.

He developed eczema on his hands in the Fall of 1982. He said he tried to come back too soon in 1983, but he kept playing. Instead, his hands became worse and he developed bad habits in his golf swing

His old game started to return late in 1984 and last year he was all the way back as he collected well over \$100,000 for the second time in his career. "I was more consistent," he said, "and I was healthy again. Because of that, I was able to practice more and my confidence improved."

His biggest weeks came in a tie for fourth place in the Western Open and a tie for fifth in the Tournament Players Championship.

It was in 1980 that he enjoyed his biggest year. He won the Pensacola Open and then joined with Jim Nelford to give Canada the World Cup team title.

Dan first qualified for the TOUR in the Fall of 1974, but he only won \$619 in 1975 and lost his card. He spent the next three years playing all across Canada. "I knew my game wasn't good enough for the TOUR," he said.

He won a few times and piled up a number of second-place finishes, but decided in 1978 that he wasn't going anywhere in the game while playing in his homeland. He wanted another shot at the U.S. TOUR.

He made it through the Qualifying School, and early in 1979, he tasted success. After two rounds of the Hawaiian Open, he was tied for the lead with Fuzzy Zoeller and George Burns, but finally tied for seventh.

Even though he finished 116th on the 1979 money list, he believed the top 60 in 1980 was a realistic goal. After he finished second to Jim Colbert in the Joe Garagiola-Tucson Open, winning

\$32,400, he knew it was. He already was assured of exempt status for 1981 with a position among the top 60 money winners when he headed for Pensacola. After two rounds of 68-67 at Perdido Bay, he was tied with Gary Hallberg and Tim Kite at nine-under 135. A 70 the third day left him three in back of Bob Mann, but his final-round 70 was all he needed to regain the lead.

The Halldorson family lived across the street from a golf course in Winnipeg, so he started

in the game at an early age. He even built a practice range in his back yard.

In his home province, he has won the Manitoba Juniors, the Manitoba PGA and four times the Manitoba Open. In 1981 and 1982, he was honored as the Canadian Playing Professional of the Year.

Donnie Hammond

EXEMPT STATUS: 77th on 1985 money list **FULL NAME:** Donald William Hammond

HEIGHT: 5' 10" WEIGHT: 155

BIRTH DATE: April 1, 1957 BIRTHPLACE: Frederick, MD

RESIDENCE: Daytona Beach, FL

FAMILY: Wife, Kathy

COLLEGE: Jacksonville University (1979, Psychology)

SPECIAL INTERESTS: Sports cars, gardening, astronomy.

TURNED PROFESSIONAL: 1979 Q SCHOOL: Fall, 1982

CAREER EARNINGS: \$211,929

BEST-EVER FINISH: T7-1985 Anheuser-Busch Classic.

MONEY & POSITION: 1983-\$41,336-112

1984 - \$67,874 - 86

1985-\$102,719-77

BEST 1985 FINISHES: T7-Anheuser-Busch Classic; T8-Walt Disney World/Oldsmobile Classic; T9-Buick

Open; T10-Houston Open.

1985 SUMMARY: Tournaments entered -28, in money -20, top ten finishes -4, stroke average -71.43.

BEST 1985 STATISTICS: 18-greens in regulation (.682); 19-driving accuracy (.711).

OTHER ACHIEVEMENTS: Winner, 1982 Florida State Open. Medalist in 1982 PGA TOUR Qualifying

School, winning by 14 strokes. Set then course record of 65 at Tournament Players Club in Q-School. Winner 1979 Sun Belt Conference title.

When Ben Crenshaw won medalist honors by 12 strokes in the Fall Qualifying School of 1973, his performance was labeled "incredible." Indeed it was.

Well, in the Fall of 1982, Donnie Hammond did him two better. He was the medalist by an astounding 14 strokes with a six-day, 13-under par score of 419. He had opening rounds of 66 and 68, followed with a 71, and then stunned everyone with a record seven-under par 65 on the tough Tournament Players Club course in Ponte Vedra, FL.

One of the keys, he said, came the first day. He started at No. 10 at the TPC and "When I walked to the 18th green (his ninth hole), I looked up and there was my Dad in the stands. I was three under at the time and I stayed pumped up all week."

His father has had a tremendous amount of influence on Donnie.

His home was in Frederick, MD, and the old Baltimore Colts of the NFL had their pre-season training camp not too far away at Westminster College. "I would go with Dad to watch them, and then he'd play a nine-hole course there. I only had four-or-five irons, but I seemed to pick it up quickly. When he saw that, he bought me a set. I was 13 at the time."

Donnie played at Frederick High School and then went to Jacksonville University. In three years, he won five college events, including the Sun Belt Conference title in 1979 by six strokes. He played on the Space Coast tour for three years.

The highlight of his first year was his fine play in the Bing Crosby National Pro-Am. He was tied for second place after three rounds, only two strokes off the pace being set by Tom Kite, the eventual winner.

"Jim Ireland, the Vice-President of Foot-Joy, was my amateur partner, and we made the cut in team play, too. The last day, we were paired with Tom Kite and it was a great thrill to watch such a good player."

Maybe the biggest thrill of his rookie year came in the Kemper Open. "My Dad used to take me to all the junior tournaments, but at the Kemper, he actually caddied for me. I'll never forget that week."

Donnie has increased his money winnings each year, although he said, "I wasn't as consistent in 1985 as I was the year before, I missed more cuts, but I had four top 10 finishes and I made more money."

He said he is starting "to feel more comfortable" on the TOUR. "Since it was my third time around last year, I was more familiar with the courses and everything else you have to know about playing the TOUR."

When he is playing well, driving is a strong point because he is able to keep the ball in play.

Morris Hatalsky

EXEMPT STATUS: 96th on 1985 money list

WEIGHT: 165 HEIGHT: 6'

BIRTH DATE: November 10, 1951 BIRTHPLACE: San Diego, CA

RESIDENCE: Daytona Beach, FL

FAMILY: Wife, Tracy; Daniel Kenneth (12/11/80); Laura Rose

(2/26/83)

COLLEGE: United States International University

SPECIAL INTERESTS: Family activities, Tour Bible Study group,

snow skiing, auto racing.

TURNED PROFESSIONAL: 1973

CAREER EARNINGS: \$523,749

Q SCHOOL: Spring, 1976

PLAYOFF RECORD: 1-1

TOUR VICTORIES: 1981 Hall of Fame Classic. 1983 Greater Milwaukee Open. (TOTAL: 2)

MONEY & POSITION: 1976-\$ 249-288 1977-\$32,193-79

1981-\$ 70,186-63 1982-\$ 66,128-65

1978-\$16,340-114 1979-\$61,962- 69

1983-\$102,567-56

1980-\$ 47,107-74

1984 - \$50,957 - 107

1985-\$76,059-96

BEST 1985 FINISHES: T2-Phoenix Open; T10-Doral-Eastern Open.

1985 SUMMARY: Tournaments entered - 24; in money - 13; top ten finishes - 2; stroke average - 72.37.

BEST 1985 STATISTIC: 20 - putting (29.18).

OTHER ACHIEVEMENTS: 1972 NAIA All-American. Captained 1972 U.S. International University team that

won NAIA championship. Winner, 1968 Mexico National Junior championship.

Led TOUR in putting category in 1983.

Morris Hatalsky knows the meaning of hard work, patience and faith. He will tell you, "to be successful, you have to be willing to pay the price to get better.

He has known success, winning twice, but in an effort to take the next step ahead, he went to Peter Kostis for help two years ago. "I'm still learning about my golf game," he says, "and how to manage it. My goal is to be able to win at least one tournament a year."

He experienced something of an off-year in 1984 because "I worked so hard on being a better ball-striker, I tended to neglect my chipping and putting. The majority of my energy has been focused on the mechanics of the golf swing.

He knows his ability to score has improved. "I know the pains of the last couple of years will pay off for many years. It was something I had to do. I've not only learned a lot about the golf swing, but about myself as well."

Last year, he opened with a tie for second place in the Phoenix Open and went on to have his second-best money year since starting on TOUR in the Spring of 1976.

In July of 1983, he won the Greater Milwaukee Open in a playoff over George Cadle. The next week, he lost a playoff to Danny Edwards in the Miller High Life QCO and then tied for eighth in the Anheuser-Busch Classic. He went on to his first \$100,000-plus year.

The first time he reaped the rewards of his dedication was in the Fall of 1982 when he won the Hall of Fame Classic on the famed No. 2 course at Pinehurst, winning by two strokes over Jerry Pate and D.A. Weibring

Morris started in golf at age 10 after his brother gave him a set of clubs. "I fell in love with the game right away," he said. Living in San Diego, it wasn't long until he was competing on the junior level and winning. At age 17, for example, he won the Mexico National Junior title, and in 1969, was the San Diego high school golfer of the year.

After two years at Arizona State University, he transferred to the United States International University and continued to play well. While a freshman at Arizona State, he was a teammate of Howard Twitty, Tom Purtzer and Bob Gilder.

Mark Hayes

EXEMPT STATUS: Winner, 1977 Tournament Players Championship

FULL NAME: Mark Stephen Hayes HEIGHT: 5' 11" WEIGHT: 160

BIRTH DATE: July 12, 1949 BIRTHPLACE: Stillwater, Okla.

RESIDENCE: Edmond, Okla.; plays out of Oak Tree G.C.

FAMILY: Wife, Jana; Kelly (9/6/79); Ryan (3/25/83)

COLLEGE: Oklahoma State University

SPECIAL INTERESTS: Fishing, tennis, running

TURNED PROFESSIONAL: 1973 Q SCHOOL: 1973
CAREER EARNINGS: \$1,015,194 PLAYOFF RECORD: 0-2

TOUR VICTORIES: 1976 Byron Nelson Classic, Pensacola (TOTAL: 3) Open. 1977 Tournament Players

Championship.



BEST 1985 FINISH: T3-Texas Open

1985 SUMMARY: Tournaments entered - 29; in money - 17; top ten finishes - 1; stroke average - 72.27.

OTHER ACHIEVEMENTS: 1967 and 1971 Oklahoma State Amateur champion. 1970 and 1971 collegiate
All-American, 1972 Sunnehanna Amateur champion. 1972 World Amateur Cup
team, 1979 Ryder Cup team.

Mark Hayes started to play golf at age six, under the watchful eye of his father, a high school physical education teacher and golf coach.

Since that time, Mark has gone about his way, dedicating himself to succeeding in the game, and he has been successful. His biggest victory came in the 1977 Tournament Players Championship at Sawgrass, and with it, a 10-year exemption on the TOUR.

A few years ago, Mark started to make a major swing change, primarily getting a bigger turn and using his upper body more. The last two years, he also has been working with Dr. Bob Rotella, the sports psychologist. "I've always been a positive person," Mark said, "but he has taught me how to relax more. It's difficult, though, when you're not playing well."

This past year, he saved his best for near the end of the year as he tied for third in the Texas Open. The \$20,000 he won boosted him over the \$1-million mark in earnings.

At the age of 13, the family returned to Stillwater, where Mark was born and there he came under the tutelage of Labron Harris, Sr., the Oklahoma State University coach and a close frield of Mark's Dad.

"One of the reasons I was so dedicated to the game," Mark says, "was that I was small for my age and I couldn't do anything else well. I practiced every day. I never thought about doing anything else for a living but playing golf."

One highlight of his blossoming career came in the annual Texas vs. Oklahoma Junior matches, and he defeated Tom Kite in the final.

During his years at Stillwater High and Oklahoma State, he was a teammate of Doug Tewell, and it was Mark who eventually convinced Doug that he should play the TOUR for a living, and not work in a pro shop.

After leaving college, he went into the Army for two years and spent most of his time at Fort Jackson, S. C., working in the golf shop. There at the same time was Joe Inman.

He arrived on the TOUR in the Fall of 1973 and broke through with two victories in 1976. He led the Byron Nelson Classic from wire-to-wire and closed the year with a victory in the Pensacola Open.

His closest brush with victory in the last few years was in the 1981 Greater Greensboro Open. He was leading Larry Nelson by two, approaching the final green, but Nelson made a near impossible bunker shot for a birdie, and Mark, stunned by the turn of events, made bogey from the back fringe. Larry won it all with a birdie on the second extra hole of their playoff.

Lon Hinkle

EXEMPT STATUS: Winner, 1979 World Series of Golf

FULL NAME: Lon Currey Hinkle HEIGHT: 6' 2" WEIGHT: 220

BIRTH DATE: July 17, 1949 BIRTHPLACE: Flint, MI

RESIDENCE: Dallas, TX; plays out of Eagle Bend CC, Big Fork, Montana

FAMILY: Wife, Edith; Monique (8/10/78), Danielle (3/20/82); Jake (9/6/85)

COLLEGE: San Diego State (1972)

SPECIAL INTERESTS: Reading, piano, puzzles.

TURNED PROFESSIONAL: 1972 Q SCHOOL: 1972 CAREER EARNINGS: \$1,124,428 PLAYOFF RECORD: 1-1

TOUR VICTORIES: 1978 New Orleans Open. 1979 Bing Crosby National Pro-Am, World Series of Golf. (TOTAL: 3)

MONEY & POSITION: 1972-\$ 7,350-145 1973-\$ 7,539-164 1977-\$ 51,494-60 1982-\$ 55,406-81 1978-\$138,388-16 1983-\$116.822-47 1974-\$ 6,509-162 1979-\$247,693-3 1984-\$ 89,850-73 1975-\$ 8,420-136 1980-\$134,913-29 1985-\$105.499-76 1976-\$11.058-138 1981-\$144,307-22

BEST 1985 FINISHES: T6-Canon-Sammy Davis Jr. Greater Hartford; T7-Tournament Players Championship; T10 - Memorial Tournament.

1985 SUMMARY: Tournaments entered - 27; in money - 18; top ten finishes - 3; stroke average - 71.91.

BEST 1985 STATISTIC: 10 - driving distance (271.9)

OTHER ACHIEVEMENTS: Co-champion 1972 Pacific Coast Athletic Conference. Runner-up 1975 German Open and Sanpo Classic in Japan. 1978 JC Penney Classic, with Pat Bradley. Runner-up 1980 European Open. 1981 National Long Drive Champion, 338

yds., 6 in.

When you look at the PGA TOUR record of Lon Hinkle, it appears as if it was compiled by two different players, In his first five years, he won a grand total of \$40,876. In the next year alone, he easily surpassed that figure. Since then, be has been one of the leading players in the game.

He hit a high mark in 1979, winning \$247,693 and finishing third on the money list. His earnings dipped in 1982 when he suffered with a shoulder injury. But, he rebounded in 1983 with another \$100,000-plus year and generally has played well ever since. This past year, he became affiliated with the Eagle Bend Country Club in Big Fork, Montana. "We're going to spend the summers up there," he said, "and it's given me a new lease on my golfing life."

Chatting about his early days on TOUR, he says, "my goals were too low. My main goal was to survive. When things would go bad over here, I'd bail out and go overseas to find an easier game."

On one of those trips, he met Edith, a Swiss beauty, and she gave him a new purpose to life. Since then, his career has shot straight for the stars.

While his first victory was in the 1978 New Orleans Open, he had his biggest year in 1979, winning the Bing Crosby National Pro-Am in a playoff over Mark Hayes and Andy Bean. He also won the World Series of Golf, outlasting Larry Nelson to the wire.

Lon's father is a Professor in Literature at San Diego State University, and Lon started in the game of golf at age 13, shortly after the family moved from Granville, Ohio, to San Diego. He'd play golf every day.

There are seven Hinkle children and in the early days, it wasn't unusual for all of them to be competing in junior golf tournaments around southern California.

Lon received a mental boost in 1980 when he finished third to Jack Nicklaus in the United States Open and PGA Championships. Although Jack won both by comfortable margins, Lon learned in those two experiences that he could win the significant championships.

His biggest enjoyment in 1981 came in the National Long Drive contest. He won with a belt of 338 yards, six inches and became the first TOUR player ever to win it.



Scott Hoch

EXEMPT STATUS: 1984 tournament winner

FULL NAME: Scott Mabon Hoch HEIGHT: 5' 11" WEIGHT: 155

BIRTH DATE: Nov. 24, 1955 BIRTHPLACE: Raleigh, NC

RESIDENCE: Orlando, FL, plays out of Bay Hill CC

FAMILY: Wife, Sally: Cameron (5/1/84).

COLLEGE: Wake Forest University (1978, BA in Communications)

SPECIAL INTERESTS: All sports

TURNED PROFESSIONAL: 1979 Q SCHOOL: Fall, 1979

CAREER EARNINGS: \$844,037

TOUR VICTORIES: 1980 Quad Cities Open. 1982 USF&G Classic. 1984 Lite Quad Cities Open. (TOTAL: 3)

1982-\$193,862-16 MONEY & POSITION: 1980-\$45,600-75 1981-\$49,606-85

1983-\$144,605-37 1985-\$186,020-35

1984-\$224.345-27

BEST 1985 FINISHES: T2-Walt Disney World/Oldsmobile Classic; 3-Colonial National; T7-St. Jude

Memphis Classic; T8-Lite Quad Cities Open; T10-Doral-Eastern Open, Canon-

Sammy Davis, Jr. Greater Hartford Open.

1985 SUMMARY: Tournaments entered-30; in money-24; top ten finishes-6; stroke average-71.28.

BEST 1985 STATISTIC: 7-birdies (362)

OTHER ACHIEVEMENTS: 1977 & 1978 ACC champion; runner-up 1978 U.S. Amateur and 1979 British

Amateur; 1977 Northeast Amateur champion; member 1978 World Amateur Cup team and 1979 Walker Cup team; 1976 & 1979 North Carolina Amateur champion; All-America, 1977 & 1978; member of Wake Forest's 1975 NCAA championship team; Winner, 1982 Pacific Masters, Casio World Open (both

Scott Hoch should have had the feeling right from the start that 1984 was going to be a good year. In the Seiko-Tucson Match Play, he went all the way to the semi-finals before being edged by Tom Watson, 2 and 1, but he captured third place with a 2 and 1 decision over Lanny Wadkins.

He saved his best for a two-month period in the summer when he won the Lite Quad Cities Open for the second time, finished third at the Kemper and Buick Opens, was fourth in the Western Open and sixth in the Anheuser-Busch Classic.

At Quad Cities, he had two 67s and two 66s to win by five strokes. It was the third victory of his career. Late in the season, he tied for second in the Southern Open behind Hubert Green.

He was off to a slow start last year but he finished strong to enjoy another profitable year. A solo third at the Colonial National Invitation was the highlight. "I made some swing changes early in the year," he said, "and it took awhile for me to start playing decently again."

Scott qualified for the PGA TOUR in the Fall of 1979 but before he had a chance to tee it up in his first start, the 1980 Phoenix Open, he jarred his back and had to withdraw. The pain became so severe he could not even swing a club. It wasn't until the Atlanta Classic in June – the 23rd tournament of the year – that he was able to play 72 holes. He went 15 weeks without even trying to enter.

A few weeks later, in the Quad Cities Open, he shot a course-record 63 the first day and never was headed. He went on to set a tournament record 14-under par 266 and edged two of his former Wake Forest teammates, Curtis Strange who was second, and Gary Hallberg, who finished

The back continued to bother him the rest of the year. In fact, there still are times when he can not go full bore.

He opened 1982 at the Joe Garagiola-Tucson Open, and, after only a few days of practice, he tied for 15th. The next week, he was fourth alone in the Bob Hope Desert Classic. Bouyed by such a fine start, he continued to play well and won again in the rain-shortened USF&G Classic in New Orleans.

He was raised in an athletic family and started to play golf at age eight. His father, Art, preceded him at Wake Forest, earning All-American honors in baseball and then played professionally until injuries shortened a promising career. Scott's brother, Buddy, is a professional bowler.

At Wake Forest, he was a teammate of Strange, Jay Haas, Bob Byman and David Thore when the Demons won the 1975 NCAA team title.

Joe Inman

EXEMPT STATUS: 107th on 1985 money list

FULL NAME: Joseph Cooper Inman HEIGHT: 5' 11" WEIGHT: 155

BIRTH DATE: Nov. 29, 1947 BIRTHPLACE: Indianapolis, IN

RESIDENCE: Clover, SC

FAMILY: Wife, Nancy; Craig (4/13/77), Sally (8/9/83)
COLLEGE: Wake Forest University (BA, 1970)
SPECIAL INTERESTS: Family, psychology

TURNED PROFESSIONAL: 1972 Q SCHOOL: Fall, 1973

CAREER EARNINGS: \$689,989.

TOUR VICTORIES: 1976 Kemper Open

(TOTAL: 1)



BEST 1985 FINISH: T6-USF&G Classic

1985 SUMMARY: Tournaments entered - 22; in money - 14; top ten finishes - 1; stroke average - 71.70.

BEST 1985 STATISTIC: 26-putting (29.27)

OTHER ACHIEVEMENTS: Winner, 1969 North and South Amateur, Member 1969 Walker Cup team.

If you ever had to pick someone to be a good-will ambassador for the world, Joe Inman might be your man. One of the more enthusiastic people in the game of golf, Joe will have a good word for you, no matter what the subject may be. He doesn't hesitate to spread his feelings among his colleagues.

Typical of Joe, he is extremely proud of the accomplishments of his younger brother, John, who won the NCAA championship for the University of North Carolina and also the Western Amateur in 1984.

"John has been a motivation for me," Joe says. "It's such a pleasure to see young people develop and John is truly a fine person."

Looking back at 1985, he said, "I feel I played well but when I needed the really good round, I couldn't pull it off. Like at New Orleans (USF&G Classic), I was one behind Seve Ballesteros and then I bogeyed three of the last seven holes to finish sixth. Those are the holes that make a career."

As a youngster, Joe tried his hand at most sports, but readily admits, "I wasn't good enough in most of them, so I ended up with golf."

He won the Carolinas Juniors championship and eventually headed for Wake Forest University where he was a teammate of Lanny Wadkins and Leonard Thompson. He won the 1968 Carolinas Open and the 1969 North and South Amateur, thus earning a position on the 1969 U. S. Walker Cup team.

After he was graduated from Wake Forest in 1970, Joe spent some time in the Army, with part of it being at Fort Jackson, S.C., where Mark Hayes also was stationed. After he was discharged, Joe headed for the TOUR School in the Fall of 1973 and made it.

His first victory came in the 1976 Kemper Open and it is possible that there never has been a happier TOUR winner in the history of the game. The Kemper was being played in Charlotte, NC, that year, and there were hundreds of Joe Inman followers there. When the victory was assured, he kept repeating with a bright smile, "I can't believe this."

Although not a long hitter off the tee, Joe believes his course management is the strongest part of his game and prefers to play with a fade. Paul Obermeyer of the Ping Company is the man Joe seeks when he needs help.

One of Joe's best tournaments during his years on TOUR came in the 1979 Atlanta Classic. Joe finished second, three strokes ahead of David Graham and Grier Jones with a 15-under par score of 273. However, Andy Bean was at his brilliant best that week and won by eight strokes over Joe at 23-under 265.

Asked if he had ever been 15-under par before and lost, Joe laughed, "I've never been 15-under before, period. Andy was like a robot."

Hale Irwin

EXEMPT STATUS: Winner, 1979 United States Open

FULL NAME: Hale S. Irwin
HEIGHT: 6' WEIGHT: 170

BIRTH DATE: June 3, 1945 BIRTHPLACE: Joplin, MO RESIDENCE: Frontenac, MO; plays out of Kapalua, Maui, HI FAMILY: Wife, Sally Stahlhuth; Becky (12/15/71); Steven (8/6/74)

COLLEGE: University of Colorado (1968, Marketing)

SPECIAL INTERESTS: Fishing, hunting, photography

TURNED PROFESSIONAL: 1968 Q SCHOOL: Spring, 1968
CAREER EARNINGS: \$2,751,051 PLAYOFF RECORD: 3-4.

TOUR VICTORIES: 1971 Heritage Classic. 1973 Heritage (TOTAL: 17) Classic. 1974 U. S. Open. 1975 Western

Open, Atlanta Classic. 1976 Glen Campbell Los Angeles, Florida Citrus Open. 1977 Atlanta Classic, Hall of Fame Classic, San Antonio-Texas Open. 1979 U. S. Open. 1981 Hawaiian Open, Buick Open. 1982 Honda-Inverrary Classic. 1983 Memorial Tournament. 1984 Bing Crosby Pro-Am. 1985 Memorial Tournament.

1974-\$152.529- 7 1980-\$109,810-38 MONEY & POSITION: 1968-\$ 9,093-117 1981-\$276,499- 7 1975-\$205 380- 4 1969-\$ 18,571- 88 1976-\$252,718-3 1982-\$173,719-19 1970-\$ 46,870- 49 1983-\$232,567-13 1977-\$221.456- 4 1971-\$ 99,473- 13 1978-\$191,666- 7 1984-\$183,384-31 1972-\$111,539- 13 1985-\$195,007-31 1973-\$130,388- 7 1979-\$154,168-19

BEST 1985 FINISHES: 1-Memorial Tournament; T5-Tournament Players Championship

1985 SUMMARY: Tournaments entered - 20; in money - 14; top ten finishes - 2; stroke average - 71.57.

BEST 1985 STATISTICS: 9-driving accuracy (.736)

OTHER ACHIEVEMENTS: 1967 NCAA Champion. 1974 and 1975 World Picadilly Match Play Champion.

1974 World Cup Team. 1975, 1977, 1979 and 1981 Ryder Cup team. Winner 1978 Australian PGA. 1979 South African PGA. Winner 1979 World Cup Individual and Team. Winner, 1981 Bridgestone Classic (Japan). 1982 Brazilian Open. 1983 USA Team vs. Japan.

The great players always seem to find a way to win, to keep a good round going, to keep a streak alive. Even during those moments when the situation appears near impossible, they have the skills to execute.

Hale Irwin has been known as one of the brilliant shotmakers in the game, and when you mix in the competitive heart he possesses, you have a man who knows no boundaries, no limits to the success he seeks.

As an example of his consistency, he went from early 1975 through the 1978 schedule—covering 86 tournaments—without missing a 36-hole cut. That's the third best streak in TOUR history.

He went the distance in all 20 starts in 1983, and one resulted in a most satisfying victory in the Memorial Tournament. He said of it, "I've always wanted to win the Memorial Tournament. My desire has been very high ever since the first year. This is one we all point for, and if you don't, you are not aware of what tournament golf is."

Last year, he won it again by outdueling Lanny Wadkins down the stretch. "The Memorial was the highlight of the year," he said, "but it wasn't a banner year overall. I'm still hopeful of keeping my game together with a sharp competitive edge after 17 years on TOUR. I have more varied interests now than I did when I started."

In 1981, after going for nearly 20 months without a victory, he won twice in impressive style, the Hawaiian Open and the Buick Open and both came after spending a week vacationing with his family at the resort he represents, Kapalua on Maui in Hawaii.

In 1984, he gained a victory in a rather unusual fashion. In the Bing Crosby National Pro-Am, he needed a birdie on the testy 18th at Pebble Beach to tie Jim Nelford, who already had finished his round. Hale's tee shot went far to the left, hit a rock on the Carmel Bay beach and ricocheted back onto the fairway. He made his birdie. On the second extra hole of the playoff, he hit a poor three wood into a bunker, but then struck one of the great two irons of his career to nine feet and he made it for the victory.

His first victory was in the 1971 Heritage Classic, but two of the highest points of his career came in triumphs in the 1974 U. S. Open at Winged Foot and the 1979 Open at Inverness.

Peter Jacobsen

EXEMPT STATUS: 1984 tournament winner

FULL NAME: Peter Erling Jacobsen HEIGHT: 6'3" WEIGHT: 190

BIRTH DATE: March 4, 1954 BIRTHPLACE: Portland, OR


RESIDENCE: Portland, OR

FAMILY: Wife, Jan; Amy (7/19/80); Kristen (2/23/82); Mickey Erley

(10/12/84).

COLLEGE: University of Oregon SPECIAL INTERESTS: Music. guitar

TURNED PROFESSIONAL: 1976 Q SCHOOL: Fall. 1976 CAREER EARNINGS: \$1.135.001 PLAYOFF RECORD: 1-2



TOUR VICTORIES: 1980 Buick-Goodwrench Open. 1984 Colonial National Invitation. Sammy Davis Jr. (TOTAL: 3) Greater Hartford Open.

 MONEY & POSITION:
 1977 – \$12.608 – 129
 1980 – \$138.562 – 26
 1983 – \$158.765 – 29

 1978 – \$34.188 – 82
 1981 – \$85.624 – 50
 1984 – \$295.025 – 10

 1979 – \$49.439 – 78
 1982 – \$145.832 – 25
 1985 – \$214.959 – 23

BEST 1985 FINISHES: 2-The Honda Classic: T2-USF&G Classic: T4-Canadian Open, T6-Canon Sammy Davis Jr. Greater Hartford Open; T9-Seiko Tucson Match Play Championship.
T10-PGA Championship

1985 SUMMARY: Tournaments entered - 22: in money - 17: top ten finishes - 7; stroke average - 71.48.

BEST 1985 STATISTIC: 19-driving accuracy (.711).

OTHER ACHIEVEMENTS: Winner. 1974 PAC-Eight Conference. 1976 Oregon Open and Northern California Open. 1979 Western Australian Open. Collegiate All-America 1974. 1975.

1976 Winner 1981 and 1982 Jhonny Walker Cup (Madrid, Spain). Player Director on PGA TOUR Policy Board, 1983-1985. Member 1984 USA Team vs. Japan. Member of 1985 Ryder Cup team.

Many years ago, someone coined the phrase, "Nice things happen to nice people." Whoever said it first, must have had someone such as Peter Jacobsen in mind.

Peter is one of the most personable and popular men in the game, and he certainly had a lot of nice things happen to him in 1984. For starters, he won twice, at the Colonial NIT and the Sammy Davis, Jr.-Greater Hartford Open.

His victory at the Colonial came in a playoff over Payne Stewart and came just the week after Peter's father had undergone a rather serious operation. When he dropped a birdie putt on the first extra hole, Peter said, "Well, this one's for you, Dad."

While he did not record a victory in 1985, he did win \$214,959 with second place finishes at the Honda Classic (in a playoff to Curtis Strange) and the USF&G Classic his best finishes.

His first victory was in the 1980 Buick-Goodwrench Open. The next year, he nearly won it again, only to lose in a playoff to Hale Irwin. Two years ago, he finished third in the PGA Championship at Riviera Country Club and the effort was especially satisfying. "It showed me I do have the ability to be a factor in major championships."

Most important, Peter remains his happy, personable self, a delight to sponsors and galleries at every stop he makes on the TOUR.

Peter started in the game at age 12. His father taught him the fundamentals, and his older brother, David, also helped considerably, "They are about the only teachers I've ever had," he says.

He went to the University of Oregon and won the PAC-8 Conference championship 1974. He was named to the collegiate All-America team three years. In 1976, he won the Oregon Open and the Northern California Open.

"Sometimes we make this game more difficult than it is," said Peter at the end of 1985. "I'm going to try and go back and play like I did when I was a kid, free and easy."

Along with his playing skills, Peter also is in demand for clinics and exhibitions.

Barry Jaeckel

EXEMPT STATUS: 92nd on 1985 money list

HEIGHT: 5' 101/2" WEIGHT: 160

BIRTH DATE: February 14, 1949 BIRTHPLACE: Los

Angeles, CA

RESIDENCE: Palm Desert, CA

FAMILY: Wife, Evelyn

COLLEGE: Santa Monica College

SPECIAL INTERESTS: All sports and especially UCLA

basketbal.

TURNED PROFESSIONAL: 1971 Q SCHOOL: Spring, 1975

PLAYOFE RECORD: 1-2

CAREER EARNINGS: \$556,154 PLAYOFF RE
TOUR VICTORIES: 1978 Tallahassee Open

(TOTAL: 1)

 MONEY & POSITION:
 1975 - \$ 8,883 - 133
 1979 - \$46,541 - 86
 1983 - \$64,473 - 80

 1976 - \$36,888 - 70
 1980 - \$25,501 - 116
 1984 - \$49,308 - 110

 1977 - \$19,504 - 108
 1981 - \$87,931 - 48
 1985 - \$81,765 - 92

1978-\$72,421- 37 1982-\$62,940- 70

BEST 1985 FINISHES: T7-Manufacturers Hanover Westchester Classic; T9-Panasonic Las Vegas

Invitational.

1985 SUMMARY: Tournaments ertered - 30; in money - 22; top ten finishes - 2; stroke average - 71.88

BEST 1985 STATISTIC: 18 - eagles (8)

OTHER ACHIEVEMENTS: Winner, 1968 Southern California Amateur, 1972 French Open.

Barry Jaeckel would like to believe he gets closer each year to being the type of consistent player he feels he can be. "I'm looking for more consistency," he said, "more of the middle line. I still have too many ups-and-downs."

Last year, he saw a vas: improvement. "It was the most consistent year I've ever had and I have to give credit to Lee Trevino for some advice he gave me on course management. He talked about things you can do on a course and the things you can't do. It made a huge difference."

He definitely had an "up" week in the 1983 Kemper Open at the Congressional Country when he tied with four others, but he lest in the playoff which eventually was won by Fred Couples. Laughing, he said, "that was my semi-annual week to play a tough course in a big tournament well. It was a good feeling."

Barry isn't the type to look back and think about what might have been, but even though he has had a fine career, he can be excused if he occasionally recalls the duel he had with Raymond Floyd in the Spring of 1981.

In the Tournament Players Championship at Sawgrass, Barry held a one-stroke lead after two rounds and three strokes after three, but Floyd and Curtis Strange came on strong the last afternoon to force a tie. Then, Raymond defeated Barry and Curtis on the first extra hole.

"I don't feel I lost it," the classy Jaeckel said. "A great player beat me and a great player tied me. I'll go away smiling." That's vintage Jaeckel, and he did go away smiling.

His first victory came in the 1978 Tallahassee Open when he defeated Bruce Lietzke in a playoff. Over the years, Barry has had to work to keep his slightly unorthodox swing pattern in the groove. It requires constant attention. His short game is excellent.

The handsome Californian started in the game in rather unusual fashion. "I visited a friend's house when I was a kid. I don't remember how old I was, but he had this golf club. It felt good to swing and I thought I'd like to try the game."

He went on to make his high school golf team, and played most of his golf at the famed Riviera Country Club, where his parents were members. His first important title was the 1968 Southern California Amateur and he was runner-up in the 1971 Pacific Coast Amateur.

After turning professional in 1971, he played the mini-tours and overseas, winning the 1972 French Open. He attempted to qualify for the TOUR, but missed four times before succeeding in June of 1975.

He is the son of Richard Jaeckel, a character actor who has had roles in dozens of movies and many television series.



Tom Kite

EXEMPT STATUS: 1981 Leading Money Winner

FULL NAME: Thomas O. Kite, Jr. HEIGHT: 5' 81/2" WEIGHT: 155

BIRTH DATE: Dec. 9, 1949 BIRTHPLACE: McKinney, TX

RESIDENCE: Austin, TX

FAMILY: Wife, Christy; Stephanie Lee (10/7/81); David Thomas

and Paul Christopher (twins) (9/1/84)

COLLEGE: University of Texas

SPECIAL INTERESTS: Golf Club Repair

TURNED PROFESSIONAL: 1972 Q SCHOOL: 1972 CAREER EARNINGS: \$2,525,327 PLAYOFF RECORD: 2-1



TOUR VICTORIES: 1976 IVB-Bicentennial Golf Classic. 1978 B.C. Open. 1981 American Motors-Inverrary (TOTAL: 8) Classic. 1982 Bay Hill Classic. 1983 Bing Crosby National Pro-Am. 1984 Doral-Eastern Open, Georgia-Pacific Atlanta Classic. 1985 MONY Tournament of Champions.

MONEY & POSITION: 1972-\$	2,582-233	1977 - \$125,204 - 14	1982-\$341.081-3
1973-\$	54,270 - 56	1978-\$161,370-11	1983-\$257.066- 9
1974-\$	82,055 - 26	1979-\$166,878-17	1984-\$348.640- 5
1975-\$	87,045 - 18	1980-\$152,490-20	1985-\$258,793-14
1976-\$	116,180 - 21	1981-\$375,699- 1	

BEST 1985 FINISHES: 1-MONY Tournament of Champions; 2-Doral-Eastern Open; T3-NEC World Series of Golf; T6-Honda Classic; T8-Texas Open; T9-Seiko-Tucson Match Play Championship

1985 SUMMARY: Tournaments entered - 24; in money - 21; top ten finishes - 6; stroke average - 71.01

BEST 1985 STATISTIC: 7-driving accuracy (.738)

OTHER ACHIEVEMENTS: Winner 1981 PGA TOUR Arnold Palmer Award as leading money winner; 1981 GWAA Player of the Year Award; 1979 Bob Jones Award; 1973 Rookie of the Year Award; Member, 1970 World Amateur Cup Team; 1971 Walker Cup Team; 1979, 1981, 1983 and 1985 Ryder Cup teams. 1972 NCAA co-champion with Ben Crenshaw. Player Director on TOUR's Policy Board, 1980-1981, Winner 1981, 1982 Vardon Trophy, 1980 European Open. Member 1982, 1983 and 1984 USA Team vs. Japan. Member 1984 and 1985 U.S. World Cup team.

It may be a long time before anyone has a year quite like the one Tom Kite enjoyed in 1981.

but he keeps getting close to a repeat

You remember how brilliantly consistent he was in 1981, winning the inaugural PGA TOUR Arnold Palmer Award as the leading money winner; capturing the Vardon Trophy for his 69.80 stroke average; and compiling an incredible 21 top 10 finishes in 26 starts. He was eighth or better in

his last 10 starts and later was honored by the Golf Writers of America as the Player-of-the-Year. Just as in 1981, Tom claimed only one victory in 1982, as he defeated Jack Nicklaus and Denis Watson in the Bay Hill Classic, but he also lost another, the Bob Hope Desert Classic, in a playoff to Ed Fiori. He did win his second straight Vardon Trophy with a 70.21 average; and only missed the cut once in 25 starts. When he missed it in the Canadian Open, it ended a string of 53 successful tournaments.

He won the 1983 Bing Crosby Pro-Am-thanks to a course-record 62 the third day at Pebble Beach. The year 1984 was one he will remember it was a year for things to happen in twos. For the first time, he won two tournaments – the Doral-Eastern Open and the Georgia-Pacific Atlanta Classic - and his wife Christy presented him with two sons - twins David Thomas and Paul Christopher.

Last year, Tom was at his best again in the MONY Tournament of Champions. He equaled the LaCosta course record with a 64 the first day and never was headed, winning by six shots. Kite's life in golf began at age 6, when his father put a club in his hand for the first time and urged him to take a swipe. At 11 he won his first tournament, an age-group event at the Country

Club of Austin, Tex. He began to take the game seriously three years later.

Before his 21st birthday in 1970, Tom was medalist in the Western Amateur, runnerup to Lan-

ny Wadkins in the U.S. Amateur, second in the Southern Amateur and was named to the four-man U.S. team in the World Amateur Team Championship.

The following year he was chosen on the U.S. Walker Cup team and, in 1972, he shared the NCAA title with his University of Texas teammate, Ben Crenshaw.

Gary Koch

EXEMPT STATUS: 1984 tournament winner

FULL NAME: Gary Donald Koch HEIGHT: 5' 11" WEIGHT: 165

BIRTH DATE: November 21, 1952 BIRTHPLACE: Baton

Rouge, LA

RESIDENCE: Tampa, FL; plays out of Innisbrook Resort & Golf

FAMILY: Wife, Donna; Patricia (4/1/31); Rachel (7/30/83)

COLLEGE: University of Florida (1974, BS in Public Relations)

SPECIAL INTERESTS: Fishing, reading, music

TURNED PROFESSIONAL: 1975 Q SCHOOL: Fall, 1975

CAREER EARNINGS: \$849,896 PLAYOFF RECORD: 2-0

TOUR VICTORIES: 1976 Tallahassee Open 1978 Florida Citrus Open 1983 Doral-Eastern Open 1984 Isuzu-

Andy Williams San Diego Open, Bay Hill Classic. (TOTAL: 5)

1984-\$262 679- 17 MONEY & POSITION: 1976-\$ 38,195- 69 1980-\$ 39.827- 82 1985-\$121.566- 68

1981-\$ 11,999-162 1977-\$ 58,383- 52 1978-\$ 58,660- 54 1982-\$ 43,449- 98 1979-\$ 46.809- 84 1983-\$168.330- 27

BEST 1985 FINISHES: T4-Los Angeles Open, Walt Disney World/Oldsmobile Classic; T6-Honda Classic;

T8-Texas Open

1985 SUMMARY: Tournaments entered - 26; in money - 20; top ten finishes - 4, stroke average - 71.20

BEST 1985 STATISTIC: 23-scoring average (71.20).

OTHER ACHIEVEMENTS: Winner1968, 1969, 1970 Florida State Juniors; 1970 U.S. Juniors; 1969 Orange

Bowl Juniors, 1969 Florida State Open; 1973 Trans-Mississippi Amateur; 1973. 1974 Southeastern Conference First-team All-American, 1972, 1973, 1974. Member 1973 NCAA Championship team at Florida. Winner of 10 collegiate events. Member 1973 and 1975 Walker Cup team, 1974 U.S. World Amateur

After seven years of so-so success on the PGA TOUR, Gary Koch has emerged as one of the truly fine players in the game. His is an example of perseverance and many others would like to follow in his footsteps

In the Fall of 1982, he was playing for what he called, "my golfing life." He needed a good showing at one of the final everts of the year to finish among the low 125 money winners and earn exempt status for 1983. He gained it at the LaJet Classic, finishing fifth and collecting \$14,000.

He went on from there to have an excellent campaign in 1983, winning the Doral-Eastern

Open. His victory was highlighted by a hole-in-one on the 225th yard fourth hole. In 1984, he did even better. He won twice and both times he came from six strokes behind the last day to catch the leader and then win in playoffs. He defeated Gary Hallberg in the Isuzu-Andy Williams San Diego Open and George Burns in the Bay Hill Classic. In both instances, he did it with a birdle on the second extra hole.

The 1985 season, while not up to his standards of the previous year, was his third straight campaign in which he earned over \$100,000 finishing with \$121,566. However, he was in serious contention only a few times and it left him hungry for the new season.

"Last year was a little disappointing after 1984," said Koch. "I did some hard work, though,

and spent a lot of time with Peter Kostis and I'm looking forward to this year."

Gary was a brilliant amaleur player. He won such titles as the 1970 Ú.S. Junior, three Florida State juniors and won the 1969 Florida State Open as a 16-year-old. He won 10 tournaments at the University of Florida and was a runner-up twice in the NCAA Championship gaining All-America honors three times.

Twice, he played for Uncle Sam in Walker Cup competition and once on a World Amateur

Cup team.

When he came out on the TOUR for the start of 1976, he won early in the Tallahassee Open by a stroke over John Mahaffey. The next year, he won the Florida Citrus Open by two strokes. He played well until part way through 1978 when he tore ligaments in his left thumb. "I continued to play with it, and made it worse," he said.

At the end of 1979, he had to have an operation and "it took quite a while for me to get back

on track. I feel I'm there, now."

Bill Kratzert

EXEMPT STATUS: 1984 tournament winner **FULL NAME:** William August Kratzert III

HEIGHT: 6' WEIGHT: 190

BIRTH DATE: June 29, 1952 BIRTHPLACE: Quantico, VA

RESIDENCE: Fort. Wayne, IN

FAMILY: Wife, Cheryl Ann; Rebecca Brea (9/6/78); Tyler Brennen

(12/5/80)

COLLEGE: University of Georgia (1974, General Business)

SPECIAL INTERESTS: Following all sports, Arabian Horses,

TURNED PROFESSIONAL: 1974 Q SCHOOL: Spring, 1976

CAREER EARNINGS: \$1,040,288 PLAYOFF RECORD: 1-1

TOUR VICTORIES: 1976 Walt Disney World National Team Play (with Woody Blackburn). 1977 Greater (TOTAL: 4) Hartford Open. 1980 Greater Milwaukee Open. 1984 Pensacola Open.

MONEY & POSITION: 1976-\$ 21,253-102 1980-\$175,771- 12 1984-\$149,827-44 1977-\$134,758- 10 1981-\$ 55,513- 75 1985-\$180,331-37

BEST 1985 FINISHES: 3—Memorial Tournament; T5—Doral-Eastern Open; Greater Greensboro Open; T7—St. Jude Memphis Classic; T8—Hertz Bay Hill Classic; Pensacola Open:

1985 SUMMARY: Tournaments entered-28; in money-23; top ten finishes-6; stroke average-71.20.

BEST 1985 STATISTICS: 3-sand saves (.597); 6-eagles (10)

OTHER ACHIEVEMENTS: Winner 1968 Indiana Amateur and 1969 Indiana Open. 1973 and 1974 All-American.

Bill Kratzert was one of the most promising young players on TOUR during his first few years in the late 70's, but injuries set him back in the early 80's. However, the Indianan is completely back on his game now.

He encountered physical problems shortly after his victory in the 1980 Greater Milwaukee Open, and through the next three years, he developed bad swing habits. He even gave some thought to leaving the TOUR, but he started to spend some time on the practice tee with Phil Rodgers and, gradually, the pieces started to fit together again.

He completed the cycle in grand style in the 1984 Pensacola Open, coming from two strokes behind with four to go with a string of three birdies to win it all by two strokes. "I can't tell you the importance of this to me," he said.

The 1985 season was more of the same for Kratzert as he finished 37th on the Official Money List with \$180,331. He had six top ten finishes with his best showing coming in a third place effort at the Memorial Tournament.

"Last year was a good year for me," said Kratzert. "I drove the ball well and my ball striking was good, so I didn't put a lot of pressure on my putting and short game."

Bill obtained his TOUR card in the Spring of 1976 and a few months later, he was a winner. He joined with Woody Blackburn and they won the Walt Disney World National Team title in a playoff over Bobby Nichols and Gay Brewer.

His father has been the head professional at the Fort Wayne, IN. Country Club for more than 20 years, so it was natural for him to play the game.

"I didn't start to play until I was about 13," Bill says. "My dad never pushed me into it. It was just always there. It wasn't until I was 14 or 15 years old that I decided that golf was my game."

He won the Indiana State Amateur at age 16 and the Indiana Open a year later. Allen Miller, who befriended Bill when he became ill during the Sunnehanna Amateur, influenced him to go to the University of Georgia, where he was chosen All-Southeastern Conference all four years and All-American his last two.

After he failed in his first try in the TOUR Qualifying School, Kratzert quit the game in frustration, went home to Fort Wayne and worked six months as a fork-lift operator. But in the Spring of 1975, he accepted an assistant pros job at a club and returned to the game to stay.

Bernhard Langer

EXEMPT STATUS: Winner, 1985 Masters Tournament

FULL NAME: Bernhard Langer HEIGHT: 5'9 " WEIGHT: 155

BIRTH DATE: August 27, 1957

BIRTHPLACE: Anhausen,

West Germany

RESIDENCE: Anhausen, West Germany, and Monte Carol CC,

Fort Pierce, FL.

FAMILY: Wife, Vikki

SPECIAL INTERESTS: All sports and especially snow skiing,

TURNED PROFESSIONAL: 1972 JOINED TOUR: 1985 CAREER EARNINGS: \$353,509 PLAYOFF RECORD: 1-0

TOUR VICTORIES: 1985 Masters Tournament, Sea Pines Heritage Classic.

(TOTAL: 2)

MONEY & POSITION: 1984-\$82 465-75

BEST 1985 FINISHES: 1—Masters Tournament, Sea Pines Heritage Classic; T7—Bing Crosby Pro-Am, Tournament Players Championship.

1985 SUMMARY: Tournaments entered-16; in money-12; top ten finishes-4; stroke average-71.46

BEST 1985 STATISTICS: 14-driving distance (269.7), par breakers (197).

OTHER ACHIEVEMENTS: Winner of 17 international tournaments such as: 1980 Duniop Masters, Colombian Open; 1981, 1982 and 1985 German Open; 1981 Bob Hope British Classic 1983 Italian Open; 1983 Glasgow Classic; 1983 TPC at St. Mellion; 1983 Johnny Walker Tournament; 1983 Casio World (Japan); 1984 Irish Open; 1984 Dutch Open; 1984 French Open; 1984 Spanish Open; 1985 Australian Masters. Winner of six German National Opens and two German National PGAs (Germans only). Member of 1981, 1983 and 1985 European Ryder Cup team. Leader in European Order of Merit, 1981 and 1984; Five-time member of German World Cup team. Member, 1985 European Nissan Cup team.

Bernhard Langer moved from out of the shadows and into the sunshine as one of the world's outstanding players in 1985, especially after his back-to-back victories in the Masters Tournament and the Sea Pines Heritage Classic.

Bernhard was six-strokes off the pace at the halfway mark at the Augusta National Golf Club, and he was at his brilliant best during the final two rounds. He shot a pair of 68s to overtake a struggling Curtis Strange and won by two strokes over Strange, Raymond Floyd and Seve Ballesteros.

The next week, Langer took the lead after the third round on the Harbour Town links and then was tied by Bobby Wadkins, but the German star won it all on the first extra hole with a par.

Bernhard already was considered one of the better players on the European Tour when he headed for the United States and the 1981 World Series of Golf at the Firestone Country Club.

It was his first exposure to life on the PGA TOUR and he wanted to make a good impression.

He did that - and more. "At one point early in the back nine the last day," he recalls vividly, "I was

He did that—and more. "At one point early in the back nine the last day," he recalls vividly, "I was tied for the lead. It was a good feeling because I knew then that I could play over here. Until you do it, you never can be certain." He went on to finish in a tie for sixth place.

In the Spring of 1984, he played in eight PGA TOUR events, made the cut in all eight and had three top 10 finishes. He earned \$82,465, easily enough to qualify for his TOUR card.

Bernhard started in the game as a caddy at age nine at the Augsburg Country Club in his hometown of Anhausen, West Germany. After a few weeks, he decided he wanted to play. With a laugh, he said, "They made me play up-and-down the practice range until I reached a certain standard and then they let me on the course." standard and then they let me on the course."

For the next seven years, he would play, practice and caddy whenever he could. In 1972, when he was finished with his formal schooling at age 15, he headed for Munich and went to work as an assistant professional at the Munich Golf and Country Club. Heinz Fehring was the head

pro, and he became Bernhards first and only teacher.

After a few months, Fehring asked him "What's your target? Do you want to be a teacher or player?" Bernhard told him he didn't know how good a player he was, but he would rather be a player. By the same token, he wanted to learn more about the golf profession.

When he completed the apprentice program at age 18, he set out on the European tour and in 1979 won his first event, the World Under-25 Championship in France. The next year, he won three times. He was on his way to stardom.

One of his most satisfying victories came in the 1981 German Open because he became the first native-born German to win it. He also won it in 1982 and 1985.

Wayne Levi

EXEMPT STATUS: 1985 tournament winner

FULL NAME: Wayne John Levi HEIGHT: 5' 9" WEIGHT: 165

BIRTH DATE: February 22, 1953 BIRTHPLACE: Little Falls, NY

RESIDENCE: New Hartford, NY

FAMILY: Wife, Judy; Michelle (7/29/79), Lauren (1/20/83),


Christine (12/30/84)

COLLEGE: Oswego State (NY)

SPECIAL INTERESTS: Financial and stock markets, reading.

TURNED PROFESSIONAL: 1973 Q SCHOOL: Spring, 1977

CAREER EARNINGS: \$1,292,888 PLAYOFF RECORD: 1-1



TOUR VICTORIES: 1978 Walt Disney World National Team Play (with Bob Mann). 1979 Houston Open. (TOTAL: 8) 1980 Pleasant Valley-Jimmy Fund Classic. 1982 Hawaiian Open; LaJet Classic. 1983 Buick Open. 1984 B. C. Open. 1985 Georgia-Pacific Atlanta Classic.

BEST 1985 FINISHES: 1—Georgia-Pacific Atlanta Classic; T7—Manufacturers Hanover Westchester Classic; 8—Southwest Golf Classic; T9—Seiko-Tucson Match Play Championship; T10—Bank of Boston Classic.

1985 SUMMARY: Tournaments entered - 23; in money - 21; top ten finishes - 5; stroke average - 71.00.

BEST 1985 STATISTICS: 8 - Greens in Regulation (.698); 11 - Par Breakers (.199)

OTHER ACHIEVEMENTS: Winner, 1970 New York State scholastic title, 1973 New Hampshire Open, Small College All-American, 1971 and 1972.

Wayne Levi has a good reason to be proud of his record. He has averaged a victory a year through his first eight full years on the Tour and he has played in the MONY Tournament of Champions every year.

His victory in 1985 — the eighth of his career — was in the Georgia-Pacific Atlanta Classic in a playoff over young Steve Pate. "I played some really good golf last year," he said, "but if I had putted just a little better, I would have earned a lot more money."

As it was, he reached a milestone in 1984 when he went over the \$1-million mark in earnings. "That was a great accomplishment for me," he said.

He has been able to reach these goals without devoting 100 percent of his efforts to the game. His family is very important and he spends as much time as possible with them.

As an example, he skipped the first five weeks of 1983 in order to be at home with his wife, Judy, as she awaited the birth of their second child.

Prior to his victory in the 1983 Buick Open, he skipped five of the preceding six events, saying, I wanted to be home to see Lauren crawl (their second-born) and I want to be there to see her walk. There will be many more tournaments, but you get to see that only once."

His "annual" victory in 1984 came in the B.C. Open and it was especially satisfying because his home is not too far to the north of Endicott, NY.

On a historical note, when he won the 1982 Hawaiian Open, he did so using Wilson's Optic Orange ball. He thus became the first player to win a TOUR event while using a colored golf ball.

Wayne started to play golf at age 13, mainly because his pals were playing the game. He fell in love with the game almost immediately. During his days at Herkimer High School in upper New York State, he never lost a match, and won the 1970 New York State Interscholastic title. During his two years at Oswego State College, he lost only once.

In the summer of 1972, he headed for Florida so that he could devote 12 months of the year to his game. After two years of mini-tour action, he tried for his TOUR card, but didn't make it on his first two attempts. Meanwhile, he played wherever he could find a game throughout Florida and, during the summer months, on the New England circuit. He won numerous events, and his first was the 1973 New Hampshire Open.

He is proud of the fact, and rightly so, that he played well enough on the mini-tours in 1974 and 1975 to be able to sponsor himself. In June of 1977, he made it through the Qualifying School.

Bruce Lietzke

EXEMPT STATUS: 1984 tournament winner

FULL NAME: Bruce Alan Lietzke HEIGHT: 6' 2" WEIGHT: 185

BIRTH DATE: July 18, 1951 BIRTHPLACE: Kansas City, KS

RESIDENCE: Jay, OK; Plays out of Shangri-La Resort, Afton, OK

FAMILY: Wife. Rosemarie: Stephen Taylor (10/5/83)

COLLEGE: University of Houston

SPECIAL INTERESTS: Serious fishing, racing cars

TURNED PROFESSIONAL: 1974 Q SCHOOL: Spring, 1975

CAREER EARNINGS: \$1,968,386 PLAYOFF RECORD: 4-2 TOUR VICTORIES: 1977 Joe Garagiola-Tucson Open, Hawaiian

Open. 1978 Canadian Open. 1979 Joe

Garagiola-Tucson Open. 1980 Colonial National Invitation. 1981 Bob Hope Desert Classic, Wickes Andy Williams San Diego Open, Byron Nelson Classic. 1982 Canadian

Open. 1984 Honda Classic.

1979-\$198,439-8 1983-\$153,255-32 MONEY & POSITION: 1975-\$ 30,780-74 -5/7 - \$202,156 - 5 1978 - \$113,905 - 18 1976-\$ 69,229-39 1980-\$163,884-16 1984-\$342,853- 6 1981-\$343,446- 4 1985-\$136,992-59

1982-\$217,447-14

BEST 1985 FINISHES: T4-Western Open, B.C. Open; T6-Masters Tournament; T7-Tournament Players

Championship; T9-Canadian Open

1985 SUMMARY: Tournaments entered-18; in money-13; top ten finishes-5; stroke average-71.27.

BEST 1985 STATISTIC: 3 - greens in regulation (.714).

OTHER ACHIEVEMENTS: 1971 Texas Amateur champion. 1981 Ryder Cup team. 1984 USA Team vs.

When Bruce Lietzke's game is right-and it usually is-he is one of the finest players in the game. It has been said, and rightly so, that he is capable of winning anywhere at any time under any condition.

So, it wasn't a surprise when he came from four strokes behind during the last round of the

Honda Classic in 1984 to tie Andy Bean and then win the tournament on the first extra hole.

Even though it was his only victory of the year, he said, "In many ways, it was my second best year on the TOUR, second only to 1981 (when he won three times). I played well all through the year. If there was a disappointment, it was in the NEC World Series of Golf. I had a chance to win, but finished second."

He is playing more of a limited schedule now, explaining, "I play where I really want to play and the result is I've played more quality golf. I want to be anxious to play when I get to a tourna-

During the week of the 1982 Canadian Open, even though he was playing well, he kept insisting that he didn't expect to win. He held a two-stroke lead going into the final round at Glen Abbey, and told everyone he felt he had a good chance to win, but didn't expect to win. He did, of course, by two strokes over Hal Sutton.

It is hard to believe, but there was a time when Bruce put his golf clubs in the closet and wasn't certain if he wanted to continue with the game. It was in the Spring of 1973, shortly after he left the University of Houston.

"I had played so much through high school and college that I was tired ot it," he said. At that time, he said he was through with the game. "Oh, I suppose, in the back of my mind, I knew I would get back to it."

Six months later, he did, and he turned professional in 1974. He missed by one stroke in his first attempt at qualifying for the PGA TOUR, but he made it in the Spring of 1975. He played well on TOUR almost from the start, although his first victory did not come until

the 1977 Joe Garagiola-Tucson Open when he defeated Gene Littler on the fourth extra hole. A

couple of weeks later he won again in the Hawaiian Open.

Bruce started to play golf at age five when brother Duane, then an assistant professional in Wichita, Kan., gave him a cul-down set of clubs. While at Beaumont Forest Park High School in Texas, he won the Texas State Scholastic title as a sophomore and helped his team to one championship and three seconds in his four years. While at the University of Houston—where he roomed with Bill Rogers—he won the 1971 Texas State Amateur.

Pat Lindsey

EXEMPT STATUS: 118th on 1985 money list

FULL NAME: Patrick James Lindsey HEIGHT: 6' 31/2" WEIGHT: 195

BIRTH DATE: May 17, 1952 BIRTHPLACE: Toledo, OH

RESIDENCE: Palm Harbor, FL

FAMILY: Wife, Julia; Margaret Boone (6/17/83).

COLLEGE: University of South Florida (1975, English major)

SPECIAL INTERESTS: Hunting, reading

TURNED PROFESSIONAL: 1975 Q SCHOOL: Spring, 1979

CAREER EARNINGS: \$268,089 TOUR VICTORIES: 1983 B.C. Open.

(TOTAL: 1)

MONEY & POSITION: 1979-\$ 2,497-210 1980-\$10,604-161

1982-\$45,979-96 1983-\$83,405-67

1981-\$17,433-140

1985-\$51.253-118

BEST 1985 FINISHES: 6-B.C. Open; T10-Southwest Golf Classic.

1985 SUMMARY: Tournaments entered - 29; in money - 18; top ten finishes - 2; stroke average - 71.78.

BEST 1985 STATISTIC: 56-greens in regulation (.660).

Pat Lindsey always knew he could put low numbers on the scoreboard, but to do it under heavy pressure, well, he wasn't certain he could accomplish that until after the 1983 B.C. Open.

He played what he called the "two finest rounds of my life" the second and third days on the En-Joie Golf Club course in Endicott, NY, posting a seven-under par 64 and following with a 65. That gave him a four-stroke lead over Victor Regalado heading into the final day

He was off to a shaky start with a bogey at the first hole, but he came on strong, played aggressively the rest of the way, and won by four strokes over Gil Morgan.

The 1985 season was a disappointing one for Pat, but top ten finishes late in the year at the B.C. Open and Southwest Classic helped boost him into the top 125 and salvaged his year.

"It's tough out here," noted Lindsey. "I've been working with Jimmy Ballard on my swing and it's improving. I'm looking forward to more consistency in the future."

"Now, I feel very positive about myself and my game," he said, "I know I can play the TOUR. When I've had some chances for good finishes, I've usually faded at the end, partly because I wasn't aggressive enough, especially with the putter."

He called 1984 "a slow year," but he was especially pleased with his performance in the World Series of Golf at Firestone Country Club. He shot a final-round 66 on the demanding South Course and leaped into a seventh-place finish. "That salvaged the year for me," he said.

Pat showed a touch of class as the 1982 PGA TOUR schedule headed into the final weeks. He certainly was in a precarious position in regards to his exempt status for 1983, but he settled the issue my making the cut in his last five starts. More important, in the last two events, he tied for ninth in the Pensacola Open and tied for seventh in the Walt Disney World Golf Classic.

He started to play the game at age 10. He would follow his father around the course and occasionally hit a few golf balls himself

He qualified for the TOUR in the Spring School of 1979. The most exciting day he has had in his golfing career, he says, came when he shot a 68 on the Pinehurst No. 6 course to earn his TOUR card.

When his game is right, his driving and short irons are the strong parts, and he can either draw the ball or fade it. "It depends on which way it is pending on the practice tee," he says with a laugh in response to which way he prefers.

Pat was graduated from the University of South Florida and in 1974 was named the school's Athlete of the Year. He also won the Miami Tournament of Champions in 1975 and was second to Gary Koch in the 1974 Florida Intercollegiate tournament

There was another big day in Pat's life in 1983. His wife, Julia, presented him with their first born, Margaret Boone, on June 17.

Gene Littler

EXEMPT STATUS: Winner 1961 United States Open

HEIGHT: 5' 91/2" WEIGHT: 160

BIRTH DATE: July 21, 1930 BIRTHPLACE: San Diego, CA

RESIDENCE: Rancho Santa Fe, CA.

FAMILY: Wife, Shirley Warren; Curt (3/11/54); Suzanne (10/16/57);

COLLEGE: San Diego State College SPECIAL INTERESTS: Antique cars

TURNED PROFESSIONAL: 1954 JOINED TOUR: 1954 CAREER EARNINGS: \$1,578,626 PLAYOFF RECORD: 3-8

TOUR VICTORIES: 1954 San Diego (as an amateur). 1955 Los Angeles, Phoenix, Tournament of Cham-

pions, Labatt. 1956 Tournament of Champions, Texas, Palm Beach Round Robin. 1957 Tournament of Champions. 1959
Phoenix, Tucson, Arlington Hotel Open, Insurance City, Miller Open. 1960 Oklahoma City, Eastern, 1961 U.S. Open, 1962 Lucky International, Thunderbird, 1965 Canadian Open, 1969 Phoenix, Greensboro, 1971 Monsanto, Colonial, 1973 St. Louis, 1975 Bing Crosby Pro-Am, Danny Thomas-Memphis Classic, Westchester Classic. 1977 Houston

MONEY & POSITION

N: 1954-\$ 8.327-	-28 1	965-\$ 58,898-	- 9	1976-\$	60,471 - 43
1955-\$28.974-	- 5 1	966-\$ 68,345-	- 7	1977-\$1	19,759 - 17
1956-\$23.833-	- 6 1	967-\$ 38,086-	- 32	1978-\$	55.576 - 59
1957-\$13.427-	- 18 1	968-\$ 61.631-	- 26	1979-\$	70,521 - 58
1958-\$12.897-	-27 1	969-\$112,737-	- 6	1980-\$	27,331-111
1959-\$38,296-	- 2 1	970-\$ 79,001-	- 22	1981-\$	8.881 - 174
1960-\$26.837-	- 8 1	971-\$ 98.687-	- 14	1982-\$	23,237-138
1961-\$29.245-	- 9 1	972-\$ 11,119-	-135	1983-\$	7.543-193
1962-\$66,200-	- 2 1	973-\$ 95,308-	- 18	1984-\$	995 - 252
1963-\$32,556-	-12	974-\$102,822-	- 20	1985-\$	768 - 267
1964-\$33,173-	- 15	975-\$182,883-	- 5		

SENIOR PGA TOUR SUMMARY

SENIOR PGA TOUR VICTORIES (4): 1983 Daytona Beach, Greater Syracuse. 1984 Seiko-Tucson Match Play. 1985 Legends of Golf (with Don January)

1985 SUMMARY: Tournaments entered - 24; top ten finishes - 19; stroke average - 71.19.

1985 EARNINGS: \$200,981 SR. TOUR PLAYOFF RECORD: 0-2

CAREER EARNINGS: (Regular/Senior TOURS combined): \$2,138,377.

OTHER ACHIEVEMENTS: 1953 U.S. Amateur champion. 1961 through 1971 and 1975 Ryder Cup teams. Winner 1974 and 1975 Taiheiyo Masters (Japan). Winner Bob Jones and Ben Hogan awards in 1973. Member PGA Hall of Fame.

Shortly after Jack Renner came out on the PGA TOUR, he was asked if he had any idols, was there anyone he would like to emulate.

Without hesitation, he said, "Gene Littler. I grew up in the San Diego area and Gene has lived there all of his life. I can assure you, there isn't one single person, anywhere, who can or would say one bad thing about Gene Littler."

No one could have said it better. Gene has had his share of glory since starting on TOUR in 1954, and he has known adversity,too. In the Spring of 1972, for example, he underwent surgery for cancer of the lymph glands. Most thought he never would reappear on TOUR. Yet, he did, by the end of 1972. In July of 1973, about 16 months after surgery, he won the St. Louis Children's Hospital Classic.

In 1975, he won three times, and in 1977 he won again, giving him a grand total of 29 TOUR triumphs. On the Seniors TOUR he has won eight times, including the Seiko-Tucson Match Play to start the year. However, in a freak accident at home a few weeks later, he suffered a broken left arm and did not resume play until early August.

Robert Lohr

EXEMPT STATUS: 81st on 1985 money list

FULL NAME: Robert Harold Lohr HEIGHT: 6' 1 " WEIGHT: 175

BIRTH DATE: November 2, 1960 BIRTHPLACE: Cincinnati,

OH

RESIDENCE: Loveland, OH

COLLEGE: Miami University of Ohio (1983 Marketing)

SPECIAL INTERESTS: Hunting and fishing.

TURNED PROFESSIONAL: 1983 Q SCHOOL: Fall, 1984

CAREER EARNINGS: \$93.651

BEST-EVER FINISH: T2-1985 Houston Open MONEY & POSITION: 1985-\$93,651-81

BEST 1985 FINISHES: T2-Houston Open; T8-Byron Nelson Classic

1985 SUMMARY: Tournaments entered - 30; in money - 18; top ten finishes - 2; stroke average - 72.33.

BEST 1985 STATISTIC: 13 - putting (29.12).

OTHER ACHIEVEMENTS: Named All-Mid-American Conference three years; honorable mention All-

American, 1983

Robert Lohr surprised a few people when his name popped up on the leader board at the Houston Open, but he let people know by his performance at The Woodlands that he is here to

Those who know Robert know he has the game and the temperment to succeed on the PGA TOUR, so when he finished in a tie for second place on the new Tournament Players Club course, they knew he was on his way.

The good finish happened early enough in the year," he said, "to let me enjoy the rest of the year. It took what-ever pressure there might have been off of me and let me play my game. It also helped me get into a couple of tournaments because of my position on the money list."

His next start was two weeks later in the Byron Nelson Classic and he tied for ninth place. In those two weeks, he easily won enough to earn his exempt status for this year and he made the most of his opportunity.

After he came out of the Qualifying School last Fall, he didn't set any specific goals, "except to finish among the 125 money winners. I've never been a goal-oriented person," he explained to finish among the 125 money winners. Sometimes you can reach a goal and where do you go from there? I just want to continue to improve and learn what I can:

Two years ago, he played on the Tournament Players Series and says he learned a valuable lesson. "I realized more than ever that you have to play the course itself and not the other players. When I came out on the regular TOUR, it was easy to look at a leader board and think, 'How can I ever beat these guys.

"If you play your own game and put a good score on the board, it doesn't make any difference what the other people do. It sounds simple enough, but it is something you have to learn and adjust to it."

With a smile, he adds, "I've followed the TOUR for years, but you don't realize how good these guys are until you play with them week-in, week-out. The quality of play really did surprise me."

Robert started to play the game at a relatively-young age, but he also was an outstanding baseball pitcher as a youngster. He continued to pitch through high school, but when he went to Miami University in Ohio, he had to make a decision, since both sports were played in the Spring. It wasn't an easy decision, but he decided to stay with golf.

Although he didn't become a major force in amateur golf, he became good enough to earn

all-Mid-America Conference honors for three years.

Now that he is on the TOUR, he said there are special advantages. "Everything is for free," he said with a grin. He explained, "I'm not talking about material things. I used to pay \$10-or-so to watch Jack Nicklaus and Tom Watson hit balls on the practice range. Now, I can watch all the great players for as long as I want for nothing. I can see the way they act, the way they swing and the way they manage their games.

Is there pressure on the TOUR? He says there is some but adds, "Pressure is when you're on the mound, the bases are loaded, it's the bottom of the ninth and you have a 3-and-0 count on the batter.

Wherever the "pressure" is found, he's managed to handle it well.

Mark Lye

EXEMPT STATUS: 72nd on 1985 money list

FULL NAME: Mark Ryan Lye HEIGHT: 6' 2" WEIGHT: 170

BIRTHPLACE: Valleio, CA BIRTH DATE: November 13, 1952

RESIDENCE: Tallahassee, FL; plays out of Silverado CC, Napa,

FAMILY: Wife, Kellie.

COLLEGE: San Jose State (1975, Business Marketing)

SPECIAL INTERESTS: Guitar, wine tasting.

TURNED PROFESSIONAL: 1975 Q SCHOOL: Fall, 1976

CAREER FARNINGS: \$769 421

TOUR VICTORIES: 1983 Bank of Boston Classic.

(TOTAL: 1)

MONEY & POSITION: 1977-\$ 22,034-100

1980-\$109,454-39

1981-\$ 76,044-56 1978-\$ 13,648-125 1979-\$ 51,184- 75

1982-\$ 67,460-61

1983-\$164,506-28 1984-\$152,356-43

1985-\$112,735-72

BEST 1985 FINISHES: 3-Hertz Bay Hill; T4-USF&G Classic.

1985 SUMMARY: Tournaments entered - 31; in money - 23; top ten finishes - 2; stroke average - 71.75

BEST 1985 STATISTIC: 25 - greens in regulation (.675)

OTHER ACHIEVEMENTS: Winner 1976 Champion of Champions tournament in Australia. Winner 1977 Australian Order of Merit. Winner 1976 Rolex Trophy tournament in Switzerland. Collegiate All-America 1975.

As long as Mark Lye is playing golf, there never will be another afternoon such as the hot-and-humid one at the Pleasant Valley Country Club in Sutton MA, in September of 1983.

After seven years of battling on the TOUR, he finally won his first tournament, coming from eight strokes behind the last day with a brilliant eight-under par 64 to win by one shot over John Mahaffey, Jim Thorpe, and Sammy Rachels. He finished birdie, par, birdie, birdie.

An emotional sort, Mark said, "I was beginning to believe winning was out of my reach. It isn't that you're not good enough, it's just that some people can't rise to it."

He came back with another very good year in 1984, with his performance in the Masters Tournament standing out. He led by two strokes after two rounds and was the center of national media attention. He finally finished tied for sixth.

He had the finest round of his career in the third round of the 1984 Walt Disney World Classic. He shot a course record 11-under par 61 at the Lake Buena Vista Country Club.

He said he "worked on a lot of new things," last year, and it turned out to be a profitable one. "I also need to work more on conditioning through the season, but I still get excited everytime I tee it up. It's fun and I look forward to the pressure."

Although he now resides in Tallahassee, FL, he grew up on the fairways of the Silverado Country Club in Napa, CA and it was there in 1979 that he nearly won his first tournament. With the cheers of his hometown friends ringing in his ears, he was tied with Lon Hinkle for the thirdround lead, but finally had to settle for something less as several others came on strong at the wire.

As soon as Mark started to play the game, he knew he would be a golfer for the rest of his life. He received his first set of clubs as a nine-year-old, and he played every day, all day.

He played all over California, and in 1970, he was the No. 1 junior on the state's point system. As a 12-and 13-year old, he was winning tournaments.

He headed for San Jose State after being graduated from high school, and it was difficult at first, because he still had not started to sprout. As a freshman, he was five-feet-nine, 125 pounds. By the end of the next year, he was close to his present size of six-feet-two, 175 pounds.

After being graduated from San Jose State, he set his sights on the TOUR, but first headed for Europe for more experience. He tried the Qualifying School in the Fall of 1975 and missed and again in the Spring of 1976 and missed. He was off to Europe, and then Australia after that, and blossomed a winner. In fact, he won the 1976 Australian Order of Merit. In the Fall of 1976, he was back in the Oudificial School, and he made it. back in the Qualifying School, and he made it.

Andrew Magee

EXEMPT STATUS: 99th on 1985 money list

FULL NAME: Andrew Donald Magee

HEIGHT: 6' WEIGHT: 180

BIRTH DATE: May 22, 1962 BIRTHPLACE: Paris, France

RESIDENCE: Oklahoma City, OK

COLLEGE: University of Oklahoma (1984)

SPECIAL INTERESTS: Travel, swimming, fishing

TURNED PROFESSIONAL: 1984 Q SCHOOL: Fall, 1984

CAREER EARNINGS: \$75,593

BEST-EVER FINISH: T6-1985 Canon-Sammy Davis Jr.-Greater

Hartford Open, Texas Open.

MONEY & POSITION: 1985-\$75.593-99

BEST 1985 FINISHES: T6-Canon-Sammy Davis Jr.-Greater Hartford Open, Texas Open; T9-B.C. Open;

T10-Doral-Eastern Open.

1985 SUMMARY: Tournaments entered - 32; in money - 18; top ten finishes - 4; stroke average - 71.67

BEST 1985 STATISTIC: 37-birdies (315)

OTHER ACHIEVEMENTS: Three-time All-America. Winner, 1979 Doug Sanders Junior Invitational. Runner-

up 1983 Texas State Amateur.

Andrew Magee said he "definitely" was satisfied with his first year on the PGA TOUR. "My first goal was to make the all-exempt list by finishing among the leading 125 money winners. I attained that position earlier than I expected.

"When I started the year, I had to learn how to play every day. I never did that as an amateur," he pointed out. "I knew the travelling would be a grind, but you have to be able to adjust to it. You have to find the good places to stay.

"Earlier in the year, I worked really hard on my game because I thought it was the thing to do. I know you have to practice, but you have to learn how and when to practice and coordinate it with the rest of the schedule. Later in the year, I learned how to relax more."

There were several definite highlights to the season.

"The first one was being paired with Jack Nicklaus during the third round of the Doral-Eastern Open. I'll never forget it." Andrew tied for 10th place and it was his first healthy check of the year.

The second one was two weeks later in the Hertz-Bay Hill Classic. After rounds of 73, 69 and 68, he was only two strokes out of the lead which was being shared by Fuzzy Zoeller and Curtis Strange. He was paired with them the last afternoon, but Andrew dign't fare as well as he had hoped. The experience of being there with them was great," he said.

The next one was in the Byron Nelson Classic when he shot a first-round seven-under par 64. It also was the day Mac O'Grady set a course record at Las Colinas with a 63. It was especially

satisfying because he spent many of his growing up years in the Dallas area.

Finally, he played some of his finest golf of the year at the Canon-Sammy Davis Jr.-Greater Hartford Oper. He had a 65 the third day en route to a tie for sixth place and he earned his biggest check of the year — \$19,425. "It was the check that put me over the hump for my exemption," he said.

There also was a satisfied feeling the last day of the Texas Open when he scorched the Oak Hills course with a 64 and leaped into a tie for sixth place.

Andrew started to play at about age 11 after being urged to do so by his older brother. So, it was a special week for the Magee boys at the Bank of Boston Classic. "He's a Captain in the Army now," Andrew said, "and he caddied for me that week."

His first victory came a year after he started. "I shot a 94 in the 12-years-and-under group in a tournament in North Dallas," he remembers vividly.

He progressed gradually until he reached the University of Oklahoma. He had a good Spring as a sophomore and then his game took the quantum leap. He became a three-time All-America choice.

"I started to think about the TOUR because I had a few older friends who were going to the Qualifying Schools and making it, fellows such as Willie Wood and Mark Brooks."

He received a shot of confidence on the European tour in the summer of 1984 as he finished fifth in the Dutch Open and seventh in the Irish Open.

Andrew prefers to play the ball from left to right. And, when he needs help, he goes to see David Yates, his coach at Oklahoma. "He's been a very important person to me," he said.

EXEMPT STATUS: Winner, 1978 PGA Championship

FULL NAME: John Drayton Mahaffey HEIGHT: 5' 9" WEIGHT: 160

BIRTH DATE: May 9, 1948 BIRTHPLACE: Kerrville, TX RESIDENCE: Houston, TX; plays out of The Woodlands, TX

FAMILY: Wife, Susie

COLLEGE: University of Houston (1970, Psychology)

SPECIAL INTERESTS: Fishing

TURNED PROFESSIONAL: 1971 Q SCHOOL: 1971 CAREER EARNINGS: \$1,839,084 PLAYOFF RECORD: 3-2 TOUR VICTORIES: 1973 Sahara Invitational. 1978 PGA Cham-

pionship, American Optical Classic. 1979

Bob Hope Desert Classic. 1980 Kemper Open. 1981 Anheuser-Busch Classic. 1984

Bob Hope Classic. 1985 Texas Open.

MONEY & POSITION: 1971-\$ 2,010-230 1976-\$ 77,843- 33 1981-\$128,795-24 1972-\$ 57,779- 39 1977-\$ 9,847-150 1982-\$ 77,047-56 1983-\$126,915-44 1973-\$112,536- 12 1978-\$153,520- 12 1979-\$ 81,993- 45 1984-\$252.548-21 1974-\$122,189- 16 1980-\$165,827- 15 1985-\$341,595- 9 1975-\$141,471- 8

BEST 1985 FINISHES: 1-Texas Open; 2-Anheuser-Busch Golf Classic; T2-USF&G Classic, Bank of

Boston Classic, Pensacola Open; T4-Phoenix Open; T7-Colonial National;

T8-Bob Hope Classic; T10-Houston Open

1985 SUMMARY: Tournaments entered - 29; in money - 26; top ten finishes - 9; stroke average - 70.44

BEST 1985 STATISTICS: 1-greens in regulation (.719); 2-scoring (70.44); 7-birdies (362);

OTHER ACHIEVEMENTS: 1970 NCAA champion. 1978, 1979 World Cup teams, medalist in 1978; Member 1979 Ryder Cup team. Current Player Director on Policy Board.

When John Mahaffey's game is right, there are few who can strike the ball with the same authority. Such has been the case for most of the last two years when he has enjoyed the most profitable campaigns of his splendid career.

He won the Bob Hope Classic in 1984 in a playoff over Jim Simons and last year he won the Texas Open in a playoff over Jodie Mudd. "I've been playing more consistently," he says, "but I should have won a couple that I didn't get."

He was referring to the Anheuser-Busch Classic when Mark Wiebe birdied the first extra hole to beat him. Then, in the Shootout at Jeremy Ranch, a Senior/Junior team event on the Senior TOUR, John and Gene Littler lost in a playoff to Miller Barber and Ben Crenshaw.

Part of his success is related to a swing change he made in 1983. "I made some positive

Part of his success is related to a swing change he made in 1983. "I made some positive changes to help my longevity on TOUR. I added some distance without jeopardizing a lot of accuracy. It gave me a more positive outlook."

John joined the PGA TOUR in the Fall of 1971 after a fine amateur career. He won the 1970 NCAA championship for the University of Houston.

His first victory was in the 1973 Sahara Invitational in Las Vegas. Physical problems hit him for the first time at the 1976 PGA Championship at Congressional. He suffered a hyperextended tendon in his left elbow. It gradually became worse toward the end of the year, and it practically was impossible for him to compete early in 1977. was impossible for him to compete early in 1977.

In the spring, he received the go-ahead to play, but before he had a chance, he fell off a ladder in his garage and broke a finger. He wasn't able to rejoin the TOUR until July.

He was completely healthy again by mid-1978, and enjoyed a six-month stretch when he played as well as everyone knew he could. He won the PGA Championship at Oakmont in a playoff over Tom Watson and Jerry Pate, and the next week he won the American Optical Classic in Sutton, Mass.

He was named to the World Cup team that played in Hawaii, and he won medalist honors.

When the new year dawned, he won the Bob Hope Desert Classic.

Within a month, hard luck struck him again. Trying to blast out of a bunker at Pebble Beach in the Bing Crosby National Pro-Am, his clubhead tore into the heavy sod on the lip and came to a sudden halt. The result was that all of the tendons on the back of the hand and wrist gave away. He tried to play in Hawaii the next week but had to withdraw. It was three months before he could return

Roger Maltbie

EXEMPT STATUS: Winner, 1985 NEC World Series of Golf

FULL NAME: Foger Lin Maltble
HEIGHT: 5' 10" WEIGHT: 195

BIRTH DATE: June 30, 1951 BIRTHPLACE: Modesto, CA

RESIDENCE: Los Gatos, CA
FAMILY: Wife, Conna
COLLEGE: San Jose State
SPECIAL INTERESTS: Music

TURNED PROFESSIONAL: 1973 Q SCHOOL: 1974

CAREER EARNINGS: \$1,017,870 PLAYOFF RECORD: 2-0

TOUR VICTORIES: 1975 Ed McMahon-Quad Cities Open, Plea-

TOTAL: 5) sant Valley Classic 1976 Memorial Tourna-

ment. 1985 Manufacturers Hanover Westchester Classic, NEC World Series of Golf.

BEST 1985 FINISHES: 1-Manufacturers Hanover Westchester Classic, NEC World Series of Golf;

T3-Doral-Eastern Open; T7-Anheuser-Busch Classic, Buick Open; T8-Lite Quad

Cities Open; T10-Memorial Tournament.

1985 SUMMARY: Tournaments entered-29; in money-24; top ten finishes-7; stroke average-70.84

BEST 1985 STATISTICS: 9-greens in regulation (.697), scoring average (70.84)

OTHER ACHIEVEMENTS: Winner 1972 and 1973 Northern California Amateur, 1974 California State Open. 1980 Magnolia Classic. Member of the PGA TOUR Policy Board.

If there was an award for hard work, Roger Maltbie would be one of the leading contenders.

The personable Californian was one of the brightest young stars in the game in 1976, but three years later, he was almost a forgotten man and he fell to 155th on the money list. With hard work and dedication, he pulled himself back into the front line in 1981, and came close to winning twice

He challenged again the next three years without breaking through, but in 1985 Maltbie returned to the top of the golf world with victories at the Manufacturers Hanover Westchester Classic and the NEC World Series of Golf.

At Westchester, Maltbie birdied the final hole to pull into a tie with Ray Floyd and George Burns, and then won the playoff on the fourth extra hole with a birdie.

He was brilliant at Firestone CC in winning the NEC World Series of Golf shooting rounds of 65-69-68-66 – 268 to win by four shots. It all added up to his best season by far as he collected \$360,554 and finished in among the top ten money winners for the first time.

"Winning at Westchester was a great thrill, especially in the fashion that I won," said Maltbie. "My swing he d up and it gave me back the belief in myself as a player."

Roger was as amazed as anyone by his startling performances midway through his rookie year of 1975. He won back-to-back tournaments, the Ed McMahon-Quad Cities Open and the Pleasant Valley Classic. After the latter, he left his winner's check of \$40,000 in a restaurant near the tournament site. The sponsor issued a new one, and at last report, the original still hangs on the wall behind the bar.

The next year, he won the Memorial Tournament at Muirfield Village, defeating Hale Irwin on the fourth extra hole of their playoff.

Roger was teammate of Forrest Fezler at James Lick High School in San Jose, Calif. As a sophomore, Roger beat Forrest, who was then a senior, for the county scholastic title. Maltbie went on to win the Northern California Amateur in 1972 and 1973, and the California State Open in 1974.

In his first attempt at qualifying for the TOUR, he missed in the Fall of 1973, but the next year, he made it.

Mark McCumber

EXEMPT STATUS: 1985 tournament winner

FULL NAME: Mark Randall McCumber

HEIGHT: 5' 8" WEIGHT: 170

BIRTH DATE: September 7, 1951 BIRTHPLACE: Jackson-

ville, FL

RESIDENCE: Middleburg, FL; plays out of the Ravines Resort

FAMILY: Wife, Paddy; Addison (1/23/76); Megan (6/14/80).

SPECIAL INTERESTS: Family act vities, golf course architecture.

TURNED PROFESSIONAL: 1974 Q SCHOOL: Spring, 1978

CAREER EARNINGS: \$771,358

TOUR VICTORIES: 1979 Doral-Eastern Open. 1983 Western (TOTAL. 4) Open, Pensacola Open 1985 Doral-Eastern

Open.

MONEY & POSITION: 1978-\$ 6,948-160

1981-\$ 33,363-103

1984-\$133,445-50

1979-\$67,886- 60

1982-\$ 31,684-119

1985-\$192,752-32

1980-\$36,985-88 1983-\$268,294-8

BEST 1985 FINISHES: 1-Doral-Eastern Open; 2-MONY Tournament of Champions; 4-Pensacola

Open

1985 SUMMARY: Tournaments enlered - 24, in money - 14; top ten finishes - 3; stroke average - 71.78.

OTHER ACHIEVEMENTS: Winner, 1967 National Pee Wee.

Mark McCumber wasn't certain what to expect when he headed for the Doral-Eastern Open in late February last year. His left hand still was hurting and he had missed the cut in his only two West Coast appearances because of it.

"Gene Lane and Paul Callaway in the DP (Fit for Life) fitness van helped me considerably," he said and, as a result, he went on to have his best tournament of the year. He fought off the challenges of Jack Nicklaus, Tom Kite and Roger Maltbie to win for a second time on Doral's Blue Monster Course.

"It was a great thrill," he said, "to play with-and-against Jack the last day and win. He's an exceptional man."

He also won at Doral in 1979, but he believes a turning point in his career came in mid-1982 when he went to see Bert Yancey to talk about "the pre-shot routine and its importance." Mark had struggled after the early victory, but knew his third-and-fourth round scores "really had been poor, which meant I was doing something different from the first two days."

The next year, in 1983, he was one of the game's finest. He won the Western Open, the Pensacola Open and earned \$268,294 for the year. That represented an increase of \$236,610 in a year. Early in 1984, he had back-to-back fourth place finishes in the Los Angeles Open and Honda Classic. Two of his most enjoyable experiences came in finishing eighth in the British Open and making a hole-in-one during the U.S. Open.

As he headed for the Doral-Eastern Open in 1979, winning was not on his mind. In the six previous events that year, he missed the cut four times and did not qualify for two others. Rounds of 67, 71 and 69 left him one-stroke out of the third-round lead. His even-par 72 the last afternoon was good enough to give him a one-stroke margin over Bill Rogers.

After being graduated from high school, Mark studied for the ministry for two years at Brooklyn Bethel College. Golf was his game, though, and he turned professional in 1974. He made it through the TOUR school in the Spring of 1978.

Along with his playing, he also is busy in the golf course design business with his brothers. A part of Mark McCumber and Associates, they have worked on more than 30 courses in the last five years.

In addition, Mark is the Director of Golf at the Ravines Resort in Middleburg, FL, and works with Yancey at the Ravines Classical School of Golf.

Pat McGowan

EXEMPT STATUS: 89th on 1985 money list

FULL NAME: Patrick Ray McGowan
HEIGHT: 5' 11" WEIGHT: 170

BIRTH DATE: Nov. 27, 1954 BIRTHPLACE: Grand Forks, ND

RESIDENCE: Colusa, CA; plays out of Pine Needles Lodge and Country Club, Southern Pines, NC

FAMILY: Wife, Bonnie

COLLEGE: Brigham Young University

SPECIAL INTERESTS: Reading, psycho-cybernetics, bird hun-

ting, fishing.

TURNED PROFESSIONAL: 1977 Q SCHOOL: Fall, 1977

CAREER EARNINGS: \$426,673

BEST-EVER FINISH: 2-1978 Canadian Open; T2-1982 Quad Cities Open

MONEY & POSITION: 1978—\$47,091—67 1981—\$ 15,387—147 1984—\$53,008—104 1979—\$37,018—104 1982—\$ 58,673—75 1985—\$86,032—89

BEST 1985 FINISH: T3-Greater Milwaukee Open.

1985 SUMMARY: Tournaments entered - 29; in money - 20; top ten finishes - 1; stroke average - 71.71.

BEST 1985 STATISTIC: 27-birdies (328)

OTHER ACHIEVEMENTS: Winner 1971 Mexican International Junior, 1976 Air Force Academy Invitational, 1977 Pacific Coast Intercollegiate. Winner, 1984 Sacramento Classic (TPS).

Pat McGowan recalls with a laugh how he received his introduction to the game. "I was about eight-and-a-half years old at the time," he said, "and I used to play tennis four or five hours a day with my two o der brothers at the Colusa (CA) Golf and Country Club. We were crazy about tennis.

"Then one day the pro at the club, Warren MacCarty, had a putting contest for all the kids and we did reasonably well. The next day, one of my brothers, Mike, and I asked for jobs picking up golf balls at the range. We did that for the next eight years. The tennis racquets went into the closet to stay as soon as we started to work."

He won several junior titles and went to Brigham Young University where he played on teams with the likes of Mike Reid, Jim Nelford, John Fought and Mike Brannan. He continued to win through college with one of his big victories being the 1977 Pacific Coast Intercollegiate.

He made it onto the TOUR after his first attempt at qualifying in the Fall of 1977 and had an excellent rookie year, winning \$47,091. That was his best money year until 1982, and then he far surpassed them both in 1983.

One of the great thrills of his career came in the 1984 Sacramento Classic in the Tournament Players Series. He won by defeating Steve Hart in a playoff, but there were many, many of his close friends in the gallery from his hometown of Colusa. The check for \$36,000 was the largest of his career.

His first strong showing on the TOUR came in the 1978 Canadian Open when he finished second to Bruce Lietzke. In the Quad Cities Open in 1982, he was tied with Calvin Peete and Jeff Mitchell after three rounds and eventually tied for second. He had a final-round 67, but Payne Stewart won it with a closing 63. It was his best finish since the '78 Canadian and it was especially pleasing since his father had flown in from Sacramento the night before to see the final round.

Last year was another good one for him. He finished 69-65 in the Greater Milwaukee Open to tie for third place although his biggest check of the year—\$20,700—came as a result of a 12th place in the Tournament Players Championship.

Karl Tucker, the head golf coach at BYU, had a big influence on his game, but in recent times, Peggy Kirk Bell, his mother-in-law who is one of the leading instructors in the game, has helped him at their Pine Needles course in Pinehurst.

While in high school, Pat was named all-conference in both football and basketball for three years, and in 1973, was Valedictorian of his class.

Johnny Miller

EXEMPT STATUS: 64th on 1985 money list

FULL NAME: John Laurence Miller HEIGHT: 6' 2" WEIGHT: 180

BIRTH DATE: April 29, 1947 BIRTHPLACE: San Francisco, CA

RESIDENCE: Salt Lake City, UT; Plays out of Boca West CC. Boca Raton, FL

FAMILY: Wife, Linda Strouse; John S. (6/2/70); Kelly (12/26/72); Casi (7/30/74); Scott (5/12/76); Brent (2/3/78); Todd (1/22/80)

COLLEGE: Brigham Young University (1969, Phys. Ed.)

SPECIAL INTERESTS: Fishing, church activities, golf course architecture, golf club design

TURNED PROFESSIONAL: 1969 Q SCHOOL: Spring, 1969 CAREER EARNINGS: \$2,196,344 PLAYOFF RECORD: 1-5

TOUR VICTORIES: 1971 Southern. 1972 Heritage Classic. 1973 U.S. Open. 1974 Bing Crosby Pro-Am,
Phoenix, Dean Martin-Tucson, Heritage Classic, Tournament of Champions, Westchester
Classic, World Open and Kaiser International. 1975 Phoenix, Dean Martin-Tucson, Bob
Hope Desert Classic, Kaiser International. 1976 NBC Tucson Open, Bob Hope Desert
Classic. 1980 Jackie Gleason-Inverrary Classic. 1981 Joe Garagiola-Tucson Open, Glen
Campbell-Los Angeles Open. 1982 Wickes-Andy Williams San Diego Open. 1983
Honda-Inverrary Classic.

1975 - \$226.118 - 2 1976 - \$135.887 - 14 1977 - \$ 61.025 - 48 1978 - \$ 17.440 - 111 1979 - \$ 49.265 - 76 1969-\$ 8.364-135 1970-\$ 52.391- 40 1971-\$ 91.081- 18 1972-\$ 99.348- 17 1973-\$127.833- 9 1981-\$193.167-12 MONEY & POSITION: 1982-\$169,065-20 1983 - \$230,186 - 14 1984 - \$139,422 - 47 1985-\$126,616-64 1974-\$353,021-1980-\$127,117- 30

BEST 1985 FINISHES: T4-Canadian Open; T7-St. Jude Memphis Classic; 8-U.S. Open; T9-Panasonic Las Vegas Invitational; T10-Bing Crosby National Pro-Am

1985 SUMMARY: Tournaments entered -19; in money -17; top ten finishes -5; stroke average -71.36.

BEST 1985 STATISTIC: 17-putting (29.17)

OTHER ACHIEVEMENTS: Winner, 1964 U.S. Juniors, 1973 Individual and Team (with Jack Nicklaus) World Cup winner, 1974 PGA Player of the Year. Winner, 1974 Duniop Phoenix Open (Japan), 1975 Individual and Team (with Lou Graham) World Cup winner, 1975 and 1981 U.S. Ryder Cup team, 1976 British Open champion, 1979 Lancombe Trophy winner, 1980 U.S. World Cup team, Winner, 1981 \$1 Million Sun City Challenge in southern Africa (won \$500,000). Member 1983 USA Team vs. Japan, Winner, 1983 Chrysler Team Invitational (with Jack Nicklaus).

Throughout his career, when Johnny Miller has been playing well, he has been awesome. He always has been able to make the game appear so easy, driving the ball long-and-straight; rifling his irons dead on the flagsticks and holing putts from all corners of the greens.

Miller's arrival as a star always has been tied to his final-round 63 and victory in the 1973 U.S. Open at Oakmont, but it was in 1974 that he won eight times and set what was then a record of \$353,021. He won the first three events of the year.

The next year, Johnny's clubs were blazing again. He won the Phoenix Open to start the year with a 24-under par score, and the next week won the Tucson Open with a 25-under score. In each tournament, he had a round of 61

No one has touched back-to-back efforts like that since.

Johnny trimmed his schedule to 15 events in 1984 and to 17 last year and even though he did not win, he had some strong performances. He had five top 10 finishes in 1984 with a third in the Bob Hope Classic and a tie for fourth in the U.S. Open his best. Last year, he also had five in the top 10 with a tie for fourth place in the Canadian Open his best effort.

He made it over the \$100,000 mark last year for the sixth straight season and the 10th of his exceptional career.

He came close to having a banner year in 1983. He did win the Honda-Inverrary Classic but he lost two others in playoffs—the Phoenix Open to Bob Gilder and the Canadian Open to John Cook. In mid-December, he joined with Jack Nicklaus and they won the Chrysler Team Invitational. It was especially significant since Johnny is the tournament's official host.

In 1966, Johnny first gained national notoriety when he signed up to caddy in the U.S. Open at the Olympic Club in his native San Francisco. However, he eventually qualified to play in the tournament, and went on to an eighth-place finish.

He started in the game at age five, and one of his first titles was the U.S. Juniors in 1964. He went to Brigham Young University and was graduated in 1969. Later that year, he qualified for the TOUR.

Larry Mize

EXEMPT STATUS: 17th on 1985 money list.

FULL NAME: Larry Hogan Mize HEIGHT: 6' WEIGHT: 170

BIRTH DATE: September 23, 1958 BIRTHPLACE: Augusta,

GA

RESIDENCE: Columbus, GA FAMILY: Wife, Bonnie COLLEGE: Georgia Tech

SPECIAL INTERESTS: Photography, all sports

TURNED PROFESSIONAL: 1980 Q SCHOOL: Fall, 1981

CAREER EARNINGS: \$578,666

TOUR VICTORIES: 1983 Danny Thomas-Memphis Classic.

(TOTAL: 1)

MONEY & POSITION: 1982-\$ 28,787-124 1984-\$172,513-36 1985-\$231,041-17

1983-\$146,325- 35

BEST 1985 FINISHES: T2-Kemper Open; T3-Hawaiian Open; T5-Bob Hope Classic; 6-Colonial NIT;

T7-Los Angeles Open, Sea Pines Heritage Classic, T8-Georgia-Pacific Atlanta

Classic; T9-Canadian Open.

1985 SUMMARY: Tournaments entered-29; in money-25; top ten finishes-8; stroke average-70.59.

BEST 1985 STATISTICS: 2-sand saves (.602); 4-birdies (365); 7-scoring average (70.59).

Just when it appeared as if Larry Mize had no chance to make the exempt list for 1983, he fooled everyone by playing the way he knew he could play this game. He had won \$14,787 with two tournaments remaining on the 1982 schedule, so it appeared as if his chances were slim, indeed, of making the top 125 money winners.

However, he proceeded to tie for ninth in the Pensacola Open and then tie for 11th in the Walt Disney World Classic to win \$14,000 and finish the year in 124th place with \$28,787. In the Pensacola Open, he started with rounds of 66 and 68 to put himself in position for a strong finish, and at Disney World, he finished with 69-67. One shot more, and he would not have made the top 125.

Those performances should have served as a clue to all followers of the game to keep their eye on this fellow. He made the most of his exempt status and became a winner in 1983, capturing the Danny Thomas-Memphis Classic in rather dramatic fashion.

He was dueling Fuzzy Zoeller, Chip Beck, John Mahaffey, Sammy Rachels and others down the stretch in a tight drive, but he clinched it with a pressure-packed 25-foot putt for a birdle on the final hole at the Colonial Country Club. Larry had two other top 10 finishes and collected \$146,325 for the year.

1984 was more of the same for Larry and then last season was his best yet as he won \$231,041, placing him 17th on the Official Money List.


He led going into the final round at the Kemper, but Bill Glasson's 50-foot birdie putt on the final hole edged him by one shot. He had eight top ten finishes all together.

"It was a good year for me," said Mize. "I was in contention a lot more times and I learned from it. Hopefully in future years I'll be able to put that to good use and win rather than contend."

Since the first time he picked up a club at the age of nine, Larry Mize has been totally in love with the game. He only had a few lessons in the formative years, as his father, a scratch handicapper, pointed him in the right direction.

He was the No. 1 man on the Augusta (GA) Prep team, and then went on to Georgia Tech, where he was No. 1 for three years and captain of the team for two. Along the way he also won an Atlanta Amateur championship.

It was an important year for Larry experience-wise in 1980 when he competed in five TOUR events. He attempted to obtain his TOUR card in the Spring of 1981 but missed by a stroke, but he was successful in the Fall of 1981.



Orville Moody

EXEMPT STATUS: Winner, 1969 United States Open

HEIGHT: 5' 10" WEIGHT: 190

BIRTH DATE: December 9, 1933 BIRTHPLACE: Chickasha, OK

RESIDENCE: Sulphur Springs, TX

FAMILY: Wife, Beverly Meyers; Michelle (11/24/69); Sabreena (2/17/70); Kelley Rhea (9/14/73); Jason (4/16/75).

COLLEGE: University of Oklahoma

SPECIAL INTERESTS: Hunting and fishing

TURNED PROFESSIONAL: 1967 Q SCHOOL: 1967 CAREER EARNINGS: \$389,915 PLAYOFF RECORD: 0-2

TOUR VICTORIES: 1969 U.S. Open



	1000 010000 100	1071 010 000 100	1000 610 610 115
MONEY & POSITION:	1968 - \$12,950 - 103	1974-\$13,283-130	1980-\$13,619-145
	1969-\$79.176- 21	1975-\$ 2,813-185	1981-\$ 1,534-218
	1970-\$50.086- 44	1976-\$ 2,866-195	1982-\$ -
	1971-\$25.256- 83	1977 - \$15,521 - 121	1983-\$ 5,928-198
	1972-\$13.672-126	1978-\$44,204- 73	1984-\$
	1973-\$74.286- 36	1979-\$48,483- 81	1985-\$ 980-254

1985 REGULAR TOUR SUMMARY: Tournaments entered - 3; in money - 1

SENIOR PGA TOUR SUMMARY

SENIOR PGA TOUR VICTORIES (2): 1984 Viceroy Panama Open*, Daytona Beach Seniors, MONY-Senior Tournament of Champions. *Unofficial.

1985 SUMMARY: Tournaments entered - 25; in money - 25; top ten finishes - 12; stroke average - 72.53

1985 EARNINGS: \$134,643 SENIOR TOUR PLAYOFF RECORD: 1-1

CAREER EARNINGS (Regular/Senior TOURS combined): \$708,479

OTHER ACHIEVEMENTS: Winner 1958 All-Army championship; 1962 All-Service championship; 1969 World Cup Team title (with Lee Trevino); 1969 World Series of Golf; 1971 Hong Kong Open; 1971 Morocco Grand Prix; and 1977 International Carib-

When Orville Moody arrived at the Houston Champions Golf Club for the 1969 United States Open, there was only one person, other than Orville himself, who thought he had a chance. His Pal, Lee Trevino, told him, "If I don't win it this week, I think you will, Sarge."

Those words meant a lot to Orville, and he did go on to win the Open in one of the cham-

pionship's biggest surprises. He was only two years out of the Army and only a year away from giving up the TOUR completely.

There have not been many other highlights to Orville's PGA TOUR career, but later in that year, he joined with Trevino and they won the World Cup title for the United States. He also won such things as the 1958 All-Army Championship and the 1962 All-Service Championship, definitely highlights in his mind.

Starting in 1980, Orville only made occasional appearances on the regular TOUR, but he was waiting for the day he turned 50 and could compete on the Senior PGA TOUR. He reached that milestone in December of 1983, and as a "rookie" among the Seniors in 1984, he did very

He won the Daytona Beach Senior Classic in a playoff over Arnold Palmer and Dan Sikes and the MONY-Senior Tournament of Champions by seven strokes. He also won an unofficial event, the Viceroy Panama Open.

Orville's father was a golf course superintendent in Oklahoma and he says,"I've been playing the game for as long as I can remember." He won the Oklahoma State high school crown. He was offered an athletic scholarship to the University of Oklahoma, but left college shortly

after enrolling and enlisted in the Army. After a stint as a rifle instructor, his golfing talents were recognized, and he was placed in charge of maintenance, instruction and supervision of Army courses. He served in Japan, Korea, Germany and the United States. He even won three Korean

In 1967, while stationed at Fort Hood in Killeen, TX. he decided to give up his 14-year career in the Army-he was a Staff Sergeant-and try the TOUR. He gave himself two years to make good, or he would return to the Army

He made it through the 1967 Qualifying School, but it was not an easy year in 1968, winning \$12,950. A few times, he was on the verge of quitting, but decided to stick by his original plan to give the TOUR at least two years.

Orville is part Choctaw Indian.

Gil Morgan

EXEMPT STATUS: Winner, 1978 World Series of Golf

FULL NAME: Gilmer Bryan Morgan HEIGHT: 5' 9" WEIGHT: 160

BIRTH DATE: Sept. 25, 1946 BIRTHPLACE: Wewoka, OK

RESIDENCE: Oak Tree Golf Club, Edmond, OK

FAMILY: Wife, Jeanine; Molly (5/18/81); Maggie (8/10/82); Melanie

(9/24/84).

COLLEGE: East Central State College (1968, B.S.), Southern Col-

legie of Optometry (Doctor of Optometry, 1972)

SPECIAL INTERESTS: Cars

TURNED PROFESSIONAL: 1972 Q SCHOOL: 1973 CAREER EARNINGS: \$1,786,219 PLAYOFF RECORD: 3-3

TOUR VICTORIES: 1977 B.C. Open. 1978 Glen Campbell-Los Angeles Open. World Series of Golf. 1979 (TOTAL: 6) Danny Thomas-Memphis Classic. 1983 Joe Garagiola-Tucson Open, Glen Campbell-

Los Ángeles Open.

MONEY & POSITION: 1973-\$ 3,800-204 1978-\$267.459- 2 1983-\$306 133- 5 1974-\$ 23,880- 94 1979-\$115,857-29 1984-\$281.948-13 1975-\$ 42,772- 60 1980-\$135,308-28 1981-\$171,184-18 1985-\$133.941-62

1976-\$ 61,372- 42 1977-\$104,817- 24 1982-\$139.652-26

BEST 1985 FINISHES: T2-Pensacola Open; T3-St. Jude Memphis Classic; T8-Memorial Tournament.

1985 SUMMARY: Tournaments entered - 25; in money - 18; top ten finishes - 3; stroke average - 71.58.

BEST 1985 STATISTIC: 17-parbreakers (.196)

OTHER ACHIEVEMENTS: 1967 Oklahoma collegiate champion. 1968 collegiate All-American. Winner 1978

Pacific Masters. 1979 and 1983 Ryder Cup. Named to NAIA Hall of Fame,

1982. Co-winner, 1983 Jerry Ford Invitational.

Gil Morgan is a personable, quiet sort of fellow who can slip by unnoticed, but when he's on the golf course, his colleagues know where he stands.

In the first two tournaments of 1983, all they had to do was look atop the leader boards, and there they would find his name. He won the Joe Garagiola-Tucson Open in a playoff over Lanny Wadkins and Curtis Strange; and the next week he won the Glen Campbell-Los Angeles Open by two strokes.

In 1984, he opened the season in the Seiko-Tucson Match Play and reached the final before bowing to Tom Watson, 2 and 1. That was as close as he would come to victory. He said, "I was disappointed I didn't win, but from a standpoint of consistent play, I was pleased because it may have been my best year."

Last year, he survived the cut in only three of his first nine starts due to a painful left shoulder. "I'm not sure how I strained it," he said, "maybe lifting luggage." Then, starting in late April, he played very well the "est of the year with a tie for third in the St. Jude Memphis Classic his best effort.

His biggest victory was in the 1978 World Series of Golf when he defeated Hubert Green in a playoff and finished the year as the No. 2 money winner behind Tom Watson. With his powerful, fluid swing action, he always has been able to play the more difficult courses well.

Gil started to play the game at age 15. When he was a junior at East Central State in Oklahoma. he decided to pursue it as a career, along with his goal of some day obtaining a degree in optometry. He won the Oklahoma collegiate championship in 1967, but waited until he earned his doctorate in optometry before turning professional in 1972.

His best national amateur performances came in the Western Amateur and Porter Cup, finishing second in 1972. He entered the Qualifying School in the Fall of 1972, but did not make it. After a stint on the mini-tour, he returned in 1973 and passed his test.

Although he did not gain a lot of national amateur attention, Danny Edwards said that the players around Oklahoma knew all about him. "Oh, yeah, we knew all about the fellow named Morgan who lived in Wewoka."

He progressed steadily up the ladder on the TOUR until he won the 1977 B.C. Open by five strokes over Lee Elder. The next year, he won the Glen Campbell-Los Angeles Open and then the World Series of Golf. He pocketed \$267,459 for the year.

Jodie Mudd

EXEMPT STATUS: 34th on 1985 money list

FULL NAME: Joseph Martin Mudd HEIGHT: 5' 11" WEIGHT: 150

BIRTH DATE: April 23, 1960 BIRTHPLACE: Louisville, KY

RESIDENCE: Louisville, KY COLLEGE: Georgia Southern

SPECIAL INTERESTS: Music and all sports.

TURNED PROFESSIONAL: 1982 JOINED TOUR: April, 1982 CAREER EARNINGS: \$284,623 PLAYOFF RECORD: 0-2 BEST-EVER FINISH: 2-1985 Texas Open (lost playoff to John

Mahaffey); T2-1985 Canon-Sammy Davis Jr.-Greater Hartford Open (lost playoff to Phil Blackmar); 1985 Bank of Boston

Classic

MONEY & POSITION: 1982-\$34,216-114

1983-\$21.515-145

1984-\$42,244-114

BEST 1985 FINISHES: 2-Texas Open; T2-Bank of Boston Classic, Canon-Sammy Davis Jr.-Greater Hart-

ford Open; T8-Greater Milwaukee Open; T9- Seiko-Tucson Match Play;

T10-Greater Greensboro Open.

1985 SUMMARY: Tournaments entered - 31; in money - 21; top ten finishes - 6; stroke average - 71.56.

BEST 1985 STATISTIC: 3-eagles (11).

OTHER ACHIEVEMENTS: Three-time All-American at Georgia Southern. Winner 1980 and 1981 U.S.

Public Links championships; 1981 Sunnehanna Amateur; plus eight collegiate events. Member 1981 U. S. Walker Cup team. Low Amateur in 1982 Masters

Tournament (tie 20).

Those who have followed Jodie Mudd throughout his career knew he had the game to be successful. He was only 22-years old when he joined the TOUR in the Spring of 1982 and it took him a couple of years to become comfortable with life on the road.

His game started to fall into place in the latter half of 1984 and last year, he blossomed out as a genuine contender. He finished second three times and on two of those occasions, he lost

Phil Blackmar emerged as the victor in the Canon-Sammy Davis Jr.-Greater Hartford Open as he birdied the first extra hole to leave Jodie and Dan Pohl in a tie for second place.

Jodie appeared to have the Texas Open in San Antonio in his hip pocket, but John Mahaffey birdied three of the last four holes to tie him and then Mahaffey won the playoff on the second extra hole

As disappointed as he was, Jodie looked at those losses as valuable stepping stones. Last year, he won nearly as much as he did in the first three years combined.

He said he is more at ease with himself, having realized that "golf is not a do-or-die situation. You have to learn how to take advantage of the good shots and save strokes and wash the bad ones out of your mind. I've learned a lot about myself and how to handle the good and the bad."

Jodie became an official member of the PGA TOUR in April of 1982, the week after the Masters

Tournament. As an amateur, he tied for 20th at Augusta that year. His first pro start was the Tallahassee Open and he tied for 30th, winning \$675. The next week, he played in the USF&G Classic and tied for fifth place, pocketing \$10,537.

That was sufficient for him to meet the minimum money guideline that was in effect at that time, and he was a TOUR regular the next week in the Houston Open.

Jodie came from a golfing family, and in the early days, he caddied for his father. He continued to play golf in high school but also excelled in basketball. "I gave up basketball in my senior year, though," he said, "so I could concentrate on golf."

After playing in a couple of events in Florida, he accepted a scholarship to Georgia Southern College. There, his game blossomed. Twice he won the United States Public Links Championships, in 1980 and 1981. He won the prestigious Sunnehanna Amateur in 1981 and was a member of the U.S. Walker Cup team the same year. He won eight collegiate events and was the runner-up on another seven occasions.

There wasn't any doubt about his ability to play the game. As his success continued, he started to think about playing on the PGA TOUR. "I felt my game would be good enough," he said.

Bob Murphy

EXEMPT STATUS: 79th on 1985 money list

FULL NAME: Robert J. Murphy, Jr. HEIGHT: 5' 10" WEIGHT: 210

BIRTH DATE: Feb. 14, 1943 BIRTHPLACE: Brooklyn, NY

RESIDENCE: Harbour Ridge CC, Stuart, FL FAMILY: Wife, Gail; Kimberly (1/11/69)

COLLEGE: University of Florida (1966, Phys. Ed.)

SPECIAL INTERESTS: Fishing

TURNED PROFESSIONAL: 1967 Q SCHOOL: 1967 CAREER EARNINGS: \$1,372,203 PLAYOFF RECORD: 1-5

TOUR VICTORIES: 1968 Philadelphia, Thunderbird, 1970 Greater Hartford Open. 1975 Jackie (TOTAL: 4)

Gleason-Inverrary Classic.



BEST 1985 FINISHES: 2-Colonial NIT; T4-Houston Open

1985 SUMMARY: Tournaments entered - 22; in money - 13; top ten finishes - 2; stroke average - 72.38.

OTHER ACHIEVEMENTS: 1965 U.S. Amateur champion. 1966 NCAA champion. 1975 Ryder Cup Team, Player Director on PGA TOUR Policy Board, 1979-1980. Member 1966 World Amateur Cup Team. 1967 Walker Cup Team. Winner, 1967 Florida Open. 1968 Rookie of the Year. Winner, 1979 Jerry Ford Invitational. Color analyst on CBS golf telecasts.

Just when Bob Murphy should have been enjoying some of the finest years of his PGA TOUR career, he has had to overcome physical problems in order to play at all

First it was a hand injury and then back problems that prevented him from playing the game with his usual vigor. Through it all, he has kept smiling.

He came back strong last year winning \$99,031, his best showing since 1980.

"Last year was totally different since my hand was better," said Murphy. "I got off to a good start and it gave me a lot of enthusiasm to play again."

The highlight of his year was his second place effort at the Colonial NIT where he picked up the largest paycheck of his career - \$54,000.

In 1982, Bob suffered through his lowest money year since he has been on TOUR, mainly because of the hand problem. He had to miss the first nine events. He came back with a respectable season in 1983, only to suffer with back problems last year.

Frequently, Bob will serve as a color analyst for CBS telecasts and his work is well received.

Bob's career started in a rather unusual fashion. He went to the University of Florida on a baseball scholarship as a pitcher, but he injured a shoulder in a pick-up football game as a freshman.

He took up golf as a physical education course and it was love at first sight. He said he would even skip class to practice.

Before he was graduated with a degree in physical education, he won the 1965 United States Amateur championship, the 1966 NCAA title for the Gators, two Florida Amateur titles, the 1967 Florida Open, and played on U.S. World Amateur Cup and Walker Cup teams.

He turned professional and went to the PGA TOUR School in 1967, and passed easily. In his rookie year of 1968, he set a goal of winning \$40,000. He won \$105,595, a record for a first-year player at that time, and two tournaments, the Philadelphia and Thunderbird Classic, back-to-back. Just prior to his first victory, he was second in the Westchester Classic.

He had off years in 1976 and 1977, due mainly to a uric acid condition that gave him hand problems, came back slightly in 1978 and then, for the first time in his TOUR career, slipped from the list of top 60 money winners in 1979. He was 62nd, only \$770 behind the 60th man. He figured he needed one more putt, somewhere, to keep his streak alive.

Jim Nelford

EXEMPT STATUS: 112th on the 1985 money list

FULL NAME: Jim Cameron Nelford HEIGHT: 5' 10" WEIGHT: 155

BIRTH DATE: June 28, 1955 BIRTHPLACE: Vancouver, B.C.

RESIDENCE: Gainey Ranch, Scottsdale, AZ COLLEGE: Brigham Young University

SPECIAL INTERESTS: Hockey, motorcycling, tennis and fishing.

TURNED PROFESSIONAL: 1977 Q SCHOOL: Fall, 1977
CAREER EARNINGS: \$424,942 PLAYOFF RECORD: 0-1
BEST-EVER FINISH: 2–1983 Sea Pines Heritage Classic, 1984

Bing Crosby (lost playoff to Hale Irwin).

BEST 1985 FINISHES: T11-Honda Classic; T12-Panasonic-Las Vegas Invitational.

1985 SUMMARY: Tournaments entered - 24; in money - 13; top ten finishes - 0; stroke average - 72.14

BEST 1985 STATISTIC: 72-driving distance (260.6).

OTHER ACHIEVEMENTS: Winner, 1975 and 1976 Canadian Amateur; 1977 Western Amateur; 1977 French Nation's Cup; 1978 Cacherel Under 25. Member 1979, 1980 and 1983 Canada World Cup team. Winner of 1980 World Cup Team championship with Dan

Halldorson. Winner of 1983 Essex International Classic (TPS).

Last Fall, Jim Nelford started to count the days until he would be able to re-join his colleagues on the PGA TOUR. He made it clear, he had every intention of making it all the way back.

Jim suffered extensive damage to his right arm—plus other lacerations—in a water skiing accident near Phoeniz on September 8, 1985. He said at the end of the year. "I'm really making good progress but I'm not certain when I will be ready to play again." I'm very positive about it, though. I will play again."

Meanwhile, last Fall, he was signed to assist with the commentary on two tournaments for ESPN. He has worked for CBC-television on the Canadian Open and those in the business says he has a fine future as an announcer should he ever choose to go that route.

Jim may never come as close to a victory as he did in the 1984 Bing Crosby Pro-Amateur, only to have it pulled from his grasp in the most unusual finish of the year.

Jim shot a final round four-under par 68 at Pebble Beach and was in the clubhouse at 10-under par 278. Hale Irwin was nine-under par with two holes to play. Hale parred the 17th and then on the 18th tee, he pulled his drive far to the left. The ball appeared headed for Carmel Bay but it hit among the rocks and somehow bounced back onto the fairway.

Irwin then reached the green in regulation, placing his approach only five feet from the cup on the par five hole, and he made it for the birdie and the tie.

On the second extra hole, Irwin hit a poor drive into a bunker, and then hit a career two iron shot nine feet from the hole. He made it for the birdie and the victory.

It was a definite plus for golf and the PGA TOUR when Jim decided that his future in sports was not in hockey. However, some of the things he learned on the ice rinks of his native Canada have been useful in golf.

"I played hockey from the time I was six until I was 17," he said. "It was mostly club hockey."

Normally a righthander, he started to play the game at age nine as a lefthander because he had to borrow his father's clubs—and they were lefties. "My Dad switched me over to righthanded at an early age," he said, but he continued to putt lefthanded, and still does today." It was more comfortable for me to putt that way, and that's probably because my best shot in hockey was from the left side."

In his early teens, he started to think more seriously about golf, and one day he read in a magazine about how colleges gave scholarships for golf. Happily, he received a scholarship to Brigham Young University, and there he teamed with Mike Reid, Pat McGowan, John Fought and Mike Brannan.

He was a fine amateur, winning the Canadian Amateur in 1975 and 1976 and the Western Amateur in 1977. He won the 1976 Pan American and Pacific Coast Intercollegiate events. He was All-Western Athletic Conference for three years, and twice was named second-team All-American.

In the Fall of 1977, he turned professional and headed for the TOUR's Qualifying School. He made it.

Three times he has represented Canada in World Cup competition, and in 1980 he joined with Dan Halldorson to win the team title.

Larry Nelson

EXEMPT STATUS: Winner, 1983 United States Open

FULL NAME: Larry Gene Nelson HEIGHT: 5'9" WEIGHT: 155

BIRTH DATE: Sept. 10, 1947 BIRTHPLACE: Ft. Payne, AL RESIDENCE: Warietta, GA; plays out of LaQuinta Hotel and GC,

LaQuinta, CA

FAMILY: Wife, Gayle; Drew (10/7/76); Josh (9/28/78)

COLLEGE: Kennesaw Junior College (1970)

SPECIAL INTERESTS: Fishing

TURNED PROFESSIONAL: 1971 Q SCHOOL: 1973
CAREER EARNINGS: \$1,548,033 PLAYOFF RECORD: 2-1



TOUR VICTORIES: 1979 Jackie Gleason-Inverrary Classic, Western Open. 1980 Atlanta Classic. 1981
(TOTAL: 7) Greater Greensboro Open. PGA Championship. 1983 U.S. Open. 1984 Walt Disney World Golf Classic.

 MONEY & POSITION:
 1974-\$24,022-93
 1978-\$65,686-45
 1982-\$159,134-21

 1975-\$39,810-66
 1979-\$281,022-2
 1983-\$138,368-40

 1976-\$66,482-41
 1980-\$182,715-11
 1984-\$154,689-42

 1977-\$99,876-26
 1981-\$193,342-10
 1985-\$143,993-54

BEST 1985 FINISHES: T5—Hertz Bay Hill Classic; 6—Sea Pines Heritage Classic, MONY Tournament of Champions; T7—NEC World Series of Golf; T9—Hawaiian Open.

1985 SUMMARY: Tournaments entered-21; in money-19; top ten finishes-5; stroke average-71.42.

BEST 1985 STATISTICS: 5-driving accuracy (.753)' 8-par breakers (.202).

OTHER ACHIEVEMENTS: 1979, 1981 Ryder Cup team, Player Director on PGA TOUR Policy Board, Winner 1980 Tokai (Japan) Classic; 1983 Dunlop International (Japan).

The strcnger the challenge the better Larry Nelson seems to play. He was not enjoying a banner year in 1984 but he made it a good one with an impressive performance in his final event, the Walt Disney World Classic. He won by a stroke over Hubert Green with a tournament record 22-under par 266.

The prezious year, he was off to a slow start and arrived on the scene for the United States Open at Oakmont Country Club practically unnoticed, he stayed that way through his first two rounds. His 75-73—148 left him seven strokes off the pace.

Then came another challenge; a challenge he issued to himself, and he responded brilliantly. His six-under par 65 in the third round lifted him to within one stroke of the co-leaders, Tom Watson and Seve Ballesteros.

During the rain-interrupted last round, it was a battle between Larry and his good friend Watson. Play had to be halted late in the afternoon with Nelson on the 16th tee and Watson on the 15th green.

When it resumed the next morning, Larry hit a four wood to the back level of the green on the 226-yard hole, some 62 feet from the cup. He was hoping he wouldn't three putt. Instead, he made it for a near impossible birdie two and went on to a one-stroke victory over Watson. His 10-under par 132 for the last two rounds set a U.S. Open record.

It was his second major championship, since he won the 1981 PGA title before thousands of his hometown followers at the Atlanta Athletic Club. His margin was four strokes over Fuzzy Zoeller.

Larry started on TOUR in 1974, but his first victory didn't come until six years later in the Jackie Gleason-Inverrery Classic. Later that same year, he defeated Ben Crenshaw for the Western Open title. There are not many stories on the PGA TOUR more unusual than Nelson's. Only four years

There are not many stories on the PGA TOUR more unusual than Nelson's. Only four years after he started to play golf, and after playing only one 72-hole tournament, he had his Approved Tournament Players card. "I really wasn't ready," he said later, but he got ready in a hurry, as witness his steady climb up the money rankings since then.

Larry lettered in baseball and basketball in high school and attended Southern Tech for a

Larry lettered in baseball and basketball in high school and attended Southern Tech for a year before he was drafted and spent two years in the military. After his discharge in 1968, he tried school again and also worked as an illustrator at the Lockheed plant near his home.

He went to a criving range one day in 1969, liked hitting balls so much that he went to work in pro Bert Seagraves' shop at the Pine Tree Club in Kennesaw, Ga. He turned pro six months after that. He tried the mini-tours briefly and, in 1973, finished bogey-bogey in the Florida State Open to lose by a shot. That was his lone 72-hole event before earning his TOUR card that Fall.

Bobby Nichols

EXEMPT STATUS: Winner, 1964 PGA Championship

FULL NAME: Robert Herman Nichols HEIGHT: 6'2" WEIGHT: 190

BIRTH DATE: April 14, 1936 BIRTHPLACE: Louisville, KY

RESIDENCE: Fiddlesticks CC, Ft. Myers, FL

FAMILY: Wife, Nancy Marrilla; Craig (10/12/62); Ricky (10/27/64);

Leslie (10/25/65)

COLLEGE: Texas A&M (1958, Business)

SPECIAL INTERESTS: All sports and antique cars

TURNED PROFESSIONAL: 1959 JOINED TOUR: 1960

CAREER EARNINGS: \$993,005 PLAYOFF RECORD: 2-3



TOUR VICTORIES: 1962 St. Petersburg, Houston. 1963 Seattle.1964 PGA Championship, Carling World (TOTAL: 12)

Open. 1965 Houston. 1966 Minnesota. 1968 PGA Team (with George Archer). 1970 Dow Jones 1973 Westchester Classic. 1974 Andy Williams-San Diego, Canadian Open.

MONEY & POSITION: 1960-\$ 5,701-60	1969-\$ 36,793- 51	1978-\$ 8,281-156
1961-\$15.516-36	1970-\$103,429- 13	1979-\$11,017-150
1962-\$34,312- 9	1971-\$ 74,205- 28	1980 - \$20,513 - 121
1963-\$33.605-10	1972-\$ 78,847- 28	1981-\$ 6,299-188
1964-\$74.012- 5	1973-\$ 91,145- 26	1982-\$ 7,035-184
1965-\$54,237-12	1974-\$124,747- 14	1983-\$ 4,009-210
1966-\$53,475-13	1975-\$ 49,835- 46	1984-\$ 1,675-238
1967-\$51,557-22	1976-\$ 9,820-142	1985-\$ 8,824-184
1068 \$60 046 10	1977 \$ 9 255 - 153	

BEST 1985 FINISH: T40-PGA Championship

1985 SUMMARY: Tournaments entered -13; in money-7; top ten finishes-0; stroke average -73.21.

OTHER ACHIEVEMENTS: 1962 Ben Hogan Award. 1967 Ryder Cup team.

While some of the magic may be missing from Bobby Nichols' golf bag these days, he still remains one of the most popular figures in the game.

The last few years, he has made only limited appearances on the TOUR, trying to keep a competitive edge on his game. This year, he was moving in with many of his old colleagues as he became eligible for the Senior PGA TOUR.

It has been a wonderful career for the big handsome fellow who came very close to not being able to play the game at all.

Since he started on the PGA TOUR in 1960, Bobby has won 12 times, including the 1964 PGA Championship at the Columbus (OH) Country Club. It was there that he seemingly made great shots from all corners of the golf course and holed putts from one end of the state to the other. He won by three over Jack Nicklaus and Arnold Palmer.

Several years earlier, Bobby was an outstanding football and basketball player at St. Xavier High School in Louisville, Ky. On September 3, 1952, he was critically injured when a car in which he was a passenger failed to make a curve and crashed.

He suffered a broken pelvis, back injuries, a brain concussion and internal injuries. He was paralyzed from the waist down and was unconscious for 13 days. He was hospitalized for 96 days.

His football, and basketball days were over, but he still could play golf, when he finally regained the use of his legs. While going on to win junior golf titles in Kentucky, he met Bear Bryant, then the football coach at the University of Kentucky. Bryant went on to Texas A&M, and proceeded to give Bobby a scholarship to play golf for the Aggies.

Bobby won the 1956 Southwestern Conference title, and after he was graduated, spent two years in the Army. He held the rank of Captain in the reserves.

He came out on TOUR in 1960, and two years later was honored by the Golf Writers Association of America with the Ben Hogan Award for his courageous comeback.

He had another terrifying moment at the 1975 Western Open. That was when he felt the effects of a bolt of lightning and was taken to the hospital with Lee Trevino and Jerry Heard. He has not played with the same effectiveness since.

Jack Nicklaus

EXEMPT STATUS: Winner, 1962 United States Open

FULL NAME: Jack William Nicklaus HEIGHT: 5' 11" WEIGHT: 180

BIRTH DATE: Jan. 21, 1940 BIRTHPLACE: Columbus, OH RESIDENCE: North Palm Beach, FL, and Muirfield Village, OH FAMILY: Wife, Barbara Bash; Jack II (9/23/61); Steven (4/11/63); Nancy Jean (5/5/65); Gary (1/15/69); Michael (7/24/73).

COLLEGE: Ohio State University

SPECIAL INTERESTS: Fishing, hunting, tennis and skiing TURNED PROFESSIONAL: 1961 JOINED TOUR: 1962 CAREER EARNINGS: \$4,686,280 PLAYOFF RECORD: 13-10

TOUR VICTORIES: 1962 U.S. Open, Seattle World's Fair,

Portland. 1963 Palm Springs, Masters, Tournament of Champions, PGA Championship, Sahara. 1964 Portland, Tournament of Champions, Phoenix, Whitemarsh. 1965 Portland, Masters, Memphis, Thunderbird Classic, Philadelphia. 1966 Masters, Sahara, National Team (with Arnold Palmer). 1967 U.S. Open, Sahara, Bing Crosby, Western, Westchester. 1968 Western, American Golf Classic. 1969 Sahara, Kaiser, San Diego. 1970 Byron Nelson, Four-Ball (with Arnold Palmer). 1971
PGA Championship, Tournament of Champions, Byron Nelson, National Team (with Arnold Palmer),
Disney World. 1972 Bing Crosby, Doral-Eastern, Masters, U.S. Open, Westchester, Match Play, Disney.
1973 Bing Crosby, New Orleans, Tournament of Champions, Atlanta, PGA Championship, Ohio Kings Island, Walt Disney, 1974 Hawaii, Tournament Players Championship, 1975 Doral-Eastern Open, Heritage Classic, Masters, PGA Championship, World Open, 1976 Tournament Players Championship, World Series of Golf, 1977 Gleason Inverrary, Tournament of Champions, Memorial, 1978 Gleason Inverrary, Tournament Players Championship, IVB-Philadelphia Classic, 1980 U.S. Open, PGA Championship, IVB-Philadelphia Classic, 1980 U.S. Open, ship. 1982 Colonial National Invitation. 1984 Memorial.

MONEY & POSITION:	_ MANAGE 175 THE WAY FOR THE	1970-\$142,149-4	1978-\$256,672- 4
	1963-\$100,040-2	1971 - \$244,490 - 1	1979-\$ 59,434-71
	1964-\$113,285-1	1972-\$320,542-1	1980-\$172,386-13
	1965-\$140,752-1	1973-\$308,362-1	1981-\$178,213-16
	1966-\$111,419-2	1974-\$238,178-2	1982-\$232,645-12
	1967-\$188,998-1	1975-\$298,149-1	1983-\$256,158-10
	1968-\$155,286-2	1976-\$266,438-1	1984-\$272,595-15
	1969-\$140,167-3	1977-\$284,509-2	1985-\$165.456-43

BEST 1985 FINISHES: 2-Greater Milwaukee Open;T2-Canadian Open; T3-Doral-Eastern Open; T6-Masters Tournament

1985 SUMMARY: Tournaments entered -15; in money -14; top ten finishes -4; stroke average -71.81.

BEST 1985 STATISTIC: 2-greens in regulation (.716)

OTHER ACHIEVEMENTS: PGA Player of the Year five times (1967, 1972, 1973, 1975 and 1976). U.S. Amateur champion in 1959 and 1961. NCAA champion in 1961. Winner of British Open in 1966; 1970 and 1978. Six-time winner Australian Open (1964, 1968, 1971, 1975, 1976 and 1978). Member of six winning World Cup teams (1963, 1964, 1966, 1967, 1971 and 1973). Winner of World Series of Golf (old format) four times (1962, 1963, 1967 and 1970). Member of six Ryder Cup teams (1969 through 1977, plus 1981). 1983 Ryder Cup team captain. Has total of 18 international titles. Member World Golf Hall of Fame. Winner, 1982 Card Walker Award for outstanding contributions to junior golf. Winner 1983 Chrysler Team Invitational (with Johnny Miller).

As long as the game of golf is played, there never will be another Jack William Nicklaus. He represents all that is great in the game and in the world of sports.

He has won five Masters Tournaments and five PGA Championsips, four U.S. Opens, three Tournament Players Championships and British Opens and two U.S. Amateur Championships. On the PGA TOUR, since starting in January of 1962, he has won 70 times, but he also has had an astonishing 58 second-place finishes and two of them came last year. He also has been

third 36 times.

He readily admits one of his greatest satisfactions came in the Fall of 1983 when he captained the United States Ryder Cup team to a thrilling one-point victory over the European team. Jack William Nicklaus-he truly is the one-and-only.

Greg Norman

EXEMPT STATUS: 1984 tournament winner.

FULL NAME: Gregory John Norman HEIGHT: 6' 1" WEIGHT: 185

BIRTHPLACE: Queensland, BIRTH DATE: February 10, 1955

Australia

RESIDENCE: Bay Hill, FL; plays out of Windstar, Naples Bay, FL.

FAMILY: Wife, Laura: Morgan-Leigh (10/5/82)

SPECIAL INTERESTS: Fishing, hunting, snooker.

TURNED PROFESSIONAL: 1976 JOINED TOUR: 1983 CAREER EARNINGS: \$547,099 PLAYOFF RECORD: 0-3

TOUR VICTORIES: 1984 Kemper Open, Canadian Open.

(TOTAL: 2)

MONEY & POSITION: 1983-\$71,411-74

1984-\$310,230-9

1985-\$165,458-42

BEST 1985 FINISHES: T2-Canadian Open, Bank of Boston Classic; 6-Panasonic-Las Vegas Invitational, Kemper Open; T7-Bing Crosby Pro-Am, NEC World Series of Golf.

1985 SUMMARY: Tournaments entered -16; in money -12; top ten finishes -6; stroke average -71.25.

BEST 1985 STATISTIC: 3-driving distance (276.6)

OTHER ACHIEVEMENTS: Winner of 33 tournaments around the world, such as 1979 and 1983 Hong Kong Open, 1980 French Open, 1980 Australlian Open, 1980 Scandinavian Open, 1980 and 1983 Suntory World Match Play, 1981, 1983 and 1984 Australlian Masters, 1981 and 1982 Dunlop Masters,1983 Kapalua International, 1983 Queensland Open, 1983 New South Wales Open, 1983 Cannes (France) Invitational (Won seven events in 1983); 1984 Victoria Open in Australia. Member, 1985 Australian Nissan Cup team.

Greg Norman has always established high standards for himself and throughout his golfing career, he usually has met and surpassed his goals. Last year, it was a little different. He had a good year by the standards of many players, but not by his. Twice he tied for second place—in the Canadian Open and Bank of Boston Classic—but he didn't win in the U.S.

His first full season on the TOUR was in 1984 and he said he set "very high goals" but didn't care to reveal what they were. "But, believe me," he said, "they are high."

Whatever the goals happened to be, Greg reached the highest plateau during an unbelievable six-week stretch in early summer. After a so-so start for the year with only one top ten finish in nine at-

tempts, he went on a rampage.

He won the Kemper Open in a breeze. He led by seven strokes after three rounds and finally won by an easy five. He skipped the next tournament, but went into the U.S. Open with his clubs smoking. He saved three great pars on the last three holes, the final one with a putt of 40 feet to tie Fuzzy Zoeller. Unfortunately for Greg, he was drained the next day and Fuzzy won the playoff, 67 to 75.

After a tie for 10th place in Atlanta, he won the Canadian Open the following week in a tense duel with Jack Nicklaus, and then in the Western Open, he lost another playoff, this one to Tom Watson. The handsome Australian never played the game until he was 16, and then one day, he caddied

for his mother, a three handicapper. When she finished the round, he borrowed her clubs and played a few holes on his own.

In two years, this son of a mining engineer went from a 27 handicapper to scratch. His secret to success came from two books his mother gave him, both written by Jack Nicklaus-"Golf My Way," and "55 Ways to Play Golf."

Greg will tell you, "I didn't try to copy Jack, just pick up the basics."

Today, Greg is known for his prodigious drives, but that was part of his early training, as he was told to hit it as hard as he coud, and then work on straightening it out.

The victories started to come early and by 1982—just three years after he joined the European tour full time, he was the leading money winner.

His first appearance in the United States was in the 1977 Memorial Tournament.

In the 1981 Masters Tournament, he finished fourth, but he gained considerable attention with his "shark-hunting" stories, and thus became known as the "Great White Shark." He says he actually never went hunting for sharks, only shot at a few when "I became irritated because they were eating my fish. And, I only did that a few times."

Nevertheless, the nickname Shark has caught on, and he even has puppet shark headcovers for

In 1983, Greg entered nine PGA TOUR events and made the cut in all nine, collecting \$71,411. He easily surpassed the minimum money guideline for membership. In his first 1983 start, he tied with Mike Nicolette in the Bay Hill Classic, coming from six strokes behind the last day, but lost the playoff on the first extra hole.

Tim Norris

EXEMPT STATUS: 91st on 1985 money list

FULL NAME: Timothy Garrett Norris HEIGHT: 5' 10" WEIGHT: 185

BIRTH DATE: October 20, 1957 BIRTHPLACE: Fresno, CA

RESIDENCE: EI Paso, TX FAMILY: Wife, Shelley COLLEGE: Fresno State

TURNED PROFESSIONAL: 1980 Q SCHOOL: Fall, 1980

CAREER EARNINGS: \$295,302

TOUR VICTORIES: 1982 Sammy Davis, Jr.-Greater Hartford

(TOTAL: 1) Oper

MONEY & POSITION: 1981-\$ 32,424-106 1982-\$ 65,643- 66 1983-\$ 53,811- 95 1984-\$ 61,189- 94 1985-\$ 82,235- 91

BEST 1985 FINISH: T3 - Sea Pines Heritage Classic.;

1985 SUMMARY: Tournaments entered - 31; in money - 17; top ten finishes - 1; stroke average - 71.93

OTHER ACHIEVEMENTS: Winner 1979 Sun Bowl College All-Star tournament. 1980 Dixie Amateur. 1980 California State Open (first start as professional). Named Fresno State Athlete of Year in 1980. All-American choice, 1979, 1980.

Only one other player in the history of the PGA TOUR has shot a lower 72-hole score than Tim Norris. Mike Souchak won the 1955 Texas Open in San Antonio with a 27-under par 257.

When Norris blitzed the Wethersfield Country Club course in the 1982 Sammy Davis, Jr.-Greater Hartford Open, he shot a 25-under par 259. Only Byron Nelson, in the 1945 Seattle Open, and Chandler Harper, in the 1954 Texas Open, have ever shot as low as 259. Tim was on the verge of matching Souchak's mark until he bogeyed two of the final four.

He really could not explain his superlative play except to say he had very positive thoughts all week. Although his record did not show it, he said, "I had been playing well for several weeks, but everything just jelled at Hartford."

Prior to his victory, Tim went to a little longer shaft in his irons. "That enabled me to hit the ball a little further, higher and softer into the greens. I figured if I could shorten each hole by 10 yards, that has to help me."

After a fine amateur record, Tim was able to earn his TOUR card in the Fall of 1980 and went on to have a decent rookie year, winning \$32,424. Late in the fall, he suffered a sprained right hand. He tried to qualify for the first tournament, the Joe Garagiola-Tucson Open, but the pain was too intense. He did not return to the TOUR until the Tallahassee Open in late April where he tied for 45th. He didn't make another cut until the Greater Milwaukee Open in early July. Unfortunately, the hand still gave him problems through the end of the year.

He underwent a hand operation in the Fall of 1982 and didn't return to the TOUR in 1983 until the Tournament Players Championship.

Last year was the most financially-rewarding one of his career and he believes he knows why. "I started to change just about everything in my swing in August of 1984 and since then it's been a matter of doing those things right all the time."

He has been working with teaching pro Chuck Cook of Austin TX, and Dr. Dick Coop, an educational psychologist at the University of North Carolina.

He started in the game at age six in Fresno, CA. He had a few tennis lessons and didn't care for that game, and then moved on to golf, encouraged by his stepfather.

"I took a liking to it right away," he said. As he grew older, he would watch golf on television. He didn't make his high school team until his senior year. He went on to Fresno State, and played well there. He was selected as an All-American twice. In his first start as a professional, he won the 1980 California State Open by five strokes.

Andy North

EXEMPT STATUS: Winner, 1978 United States Open.

FULL NAME: Andrew Stewart North HEIGHT: 6' 4" WEIGHT: 200

BIRTH DATE: March 9, 1950 BIRTHPLACE: Thorp, WI

RESIDENCE: Madison. WI


FAMILY: Wife, Susan; Nichole (11/30/74); Andrea (8/22/78)

COLLEGE: University of Florida (1972)

SPECIAL INTERESTS: All sports and coaching football.

TURNED PROFESSIONAL: 1972 Q SCHOOL: Fall, 1972

CAREER EARNINGS: \$1,096,778



TOUR VICTORIES: 1977 American Express-Westchester Classic. 1978 U.S. Open. 1985 U.S. Open.

	1973-\$ 48,672-64 1974-\$ 58,409-64 1975-\$ 44,729-53 1976-\$ 71,267-37 1977-\$116,794-18	1978 - \$150,398 - 14 1979 - \$ 73,873 - 54 1980 - \$ 55,212 - 69 1981 - \$111,401 - 30 1982 - \$ 82,698 - 49	1983-\$ 52,416- 98 1984-\$ 22,131-149 1985-\$212,268- 24
--	---	---	--

BEST 1985 FINISHES: 1-U.S. Open; T4-Western Open; T6-Hawaiian Open; T7-NEC World Series of Golf; T8-Hertz-Bay Hill Classic.

1985 SUMMARY: Tournaments entered - 24; in money - 16; top ten finishes - 5; stroke average - 71.83.

BEST 1985 STATISTIC: 6-sand saves (.589)

OTHER ACHIEVEMENTS: Winner 1969 Wisconsin State Amateur and 1971 Western Amateur. 1970, 1971 and 1972 collegiate All-American. 1978 World Cup team. 1985 Ryder Cup team.

Andy North has enjoyed some wonderful days on the PGA TOUR and he always thought there never would be another week like the one he enjoyed in 1978 when he won the United States Open Championship at Cherry Hills in Denver.

But, there was another. It came last summer at Oakland Hills in Birmingham, MI, when he won the Open Championship again, this time in a tense duel with several players who had opportunities to win. At the end, it was Andy at one-under par 279 and one stroke better than Tze-Chung Chen of Taiwan, Dave Barr of Canada and Denis Watson of South Africa.

At Cherry Hills, he led by two strokes after 36 holes and by one after the third round, but midway through the second nine on the final day, he appeared to be coasting home. He led by four strokes with five holes to play.

There were some anxious moments before he was through, though. When he hit his tee shot on the 18th hole, he needed a bogey to win—and that's what he scored. After being bunkered in three, he blasted to four feet. It wasn't an easy putt, but he made it to gain the victory.

It was a struggle for Andy in 1983 and 1984, due mainly to a painful right elbow. It was thought to be tendonitis, but closer examination revealed a bone spur. He underwent an operation and had it removed in the Fall of 1983. As it turned out, it was "about the size of a piece of gravel."

It takes time to get the proper swing place back, but towards the end of 1984, there were good signs. "I was encouraged," he said, "because I started to play decent again. I accomplished a lot."

An unusual ailment helped lead North to golf when he was in the seventh grade in Madison, WI. A bone in his knee had stopped growing and was disintegrating. While on crutches for 18 months he was told to give up his pursuit of basketball and football but that he could play golf—if he rode in a cart.

Since Andy's father was a low-handicap golfer, the game was no stranger to the family and he progressed quickly. He also returned to basketball and was chosen all-state as a high school senior, but by then golf was his dominant sport.

North won the Wisconsin high school championship in 1966 and 1967, the State Amateur in 1969 and placed second in the Wisconsin Open in 1968 and 1969. After entering the University of Florida he was chosen All-American for three years and won the 1971 Western Amateur.

Mac O'Grady

EXEMPT STATUS: 20th on 1985 money list **FULL NAME:** Phillip McClelland O'Grady

HEIGHT: 6' WEIGHT: 165

BIRTH DATE: April 26, 1951 BIRTHPLACE: Minneapolis, MN

RESIDENCE: Palm Springs, CA FAMILY: Wife, Fumiko Aoyagi COLLEGE: Santa Monica College

SPECIAL INTERESTS: Modern times, sciences, history.

TURNED PROFESSIONAL: 1972 Q SCHOOL: Fall, 1982

CAREER EARNINGS: \$315,330

BEST-EVER FINISHES: 3-1985 Panasonic-Las Vegas Invitational, Buick Open. T3-1983 Sea Pines

Heritage Classic, 1985 Byron Nelson Classic.

MONEY & POSITION: 1983-\$50,379-101 1984-\$41,143-120 1985-\$223,808-20

BEST 1985 FINISHES: 3-Panasonic-Las Vegas Invitational, Buick Open; T3-Byron Nelson Classic; T4-Georgia-Pacific Atlanta Classic; 4-Seiko-Tucson Match Play; T9-B.C. Open.

1985 SUMMARY: Tournaments entered - 27; in money - 15; top ten finishes - 6; stroke average - 71.35.

Mac O'Grady believes he set a PGA TOUR record even before he became a member of the TOUR. "I went through the Qualifying School 17 times before I made it," he said. "The first time was in October of 1971."

After he finally succeeded in the Fall of 1982, he has made the most of his opportunities. Last year, he broke through and established himself as a truly fine player. He finished third three times; one of them being at the Panasonic-Las Vegas Invitational and it was worth \$64,000. That one week, he won more than he had in either of his first two years.

A high note was hit during the Byron Nelson Classic when he set a course record of eightunder par 64 the first day at Las Colinas. He finished tied for third place.

He once said, "I've played so many places around the world during the last 10 years or so, being on the PGA TOUR is like celebrating Christmas every day."

He added, "A friend told me, 'You've had your nose up against the candy store window for years—and now you're inside."

The Mac O'Grady story is an intriguing one. Actually, his real name is Phil McGleno, but in 1978, for a variety of reasons, he changed it to Phillip McClelland O'Grady. McClelland is for Bob McClelland, a fellow who has been like a father to him for years; and O'Grady was his mother's maiden name.

Mac was one of seven children and they lived in Minneapolis, MN, until moving to Los Angeles in 1960. He started to caddy when he was 12, both at Riviera and Bel-Air Country Clubs. Later, several of the men for whom he caddied, would serve as his sponsors.

As a youth, he was filled with frustrations, and in an attempt to wash them away, he did everything from ride a bike for great distances, practice yoga and even worked hard on being able to play the game right-and-left handed. Of course, he plays right-handed now, but still putts left-handed.

He said he loves marathoning, and misses those long, peaceful runs on the beach of Malibu.

His first strong effort on TOUR was in the 1983 Sea Pines Heritage Classic. A second-round 65 gave him a seven-under par 133 and a one-stroke lead over Bob Eastwood. A 73 the next day dropped him into a tie for third, two strokes behind front-running Fuzzy Zoeller.

He was in a position to make a strong move the last afternoon, but four bogeys on the second nine left him four behind Zoeller and in a tie for third place. Nevertheless, he was delighted.

David Ogrin

EXEMPT STATUS: 95th on 1985 money list

FULL NAME: David Allen Ogrin HEIGHT: 6' WEIGHT: 200

BIRTH DATE: December 31, 1957 BIRTHPLACE: Waukegan, IL RESIDENCE: Waukegan, IL; plays out of Cog Hill GC, Lemont, IL

COLLEGE: Texas A&M (1980, BS in Economics).


SPECIAL INTERESTS: Christianity and following Chicago Cubs.

TURNED PROFESSIONAL: 1980 Q SCHOOL: Fall, 1982

CAREER EARNINGS: \$157.758 PLAYOFF RECORD: 0-1

BEST-EVER FINISH: 2—1985 St. Jude Classic (lost playoff to

Hal Sutton).



MONEY & POSITION: 1983-\$36,003-121

1984-\$45,461-113

1985-\$76,294-95

BEST 1985 FINISH: 2-St. Jude Memphis Classic.

1985 SUMMARY: Tournaments entered - 31; in money - 15; top ten finishes - 1; stroke average - 72.71.

BEST 1985 STATISTIC: 26-sand saves (.528)

OTHER ACHIEVEMENTS: Winner 1975 Illinois State High School championship; 1979 Harvey Penick Invitational; 1980 Illinos State Open.

David Ogrin came close to getting his first victory on the TOUR at the St. Jude Memphis Classic last year but Hal Sutton had other ideas.

"I felt I finally played to my potential," David said. "I played an entire tournament my way and found out it was good enough. Except for Hal's great putt, I might have been the winner."

Sutton came on strong the last afternoon with a seven-under par 65 at the Colonial Country Club to tie Ogrin at nine-under par 279. On the first extra hole, Sutton rolled in a long birdie putt from the back fringe to win it.

"I've been working hard on my swing," David said, "and Hank Haney has helped me."

If you ask David when he was introduced to the game, he'll smile and tell you, "Legend has it I was born with a club in my hands. When I was two-years old, my dad had one of his clubs break, so he sawed off the shaft, put a grip on it and I started to swing away.

"By the time I was five, I was breaking 60. I still have some scorecards from when I was five; and I was in my first competition at seven."

There was a time when David was considering baseball as a career. "I had dreams of being a switch-hitting catcher," he says with a laugh, "but my love of golf was too much."

In 1975, his Waukegan East high school team won the Illinois State Interscholastic title. Then he went to Texas A&M on a scholarship. "Bob Ellis is the coach at A&M and he originally was from Illinois. He kept in touch and wanted me to go there, so I did."

He won three collegiate events, including the 1979 Harvey Penick Invitational in Austin. Hal Sutton was the runner-up.

"I wanted to go as far as I could in the game," he said, "and I made it through the TOUR's Qualifying School on my fourth attempt." That was in the Fall of 1982 at the Tournament Players Club.

"It isn't often one dreams a dream" he said, "and then when he reaches the dream, realizes it is even better than the dream. The TOUR is all I dreamed it would be, and more,"

Summing up his first year, he commented, "For years, I had to watch the great players from afar. I tried to emulate them. Now, I have the chance to actually ask them things and watch them up close. I don't want unsolicited suggestions, but I appreciate being able to ask them."

He said the highlight of 1983 was the United States Open. After shooting 75 and 69, he was only three strokes off the lead. He finished tied for 13th, his highest of the year.

Mark O'Meara

EXEMPT STATUS: 1985 tournament winner

FULL NAME: Mark Francis O'Meara

HEIGHT: 6' WEIGHT: 175

BIRTH DATE: January 13, 1957 BIRTHPLACE: Goldsboro, NC

RESIDENCE: Escondido, CA.

FAMILY: Wife, Alicia

COLLEGE: Long Beach State (1980 BS in Marketing)
SPECIAL INTERESTS: Racquetball, hunting, fishing

TURNED PROFESSIONAL: 1980 Q SCHOOL: Fall, 1980 CAREER EARNINGS: \$983,841 PLAYOFF RECORD: 0-2



TOUR VICTORIES: 1984 Greater Milwaukee Open. 1985 Bing Crosby Pro-Am, Hawaiian Open. (TOTAL: 3)

MONEY & POSITION: 1981 - \$76,063 - 55 1983 - \$69,354 - 76 1985 - \$340,840 - 10

BEST 1985 FINISHES: 1-Bing Crosby National Pro-Am, Hawaiian Open; T3-Texas Open; T4-MONY

Tournament of Champions, Colonial National Invitation; T10-Memorial Tournament.

1985 SUMMARY: Tournaments entered-25; in money-19; top ten finishes-6; stroke average-70.97.

BEST 1985 STATISTICS: 12-scoring (70.97); 16-driving distance (268.8).

OTHER ACHIEVEMENTS: Winner 1979 United States Amateur, California State Amateur, Mexican Amateur. All-American at Long Beach State. 1981 Rookie-of-the Year. Member 1984 USA Team vs. Japan. 1985 Ryder Cup and Nissan Cup teams.

As long as Mark O'Meara plays the game, he probably will never experience another year such as 1984. He won his first TOUR tournament, the Greater Milwaukee Open, but victories—such as the back-to-back triumphs in the 1985 Bing Crosby National Pro-Am and the Hawaiian Open—are expected of this talented young man.

What made 1984 so unusual was the rest of the story. He finished second five times, third three times and had a total of 15 top ten finishes—high on the TOUR. He earned \$465,873 and finished second to Tom Watson in the race for the Arnold Palmer Award as the year's leading money winner. He only trailed Watson by \$10,387.

Every time he was asked to explain his sudden rise to the top, he always pointed the finger at Hank Haney, the man from Houston who turned his game around.

"I've always played on natural instincts," Mark has said, "but I knew I needed something better. Hank has me swinging more on a plane. I was always too upright and that led to inconsistency. Now, I understand the swing much better."

Although he played well through the latter half of last year, his performances generally were not up to his own expectations. "After I won the two tournaments early, maybe I needed to set higher goals."

He did earn berths on two distinguished U.S. teams, the Ryder Cup and the Nissan Cup. Prior to 1984, he twice had lost tournaments in playoffs. The first was in his rookie season of 1981 when he bowed to Dave Eichelberger in the Tallahassee Open; and then in 1983 to Bob Gilder in the Phoenix Open.

He started to play the game at age 13 after his family moved to Mission Viejo, CA. A golf course was next to their home and, at the time, Mark didn't know many of the kids in the neighborhood. So, he would slip onto the course and play.

He wanted to make the golf team as a freshman at Mission Viejo High School, and he did. His junior year, the team won the state championship.

He wanted to play well enough to earn a college scholarship, and he did that, too, going to Long Beach State University. His next goal was to be classified as an All-American, and he made the third team as a freshman and second team as a senior.

He broke onto the national scene in a big way in 1979, winning the United States Amateur at Canterbury in Cleveland, defeating John Cook in the finals. He won the California State Amateur, defeating Lennie Clements in the final and also won the Mexican Amateur, defeating Gary Hallberg the last day.

He prefers to play with a draw off the tee, and with a slight fade with the irons.

Arnold Palmer

EXEMPT STATUS: Winner 1960 United States Open

FULL NAME: Arnold Daniel Palmer WEIGHT: 178 HEIGHT: 5' 101/2"

BIRTH DATE: September 10, 1929 BIRTHPLACE: Latrobe, PA

RESIDENCE: Latrobe, PA; Plays out of Laurel Valley GC,

Ligonier, PA

FAMILY: Wife, Winifred Walzer; Margaret (2/26/56); Amy (8/4/58);

three grandchildren.

COLLEGE: Wake Forest University

SPECIAL INTERESTS: Flying, business, club-making. TURNED PROFESSIONAL: 1954 JOINED TOUR: 1955 CAREER EARNINGS: \$1,891,020 PLAYOFF RECORD: 14-10.

TOUR VICTORIES: 1955 Canadian. 1956 Insurance City, Eastern. 1957 Houston, Azalea, Rubber City, San Diego. 1958 St. Petersburg, Masters, Pepsi Golf, 1959 Thunderbird (Calif.) Invitation, Oklahoma City, West Palm Beach. 1960 Insurance City, Masters, Palm Springs Classic, Baton Rouge, Pensacola, U.S. Open, Mobile Sertoma, Texas Open. 1961 San Diego, Texas, Baton Rouge, Phoenix, Western. 1962 Masters, Palm Springs Classic, Texas, Phoenix, Tournament of Champions, Colonial National, American Golf Classic.

1963 Thunderbird, Pensacola, Phoenix, Western, Los Angeles, Cleveland, Philadelphia. 1964 Oklahoma City, Masters. 1965 Tournament of Champions. 1966 Los Angeles, Tournament of Champions, Houston Champions International, PGA Team (with Jack

Nicklaus). 1967 Los Angeles, Tucson, American Golf Classic, Thunderbird Classic. 1968 Hope Desert Classic, Kemper. 1969 Heritage, Danny Thomas—Diplomat. 1970 Four-Ball (with Jack Nicklaus). 1971 Hope Desert Classic, Citrus, Westchester, National Team (with Jack Nicklaus). 1973 Bob Hope Desert Classic.

1966-\$110,467- 3 MONEY & POSITION: 1955-\$ 7,958-32 1956-\$ 16,145-19 1967-\$184,065- 2 1978-\$27,073- 94 1979-\$ 9,276-159 1957-\$ 27,803- 5 1968-\$114,602- 7 1980-\$16,589-133 1958-\$ 42,608- 1 1969-\$105,128- 9 1959-\$ 32,462- 5 1970-\$128,853- 5 1981-\$ 4.164-197 1982-\$ 6,621-198 1960-\$ 75,263- 1 1971-\$209,603- 3 1972-\$ 84,181- 25 1983-\$16,904-159 1961-\$ 61,091- 2 1973-\$ 89,457- 27 1984-\$ 2.452-217 1985-\$ 3.327-214 1962-\$ 81,448- 1

1963-\$128,230- 1 1974-\$ 36,293- 72 1975-\$ 59,017- 36 1976-\$ 17,017-115 1964-\$113.203- 2 1965-\$ 57,770-10

SENIOR PGA TOUR SUMMARY

SENIOR PGA TOUR VICTORIES: (9) 1980 PGA Seniors. 1981 U.S. Senior Open. 1982 Marlboro Classic, Denver Post Champions of Golf. 1983 Boca Grove Senior Classic. 1984 PGA Seniors, Senior Tournament Players Championship,

Quadel Senior Classic. 1985 Senior Tournament Players

Championship.

1985 SUMMARY: Tournaments entered - 15; top ten finishes - 9; stroke average - 71.40.

1985 EARNINGS: \$137,024

CAREER EARNINGS (Regular/Senior TOURS combined): \$2,471,018.

OTHER ACHIEVEMENTS: 1954 U. S. Amateur champion. Winner of 19 foreign titles, including 1961 and

1962 British Open, 1966 Australian Open, 1975 Spanish Open, and 1975 British PGA, 1961, 1963, 1965, 1967, 1971, and 1973 Ryder Cup team. 1960, 1962, 1963, 1964, 1965, 1966, and 1967 World Cup team.

Arnold Palmer has been honored by many people from many nations during his distinguished career as an athlete and businessman, but one of his most cherished moments came late in 1980 when it was announced by Commissioner Deane R. Bernan that, starting in 1981, the leading money winner on the PGA TOUR would receive the Arnold Palmer Award.

Tom Kite was the first recipient.

Since Arnold was the TOUR's leading money winner for so many years, the first player to reach the \$1 million mark in winnings, and, generally, done so much to popularize the game, Commissioner Beman said it would be appropriate to give the 1980 inaugural award to Arnold himself. Palmer won the U.S. Amateur championship in 1954 and joined the TOUR the next year.

Jerry Pate

EXEMPT STATUS: Winner, 1982 Tournament Players Championship.

FULL NAME: Jerome Kendrick Pate

HEIGHT: 6' WEIGHT: 170

BIRTH DATE: Sept. 16, 1953 BIRTHPLACE: Macon, GA

RESIDENCE: Pensacola FL; Palm Beach Polo Club

FAMILY: Wife, Soozi; Jennifer (10/5/78); Wesley Nelson (9/5/80);

James Kendrick (10/12/83).

COLLEGE: University of Alabama

SPECIAL INTERESTS: Water skiing, hunting, fishing, golf

course architecture.

TURNED PROFESSIONAL: 1975 Q SCHOOL: Fall, 1975 CAREER EARNINGS: \$1,483,383 PLAYOFF RECORD: 1-2

TOUR VICTORIES: 1976 U.S. Open, Canadian Open. 1977 Phoenix Open, Southern Open. 1978 Southern (TOTAL: 8) Open. 1981 Danny Thomas-Memphis Classic, Pensacola Open. 1982 Tournament

Players Championship.

 1977-\$
 98,152-27
 1981-\$280,627-6
 6

 1978-\$172,999-10
 1982-\$280,141-9
 9

 1979-\$193,707-11
 1983-\$28,890-136

BEST 1985 FINISHES: T46-Phoenix Open

1985 SUMMARY: Tournaments entered-19; in money-7; top ten finishes-0; stroke average-73.88.

OTHER ACHIEVEMENTS: 1974 U.S. Amateur champion, Winner 1974 Florida Amateur, 1974 World

Amateur Cup team, 1975 Walker Cup team, and 1981 Ryder Cup team. Winner 1976 Pacific Masters. 1977 Mixed Team Championship, with Hollis Stacy, 1980 Medalist, U.S.-Japan Team Matches. 1982 PGA TOUR team vs. Japan.

Jerry Pate has a flair for the dramatic and it never was more evident than during the closing stages of the 1982 Tournament Players Championship, which was being held for the first time on the demanding Tournament Players Club at Sawgrass course.

He was battling Brad Bryant, Bruce Lietzke and Scott Simpson for the lead and the coveted victory. Just when it appeared a playoff was imminent, Pate birdied the treacherous little 17th hole with a 15-foot putt; and then birdied the 440-yard 18th by lofting a five iron brilliantly to within two feet for another birdie. On one of the more difficult courses on TOUR, he played the final seven holes in four-under par.

Then, as he stood on the final green at the awards ceremony, he coaxed TOUR Commissioner Deane R. Beman and course architect Pete Dye to the edge of the bulkhead and pushed them both in the lake. Finally, he dove in himself.

It was his second such act of showmanship. He did it the first time after winning the 1981 Danny Thomas-Memphis Classic, diving into the large lake to the left of the 18th green.

A severe neck muscle injury in mid-1982 threatened to end his once brilliant career. He underwent many tests but it wasn't until the Spring of 1985 that Dr. Jim Andrews of Columbus, GA, discovered a torn cartilage in his left shoulder. It would get caught between the joints and cause considerable pain, but Dr. Andrews explained that cartilages don't show on most tests.

An operation was performed on June 17 to remove "about one-half of the cartilage. His return to the TOUR was at the Southern Open in early October.

Pate literally burst into world-wide attention as a PGA TOUR rookie in 1976. His last swing in the U.S. Open, a five-iron from the rough at Atlanta Athletic Club, left him a two-foot birdie putt for a two-shot victory, and his closing 63 in the Canadian Open was good for a four-stroke victory over Jack Nicklaus. His total of \$153,102 in official earnings was the most ever won by a rookie until Hal Sutton bettered it in 1982.

Conrac Rehling, who developed Bob Murphy while coaching at the University of Florida in the early 1960s, found another champion-to-be about a decade later while coaching at a small college near Pensacola. Pate was still in high school when he came under Rehling's wing. When Rehling moved to the University of Alabama, Pate followed. In 1974, like Murphy nine years earlier, Pate won the U.S. and Florida Amateur titles.

Steve Pate

EXEMPT STATUS: 86th on 1985 money list

FULL NAME: Stephen Robert Pate HEIGHT: 6' WEIGHT: 165

BIRTH DATE: May 26, 1961 BIRTHPLACE: Ventura, CA

RESIDENCE: Lost Angeles, CA

FAMILY: Wife, Sheri

COLLEGE: UCLA (1984, psychology)
SPECIAL INTERESTS: Snow skiing

TURNED PROFESSIONAL: 1983 Q SCHOOL: Fall, 1984

CAREER EARNINGS: 89.358

BEST-EVER FINISH: 2-1985 Georgia-Pacific Atlanta Classic

(lost playoff to Wayne Levi).

MONEY & POSITION: 1985-\$89,358-86

BEST 1985 FINISHES: 2-Georgia-Pacific Atlanta Classic (lost playoff); T9-Western Open; T10-Bank of

Boston Classic.

1985 SUMMARY: Tournaments entered - 27; in money - 12; top ten finishes - 3; stroke average - 72.25

BEST 1985 STATISTIC: 54-eagles (5)

OTHER ACHIEVEMENTS: Winner, 1979 California Interscholastic Federation. 1983 PAC-10 championship; and four collegiate events. Named 1983 All-American.

Just when it appeared as if Steve Pate might win his first tournament on the PGA TOUR. Wayne Levi came along and changed the script. It was in the Georgia-Pacific Atlanta Classic last year, and Levi claimed the victory with a birdie on the second extra hole of their playoff.

As they were heading down the home stretch, the young man from UCLA birdied the 15th hole to move in front. Levi tied him with a birdie at the 17th hole and they both birdied the par 5 18th hole at the Atlanta Country Club. Levi made a 15-footer and Steve dropped a 12-footer on top of it.

After they parred the first extra hole, Levi claimed the victory on the second. Steve was short of the green in two and chipped six-feet beyond the hole. Levi had a 12-footer and he made it.

"Yes, I'm a little disappointed," Steve said, "but Wayne had to birdie three of the last four holes we played to beat me. I was having fun and it was a blast being on television."

His effort was worth \$54,000 and it came at the perfect time for him. Steve finished seventh in the Qualifying School in the Fall of 1984 and had high expectations when the year started. However, prior to Atlanta, he had entered 13 tournaments and missed the cut in seven. His best finish was a tie for 53rd place in the Doral-Eastern Open.

"I was discouraged," he said. "I thought I could play, yet I had won only about \$5,000 up to that point. I kept trying to do the same thing and, for some reason, everything came together in Atlanta. It took all the pressure off of me because I knew I would be back the next year."

He had two more top 10 finishes before the year ran its course – tie for ninth at the Western Open and a tie for 10th at the Bank of Boston Classic.

Steve started to play golf at the age of nine, mainly because his parents played and they encouraged him. In his first competition, at age 11, he recalls shooting a 107. He progressed well enough to make his high school team in Santa Barbara as a freshman. In his senior year, he won the California Interscholastic Federation title.

He moved on to UCLA and it was a good decision. He came under the wing of noted teacher and professional Eddie Merrins, the head pro at Bel-Air Country Club who also coaches the Bruins. He still works with Eddie.

Jim Petralia of the Annandale Country Club in Pasadena also has been a big help. "He was in Santa Barbara for awhile and I started to work for him when I was 16," Steve said.

He's always believed putting to be one of the strongest parts of his game. Grinning, he said, "Early in the year, I reached the point where I couldn't make it from a foot but starting at Atlanta, I went for about three months when I didn't think I could miss."

He can work the ball both ways but prefers right to left.

Oh, yes, he does get asked frequently if he is related to Jerry Pate. The answer is no.

Corey Pavin

EXEMPT STATUS: 1985 tournament winner

FULL NAME: Corey Pavin

HEIGHT: 5' 9" WEIGHT: 140

BIRTH DATE: November 16, 1959 BIRTHPLACE: Oxnard, CA

RESIDENCE: Los Angeles, CA FAMILY: Wife, Shannon Elizabeth

COLLEGE: UCLA

SPECIAL INTERESTS: Snow skiing, reading.

TURNED PROFESSIONAL: 1981 Q SCHOOL: Fall 1983

CAREER EARNINGS: \$628,043

TOUR VICTORIES: 1984 Houston Coca-Cola Open 1985 Col-

onial National Invitation. (TOTAL: 2)

MONEY & POSITION: 1984-\$260,536-18 1985 - \$367.506 - 6

BEST 1985 FINISHES: 1—Colonial National Invitation;T2—Kemper Open; 3—Los Angeles Open;4—Greater Greensboro Open;T4—Phoenix Open, Memorial Tournament, Western Open; T6—PGA Championship; T8—Hertz-Bay Hill Classic;T9—U.S. Open, Canadian Open; T10—Bing Crosby Pro-Am, Southern Open.

1985 SUMMARY: Tournaments entered - 27; in money - 23; top ten finishes - 13; stroke average - 70.49.

BEST 1985 STATISTICS: 2-eagles (12); 4-scoring average (70.49); 7-greens in regulation (.700)

OTHER ACHIEVEMENTS: Winner 1977 Junior World and Los Angeles City Championship Winner 1981 North-South Amateur, Southwest Amateur, Maccabiah Games. Winner of 11 college Tournaments, including 1982 PAC-10. Member 1981 Walker Cup team. Winner 1983 South African PGA, German Open and Calberson Classic (France). 1985 Nissan Cup team.

Corey Pavin will be on the PGA TOUR for many, many years. The only question is how high will his star rise? In just two years, he established himself as one of the very best in the game. In his first year of 1984, the young man from UCLA not only won the Houston Coca-Cola Open, he also earned far more than any other first-year player in the history of the TOUR. He collected \$260,536 as he had five top 10 finishes and missed the cut on only three occasions.

Last year, he had more top 10 finishes than any other player with 13 of them and his earnings of \$367,506 put him in sixth place. His victory was an impressive one in the prestigious Colonial National Invitation. He opened with a 66, added a 64 and then finished with a pair of 68s to win by four strokes. His 266 established a tournament record.

Before joining the TOUR, Corey gathered considerable experience playing around the world and, so, it didn't take long for his skills to surface here.

He missed the cut in the 1984 Bob Hope Classic, his first official start, but the next week, he fought Tom Purtzer to the wire before Purtzer finally won it with a birdie at the final hole. He earned \$43,200, which was more than enough to solidify his position among the top 125 money winners for the year.

It was three months later at The Woodlands in the Houston Coca-Cola Open when he shot

three straight 68s to edge Buddy Gardner by one stroke and gain the victory.

The first time he attempted to obtain his PGA TOUR card was in the Fall of 1982, but he didn't make it. In the Fall of 1983, he tied for seventh.

"I wouldn't want to go through that again." he said. "The pressure is unbelievable. I worked 18 years on my game, but I only had six days to prove I belonged on the TOUR."

Corey started in the game at age eight and it wasn't long before he was receiving his first taste of competition. It was in 1977 that he won his first two important titles. As a 17-year old, he captured the Junior World crown and also became the youngest ever to win the Los Angeles City

He was very successful during his years at UCLA, winning 11 tournaments including the PAC-10 championship in 1982. He also received the Fred Haskins award as the outstanding col-

legiate player that year.

When Corey failed to get his TOUR card in his first attempt, he took his golf game overseas in 1983. He was successful, to say the least. He won the South African Open, the German Open and the Calberson Classic in France. He finished his European swing with more than \$75,000 in earnings.

Now, he was ready for the PGA TOUR, and he says life on the TOUR is about what he expected. "I had a good taste of the travelling part of it when I was overseas, and I did play in the Los Angeles Open twice as an amateur."

Calvin Peete

EXEMPT STATUS: Winner, 1985 Tournament Players Championship

FULL NAME: Calvin Peete

HEIGHT: 5' 10" WEIGHT: 165

BIRTHPLACE: Detroit, MI BIRTH DATE: July 18, 1943

RESIDENCE: Fort Myers, FL

FAMILY: Wife, Christine; Calvin (8/9/68); Dennis (12/4/69); Rickie

(12/13/69); Kalvanetta Kristina (5/3/75).

TURNED PROFESSIONAL: 1971 Q SCHOOL: Spring, 1975

CAREER EARNINGS: \$1,634,318

TOUR VICTORIES: 1979 Greater Milwaukee Open. 1982
(TOTAL: 10) Greater Milwaukee Open, Anheuser-Busch
Classic, BC Open, Pensacola Open. 1983
Georgia-Pacific Atlanta Classic, AnheuserBusch Classic. 1984 Texas Open. 1985 Phoenix Open, Tournament Players

Championship.

MONEY & POSITION: 1976 - \$ 22,966 - 94 1977 - \$ 20,525 - 105 1978 - \$ 20,459 - 108 1979 - \$122,481 - 27

1980 - \$105,716 - 42 1981 - \$ 93,243 - 43 1982 - \$318,470 - 4

1984-\$232,124-25 1985-\$384,489-3

BEST 1985 FINISHES: 1—Phoenix Open, Tournament Players Championship; T3—NEC World Series of Golf; T5—Doral-Eastern Open, Pensacola Open; 6—Bank of Boston Classic; T8—Houston Open; T9—Buick Open.

1985 SUMMARY: Tournaments entered -23; in money-17; top ten finishes-8; stroke average -70.56.

BEST 1985 STATISTIC: 1 - driving accuracy (.806); 4 - greens in regulation (.712); 6 - scoring average

(70.56)

OTHER ACHIEVEMENTS: 1983 and 1985 Ryder Cup team. 1982 and 1983 USA team vs. Japan. 1985 Nissan Cup team. Winner, 1983 Ben Hogan Award. Winner 1984 Vardon

The Calvin Peete story continues in its own beautiful way. There are few in any sport more inspirational than this one. His performances on-and-off the courses have elevated him to the very top in his

He has won 10 times in the last seven years but his greatest accomplishment came last March when he won the prestigious Tournament Players Championship. It assured him of exempt status for the

next 10 years.

Four of his victories came in a brilliant 1982 campaign and he has been a leader in such statistical categories as driving accuracy and greens in regulation almost from the beginning of the program. He has played on the last two Ryder Cup teams and last Fall, was on the six-man U. S. Nissan Cup team that played at Kapalua Bay Resort on Maui in Hawaii.

He won the Golf Writers' Ben Hogan award in 1983. It goes annually to the individual who had to overcome a physical handicap or illness to play the game. As a youngster, Calvin suffered a broken left elbow and even today, he cannot extend the arm. So much for golfs straight-left arm principle.

In 1984, when Calvin won the Texas Open in San Antonio, he had two rounds of 67 and two rounds

of 66. It assured him of his first Vardon Trophy for low stroke average -70.56.

He said, "Winning the Vardon would be like winning a tournament to me, so today, I feel as if I've

won twice."

Born in Detroit, Mich., Calvin spent most of his life on a Florida farm with his 18 brothers and sisters -

through two marriages by his father. He was forced to drop out of school at an early age.

While still a teenager, Peete got into the business of selling goods to migrant farm workers. The field hands had little chance of getting into the city stores, so Peete would pack clothes, rings, watches, jewelry and anything else he could squeeze into his station wagon and take off. Wherever the migrant workers went, Peete was not far behind. From Florida it was a series of selling stops along dusty roads as far north as Rochester, N.Y.

Peete had friends in Rochester, and each year his buddies would invite him to play golf. "I always turned them down," Peete said, "I thought the game was silly. Who wants to chase a little

ball around under the hot sun?"

Finally, in 1966, when he was 23 years old, Calvin tried the game with his friends and he was hooked. He recalls, "Just about that same time I saw a tournament on television and learned that Jack Nicklaus was making around \$200,000 a year chasing that ball. I figured I could be happy with one-third that amount, so I decided to give it a try

Peete improved rapidly and he began to play in amateur tournaments wherever he could. Eventually he entered the PGA TOUR's Qualifying School. Like so many others, Peete failed on his first try. And the second. But he made it the third time, in the Spring of 1975.

Chris Perry

EXEMPT STATUS: 110th on 1985 money list. FULL NAME: James Christopher Perry

HEIGHT: 6' 1" WEIGHT: 185

BIRTH DATE: September 27, 1961 BIRTHPLACE: Edenton, NC

RESIDENCE: Columbus, OH FAMILY: Wife, Katherine,

COLLEGE: Ohio State University (1984, Education) SPECIAL INTERESTS: Snow skiing, hockey, all sports. TURNED PROFESSIONAL: 1984 Q SCHOOL: Fall, 1984

CAREER EARNINGS: \$60,801

BEST-EVER FINISH: T10-Bank of Boston Classic

MONEY & POSITION: 1985-\$60.801-110

BEST 1985 FINISH: T10-Bank of Boston Classic

1985 SUMMARY: Tournaments entered - 30; in money - 22; top ten finishes - 1; stroke average - 71.82.

OTHER ACHIEVEMENTS: Named 1984 Collegiate Player-of-Year. Three-time All-America, 1982, 1983, 1984. Winner: 1983 Big Ten Championship, 1982 Northeast Amateur, 1982 and 1983 Minnesota State Amateur, 1984 Minnesota State Open, 1978, 1979 and 1980 Minnesota State high school championships. Runner-up 1984 U.S. Amateur. Set

Ohio State record with 14 victories (previous record was held by Jack

Nicklaus).

There was a time when Chris Perry had to make a very big decision. As a strong-armed righthander, he compiled a 9-0 pitching record as an ninth grader with a 0.91 earned run average and he also carried a healthy .325 batting average.

But, he also loved to play golf.

"My Dad never said I had to follow him," Chris remembers, "but he did say things are so specialized in sports today that I would have to make a decision. I couldn't do everything:

His dad, Jim Perry, knew something about such things. He was an outstanding pitcher for many years in the major leagues, starrring for Cleveland, Minnesota, Detroit and finally with Oakland.

"By the time I was 13 or 14 years old," Chris adds, "I knew I wanted to play professional golf. In Minnesota (his dad pitched for the Twins for 10 years), you play golf and baseball for six months and skate for six months." And skate he did. High school ice hockey is a big, big sport there and Chris was captain of his team his senior year. "I played hockey for eight-or-nine years as a defenseman," he said

When it was time to move on to college, he selected Ohio State University "because of its great tradition. Being from the north, I didn't want to go south and play golf 12 months of the year. As soon as I saw Ohio State, I fell in love with everything about it

The feeling was mutual. Chris went on to win 14 collegiate events, shattering the "victory" record of Jack Nicklaus. He was a first-team All-America choice for three years.

After he was graduated in 1984, he made his first attempt at the TOUR's Qualifying School in the Fall and he made it easily, finishing in a tie for 13th place.

His first year was a successful one. He only had one top 10 finish and that was a tie for 10th

place in the Bank of Boston Classic, but he did make the cut in 22 of the 30 events he entered. He made more cuts than any other first-year player and he is proud of that fact

"I didn't shoot many low numbers to get better finishes," he said, "but I didn't have many high

ones either. For the most part, I was very consistent."

He prefers to play the ball from right to left, "but I like to work it both ways. My iron game improved a lot during the year." A weakness early in 1985 was his putting, but he could see improvements as the year went

along.

Oh, yes, his dad played a major role in his development as a young player. "We'd go to spring training with him and play the courses in Florida. He's still a good player and carries about a 4 handicap now, but I sure wouldn't give him 2 strokes a side."

Mark Pfeil

EXEMPT STATUS: 116th on 1985 money list

FULL NAME: Mark Glenn Pfeil WEIGHT: 175 HEIGHT: 5' 11"

BIRTH DATE: July 18, 1951 BIRTHPLACE: Chicago Heights, IL

RESIDENCE: La Quinta Hotel & CC, LaQuinta, CA

FAMILY: Wife, Diana; Kimberly Ann (9/19/80); Kathryn (8/23/84).

COLLEGE: University of Southern California (BS, 1974)

SPECIAL INTERESTS: Family, fishing

TURNED PROFESSIONAL: 1974 Q SCHOOL: Fall, 1975 and

Fall, 1976

CAREER EARNINGS: \$429,009

TOUR VICTORIES: 1980 Tallahassee Open

(TOTAL: 1)

MONEY & POSITION: 1976-\$ 439-271 1977-\$ 9,924-149

1981-\$28,951-112 1978-\$13,943-123 1982-\$62 663- 71

1983-\$85.477- 66 1979-\$18,963-125

BEST 1985 FINISHES: T5-Doral Eastern Open; T6-Isuzu-Andy Williams San Diego Open.

1985 SUMMARY: Tournaments entered - 29; in money - 14; top ten finishes - 2; stroke average - 72.16.

OTHER ACHIEVEMENTS: Won California Interscholastic Federation; 1973 Walker Cup team; All-American 1973, 1974. Winner Pacific Coast Amateur, 1972, 1974; Southern California Amateur, 1973; PAC-8, 1974. Winner 1983 Anderson-Pacific Classic (TPS). Win-

1980-\$52 704- 72

ner, 1985 Jerry Ford Invitational.

Maybe Mark Pfeil has not enjoyed the toal success on the PGA TOUR that a few others have, but he has had his weeks when he has played with the best of them. Maybe even more important, however, Mark has left his "mark" all around the circuit as one of the more personable people in

He's always been a welcomed addition to any tournament or special outing. His biggest year financially was in 1984 when he collected \$101,878 and his three best finishes came in three important events - a tie for third in the Canadian Open, tie for fourth in the Colonial National Invitation and a tie for sixth in the Panasonic-Las Vegas Invitational.

His only TOUR victory was in the 1980 Tallahassee Open. In 1983, he earned \$85,477 on the regular TOUR, plus \$36,000 for his victory in the Anderson-Pacific Classic on the Tournament Players Series in Sacramento.

He nearly won again in the 1983 Texas Open but Jim Colbert was too strong for everyone that week. However, Mark had back-to-back 63s for the middle two rounds and the 126 total represented the lowest 36 holes on TOUR that year. He finished in second place.

While last year was not as good financially as some of the others, he did pocket an extra \$20,000 for winning the Jerry Ford Invitational in Vail, CO, a special non-TOUR attraction.

Pfeil comes from good golfing stock. Both of his parents are fine players and it was with them, at the Palos Verdes Country Club, that he first started to play the game at age 10. Over the years, Bud Oakley at the Palos Verdes Club has been his primary teacher.

Mark played little competitive golf as a junior, but at Palos Verdes High he made rapid progress and, in his junior year, won the California Interscholastic Federation title. After two years at El Camino Junior College, he moved on to Southern Cal where he achieved All-America honors twice. He captained the Trojans in 1974 and won such titles as the Pacific Cost Amateur twice and the Southern California Amateur.

He turned professional in 1974 and graduated from the Fall, 1975, Qualifying School. After earning less than \$500, he returned to the Q-School in Fall, 1976 and regained his card. He has been a pleasant addition to the TOUR scene ever since.

1984-\$101.878- 69

1985-\$ 54.098-116

Gary Player

EXEMPT STATUS: Winner, 1962 PGA Championship

FULL NAME: Gary Jim Player HEIGHT: 5' 7" WEIGHT: 150

BIRTH DATE: Nov. 1, 1935 BIRTHPLACE: Johannesburg, South Africa

RESIDENCE: Johannesburg, South Africa

FAMILY: Wife, Vivienne Verwey: Jennifer ('59); Mark (3/61); Wayne (4/62); Michelle (12/63); Theresa (65); Amanda (73).

SPECIAL INTERESTS: Raising horses on his farm, physical

TURNED PROFESSIONAL: 1953 JOINED TOUR: 1957 CAREER EARNINGS: \$1,795,994 PLAYOFF RECORD: 3-11



MONEY & POSITION:	1958 - \$18,591 - 1959 - \$ 5,694 - 58 1960 - \$13,879 - 28 1961 - \$64,540 - 1 1962 - \$45,838 - 6 1963 - \$55,455 - 5	1967 - \$ 55,820 - 18 1968 - \$ 51,950 - 33 1969 - \$123,897 - 5 1970 - \$101,212 - 15 1971 - \$120,916 - 5 1972 - \$120,719 - 7 1973 - \$ 48,878 - 63	1977 - \$112,485 - 21 1978 - \$177,336 - 9 1979 - \$74,482 - 53 1980 - \$45,471 - 76 1981 - \$22,483 - 122 1982 - \$2,059 - 145 1983 - \$20,567 - 147
	1963 – \$55,455 – 5 1964 – \$61,449 – 7 1965 – \$69,964 – 5 1966 – \$26,391 – 38	1973 - \$ 48,878 - 63 1974 - \$108,372 - 19 1975 - \$ 73,943 - 27 1976 - \$ 53,668 - 53	1983 - \$ 20,567 - 147 1984 - \$ 93,258 - 70 1985 - \$ 11,032 - 175

BEST 1985 FINISH: T24-Houston Open.

1985 SUMMARY: Tournaments entered-8; in money-4; top ten finishes-0; stroke average-71.92.

OTHER ACHIEVEMENTS: Winner of 128 tournaments around the world, including the 1959, 1968 and 1974 British Opens. Winner of South African Open 13 times since 1956. Seventime winner Australian Open and five-time winner Suntory World Match Play. In-dividual titleist in 1965 and 1977 World Cup. Winner of World Series of Golf (old format) in 1965, 1968 and 1972. Other victories include: 1957 Australian PGA, 1972 and 1974 Brazillian Open, and 1976 South African Dunlop Masters. Member World Golf Hall of Fame. Winner, 1980 Chile Open, 1984 Johnnie Walker tournament (Spain).

Gary Player admitted on several occasions that he was anxious to reach the age of 50 so he could become a member of the Senior PGA TOUR. The day came last Nov. 1 and everyone fully expected him to make just as strong an impression among the Seniors as he has done for nearly 30 years on the regular PGA TOUR.

His brilliant record around the world speaks for itself. He truly is one of the all-time greats but, just as mportant, he is known everywhere as one of the finest gentlemen in all of sports.

His record is positively amazing when you realize what he has gone through during the last three decades, travelling all around the globe, spreading good will for the game.

Stopping off between flights to other tournaments around the world, he still managed to win 21 times on the PGA TOUR and win nearly \$1.8 million. He has won 128 times worldwide, including the Open championship of his South Africa homeland 13 times.

His love for his native land and his family, though, made it far more important for him to keep his roots there rather than move elsewhere in search of additional fame and glory. He was one of the original inductees into the World Golf Hall of Fame at Pinehurst.

He has won the Masters Tournament and the British Open each three times. He has won the PGA Championship twice and in 1965, captured the United States Open.

He showed the world how well he still plays at the PGA Championship at Shoal Creek, AL in 1984. He shot a tournament record nine-under par 63 in the second round to tie for the lead. He battled Lee Trevino and Lanny Wadkins the rest of the way and finally finished tied for second with Wadkins as Trevino came on to win.

Dan Pohl

EXEMPT STATUS: 27th on 1985 money list

FULL NAME: Danny Joe Pohl WEIGHT: 175 HEIGHT: 5' 11"

BIRTH DATE: April 1, 1955 BIRTHPLACE: Mt. Pleasant, MI

RESIDENCE: Mt. Pleasant MI; plays out of The Boulders,

Carefree, AZ

FAMILY: Wife, Mitzi; daughter, Michelle (2/2/78); Joshua Daniel

(9/10/84)

COLLEGE: University of Arizona

SPECIAL INTERESTS: Fishing, hunting.

TURNED PROFESSIONAL: 1977 Q SCHOOL: Spring, 1978

and 1979.

CAREER EARNINGS: \$807,275 PLAYOFF RECORD: 0-2

BEST-EVER FINISH: 2-1982 Masters Tournament (lost playoff to Craig Stadler), 1980 Bing Crosby Pro-Am. T2-1985 Canon-Sammy Davis, Jr.-Greater Hartford Open (lost playoff to Phil

MONEY & POSITION: 1978-\$ 1,047-224 1979-\$ 38.393-100 1980-\$105,008- 44 1981 - \$94,303 - 42 1982 - \$97,213 - 39 1984-\$182,653-32 1985-\$198 829-27

1983-\$89,830-62

BEST 1985 FINISHES: T2—Canon-Sammy Davis, Jr. Greater Hartford Open; T4—Isuzu-Andy Williams San Diego Open; T5—Greater Greensboro Open; T6—Hawaiian Open; T7—Sea Pines Heritage Classic; T8—Pensacola Open; 9—Southwest Golf Classic.

1985 SUMMARY: Tournaments entered - 27; in money - 22; top ten finishes - 7; stroke average - 70.94.

BEST 1985 STATISTICS: 6-greens in regulation (.705), 9-driving distance (272.0).

OTHER ACHIEVEMENTS: Michigan State Amateur champion, 1975, 1977.

Dan Pohl has established himself as one of the longest hitters on the PGA TOUR, but he also has a reputation for being able to play well in some of the more significant championships. For example, he was third in the 1981 PGA Championship and in 1982 he lost the Masters

Tournament in a playoff to Craig Stadler. He also tied for third in the U.S. Open at Pebble Beach in 1983. By any measuring stick, however, his last two years have been the most productive of his

career. He had seven top 10 finishes in 1984 and last year, came within a shot of winning on a couple of occasions.

He lost the Canon-Sammy Davis Jr.-Greater Hartford Open in a playoff to Phil Blackmar. In the Isuzu-Andy Williams-San Diego Open, it looked as if he would be in a playoff, but dropped his long approach shot into the water fronting the 18th green to finally finish fourth.

As for his length off the tee, Dan was the TOUR leader the first two years such statistics were

kept. In his best year, he averaged 280.1 in 1981.

"I know it would be even better than that," he says, "if I could use the driver off every tee on the measured holes. Sometimes, I have to back off to the three wood or one iron."

His zest for power made him an outstanding baseball hitter for Mt. Pleasant High in Michigan,

although he was a pitcher. When he first started to play golf, he continued to swing viciously, but soon realized it also was important to keep the ball on the course, somewhere.

Although he started in the game at age five, baseball and basketball were his first loves. He was so competitive, though, that he wanted to play everything. He played four years of high school golf, and had improved enough by his senior year that "Steve Robbins, my high school coach, wrote to several colleges. Arizona responded, so that was where I went

Even today, he credits Robbins and Arizona coach John Gibson with helping him the most. He earned his TOUR card on his second attempt, in June of 1978, but the following 12 months profited him only \$1,047. He went back to the school in June of 1979 and regained his playing

With new vigor, he attempted to qualify for the Canadian Open and Danny Thomas-Memphis Classic, but could gain only alternate status. He didn't get in either one.

The next week, he qualified for the Western Open, and suddenly, he was in the spotlight. With three holes to play on Sunday afternoon at the Butler National Golf Club, Dan Pohl was in the lead.

"I had played solid all day," he said, "but you can't believe how pumped up I was. I thought I was putting good swings on it, but the ball started to act like it was shot out of a cannon. I hit every approach shot over the green on the last three, and bogeyed each one of them.

He tied for third, only one stroke out of the Larry Nelson-Ben Crenshaw playoff, won by Nelson. Nevertheless, he won \$17,400, and he was here to stay.

Don Pooley

EXEMPT STATUS: 46th on 1985 money list FULL NAME: Sheldon George Pooley, Jr.

HEIGHT: 6'2" WEIGHT: 185

BIRTH DATE: August 27, 1951 BIRTHPLACE: Phoenix, AZ RESIDENCE: Tucson, AZ; plays out of LaPaloma CC, Tucson,

FAMILY: Wife, Margaret, Lynn (1/19/80); Kerri (5/19/82)

COLLEGE: University of Arizona (1973, Business Administration)

SPECIAL INTERESTS: Tennis, basketball

TURNED PROFESSIONAL: 1973 Q SCHOOL: Fall, 1975

and 1976

CAREER EARNINGS: \$815,960 TOUR VICTORIES: 1980 B.C. Open

(TOTAL: 1)

MONEY & POSITION: 1976-\$ 2,139-208 1980-\$157,973-18 1984-\$120,699-54 1977-\$24,507- 94 1981-\$ 75,730-57 1985-\$162.094-46

1978-\$31,945-84 1982-\$ 87,962-48 1979-\$ 6,932-170 1983-\$145,979-36

BEST 1985 FINISHES: T4-Phoenix Open; T7-Los Angeles Open; T8-Isuzu-Andy Williams-San Diego Open, Walt Disney World/Oldsmobile Classic; T10-Manufacturers Hanover

Westchester Classic

1985 SUMMARY: Tournaments entered - 26; in money - 24; top ten finishes - 5; stroke average - 70.36.

BEST 1985 STATISTICS: 1-scoring average (70.36); 7-par breakers (.203).

OTHER ACHIEVEMENTS: Co-winner 1983 Jerry Ford Invitational. Winner, 1985 Vardon Trophy.

As the season moved into the final few tournaments, Don Pooley was waging a close race with such people as Raymond Floyd, Lanny Wadkins and Calvin Peete for the coveted Vardon Trophy. It is awarded annually to the PGA member who has the lowest stroke average.

When asked what it would mean to him, the mild-mannered Pooley said, "To them, it would

be just another feather in their cap. For me, it would be the ONLY feather."

Well, he did earn his feather. He played 97 rounds and compiled a splended average of 70.36. He had 40 rounds in the 60s and only seven scores of more than 74. He has been known as a player who rarely shoots a real low number, but just as rarely shoots a high one. Early in 1983, he went 22 straight rounds without being over par and challenged for the Vardon Trophy.

While he wasn't able to get the victory he wanted last year, he did have his finest money year. The Don Pooley story is an interesting one. It shows what a person can do who is willing to work at his profession and, as he says, also have a faithful God.

After suffering through a miserable year in 1979, winning only \$6,932 due mainly to muscle spasms in his back and tendonitis in his left hand, he rebounded with a \$157,973 year in 1980.

The improvement of \$151,041 was the biggest jump on TOUR that year.

The next two years were good ones for Don, even if not as profitable as in 1980, but he was rolling again in 1983, collecting nearly \$146,000. His best opportunity for victory came in the Georgia-Pacific Atlanta Classic, where he tied for second after Calvin Peete shot a last-round 63 to win it.

One of these years, he figures to win in Atlanta, because he was second again in 1984 and tied for 12th last year.

A swing change in recent years has added to his length off the tee. "The change helped with my release and I draw the ball now instead of fading it."

His first victory came at the B.C. Open in 1980. He was tied with Lee Trevino at 10-under

par 203 after three, and his closing 68 gave him a one-stroke margin over Peter Jacobsen, and Trevino slipped into a tie for third.

Don says he has been playing golf for as long as he can remember. He received his first set of clubs on his seventh birthday. His father was—and still is— an avid golfer and they play in father-son events at Victoria Country Club in Riverside, Calif.

He improved at each level of competition, and was the No. 1 man on his Riverside High School team and then played No. 1 on the University of Arizona team

He played the mini-tours for a while after college, and it wasn't until his third attempt at the Qualifying School in the Fall of 1975, that he obtained his card.

Nick Price

EXEMPT STATUS: Winner, 1983 World Series of Golf

FULL NAME: Nicholas Raymond Leige Price

HEIGHT: 6' WEIGHT: 175

BIRTH DATE: January 28, 1957

BIRTHPLACE: Durban,

South Africa

RESIDENCE: Randburg, South Africa

SPECIAL INTERESTS: Water skiing, tennis, fishing, all water

sports

TURNED PROFESSIONAL: 1977 Q SCHOOL: Fall, 1982

CAREER EARNINGS: \$254984

TOUR VICTORIES: 1983 World Series of Golf

(TOTAL: 1)

MONEY & POSITION: 1983-\$49,435-103

1984-\$109.480-66

1985-\$96.069-80

BEST 1985 FINISHES: T4-Colonial NIT, 5-PGA Championship.

1985 SUMMARY: Tournaments entered - 20; in money - 14; top ten finishes - 2; stroke average - 72.06.

BEST 1985 STATISTIC: 24-driving accuracy (.701).

OTHER ACHIEVEMENTS: Winner 1979 Asseng Invitational (South Africa); 1980 Swiss Open; 1981 South African Masters. Runner-up 1982 British Open. 1985 ICL International (South

Africa) champ. Winner, 1985 Lancome Trophy.

Nick Price was extremely impressed with everything he saw when he arrived at the Firestone Country Club for the 1983 World Series of Golf. He qualified as the leader on the South African Order of Merit

"I've watched the World Series on television back home and I always thought this would be

a great place to play," he said.

As his first round started, he parred the first and second holes, but bogeyed the third and fourth, missing the greens in each case. "At that point, I was just trying to hold the round together. I told myself to be patient and work on each shot."

What happened from that point on was, he not only held the round together, but he nearly

put his entire golf career together.

Nick birdied the sixth hole that day, and then birdied five of the first seven holes on the second nine for a 36-30 – 66. He was in the lead by one stroke over Jack Nicklaus and Bobby Clampett. And, that's where he stayed the rest of the week, winning by four strokes over Nicklaus with a 10-under

The victory was worth \$100,000, but more important, it gave him a 10-year exemption for all PGA TOUR co-sponsored events. Since he qualified for the World Series by virtue of his play on the South African Tour earlier in the year, his \$100,000 did not count in official earnings. Thus, his record only shows \$49,435 won in 1983.

The 1984 season was a solid one for Nick as he won over \$100,000 and he returned last

year to win \$96,069. Although he did not contend for a title last year, Nick feels his time is coming.
"One of the most important things I've learned on TOUR is that it takes a long time to get your game into the kind of shape where you can play well regularly," he noted. "Everyone has to go through a three or four year probation period, but I'm looking forward to contending more often

Nick started in the game as an eight-year old caddy for his brother in Rhodesia (now Zimbabwe). He progressed rapidly as a player, and by the time he was 17, he had an invitation to compete in the Junior World tournament at Torrey Pines in LaJolla, CA. "Everyone said I should go." he recalls, "so my mother and brother paid my way. They figured that if I didn't do well, I would get competitive golf out of my system.

He fooled them. He not only played well, but he won. "From that point on, they were behind me 100 percent," Nick said.

He played on the South Africa and the European Tour as an amateur in 1975, and then went into the Rhodesian Air Force for the next two years. He was out in time to play on the South African Tour as a professional in the Fall of 1977. The next year, he was second in the Dutch Open. In 1980, he said his game "took off," He won the Swiss Open and the South African Masters and finished second in four other South African events.

His greatest disappointment came at Royal Troon in Scotland in the 1982 British Open. He led by three strokes with six holes to play but dropped four shots on his way to the clubhouse, letting Tom Watson slip in with the victory

Tom Purtzer

EXEMPT STATUS: 1984 tournament winner

FULL NAME: Thomas Warren Purtzer

HEIGHT: 61 WEIGHT: 180

BIRTH DATE: Dec. 5, 1951 BIRTHPLACE: Des Moines, IA

RESIDENCE: Phoenix, AZ; plays out of LaQuinta Resort, La

Quinta, CA

FAMILY: Wife, Jacqueline; Laura (7/3/80); Ashley (12/5/83).

COLLEGE: Arizona State (1973, Business)

SPECIAL INTERESTS: All sports, music, auto racing.

TURNED PROFESSIONAL: 1973 Q SCHOOL: Spring, 1975

CAREER EARNINGS: \$938,599

TOUR VICTORIES: 1977 Glen Campbell-Los Angeles Open. 1984 Phoenix Open.

(TOTAL: 2)

MONEY & POSITION: 1975-\$ 2,093-194 1979-\$113,270-30 1976-\$26,682- 82 1980-\$118,185-34 1977-\$79,337- 37

1981-\$122,812-27 1985-\$ 49,979-119 1978 - 58,618 - 55 1982-\$100,118-36

1983-\$103,261-55

1984-\$164,244- 39

BEST 1985 FINISH: T12-Southwest Golf Classic

1985 SUMMARY: Tournaments entered - 26, in money - 18; top ten finishes - 0; stroke average - 71.88.

BEST 1985 STATISTICS: 1-sand saves (.608); 7-driving distance (273.0)

OTHER ACHIEVEMENTS: Arizona State Amateur and Southwest Open champion, both 1972. Medalist, 1979 U.S.-Japan Team Matches. Winner, 1981 Jerry Ford Invitational.

Tom Purtzer will tell you that no matter what else he accomplishes in the game, it isn't likely to give the satisfaction he experienced when he won the 1984 Phoenix Open.

He has spent most of his life in the Phoenix area and through the final round at the Phoenix Country Club, there wasn't any doubt about who most of the thousands in the gallery wanted to win.

He won in rather spectacular fashion, too. On the par 5 18th hole, he put his second shot into a bunker on the right, but he played a brilliant explosion shot. The ball stopped about two feet from the cup. He made the putt for a birdie and a one-stroke victory over Corey Pavin.

It gave Tom a six-under par 65 for the sunny afternoon and a total of 16-under par 268.

It paved the way for his sixth straight \$100,000-plus year, although he says 1984 basically was a rebuilding year. "I had developed some bad habits," he said, "such as sliding over the ball instead of turning. I spend most of the year working on it."

Last year was not vintage-Purtzer. "I had my problems," he said, "in the scoring area, from 100 yards on in to the hole."

One of the longest drivers on TOUR, he has averaged well over 270 yards through each of the last five seasons. Over the years, some of his finest performances have been on the more difficult courses.

His first victory was at Riviera, for example, in the 1977 Glen Campbell-Los Angeles Open. Tom got an early start in golf because his father, Horace, enjoyed the game.

"Dad was a good golfer," Purtzer said, in recalling his own background in the game. "I guess he was a two or a three handicapper when I was very young. He wanted both of his sons to play the game and Paul and I were given cut-down clubs. We started hitting the ball when we were

"Meanwhile, I liked baseball and football and played both. When I got to high school I gave up baseball. I played high school football and then concentrated on golf

Purtzer continued to play golf for Arizona State and became one of the better collegiate players. He also won both the Arizona State amateur title and the Southwest Open in 1972.

The next year, 1973, Tom won the Broadmoor Men's Invitational and also was named to the All-America Collegiate golf team. He turned pro not long after being graduated with a business degree.

Mike Reid

EXEMPT STATUS: 40th on 1985 money list

FULL NAME: Michael Daniel Reid HEIGHT: 6' WEIGHT: 150

BIRTH DATE: July 1, 1954 BIRTHPLACE: Bainbridge, MD

RESIDENCE: Provo, UT

FAMILY: Wife, Randolyn; Brendalyn (2/3/81); Lauren Michelle

(8/14/83)

COLLEGE: Brigham Young University

SPECIAL INTERESTS: Snow skiling, family activities, gardening.

TURNED PROFESSIONAL: 1976 Q SCHOOL: Fall, 1976

CAREER EARNINGS: \$910,758 PLAYOFF RECORD: 0-2

BEST-EVER FINISH: 2-1978 Pensacola Open (lost playoff to

Mac McLendon); 1985 Southwest Classic (lost playoff to Hal Sutton); 1985 B.C. Open.

MONEY & POSITION: 1977-\$26,314-90

 1977 - \$26,314 - 90
 1980 - \$206,097 - 9

 1978 - \$37,420 - 79
 1981 - \$93,037 - 44

 1979 - \$64,046 - 66
 1982 - \$80,167 - 51

1983 - \$ 99,135 - 58 1984 - \$134,672 - 49 1985 - \$169,871 - 40

BEST 1985 FINISHES: 2-B.C. Open, Southwest Golf Classic, T9-Panasonic Las Vegas Invitational.

1985 SUMMARY: Tournaments entered - 26; in money - 22; top ten finishes - 3; stroke average - 71.13.

BEST 1985 STATISTIC: 4-driving accuracy (.769).

OTHER ACHIEVEMENTS: 1976 Western Athletic Conference champion. Winner, 1976 Pacific Coast

Amateur Collegiate All-America 1974, 1975. Low Amateur, 1976 U.S. Open. 1980 Member, U.S. World Cup Team. Teamed with Bob Goalby to win 1983 Shootout at Jeremy Ranch in Park City, UT (Senior PGA TOUR event). Winner, 1983,

1985 Utah Open

Mike Reid enjoyed a rare treat in August of 1983 when he teamed with Bob Goalby for the Shootout at Jeremy Ranch in Park City, UT. This was a Senior PGA TOUR event, and the elder statesmen of the links were to choose a player from the regular TOUR.

Well, Mike and Bob teamed perfectly and they won by a stroke over the Billy Casper-Jim Nelford combination. While Mike collected \$99,135 in offical money on the regular TOUR, he added another \$25,000 from the Shootout.

It was a privilege, you see, because this soft-spoken young man has been considered one of the finest players in the game without an official victory. Like Calvin Peete. Mike's key to success is keeping the ball in play and hitting a lot of greens.

He believes he can play well on any type of course, and he tries to model his game after the likes of Billy Casper and Gene Littler. "Week after week," he said, "when they were playing well, they always finished up high."

Two of the best weeks of his TOUR career came in September last year. He finished second in the B.C. Open, just one stroke in back of Joey Sindelar. He skipped the next two tournaments and then came back to tie Hal Sutton in the Southwest Golf Classic, only to see Sutton win it with a 30-foot birdie putt on the first extra hole. Nevertheless, he won \$75,600 in those two events.

Mike's father was a Colonel in the Air Force when he retired, but during his growing-up days, Mike was in many different cities. At an early age, he realized golf was a game he could play alone, and it was a game that gave him something in common with others no matter where they lived.

His older brother, Bill, is head professional at the Tournament Players Club of Connecticut in Hartford and has been Mike's biggest teacher. He also credits the John Geerstens, Senior and Junior, at the Riverside Country Club in Provo, Utah, with assisting him.

Mike went to Brigham Young University, and was a teammate of Mike Brannan, Jim Nelford, John Fought and Pat McGowan. The first time he attempted to get his TOUR card, he made it, in the Fall of 1976. He progressed up the ladder the next three years, and his closest bout with victory was in the 1978 Pensacola Open. He lost in a playoff to Mac McLendon.

In December of 1979, he took a major step. He was married, and ever since, he has said that Randolyn has played an important role in his success. Since then two daughters have been added to the close-knit family.

Jack Renner

EXEMPT STATUS: 1984 tournament winner

HEIGHT: 6' WEIGHT: 160

BIRTH DATE: July 6, 1956 BIRTHPLACE: Palm Springs, CA

RESIDENCE: San Diego, CA
COLLEGE: College of the Desert

SPECIAL INTERESTS: Reading, all sports

TURNED PROFESSIONAL: 1976 Q SCHOOL: Spring, 1977

CAREER EARNINGS: \$1,252,228 PLAYOFF RECORD: 1-0

TOUR VICTORIES: 1979 Manufacturers Hanover-Westchester (TOTAL: 3) Classic. 1981 Pleasant Valley-Jimmy Fund

Classic. 1984 Hawaiian Open.



BEST 1985 FINISHES: 2-Seiko-Tucson Match Play Championship; T5-Southwest Golf Classic; T6-Southern Open; T8-Bob Hope Classic; Memorial Tournament; T9-U.S.

T6—Southern Open; T8—Bob Hope Classic, Memorial Tournament; IS Open, Buick Open.

1985 SUMMARY: Tournaments entered - 25; in money - 17; top ten finishes - 7; stroke average - 71.43.

1363 SUMMANT. IDUNIAMENTS ENTERED—25, IN Mortey—17, top ten initiates—7, stroke average—11.

BEST 1985 STATISTIC: 3 - driving accuracy (.773).

OTHER ACHIEVEMENTS: Winner 1972 World Junior. Winner 1973 U.S. Junior.

Jack Renner has enjoyed success all through is golf career. One of the reasons is because he always has set lofty goals and then worked tirelessly to meet them.

In 1981, he was having what he considered his most consistent year on TOUR as he headed for the Pleasant Valley-Jimmy Fund Classic. "I told my Dad that unless I won, though, people would think I was having a mediocre year."

A few days later, he had his victory, the second of his six-year career as he edged Scott Simpson by two strokes.

In the 1983 Hawaiian Open, he thought he had won for the third time on TOUR. He was one-stroke ahead of Isao Aoki of Japan as he sat in the scoring tent, checking his card. Aoki was in the left rough on the par five 18th hole, some 128 yards from the flagstick.

Then Jack heard the tremendous roar. "At first, I thought he must have hit it close and if he made the putt for a birdie, we would have a playoff." Instead, Aoki HOLED the pitching wedge shot for an eagle and the victory.

Jack had his reward in the Hawaiian Open the next year. He birdied four of the last seven holes—including the 18th—at the Waialae Country Club to tie Wayne Levi, and then won the title in a playoff. The next week, he was second in the Los Angeles Open and went on to his best money year, earning \$260,153.

He started on TOUR as a 20-year old and his first victory came in the 1977 Manufacturers Hanover-Westchester Classic. His performances slipped slightly in 1980 after suffering mononucleosis early in the year. It was several months before he regained his full strength.

Jack is easily identified. Rail thin, he always wears a white cap, similar to the type Ben Hogan wore for years. However, Jack says he has always worn that style because it is lightweight, comfortable, and during his years of growing up around Palm Springs, "I needed something to protect my head from the sun."

As a youngster, he was the king of the junior tournaments in the San Diego area. He won such titles as the 1972 World Junior and the 1973 United States Junior. His short game always has been excellent, and he believes he refined it by playing so many par three courses as a youth.

During his school days, he chose not to play varsity golf because he felt he could progress more rapidly by working on his own game, rather than spending the time travelling to matches.

The Renners are an avid golf family. Sister Jane has been a part of the LPGA Tour and younger brother Jim is a professional. When one of them needs help, they seek out a member of the family.

Larry Rinker

EXEMPT STATUS: 30th on 1985 money list.

FULL NAME: Lawrence Ronnie Rinker HEIGHT: 5'9" WEIGHT: 145

BIRTH DATE: July 20, 1957 BIRTHPLACE: Stuart, FL

RESIDENCE: Winter Park, FL

COLLEGE: University of Florida (1979, Finance).

SPECIAL INTERESTS: Guitar, jazz, tennis, running, cooking.

TURNED PROFESSIONAL: 1979 Q SCHOOL: Spring, 1981

CAREER EARNINGS: \$372,550

BEST-EVER FINISH: 2-1984 USF&G Classic; T2-1985 Bing

Crosby Pro-Am

MONEY & POSITION: 1981-\$ 2,729-211

1981 - \$ 2,729 - 211

1983-\$ 31,394-128 1984-\$116,494- 60 1985-\$195,390-30

BEST 1985 FINISHES: T2-Bing Crosby Pro-Am; 3-Tournament Players Championship; T3-Greater

Milwaukee Open; T7-Los Angeles Open; T9-Seiko-Tucson Match Play;

T10 - Canon-Sammy Davis, Jr.-Greater Hartford.

1985 SUMMARY: Tournaments entered - 30; in money - 24; top ten finishes - 6; stroke average - 71.44.

BEST 1985 STATISTIC: 1-eagles (14)

OTHER ACHIEVEMENTS: Winner 1978 Southeastern Conference. Leading money winner Space Coast mini-tour, 1980.

Larry Rinker may have been the happiest runner-up on the PGA TOUR in 1984. He finished in that position to Bob Eastwood in the USF&G Classic in New Orleans.

"When the year started," he revealed, "I set a goal of winning at least \$45,000 for the year and making the list of top 125 money winners for my exemption. I accomplished that here today."

He collected \$43,200 in New Orleans, giving him more than \$54,000 at that point of the season and went on to have a splendid year, winning well over \$100,000.

But, as good as a year as it was, it paled by comparison to 1985. "In the first three months of the year," he said, "I already had won more than I had in any other single season."

A tie for second in the Bing Crosby Pro-Am and a solo third in the Tournament Players Championship provided the biggest checks.

"I'm finally learning what it takes to play well out here," he went on. "Each year gets a little better and I get more confidence."

The Rinkers have quite a golfing family. His brother Lee played on the TOUR in 1984. His sister Laura was a winner on the LPGA Tour in 1984 and, Kellii, who is the wife of Larry's brother Laine, also has played on the Ladies' Tour.

"We work with each other," Larry said. "We've all worked with Bob Toski and we all have a good knowledge of the game. We trade off ideas and pull for each other."

Larry started in the game at age six when his brother Laine started to take him to junior clinics. He played in his first Florida State junior tournament at age 12. He played through high school and at the University of Florida.

He then made an effort to obtain his PGA TOUR card, but didn't make it until his fourth try in the Spring of 1981. In the meantime, he played the mini-tours, and it was during the 1980 season, when he won six times, that he felt his game finally might be ready.

He admits he didn't play well during his first year on TOUR. His first national exposure came during the 1982 U.S. Open at Pebble Beach, "I didn't fall apart," he said, "I played well and the last day, I played the last four holes in two-under par to tie for 15th place. That got me into the 1983 Masters."

He had a reasonably good year in 1983, but he played the final six holes in the Walt Disney World Classic in three-over par and dropped out of the top 125. He went back to the Qualifying School in the fall to try and improve his position and he finished in a tie for 39th.

Loren Roberts

EXEMPT STATUS: 83rd on 1985 money list

FULL NAME: Loren Lloyd Roberts HEIGHT: 6' 2" WEIGHT: 190

BIRTH DATE: June 24, 1955 BIRTHPLACE: San Luis

Obispo CA

RESIDENCE: San Luis Obispo, CA

FAMILY: Wife, Kimberly

COLLEGE: Cal Poly San Luis Obispo SPECIAL INTERESTS: Fishing and tennis.

TURNED PROFESSIONAL: 1975 Q SCHOOL: Fall 1980;

1982: 1983

CAREER EARNINGS: \$176.935

BEST-EVER FINISH: 3-1985 Isuzu-Andy Williams San Diego Open.

MONEY & POSITION: 1981-\$8,935-172 1983-\$7,724-189 1984-\$67,515-87

1985-\$92,761-83

BEST 1985 FINISHES: 3-Isuzu-Andy Williams San Diego Open; T4-Phoenix Open; T5-Doral-Eastern

1985 SUMMARY: Tournaments entered-32; in money-22; top ten finishes-3; stroke average-72.14.

BEST 1985 STATISTIC: 19-birdies (336)

OTHER ACHIEVEMENTS: Winner 1979 Foot-Joy National Assistants Tournament.

After Loren Roberts put together four solid rounds in the 1984 Manufacturers Hanover Westchester Classic, and finally finished in a tie for 10th place, he was convinced he belonged on the PGA TOUR.

Two months later at the Danny Thomas-Memphis Classic, after leading the tournament through the first three rounds, he not only knew he belonged, but was convinced winning was possible.

It wasn't his week to win, as a final-round 76 dropped him into a tie for fifth place. Nevertheless, his confidence level suddenly was moving onto a higher plateau.

When Loren first came out on the TOUR in 1981, he did so with little tournament experience. He has had to learn the hard way and it has been costly. He lost his playing privileges after the 1981 and 1983 seasons.

"I went to the Qualifying School six times, and I've succeeded at three of them" he said. "Now, I hope I never have to go through it again. It takes awhile on the TOUR to learn how to play your own game; to stay within yourself. There's also the intimidation factor, suddenly playing with and against all the players you've read about for years."

Loren didn't start to play the game seriously until he was about 16 years old. He played a lot of tennis and baseball in high schooll in San Luis Obispo, CA, but the golf coach convinced him to concentrate on golf.

He went on to Cal Poly at San Luis Obispo and played two years of varsity golf. Then, the school dropped the program.

"That's when I started to work as an assistant pro at the San Luis Obispo Country Club," he

said. "I didn't really decide to become a golf professional; it just sort of happened."

His dedication to the game paid off last year when he had his best season to date winning \$92,761.

His best finish came at the Isuzu Andy Williams San Diego Open where he finished third missing the Woody Blackburn-Ron Streck playoff by a single shot

He also had a T4 at the the Phoenix Open and a T5 at the Doral-Eastern Open, but he played poorly late in the season. Still, it was a good year for the Californian.

I played really well the first three months, but I was disappointed with the middle of the year," he said. "Still, I'm happy with my performance. As long as I get better each year I can't complain."

Bill Rogers

EXEMPT STATUS: Winner, 1981 World Series of Golf

FULL NAME: William Charles Rogers

HEIGHT: 6' WEIGHT: 148

BIRTH DATE: September 10, 1951 BIRTHPLACE: Waco, TX

RESIDENCE: San Antonio, TX

FAMILY: Wife, Beth; Blair Elizabeth (6/6/83);

COLLEGE: University of Houston

SPECIAL INTERESTS: Hunting, fishing, golf course design. TURNED PROFESSIONAL: 1974 Q SCHOOL: 1974 CAREER EARNINGS: \$1,288,020 PLAYOFF RECORD: 1-2 TOUR VICTORIES: 1978 Bob Hope Desert Classic. 1981

Heritage Classic, World Series of Golf, Texas Open. 1983 USF&G Classic. (TOTAL: 5)

1979-\$230,500- 6 1983-\$130,103- 42 MONEY & POSITION: 1975-\$ 29,302- 78 1976-\$ 24,376- 88 1980-\$146,883-23 1984-\$ 34,746-134 1977-\$ 88,707- 29 1981-\$315,411- 5 1985-\$ 44,179-128

1978-\$114,206- 17 1982-\$128,682-27

BEST 1985 FINISH: 7- Memorial Tournament.

1985 SUMMARY: Tournaments entered - 18; in money - 6; top ten finishes - 1; stroke average - 73.00.

OTHER ACHIEVEMENTS: 1972 Southern Amateur winner, Member 1973 Walker Cup team, All-American

in 1973. 1973 All-American Collegiate Tournament Winner. Won 1977 Pacific Masters. Won 1979 World Match Play Championship. Won 1980 and 1981 Suntory Open in Japan. Won 1981 British Open. 1981 Ryder Cup Team. 1981 Player-of-Year. Named to University of Houston Hall of Honor, 1981. Winner 1981

New South Wales Open, Australia, and 1981 Australian Open.

Through most of his golfing career, enthusiasm for the game has been one of the strong points for Bill Rogers. Not so, the last couple of years, he says, "but I'm going to have to get the old desire back if I want to start playing really well again."

He had it for a couple of weeks in 1983, and he tied for third in the Bay Hill Classic and went on to win the USF&G Classic in New Orleans the next. "I had a very positive attitude about everything those weeks," the popular Rogers said. "It was never the same after that."

He said last year was "just a continuation of 1984. I still plan to play a respectable schedule, but I've developed new interests, such as golf course design. My life doesn't revolve around playing the game as it once did.

Even in his fondest dreams, it would have been difficult for Bill to picture himself having a year such as 1981 and being named PGA Player-of-the-Year.

Winner of the World Series of Golf, the Heritage Classic and the Texas Open on TOUR, plus the British Open, Japan's Suntory Open and New South Wales Open in Australia; Rogers was dazzling once he got his act together starting with the Tournament Players Championship.

The year had a strange beginning. He was seventh in the Joe Garagiola-Tucson Open and fourth in the Bob Hope Desert Classic. Then his game nearly fell apart. He missed cuts in five of his next six starts. He only tied for 51st in the TPC, but it was there, at Sawgrass, that he could see his game taking shape again. Indeed it did, because he won the Heritage Classic the next week.

Always an aggressive player, he never could figure out why he didn't win more. Through his first six years, his only triumph was in the 1978 Bob Hope Desert Classic.

Bill started to play the game at age nine in Montgomery, AL, and was playing competitively by the time he was 13 and the family was living in Texarkana, Texas. Although his father and brother started him, it was Jerry Robinson, professional at Northridge Country Club in Texarkan, who taught him the fine points of the game.

While attending the University of Houston, he was a roommate of Bruce Lietzke and the latter nicknamed him the "Panther." As Bill recalls, "I was the jumpy type. I never wanted to miss anything.

Bill's father was a lieutenant colonel in the Air Force and from age three to six, he lived in Germany; from age six through eight, he lived in Morocco, North Africa. "Dad retired as a colonel and he still is a good player. He played in a lot of major Air Force tournaments when he was in

Clarence Rose

EXEMPT STATUS: 63th on 1985 money list **FULL NAME:** Clarence Haywood Rose

HEIGHT: 5' 8" WEIGHT: 165

BIRTH DATE: Dec. 8, 1957 BIRTHPLACE: Goldsboro, NC

RESIDENCE: Goldsboro, NC

FAMILY: Wife, Jan

COLLEGE: Clemson University

SPECIAL INTERESTS: All sports, video games

TURNED PROFESSIONAL: 1981 Q SCHOOL: Spring, 1981

CAREER EARNINGS: \$283,200

BEST-EVER FINISH: 2-1985 Southern Open.

MONEY & POSITION: 1981 - \$ 965 - 233 1983 - \$4 1982 - \$41,075 - 100 1984 - \$6

1983-\$45,271-109 1984-\$62,278-92 1985-\$133,610-63

BEST 1985 FINISHES: 2-Southern Open; T6-USF&G Classic; T9-Seiko-Tucson Match Play

Championship.

1985 SUMMARY: Tournaments entered - 35; in money - 22; top ten finishes - 3; stroke average - 71.73.

BEST 1985 STATISTICS: 3-birdies (387); 12-driving distance (270.5)

OTHER ACHIEVEMENTS: Winner 1979 North Carolina Amateur; was quarter-finalist U.S. Amateur in 1980, All-American in 1980.

Clarence Rose has been making steady progress since he joined the PGA TOUR in the Spring of 1981 and believes his higher level of patience has led to better course management.

The result is he has improved his money winnings each year. He made a big jump in 1985, going over the \$100,000 mark for the first time in his four full years on TOUR.

He enjoyed the best week of his career at the Southern Open where he started with a 64 and added three more rounds in the 60s to finish in second place, just two strokes behind his good friend, Tim Simpson.

"My level keeps going up and up," he said. "I've been getting in contention more often and if I can keep knocking on the door, everything will be fine."

He has shown an ability to play the more difficult courses well. On the tough Glen Abbey course in the Canadian Open two years ago, he had a tie for fifth place which was his best finish until the Southern Open.

Three years ago, he tied for sixth place in the Western Open on the rugged Butler National layout and that was after bogeys on each of the last two holes. "I guess I was thinking about the money," he said of the experience, "and I've learned you can't do that."

Regarding course management, he said, "I do try to go for birdies and I make a lot of them, but I'm also trying to cut back on my mistakes." He has had well over 300 birdies in each of the last three years. He's also one of the longer drivers on TOUR.

Clarence's father was a "very good golfer," and he started him at about age 12. "I played baseball all the time, but once I started into golf, that ended my days in baseball," he said.

He won his first junior tournament at age 14, the North Carolina State Jaycees. He went on to win the North Carolina State Amateur, too.

He gained All-American status while at Clemson and in June of 1981, he entered the PGA TOUR School. He qualified easily, gaining a tie for fourth at Walt Disney World. "My last year at Clemson," he said, "I started to think about the possibility of being on the TOUR. I knew that's what I wanted, so I left school and spent about eight months just getting ready for it."

Until he started on TOUR, he played from right to left, but he changed his game over and now favors the fade.

He constantly checks his weekly statistics, and through those numbers, he believes he is better able to diagnose his strengths and weaknesses.

Bill Sander

EXEMPT STATUS: 115th on 1985 money list

FULL NAME: William Knox Sander HEIGHT: 6' 2" WEIGHT: 185

BIRTH DATE: April 16, 1956 BIRTHPLACE: Seattle, WA

RESIDENCE: Seattle, WA FAMILY: Wife, Lisa

SPECIAL INTERESTS: Hunting, fishing, snow skiing, guitar. Q SCHOOL: Fall, 1977; TURNED PROFESSIONAL: 1977 Fall. 1984

CAREER EARNINGS: \$146,144.

BEST-EVER FINISH: T-4, 1985 Canadian Open.

1984-\$36,357-131 MONEY & POSITION: 1978-\$ 3,167-183 1981-\$11,034-165 1979-\$ 9,826-154 1982-\$ 7,993-179 1985-\$54,707-115 1983-\$ 9,416-181 1980-\$13,644-144

BEST 1985 FINISHES: T4-Canadian Open. T7-St.Jude Memphis Classic.

1985 SUMMARY: Tournaments entered-18; in money-11; top ten finishes-2; stroke average-72.02.

BEST 1985 STATISTIC: 39-putting (29.40).

OTHER ACHIEVEMENTS: Winner, 1976 United States Amateur. Three-time winner of Seattle City Amateur. Member 1977 U. S. Walker Cup team and World Amateur Cup team.

When Bill Sander joined the PGA TOUR in the Spring of 1978, he thought "here we go. This is going to be fun.

He had won the U. S. Amateur Championship the summer before at Bel-Air Country Club in Los Angeles. At age 19, he was one of the youngest in modern times to do so. The next year, he played on the Walker Cup and World Amateur Cup teams.

He did miss in his first attempt to obtain his TOUR card in the Fall of 1977 but made it easily

the next Spring

"My first tournament," he recalls vividly, "was the Western Open. I played beautifully and on the last day, I was paired with Andy Bean. Andy won the tournament and I won a nice check. I thought it was great.

The next week in Milwaukee, I played well again and was one-under par after 33 holes but I was shocked to discover I had missed the cut. The next week, I shot a 69 in the Moncay qualifier for the Quad Cities Open and didn't make it.

"That's when I said to myself, "Welcome to the TOUR'."
The years that followed were not kind to Bill. During his first six years, his best season was 1980 when he won \$13,644. It was a little better in 1984 as he earned \$36,357 but still finished 131st on the money list

Because of his ranking, his first start in 1985 was the Doral-Eastern Open at the end of February. He finished 81st and won only \$712. He was able to make five more starts through the U. S. Open in mid-June but he never went beyond 36 holes.

After the Open, Bill and his wife Lisa went to Charleston, SC to visit friends. "We played a few times and one day I said I was just going to go out and play like I used to play; get over the ball, pick the target and hit the ball. Don't worry about the mechanics of the swing."

On the Tuesday evening before the St. Jude Memphis Classic, he received a call saying he was in the tournament. Bill made the quick trip and, without a practice round, played in his new, relaxed manner and shot a seven-under par 65. He went on to tie for seventh place. The next week in the Canadian Open, he tied for fourth for his best-ever TOUR finish.

He used his new approach the rest of the year, playing by feel and not worrying about the

He used his new approach the rest of the year, playing by feel and not worrying about the technical aspects of the game. The end result was his best year, by far.

Bill started to play at age 13 when he was caddying at Inglewood Country Club in Seattle. In high school, he went from shooting in the high 70s as a sophomore to consistently breaking par as a junior. He won three straight Seattle City Amateur titles, the first as a 17-year old.

During his early years, Billy Derrickson, who was the head pro at Inglewood, helped him the most. When he came on TOUR, he started to listen to suggestions from everyone. It took him until last Spring to realize he had to play his own game.

When everything is going right, he prefers to play right to left. "I need to work on my driving accuracy," he said, adding that his iron play, plus chipping and putting, are the strongest parts of his game.

his game.

Gene Sauers

EXEMPT STATUS: 121st on 1985 money list

FULL NAME: Gene Craig Sauers HEIGHT: 5'8" WEIGHT: 150

BIRTH DATE: August 22, 1962 BIRTHPLACE: Savannah, GA

RESIDENCE: Savannah, GA

FAMILY: Single

COLLEGE: Georgia Southern

SPECIAL INTERESTS: Snow skiing, hunting, boating
TURNED PROFESSIONAL: 1984 Q SCHOOL: Fall, 1983

CAREER EARNINGS: \$ 85,063.

BEST-EVER FINISH: T4-1985 Buick Open

MONEY & POSITION: 1984-\$ 36,537-128 1985-\$ 48,526-121

BEST 1985 FINISH: T4-Buick Open

1985 SUMMARY: Tournaments entered -21; in money -12; top ten finishes -1; stroke average -71.86

BEST 1985 STATISTIC: 53-driving accuracy (.667)

OTHER ACHIEVEMENTS: Won Georgia State Open twice, once as an amateur. Winner of Trans America

Athletic Conference title.

Gene Sauers had to compete on the PGA TOUR the hard way last year—as a member of the 126-150 money list group. Still the youngster from Savannah, GA, was able to parlay his opportunities to play into a fully exempt status for this year.

When Gene joined the PGA TOUR in the Fall of 1983, he was the youngest man on the circuit and he struggled early in 1984 as he often did not get to play during the early part of the schedule.

Once the two-time Georgia State Open champion got his chance to play consistently towards the end of the season, he made the most of his chances.

His steady play down the stretch was highlighted by a T5 at Pensacola in the final event of the season. However, his \$36,537 left him about \$1,200 short of making the top 125 money winners and put him in a position of being well down on the priority rankings for 1985.

Was he discouraged? Not really.

"It was frustrating not to make it in 1984, but it was my first year and I thought I did well," said Sauers. "I was a little disappointed, but I figured I was the youngest guy out here and I was doing pretty well. I knew I had played well at the end of the year."

The 1985 season started out in similar fashion as the former Georgia Southern star didn't get to play often in the early going. In mid-season, though, Sauers got his chance to play regularly and capitalized with a strong three-week stretch that saw him finish in a T16 at Quad Cities, ϵ T4 at Buick and a T11 at the B. C. Open. His check for \$18,000 at Buick was the largest of his cameer and propelled him into the top 125 money winners, a position he would not relinquish.

"I think I did very well to make the top 125 after being down on the priority list and playing as little as I did," said a pleased Sauers.

"It was tough early in the year to sit around waiting and watching everyone on TV and wishing ${\bf 1}$ were playing."

Gene started in the game at age nine when he would tag along with his father and brother out to the golf course on the weekends.

"They'd bring along an extra club and I'd hit it around," Sauers recalls. "My brother was a good golfer (played collegiately at Columbus College) and I'd go out to practice with him and beat balls around.

"Joining the TOUR has been one of my goals since I was about 13 years old," he added. "I've accomplished that and now I've made the top 125. I'll just have to go on from here."

Still one of the youngest players on TOUR, this soft spoken young man from Georgia looks like he has a very promising future indeed.

Tony Sills

EXEMPT STATUS: 66th on 1985 money list

FULL NAME: Anthony Irvin Sills HEIGHT: 5' 10" WEIGHT: 150

BIRTH DATE: December 5, 1955 BIRTHPLACE: Los

Angeles, CA

RESIDENCE: Los Angeles, CA

COLLEGE: University of Southern California

SPECIAL INTERESTS: Running, weightlifting, basketball TURNED PROFESSIONAL: 1980 Q SCHOOL: Fall, 1982

CAREER EARNINGS: \$262,799

BEST-EVER FINISH: 3-1983 Texas Open.

1984-\$90,055-72 MONEY & POSITION: 1983-\$47,488-104

BEST 1985 FINISHES: T4-USF&G Classic, Southern Open; T5-St. Jude Memphis Classic, Pensacola

Open; T8-Georgia-Pacific Atlanta Classic; T10-Manufacturers Hanover

Westchester Classic.

1985 SUMMARY: Tournaments entered - 33; in money - 19; top ten finishes - 6; stroke average - 71.85.

BEST 1985 STATISTIC: 26-sand saves (.528).

OTHER ACHIEVEMENTS: Winner 1971 Los Angeles City Junior title; 1976 Southern California Amateur; 1981 Queen Mary Open; 1982 Coors (Kansas) Open.

If there ever was an award given for perserverance, surely Tony Sills would be a prime candidate.

He attempted to qualify for the PGA TOUR six times before he made it at the Tournament Players Club in the Fall of 1982. Twice, he remembers vividly, he missed in the finals by two shots. "That just told me I wasn't ready," he says.

"All through those years," he continued, "I was living on a dream. Playing on the TOUR was something I knew I was going to do. Now, I know dreams do come true!

Even his first year should serve as a lesson for those who are easily discouraged. Tony tied for 30th place in his first start, the Glen Campbell-Los Angeles Open. That was a great week because he is from Los Angeles, so many of his pals were there to see him perform.

In his next 10 tournaments, through the Georgia-Pacific Atlanta Classic, he failed to survive the 36-hole cut. There he was, through the first of June and with only one paycheck to show for his efforts.

In his last 15 starts, though, he only missed three times and it was the third-place in the Texas Open that assured him of a position among the leading 125 money winners. He had rounds of 67, 64, 69 and 67.

He returned last year to have his best season yet winning a total of \$15,255. He had six top 10 finishes and held the lead heading into the final round of the USF&G Classic, but struggled to a 73 and ended up in a T4.

"I wasn't generally pleased with the year, but I think I became a better player," said Sills. "My goal is to win and then win another. I'm not out here to make checks, I'm out here to win."

His first exposure to the game was as a five-year old. "My father started to play for health reasons. The doctor encouraged him because of the exercise he needed, so I started to follow him around."

During those years when he was attempting to get on the TOUR, he said, "I had a lot of different jobs. I stayed at home with my parents to keep expenses down, but I did everything from delivering pizzas to grinding clubs in Jerry Barber's golf factory.

"I even worked for a beer distributor, but my best job was at the Los Angeles Country Club. I worked part time on the driving range, so that I could have a half day to practice. During those years, I lived on practically nothing money-wise. I was determined to see this thing through."

He has had to overcome serious physical problems even to play the game, so serious, in fact, that many others would have turned and gone in another direction.

When he is playing well, he prefers a slight draw. "I'm not long off the tee," he said, "but I've always been pretty accurate. My putting needs to improve and it has improved."

Jim Simons

EXEMPT STATUS: 105th on 1985 money list

FULL NAME: James Bradley Simons HEIGHT: 5' 101/2" WEIGHT: 170

BIRTH DATE: May 15, 1950 BIRTHPLACE: Pittsburgh, PA

RESIDENCE: Tequesta, FL

FAMILY: Wife, Sherry; Bradley (1/15/77); Sean (10/14/80); Ryan

(2/24/83).

COLLEGE: Wake Forest University (1972)

SPECIAL INTERESTS: Brokerage Business

TURNED PROFESSIONAL: 1972 Q SCHOOL: Fall 1972
CAREER EARNINGS: \$916,304 PLAYOFF RECORD: 0-3



TOUR VICTORIES: 1977 First NBC New Orleans Open. 1978 Memorial Tournament. 1982 Bing Crosby

(TOTAL: 3) National Pro-Am.

 MONEY & POSITION:
 1972-\$ 2,030-248
 1977-\$ 81,397-34
 1982-\$116,767-32

 1973-\$26,483-93
 1978-\$ 90,218-26
 1983-\$ 57,667-89

 1974-\$30,710-87
 1979-\$ 76,350-50
 1984-\$ 86,458-74

 1975-\$47,724-50
 1980-\$ 85,527-48
 1985-\$ 65,218-105

 1976-\$44,727-62
 1981-\$109,210-33

BEST 1985 FINISH: T6-Hawaiian Open.

1985 SUMMARY: Tournaments entered - 21; in money - 14; top ten finishes - 1; stroke average - 71.97.

BEST 1985 STATISTIC: 32-sand saves (.523).

OTHER ACHIEVEMENTS: 1971 Walker Cup team. 1971, 1972 Collegiate All-American. 1971, 1972, low amateur, U. S. Open. Player Director on PGA TOUR Policy Board, 1981-1983.

There are two sides to the Jim Simons story. While he has enjoyed fine success on the PGA TOUR, winning three times through the 1985 campaign, a new career continues to blossom.

He also is a second vice-president and financial consultant with Shearson/Lehman/American Express and since 1980, has been spending more and more time in the brokerage business. He has specialized in managed money, using the best people in a particular product area. The majority of his time now is spent studying equity fund managers and computerized managed commodity programs.

His two most productive years on the TOUR came in 1981 and 1982 when he earned more than \$100,000 each year and one of his more important victories came in 1982 when he overtook Craig Stadler the last day of the Bing Crosby National Pro-Am and won by two strokes.

It was there he revealed he is "legally blind" with proper corrective lenses. At the Crosby, he wore two contacts over the left eye – a soft lens against the eye and a hard lens over the soft one – to correct vision and astigmatism

Jim's initial victory was in the 1977 First NBC-New Orleans Open and then he won the 1978 Memorial Tournament in a rather suspenseful style. Five times in the last seven holes, he saved par with one-putts; and, at the final hole, he made a 21-footer for par to win by one.

He has lost three tournaments in playoffs and one was in 1984 to John Mahaffey in the Bob Hope Classic. A shoulder injury at the Los Angeles Open put him on the sidelines for nearly four months.

Jim Simons will be the first to say that his early years on the PGA TOUR were not up to expectations. He probably won't mention, however, that he was hampered with physical allments. He had tendonitis in his left wrist, but more painful was his left shoulder which was diagnosed as a "looseness in the joint—a minor dislocation."

Simons was graduated from the Fall 1972 PGA TOUR Qualifying School and did not have an opportunity to compete in many events. During his first year he was in considerable pain, mainly, it developed, because his injury had not yet been diagnosed properly.

Jim's father started him in golf at Butler, Pa., Country Club at the age of nine. He started competition at the age of 13 and his progress was rapid. He first enrolled at the University of Houston but, after a year, transferred to Wake Forest. He was on the 1971 Walker Cup team and remained overseas for the 1971 British Amateur, reaching the final round where he lost to Steve Melnyk.

Scott Simpson

EXEMPT STATUS: 1984 tournament winner

FULL NAME: Scott William Simpson HEIGHT: 6' 2" WEIGHT: 180

BIRTH DATE: Sept. 17, 1955 BIRTHPLACE: San Diego, CA RESIDENCE: San Diego, CA; plays out of Makaha Valley, Oahu,

FAMILY: Wife, Cheryl; Brea Yoshiko (10/10/82)

COLLEGE: Univ. of Southern California (1978, Business

Administration)

SPECIAL INTERESTS: Music, jogging, family activities, karate. TURNED PROFESSIONAL: 1977 Q SCHOOL: Fall, 1978 CAREER EARNINGS: \$1,014,102 PLAYOFF RECORD: 0-1 TOUR VICTORIES: 1980 Western Open. 1984 Manufacturers

Hanover Westchester Classic. (TOTAL: 2)

1982-\$146.903-24 MONEY & POSITION: 1979-\$ 53,084-74

1983-\$144 172-38 1980-\$141,323-24 1981-\$108,793-34 1984-\$248,581-22

BEST 1985 FINISHES: 3 - MONY-Tournament of Champions; T3-Anheuser-Busch Classic; T6-Georgia-Pacific Atlanta Classic; T7-Los Angeles Open; T9-Hawaiian Open

1985 SUMMARY: Tournaments entered - 26; in money - 22; top ten finishes - 5; stroke average - 71.09.

BEST 1985 STATISTIC: 12-driving accuracy (.729).

OTHER ACHIEVEMENTS: Winner 1976 and 1977 NCAA Championships Winner,1976 Porter Cup. Winner 1975 and 1977 PAC-8 Championships. Member, 1977 Walker Cup Team, Collegiate All-American 1976 and 1977. Winner of California and San Diego junior titles. Winner 1979, 1981 Hawaii State Open. Winner 1984 Chunichi Crowns

(Japan), Dunlop Phoenix (Japan).

Scott Simpson is one of those players who quietly goes about his business and lets his golf game do the talking. And, when his game starts talking everyone notices.

Such was the case at the Manufacturers Hanover Westchester Classic in June of 1984. Scott stayed close to the lead through the first three rounds and then played one of the great rounds of his career. He shot a six-under par 65 in the heat and humidity and won by five strokes.

It was his only victory of the year, but he played very well for most of the season. "I started a little slow," he said, "and then decided to work on the mental part of the game. At that point, everything started to come together. I was more relaxed on the course."

Crowns title. He came back to the U.S. and proceeded to have his finest year by far. He said his first victory on the TOUR came as something of a surprise. It was on the tough Butler National course in the 1980 Western Open. He took the lead after the second day and never was headed, as he posted four rounds of par or better.

He felt the breakthrough came in Japan in late April of 1984 when he won the Chunichi

"My game was improving," he recalls, "and I knew if I continued to improve, I eventually would win. All of a sudden, I made the big move and won. Yes, I was surprised."

He played exceptionally well in the 1982 Tournament Players Championship, finishing in a tie for second with Brad Bryant, two strokes in back of Jerry Pate. He was one-stroke behind when the last round started, but seemed to fall out of contention with three first nine bogeys the last afternoon. However, he came on very strong to birdie each of the last three holes.

Scott had an excellent amateur record, winning the National Collegiate titles in 1976 and 1977 for the University of Southern California. "It was after I won it the first time that I thought I would make a career in golf, and someday turn professional. I felt if I could win over a field such as that, then maybe I had a chance."

He also won two PAC-8 titles for the Trojans and was a member of Uncle Sam's Walker Cup team in 1977. He seemed to be a sure thing.

Yet, he met the disappointment that so many young players have had to face, twice failing to make it through the TOUR's tough Qualifying School. He finally made it the third time, in the Fall

Scott started in the game as a caddy at age nine for his father, a scratch handicapper in the San Diego area in those days. He was 10 when he entered his first tournament and in the 10-andunder division, Jack Renner was the victor, but Scott tied his brother for fifth. He knew then that he liked the competition.

1985-\$171,245-39

Tim Simpson

EXEMPT STATUS: 1985 tournament winner

FULL NAME: Timothy Jay Simpson HEIGHT: 5' 101/2" WEIGHT: 175

BIRTHPLACE: Atlanta, GA BIRTH DATE: May 6, 19956

RESIDENCE: Atlanta, GA

FAMILY: Wife, Kathy; Christopher (1/5/84).

COLLEGE: University of Georgia

SPECIAL INTERESTS: Reading, fishing, hunting, exercise and

charity work

TURNED PROFESSIONAL: 1977 Q SCHOOL: Spring, 1977

CAREER EARNINGS: \$647,306.

TOUR VICTORIES: 1985 Southern Open.

(TOTAL: 1)

MONEY & POSITION: 1977-\$ 2,778-193 1980-\$27,172-112 1983-\$ 96 419-59 1978-\$38,714- 78 1981-\$63,063- 70 1984-\$157.082-41 1979-\$36,223-106 1982-\$62,153-72 1985-\$164,702-44

BEST 1985 FINISHES: 1-Southern Open; T3-Greater Milwaukee Open; T5-Pensacola Open;

T8 - Georgia-Pacific Atlanta Classic

1985 SUMMARY: Tournaments entered - 31; in money - 23; top ten finishes - 4; stroke average - 71.10.

BEST 1985 STATISTIC: 5-birdies (364).

OTHER ACHIEVEMENTS: 1976 Southern Amateur champion; All-Southeastern Conference and All-American at Georgia. Winner of Georgia and Atlanta Juniors Titles; 1981 World Under-25 Championship (France). Winner, 1981 and 1984 Georgia State Open.

There may never be another week on the PGA TOUR for Tim Simpson to compare with the one he experienced during the Southern Open last October. It was the week when he took the final step and won his first tournament after eight years of trying.

Tim has always had the talent to succeed—and he has been successful—but if there was any one thing that kept him from the winner's circle, it probably was his putting. For several years, his mental approach was found lacking on occasions, too.

A keen student of psychology, he has been working with Dr. Bob Rotella, the sports psychologist. In fact, they have become close friends.

It was Rotella who told him, "from my observations and from what I've heard from others, the one missing link in your game now is your putting." He stressed the need for Tim to relax more. "You get over the ball," he said, "and you grind on every one. You're too intense."

Tim grins when he tells the story. "And you know," he adds, "Bob was right."

Certainly Tim has all the shots. He is regarded by his peers as one of the better ball strikers on TOUR. He plays with the agressiveness of a Lanny Wadkins and the tenacity of a Hale Irwin. Just as important, he has never been afraid of hard work. He'll spend as much time on the practice tee as anyone.

During the week of the Southern Open at the Green Island Country Club, the hard work and dedication paid off. His shotmaking was superb. In fact, after he shot 12-under par 64-64—128 the first two days, he said, "In the 22 years I've been playing golf, I've never hit the ball better. I haven't missed a shot in two days."

He held the Southern Open lead through the third and fourth rounds, holding off the challenge of Clarence Rose. When it was over, he said, "I've never been in a tournament and in a position to win, as I was today, and had the inner-peace through the last round that I had here. It's something I can't explain.

Tim's father, Jack, started him in the game as a seven-year old and he went on to win junior championships of Atlanta and Georgia. "I owe a lot to my father," he said. "He worked hard so I could afford to play and he has always stood behind me. He has been the guiding force in my life."

Another who helped to mold his game is Art Kraft Jr., the pro at the Ansley Country Club in Atlanta.

Another who helped to mold his game is Art Krait Jr., the pro at the Ansiey Country Club in Atlanta. "I've been working with Art since I was 15-years old," Tim said.

Tim went on to the University of Georgia and earned all-Southeastern Conference and All-America honors. He won the Southern Amateur in 1976. In the Spring of 1977, he earned his player's card but only collected \$2,778 through the end of the year. He upped his earnings to \$38,714 for his first full year

His game started to blossom two years ago when he compiled six top 10 finishes and earned \$157,082. Among his strong finishes were a tie for second in the Danny Thomas-Memphis Classic and a tie for third in the Georgia-Pacific Atlanta Classic. Before many of his hometown friends, he shot 68-67 for the last two rounds at the Atlanta Country Club.

Those who know Tim also know there are two other people who helped to turn his career around, his wife, Cathy, and son, Christopher. "There isn't any way I can tell you what they have meant to me. They gave me a purpose to my life," he said proudly.

Joey Sindelar

EXEMPT STATUS: 1985 tournament winner

FULL NAME: Joseph Paul Sindelar HEIGHT: 5' 10" WEIGHT: 185

BIRTHPLACE: Ft. Knox, KY BIRTH DATE: March 30, 1958

RESIDENCE: Horseheads, NY FAMILY: Wife, Suzanne Lee

COLLEGE: Ohio State University (1981, Education)

SPECIAL INTERESTS: Collecting golf clubs, all sports, fishing TURNED PROFESSIONAL: 1981 Q SCHOOL: Fall, 1983

CAREER EARNINGS: \$399,290

TOUR VICTORIES: 1985 Greater Greensboro Open, B. C. Open

MONEY & POSITION: 1984-\$116.528- 59 1985-\$282.762- 12

BEST 1985 FINISHES: 1—Greater Greensboro Open, B. C. Open; T3—Anheuser-Busch Classic; T7—Colonial NIT, Bank of Boston Classic; 9—Southern Open; 10—MONY Tourna-

ment of Champions

1985 SUMMARY: Tournaments entered - 33; in money - 28; top ten finishes - 7; stroke average - 71.38

BEST 1985 STATISTICS: 1-birdies (411): 3-eagles (11): 4-driving distance (274.8)

OTHER ACHIEVEMENTS: Winner 1972 New York State Junior, 1980 New York State Amateur and 1981 New York State Open championships. Member 1979 NCAA Championship team for Ohio State. Winner of 10 collegiate titles, including 1981 Big Ten championship by 12 strokes. Three-time All-American and named 1981 Ohio State

Winning a tournament was Joey Sindelar's goal last year on the PGA TOUR. He achieved his second year goal and then went one further.

"I was on line with my basic goals until I won the B.C. Open," Sindelar said. "Winning at home made 1985 into a special year. That win put me over the goals I had established for myself."

When he talks of his golf game and his goals, he always says, "we" Hell tell you, "We talked it over and decided ... " The other party in the "we" is his father, the man who first put a club in Joey's hands when he was six years old. He's still the man Joey goes to when he needs help on almost anything

"My Dad always stressed that if anything is worth doing it's worth doing right. He's always been behind everything I've done. When I was playing basketball in high school, and wanted some

extra practice, he would make certain we could get in the gym at night."

Joe, Sr., a postal employee in Horseheads for 33 years, was a scratch handicapper a few

years ago, Joey proudly points out.

Through high school, Joey also knew that if he was going to go to college, it would have to be on a scholarship, so he worked extra hard on his golf game. There were offers, but he decided on Ohio State because "I had met a few of their players when I would go to amateur tournaments, and they were really nice to me. And, I wanted to go somewhere close to home where they played major college football and basketball and had other good programs.

The fact that Jack Nicklaus, Tom Weiskopf and Ed Sneed had played for Ohio State helped

to influence me, too," he added with a smile.

He was devastating for the Buckeyes. He won 10 collegiate events and in 1981, he won the Big Ten championship by 12 strokes. He was named Ohio State's Athlete-of-the-Year in 1981.

Along the way, he managed to sweep the New York State titles - Junior, Amateur and Open championships.

The PGA TOUR was his goal, though, and he made it through the Qualifying School in the Fall of 1983, finishing in a tie for third.

He was successful right from the start of 1984 winning nearly \$18,000 on the West Coast swing. His first start in Florida was the Honda Classic and he finished fifth, collecting another \$20,000.

He went on to win over \$100,000 in his rookie campaign, but he rocketed to stardom last year when he won twice and picked up \$282,762 to finish 12th on the money list.

His first win came at the Greater Greensboro Open when he holed an eight-foot par-saving putt on the 72nd hole to win by one and then later in the year he won again at the B. C. Open edging Mike Reid for the title in front of his hometown fans.

The personable Sindelar looks to be a player with no limitations and the sky is the limit for this young golfer.

Jeff Sluman

EXEMPT STATUS: 78th on 1985 money list

FULL NAME: Jeffrey G. Sluman HEIGHT: 5' 7" WEIGHT: 135

BIRTH DATE: September 11, 1957 BIRTHPLACE: Rochester,

NY

Titleist

RESIDENCE: Rochester, NY; plays out of Oak Hill CC

FAMILY: Single

COLLEGE: Florida State University (1980, Finance)
SPECIAL INTERESTS: Bowling, reading, table tennis

TURNED PROFESSIONAL: 1980 Q SCHOOL: Fall 1982;

Fall 1984

CAREER EARNINGS: \$114,166

BEST-EVER FINISH: T5-1985 Greater Greensboro Open, Southwest Golf Classic.

MONEY & POSITION: 1983-\$ 13,643-171 1984-\$ 603-281 1985-\$100,523- 78

BEST 1985 FINISHES: T5-Greater Greensboro Open, Southwest Golf Classic; T7-Kemper Open;

T10-Southern Open.

1985 SUMMARY: Tournaments entered -25; in money -18, top ten finishes -4; stroke average -71.65

BEST 1985 STATISTIC: 51-par breakers (.180).

OTHER ACHIEVEMENTS: Winner of 1985 Tallahassee Open of TPS... Winner of 1980 Metro Conference

championship.

When Jeff Sluman was introduced to the game of golf at an early age, he had no goals or aspirations to be a professional golfer. In fact, he didn't decide to become professional until much later in his life.

Started in the game by his family at age four, Sluman didn't even think about turning pro until after his senior year at Florida State University. After a solid collegiate career that saw him win the Metro Conference title, Sluman opted for a career in golf.

"I didn't really decide to turn pro until I graduated from Florida State," remembered Sluman.
"I had played well at FSU and had qualified for the U.S. Open as an amateur, so I decided to give it a try. I didn't want to be 35 and wonder what if, so I turned pro."

Sluman turned professional in 1980 and in the Fall of 1982 he earned his PGA TOUR card. However,

Sluman turned professional in 1980 and in the Fall of 1982 he earned his PGA TOUR card. However, he won only \$13,643 in 1983 and finished 171st on the money list and lost his playing privileges.

After sitting out the 1984 season, Sluman returned to the Qualifying Tournament in the Fall of 1984 and posted rounds of 74-74-69-70-74-72 — 433 to finish 23rd and regain his player's card.

The start of the 1985 season was a slow one for the Rochester, NY, native, but at the Greater Greensboro Open, his fortunes changed. He led the field through 36-holes and eventually finished in a tie for fifth picking up the largest check of his career, \$13,560.

Approximately one month later, Sluman demolished the Killearn G&CC course to win the Tallahassee Open on the Tournament Players Series with a score of 19-under par 269. During that tournament he fired three rounds of 65 and beat Gary Player and former FSU teammate Kenny Knox by one stroke.

The win was worth \$36,000 to Sluman, but it did something much more important for him—it gave him the confidence he needed.

"After leading the GGO and winning on the TPS, I gained a little more confidence in my abilities," said Sluman. "I found that I felt a little more comfortable on the weekends—not totally at ease, but much more comfortable."

"We had a good field at Tallahassee and when I played well the next week, it just had a snowball effect on my game," he added. "I'd like to try and regain that feeling of confidence."

Sluman went on in 1985 to have several other strong finishes including a T5 at the Southwest Golf Classic and a T7 at the Kemper Open and easily kept his playing card by winning \$100,523 and finishing 78th on the 1985 Official Money List.

It would seem that the young man from New York has found a home on the PGA TOUR for many years to come.

Mike Smith

EXEMPT STATUS: 47th on 1985 money list.

FULL NAME: Michael Earl Smith
HEIGHT: 5' 11" WEIGHT: 170

BIRTH DATE: August 25, 1950 BIRTHPLACE: Selma, AL

RESIDENCE: Selma, AL COLLEGE: Brevard College

SPECIAL INTERESTS: Horseback riding, skiing, billiards, hun-

ting, fishing.

TURNED PROFESSIONAL: 1973 Q SCHOOL: Spring, 1980,

and Fall, 1983.

CAREER EARNINGS: \$234,902

BEST-EVER FINISH: 2-1985 Panasonic Las Vegas Invitational

MONEY & POSITION: 1980-\$ 508-246 1982-\$13,749-161

1981-\$19,682-134 1983-Did not play

1984-\$ 42,045-116

1985-\$158,918- 47

BEST 1985 FINISHES: 2-Panasonic Las Vegas Invitational; 5-Sea Pines Heritage Classic.

1985 SUMMARY: Tournaments entered-28; in money-14; top ten finishes-2; stroke average-72.04.

OTHER ACHIEVEMENTS: Two-time winner of Alabama State Junior and Jaycee Junior titles. Winner, 1968
Dixie Junior; 1971 National Junior College tournament.

Mike Smith found it hard to believe. He had just finished second in the Panasonic-Las Vegas Invitational—thanks to a last-day 66—and his reward was a check for \$102,600. That was more than he had won in a lifetime on the PGA TOUR.

"What it did," he said, "was let me buy a home and lead a more normal life."

A month later, he finished fifth in the Sea Pines Heritage Classic and went on to have a most profitable season; one that he thought was possible but not certain he would ever attain. After spending a lot of years travelling around the country on the mini-tour circuit, he knows now he has found a home—on the PGA TOUR.

His first real success on the main TOUR came in the 1984 Byron Nelson Classic. He finished in a tie for sixth place and that was the cornerstone around which he built a good year. He finished 116th on the money list and thus was exempt for last year.

"That tournament turned my whole year around," he said. "It let me know I could play out here." Later in the year, he tied for eighth place in the Bank of Boston Classic.

"I got rid of my duck hook," he said, and that's what led to his improved play. "I could play well for 15 holes but hit duck hooks on the other three and took double bogeys. Now, if anything, I fade the ball."

Mike started to play golf at age 12. "I was visiting my grandmother in the hospital in Selma (AL). When I was coming out, I saw a couple of friends of mine playing golf on the course across the street. So, I went over and asked if I could play along."

He was in his first competition as a 14-year old and went on to win the Alabama State Junior title twice. He also won the State Jaycee Junior title twice and also the Dixie Junior Championship.

Bud Burns, the head professional at Selma Country Club, has helped him the most through the years, but when he went to Brevard College in Florida for two years, Floyd Horgan, the coach there, and John Redman, worked on refining his game.

"After that, I went on the mini-tours," he said. "I tried to get my PGA TOUR card six-or-seven times, but didn't make it until the Spring of 1980."

He added, "I like every course we play on the TOUR, but I suppose Hattiesburg might be my favorite (site of the Deposit Guaranty Classic). I've lost twice there in playoffs (to Lance Ten Broeck in 1984 and to Tom Jones in 1982)."

During his early not-so-successful years on the TOUR, he said he spent too much time sightseeing instead of paying attention to his game. Hopefully, he said, that part's behind him now.

J. C. Snead

EXEMPT STATUS: 104th on 1985 money list

FULL NAME: Jesse Carlyle Snead HEIGHT: 6' 2" WEIGHT: 200

BIRTH DATE: Oct. 14, 1941 BIRTHPLACE: Hot Springs, VA

RESIDENCE: Hot Springs, VA and Ponte Vedra Beach, FL

FAMILY: Wife Sue Bryant; Jason (10/10/78)

COLLEGE: East Tennessee State University

SPECIAL INTERESTS: Fishing, hunting, farming

TURNED PROFESSIONAL: 1964 JOINED TOUR: 1968 CAREER EARNINGS: \$1,561,455 PLAYOFF RECORD: 2-1

TOUR VICTORIES: 1971 Tucson Open, Doral-Eastern Open. (TOTAL: 7) 1972 Philadelphia Classic. 1975 Wickes-

Andy Williams San Diego Open. 1976 Andy Williams San Diego Open, Kaiser Interna-

Amana

tional. 1981 Southern Open.

MONEY & POSITION: 1968-\$ 690-280 1974-\$164,486- 6 1980-\$ 76,791- 54 1969-\$ 10,640-121 1975-\$ 91,822-17 1981-\$126,175- 26 1970-\$ 11,547-122 1976-\$192,645-6 1982-\$ 96,756- 40 1971-\$ 92,929- 17 1977-\$ 68,975-46 1983-\$111,895- 51 1972-\$ 87,435- 22 1978-\$ 63.561-47 1984-\$ 66,224- 88 1973-\$103,601- 14 1979-\$129.585-24 1985-\$ 65,697-104

BEST 1985 FINISHES: T7-Manufacturers Hanover Westchester Classic; T8-Texas Open.

1985 SUMMARY: Tournaments entered - 29; in money - 18; top ten finishes - 2; stroke average - 71.56.

BEST 1985 STATISTIC: 33-greens in regulation (.670).

OTHER ACHIEVEMENTS: 1971, 1973 and 1975 Ryder Cup team. 1973 Australian Open champion. Cowinner 1980 Jerry Ford Invitational.

J.C. Snead has been known for years as one of the better shot-makers on the TOUR and, as a result, he has enjoyed considerable success. More-and-more these days his name also is being mentioned as one of the better "teachers" in the game. You hear more players who say they went to J. C. for help and he gives of his time willingly.

Those who know J. C. well, know him as a fellow with a great sense of humor and a heart as big as all-outdoors. However, with a touch of brusqueness and a sly smile, hell deny it all.

He managed two top 10 finishes last year and the year before, he finished third in the Honda Classic, one stroke out of the Bruce Lietzke-Andy Bean playoff. He may not be as long off the tee as he once was and may not hole as many putts, but he still has the game to challenge at any time.

Certainly one of the game's more colorful people, J. C. has a reputation of occasionally shying away from interviews, but those who follow the game closely know that once they take a few minutes to chat with him, they will be rewarded with one of the better stories of the day.

He has a wonderful sense of humor. Several years ago, he decided he wanted to go by his full name, Jesse Carlyle. After a few weeks of not playing well, he informed everyone he was going back to using J. C. because 'Jesse Carlyle hasn't been playing worth a damn."

One of his strongest loves is hunting, and he will spend hours in search of game, especially around his home area of Hot Springs, Va. J. C. and his wife Sue also have a home at Sawgrass in Ponte Vedra Beach, Fla.

In 1978, when his earnings dipped to \$63,561, he suffered a broken bone in his wrist in a farming accident in Hot Springs and was off the TOUR for seven weeks. It happened shortly after he tied for second in the U. S. Open.

Jesse Carlyle, although constantly mentioned as the nephew of the legendary Sam Snead, stands on his own performance record. He was a superb athlete in other sports while growing up in Hot Springs, and at one time, sought a career in baseball. He was in the Washington Senators' farm system before turning to golf as a career in 1964.

He worked for head pro Charlie Beverage at the Century Country Club in Westchester County, N.Y. while twice failing to pass the PGA TOUR Qualifying Test. It was a total of four years before he earned his card in 1968. Following three so-so years, J. C. burst into prominence in 1971 by winning twice in a three-week period, at Tucson and Doral, immediately before and after the PGA Championship at Palm Beach Gardens, Fla.

Sam Snead

EXEMPT STATUS: Winner, 1942 PGA Championship

FULL NAME: Samuel Jackson Snead HEIGHT: 5' 11" WEIGHT: 185

BIRTHPLACE: Hot Springs, VA BIRTH DATE: May 27, 1912

RESIDENCE: Hot Springs, VA.

FAMILY: Wife, Audrey; Sam, Jr. (6/30/44); Terrance (5/27/52).

TURNED PROFESSIONAL: 1934 JOINED TOUR: 1937

SPECIAL INTERESTS: Hunting, fishing

CAREER EARNINGS: \$620,126 PLAYOFF RECORD: 8-6 TOUR VICTORIES: 1936 Virginia Closed Professional. 1937 St.

Paul Open, Nassau Open, Miami Open, Oakland Open. 1938 Greensboro Open, In-



Paul Open, Nassau Open, Miami Open, Oakland Open, 1938 Greensboro Open, Inverness Four-Ball, Goodall Round Robin, Chicago Open, Canadian Open, White Sulphur Springs Open, 1940 Inverness Four-Ball, Canadian Open, Mami-Biltmore Four-Ball, Ontario Open, 1940 Inverness Four-Ball, Canadian Open, Anthracite Open, 1941 Canadian Open, St. Petersburg Open, North and South Open, Rochester Times Union Open, Henry Hurst Inv. 1942 St. Petersburg Open, PGA Championship, Cordoba Open, 1944 Richmond Open, Portland Open, 1945 Los Angeles Open, Guifport Open, Pensacola Open, Jacksonville Open, Virginia Open, Tulsa Open, 1946 Miami Open, Greensboro Open, Jacksonville Open, Virginia Open, World Championship, 1948 Texas Open, 1949 Greensboro Open, PGA Championship, Masters, Washington Star Open, Dapper Dan Open, Western Open, 1950 Texas Open, Miami Open, Greensboro Open, Inverness Four-Ball, North and South Open, Los Angeles Open, Western Open, Miami Beach Open, Colonial National Inv., Reading Open. 1951 Miami Open, PGA Championship, 1952 Inverness Four-Ball, Masters, Greenbrier Inv., All American, Eastern Open, Julius Boros Open 1953 Texas Open, Greenbrier Inv., Baton Rouge Open. 1954 Masters, Palm Beach Round Robin, 1955 Miami Open, Greensboro Open, Palm Beach Round Robin, Insurance City Open. 1956 Greenbrier Inv. Baton Rouge Open. 1958 Greenbrier Inv. 1959 Sam Snead Festival, 1960 Greensboro Open, De Soto Open 1961 Sam Snead Festival, Tournament of Champions. 1964 Haig and Haig Scotch Mixed Foursome Inv. 1965 Greensboro Open. Greensboro Open.

MONEY & POSITION: 1937 - \$10,243 - 3 1938 - \$19,534 - 1 1939 - \$ 9,712 - 2 1940 - \$ 9,206 - 3 1941 - \$12,848 - 2 1942 - \$ 8,078 - 3 1943 - \$ - 1944 - \$ 5,755 - 7 1946 - \$18,341 - 6 1947 - \$ 9,703 - 12 1948 - \$ 6,980 - 18 1949 - \$31,593 - 1 1950 - \$35,758 - 1 1951 - \$15,072 - 6 1952 - \$19,908 - 4 1953 - \$14,115 - 15	1954 - \$ 7,889 - 29 1955 - \$23,464 - 7 1956 - \$ 8,253 - 36 1957 - \$28,260 - 4 1958 - \$15,905 - 18 1959 - \$ 8,221 - 45 1960 - \$19,405 - 19 1961 - \$23,906 - 17 1962 - \$ 9,169 - 59 1963 - \$28,431 - 16 1964 - \$ 8,383 - 74 1965 - \$36,889 - 24 1966 - \$12,109 - 72 1967 - \$ 7,141 - 104 1968 - \$43,106 - 39 1969 - \$15,439 - 100 1970 - \$25,103 - 85	1971 - \$22,258 - 94 1972 - \$35,462 - 71 1973 - \$38,685 - 78 1974 - \$55,562 - 49 1975 - \$ 8,285 - 138 1976 - \$ 2,694 - 198 1977 - \$ 488 - 256 1978 - \$ 385 - 265 1978 - \$ 4,671 - 190 1980 - \$ - 1981 - \$ - 1982 - \$ - 1983 - \$ - 1984 - \$ - 1985 - \$ -	
--	--	---	--

SENIOR PGA TOUR SUMMARY

SENIOR PGA TOUR VICTORIES (13): 1964 ,1965 ,1967 ,1970 ,1972 ,1973 PGA Seniors. 1964 ,1965 ,1970 ,1972 ,1973 World Seniors. 1980 Golf Digest Commemorative Pro-Am; 1982 Legends of Golf (with Don January).

1985 SUMMARY: Tournaments entered - 13; top ten finishes - 1; stroke average - 73.35.

1985 EARNINGS: \$23,498

CAREER EARNINGS: (Regular/Senior TOURS combined): \$721,417.

OTHER ACHIEVEMENTS: Credited with 135 victories by independent record keepers. 1949 Player-of-the-Year. 1938, 1949, 1950, 1955 Vardon Trophy winner. 1937, 1939, 1941, 1947, 1949, 1951, 1953 and 1955 Ryder Cup team. Member winning World Cup team in 1956, 1960 and 1961 (won individual title in 1961). Shot age, then bettered it at 1979 Quad Cities (67-66). Member PGA Golf Hall of Fame, World Golf Hall of Fame.

Craig Stadler

EXEMPT STATUS: Winner, 1982 Masters Tournament

FULL NAME: Craig Robert Stadler HEIGHT: 5' 10" WEIGHT: 200

BIRTH DATE: June 2, 1953 BIRTHPLACE: San Diego, CA

RESIDENCE: San Diego, CA

FAMILY: Wife, Sue; Kevin (2/5/80); Christopher (11/23/82)

COLLEGE: University of Southern California

SPECIAL INTERESTS: Snow skiing, stock market, hunting TURNED PROFESSIONAL: 1975 Q SCHOOL: Spring 1976 CAREER EARNINGS: \$1,890,774 PLAYOFF RECORD: 2-1

TOUR VICTORIES: 1980 Bob Hope Desert Classic, Greater (TOTAL: 8) Greensboro Open. 1981 Kemper Open.

1982 Joe Garagiola-Tucson Open, Masters Tournament, Kemper Open, World Series of

Golf.1984 Byron Nelson Classic.

MONEY & POSITION: 1976-\$ 2,702-196 1983 - \$214 496 - 17 1977-\$42,949- 66 1981-\$218,829- 8 1984-\$324,241-8 1978-\$63,486- 48 1982-\$446,462- 1 1985-\$297,926-11 1979-\$73,392- 55

BEST 1985 FINISHES: 2—Bob Hope Classic (lost playoff), Hawaiian Open; T2—Greater Greensboro Open; T4—Los Angeles Open; T5—Byron Nelson Classic; T6—Masters Tournament; T7—MONYTournament of Champions; T8—Walt Disney World/Oldsmobile

1985 SUMMARY: Tournaments entered -24; in money -20; top ten finishes -8; stroke average -70.93.

BEST 1985 STATISTICS: 1-putting (28.63), par breakers (,218).

OTHER ACHIEVEMENTS: Winner, 1971 World Junior. Winner, 1973 U. S. Amateur, Member, 1975 Walker Cup team. All-American 1974 and 1975. Winner, 1978 Magnolia Classic, 1982 USA team vs. Japan. Winner, 1982 PGA TOUR Arnold Palmer Award as leading money winner, 1983 and 1985 Ryder Cup team. Winner, 1985 European

Whatever Craig Stadler accomplishes during the rest of his career, his followers will fondly remember 1982. It was the year he broke away from the field and went from being a good player

He won four times, starting the year by capturing the first event, the Joe Garagiola-Tucson Open. He won two of the year's more significant events, the Masters Tournament in a playoff over Dan Pohl and the World Series of Golf in a playoff over Raymond Floyd. His other victory was in the Kemper Open by an impressive seven strokes.

He won the Arnold Palmer Award as the leading money winner, as he earned \$446,462. Until this past year, only Tom Watson and Mark O'Meara had won more in a single season. He said there were two keys to his improved play. First of all, he drove the ball better than ever, sacrific-

ing some distance for accuracy and, secondly, he putted much better.

The combination has worked well for him the last two years. He won the Byron Nelson Classic in 1984 with a seven-under par 64 in the third round as the key. He also finished third three times,

including in the Tournament Players Championship

Last year, he led the Bob Hope Classic through the third and fourth rounds but Lanny Wadkins tied him the last afternoon with a 65 and then Lanny won the playoff with a birdie on the fifth extra hole. He also finished second in the Hawaiian Open and tied for second in the Greater Greensboro Open. It's interesting to note that he was 47-under par in the Hope and Hawaiian tournaments, yet finished second twice.

Although he joined the TOUR in the Spring of 1976, he didn't get his first victory until the Bob Hope Desert Classic in January of 1980. Later in the year, he added the Greater Greensboro Open title to his laurels.

Before turning professional in 1975, Craig compiled an excellent amateur record, highlighted by his victory in the 1973 U. S. Amateur Championship at the Inverness Club in Toledo. "I just made everything that week," he said.

He had given some thought to leaving the University of Southern California after that triumph, but changed his mind. He went on to be an All-America choice for the Trojans in 1974 and 1975 and was named to the 1975 Walker Cup team.

Craig first played the game at age five with the assistance of his father and really became interested at age "eight or nine." Along the way, he won such titles as the World Junior Championship, the San Diego City Amateur and the Southern California Interscholastic.

Payne Stewart

EXEMPT STATUS: 19th on 1985 money list

FULL NAME: William Payne Stewart WEIGHT: 175 HEIGHT: 6'1-

BIRTH DATE: Jan. 30, 1957 BIRTHPLACE: Springfield, MO

RESIDENCE: Heathrow, Lake Mary, FL

FAMILY: Wife, Tracey Ferguson; Chelsea (11/13/85)

COLLEGE: Southern Methodist University (1979, Business)

SPECIAL INTERESTS: Hunting, fishing, cooking

TURNED PROFESSIONAL: 1979 Q SCHOOL: Spring, 1981

CAREER EARNINGS: \$805,420 PLAYOFF RECORD: 0-2

TOUR VICTORIES: 1982 Quad Cities Open. 1983 Walt Disney

(TOTAL: 2) World Classic.

MONEY & POSITION: 1981-\$13,400-157 1982-\$98,686- 38 1983-\$178,809-25

1984-\$288.795-11

1985-\$225,729-19

BEST 1985 FINISHES: 2-Byron Nelson Classic (lost playoff); T4-Houston Open, Walt Disney

World/Oldsmobile Classic; T5-Bing Crosby Pro-Am, U. S. Open; T6-Southern

1985 SUMMARY: Tournaments entered - 27; in money - 24; top ten finishes - 6; stroke average - 70.82.

BEST 1985 STATISTICS: 6-eagles (10); 8-scoring average (70.82).

OTHER ACHIEVEMENTS: 1982 Magnolia Classic. Co-champion, 1979 Southwest Conference. 1979 All-

America. 1979 Missouri Amateur champion. 1981 Indian and Indonesian Open winner on Asian tour; third in Asian Order of Merit, 1981. Winner, 1982 Tweed

Head Classic in Australia. Third in Australian Order of Merit, 1982.

It was an amusing incident at the time. When Payne Stewart started to walk into the News Center at the 1983 Walt Disney World Classic, the security guard stopped him, informing him caddies were not permitted inside unless invited.

As usual, Payne was wearing his plus-fours and cap, which also happens to be the traditional garb of the Disney caddies. By Sunday night, the security people knew all about Payne Stewart. He was the victor by two strokes over Nick Faldo and Mark McCumber. It was the second victory of his career-the first being the 1982 Quad Cities Open.

In his pastel plus-fours, argyle socks and cap, Payne certainly has become the most colorful dresser on TOUR. It has reached the point where people now ask him what he is going to wear

He enjoyed his best money year by far in 1984 and, although he did not wir, he was a consistent challenger. His best opportunity came in the Colonial National Invitation where he lost in a playoff to Peter Jacobsen. His \$288,795 for the year was the most money ever won by a player without a victory at the time.

Last year, he was leading the Byron Nelson Classic by two strokes with one hole to play, but he suffered a double bogey and dropped into a tie with Bob Eastwood. He then lost the playoff.

Payne always knew he wanted to be a professional golfer. His father introduced him to the game at the age of four. Bill Stewart was an accomplished player and he was proud of his son's accomplishments.

They were very close. So, last year was a difficult one for Payne as his father died of cancer. "He was a big, big influence on my career," Payne says.

Paynes golfing career progressed in an orderly fashion through junior programs, high school and finally to a golf scholarship at Southern Methodist University. While there, Payne won several collegiate events, including the 1979 Co-Championship of the Southwest Conference. Quite simply, he was on a roll when he finished school, and he felt confident he was ready to conquer the PGA TOUR.

As so many others before him, Payne failed at the Qualifying School in the Fall of 1979. A two-year stint in Asia (1980-81) proved to be just what the doctor ordered.

With victories in the 1981 Indian and Indonesian Opens under his belt, plus his marriage to an Australian girl he met while in Malaysia, Payne returned to the U.S. to attend the 1981 Spring Q School. This time he was successful, and it was off to the "main event."

Dave Stockton

EXEMPT STATUS: Winner, 1976 PGA Championship.

FULL NAME: David Knapp Stockton HEIGHT: 5' 111/2" WEIGHT: 175

BIRTH DATE: Nov. 2, 1941 BIRTHPLACE: San Bernardino, CA

RESIDENCE: Mentone, CA

FAMILY: Wife, Catherine Fay; David Bradley (7/31/68); Ronald

Edwin (9/16/70)

COLLEGE: University of Southern California (1964, General

Management)

SPECIAL INTERESTS: Hunting and fishing

TURNED PROFESSIONAL: 1964

CAREER EARNINGS: \$1,191,587

PLAYOFF RECORD: 0-1

TOUR VICTORIES: 1967 Colonial National Invitation, Haig Scotch Foursome (with Laurie Hammer). 1968
(TOTAL: 11) Cleveland, Milwaukee. 1970 PGA Championship. 1971 Massachusetts. 1973 Milwaukee.
1974 Glen Campbell Los Angeles, Quad Cities, Sammy Davis-Hartford 1976 PGA

Championship.

MONEY & POSITION: 1964-\$ 1,203-167 1972-\$ 66,342- 34 1980-\$23,652-118 1965-\$ 5,410- 99 1966-\$ 10,115- 82 1973-\$ 96,207- 16 1981-\$25,747-117 1974-\$155,105- 6 1982-\$20,676-149 1967-\$ 54,333- 19 1975-\$ 72,885- 28 1983-\$11,204-177 1968-\$100,402- 14 1976-\$ 94,973- 27 1984-\$33,613-135 1969-\$ 70,707- 26 1977-\$ 58,328- 53 1985-\$ 8,294-186 1970-\$108,564- 12 1978-\$ 65,016- 46 1971-\$ 85,738- 19 1979-\$ 35,601-107

BEST 1985 FINISHES: T36—Phoenix Open. (Also, runner-up in Seattle-Everett Open on Tournament Players Series).

1985 SUMMARY: Tournaments entered-16; in money-7; top ten finishes-0; stroke average-72.85.

OTHER ACHIEVEMENTS: 1970 and 1976 World Cup team. 1971 and 1977 Ryder Cup team. 1975 and 1976, Player Director, Tournament Policy Board.

For many years, Dave Stockton has been one of golfs finest good-will ambassadors. He is in constant demand for clinics and exhibitions because of his knowledge of the game and his smooth rapport with the golfing public.

Last year, he did 64 corporate outings and they helped to keep him sharp enough to finish second in the Seattle-Everett Open on the Tournament Players Series.

During the late 1960s and through the 1970s, he also was one of the finest players in the world and the fact that he won two PGA Championships will attest to that. For nearly two decades, he has been regarded as one of the premier putters and short-game players in the game.

Dave is a descendant of a Declaration of Independence signer from New Jersey. He started to play golf seriously at age 17, following an injury to his back in a surfing accident. Dave, just as his father Gail, did, went to the University of Southern California and became captain of the golf team.

He turned professional after leaving school, but struggled for three years before winning the prestigious Colonial National Invitation in 1967. He was invited to the NIT as a Past Champions' choice.

While he has won a total of 11 times, his greatest triumphs have been in two PGAs. The first was in 1970 at Southern Hills in Tulsa, as he outdueled Arnold Palmer down the stretch. He won another in 1976 at the Congressional Country Club, holing a par-saving 13-footer on the final hole to edge Ray Floyd and Don January.

His most productive year was 1974 as he won three times. A brilliant 235-yard three wood shot on the difficult 18th hole at Riviera Country Club set up his one-stroke margin over Sam Snead and John Mahaffey at the Glen Campbell Los Angeles Open. He also won the Quad Cities Open and the Sammy Davis Jr.-Greater Hartford Open. After the latter, he received a phone call from then-President Gerald Ford. He was just leaving the press tent when the call came.

The last few years, he is receiving more enjoyment that ever watching his two sons, David and Ronald, competing in junior events.



Curtis Strange

EXEMPT STATUS: 1985 leading money winner

FULL NAME: Curtis Northrup Stange HEIGHT: 5' 11" WEIGHT: 170

BIRTH DATE: January 20, 1955 BIRTHPLACE: Norfolk, VA

RESIDENCE: Kingsmill, VA

FAMILY: Wife Sarah; Thomas Wright III (8/25/82); David Clark

(4/3/85)

COLLEGE: Wake Forest University

SPECIAL INTERESTS: Hunting and fishing.

TURNED PROFESSIONAL: 1976 Q SCHOOL: Spring, 1977

CAREER EARNINGS: \$1,951,848 PLAYOFF RECORD: 2-2



TOUR VICTORIES: 1979 Pensacola Open. 1980 Michelob-Houston Open, Manufacturers Hanover (TOTAL: 8)

Westchester Classic. 1983 Sammy Davis, Jr.-Greater Hartford Open. 1984 LaJet Classic. 1985 Honda Classic, Panasonic-Las Vegas Invitational, Canadian Open.

BEST 1985 FINISHES: 1 – Honda Classic, Panasonic-Las Vegas Invitational, Canadian Open; T2 – Bing Crosby Pro-Am, Masters Tournament; 4 – Hertz-Bay Hill Classic; T4 – Kemper Open.

1985 SUMMARY: Tournaments entered - 25; in money - 22; top ten finishes - 7; stroke average - 71.15

BEST 1985 STATISTIC: 11-eagles (9).

OTHER ACHIEVEMENTS: Winner of 1973 Southeastern Amateur, 1974 NCAA, 1974 Western Amateur, 1975 Eastern Amateur, 1975 and 1976 North and South Amateur. 1975 and 1976 Virginia State Amateur. Member 1974 World Amateur Cup team. 1975 Walker Cup team. 1974 College Player of Year. 1983 and 1985 Ryder Cup team. 1985 Nissan Cup team. Winner 1985 Arnold Palmer award as leading money winner.

Close followers of the game have been waiting for Curtis Strange to have a year such as he produced in 1985. He won three times and set a record for the most money won in a year when he totaled \$542,321. Tom Watson held the old mark at \$530,808, set in 1980.

Going all the way back to his collegiate days, Curtis has been known as one of the more talented-and-determined players in the game. It has always been his burning desire to save every possible shot that has made him one of the more successful people in the business.

Maybe his surge to the top actually started late in 1984 when he was awesome in the LaJet Classic in Abilene, TX. He had a six-stroke lead after three rounds and finally won by two over Mark O'Meara.

On his way to the coveted Arnold Palmer award as the leading money winner last year, he won \$90,000 in his playoff victory over Peter Jacobsen in the Honda Classic; then \$171,000 in the Panasonic-Las Vegas Invitational; and \$86,507 in his Canadian Open triumph.

In 1982, Curtis set a TOUR record for the most money won in a calendar year without a victory. He earned \$263,378, but Payne Stewart set a new standard in 1984. Curtis had 12 top 10 finishes that year and in one stretch late in the season, he finished fourth or better five straight weeks.

Curtis has been a winner in the game for most of his life, starting back in his days as a junior golfer in Virginia. He started to play at age seven, "and by the time I was eight, I was playing every day." His father was a golf professional and owned the White Sands Country Club in Virginia Beach, Va.

His father passed away when Curtis was 14, and then, as Curtis explained, "Chandler Harper, the Hall of Famer, became my teacher."

His first taste of success came when he won the Virginia State Junior at age 15 and he won his first important title in 1973, the Southeastern Amateur. However, he said his biggest thrill came when he won the 1975 Eastern Amateur. "My father won the very first Eastern in 1957, so that had special meaning to me."

Curtis carried such titles as the Western Amateur and the National Collegiate with him when he first attempted to earn his PGA TOUR card in the Fall of 1976, but he missed. He came back in the Spring of 1977 and made it.

Ron Streck

EXEMPT STATUS: 55th on 1985 money list

FULL NAME: Ron Raymond Streck

HEIGHT: 6' WEIGHT: 165

BIRTH DATE: July 17, 1954 BIRTHPLACE: Tulsa, OK

RESIDENCE: Tulsa, OK COLLEGE: Tulsa University

SPECIAL INTERESTS: Skiing, basketball

TURNED PROFESSIONAL: 1976 Q SCHOOL: Fall, 1976 CAREER EARNINGS: \$615,050 PLAYOFF RECORD: 0-1

TOUR VICTORIES: 1978 San Antonio-Texas Open. 1981

(TOTAL: 2) Michelob-Houston Open.



BEST 1985 FINISHES: 2—Isuzu-Andy Williams-San Diego Open (lost playoff):4—Bob Hope Classic; T8—Byron Nelson Classic; T9—Western Open, Seiko-Tucson Match Play.

1985 SUMMARY: Tournaments entered - 28; in money - 23; top ten finishes - 5; stroke average - 71.54.

OTHER ACHIEVEMENTS: Two-time winner Missouri Valley Conference title. Two-time collegiate All-American.

The holder of the all-time PGA TOUR record for the lowest two consecutive rounds ever shot is neither Nicklaus nor Hogan nor Snead nor Palmer nor Trevino. It's Ron Streck, and he did it in winning his first title, the 1978 San Antonio-Texas Open.

He was close to losing his card at the end of his second year on TOUR until he shot 63-62 for a 125. There have been six times in the TOUR's glorious past when 126s have been posted, twice by Sam Snead.

Ron has had two other 62's during his TOUR career, and one came in the third round of the 1981 Michelob-Houston Open at The Woodlands. It gave him a three-day total of 15-under par 198 and a two-stroke lead over Hale Irwin and Jerry Pate.

Then the rains came to stay, through Sunday and even Monday, so the tournament was made official after the 54 holes and Ron had the victory. He went on to complete a productive year, winning \$114,895, by far his finest.

He was in a position to win for a third time at the 1985 Isuzu-Andy Williams-San Diego Open. He shot a 19-under par 269 at the Torrey Pines Club to tie Woody Blackburn, but he lost the playoff when he bogeyed the fourth extra hole.

He also was fourth in the Bob Hope Classic, which prompted him to observe, "I had my best start ever on the West Coast and, moneywise, it was my best year. It could have been better, but it was a good year."

It was a difficult year physically for him in 1983. In December of 1982, he cracked two ribs skiing in Colorado, and missed the first month of the schedule. Then, just before the Masters Tournament, he suffered a torn cartilage in his knee in a pick-up basketball game and was off another month.

"I've gained a lot of experience in the years I've been on TOUR," he said, "and I was able to salvage a decent year in 1983 because of that experience."

Streck's been involved in golf almost since he was old enough to walk. "My Dad was a member of a country club at home, and he started me out when I was four years old," he recalls.

"I liked the game and continued playing right through high school, but I've never had a golf lesson in my life. . . I guess you could say I taught myself."

Next came a golf scholarship at the University of Tulsa, and by the end of his freshman year, Ron knew he'd like to give the TOUR a try when he finished school.

He will tell you that the last round of his victory march in the San Antonio-Texas Open was the most exciting of his career. It also in interesting to note that he was a two-time all-state high school basketball player, and far more colleges wanted him for that sport than for golf.

Hal Sutton

EXEMPT STATUS: Winner, 1983 PGA Championship

FULL NAME: Hal Evan Sutton HEIGHT: 6' 1" WEIGHT: 185

BIRTH DATE: April 28, 1958 BIRTHPLACE: Shreveport, LA

RESIDENCE: Shreveport, LA

FAMILY: Wife, Denee Miller; Saige (2/23/83). **COLLEGE:** Centenary College (Business)

SPECIAL INTERESTS: Horses, hunting and fishing

TURNED PROFESSIONAL: 1981 Q SCHOOL: Fall 1981 CAREER EARNINGS: \$1,257,392 PLAYOFF RECORD: 3-0

TOUR VICTORIES: 1982 Walt Disney World Golf Classic. 1983 (TOTAL: 5) Tournament Players Championship, PGA

Championship. 1985 St. Jude Memphis Classic, Southwest Classic.

MONEY & POSITION: 1982-\$237,434-11

-\$237,434-11 1984-\$227,949-26

1985-\$365,340-7

1983-\$426,668- 1

BEST 1985 FINISHES: 1-St. Jude Memphis Classic, Southwest Classic; 2-Los Angeles Open; T3-Sea

Pines Heritage Classic; 5-NEC World Series of Golf; T6-USF&G Classic;

T7-Anheuser-Busch Classic.

1985 SUMMARY: Tournaments entered - 26; in money - 23; top ten finishes - 7; stroke average - 71.10.

OTHER ACHIEVEMENTS: Winner, 1980 U.S. Amateur championship, 1980 Golf Magazine College Player of the Year. Collegiate All-American, Runner-up 1981 NCAA Championship, Winner 1974 Louisiana State Juniors, 1983 USA team vs. Japan, 1983 PGA and

Golf Writers Player-of-Year 1985 Ryder Cup team.

It was a special year for Hal Sutton in several ways. First of all, he won twice in 1985 and re-established himself as one of the superstars of the game. The victories came in playoffs over David Ogrin in the St. Jude Memphis Classic and over Mike Reid in the Southwest Golf Classic. And, in early October, he was married to the former Denee Miller.

Even though Hal enjoyed a good year in 1984, he learned how fine the line is between winning and challenging. He didn't win but he did have 11 top 10 finishes. "I couldn't make the one putt at the right time," he said.

He also had a tough act to follow, considering the great success he enjoyed as a rookie in 1982 and then the follow-up the next year. Early in 1983, when he was asked what he could do for an encore after his splended efforts as a first-year player, he always replied:

"I would like to continue to improve my game, win a major championship and be the year's leading money winner." And, he did.

The handsome young man from Louisiana won two of the more prestigious tournaments in the game—the Tournament Players Championship and the PGA Championship. He was the No. 1 money winner for most of the year, and finally edged Fuzzy Zoeller for the honor with \$426,668.

As a rookie in 1982, he had eight top 10 finishes en route to a \$237,434 campaign, and his first victory as a professional came in the season's final event, the Walt Disney World Classic. He turned back the challenge of Bill Britton in that one, with a birdie on the fourth extra hole.

Although his father did not play the game, Hal said he always was the "moving force behind me." A friend of his father's sent him a set of clubs when he was 11, and that was the start. "I played some team sports, but it was discouraging because I never seemed to be on a good team. I decided I wanted to win or lose on my own ability and that's why I chose golf."

As a 12-and 13-year old, he would take his father's cart and "sometimes play 72 holes a day." He said he only had mediocre success until his junior year at Centenary College, although he did win the Louisiana State Junior title in 1974.

Hal won the 1980 U. S. Amateur at the Country Club of North Carolina and was named Golf Magazine College Player of the Year, also in 1980. At the time, there was talk that he might forever remain an amateur.

"I went to work for my Dad and would go as long as a month without playing at all," he said. "When I did try to play, I didn't have any feel. I had put so much into the game to that point, I felt it was senseless to give it all up. I could always go back into business, but in later years, I couldn't go back to the game at the level I wanted. So I decided to turn professional and go on TOUR."

Now, the business back home will have to wait a long, long time.

Doug Tewell

EXEMPT STATUS: 58th on 1985 money list

FULL NAME: Douglas Fred Tewell HEIGHT: 5' 10" WEIGHT: 175

BIRTH DATE: August 27, 1949 BIRTHPLACE: Baton Rouge,

LA

RESIDENCE: Edmond, OK; plays out of Oak Tree GC.

FAMILY: Wife, Pam; Kristi (9/24/69); Jay (3/31/75)
COLLEGE: Oklahoma State University (1971, Speech-Communications)

SPECIAL INTERESTS: All sports, family, hunting.

TURNED PROFESSIONAL: 1971 JOINED TOUR: 1975
CAREER EARNINGS: \$789.517. PLAYOFF RECORD: 1-0.

TOUR VICTORIES: 1980 Sea Pines Heritage Classic, IVB-Philadelphia Classic.

(TOTAL: 2)

 MONEY & POSITION:
 1975 - \$ 1,812 - 201
 1979 - \$ 84,500 - 43
 1983 - \$112,367 - 49

 1976 - \$ 3,640 - 185
 1980 - \$161,684 - 17
 1984 - \$117,988 - 57

 1977 - \$33,162 - 76
 1981 - \$ 41,540 - 94
 1985 - \$137,426 - 58

 1978 - \$16,629 - 113
 1982 - \$ 78,770 - 52

BEST 1985 FINISHES: T2-Phoenix Open; T5-Greater Greensboro Open; T10-Bing Crosby Pro-Am, Memorial Tournament.

1985 SUMMARY: Tournaments entered - 26; in money - 18; top ten finishes - 4; stroke average - 71.70.

OTHER ACHIEVEMENTS: Winner, Oklahoma State Junior and Scholastic titles, 1966. Winner 1978 South Central PGA, 1971 Tulsa Intercollegiate.

The Doug Tewell story is one of the more inspiring on the PGA TOUR. Early in 1979, he came within a putt or two of leaving the TOUR entirely. Today, he is one of the game's better players.

He knows it has taken a lot of hard work and mental discipline, but says it is difficult to pinpoint all the reasons for the drastic improvement. He became a \$100,000 player for the fourth time last year.

Doug said he "will remember forever" his first round in the PGA Championship at Cherry Hills Country Club last August. He shot a course record 64 and went on to a respectable tie for 12th place.

It was part of another good year when his best finish was a tie for second in the Phoenix Open and he had three other top 10 finishes.

"I've become a consistently-good money winner," he said, "mainly because of my straight driving and I'm hitting a lot of greens in regulation."

Unfortunately, he continues to be bothered by a bad back and he had more problems with it in 1985 than in previous years. He said it's a "herniated disc."

His biggest year was in 1980 when he won twice, in the Sea Pines Heritage Classic in a playoff over Jerry Pate; and in the IVB-Philadelphia Classic. In the latter event, he was 10-strokes behind after two rounds but closed brilliantly with 65-67 to win by one over Tom Kite.

Doug started to play golf at about age 12 and his first teacher was Labron Harris, Sr. at the Lakeside club in Stillwater, Okla. The Tewell family had a membership there.

Doug and Mark Hayes were classmates and golf teammates through Stillwater High and Oklahoma State. "I was a steady player all through school, but I didn't think I was good enough to play on the TOUR, so I chose to be a club professional," he said. Incidentally, he was the runner-up three times in the Oklahoma State Amateur, losing once to Mark.

He worked as an assistant professional for two years and then moved on as head pro at the Pinetop Country Club in Pinetop, Ariz. During the off seasons, he worked at Camelback in Phoenix. In June, 1975, with his Class A PGA membership in hand, he joined the TOUR, but it was not easy. Winning \$33,162 in 1977 helped to encourage him.



Leonard Thompson

EXEMPT STATUS: 122nd on 1985 money list **FULL NAME:** Leonard Stephen Thompson

HEIGHT: 6' 2" WEIGHT: 200

BIRTH DATE: January 1, 1947 BIRTHPLACE: Laurinburg,

N.C.

RESIDENCE: Myrtle Beach, SC; plays out of Dunes CC.

FAMILY: Wife, Lesley; Martha Lea (6/7/67); Stephen (4/6/74)

COLLEGE: Wake Forest University SPECIAL INTERESTS: Fishing

TURNED PROFESSIONAL: 1970 Q SCHOOL: Fall 1971

CAREER EARNINGS: \$1,029,904.



TOUR VICTORIES: 1974 Jackie Gleason-Inverrary Classic. 1977 Pensacola Open.

(TOTAL: 2)

 MONEY & POSITION:
 1971 - \$ 6,556 - 153
 1976 - \$ 26,566 - 83
 1981 - \$ 95,517 - 40

 1972 - \$ 39,882 - 63
 1977 - \$107,293 - 23
 1982 - \$ 60,998 - 73

 1973 - \$ 91,158 - 15
 1978 - \$ 52,231 - 63
 1983 - \$ 76,326 - 69

 1974 - \$122,349 - 15
 1979 - \$ 90,465 - 41
 1984 - \$ 36,920 - 126

 1975 - \$ 48,748 - 48
 1980 - \$138,826 - 25
 1985 - \$ 48,395 - 122

BEST 1985 FINISH: T2-Bank of Boston Classic.

1985 SUMMARY: Tournaments entered - 27; in money - 14; top ten finishes - 1; stroke average - 72.27

BEST 1985 STATISTIC: 14-sand saves (.547).

OTHER ACHIEVEMENTS: Winner 1975 Carolinas Open. Winner 1970 American Amateur Classic.

Leonard Thompson saved his best for last in 1985. Needing a good finish in the Penascola Open to move in with the leading 125 money winners, he shot a final round of seven-under par 64. He won \$2,468 and it was enough to move him into the 122nd spot.

He had reason to sweat it out. The year before, he finished 126th and thus lost his exempt status. "I can't say enough about how nice the sponsors were to me last year," he said. "A lot of them offered me sponsor's exemptions because they said I had been loyal to them for so many years. I'm grateful for what they did."

Late last year, he made a drastic swing change. "I even changed the way I think about hitting the ball," he said. It paid off. The first positive result was a tie for second place in the Bank of Boston Classic.

At Pensacola, he said, "I hit the ball well all week, but I was scared to death at the start of the last round. I knew what the consequences would be if I didn't have a good round. I hit the ball solid, but the difference was I made the putts to go with the rest of the game."

In 1981, Leonard had a day to remember as he shot a course record 31-31 – 62 at Glen Abbey Golf Club in the Canadian Open. He only missed one green but still birdied as he chipped in from off the edge. He used the same golf ball for 18 holes, and then presented it to the Royal Canadian Golf Association for its museum at Glen Abbey.

Leonard joined the TOUR in the Fall of 1971, earning his card in his second attempt at the Qualifying School. He had sharpened his game at Wake Forest University, and was a teammate of such players as Lanny Wadkins and Joe Inman.

He progressed steadily and in 1974 won the Jackie Gleason-Inverrary Classic. When his earnings totalled \$122,349, his followers were sure he would continue on to stardom.

It was shortly afterwards that Leonard started to fight the scales. When his weight reached 230, he decided it was time to start a conditioning program. In mid-November of 1974, he went on a crash diet and in 3½ months, lost nearly 50 pounds.

His earnings dropped almost as rapidly during the next two years, and that was when he decided it was time to seek out Arnold Palmer for help. The next year, 1977, he won \$107,293. At the end of that year, he won the Pensacola Open by holing a 50-foot putt on the final hole for a birdie and a two-stroke edge on Curtis Strange.

A native North Carolinian, one of the highlights of his career was the course record sevenunder par 29 on the back nine at Pinehurst No. 2, set in the 1977 Colgate Hall of Fame Classic.

Jim Thorpe

EXEMPT STATUS: 1985 tournament winner

FULL NAME: James Lee Thorpe HEIGHT: 6' WEIGHT: 190

BIRTHPLACE: Roxboro, NC BIRTH DATE: February 1, 1949

RESIDENCE: Buffalo, NY

FAMILY: Wife, Carol; Sheronne (3/6/77)

COLLEGE: Morgan State

SPECIAL INTERESTS: Football, basketball, hunting

TURNED PROFESSIONAL: 1972 Q SCHOOL: Fall, 1975;

Fall, 1978

CAREER EARNINGS: \$827,154 PLAYOFF RECORD: 0 - 1

TOUR VICTORIES: 1985 Greater Milwaukee Open; Seiko-Tucson Match Play Championship

(TOTAL: 2)

1981-\$ 43,011-93 MONEY & POSITION: 1976-\$ 2,000-1982-\$ 66.379-63 1979-\$ 48,987-80

1980-\$ 33,671-99 1983-\$118.197-46

BEST 1985 FINISHES: 1-Greater Milwaukee Open; Seiko-Tucson Match Play Championship; 2-Western

Open (lost playoff); T4-Southern Open; T5-Lite Quad Cities Open; T7-Sea

1984-\$135,818-48

1985-\$379,091- 4

Pines Heritage Classic.

1985 SUMMARY: Tournaments entered -28; in money -21; top ten finishes -6; stroke average -71.28.

BEST 1985 STATISTIC: 13-putting (29.12)

OTHER ACHIEVEMENTS: Winner 1982 Canadian PGA. Co-Medalist in 1978 TOUR Qualifying School.

Jim Thorpe set out to prove one thing when the year started. He wanted to prove he could be a winner on the PGA TOUR and not just a consistently strong challenger.

He did just that. By the time the 1985 season had run its course, Jim had compiled one of the outstanding records of the year. He won twice, in the Greater Milwaukee Open as he outlasted Jack Nicklaus down the stretch and in the Seiko-Tucson Match Play Championship as he defeated Jack Renner in the final match.

He nearly won for a third time. In the Western Open, he came from behind the last afternoon to tie amateur Scott Verplank. Unfortunately for Jim, Verplank won the playoff with a par on the second extra hole. It prompted Jim to kid, "Well, at least it was one week when I did beat all the pros." He finished fourth on the money list with \$379,091.

A powerful man physically but gentle at heart, Jim usually plays the more difficult courses well. He was the first-round leader in the 1981 U.S. Open at Merion after shooting a 66, and finished tied for 11th. He finished fourth in the 1984 Open at Winged Foot and was third in the Kemper Open the same year on the demanding Congressional course.

He is the ninth of 12 children. He grew up in a large home off the second fairway at the Roxboro (NC) Golf Club where his father, Elvert, was the greens superintendent. He says with a

laugh, "We used to go out after dark and hit shots by the back porch light."

Jim was quite a football player in high school and earned a scholarship to Morgan State. He was a running back, and a powerful one at that, but after a year, he abandoned the sport and then left school after two years to devote more time to golf.

"There were five boys in the family," Jim says, "and my father was the one who started me playing golf, but in those days, I would rather play football. My brother, Chuck, was the best golfer

in the family. Chuck was on the PGA TOUR in the early 1970s and it was Chuck who gave Jim some sound advice regarding the TOUR. "I couldn't hit my long irons very well, so one day Chuck said we should go to Pinehurst and he would help me with my game. We played and practiced and played some more. Finally, one day, Chuck said, "You're ready."

Jim obtained his TOUR card in the Fall of 1975, but he only won \$2,000, the next year, so he went home again. In the Fall of 1978, he was back in the School, this time better prepared, and was co-medalist with John Fought in the Q-School. Early the next year, he let everyone know he was indeed ready, as he tied with Tom Watson for second place in the Joe Garagiola-Tucson Open, the stellor heliod Bruse Liesthe.

two strokes behind Bruce Lietzke.

Lee Trevino

EXEMPT STATUS: Winner, 1968 United States Open

FULL NAME: Lee Buck Trevino HEIGHT: 5' 7" WEIGHT: 180

BIRTH DATE: Dec. 1, 1939 BIFTHPLACE: Dallas, TX

RESIDENCE: Dallas TX

FAMILY: Wife Claudia; Richard (11/21/62); Lesley Ann (6/30/65);

Tony Lee (4/13/69); Troy (9,10/73)

SPECIAL INTERESTS: Fishing

TURNED PROFESSIONAL: 1960 JOINED TOUR: 1967 CAREER EARNINGS: \$3,177,975 PLAYOFF RECORD: 5-5

TOUR VICTORIES. 1968 U. S. Open, Hawaiian; 1969 Tucson; 1970

1968 C. S. Open, Hawaiian; 1969 lucson; 1970 Tucson, National Airlines;; 1971 Tahhahassee, Danny Thomas-Memphis, U. S. Open, Canadian Open, Sahara. 1972 Danny Thomas-Memphis, Hartford, St. Louis; 1973 Jackie Gleason-Inverrary, Doral-Eastern; 1974 New Orleans, PGA Championship; 1975 Florida Citrus Open; 1976 Colonial National Invitation; 1977 Canadian Open; 1978 Colonial National Invitation; 1979 Canadian Cpen; 1980 Tournament Players Championship, Danny Thomas-Memphis Classic, San Antonio-Texas Open; 1981 MONY Tournament of Champions; 1984 PGA Championship.

MONEY & POSITION: 1966-\$ 600-1973-\$210.017-1980-\$385.814-1966 - \$ 600 - 1967 - \$ 26,472 - 45 1968 - \$132,127 - 6 1969 - \$112,418 - 7 1970 - \$157,037 - 1 1971 - \$237,202 - 2 1974-\$203,422-1981-\$134,801- 23 1982-\$ 34,293-113 1983-\$111,100- 52 1984-\$282,907- 12 1975-\$134,206- 9 1976-\$136,963- 13 1977-\$ 85,108- 33 1972-\$214.805- 2 1979-\$238.732-

BEST 1985 FINISHES: 2-PGA Championship; T5-Byron Nelson Classic; T10-Doral-Eastern Open, Masters Tournament.

1985 SUMMARY: Tournaments entered - 12; in money - 9; top ten finishes - 4; stroke average - 71.86

OTHER ACHIEVEMENTS: 1971 PGA Player of the Year; 1971 and 1972 British Open Champion; Winner

1974 World Series of Golf and 1975 Mexican Open; 1968, 1969, 1970, 1971, and 1974 World Cup team; 1969, 1971, 1973, 1975, 1979, and 1981 Ryder Cup teams; Captain of 1985 Ryder Cup team. Winner 1977 Morocco Grand Prix; 1978 Benson & Hedges and 1978 Lancome Trophy; 1979 Canadian PGA; 1970, 1971, 1972, 1974, 1980 Vardon Trophy Winner. Member World Gclf Hall of Fame. Winner; 1983 Canadian PGA; Member, 1984 USA Team vs. Japan.

Lee Trevino came close to accomplishing what no one has done in nearly 50 years; win

back-to-back PGA Championships.

When Trevino won the PGA crown in 1984 for the second time in his brilliant career, it was one of the outstanding sports stories of the year. At age 44, he outlasted Gary Player and Lanny Wadkins at Shoal Creek, AL, shooting all four rounds in the 60's.

Last year, he was at Cherry Hills, CO, to defend his title and he came within two strokes of

winning again. He shot four-uncer par 280, but his good friend, Hubert Green, won it with a 278 score. The last man to win the title back-to-back was Denny Shute in 1936 and 1937.

Until he won the 1984 PGA, Trevino had gone three-and-a-half years without a victory. He said of the dry spell, "I haven't won because I haven't been able to physically. It's not because I've lost my game." He proved it at Shoal Creek.

His problem had been his back. He suffered with pain, sometimes severe, but never com-plained publicly. He always maintained his "Merry Mex" attitude. Some believe his problems originated when he was struck by lightning at the 1975 Western Open. In November of 1976, ne underwent an operation for a herniated disc.

Lee's greatest year on TOUR was 1980 when he collected three titles, \$385.814, and won his fifth Vardon Trophy with a scoring average of 69.73 for 82 rounds. His average was the lowest on TOUR since Sam Snead's 69.23 in 1950 and his money winnings totaled \$150,000.

In September of 1981, he was inducted into the World Golf Hall of Fame at Pinehurs

Trevino tied for 54th in the 1966 U.S. Open at Olympic Club in San Francisco. A year later at Baltusrol, he placed sixth in the U. S. Open, and was on the TOUR to stay. Twelve months later, he was entertaining everyone at the marguerita party at Oak Hill CC, Rochester, where he had just won the 1968 U.S. Open.

Lee won the U. S. Open again in 1971, defeating Jack Nicklaus in a playoff at Merion, and in a span of five weeks that summer he added the Canadian and British Open titles to his fast growing collection. He was named "Player of the Year" practically by acclamation.

Bob Tway

EXEMPT STATUS: 45th on 1985 money list.

FULL NAME: Robert Raymond Tway HEIGHT: 6' 4" WEIGHT: 180

BIRTH DATE: May 4, 1959 BIRTHPLACE: Oklahoma City,

RESIDENCE: Edmond, OK; plays out of Oak Tree Golf Club

FAMILY: Wife, Tammie.

COLLEGE: Oklahoma State University

SPECIAL INTERESTS: Snow skiing, fishing, all sports TURNED PROFESSIONAL: 1981 Q SCHOOL: Fall, 1984

CAREER EARNINGS: \$164,023

BEST-EVER FINISH: 2-1985 Lite Quad Cities Open.

MONEY & POSITION: 1985-\$164,023-45

BEST 1985 FINISHES: 2-Lite Quad Cities Open; 3-Seiko-Tucson Match Play Championship, Southern

Open; T5-St. Jude Memphis Classic.

1985 SUMMARY: Tournaments entered - 25; in money - 14; top ten f nishes - 4; stroke average - 71.55.

BEST 1985 STATISTIC: 10 - putting (29.03).

OTHER ACHIEVEMENTS: All-American, 1979, 1980, 1981. Awarded 1981 Fred Haskins Trophy as out-

standing college player of year. Winner 1978 Trans-Mississippi Amateur, 1979 Southern Amateur, 1983 Sandpiper-Santa Barbara Open (TPS Series). Member 1978 and 1980 NCAA championship teams, 1980 World Amateur Cup Team.

There was no doubt in Bob Tway's mind, that if he could obtain his PGA TOUR card, he would be successful. He knew he could play the game, but needed the chance to do so.

In 1985, he had the opportunity after going through the Qualifying School in the Fall of 1984. The result was a second place in the Lite Quad Cities Open, thirds in the Southern Open and Seiko-Tucson Match Play Championship, and tie for fifth in the St. Jude Memphis Classic and earnings of \$164,023.

A tall, handsome young man, he is expected to be one of the game's bright stars for many years.

During his years at Oklahoma State University, Bob Tway was a name that commanded attention. He earned All-American status three times. He won the 1981 Fred Haskins award as the outstanding college-player-of-the-year.

Working under the watchful eye of Mike Holder, the golf coach at OSU, his game matured rapidly. However, it seemed he could play well until it came time to tee it up in the Qualifying School. The first three times he tried to get through it, he missed. "It was by a couple of shots each time," he said, shaking his head, "but I was able to play in a few TOUR events each year.

He also played on the Tournament Players Series and ir 1983, he won the Sandpiper-Santa

Barbara Open.

Bob played wherever he could find a good game. His travels took him on the Asian and European tours. "It was a lot tougher because of the traveling and the playing conditions," he said. He believes that the experience he gained has been beneficial. He was off to a slow start last year. In his first seven events, his only finish was a tie for 55rd in the Doral-Eastern Open. Then he started to settle down.

He knew he was playing well when he headed for Memphis and, sure enough, he was. As he stood on the 18th tee the last afternoon, he knew he needed a birdle to get in the playoff (Hal Sutton/David Ogrin). "It's a par five hole and I went for the green in two," he recalls, but his second shot was a touch to the left and bounced in the water. He suffered a bogey. He tied for fifth place, two strokes behind Sutton and Ogrin.

A month later, he had another chance to win. At the Lite Quad Cities Open, he was one stroke behind Dan Forsman as they played the last hole. Bob hit his tee shot in the left trees and bogeyed. Forsman also bogeyed, but Dan won by a shot and Bob was alone in second place.

Bob started to play golf at age five. "I'd follow my grandfather and father around the course," he said. He was "about seven" when he played in his first junior tournament.

The family moved to Marietta, GA, when he was a youngster and Bob played basketball during his first two years in high school. Golf was his game, though.

"When I was growing up, I patterned my swing after Tom Weiskopfs. He was a great one and since we have about the same build, I copied his as best I could."

He prefers to play right to left and over the years he has been considered an excellent striker of the ball. His putting also has come along to be a strong part of his game.

Howard Twitty

EXEMPT STATUS: 82nd on 1985 money list

FULL NAME: Howard Allen Twitty HEIGHT: 6' 5" WEIGHT: 200

BIRTH DATE: Jan. 15, 1949 BIRTHPLACE: Phoenix, AZ
RESIDENCE: Paradise Valley, AZ; represents Arizona Biltmore

FAMILY: Wife, Linda; Kevin Scott (10/2/76); Jocelyn Noel

(11/20/80)

COLLEGE: Arizona State University (1972, Business

Administration)

SPECIAL INTERESTS: All sports

TURNED PROFESSIONAL: 1974 Q SCHOOL: Spring, 1975

CAREER EARNINGS: \$835.578 PLAYOFF RECORD: 1-0

TOUR VICTORIES: 1979 B. C. Open; 1980 Sammy Davis, Jr.-Greater Hartford Open.

TOTAL: 2

 MONEY & POSITION:
 1975-\$
 8,211-139
 1979-\$179,619-15
 1983-\$
 20,000-150

 1976-\$
 54,268-51
 1980-\$166,190-14
 1984-\$
 51,971-106

 1977-\$
 60,091-49
 1981-\$
 52,183-79
 1985-\$
 92,958-82

 1978-\$
 92,409-25
 1982-\$
 57,355-78
 78

BEST 1985 FINISH: 3 - Southwest Classic.

1985 SUMMARY: Tournaments entered - 34; in money - 21; top ten finishes - 1; stroke average - 71.86.

BEST 1985 STATISTICS: 17-birdies (339); 18-eagles (8).

OTHER ACHIEVEMENTS: Winner 1970 Sunnehanna and 1970 Porter Cup; 1970 and 1972 All-American; Winner 1975 Thailand Open; Player Director on TOUR Policy Board, 1981-1982.

It has been a long way back for Howard Twitty so it was pleasing for him to enjoy a relativelygood year in 1985. It turned out to be his best by far since the banner seasons of 1979 and 1980.

The most satisfying week came in Abilene, TX, in the Southwest Classic. He challenged until the end but came up one stroke short of being in the Hal Sutton-Mike Reid playoff. He had all four rounds in the 60's and it had been guite a while since he was able to manage that feat.

He also knows he may never again play the game as well as he did in a stretch of $3\frac{1}{2}$ tournaments in mid-summer of 1980. He went through 14 rounds with 13 of them being in the 60's and was 57-under-par.

One of those weeks ended in a victory, as he defeated Jim Simons on the sxth extra hole in the Sammy Davis, Jr-Greater Hartford Open. In the others, he was second in the Greater Milwaukee Open, fifth in the Quad Cities Open, and, after the victory, he started 64-66 in the IVB-Philadelphia Classic but then the bubble burst.

Howard's first TOUR victory came the year before in the B. C. Open when he outplayed two close friends, Tom Purtzer and Doug Tewell on the 72nd hole. They were tied through 71, but Howard managed a par on the home hole and that gave him the victory.

One of the biggest men on the TOUR at six-feet-five, 200 pounds, he once was asked why he didn't concentrate on football. With a grin, he replied "I like to keep my blood in my body."

Twitty believes now that his ample physical proportions probably slowed his progress in golf at an early age. He started to play at age 10 but it wasn't until he was a senior in high school in Phoenix that his game started to develop.

"I was about 6'3" when I was a sophomore," he recalls, "and I was terrible. I guess I just needed time to catch up with my body. I didn't have the coordination that I needed."

As a sophomore and junior at Arizona State, Twitty really showed progress, however. He won the important Sunnehanna and Porter Cup amateur events and, when he was a senior, he finished right behind the co-champions of the NCAA championship, Ben Crenshaw and Tom Kite from the University of Texas.

Twitty turned pro in 1973 and twice falled in the PGA TOUR Qualifying School before meeting success in June, 1975. That was the same year he also won the Thailand Open during a second trip to the Far East circuit.



Brett Upper

EXEMPT STATUS: 61st on 1985 money list

FULL NAME: Brett Wayne Upper HEIGHT: 5'9" WEIGHT: 175

BIRTH DATE: July 11, 1958 BIRTHPLACE: Cincinnatti, OH

RESIDENCE: Orlando, FL

FAMILY: Wife, Norma; Laura Ruth (5/17/82) SPECIAL INTERESTS: Fishing, all sports.

TURNED PROFESSIONAL: 1977 Q SCHOOL: Fall, 1983

CAREER EARNINGS: \$173,969

BEST-EVER FINISH: T3-1985 Lite Quad Cities Open

MONEY & POSITION: 1984-\$ 37,782-125 1985-\$136,187-61

BEST 1985 FINISHES: T3-Lite Quad Cities Open; T6-Canon-Sammy Davis, Jr.-Greater Hartford Open;

T7-Buick Open.

1985 SUMMARY: Tournaments entered - 31; in money - 23; top ten finishes - 3; stroke average - 71.30.

BEST 1985 STATISTIC: 12-birdies (350).

OTHER ACHIEVEMENTS: Winner, 1978 Tri-State PGA Match Play; 1983 California State Open, Finished

second in 1983 Qualifying School and shot record-equalling 65 at Tournament

Players Club.

It is amazing what a year of experience can do for some players and Brett Upper is a perfect example. As he said, "It's been a great year for me, since I went from 125th place on the money list in 1984 to 61st place last year.

"Mostly, it was experience," he continued. "I learned how to manage my game, manage my schedule and I had better course management, I felt more comfortable in the atmosphere of the TOLIR"

He went through one stretch of four tournaments in mid-summer when he finished in the top 10 three times. His best effort was a tie for third in the Lite Quad Cities Open.

Brett took a different route to the PGA TOUR. Instead of going to college, he became an assistant professional right out of high school and worked in pro shops for the next several years.

With a smile, he said, "The golf shop and the mini-tours were my college."

He made it onto the PGA TOUR in 1984, after finishing as the runner-up to Willie Wood in the Qualifying School in the Fall of 1983. His game improved as the year went along and he finally slipped into the 125th money position, thanks to a tie for 44th in the Pensacola Open.

"At the beginning of the year," he said,"it was a big adjustment, getting used to the travel and feeling comfortable with the atmosphere of the TOUR events. I knew I probably would not jump out and be an instant success such as Corey Pavin, because I didn't have the same type of experience.

"But, I was pleased with my progress, and the big boosts came in the Quad Cities Open (tie for eighth), and then the B. C. Open (also tie for eighth) and finally in the LaJet Classic (tie for seventh).

"I've learned patience and concentration are the most important things you have to learn," he continued. "You have to go out and play your own game and learn how to eliminate the distractions."

Brett started in the game at age eight under the watchful eye of his father. He started to play junior golf at the St. Davids Golf Club in Wayne, PA, and through those years, Pete Trenham, the head pro at St. Davids, showed him the way.

After high school, he went to work in the golf shop at the Lancaster (PA) Country Club in 1977. A couple of years later, he worked under Lew Worsham at Oakmont (PA) Country Club.

He demonstrated an ability to play as he won several PGA Sectional events around Pennsylvania. He started to play the mini-tours in Florida and then set his sights on the PGA TOUR.

The first two times he tried to obtain his card, he didn't make it. In the Fall of 1983, he was ready. A fourth-round 65 at the Tournament Players Club was the highlight of the week because it tied a course record. He finished with a 68 to move to within two strokes of medalist Willie Wood.

Even today, when Brett needs help with his game, he goes to his old friends and teachers, such as Trenham at St. Davids, plus Worsham and Bobby Ford, who is the head pro at Oakmont now.

Scott Verplank

EXEMPT STATUS: Winner, 1985 Western Open as amateur

FULL NAME: Scott Rachal Verplank
HEIGHT: 5' 9" WEIGHT: 160

BIRTH DATE: July 9, 1964 BIRTHPLACE: Dallas, TX

RESIDENCE: Dallas, TX

COLLEGE: Oklahoma State University

SPECIAL INTERESTS: Fishing, hunting and Oklahoma State

football

PLAYOFF RECORD: 1-0

TOUR VICTORIES: 1985 Western Open

(TOTAL: 1)

BEST 1985 FINISHES: 1-Western Open

1985 SUMMARY: Tournaments entered - 5; missed cut - 3; top ten finishes - 1; stroke average - 72.21.

OTHER ACHIEVEMENTS: Winner, 1984 United States Amateur; 1982, 1984, 1985 Texas State Amateur; 1982, 1983, 1984, 1985 LaJet Amateur Classic in Abilene, TX: 1984 Western

1982, 1983, 1984, 1985 LaJet Amateur Classic in Abilene, TX; 1984 Western Amateur (also medalist in 1984 and 1985); 1984, 1985 Sunnehanna Amateur; 1984 Big Eight Conference. Member 1985 Walker Cup team. Two-time All-America choice. 1985 Academic All-America team. Named 1982 American Junior Golf Association Player-of/Year; 1984 Amateur-of/Year by Golf Digest.

When Scott Verplank shot a four-under par 68 to take the first-round lead in the 1985 Western Open, everyone thought, "Scott's a nice young man and it's good to see an amateur playing so well."

Few people thought he would be challenging after two rounds, but he added another 68 on the demanding Butler National course and his 136 total gave him a three-stroke lead.

Everyone moved in for a closer look at this 21-year old from Oklahoma State University. As the heat of the competition became more intense, Scott responded as a winner should respond. He never wavered and his 69 before the national television audience in the third round gave him an 11-under par 205 and a two-stroke lead over Jim Thorpe. No one else was really that close.

Consider, if you will, that an amateur had not won an official PGA TOUR event since Gene Littler did it in the 1954 San Diego Open. Doug Sanders won the 1956 Canadian Open as an amateur, but it was not a part of the TOUR in those days.

Most of the experts had been saying for several years that an amateur had a tough enough time trying to survive the cut, so the idea of winning a tournament was out of the question.

Verplank held tough, however, and when the final round was over, his 74 for a nine-under par 279 was good for a tie with Jim Thorpe. Thorpe was bidding for his first TOUR victory and he had to make a marvelous par on the final hole to tie Scott.

They parred the first extra hole and then Scott Verplank made TOUR history by winning the tournament with a par on the second extra hole.

"It gave me a funny feeling," he said. "I've always been one of those who looked in the paper every day to see how the guys were doing. As a little kid, I would study the scores every week and think about how good they were."


With a slight smile, he said sincerely, "I still don't think I'm ready for the TOUR. There are a lot of guys who can beat me. I've only won one tournament and I'll cherish it, but there are a lot of players who have won once."

Scott started to play at age nine. "I was around golf a lot because my grandparents and my parents played." His first competition came a year later. By the time he was in high school, he knew he wanted to play the game forever. "I worked hard on my game because I wanted to get a scholarship."

He went on to Oklahoma State University and was to be graduated from there in the Spring of 1986. Meanwhile, as an amateur, he continued his winning ways. He won the 1984 U.S. and Western Amateurs and was a member of the Walker Cup team last year.

When he is playing well, he fades the ball but "I can take it both ways, which is what I had to do at the Western Open," he said. Putting always has been a strong part of his game.

As a tournament winner, Scott will be eligible to join the TOUR once he completes his senior year at Oklahoma State. In the meantime, he is eligible for a maximum of 10 cosponsored appearances during the 1986 calendar year.



Bobby Wadkins

EXEMPT STATUS: 90th on 1985 money list

FULL NAME: Robert Edwin Wadkins HEIGHT: 6' 1" WEIGHT: 185

BIRTH DATE: July 26, 1951 BIRTHPLACE: Richmond, VA

RESIDENCE: Richmond, VA; plays out of Brandermill CC

FAMILY: Wife, Linda

COLLEGE: East Tennessee State (1973, Health and Physical

Education)

SPECIAL INTERESTS: Duck and goose hunting, fishing. Q SCHOOL: 1974 TURNED PROFESSIONAL: 1973 CAREER EARNINGS: \$693,220 PLAYOFF RECORD: 0-2



BEST-EVER FINISH: 2-1979 IVB-Philadelphia Classic (lost playoff to Lou Graham). 1985 Sea Pines Heritage Classic (lost playoff to Bernhard Langer).

1983-\$ 56.363 - 92 MONEY & POSITION: 1975-\$ 23,330.- 90 1979-\$121,373.- 28 1976-\$ 23,510.- 93 1977-\$ 20,867.-103 1984-\$108,335.- 67 1980-\$ 56,728.- 67 1981-\$ 58,346.- 73 1985-\$ 84,542.- 90

1978-\$ 70.426.- 41 1982-\$ 69,400.- 59

BEST 1985 FINISH: 2-Sea Pines Heritage Classic (lost playoff).

1985 SUMMARY: Tournaments entered - 31; in money - 22; top ten finishes - 1; stroke average - 71.94.

OTHER ACHIEVEMENTS: Winner 1971 Virginia State Amateur, 1978 European Open. 1979 Dunlop Phoenix (Japan); 1981, 1982 Virginia State Open. NCAA All-American, 1972,

Bobby Wadkins has enjoyed periods of success during his years on the PGA TOUR and, while victory has eluded his grasp, he has been close on several occasions.

Last year, for example, he trailed Bernhard Langer by two strokes after three rounds and played very well the last day on the Harbour Town Links to tie him. However, Langer, who won the Masters Tournament the previous week, still held the hottest hand and won the playoff on the first extra hole.

Bobby thought he had the 1979 IVB-Philadelphia Classic title in his pocket, but Lou Graham came from six strokes back with a brilliant seven-under par 64 the last afternoon and caught him. Lou then won the playoff with a birdie on the first extra hole.

He does know how to win, though. In the Fall of 1978 he won the European Open and the next year, he won the Dunlop Phoenix tournament in Japan.

Bobby was in top form in 1984 when he had his best money year since 1979. "I went to see Dr. Bob Rotella (sports psychologist at the University of Virginia) and he had me thinking better. For the first time in 10 years, I developed a routine for each shot. It made quite a difference."

He had one of the finest rounds of his career in the 1983 Colonial National Invitation. He shot a second-round 64 and held the halfway lead at 132. "It probably was the best round I have played on TOUR." he said. "I made tons and tons of good iron shots." He finally finished in a tie for fifth place.

Bobby is approximately 20-months younger than his brother, Lanny, and while Lanny was more spectacular on the national amateur level and now during his years on the TOUR, they both were standouts in junior golf around their home territory of Richmond, Va.

They kept the city junior title in the family for six straight years, with Lanny winning four. Through the years, Bobby and Lanny have worked on their games together but last Spring, Bobby sought out Peter Kostis for some extra help. "It's the first time I've gone to someone else for a lot of help," he said. "Putting still is what hurts me."

After high school – where he also was a standout basketball player – Bobby headed for the University of Houston and his two closest friends there – and now – were Bill Rogers and Bruce Lietzke.

After one year, though, he transferred to East Tennessee State and earned All-American status in 1972 and 1973.

He earned his TOUR card in the Fall of 1974.

Lanny Wadkins

EXEMPT STATUS: Winner, 1979 Tournament Players Championship

FULL NAME: Jerry Lanston Wadkins HEIGHT: 5' 9" WEIGHT: 160

BIRTH DATE: Dec. 5, 1949 BIRTHPLACE: Richmond, VA

RESIDENCE: Dallas, TX

FAMILY: Wife, Penelope; Dawn (10/14/73) COLLEGE: Wake Forest University

SPECIAL INTERESTS: Fishing, swimming, hunting.

TURNED PROFESSIONAL: 1971 Q SCHOOL: Fall 1971

CAREER EARNINGS: \$2,324,333 PLAYOFF RECORD: 3-2

TOUR VICTORIES: 1972 Sahara Invitational. 1973 Byron Nelson
(TOTAL: 15)

Classic, USI Classic. 1977 PGA Championship, World Series of Golf. 1979 Glen Campbell Los Angeles Open, Tournament Players
Championship, 1982 Phoenix Open, MONY—Tournament of Champions, Buick Open. 1983
Greater Greensboro Open, MONY—Tournament of Champions. 1985 Bob Hope Classic,
Los Angeles Open, Walt Disney World/Oldsmobile Classic.

1981-\$ 51,704.- 81 MONEY & POSITION: 1971-\$ 15.291-111 1976-\$ 42 849 - 64 1972-\$116,616-10 1973-\$200,455-5 1974-\$51,124-54 1975-\$23,582-88 1977 - \$244,882 - 3 1978 - \$53,811 - 61 1979 - \$195,710 - 10 1982-\$306.827.-1983-\$319,271.-1984-\$198,996.- 29 1985-\$446,893.- 2 1980-\$ 67,778.- 58 1985-\$446,893.-

BEST 1985 FINISHES: 1—Bob Hope Classic, Los Angeles Open, Walt Disney World/Oldsmobile Classic; 2—Memorial Tournament; T5—U.S. Open; T6—USF&G Classic; T7—MONY-Tournament of Champions, Kemper Open; T8—Texas Open; T10—Bing Crosby Pro-Am, Greater Greensboro Open, PGA Championship.

1985 SUMMARY: Tournaments entered - 24; in money - 22; top ten finishes - 12; stroke average - 70.44.

BEST 1985 STATISTICS: 2-par breakers (.212), scoring-70.44.

OTHER ACHIEVEMENTS: Winner, 1963 and 1964 National Pee Wee; 1970 U.S. Amateur; 1970 Western Amateur; 1968 and 1970 Southern Amateur; 1969 Eastern Amateur. Member of 1970 World Amateur Cup team, 1969 and 1971 Walker Cup team, 1977, 1979, 1983 and 1985 Ryder Cup team, 1977, 1984 and 1985 World Cup team, 1970 and 1971 Collegiate All-American. Winner 1978 Canadian PGA and 1978 Garden State PGA (Australia). Winner 1979 Bridgestone Open, 1982 and 1983 USA vs. Japan, Winner 1984 World Nissan Championship (Japan). Member, 1985 Nissan Cup team, 1985 PGA Player-of-Year.

Lanny Wadkins has compiled such a brilliant record during his years on the PGA TOUR that it is difficult to single out his greatest achievements. Chances are, he will tell you one of his greatest moments came last Fall when he was acclaimed as the PGA Player-of-the-Year.

He earned the honor by winning three times and finishing second on the money list with \$446,893, and second in scoring average with a 70.44 mark.

Lanny's approach to the game is quite simple, really. He attacks the course constantly. "I get a big kick out of playing that way," he says. "You know, going for the green in two on a par five when the second shot is over water, but I never take a chance if it's a bad risk."

While others must look for the safe way home, Lanny can be bold because he has the shots, possibly more shots than anyone in the game. With a grin, he says, "Some people don't know I have those shots. They see me lashing away but don't understand what I'm doing. I'm always working the ball. Every shot is calculated.

"That's when you win," he adds.

When he is on his game—which is most of the time in recent years—there isn't a more feared competitor on the TOUR. That's why he has been able to win some big ones on the most demanding courses.

For example, he won the 1977 PGA Championship in a playoff over Gene Littler at Pebble Beach; and later that summer, won the World Series of Golf in a marvelous performance on the tough Firestone South course.

Two years later, when weather conditions bordered on the unplayable, with wind gusts up to 45 miles per hour, he won the Tournament Players Championship at Sawgrass with a five-under par total of 283-five better than runner-up Tom Watson.

Lanny enjoyed a brilliant amateur career, highlighted by his victory in the 1970 U.S. Amateur. It wasn't any surprise when he became an immediate success on the PGA TOUR after earning his player's card in the Fall of 1971

Denis Watson

EXEMPT STATUS: Winner, 1984 NEC World Series of Golf

FULL NAME: Denis Leslie Watson HEIGHT: 6' WEIGHT: 170 BIRTH DATE: October 18, 1955

BIRTHPLACE: Salisbury, Rhodesia (Zimbabwe)
RESIDENCE: Plantation G&CC, Venice, FL
COLLEGE: Rhodesia (English System)

SPECIAL INTERESTS: Golf course design, fishing, cooking.

TURNED PROFESSIONAL: 1976 Q SCHOOL: Spring, 1981

CAREER EARNINGS: \$731,934 PLAYOFF RECORD: 0-1.

TOUR VICTORIES: 1984 Buick Open, NEC World Series of

(TOTAL: 3) Golf, Panasonic Las Vegas Invitational.

MONEY & POSITION: 1981-\$ 49.153.- 87

1983 - \$ 59,284 - 88 1984 - \$408,562 - 4 1985-\$155,845.- 48

BEST 1985 FINISHES: 2-NEC World Series of Golf; T2-U.S. Open.

1985 SUMMARY: Tournaments entered - 19; in money - 14; top ten finishes - 2; stroke average - 72.47

OTHER ACHIEVEMENTS: Named 1975 Rhodesian Sportsman of Year, Winner 1975 World Amateur Team title with George Harvey. Twice represented South Africa in World Series of Golf, 1980, 1982.

When Denis Watson was asked to give an assessment of his performance in 1984, he smiled and said, "It was an incredible result to a lot of hard work; a couple of years of hard work."

He joined Tom Watson as the only three-time winner on the PGA TOUR in 1984; came within a whisker of winning PGA Player-of-the Year honors; and finished fourth on the money list with \$408,562. Compare that, if you will, with his 1983 total of \$59,284, which was his previous best.

Actually, his brilliant performance was centered on three tournaments in a seven-week span late in the summer. He broke through with a victory in the Buick Open, thanks to a 63-68 finish.

After he was 33rd in the PGA Championship, he won the NEC World Series of Golf at Firestone Country Club. He shot a course record eight-under par 62 the second day and stayed in front the rest of the way to collect a check for \$126,000. He missed the cut in his next two outings, and then won the TOUR's richest payoff of \$162,000 when he won the Panasonic Las Vegas Invitational.

While he enjoyed a good season in 1985, he said, "I was within a couple of shots of an unbelievable year." True enough. He finished tied for second in the U.S. Open, just one stroke behind Andy North. Trying to defend his World Series of Golf title, he was tied with Roger Maltbie after three rounds, but Roger shot an exceptional 66 the last day to win it and Denis finished second.

There were several factors that boosted him into prominence. First of all, he has been working for several years with David Leadbetter on his golf swing; and has worked on the mental aspects of the game with Dr. Bob Rotella of the University of Virginia. He gives them both considerable credit.

Denis earned his TOUR card in the Spring of 1981. The next year, his first start was the Bay Hill Classic, and he tied with Tom Kite and Jack Nicklaus, but Kite won the playoff.

His father started him in the game when they lived in Rhodesia. He was 14-years old at the time, and two years later, his handicap was down to a one. "That's when I started to think about turning professional."

He played all sports, including cricket, rugby, tennis and competed in track and field, but golf was his love, no doubt about it.

He turned pro when he was 19. Although he had a dream that someday he would play the United States TOUR, he said it was little more than a dream as long as he lived in Rhodesia. So, he moved to South Africa in 1976.

"Gary Player and Dale Hayes said I should give the TOUR a try," Watson said. "Then Gil Morgan told me he thought my game was well suited for the American courses and even Howard Twitty encouraged me to come over here. So, I did."

He now plays out of the Plantation Golf and Country Club in Venice, FL.

Tom Watson

EXEMPT STATUS: Winner, 1982 United States Open

FULL NAME: Thomas Sturges Watson HEIGHT: 5'9" WEIGHT: 160


BIRTHPLACE: Kansas City, MO BIRTH DATE: Sept. 4, 1949

RESIDENCE: Mission Hills, KS

FAMILY: Wife, Linda; Meg (9/13/79); Michael Barrett (12/15/82)

COLLEGE: Stanford University (1971, Psychology) SPECIAL INTERESTS: Hunting, fishing, guitar

TURNED PROFESSIONAL: 1971 Q SCHOOL: Fall, 1971 CAREER EARNINGS: \$3,806,941 PLAYOFF RECORD: 8-3



TOUR VICTORIES: 1974 Western Open, 1975 Byron Nelson Golf Classic. 1977 Bing Crosby National Pro-Am, Wickes-Andy Williams San Diego Open, Masters, Western Open. 1978 Joe Garagiola-Tucson Open, Bing Crosby National Pro-Am, Byron Nelson Golf Classic, Col-gate Hall of Fame Classic, Anheuser-Busch Classic. 1979 Sea Pines Heritage Classic, (TOTAL: 31) Tournament of Champions, Byron Nelson Golf Classic, Memorial Tournament, Colgate Hall of Fame Classic. 1980 Andy Williams-San Diego Open, Glen Campbell-Los Angeles Oper, MONYTournament of Champions, New Orleans Open, Byron Nelson Classic, World Series of Golf. 1981 Masters, USF&G-New Orleans Open, Atlanta Classic. 1982 Glen Campbell-Los Angeles Open, Sea Pines Heritage Classic, U.S. Open. 1984 Seiko-Tucson Match Play, MONY-Tournament of Champions, Western Open.

MONEY & POSITION: 1971-\$ 2,185.-224 1976-\$138,202.- 12 1981-\$347,660.- 3 1972-\$ 31,081.- 79 1977-\$310,653.-1982-\$316,483.-1973-\$ 74,973.- 35 1978-\$362,429.-1983-\$237,519.- 12 1974-\$135,474.- 10 1975-\$153,795.- 7 1979-\$462.636.-1984-\$476,260.-1980-\$530.808.-1985-\$226,778.- 18

BEST 1985 FINISHES: 2—Hertz-Bay Hill Classic; T3—Byron Nelson Classic; T4—Panasonic-Las Vegas Invitational; T5—Seiko-Tucson Match Play Championship; T6—PGA Championship; T7—Bing Crosby Pro-Am; T10—Masters Tournament.

1985 SUMMARY: Tournaments entered-19; in money-16; top ten finishes-7; stroke average-71.06

BEST 1985 STATISTICS: 3-par breakers (.208); 6-driving distance (274.3).

OTHER ACHIEVEMENTS: 1975, 1977, 1980, 1982, 1983 British Open champion, Winner, 1975 World Series of Golf. Member, 1977, 1981 and 1983 Ryder Cup team, 1977, 1978, 1979 Vardon Trophy Winner Winner 1980 Dunlop Phoenix, Japan. 1982, 1984 USA team vs. Japan

During the past decade, no one has been as dominant in the game as Tom Watson. Six times he has been named the P ayer-of-the-Year. Five times he has been the leading money winner.

times he has been named the P ayer-of-the-year. Hive times he has been the leading money winner. He has won five British Opens, two Masters Tournaments and a United States Open crown. Even though 1985 was not a vintage Watson year, he still commands the respect as one of the finest ever to play the game. Through last year, his 31 TOUR victories placed him in a tie for ninth place with Jimmy Demaret among the all-time winners.

As long as the game is played Tom will be remembered for the brilliantly-executed pitch shot he made from off the 17th green at Pebble Beach in the 1982 United States Open.

As you recall, his two iron off the tee on the par three hole bounced in heavy rough on the left side of the green. He was tied with Jack Nicklaus, who already had completed his round. Par seemed the absolute best Tom could do, but a bogey was far more likely.

Instead, he hit the perfect shot, and holed it for a birdle two. He went on to birdle the last

Instead, he hit the perfect shot, and holed it for a birdie two. He went on to birdie the last hole and win his first Open championship by two over Nicklaus. In the Fall of 1983, he was paid a high compliment by his good friend and archrival, Nicklaus. It was prior to the Ryder Cup matches at Palm Beach Gardens, FL. Nicklaus was the team captain and he announced his plans to play Tom in every match because the "intimidating factor" would be worth a lot of points against the Europeans. Jack was right.

His biggest year was in 1980 when he won six times on TOUR, plus the British Open, and

won a record \$530,808. He was the first player to break the half-million dollar mark.

Since he won \$1,065 for a tie for 28th in his first start on TOUR in the 1971 Kaiser International Open, this personable fellow has elevated himself to a position with the all-time greats.

Tom was only six years old when his father, a scratch golfer, exposed him to the game. He became a four-time winner of the Missouri State Amateur and played for three years at Stanford University before graduating in 1971 with a degree in psychology.

D. A. Weibring

EXEMPT STATUS: 50th on 1985 money list

FULL NAME: Donald Albert Weibring, Jr.

HEIGHT: 6' 1" WEIGHT: 180

BIRTH DATE: May 25, 1953 BIRTHPLACE: Quincy, IL

RESIDENCE: Plano, TX.

FAMILY: Wife, Kristy; Matt (12/4/79); Katey (12/29/82)

COLLEGE: Illinois State

Q SCHOOL: Spring, 1977 TURNED PROFESSIONAL: 1975

CAREER EARNINGS: \$728,029 PLAYOFF RECORD: 0-1

TOUR VICTORIES: 1979 Quad Cities Open

(TOTAL: 1)

1980-\$ 78,611.- 53 1983-\$ 61.631.- 84 MONEY & POSITION: 1977-\$ 1,681.-215 1984-\$110 325 - 65 1981-\$ 92,365.- 45 1978-\$ 41,052.- 75

1985-\$153,079.- 50 1979-\$ 71,343.- 57 1982-\$117,941.- 31

BEST 1985 FINISHES: 2-Tournament Players Championship.

1985 SUMMARY: Tournaments entered - 24; in money - 14; top ten finishes - 1; stroke average - 71.96.

BEST 1985 STATISTIC: 18-driving accuracy (.715).

OTHER ACHIEVEMENTS: Winner, 1985 Polaroid Cup (Japan).

D. A. Weibring had a good reason to be proud of his performance at the Tournament Players Championship last year. He finished second, mainly because Calvin Peete had a great final round

with a six-under par 66 to win the grand prize.

Nevertheless, D. A. did shoot 11-under par 277 on the demanding course to finish in the runner-up spot and collect a check fo \$97,200. The important thing was that D. A. withstood the pressure of one of the game's more significant championships and went on to have his best financial year.

He has had his good years but he also has suffered through a few, too, because of injuries.

He has had his good years but he also has suffered through a few, too, because of injuries. "I'm striving to win again," he said at the end of the year. "I took a good step ahead from the injury in 1983 to have a good year in 1984, and I took another step ahead last year."

D. A. injured his left wrist at the 1983 Phoenix Open. He said, "I never could get going, even though I tried to play with it." Finally, he had to take two months off in the early spring.

"I played well after I came back in early June, but still wasn't 100%, he continued. "Originally, I broke a blood capsule on top of the wrist hitting balls on the practice tee and then I went on to suffer ligament damage. The only cure was rest and therapy."

He did his therapy with the Dallas Cowboys physical staff and adds, "They also helped me to get in the best shape of my life. When I did come back, I was a lot stronger in all ways."

The setback was frustrating since he was coming off his best money year winning \$117.941.

The setback was frustrating since he was coming off his best money year, winning \$117,941 in 1982, and anticipated even greater returns in 1983.

He was in good shape for most of 1984 and the results were evident, he jumped back up with the \$100,000 winners applications and the results were evident.

with the \$100,000 winners, consistently placing among the money winners.

His lone victory came in the 1979 Quad Cities Open. He was tied with Calvin Peete through 14 holes the last day, but D. A. took charge at the par five 15th, registering an eagle and taking the lead to stay.

It was a popular victory. A graduate of Illinois State University, D. A. had a number of his followers from his hometown of Quincy, IL, there to cheer him on. He said, "If I had to pick a place to win my first tournament, the Quad Cities would be it."

His next closest brush with victory came in the 1980 Andy Williams San Diego Open. He fired a final round 65 and found himself tied with Tom Watson, but Watson went on to win on the first extra hole. D. A. joined the TOUR in June of 1977 and in his first full year of 1978, he won \$41,052, finishing

75th on the money list.

He explained how the use of his initials came about.

My father's name also is Donald Albert, and when I was a youngster, Mom decided she didn't want me to be called 'Little Don,' or Junior,' so she started to call me D. A. It has been with me ever since.

Mark Wiebe

EXEMPT STATUS: 1985 tournament winner

FULL NAME: Mark Charles Wiebe HEIGHT: 6' 2" WEIGHT: 210

BIRTH DATE: Sept. 13, 1957 BIRTHPLACE: Seaside, OR

RESIDENCE: Denver, CO FAMILY: Wife, Cathy COLLEGE: San Jose State

SPECIAL INTERESTS: Fishing, hiking, skiing

TURNED PROFESSIONAL: 1980 Q SCHOOL: Fall, 1983;

Fall 1984

CAREER EARNINGS: \$198,152 PLAYOFF RECORD: 1-0

TOUR VICTORIES: 1985 Anheuser-Busch Classic

(TOTAL: 1)

MONEY & POSITION: 1984-\$16,257-166 1985-\$181,894-36

BEST 1985 FINISHES: 1-Anheuser-Busch Classic; 4-Manufacturers Hanover Westchester Classic;

T5-Lite Quad Cities Open, Seiko-Tucson Match Play; T10- Canon Sammy Davis,

Jr.-Greater Hartford Open

SUMMARY: Tournaments entered - 29; in money - 15; top ten finishes - 5; scoring average - 71.93.

BEST 1985 STATISTIC: 35-eagles (6)

OTHER ACHIEVEMENTS: Second-team All-American. .. Winner of "Texas Dolly" Match Play Championship

in Las Vegas.

Mark Wiebe found himself with a little extra free time this past winter—he didn't have to go to the PGA TOUR's Qualifying Tournament.

"It was really nice not to have to go back to TOUR school," smiled Wiebe. "I really didn't know what to do this winter, I usually go to TOUR school."

Wiebe was able to relax this winter and enjoy himself by virtue of his outstanding play during the 1985 season, a season in which he won his first PGA TOUR event, the Anheuser-Busch Classic.

His first victory came in a playoff after he had three-putted the final hole for a bogey to force the extra hole of competition. On the first hole of sudden death, Wiebe dropped a birdle putt from behind the hole and defeat John Mahaffey and claim the \$90,000 first place prize.

Mark also went on to post several other strong finishes including three other top ten efforts as he increased his prize earnings from \$16,257 in 1984 to \$181,894 in 1985.

The victory not only added a great deal of money to the Wiebe family's bank account, it also allowed him to rest easy this winter and to plan for this season, a luxury that was new to him.

"The win just changed my schedule around completely and that's the most significant thing that's happened," said Wiebe. "It's allowed me to plan ahead and I haven't always been able to do that."

A two-time high school player of the year, Wiebe attended Palomar Junior College in California and won the state junior college title before going on to star at San Jose State.

Upon leaving the Spartans for whom he earned All-America honors, he decided to join the PGA TOUR. He would be frustrated in his attempts more than once, but finally broke through when he qualified for his TOUR card at the Fall, 1983 Qualifying Tournament.

His rookie year, though, was like that of many other newcomers to the world of the PGA TOUR, a disappointment. He earned only \$16,257 and finished 166th on the Official Money list and once again had to return to the Qualifying Tournament.

A solid fourth place finish in the 1985 Q-Tournament allowed Wiebe to play in a number of early season events, but it was not until his fourth place finish at Westchester at mid-season that he collected a big check. One month later he claimed his victory and his future was set. Now he has to establish some new goals.

"I'd like to win again and I want to maintain what I'm doing," said Wiebe. "I've got a lot of rooters now and I want to play up to their expectations of me."

The likeable young man from Denver should have no trouble living up to his end of the bargain.



Willie Wood

EXEMPT STATUS: 49th on 1985 money list

FULL NAME: Willie West Wood HEIGHT: 5' 7" WEIGHT: 140

BIRTH DATE: October 1, 1960 BIRTHPLACE: Kingsville, TX

RESIDENCE: Oklahoma City, OK; plays out of Oak Tree CC,

Edmond, OK

FAMILY: Wife, Holly

COLLEGE: Oklahoma State University SPECIAL INTERESTS: Snow skiing, go-carts

TURNED PROFESSIONAL: 1983 Q SCHOOL: Fall, 1983

CARFER FARNINGS: \$269 446

BEST-EVER FINISH: 2-Anheuser-Busch Classic.

MONEY & POSITION: 1984-\$115,741.- 61 1985-\$153,706.- 49

BEST 1985 FINISHES: 3-Honda Classic; T4-Kemper Open; 5-Manufacturers Hanover Westchester

Classic; T7-Colonial National Invitation.

1985 SUMMARY: Tournaments entered - 30; in money - 26; top ten finishes - 4; stroke average - 71.32.

OTHER ACHIEVEMENTS: Winner of five major junior titles, including 1977 USGA Junior, 1978 PGA National Junior and 1979 Western Junior. Winner 1979 Nevada State Open (as amateur) and 1984 Colorado State Open. Member of 1983 U.S. Walker Cup team. Winner of nine collegiate events and was two-time All-America choice at Oklahoma State. Awarded 1982 Fred Haskins Trophy as outstanding collegiate

player of year. Medalist in 1983 PGA TOUR Qualifying School.

When Willie Wood came on the PGA TOUR In January of 1984, he carried with him an impressive list of credentials. After he played in five West Coast tournaments, his peers knew he was for real. He won more than \$27,000 and his name seemed to be on the leader board every week. With a smile, he said, "When I started, I was really fired up. I was excited to be on the TOUR and I was still playing well from the Qualifying School."

Willie West Wood went to the Q School at the Tournament Players Club in the Fall of 1983 with high expectations. He wasn't disappointed. He shot two rounds of 70, two of 71 and two of even par 72 to win medalist honors by two strokes.

Those who have followed Willie's career, know it was a typical performance.

Willie started in the game at age nine, and it was a natural sport for him. His father, Willard, was the head professional at the Shreveport (LA) Country Club at the time. "He's a teaching pro in Lake Charles now," Willie said, "and he still is my only teacher. And, my older sister Deanie has been playing on the LPGA tour."

Willie accepted the challenge of competition immediately, and he has been successful at every level of the game. He won numerous junior titles, the most impressive being the 1977 USGA Junior; the 1978 PGA National Junior and the 1979 Western Junior.

He went on to Oklahoma State University and proceeded to win nine collegiate events. In 1982, he was named the College Golfer-of-the-Year. In 1983, he was named to the U.S. Walker Cup team

His performance early in his first year on TOUR shouldn't have been a surprise to anyone. He said, "I set one goal for myself when the year started. I wanted to play well enough to never have to go back to the qualifying school. You can't believe how tough that was."


Willie was pleased with his efforts last year because "It was a consistent year. I didn't have any really outstanding weeks, but generally I played well." He did have four top 10 finishes with a third place in the Honda Classic being his best. As a result of his play, he increased his money winnings significantly.

His closest brush with victory came in the 1984 Anheuser-Busch Classic. He tied the Kingsmill Golf Club course record with a eight-under par 63 the first day and led by two strokes. He had a 68 the second day and still was leading by two. After a 66 in the third round for a 16-under par 197, he led by four shots.

The last afternoon, Ronnie Black came from seven strokes behind, shooting a 63 and won the tournament by a stroke over Willie. "I had an even par 71," he said, "and that wasn't too bad. Ronnie just played great the last day."

His all-time low score was a 61 at the 49ers Club in Tucson. He was in senior high school

at the time, and had two eagles, nine birdies and two bogeys.



Fuzzy Zoeller

EXEMPT STATUS: Winner, 1984 United States Open

FULL NAME: Frank Urban Zoeller HEIGHT: 5' 10" WEIGHT: 190

BIRTH DATE: Nov. 11, 1951 BIRTHPLACE: New Albany, IN

RESIDENCE: New Albany, IN

FAMILY: Wife, Diane; Sunnye Noel (5/5/79); Heidi Leigh (8/23/81); Gretchen Marie (3/27/84).

COLLEGE: Edison Junior College in Ft. Myers, FL, and University of Houston

SPECIAL INTERESTS: All sports.

TURNED PROFESSIONAL: 1973 Q SCHOOL: Fall, 1974 CAREER EARNINGS: \$1,634,973 PLAYOFF RECORD: 2-1.



TOUR VICTORIES: 1979 Wickes-Andy Williams San Diego Open, Masters. 1981 Colonial National Invita-(TOTAL: 7) 1983 Sea Pines Heritage Classic, Las Vegas Pro-Celebrity Classic. 1984 United States Open. 1985 Hertz Bay Hill Classic.

MONEY & POSITION: 1975-\$ 1975-\$ 7,318.-146 1976-\$ 52,557.- 56 1977-\$ 76,417.- 40 1980-\$ 95,531.- 46 1981-\$151,571.- 19 1984-\$157,460.- 40 1985-\$244,003 - 15

BEST 1985 FINISHES: 1—Hertz-Bay Hill Classic; T4—MONYTournament of Champions, Canadian Open; T7—Panasonic-Las Vegas Invitational; T9—U.S. Open; T10—Greater Greensboro

Open, Bank of Boston Classic

1982-\$126,512 - 28

1985 SUMMARY: Tournaments entered - 21; in money - 18; top ten finishes - 7; stroke average - 71.20

1978-\$109,055.- 20

BEST 1985 STATISTICS: 17-putting (29.17), par breakers (.196)

OTHER ACHIEVEMENTS: Winner 1973 Indiana State Amateur. 1972 Florida State Junior College Champion. 1979, 1983, and 1985 Ryder Cup team. Leader in 1983 Seiko Grand Prix points. Winner 1985 Skins Game. Until the 1984 PGA Championship at Shoal Creek, AL, few people really knew what Fuzzy Zoeller

had to endure to play golf on the TOUR. Few people knew he constantly suffered with severe back pains because Fuzzy always was smiling and joking with those around him

He arrived in Shoal Creek amid a forrent of publicity because of his magnificent performance in winning the United States Open Championship a few weeks earlier at Winged Foot. In the Open, he was tied with Greg Norman after 72 holes, and then the next day, Fuzzy was at his brilliant best, winning the 18-hole playoff by eight strokes, 67 to 75.

The morning he was to play his first round in the PGA, his back was so painful he barely could

move. He was rushed to the hospital and remained there for nearly a week

A month later, he was in Las Vegas to defend his title in the Panasonic Invitational, but his back condition worsened and he went to the Hospital for Special Surgery in New York City. The diagnosis was that a "couple of discs had ruptured" and surgery was necessary

Because of boney-tissue growth, they had to chisel one disc out and could only do repair on the other. Fuzzy was back on TOUR last year for the Doral-Eastern Open at the end of February. He was delighted to tie for 46th place. The next week, he tied for 20th in the Honda Classic and then he won the Hertz Bay Hill Classic by shooting 66-67 the last two days. He went on to enjoy his second-best money vear.

"The back problem started when I was playing high school basketball," he explains. "I was sub-

marined and the back has bothered me from time-to-time ever since."
Fuzzy blossomed as a superstar in 1979 when he won the Andy Williams San Diego Open and also the Masters Tournament. He was six strokes in back of Ed Sneed starting the last round at Augusta National, and when he finished, he was thinking second place. As he sat in the scorers tent at the 18th green, with Tom Watson, he watched Sneed bogey the last hole to force a three-way playoff. Fuzzy defeated Ed and Tom on the second extra hole.

His victory did surprise the experts, because this was his first trip to the Masters. Fuzzy first gained "fame" at the 1976 Quad Cities Open when he birdied the last eight holes of the first round to tie Bob Goalby's all-time TOUR record, set in the 1961 St. Petersburg Open.

Zoeller grew up alongside a fairway at the Valley View CC in New Albany, Ind., and it seemed natural when he started swinging a golf club at age three. He entered his first tournament two years later. He enjoyed all sports while growing up, but when he was eight his father said to him, "Son, all we're doing is running back and forth between the golf course and the baseball diamond. You had better choose one

Fuzzy chose golf, but during his days in high school he played varsity basketball mainly, he said

to "keep in shape for golf, and in Indiana in the winter you can't play golf

Richard Zokol

EXEMPT STATUS: 102nd on 1985 money list

FULL NAME: Richard Francis Zokol HEIGHT: 5' 9" WEIGHT: 155

BIRTH DATE: August 21, 1958 BIRTHPLACE: Kitimat, B.C.,

Canada

RESIDENCE: Vancouver B.C., Canada **COLLEGE:** Brigham Young University

SPECIAL INTERESTS: Racquetball, soccer, hunting

TURNED PROFESSIONAL: 1981 Q SCHOOL: Fall, 1981 and

Fall, 1982.

CAREER EARNINGS: \$181,015

BEST-EVER FINISH: 4-1985 Southwest Classic.

MONEY & POSITION: 1982-\$15,110.-156 1983-\$38,107.-117

1984-\$56,605.- 97

1985-\$71,192.-102

BEST 1985 FINISH: 4-Southwest Classic.

1985 SUMMARY: Tournaments entered - 27; in money - 17; top ten finishes - 1; stroke average - 72.01.

BEST 1985 STATISTIC: 24-driving accuracy (.701).

OTHER ACHIEVEMENTS: Member 1980 Canada World Amateur Cup team. Winner 1980 International

Champions (Morocco), Winner 1981 Canadian Amateur, Member 1981 Brigham Young University NCAA championship team. Winner 1982 British Columbia Open. 1984 Utah Open.

Each year, Richard Zokol has been able to take another step up the ladder, posting better scores and increasing his money winnings. Last year, for example, he had a 64 the third day of the Southwest Classic and went on to his best-ever finish, a fourth place.

I've been getting more consistent," he said, "making more cuts, but I'm still looking for more high finishes. I found the first couple of years to be very difficult, but I've become more comfortable with the TOUR each year."

When Richard was working on his golf game during his teenage years in his native Canada,

he always kept an eye on Jim Nelford.
"I didn't know him then," Richard said, even though they both were from the Vancouver area. "Jim was a couple of years ahead of me and he seemed to win everything. When he went on to Brigham Young University, I could see how much his game improved, so I wanted to follow in his

When it was time for Richard to head for college, he wrote to Karl Tucker, the golf coach, to inquire about the possibilities of going there. "He told me that since I didn't have a good amateur record, they couldn't offer me a scholarship," he recalls.

Soon afterwards, Zokol and Nelford were competing against each other in the British Columbia Amateur and after three rounds, Zokol was leading. "We talked about it, and Jim said he would call the coach and recommend me. The next thing I know, Coach Tucker said I should come down to Provo.

"The day after the tournament, I drove 24 hours straight through, and entered the school without a scholarship, but I was there. I made the team and for three years, I roomed with Bobby

During his senior year, Clampett left for the pro ranks, but Richard is proud of the fact that he captained the team that won the 1981 NCAA title for BYU. "It was their first, ever," he said. That fall, he qualified for the PGA TOUR on his first try, turning professional right after the

U.S. Amateur Championship.

He gained national attention at the 1982 Greater Milwaukee Open. He showed up the first day with a small portable tape player and headset. Between shots, he would listen to soothing music. "It helps me to relax," he explained. He continued to use it through his second year on TOUR, but now says, "It helped me get over the concentration block, but I don't need it now." He enjoyed an especially proud moment at the 1984 Canadian Open. He tied for fifth place,

and that represented the best finish by a Canadian in their national championship in 26 years.

Richard started in the game as a 12-year-old caddy. "We lived right across the street from

a golf course, and I'd caddy every weekend and also do some work in the golf shop, cleaning clubs, etc.

Although he can work the ball both ways, he normally hits it straight, and considers his strengths to be driving accuracy and ball-striking.



John Adams



Butch Baird



Miller Barber

Other Prominent Members of the TOUR

AARON, Tommy Birth Date 2/22/37 Birth Place Gainesville, GA Residence Gainesville, Ga; plays out of Pine Isle, Lake Lanier, GA Height 6-1 Weight 185 College U. of Florida (1960) Special Interests Bird hunting, fishing. Family Wife, Jimmye; two children. Turned Professional 1960 Joined TOUR 1961 Other Achievements Winner 1960 Western Amateur. . . 1969 Canadian Open champion (non-TOUR event).... 1959 Walker Cup team member.... 1969 and 1973 Ryder Cup team member. Exempt Status: Past champion.

TOUR Victories: 2-1970 Atlanta Classic. 1973 Masters.

Money Summary: Started in 1961 and won \$11,731 for 42nd place.... best year was 1972 when he won \$118,924 for ninth place ... last year he earned money was in 1982.

Career Earnings: \$897,464

ADAMS, John Birth Date 5/5/54 Birth Place Altus, OK Residence Midland, TX Height 6-3 Weight 210 College Arizona State University Special Interests Hunting and fishing Family Wife, Jane; one child Turned Professional 1976 Joined TOUR 1978, 1979, 1985 Other Achievements Winner of 1975 Arizona State Amateur.

Exempt Status: 38th in 1985 Q.T.

Money & Position: 1978—\$ 2,025—196 1979—\$ 1,785—224 1981-\$17,898-138 1984-\$73,567-80 1982-\$54,014- 85 1985-\$ 9,613-181

1980-\$19,895-123 1983-\$59,287-87

1985 Best Finish: T38—Byron Nelson Classic 1985 Summary: Tournaments entered—24; in money—9; top ten finishes—0; stroke average—73.21.

Career Earnings: \$238,083

В

BAIRD, Butch Birth Date 7/20/36 Birth Place Chicago, IL Residence Miami Beach, FL Weight 160 College Lamar Tech (1959) Family Wife, Jackie; five children Turned Professional 1959 Joined TOUR 1959 Other Achievements Winner of six Caribbean Tour events 1967-69 winner 1968 Texas PGA and 1974 Florida PGA titles.

Exempt Status: Past Champion.

TOUR Victories: 3-1961 Waco Turner Open. 1965 National Team Play (with Gay Brewer). 1976 San

Antonio-Texas Open.

Money Summary: Started in 1960 and won \$2,767 for 79th place . . . Best year was 1976 when he won

\$58,192 for 46th spot . . . Last won money in 1982.

Career Earnings: \$329,789.







Brad Bryant



Tom Byrum

BARBER, Miller Birth Date 3/31/31 Birth Place Shreveport, LA Residence Sherman, TX Height 5-11 Weight 210 College U. of Arkansas (1954) Special Interests Football. Family Wife, Karen; Casey 8/24/62; Douglas (8/17/64); Brad (12/16/65); Larry (10/28/71); Richard (6/13/74) **Turned Professional** 1959 **Joined TOUR** 1959 **Other Achievements** Member 1969 and 1971 Ryder Cup playoff record 3-4... inducted into Arkansas Hall of Fame in 1977.

Exempt Status: Past Champion.

TOUR Victories: 11-1964 Cajun. 1967 Oklahoma City. 1968 Byron Nelson. 1969 Kaiser. 1970 New Orleans. 1971 Phoenix. 1972 Tucson. 1973 World Open. 1974 Ohio Kings Island. 1977 Anheuser-Busch Classic. 1978 Phoenix

Money & Position: 1959-\$ 2,008- 79 1968-\$105,845- 9 1977-\$248,320-1969-\$ 90.107- 14 1978-\$101,189- 24 1960-\$ 2,533- 82 1970-\$ 99,963- 17 1979-\$ 67,838- 61 1961-\$ 3,398-85 1971-\$117,359- 6 1980-\$ 61.780- 64 1962-\$ 3,330- 95 1981-\$ 49,325- 86 1972-\$ 73,664- 31 1963-\$ 20,764- 38 1964-\$ 20,234- 36 1982-\$ 9,020-173 1973-\$184,014- 6 1983-\$ 19,608-151 1965-\$ 28,183- 35 1974-\$ 95,207- 22 1966-\$ 44,168- 21 1975-\$ 81,993- 21 1984-\$ 2,260-223 1985-\$ 1,876-229 1967-\$ 60,304- 17 1976-\$106,675-23

1985 Best Finish: T60-Bob Hope Classic Summary: Tournaments entered-5; in money-2; top ten finishes-0; stroke average-73.93.

SENIOR PGA TOUR SUMMARY

Senior TOUR Victories: 18-1981 Peter Jackson Champions, Suntree Seniors Classic, PGA Seniors; 1982 USGA Senior Open, Suntree Seniors Classic, and T1 Hilton Head Seniors International (last two rounds rained out); 1983 Senior TPC, Merrill Lynch/Golf Digest Commemorative Pro-Am, United Virginia Bank, Hilton Head Senior International; 1984 Roy Clark Challenge, USGA Senior Open, Syracuse Seniors, Denver Post Champions. 1985 Sunrise Seniors Classic, USGA Senior Open, Shootout at Jeremy Ranch (with Ben Crenshaw), PaineWebber World Seniors Invitational.

1985 Summary: Tournaments entered - 24; top ten finishes - 18; stroke average - 71.10.

1985 Earnings: \$241,999 Senior TOUR Playoff Record: 2-0 Career Earnings (Regular/Senior TOURS combined): \$2,563,096

BOLLING, Charles Birth Date 11/15/57 Birth Place Rosemont, PA Residence Rosemont, PA Height 5-9 Weight 150 College Duke University (1981, Economics and History) Special Interests Moun tain climbing and winter camping Turned Professional 1981 Joined TOUR Fall 1984 Other Achievements Winner of two 1984 Tournament Players Series events, Everett Open and Victoria Open. Leading money winner on 1984 TPS with \$79,506... Winner of 1983 South African Open, 1980 Pennsylvania State Amateur... Winner of five intercollegiate events... Second-team All-America in 1981. **Exempt Status:** 23rd in 1985 Q.T.

Best-Ever Finish: T10-1985 Southwest Golf Classic.

1985-\$25,446-150 Money & Position: 1984-\$760-269 1985 Best Finishes: T10—Southwest Golf Classic; T14—Texas Open.
Summary: Tournaments entered—31; in money—8; top ten finishes—1; stroke average—72.82.

Career Earnings: \$25,446

BOWMAN, Steve Birth Date 9/27/57 Birth Place Texarkana, AR Special Interests All Sports Family Wife, Laurie Turned Professional 1980 Joined TOUR Fall 1984 Other Achievements 1979 NCAA All-American.

Exempt Status: 148th on '85 money list. Best-Ever Finish: T8-1985 Pensacola Open Money & Position: 1985-\$ 26,549-148

1985 Best Finishes: T8-Pensacola Open; T22-Anheuser-Busch Classic

Summary: Tournaments entered -21; in money -10; top ten finishes -1; stroke average -72.30.

Career Earnings: \$ 26,549







Brian Claar



Bobby Cole

BRIGGS, Danny Birth Date 11/30/60 Birth Place Abilene, TX Residence Paris, TX Height 5-9 Weight 162 College Texas A&M (1984, Recreation) Special Interests Hunting, fishing, skiing, acting and music Family Wife, Melisa Turned Professional 1984 Joined TOUR 1985 Other Achievements
Three-time All-American... Three-time All-Southwest Conference pick. Exempt Status: 36th in 1985 Q.T.

BROOKS, Mark Birth Date 3/25/61 Birth Place Fort Worth, TX Residence Fort Worth, TX Height 5-9 Weight 150 College University of Texas Special Interests All Sports Family Wife, Cynthia Turned Professional 1983 Joined TOUR Fall 1983 Other Achievements Winner of 1979 and 1981 Texas State Amateur. . . 1979 Trans-Mississippi Amateur champ . . . 1981 Southern Amateur champ . . . Two-time All-American

Exempt Status: 28th in 1985 Q.T.

Best-Ever Finish: T10-1984 Danny Thomas Memphis Classic Money & Position: 1984—\$ 40,438—122 1985—\$ 32,094—141 1985 Best Finishes: T12—Houston Open, T17—Greater Greensboro Open.

Summary: Tournaments entered -33; in money -11; top ten finishes -0; stroke average -72.61.

Career Earnings: \$ 72,532

BRYANT, Brad Birth Date 12/11/54 Birth Place Amarillo, TX Residence Orlando, FL Height 5-10 Weight 165 College U. of New Mexico Special Interests Fishing, hunting. Family Wife, Sue. Turned Professional 1976 Joined TOUR June 1978 Other Achievements Winner 1971 and 1973 New Mexico Scholastic championships... 1973 Harvey Penick Invitational champion... All-Western Athletic Conference

Exempt Status: Medical exemption granted

Best-Ever Finish: T2-three times

Money & Position: 1978-\$ 4,350-173 1981-\$ 52,070- 80 1984-\$ 36,805-127 1979 \$ 63,013 - 67 1980 \$ 56,115 - 68 1985 Best Finish: T61 - Lite Quad Cities Open. 1982-\$ 99,576- 37 1985-\$ 1,683-232 1983-\$ 93,021- 61

Summary: Tournaments entered-17; in money-2; top ten finishes-0; stroke average-74.49.

Career Earnings: \$406,633

BYRUM, Tom Birth Date 9/28/60 Birth Place Onida, SD Residence Onida, SD Height 5-11 Weight 175 College New Mexico State (1984, Sociology) Special Interests Basketball, skiing Family Single Turned Professional 1984 Joined TOUR 1985 Other Achievements Two-time

Exempt Status: 3rd in 1985 Q.T.

C

CERDA, Antonio Birth Date 4/24/48 Birth Place Buenos Aires, Argentina Residence Titusville, FL Height 5-8 Weight 175 Special Interests Boxing, soccer, all sports Family Wife; Maru, one child Turned Professional 1970 Joined TOUR 1975 Other Achievements 1968 Mexican Amateur champion... 1974 Mexico Tournament of Champions winner.

Exempt Status: 25th in 1985 Q.T.

Money & Position: 1975—\$ 7,594—142 1977—\$11,2

1976-\$ 8,879-148

1977-\$11,213-140 1978-\$ 5,776-169

1979-\$ 9,471-158 1980-\$ 9,050-170

Career Earnings: \$55,479







Rod Curl



Jim Dent

N, Tze-Ming Birth Date 9/28/52 Birth Place Taipei, Taiwan Residence Los Angeles, CA Height 5-10 Weight 145 Joined TOUR Aug. 1985 Other Achievements Winner of many international titles including the 1978 Taiwan PGA Open, 1980 and 1981 Korean Open, the 1981 Hong Kong Open, the 1982 Taiwan PGA Open, 1983 Thailand Open, 1983 Crowns Open and the 1983 Dunlop Phoenix Open. CHEN, Tze-Ming

Exempt Status: 126th on 1985 money list. Money & Position: 1985-\$46,010-126 1985 Best Finish: T3-PGA Championship

1985 Summary: Tournaments entered -2; in money -2; top ten finishes -1; stroke average -70.25.

CLAAR, Brian Birth Date 7/29/59 Birth Place Santa Monica, CA Residence Tampa, FL 5-8 Weight 145 College University of Tampa (1981, B.S.)
Wife, Julie Turned Professional 1981 Joined TOUR 1985 Other Achievements Two-time All-Winner of seven mini-tour events.

Exempt Status: 47th in 1985 Q.T.

COLE, Bobby Birth Date 5/11/48 Birth Place Springs, South Africa Residence Clearwater, FL Height 5-10 Weight 150 Turned Professional 1967 Joined TOUR 1967 Other Achievements Winner, 1966 British Amateur. . . Member, South African World Cup team in 1970, 1974, 1976 . . Teamed with Dale Hayes to win 1974 World Cup, also capturing individual title that year . . . winner, 1975, 1981 South African Open . . . winner of 10 other titles in South Africa . . . Winner of 1985 Seattle/Everett Open

Exempt Status: Past champion TOUR Victories: 1-1977 Buick Open. Money & Position: 1968-\$ 13,383- 90 1974-\$ 59,617- 43 1980-\$ 22,202-119 1981-\$ 13,559-156 1969-\$ 17,898- 90 1975-\$ 42,441- 61 1970-\$ 8,379-140 1976-\$ 18,902-107 1982-\$ 39,060-104 1971-\$ 10,585-122 1977-\$ 41,301- 68 1983-\$ 16,153-162 1972-\$ 19,016-102 1978-\$ 32,541- 83 1984-1979-\$ 6,525-175 1985-\$ 7,871-187

1973-\$ 28,875- 89 1985 Best Finish: T31-Anheuser-Busch Classic.

Summary: Tournaments entered-9; in money-6; top ten finishes-0; stroke average-71.73.

Career Earnings: \$395,297

COODY, Charles Birth Date 7/13/37 Birth Place Stamford, TX Residence Abilene, TX; plays out of Fairway Oaks GC Height 6-2 Weight 185 College Texas Christian (1960, Business) Family Wife, Lynette; three children Special Interests Family, collecting golf clubs Turned Professional 1963 Joined TOUR 1963

Joined TOUR 1963
Exempt Status: 147th on 85 money list.
TOUR Victories: 3 – 1964 Dallas Open; 1969 Cleveland Open; 1971 Masters Tournament.
Money & Position: 1963 – \$ 1,216 – 139 1971 – \$94,947 – 16 1979 – \$59
1964 – \$10,058 – 69 1972 – \$62,505 – 37 1980 – \$73 1979-\$59,453- 70 1980-\$73,918- 56 1973 - \$68,102 - 39 1974 - \$61,464 - 42 1975 - \$86,812 - 19 1965-\$18,608- 47 1981-\$32,628-105 1966-\$26,143- 33 1967-\$60,787- 16 1982-\$63,895- 69 1983-\$19.056-154 1968-\$54,601- 32 1976-\$85,587-31 1984-\$16.840-164 1969-\$79,996- 19 1977-\$74,037-42 1985-\$26,953-147 1970-\$60,236- 29 1978-\$50,906-64

1985 Best Finish: T12-Georgia-Pacific Atlanta Classic.

Summary: Tournaments entered - 26; in money - 11; top ten finishes - 0; stroke average - 72.71. Career Earnings: \$1,190,753

CRAMER, Rick Birth Date 7/19/60 Birth Place Independence, KS Residence Fort Collins, CO Height 6-1 Weight 200 College U. of Colorado Special Interests Stamp collecting, reading. Family Single Turned Professional 1982 Joined TOUR 1985 Other Achievements All-American 1981-82... Second in 1984 Mexican Open... Second in 1983 Colorado Open. Exempt Status: 34th in 1985 Q.T.







Trevor Dodds



Dale Douglass

CURL, Rod 160 Special Interests Hunting and fishing 1969, 1985 Other Achievements Winner of 1977 World Indian Open Exempt Status: 32nd in 1985 Q.T.

TOUR Victories: 1-1974 Colonial National Invitation

Money Summary: Started in 1969 and won \$2,344 for 207th on list . . . Best year was 1974 when he

won \$120,154 for 17th place ... Last won money in 1985.

Career Earnings: \$633,327.

D

DALPOS, Rick Birth Date 4/25/57 Birth Place Joliet, IL Residence Lemont, IL Height 6-1 Weight College Purdue (1981, Finance) Special Interests Hockey, tennis Turned Professional

Joined TOUR 1982, 1983, 1985 Other Achievements 1981 All-American

Exempt Status: 39th in 1985 Q.T. Money & Position: 1983-\$ 4,048-209

1984-\$10,002-179

Career Earnings: \$ 14,050

DENT, Jim Birth Date 5/11/39 Birth Place Augusta, GA Residence St. Petersburg, FL Height 6-3 Weight 224 College Paine College Special Interests Fishing, jazz Family Wife, Brenda; two children Turned Professional 1966 Joined TOUR 1970 Other Achievements Three-time winner of the Florida PGA... Winner of the 1983 Michelob-Chattanooga Gold Cup Classic on TPS.

Exempt Status: 30th in 1985 Q.T.

Best-Ever Finish: T2-1972 Walt Disney World Classic Money & Position: 1971-\$ 7,101-150 1976-\$ 20,102-104 1981-\$ 26,523-116 1972-\$ 24,285- 93 1977-\$ 46,411- 64 1982-\$ 55,095- 82 1983-\$ 40,423-113 1973-\$ 26,393- 97 1978-\$ 30,063- 86 1974-\$ 48,486- 59 1975-\$ 33,649- 69 1979-\$ 30,709-109 1984-\$ 49,941-109 1980-\$ 16,223-136 1985-\$ 30,012-144

1985 Best Finish: T17-Tournament Players Championship

Summary: Tournaments entered - 29; in money - 12; top ten finishes - 0; stroke average - 72.71.

Career Earnings: \$482,216

DEVLIN, Bruce Birth Date 10/10/37 Birth Place Armidale, Australia Residence Spring, TX Height 6-1 Weight 158 Family Wife, Gloria Gale; Kelvin (12/25/59), Kerrie (5/22/62). Special Interests Horse racing, fishing, golf course architecture: College St. Patrick's College (Australia) Turned Professional 1961 Joined TOUR 1962 Other Achievements Winner, 1959 Australian Amateur, 1963 Australian Open, 1963 French Open, 1963 New Zealand Open, 1969, 1970 Australian PGA, 1970 Alcan, 1970 World Cup team championship (with David Graham) for Australia.

Exempt Status: Past Champion.

TOUR Victories: 8-1964 St. Petersburg Open. 1966 Colonial National invitation, Carling Open. 1969 Byron Nelson Classic. 1970 Bob Hope Desert Classic, Cleveland Open. 1972 Houston Open, U.S. I Classic. Money Summary: Started in 1962 and won \$3,121 for 96th place . . . Best year was 1972 when he won

\$119,768 for eighth place... Last won money in 1983.

Career Earnings: \$906,145.







Lee Elder



Rick Fehr

DILLARD, Andy Birth Date 8/31/61 Birth Place Tyler, TX Residence Tyler, TX Height 5-9 Weight 190 College Oklahoma State Special Interests Hunting, fishing, snow skiing Family Single Turned Professional 1984 Joined TOUR 1985 Exempt Status: 21st in 1985 Q.T.

DODDS, Trevor Birth Date 9/26/59 Birth Place Windhoek, South Africa Residence Beaumont, TX Height 6-1 Weight 185 College Lamar Special Interests Reading Family Single Turned Professional 1985 Joined TOUR 1985 Other Achievements 1985 First-team All-American Exempt Status: 45th in 1985 Q.T.

DOUGLASS, Dale Birth Date 3/5/36 Birth Place Wewoka, OK Residence Colorado Springs, CO Height 6-2 Weight 160 College U. of Colorado (1959) Family Wife, Joyce Turned Professional 1960 Joined TOUR 1963 Other Achievements 1969 Ryder Cup team member Tournament Policy Board Player Director 1971-72.

Exempt Status: Past Champion.

TOUR Victories: 3-1969 Azalea Open, Kemper Open. 1970 Phoenix Open.

Money Summary: Started in 1963 and won \$938 for 150th place ... Best year was 1969 when he won

\$91,553 for 12th place ... Won \$2,662 last year.

Career Earnings: \$568,162.

Е

EICHELBERGER, Dave Birth Date 9/3/43 Birth Place Waco, TX Residence Waco, TX Height 6-1 Weight 175 College Oklahoma State University (1965, Business Administration) Turned Professional 1966 Joined TOUR 1967 Other Achievements Member of 1965 Walker Cup and Americas Cup teams . . . Winner of 1979 J.C. Penney Mixed Team (with Murle Breer).

Exempt Status: Past champion.

TOUR Victories: 4-1971 Greater Milwaukee Open; 1977 Greater Milwaukee Open; 1980 Bay Hill Classic;

1981 Tallahassee Open.

Money & Position: 1967-\$ 3,076-143 1974-\$ 33,640- 79 1981 - \$59.927 - 71 1968-\$ 15,473- 95 1982-\$55,634- 80 1975-\$ 12,780-117 1976-\$ 25,780- 86 1983-\$43,093-111 1969-\$ 9,423-132 1970-\$ 23,455- 88 1977-\$ 59,702- 51 1984-\$ 9,934-180 1971-\$108,312- 9 1978-\$ 63,405- 49 1985-\$14,060-166 1972-\$ 37,543- 67 1979-\$ 43,187- 90

1980-\$122,352- 31

1973-\$ 60,515- 49 1985 Best Finish: T11-B.C. Open.

Summary: Tournaments entered -30; in money -8; top ten finishes -0; stroke average -73.60.

Career Earnings: \$788,841



John Fought



Gibby Gilbert



Tom Gleeton

1985-\$ 18,770-160

ELDER, Lee Birth Date 7/14/34 Birth Place Dallas, TX Residence Washington, DC Height 5-8 Weight 180 Special Interests Pro football, horse racing. Family Wife, Rose. Turned Professional 1959 Joined TOUR Fall, 1967 Other Achievements Member of 1979 Ryder Cup team. ... Winner of 1971 Nigerian Open.

Exempt Status: 129th on '84 money list.

TOUR Victories: 4-1974 Monsanto Open; 1976 Houston Open; 1978 Greater Milwaukee Open, West-

1974-\$ 71,986- 30 1975-\$ 26,809- 81 1980-\$ 17,693-129 Money & Position: 1968-\$ 31,691- 54 1981-\$ 59,829- 72 1969-\$ 53,679- 38 1976-\$113,263- 21 1982-\$ 33,602-115 1970-\$ 20,734- 93 1977 - \$ 75,945 - 41 1978 - \$152,198 - 13 1983-\$ 72,718- 72 1971-\$ 49,933- 49 1984-\$ 36,458-129 1972-\$ 70,401- 32 1985-\$ 2,365-225 1979-\$ 65,246- 64 1973-\$ 84,730- 30

Summary: Tournaments entered-21; in money-13; top ten finishes-1; stroke average-72.91.

SENIOR PGA TOUR SUMMARY

Senior TOUR Victories (6): 1984 Suntree Classic, Hilton Head Seniors. 1985 Denver Post Champions of Golf, Merrill Lynch Golf Digest Commemorative Pro-Am., Digital Seniors Classic, Citizens Union Senior Golf

1985 Summary: Tournaments entered - 24; top ten finishes - 22; stroke average - 70.63.

1985 Earnings: \$307,795 Sr. TOUR Playoff Record: 3-0 Career Earnings (Regular/Senior TOURS combined): \$1,457,968

F

FEHR, Rick Birth Date 8/28/62 Birth Place Seattle, WA Residence Seattle, WA Height 5-11 Weight 160 College Brigham Young (1984, Finance)

Special Interests Bicycling, basketball, fshing, Christianity

Family Single Turned Professional 1984

Joined TOUR 1985

Other Achievements Low Amateur Family Single Turned Profession in 1984 U.S. Open and Masters Exempt Status: 20th in 1985 Q.T. Two-Time All-American . . . 1982 Western Amateur Champ.

Money & Position: 1985-\$40,101-133 1985 Best Finish: T9-U.S. Open

Summary: Tournaments entered-15; in money-11; top ten finishes-1; stroke average-71.38.

FOUGHT, John Birth Date 1/28/54 Birth Place Portland, OR Residence Portland, OR Weight 190 College Brightam Young University (1977, Accounting) Special Interests Accounting, business Family Wife, Mary; two children Turned Professional 1977 Joined TOUR Fall 1978 Other Achievements Winner of 1977 U.S. Amateur... Member of 1977 U.S. Walker Cup team... Member of 1976 U.S. Amateur Cup team... Co-medalist at Fall 1978 Qualifying School... 1979 Rookie-of-the year. Exempt Status: Past Champion.

TOUR Victories: 2-1979 Buick-Goodwrench Open, Anheuser-Busch Classic.

1982-\$ 28,596-125 Money & Position: 1979-\$108,427- 32

1980-\$ 61,222- 65 1983-\$105,809-53 1984-\$ 41,103-121 1981-\$ 21,861-124

1985 Best Finish: T21-Bank of Boston Classic.

Summary: Tournaments entered - 26; in money - 11; top ten finishes - 0; stroke average - 72.96

Career Earnings: \$385,788



Bob Goalby



Phil Hancock



Vance Heafner

G

GILBERT, Gibby Birth Date 1/14/41 Birth Place Chattanooga, TN Residence Chattanooga, TN; Plays out of Brainerd GC Height 5-9 Weight 175 Special Interests Fishing, hunting Family Wife, Judy; four children Turned Professional 1964 Joined TOUR 1967

Exempt Status: 138th on '85 money list.
TOUR Victories: 3-1970 Houston Open; 1976 Danny Thomas-Memphis Classic; 1977 Walt Disney World

National Team Championship (with Grier Jones)

Money & Position: 1968—\$ 1,751—203 1969—\$ 2,814—197 1974-\$ 69,992- 33 1980-\$108,603-40 1975-\$ 56,279- 38 1981-\$ 73,088- 61 1970-\$ 65,618- 27 1976-\$ 97,476- 25 1982-\$ 39,639-103 1971-\$ 62,501- 35 1972-\$ 34,144- 73 1977-\$ 27,892- 88 1983-\$ 57,117- 90 1978-\$ 72,758- 35 1984-\$ 68,246- 84 1973-\$ 60,636- 48 1979-\$ 76,807- 49 1985-\$ 34,082-138

1985 Best Finishes: T11-USF&G Classic; T14-St. Jude Memphis Classic

Summary: Tournaments entered - 17; in money - 9; top ten finishes - 0; stroke average - 71.96.

Career Earnings: \$1,001,356

GLEETON, Tom Birth Date 8/25/56 Birth Place Zanesville, OH Residence Lakeland, FL 6-0 Weight 175 College Florida Southern (1979, Physical Ed.) Special Interests Snow skiing, spectator sports, exercise, reading Family Single Turned Professional 1985 Joined TOUR 1985 Achievements 1979 NCAA Division II champ... Two-time All-American... 1985 Spalding Western Massachusetts Open champ

Exempt Status: 37th in 1985 Q.T.

GOALBY, Bob Birth Date 3/14/29 Birth Place Belleville, IL Club Affiliation: Gleneagles CC, Delray Beach, FL Residence Believille, IL Height 6-0 Weight 195 College U. of Illinois Special Interests Quail Hunting, fishing. Family Wife, Sarah; three children. Turned Professional 1957 Joined TOUR Other Achievements Member 1963 Ryder Cup team... second on '82 Senior PGA TOUR money list. Exempt Status: Past champion.

TOUR Victories: 11-1958 Greensboro Open. 1960 Coral Gables Open. 1961 Los Angeles Open, St. Petersburg Open. 1962 Insurance City Open, Denver Open. 1967 San Diego Open. 1968 Masters. 1969 Robinson Classic. 1970 Heritage Classic. 1971 Bahamas Open.

Money Summary: Started in 1958 and won \$11,052 for 31st place... best year 1967 when he won \$77,107 for 10th place... last year he won money was in 1982. SENIOR PGA TOUR SUMMARY

Senior TOUR Victories: 3-1981 Marlboro Classic; 1982 Peter Jackson Champions; 1983 Shootout at Jeremy Ranch (with Mike Reid)

1985 Summary: Tournaments entered - 20; top ten finishes - 6; stroke average - 72.98.

1985 Earnings: \$78,028

Career Earnings Regular/Senior TOURS combined): \$1,040,568 NOTE: For more information, see SENIOR PGA TOUR BOOK







Mike Hulbert



Tom Jenkins

GONZALEZ, Ernie Birth Date 2/19/61 Birth Place San Diego, CA Residence Chula Vista, CA Height 5-8 Weight 200 College United States International (1981) Special Interests All Sports Family Single Turned Professional 1983 Joined TOUR 1984, 1985 Other Achievements Won 1984 Queen Mary Open. ... Winner of 1983 San Diego County Amateur ... 1982 and 1983 San Diego County

Amateur Match Play champ.

Exempt Status: 50th in 1985 Q.T.

Money & Position: 1985—\$12,729—171

1985 Best Finish: T16—Buick Open

1985 Summary: Tournaments entered - 25; in money - 7; top ten finishes - 0; stroke average - 73.94.

GOVE, Mike Birth Date 6/22/57 Birth Place Seattle, WA Residence Seattle, WA Height 6-2 Weight 180 College Weber State Special Interests Music, all sports Family Wife, Carrie Turned Professional 1980 Joined TOUR 1980, 1984, 1985 Other Achievements Member of 1979 U.S. Walker Cup team... Three-time All-American... Winner of 1985 Washington State Open... Winner of 1983

New Hampshire Open on TPS. Exempt Status: 49th in 1985 Q.T.

Money & Position: 1980 – \$16,138 – 138 1982 – \$ 2,132 – 226 1984 – \$30,116 – 139 1981 – \$ 8,264 – 177 1983 – \$26,555 – 139 1985 – \$ 4,201 – 209

1985 Best Finish: T34-Greater Milwaukee Open

1985 Summary: Tournaments entered—16; in money—4; top ten finishes—0; stroke average—72.59.

Career Earnings: \$87,407

GRYGIEL, Jeff Birth Date 6/19/57 Birth Place New Hartford, NY Residence Orlando, FL 6-0 Weight 205 Family Wife, Tracy Turned Professional 1980 Joined TOUR 1985 Other Achievements Winner of 20 mini-tour events since 1981.

Exempt Status: 10th at 1985 Q.T.

Н

HANCOCK, Phil Weight 160
Weight 160
Family Wife, Kitty; two children Turned Professional 1976
Achievements Two-time All-American ... Winner of 1969 Alabama State Juniors; 1972 Alabama State Juniors; 1972 Alabama State Juniors; 1974 Columbia Open (South America), champion... 1977 Columbia Open (South America), champion...

Exempt Status: Past champion.

TOUR Victories: 1-1980 Hall of Fame Classic.

1985 Best Finish: T27-Honda Classic.

Summary: Tournaments entered - 28; in money - 5; top ten finishes - 0; stroke average - 73.27.

Career Earnings: \$404,700







Steven Jones



Kenny Knox

HEAFNER, Vance Birth Date 8/11/54 Birth Place Charlotte, NC Residence Raleigh, NC Height 6-0 Weight 170 College North Carolina State(1976) Special Interests Fishing, hunting Wife, Paige Turned Professional 1978 Joined TOUR Spring 1980 Other Achievements Three time All-American... Member of 1977 Porter Cup and Walker Cup teams... Winner of 1976 and 1978 Eastern Amateur.

Exempt Status: 142nd on '85 money list.

TOUR Victories: 1-1981 Walt Disney World National Team Championship (with Mike Holland) Money & Position: 1980-\$ 11,398-156 1982-\$113,717- 33 1984-\$ 90,702-1982-\$113,717 1983-\$ 86,210- 65 1981-\$ 73,244- 60 1985-\$ 31,964-142

1985 Best Finish: T8-Isuzu-Andy Williams San Diego Open

Summary: Tournaments entered -31; in money -15; top ten finishes -1; stroke average -72.72.

Career Earnings: \$407,234

HEARD, Jerry Birth Date 5/1/47 Birth Place Visalia, CA Residence Raleigh, NC Height 6-0 Weight 190 College Fresno State Special Interests Trout fishing, duck hunting. Family Wife, Phyllis Turned Professional 1968 Joined TOUR Fall 1968 Other Achievements 1974 Spanish Open champion

Exempt Status: Past Champion.

TOUR Victories: 5-1971 American Golf Classic. 1972 Florida Citrus Open, Colonial NIT. 1974 Florida

Citrus Open. 1978 Atlanta Classic.

Money Summary: Started in 1969 and won \$10,236 for 129th place . . . Best year was 1974 when he

won \$145,788 for eighth place... Last won money in 1983.

Career Earnings: \$777,375.

HEPLER, Denny Birth Date 6/15/55 Birth Place Warsaw, IN Residence Warsaw, IN Height 6-3 Weight 195 College Ball State/Florida State Special Interests Fishing, boating, racing cars Family Wife, Cindy; two children Turned Professional 1978 Joined TOUR 1985 Other Achievements Winner of 1982 Malaysia Open... Winner of 1985 Indiana Open. Exempt Status: 35th in 1985 Q.T.

HOLLAND, Mike Birth Date 3/12/56 Birth Place Bishopville, SC Residence Bishopville, SC; plays out of Wild Dunes CC, Isle of Palms, SC Height 5-11 Weight 170 College University of South Carolina Special Interests All sports Turned Professional 1978 Joined TOUR Spring 1980 Other Achievements 1978 All-American . . . 1976 South Carolina Amateur champion.

Exempt Status: Past champion.

TOUR Victories: 1 – 1981 Walt Disney World National Team Championship (with Vance Heafner). **Money & Position:** 1980 – \$ 1,961 – 218 1982 – \$66,310 – 64 1984 – \$6,956 – 1981-\$30,646-108 1983-\$ 9,306-136 1985-\$7,289-190

1985 Best Finish: T23-Byron Nelson Classic.

Summary: Tournaments entered - 14; in money - 3; top ten finishes - 0; stroke average - 74.14.

Career Earnings: \$122,467







Jeff Lewis



Davis Love

HULBERT, Mike Birth Date 4/14/58 Birth Place Elmira, NY Residence Orlanco, FL Height 5-11 Weight 160 College East Tennessee State (1980) Special Interests Fishing running, hunting Family Wife, Teresa Turned Professional 1981 Joined TOUR 1984, 1985 Other Achievements 1980 All-American. . . Winner of four mini-tour events.

Exempt Status: 13th in 1985 Q.T.
Money & Position: 1985—\$18,368—161
1985 Best Finish: T22—Anheuser-Busch Classic

1985 Summary: Tournaments entered - 26; in money - 12; top ten finishes - 0; stroke average - 72.64.

1

INGRAHAM, Stu (Biographical information not available by press time.)
Exempt Status: 9th in 1985 Q.T.

ISRAELSON, Bill (Biographical information not available by press time.)

Exempt Status: 14th in 1985 Q.T.

.1

JENKINS, Tom Birth Date 12/14/47 Birth Place Houston, TX Weight 175 College University of Houston (1971, Business) Special Interests Camping, gardening Family Wife, Lynn; one child Turned Professional 1971 Joined TOUR 1972 Other Achievements Two-time All-American... Member of 1970 NCAA Championship team at Houston.

Exempt Status: Past champion.

TOUR Victories: 1-1975 IVB-Philadelphia Classic Money & Position: 1972-\$ 1,317-270 1977

 1972 - \$ 1,317 - 270
 1977 - \$15,780 - 120
 1982 - \$64,753 - 67

 1973 - \$38,241 - 80
 1978 - \$ 2,902 - 186
 1983 - \$52,564 - 97

 1975 - \$45,267 - 52
 1980 - \$16,178 - 137
 1984 - \$53,200 - 103

 1976 - \$42,740 - 65
 1981 - \$78,127 - 54
 1985 - \$ 9,347 - 183

1985 Best Finish: T42-Walt Disney World/Oldsmobile Classic.

Summary: Tournaments entered - 26; in money - 9; top ten finishes - 0; stroke average - 73.51.

Career Earnings: \$456,669

JOHNSON, Doug Birth Date 8/16/50 Birth Place Green Bay, WI Residence Belleview, FL Height 5-10 Weight 160 College University of Wisconsin Turned Professional 1977 Joined TOUR 1980, 1985 Other Achievements Winner of 10 mini-tour events.

Exempt Status: 26th in 1985 Q.T.

JONES, Grier Birth Date 5/6/46 Birth Place Wichita, KS Residence Wichita, KS Height 5-10 Weight 165 College Oklahoma State (1968) Family Wife, Jane; Carey and Corey (2/26/68); Grier (5/17/71); Casey (9/9/72); Brian (9/13/75). Turned Professional 1968 Joined TOUR Fall, 1968, 1983 Other Achievements Won NCAA championship in 1967 ... Named 1969 Rookie of the Year ... Winner Kansas State Junior and State Amateur titles ... Won 1966 Big Eight Conference title ... Medalist, Fall 1968 Q School ... Playoff record 0-2.

TOUR Victories: 3 – 1972 Hawaiian Open, Robinson Fall Classic. 1977 Disney Team Championship (with Gibby Gilbert).

Money Summary: Started in 1968 and won \$1,313 for 223rd... Best year was 1972 when he won \$140,177 for fourth place... Last won money in 1983.

Career Earnings: \$795,224.



David Lundstrom



Sandy Lyle



Dave Marr

JONES, Steven Birth Date 12/27/58 Birth Place Artesia, NM Residence Phoenix, AZ Height 6-4 Weight 185 College U. of Colorado Special Interests Snow skiing, basketball Turned Professional 1981 Joined TOUR Fall 1981, 1984 Other Achievements 1981 2nd team All-American.

Exempt Status: 129th on '85 money list. Best-Ever Finish: T6-1985 Texas Open Money & Position: 1983-\$ 1,986-229

1985-\$ 43,379-129 1985 Best Finishes: T6-Texas Open; T16-Lite Quad Cities Open

Summary: Tournaments entered -21; in money -12; top ten finishes -1; stroke average -71.69.

Career Earnings: \$ 43,379

K

KNOX, Kenny Birth Date 8/15/56 Birth Place Columbus, GA Residence Tallahassee, FL Height 5-11 Weight 170 College Florida State(1978) Special Interests Spectator sports, teaching golf to juniors Family Wife, Karen, one child Turned Professional 1978 Joined TOUR Fall 1981, 1983, 1984 Other Achievements 1977-78 All-American... Winner of 1977 Southeastern Amateur... Winner of numerous mini-tour events.

Exempt Status: 146th on '85 money list. Best-Ever Finish: T8—1985 Pensacola Open Money & Position: 1982—\$ 6,919—186

1984-\$ 15,606-168

1985-\$ 26,968-146

1985 Best Finishes: T8-Pensacola Open; T18-Byron Nelson Classic.

Summary: Tournaments entered - 26; in money - 12; top ten finishes - 1; stroke average - 72.72.

Career Earnings: \$ 49,492

LADEHOFF, Greg Birth Date 4/2/62 Birth Place Clinton, IA Residence Clinton, IA Height 6-2
Weight 200 College Ohio State (1984, Education)
Turned Professional 1984 Joined TOUR 1985
Other Achievements Three-time All-American.... Four-time All-Big Ten selection. Exempt Status: 16th at 1985 Q.T.

LEWIS, Jeff Birth Date 10/25/53 Birth Place Lawrence, MA Residence Miami Shores, FL Height 6-0 Weight 175 College Franklin College (Business Adm.) Special Interests Exercise programs Family Wife, Debbie Turned Professional 1979 Joined TOUR 1985 Other Achievements 1975 NAIA All-American Exempt Status: 33rd in 1985 Q.T.

LOVE, Davis III Birth Date 4/13/64 Birth Place Charlotte, NC 6-3 Weight 175 College University of North Carolina Family Single Turned Professional 1985 Joined TOUR 1985 Other Achievements Three-time All-American . . . Member of 1985 U.S. Walker Cup team. Exempt Status: 8th in 1985 Q.T.

LUNDSTROM, David Birth Date 5/7/47 Birth Place Galesburg, IL Residence Houston, TX Height
6-0 Weight 175 College Bradley U. (1969) Special Interests All sports Turned Professional
1972 Joined TOUR Fall 1976, 1978, 1984, 1985 Other Achievements Winner of 17 mini-tour events.

Exempt Status: 42nd in 1985 Q.T. Best-Ever Finish: T4-1985 B.C. Open Money & Position: 1976-\$1,197-226

1979-\$2,961-205 1977-\$1,960-207 1981-\$4,472-194

1985-\$34,368-137

1985 Best Finishes: T4-B.C. Open; T17-Doral Eastern Open Summary: Tournaments entered-27; in money-11; top ten finishes-1; stroke average-72.59.

Career Earnings: \$44,958



Blaine McCallister



John McComish



Gary McCord

LYLE, Sandy Birth Date 2/9/58 Birth Place Shrewsbury, Scotland Residence Surrey, England Height 6-1 Weight 187 Family Wife, Christine; one child Turned Professional 1977 Joined TOUR 1985 Other Achievements Winner of 1985 British Open. . . Winner of 13 events on PGA European Tour. . . 1984 Kapalua International champ . . . Winner of 1979 European Open; 1980 World Cup individual Member of four Ryder Cup teams . . . European Tour rookie-of-the-Year in 1978 . . . Medalist at 1977 PGA European Tour Qualifying Tournament.

Exempt Status: 132nd on '85 money list.

Best-Ever Finish: T15-1984 Doral Eastern Open; 1985 Bing Crosby National Pro-Am, Greater

Greensboro Open.

Money & Position: 1984-\$ 15,532-169 1985-\$ 40,452-132

1985 Best Finishes: T15-Bing Crosby National Pro-Am, Greater Greensboro Open

Summary: Tournaments entered-13; in money-11; top ten finishes-0; stroke average-72.10.

Career Earnings: \$ 40,452

M

MARR, Dave Birth Date 12/27/33 Birth Place Houston, TX Residence Houston, TX; Plays out of Princeville at Hanelei, Hawaii. Height 5-9 Weight 155 College Rice & U. of Houston Special Interests Reading, tennis. Family Wife, Caroline; three children. Turned Professional 1953 Joined TOUR 1960 Other Achievements Member 1965 Ryder Cup team... captain, 1981 Ryder Cup team... Color analyst on ABC golf Telecasts.

Exempt Status: 1965 PGA Championship winner.

TOUR Victories: 4-1960 Sam Snead Festival. 1961 Greater Seattle Open. 1962 Azalea Open. 1965

PGA Championship.

Money Summary: Started in 1960 and won \$12,006 for 32nd place . . . best year 1965 when he won

\$63,375 for seventh place... last year he won money was 1977.

Career Earnings: \$366,571.

MAST, Dick Birth Date 3/23/51 Birth Place Bluffton, OH Residence Orlando, FL Height 5-11 Weight 175 College St. Petersburg J.C. Special Interests Basketball, all sports Family Wife, Roberta; one child Turned Professional 1972 Joined TOUR 1974, 1985 Other Achievements Winner of several mini-tour events... Set record score of 256, 32-under par during 1985 Regional Q-Tournament with final round score of 60.

Exempt Status: 4th in 1985 Q.T.

McCALLISTER, Blaine Birth Date 10/17/58 Birth Place Ft. Stockton, TX Residence Houston, TX Height 5-9 Weight 165 College University of Houston Special Interests Hunting, fishing, tennis, all sports Family Single Turned Professional 1981 Joined TOUR 1982, 1985 Other Achievements Four-year letterman at Houston... Three-time All-American -- 1981 Canadian Amateur runnerup.

Exempt Status: 7th in 1985 Q.T. Money & Position: 1982-\$7,894-180

1983-\$5,218-201

Career Earnings: \$13,112

McCOMISH, John Birth Date 8/14/57 Birth Place Lynwood, CA Residence Santa Maria, CA Height Weight 240 College Cal. State Northridge Special Interests Fishing, hunting, all sports Family Single Turned Professional 1979 Joined TOUR 1982, 1985 Other Achievements Winner of 1978 National Long Drive Contest as an amateur... 1983 PGA TOUR Driving Distance champ.

Exempt Status: 29th in 1985 Q.T. Money & Position: 1983-\$18,963-155







Rocco Mediate



Steve Melnyk

McCORD, Gary Birth Date 5/23/48 Birth Place San Gabriel, CA Residence Escondido, CA Height 6-2 Weight 185 College University of California-Riverside (1971, Economics) Special Interests Enjoys spoofing people Family Wife, Kathee; one child Turned Professional 1971 Joined TOUR Fall 1973; Fall 1982 Other Achievements Two-time All;-American 1970 NCAA College Division champion . . . Player Director on TOUR's Policy Board, 1983-1986 . . . Color analyst on CBS golf telecasts. Exempt Status: 140th on '85 money list.

Best-Ever Finish: 2-1975 Greater Milwaukee Open; T2-1977 Greater Milwaukee Open

1977-\$ 46,318- 65 1982-\$ 27,380-130

1985 Best Finish: 6-Walt Disney Classic

Summary: Tournaments entered -28; in money -13; top ten finishes -1; stroke average -72.92.

Career Earnings: \$418,377

McCULLOUGH, Mike Birth Date 3/21/45 Birth Place Coshocton, OH Residence Scottsdale, AZ
Height 5-9 Weight 170 College Bowling Green State University (Education) Special Interests
Outdoor activities, flying Family Wife, Marilyn; one child Turned Professional 1970 Joined TOUR
1972, 1985 Other Achievements Winner of 1970 Ohio State Amateur. . . 1974 Mini-Kemper champion and 1977 Magnolia Classic champion, both Second TOUR events.

Exempt Status: 22nd in 1985 Q.T.

Best-Ever Finish: 2-1977 Tournament Players Championship

Money & Position: 1972-\$ 227-437 1977-\$ 79,413- 36 1982-\$ 43,207- 99
1973-\$ 17,076-114 1978-\$ 56,066- 57 1983-\$ 38,660-116
1974-\$ 31,961- 83 1979-\$ 43,664- 89 1984-\$ 21,031-153
1975-\$ 17,706-109 1980-\$ 19,588-125 1976-\$ 29,491- 76 1981-\$ 27,212-115

1985 Best Finishes: T11—Lite Quad Cities Open; T12—Manufacturers Hanover Westchester Classic Summary: Tournaments entered—18; in money—8; top ten finishes—0; stroke average—72.29.

Career Earnings: \$447,483

MEDIATE, Rocco Birth Date 12/17/62 Birth Place Greensburg, PA Residence Greensburg, PA Height 6-0 Weight 190 College Florida Southern Turned Professional 1985 Joined TOUR 1985 Exempt Status: 27th in 1985 Q.T.

MELNYK, Steve FL Date 2/26/47 Birth Place Brunswick, GA FL Height 6-2 Weight 225 College University of Florida Special Interests Rare books, golf, art, bridge. Family Wife, Debby; Dalton (6/23/80), Butler (11/29/82) Turned Professional 1971 Joined TOUR Fall, 1971 Other Achievements Winner of nine collegiate tournaments. . All-American 1967, 1968, 1969 . . . 1969 U.S. Amateur champion . . . Winner, 1971 Birtish Amateur, 1969 Western Amateur, 1970 Eastern Amateur . . . Member, 1969 Walker Cup team.

Best-Ever Finish: 2nd five times.

Money Summary: Started in 1972 winning \$31,434 for 77th place... Best year was 1982 when he won \$90,472 for 46th place... Last won money in 1984.

Career Earnings: \$475,622.

MILES, Mike Birth Date 9/18/61 Birth Place Hollywood, CA Residence Cypress, CA Height 5-8
Weight 135 College Long Beach State Special Interests Fishing, water skiing. Family Single
Turned Professional 1983 Joined TOUR 1985 Other Achievements All-American at Long Beach
State PCAA Player of the Year.
Exempt Status: 31st in 1985 Q.T.







Allen Miller



Jeff Mitchell

MILLER, Allen Birth Date 8/10*48 Birth Place San Diego, CA Residence Pensacola, FL Height 5-10 Weight 160 College University of Georgia (1970, Business) Special Interests Family Family Wife, Cindy; one child
Turned Professional 1971
Joined TOUR 1971
Other Achievements
Member of 1969 and 1971
Walker Cup teams, 1970
Eisenhower Cup team.
Three-time winner of the Trans-Mississippi Amateur. . 1970 Canadian Amateur champion. . . Winner of the 1965 Florida High School championship.

Exempt Status: Past champion

Money & Position: 1971-\$ 94-470 1976-\$21,567- 99 1981-\$11,210-164 1972-\$20,602-101 1977-\$16,804-117 1982-\$48,301- 93 1973-\$48,972- 62 1978-\$24,220-104 1983-\$45,658-108 1974-\$35,220- 75 1979-\$22,899-118 1984-\$58,840- 95 1975-\$31,640- 71 1980-\$28,213-109 1985-\$15,631-164

TOUR Victories: 1-1974 Tallahassee Open.

1985 Best Finish: T20-Canadian Open.

Summary: Tournaments entered - 27; in money - 7; top ten finishes - 0; stroke average - 72.77.

Career Earnings: \$427,105

MITCHELL, Bobby Birth Date 2/23/43 Birth Place Chatham, VA Residence Danville, GA Height 6-0 Weight 185 Family Wife, Dorothy; two children Turned Professional 1959 Joined TOUR 1966 Other Achievements Winner of 1965 Virginia PGA and 1967 Carolinas PGA.

TOUR Victories: 2-1971 Cleveland Open; 1972 Tournament of Champions.

Money Summary: Started in 1966 and won \$1,367 for 174th place ... Best year was 1972 when he

won \$113,719 for 11th place ... Last won money in 1982.

Career Earnings: \$417,447

MITCHELL, Jeff Birth Date 8/9/54 Birth Place Rockford, IL Residence Lubbock, TX Height 6-2 Weight 190 Special Interests Fishing College Texas Tech Family Wife, Chris; two children Turned Professional 1976 Joined TOUR Fall 1976 Other Achievements Winner of 1975 and 1976 West Texas Amateurs ... 1978 Texas State Open champion.

TOUR Victories: 1-1980 Proenix Open

Money Summary: Started in 1977 and won \$31,029 for 80th place. . . Best year was 1980 when he won \$11°,217 for 37th place... Last won money in 1984.

Career Earnings: \$322,320.

MOE, Kris Birth Date 9/5/61 Birth Place New York, NY Residence Alameda, CA Height 5-11 Weight 160 College San Diego State Special Interests Music, travel, reading, all sports. Family Single Turned Professional 1984 Joined TOUR 1985 Other Achievements Two-time 1983 California State Amateur champion

Exempt Status: 24th in 1985 Q.T.

MOGG, Brian Birth Date 7/12/61 Birth Place Bremerton, WA Residence Tacoma, WA Height 6-0 Weight 180 College Ohio State (1983, Political Science) Special Interests Sports, Travel Family Wife, Vina Turned Professional 1983 Joined TOUR 1985 Other Achievements 1983 All-1983 Ohio State Amateur champ... Winner of three mini-tour events Exempt Status: 6th in 1985 Q.T.







Brian Mogg



Mike Nicolette



Peter Oosterhuis

1985-\$ 41,750-131

N

NICOLETTE, Mike Birth Date 12/7/56 Birth Place Pittsburgh, PA Residence Mt. Pleasant, PA Height 5-9 Weight 155 College Rollins College Special Interests Skiing, fishing Family Single Turned Professional 1978 Joined TOUR June 1979; Fall 1981, 1985 Other Achievements Three-time Div. All-American

Exempt Status: 40th in 1985 Q.T. TOUR Victories: 1-1983 Bay Hill Classic

Money & Position: 1979-\$ 9,140-161

1982-\$ 38,084-106 1983-\$127,868- 43 1980-\$ 13,196-147 1984-\$ 61,394- 93

512-248 1985 Best Finishes: T12-Pensacola Open; T15-Bank of Boston Classic

Summary: Tournaments entered - 30; in money - 17; top ten finishes - 0; stroke average - 72.60.

Career Earnings: \$291,945

O

OOSTERHUIS, Peter Birth Date 5/3/48 Birth Place London, England Residence Santa Barbara, CA Height 6-5. Weight 210 Special Interests Racquetball, home computers Family Wife, Anne, two children Turned Professional 1968 Joined TOUR 1974 Other Achievements Member of 1971, 1973, 1975, 1977, 1979 and 1981 Ryder Cup teams... Member of 1967 British Walker Cup team... Winner: 1973 and 1974 French Opens, 1974 Italian Open... Leader British Order of Merit, 1971, 1972, 1973, 1974... Winner of 19 international events... . Runnerup 1974 and 1982 British Opens. . . Winner 1983 Spalding Invitational ... Led TOUR in Sand-Saves in 1984.

Exempt Status: 130th on '85 money list. TOUR Victories: 1-1981 Canadian Open

Money & Position: 1974-\$ 21,913-101

1982-\$ 95.038- 42 1978-\$ 50,480- 65 1975-\$ 59,935- 34 1979-\$ 41,104- 93 1983-\$ 68,893- 78 1984-\$ 74,314- 79 1976-\$ 41,322- 66 1980-\$ 30,662-105 1985-\$ 41,805-130 1977-\$ 60,083- 50 1981-\$115,862- 28

1985 Best Finishes: T10-Doral Eastern Open; T19-Isuzu-Andy Williams San Diego Open. Summary: Tournaments entered - 30; in money - 17; top ten finishes - 1; stroke average - 71.95.

Career Earnings: \$720,834

PANCRATZ, Bob Birth Date 4/17/56 Birth Place Chicago, IL Residence Delavan, WI Height 6-6 Weight 220 College Wichita State (1978, BBA) Special Interests Hunting, basketball Family Wife, Janet Turned Professional 1978 Joined TOUR 1980, 1985 Other Achievements Winner of two mini-tour events

Exempt Status: 43rd in 1985 Q.T. Money & Position: 1980-\$1,018-228

PEOPLES, David Birth Date 1/9/60 Birth Place Augusta, ME Residence Orlando, FL Height 5-9 Weight 150 College University of Florida Special Interests Fishing Turned Professional 1981

Joined TOUR 1983, 1985 Exempt Status: 18th in 1985 Q.T.

Money & Poisition: 1983-\$28,446-137

Career Earnings: \$46,570

1984-\$18,124-160



Tom Pernice



Victor Regalado



Chi Chi Rodriguez

PERNICE, Tom Jr. Birth Date 9/5/59 Birth Place Kansas City, MO Residence Raytown, MO Height 5-10 Weight 135 College UCLA (1982, Economics) Special Interests Tennis, reading, baseball Family Single Turned Professional 1983 Joined TOUR 1985 Other Achievements Two-tme All-American 1980 Pac-10 Player of the Year 1982 Southwest Amateur champ 1985 Southwest Kansas Open champ.

Exempt Status: 2nd in 1985 Q.T.

PIEROT, Billy Birth Date 8/20/55 Birth Place Houston, TX Residence Ruston, LA Height 6-0 Weight 170 College Louisiana Tech Special Interests Hunting and fishing Family Wife, Debbie; two children Turned Professional 1980 Joined TOUR 1985 Other Achievements Winner of 1985 Provident Classic on TPS... Second leading money winner on 1985 TPS list. Exempt Status: 15th in 1985 Q.T.

R

REGALADO, Victor Birth Date 4/15/48 Birth Place Tijuana, Mexico Residence San Diego, CA Height 5-10 Weight 185 Family Wife, Carol; two children Special Interests Fishing Turned Professional 1971 Joined TOUR 1972 Other Achievements Winner, 1970 Mexican Amateur, 1972 and 1978 Mexican PGA... 1973 Mexican Masters champ... Member of 1968 and 1970 Mexican World Cup Amateur team, 1972, 1978, 1979, 1982 and 1983 Mexico World Cup team.

TOUR Victories: 2-1974 Pleasant Valley Classic: 1978 Ed McMahon-Quad Cities Open.

 TOUR Victories: 2-1974 Pleasant Valley Classic; 1978 Ed Mondahon-Quad Cities Open.

 Money & Position: 1973 - \$ 9,512 - 154
 1978 - \$62,621 - 50
 1983 - \$50,395 - 100

 1974 - \$61,848 - 39
 1979 - \$82,964 - 44
 1984 - \$48,412 - 111

 1975 - \$25,833 - 85
 1980 - \$44,457 - 77
 1985 - \$21,699 - 156

 1976 - \$53,686 - 52
 1981 - \$29,211 - 111
 1977 - \$78,791 - 38

 1982 - \$53,172 - 86
 1982 - \$53,172 - 86

1985 Best Finish: T27-Lite Quad Cities Open.

Summary: Tournaments entered-31; in money-12; top ten finishes-0; stroke average-72.91.

Career Earnings: \$620,725

RODRIGUEZ, Juan (Chi Chi) Birth Date 10/23/35 Birth Place Puerto Rico Residence Dorado Beach, Puerto Rico Height 5-7½ Weight 132 Family Wife, Iwalani; Donnette (4/6/62) Turned Professional 1960 Joined TOUR 1960 Other Achievements Member of 1973 Ryder Cup team... Represented Puerto Rico on 12 World Cup teams... Won 1976 Pepsi Mixed Team Championship (with JoAnn Washam)... Winner of Ambassador of Golf Award, 1981.

Exempt Status: 134th on '85 money list.

TOUR Victories: 8-1963 Denver Open; 1964 Lucky International Open, Western Open; 1967 Texas Open; 1968 Sahara Invitational; 1972 Byron Nelson Classic; 1973 Greater Greensboro Open; 1979 Tallahassee Open.

Money & Position: 1960-\$ 2,137-94 1961-\$ 2,269-99 1969-\$ 56,312- 33 1978-\$39.565- 77 1970-\$ 53,102- 38 1979-\$58,225-72 1962-\$ 6,389-68 1971-\$ 30,390- 74 1980-\$35,906- 92 1963-\$17,674-48 1972-\$113,503- 12 1981-\$65,152- 68 1964-\$48,339- 9 1973-\$ 91,307- 23 1982-\$ 7,119-182 1965-\$26,568-37 1974-\$ 58,940- 44 1983-\$ 8,190-187 1966-\$35,616-28 1975-\$ 13,955-115 1984-\$30,989-137 1967-\$48,608-24 1976-\$ 29,870- 75 1985-\$38,956-134

1968-\$58,323-30 1977-\$ 56,018- 55 1985 Best Finishes: T5-Byron Nelson Classic; T11-USF&G Classic.

Summary: Tournaments entered - 21; in money - 8; top ten finishes - 1; stroke average - 72.38.


Career Earnings: \$1,020,960



Eduardo Romero



Bob Rosburg



Dave Rummells

ROMERO, Eduardo Birth Date 7/19/54 Birth Place Cordoba, Argentina Residence Cordoba, Argentina Height 6-2 Weight 185 Special Interests Parachuting and hunting Family Wife, Adriana; one child Turned Professional 1980 Joined TOUR 1985 Other Achievements Winner of 14 events on 1985 South America tour including Chile Open, Argentina Open, Argentina Center Open. Exempt Status: 12th in 1985 Q.T.

ROSBURG, Bob Birth Date 10/21/26 Birth Place San Francisco, CA Residence Rancho Mirage, CA; plays out of Silverado CC. Height 5-11 Weight 185 College Stanford U. (1948) Special Interests
All sports. Family Wife, Eleanor; three children. Turned Professional 1953 Joined TOUR 1953
Other Achievements 1958 Vardon Trophy winner (70.11)... 1959 Ryder Cup Team member... Tournament Policy Board Player Director, 1972-73... color commentator, ABC golf telecasts. Exempt Status: 1959 PGA Championship winner.

TOUR Victories: 7-1954 Brawley Open, Miami Open. 1956 Motor City Open, San Diego Open. 1959 PGA Championship. 1961 Bing Crosby Pro-Am. 1972 Bob Hope Desert Classic.

Money Summary: Started in 1953 and won \$150 for 162nd place... Best year was 1972 when he won \$78,887 for 27th place... In limited play, he has won \$948 since 1975.

Career Earnings: \$436,466.

RUMMELLS, Dave Birth Date 1/26/58 Birth Place Cedar Rapids, IA Residence Orlando, FL 6-0 Weight 150 College University of lowa Special Interests Fishing, bowling, basketball Family Wife, Ira Turned Professional 1981 Joined TOUR 1985 Other Achievements Winner of three mini-tour events.

Exempt Status: 17th in 1985 Q.T.

S

SENIOR, Peter Birth Date 7/31/59 Birth Place Singapore Residence Brisbane, Australia Height 5-11 Weight 175 Special Interests Fishing, reading eating foreign foods Family Wife, June Turned Professional 1978 Joined TOUR 1985 Other Achievements Winner of several overseas events including Asian Open, Queensland Open, Southern Australia Open, New South Wales and West Australia PGA championships Exempt Status: 5th at 1985 Q.T.

SHAW, Tom Birth Date 12/13/42 Birth Place Wichita, KS Residence Ft. Lauderdale, FL 5-10 Weight 180 College U. of Oregon (1963) Turned Professional 1963 Joined TOUR 1963 TOUR Victories: 4-1969 Doral Open, Avco Classic; 1971 Hawaiian Open, Bing Crosby Money Summary: Started in 1963 and won \$711 for 168th place. ... Best year was 1971 when he won \$96,220 for 15th place . . . Last won money in 1984.

Career Earnings: \$397,284

SIECKMANN, Tom Birth Date 1/14/55 Birth Place York, NE Residence Omaha, NE Height 6-5 Weight 205 College Oklahoma State Special Interests Tennis, basketball, reading Family Single Turned Professional 1977 Joined TOUR 1984, 1985 Other Achievements Won 1981 Phillipine Exempt Status: Medalist, 1985 Q.T.

Best-Ever Fields 730

Best-Ever Finish: T12—1985 Byron Nelson Classic Money & Position: 1985—\$30,052—143

1985 Best Finishes: T12-Byron Nelson Classic; T14-Phoenix Open

Summary: Tournaments entered - 30; in money - 9; top ten finishes - 0; stroke average - 72.68.

Career Earnings: \$30,052



Peter Senior



Tom Shaw



Tom Sieckmann

SIKES, R. H. Birth Date 3/6/40 Birth Place Paris, AR Residence Sprindale, AR Height 6-1 Weight 150 College U. of Arkansas (1964) Turned Professional 1964 Joined TOUR 1964 Achievements 1961 and 1962 U.S. Public Links champ... 1963 NCAA Champ.
TOUR Victories: 2—1964 Sahara Invitational; 1966 Cleveland Open
Money Summary: Started in 1964 and won \$23,353 for 23rd place... Best year was 1966 when he

won \$67,348 for eighth place... Last won money in 1982.

Career Earnings: \$345,019

SNEED, Ed Birth Date 8/6/44 Birth Place Roanoke, VA Residence Columbus, OH Height 6-2 Weight 185 College Ohio State (1967 Marketing) Special Interests Bridge, running, reading Wife, Nancy Kay, Mary Elisa (8/16/74); Erica Kathryn (4/2/77) Turned Professional 1967 Joined TOUR Fall, 1968 Other Achievements Winner, 1973 New South Wales Open; member 1977 Ryder Cup team; Player Director on Tournament Policy Board, 1977-78 and 1981-82. Winner, 1980 Morocco Grand Prix; 1965 Ohio Intercollegiate; Co-winner 1978 Jerry Ford Invitational.

Exempt Status: Past Champion.

TOUR Victories: 4 - 1973 Kaiser International Open. 1974 Greater Milwaukee Open. 1977 Tallahassee

Open. 1982 Michelob-Houston Open.

Money Summary: Joined TOUR in 1969 and won \$4,254 for 170th place . . . Best year was 1982 when

he won \$148,170 for 23rd on money list... Last year he won \$995 in 10 appearances.

Career Earnings: \$841,549

STILLS, Adrian Birth Date 11/29/57 Birth Place Pensacola, FL Residence Orlando, FL Height 6-0 Weight 180 College South Carolina State (1979, Physical Ed.) Special Interests Music, physical fitness Family Wife, Marie Turned Professional 1980 Joined TOUR 1985 Other Achievements NAIA All-American

Exempt Status: 48th in 1985 Q.T.

SULLIVAN, Mike Birth Date 1/1/55 Birth Place Gary, IN Residence Ocala, FL Height 6-2 200 College University of Florida Professional 1975 Joined TOUR Fall 1976, 1985 Other Achievements Winner of 1984 Shootout at Jeremy Ranch on Senior PGA TOUR with Don January.

Exempt Status: 46th in 1985 Q.T.

TOUR Victories: 1-1980 Southern Open

Money & Position: 1977-\$ 11,170-142

1980-\$147,759- 22 1978-\$ 41,184- 74 1981-\$ 94,844- 41

1983-\$ 93,437- 60 1984-\$111,415- 63 1985-\$ 45,032-127

1979-\$ 38,596- 97 1982-\$ 37,957-108 1985 Best Finishes: T8-Greater Milwaukee Open; T10-Southern Open

Summary: Tournaments entered - 26; in money - 11; top ten finishes - 2; stroke average - 72.00

Career Earnings: \$621,395

Т

TAYLOR, Harry Weight 160

Birth Date 11/3/54

Birth Place Detroit, MI Residence Old Hickory, TN Height 5-9

College University of Tennessee (1977, Political Science) Family Wife, Saundra; one child Turned Professional 1977 Joined TOUR 1980, 1985

Exempt Status: 44th in 1985 Q.T. Money & Position: 1980-\$6,283-185.







Adrian Stills



Mike Sullivan

TRIXLER, Dennis Birth Date 10/22/57 Birth Place Portland, OR Residence Burlingame, CA Height 5-10 Weight 165 College Fresno State Special Interests Hunting, photography Family Wife, Elizabeth Turned Professional 1980 Joined TOUR 1980, 1984, 1985

Exempt Status: 41st in 1985 Q.T.

Money & Position: 1980-\$ 465-251 1981-\$ 1,411-

1983-\$ 770-252

1985-\$12.207-172

1985 Best Finish: T36-Manufacturers Hanover Westchester Classic

1985 Summary: Tournaments entered - 30; in money - 11; top ten finishes - 0; stroke average - 73.42.

Career Earnings: \$ 14,083

TWIGGS, Greg Birth Date 10/30/60 Birth Place Los Angeles, CA Residence San Diego, CA Height 6-2 Weight 200 College San Diego State (1983) Special Interests Cars, fishing, antique golf clubs Family Wife, Teresa. Turned Professional 1983 Joined TOUR Fall 1984 Other Achievements Winner of seven 1984 mini-tour events ... Won 1984 California State Open ... First-team All-American in 1983 ... Recorded lowest score in TPS history with 62 at Chattanooga in 1984 ... Member of 1976 U.S. Junior World Hockey team.

Exempt Status: 139th on '85 money list.

Best-Ever Finish: T3-1985 Greater Milwaukee Open

Money & Position: 1985-\$33,559-139

1985 Best Finishes: T3-Greater Milwaukee Open; T11-USF&G Classic

Summary: Tournaments entered-30; in money-10; top ten finishes-1; stroke average-73.79.

Career Earnings: \$33,559

VALENTINE, Tommy Birth Date 10/21/49 Birth Place Atlanta, GA Residence Atlanta, GA Height 5-11 Weight 175 College University of Georgia (1972, Business) Special Interests Georgia football, collecting gold coins Turned Professional 1974 Joined TOUR Spring 1977; Fall 1978; Fall 1983 Other Achlevements Winner of 1970 Southeast Conference ... Two-time All-American ... 1980 Johnny Miller Invitational champion... Two-time winner on Canadian tour.

Exempt Status: 136th on '85 money list.

Best-Ever Finish: 2-1981 Georgia-Pacific Atlanta Classic (playoff with Tom Watson).

Money & Position: 1977-\$ 4,249-184 1978-\$ 4,180-174 1980 – \$ 36,331 – 91 1981 – \$ 97,323 – 39 1983-\$ 15,448-165 1984-\$ 39,850-124 1979-\$ 16,215-134 1982-\$ 66,745- 62 1985-\$ 36,228-136

1985 Best Finishes: T4-Canadian Open; T17-Georgia-Pacific Atlanta Classic

Summary: Tournaments entered - 33; in money - 8; top ten finishes - 1; stroke average - 73.10.

Career Earnings: \$316,570

VENTURI, Ken Birth Date 5/15/31 Birth Place San Francisco, CA Residence Naples, FL
6-0 Weight 175 College San Jose State (1953) Special Interests Hunting, fishing, cars.
Wife, Beau; two children. Turned Professional 1956 Joined TOUR 1957 Other Achievements
1964 PGA Player of the Year... 1965 Ryder Cup team member... Color commentator for CBS golf telecasts.

Exempt Status: 1964 U.S. Open winner.

TOUR Victories: 14-1957 St. Paul Open, Miller Open, 1958 Thunderbird Invitational, Phoenix Open, Baton Rouge Open, Gleneagles-Chicago Open, 1959 Gleneagles-Chicago Open, Los Angeles Open, 1960 Bing Crosby Pro-Am, Milwaukee Open. 1964 U.S. Open, Insurance City Open, American Golf Classic, 1966 Lucky International.

Money Summary: Started in 1957 and won \$18,761 for 10th place... best year 1964 when he won \$62,465 for 6th place... last year he won money was in 1975.

Career Earnings: \$268,293.



Greg Twiggs



Tommy Valentine



Ken Venturi

W

WEAVER, DeWitt Birth Date 9/14/39 Birth Place Danville, KY Residence Sky Valley, GA Height Weight 185 Family Wife, Sheri; four children Turned Professional 1963 Joined TOUR 5-11 1964

Exempt Status: Past Champion.

TOUR Victories: 2-1971 U.S. Professional Match Play, 1972 Southern Open

Money Summary: Joined TOUR in 1964 and his best year was 1971 when he won \$76,256 for 24th

place . . Last won money in 1985 at Southern Open. Career Earnings: \$271,317

WEISKOPF, Tom Birth Date 11/9/42 Birth Place Massillon, OH Residence Paradise Valley, AZ Height 6-3 Weight 190 College Ohio State Special Interests Hunting, golf course design, all sports Family Wife, Jeanne Ruth; two children Turned Professional 1964 Joined TOUR 1965 Other Achievements Winner of 1963 Western Amateur, 1972 World Picadilly Match Play, 1973 British Open, 1973 World Series of Golf, 1973 South African PGA, 1979 Argentine Open, 1981 Benson & Hedges International, 1982 Jerry Ford Invitational... Member of 1973 and 1975 Ryder Cup teams... Member of 1972 World Cup team

TOUR Victories (15): 1968 Andy Williams San Diego Open, Buick Open. 1971 Kemper Open, IVB-Philadelphia Classic. 1972 Jackie Gleason-Inverrary Classic. 1973 Colonial National Invitation, Kemper Open, IVB-Philadelphia Classic, Canadian Open. 1975 Greater Greensboro Open. Canadian Open. 1977

Kemper Open. 1978 Doral-Eastern Open. 1981 LaJet Classic. 1982 Western Open.

Money Summary: Joined TOUR in 1965 and won \$11,264 for 72nd place... Best year was 1973 when he won \$245,463 to finish third... Last won money in 1984 when he collected \$8,657 for 185th place Career Earnings: \$2,214,724

WEST, Mike Birth Date 6/24/60 Birth Place Burlington, N.C. Residence Burlington, NC Height 5-11 Weight 175 College University of North Carolina Special Interests Fishing, music, UNC basketball Family Single Turned Professional 1983 Joined TOUR 1985 Other Achievements Winner of 1980 Eastern Amateur..... 1982 North Carolina Amateur champ..... 1982 Carolinas Amateur champ. Exempt Status: 19th at 1985 Q.T.

WRENN, Robert Birth Date 9/11/59 Birth Place Richmond, VA Residence Midlothian, VA Height 5-8½ Weight 155 College Wake Forest (1981, Communications) Special Interests Reading, all sports Family Single Turned Professional 1981 Joined TOUR 1984, 1985 Other Achievements 1981 Trans-Mississippi champion... Won 1983 Indonesian Open... Walker Cup alternate in 1981

Exempt Status: 11th in 1985 Q.T.

Best-Ever Finish: T9—1985 Kemper Open
Money & Position: 1985—\$36,396—135

1985 Best Finishes: T9-Kemper Open; T14-St. Jude Memphis Classic Summary: Tournaments entered-27; in money-13; top ten finishes-1; stroke average-72.70.

Career Earnings: \$36,396







Mike West



Robert Wrenn



Larry Ziegler

Z

ZARLEY, Kermit Birth Date 9/21/41 Birth Place Seattle, WA Residence Friendswood, TX Height 6-0 Weight 175 College U. of Houston (1963) Special Interests Fishing Family Wife, Marilyn, three children. Turned Professional 1963 Joined TOUR 1963 Other Achievements 1962 NCAA champion

Exempt Status: Past Champion

TOUR Victories: 3-1968 Kaiser Invitational. 1970 Canadian Open. 1972 National Team Play (with Babe

Hiskey)

1971-\$ 49,105- 51 1972-\$ 54,134- 44 1979-\$ 66,441- 63 Money & Position: 1963-\$ 430-191 1964-\$ 6,081- 84 1980-\$ 14,034-142 1973-\$ 63,974- 43 732-240 1981-\$ 1965-\$ 13,018- 62 1982-\$ 14,765-159 1966-\$ 42,546- 24 1974-\$ 44,001- 65 1983-\$ 3,979-211 1967-\$ 37,712- 35 1975-\$ 25,897- 84 1984-\$ 1,745-235 1976-\$ 52,553- 57 1968-\$ 64,993- 21 1985-\$ 2,376-224 1969-\$ 24,531- 73 1977-\$ 50.391- 62 1970-\$ 51,979- 42 1978-\$ 35,253- 80

1985 Best Finish: T44-St. Jude Memphis Classic

Summary: Tournaments entered -4; in money -2; top ten finishes -0; stroke average -72.25.

Career Earnings: \$706,168

Birth Date 8/12/39 Birth Place St. Louis, MO Residence Plays out of Amana, IA ZIEGLER, Larry Height 6-0 Weight 185 Family Wife, Joanna; Susan (11/1/69), Tony (1/24/71) Turned Professional 1959 Joined TOUR 1966 Other Achievements Winner, 1974 Morocco International Grand Prix... winner, 1978 South and Central American Open (Costa Rica). **Exempt Status:** Past Champion.

TOUR Victories: 3-1969 Michigan Classic. 1975 Greater Jacksonville Open. 1976 First NBC New Orleans

1980 - \$19,271 - 126 1973-\$54,701-54 Money & Position: 1966-\$ 1,559-148 1974-\$79,699- 27 1981-\$38,043-98 1967-\$ 3,461-137 1982-\$49,419- 92 1975-\$54,265-40 1968-\$ 3,090-169 1976-\$84.165- 32 1983-\$ 6,866-195 1969-\$59.804- 29 1977-\$28,723- 86 1984-\$ 9,663-182 1970-\$52,727- 39 1985-\$ 6,304-197 1978-\$ 9,250-146 1971-\$36,751-69 1979-\$38,546- 98 1972-\$36,864- 68

1985 Best Finish: T34-Texas Open.

Summary: Tournaments entered - 14; in money - 4; top ten finishes - 0; stroke average - 72.70.

Career Earnings: \$670,047

1985 PGA TOUR QUALIFYING TOURNAMENT GRADUATES

Grenelefe Golf & Tennis Resort, Haines City, FL West Course: Par 36-36-72 Yards: 7,325 South Course: Par: 36-35-71 Yards: 6,869 November 20-25, 1985

A total of 825 applications were accepted and 11 regional trials were held to reduce the starting field to 162 players for the Final Tournament. After 72 holes, the field was cut to 105 players who scored 295 (+ 9) or better.

Ranking	Name	Sco	re					Total	Prize Mone
1	Tom Sieckmann	71	69	66	69	70	71	416	\$15,000
2	Tom Pernice, Jr.	70	69	73	67	66	72	417	9,000
3	Tom Byrum	67	72	69	69	70	72	419	7,500
4	Dick Mast	69	71	69	70	71	70	420	6,250
5	Peter Senior	70	71	69	68	72	71	421	5,000
6	Brian Mogg	69	67	73	71	72	70	422	3,750
7	Blaine McCallister	71	70	72	72	67	71	423	3,325
8	Davis Love III	66	74	71	73	68	71	423	3,325
9	Stu Ingraham	73	73	71	69	67	71	424	2,611
10	Jeff Grygiel	74	71	68	73	67	71	424	2,611
11	Robert Wrenn	67	73	70	71	72	71	424	2,611
12	Eduardo Romero	72	69	74	69	69	73	426	2,125
13	Mike Hulbert	69	72	72	70	69	74	426	2,125
14	Bill Israelson	70	73	72	69	71	72	427	1,825
15	Billy Pierot	67	75	70	71	71	73	427	1,825
16	Gregory Ladehoff	71	72	72	71	66	75	427	1,825
17	Dave Rummells	72	72	71	72	72	69	428	1,525
18	David Peoples	71	72	71	69	74	71	428	1,525
19	Mike West	70	69	71	72	72	74	428	1,525
20	Rick Fehr	72	72	78	66	74	67	429	1,170
21	Andy Dillard	71	73	78	69	66	72	429	1,170
22	Mike McCullough	74	75	70	68	70	72	429	1,170
23	Charles Bolling	73	68	72	67	75	74	429	1,170
24	Kris Moe	71	71	70	71	71	75	429	1,170
25	Antonio Cerda	72	73	72	72	73	68	430	937
26	Doug Johnson	75	71	73	69	73	69	430	937
27	Rocco Mediate	71	70	69	73	76	71	430	937
28	Mark Brooks	74	70	73	72	69	72	430	937
29	John McComish	69	72	74	70	69	76	430	937
30	Jim Dent	67	75	74	68	69	77	430	937
31	Mike Miles	69	76	72	69	75	70	431	771
32	Rod Curl	75	71	69	73	72	71	431	771
33	Jeff Lewis	71	76	70	73	69	72	431	771
34	Rick Cramer	71	72	71	74	68	75	431	771
35	Denny Hepler	74	72	73	71	71	71	432	715
36	Danny Briggs	72	74	69	73	71	73	432	715
37	Tom Gleeton	71	73	70	72	70	76	432	715
38	John Adams	67	71	77	70	71	76	432	715
39	Rick Dalpos	70	70	78	76	71	68	433	637
40	Mike Nicolette	74	72	75	72	72	68	433	637
41	Dennis Trixler	72	69	75	73	74	70	433	637
42	David Lundstrom	71	73	71	74	72	72	433	637
43	Bob Pancratz	70	72	75	71	73	72	433	637
44	Harry Taylor	74	75	66	70	72	76	433	637
45	Trevor Dodds	73	72	71	71	69	77	433	637
46	Mike Sullivan	77	72	74	70	71	70	434	565
47	Brian Claar	74	74	70	70	76	70	434	565
48	Adrian Stills	71	75	74	73	69	72	434	565
49	Mike Gove	72	74	77	69	70	72	434	565
50	Ernie Gonzalez	72	76	73	72	68	73	434	565

SHMMARY OF QUALIFYING TOURNAMENTS

DATE 1965						
965	SITE	MEDALIST	GRANTED	APPLICANTS	FINAL	FORMAT
	PGA National G.C. Palm Beach Gardens, FL.	John Schlee	17	49	49	144 holes
1966	PGA National G.C. Palm Beach Gardens, FL	Harry Toscano	32	66	66	144 holes
1967	PGA National G.C. Palm Beach Gardens, FL	Bobby Cole	30	111	111	144 holes
Spring 1968	PGA National G.C. Palm Beach Gardens, FL	Bob Dickson	15	81	18	144 holes
Fall 1968	PGA National G.C. Palm Beach Gardens, FL	Grier Jones	30	79	79	144 holes
Spring 1969	PGA National G.C. Palm Beach Gardens, FL	Bob Eastwood	15	16	91	72 holes
Fall 1969	PGA National G.C. Palm Beach Gardens, FL	Doug Olson	12	182	48	72 holes, after 54-hole District qualifiers
1970	Tucson C.C. Tucson, AZ	Robert Barbarossa	18	250	09	72 holes, after nine 54-hole District qualifiers
1971	PGA National G.C. Palm Beach Gardens, FL	Bob Zender	23	357	75	108 holes, after three 72-hole Regional qualifiers
972	Silverado C.C. Napa, CA	Larry Stubblefield John Adams	25	468	81	108 holes, after three 72-hole Regional qualifiers
1973	Perdido Bay C.C. Pensacola, FL <i>and</i> Dunes G.C. N. Myrtle Beach, SC	Ben Crenshaw	53	373	78	144 holes, after three 72-hole Regional qualifiers
1974	Silverado C.C. Napa, CA <i>and</i> Canyon C.C. Palm Springs, CA	Fuzzy Zoeller	61	447	78	144 holes, after three 72-hole Regional qualifiers
Spring 1975	Bay Tree Plantation N. Myrtle Beach, SC	Joey Dills	13	233	233	108 holes
Fall 1975	Walt Disney World Lake Buena Vista, FL	Jerry Pate	25	380	380	108 holes

(cont'd.)
ummary
Tournament S
Qualifying

FORMAT	108 holes	108 holes	108 holes	72 holes, after Sectional and Regional qualifiers	72 holes, after five 72-hole Regional qualifiers	72 holes, after five 72-hole Regional qualifiers	72 holes, after five 72-hole Regional qualifiers	72 holes, after six 72-hole Regional Qualifiers	72 holes, after five 72-hole Regional Qualifiers	72 holes, after six 72-hole Regional Qualifiers	72 holes, after five 72-hole Regional Qualifiers	72 holes, after six 72-hole Regional Qualifiers	108 holes after eight Regional Qualifiers.	108 holes after nine Regional Qualifiers.	108 holes after ten Regional Qualifiers	108 holes after 11 Regional Qualifiers
FINAL	276	349	408	144	150	120	150	120	150	120	150	120	200	144	160	162
APPLICANTS	276	349	408	099	502	909	521	652	553	621	929	513	969	624	800	825
CARDS	15	59	26	34	28	27	25	27	27	27	52	34	20	22	20	20
MEDALIST	Bob Shearer Woody Blackburn	Keith Fergus	Phil Hancock	Ed Fiori	Wren Lum	Jim Thorpe John Fought	Terry Mauney	Tom Jones	Jack Spradlin	Bruce Douglass	Billy Glisson	Robert Thompson Tim Graham	Donnie Hammond	Willie Wood	Paul Azinger	Tom Sieckmann
SITE	Bay Tree Plantation N. Myrtle Beach, SC	Rancho Viejo C.C. and Valley International C.C. Brownsville, TX	Pinehurst C.C. Pinehurst, NC	Pinehurst C.C. Pinehurst, NC	U. of New Mexico G.C. Albuquerque, NM	Waterwood National C.C. Huntsville, TX	Pinehurst C.C.	Waterwood National C.C.	Pinehurst C.C.	Fort Washington G&CC Fresno. Calif.	Walt Disney World Golf Resort Lake Buena Vista, FL	Waterwood National C.C. Huntsville, TX	Tournament Players Club & Sawgrass Country Club, Ponte Vedra, FL.	Tournament Players Club Ponte Vedra, FL	La Quinta Hotel and G.C. Mission Hills C.C. La Quinta, CA	Grenelefe Golf and Tennis Haines City, FL
DATE	Spring 1976	Fall 1976	Spring 1977	Fall 1977	Spring 1978	Fall 1978	Spring 1979	Fall 1979	Spring 1980	Fall 1980	Spring 1981	Fall 1981	1982	1983	1984	1985

NOTE: The American Professional Golfers also held a School in the fall of 1968, graduating 21. The 144-hole competition was played at Doral C.C. The medalist was Martin Roesink.



1985 PGA TOUR TOURNAMENT SUMMARIES

REGULAR	TOUR	EVENTS		47
OFFICIAL	PRIZE	MONEY	\$23,21	4,183
TOTAL PR	ZE MC	NEY	\$25,290	0,526

JC PENNEY CLASSIC

Bardmoor CC, Largo, FL Par: 36-36—72, Yards: 6,957 Purse: \$550,000 December 6-9, 1984



LEADERS: First round—Fred Couples/Jan Stephenson and Allen Miller/Pat Meyers shared the lead with 5-under par 67s to lead by one over three other teams. **Second round**—Bill Kratzert/Cathy Morse, with a 8-under par 64, took the lead at 10-under par 134 and held a three-shot lead over three teams. **Third round**—Craig Stadler/Lori Garbacz fired and 8-under 64 to claim the third round lead at 15-under par 201. They held a two-shot advantage over Mike Donald/Vicki Alvarez and Kratzert/Morse.

CUT: There was no cut.

PRO-AMATEUR: Two Pro-Am's held for total of \$5,000. Individual, Day One, Jim Colbert, Russ Cochran, 65, each \$225. Day Two, Fred Couples, John Mahaffey, 64, each \$225. Team, Day One, Jay Haas, 61, \$250. Day Two, Fred Couples, John Mahaffey, 61, each \$225.

WEATHER: Play suspended for 50 minutes because of rain on Thursday. Cool on Friday. Clear and pleasant on Saturday, Sunday.

Winners: MIKE DONALD/VICKI ALVAREZ 69-69-64-68-270 \$50,000

Craig Stadler/Lori Garbacz T-2 68-69-64-70—271	25,500.00		Peter Oosterhuis/Lauren Howe T-26 72-68-70-70—280	2,216.67
Curtis Strange/Nancy Lopez			Fred Couples/Jan Stephenson	
T-2 72-66-66-67—271	25.500.00		T-26 67-72-67-74—280	2,216.66
Peter Jacobsen/Patty Sheehan			Jerry Pate/Cathy Reynolds	
4 69-70-67-66272	15 000 00		T-26 69-69-71-71—280	2,216.66
Bill Kratzert/Cathy Morse	,0,000.00		Russ Cochran/Amy Benz	
5 70-64-68-71—273	12 500 00		T-29 70-71-72-68—281	2.050.00
Mike Sullivan/Donna White	12,000,00		Donnie Hammond/Kathy Baker	
T-6 71-70-70-63—274	9.333.34		T-29 71-67-72-71—281	2.050.00
John Mahaffey/Joann Carner	3,303.04		Allen Miller/Pat Meyers	2,000.00
John Mananey/Joann Carrer	9.333.33		T-29 67-72-70-72—281	2,050.00
T-6 71-68-67-68—274	9,000.00		Jay Haas/Hollis Stacy	2,030.00
Larry Mize/Martha Nause	0.000.00			1 925 00
T-6 70-67-68-69—274	9,333.33		T-32 75-71-68-68282	1,825.00
Jim Thorpe/Jane Geddes			Phil Hancock/Beverly Klass	1 005 00
9 69-70-68-68—275	8,000.00		T-32 73-70-70-69—282	1,825.00
Tom Purtzer/Juli Inkster			Pat McGowan/Jane Crafter	
T-10 69-70-69-68—276	6,750.00		T-32 72-69-72-69—282	1,825.00
Larry Rinker/Lauri Rinker			Dan Pohl/Anne Marie Palli	
T-10 69-70-69-68—276	6,750.00		T-32 68-71-71-72—282	1,825.00
Loren Roberts/Cathy Johnson			Clarence Rose/JoAnn Washam	
T-10 69-73-69-65—276	6,750.00		T-32 70-77-72-63—282	1,825.00
Ron Streck/Cindy Hill			Tim Simpson/Jerilyn Britz	
T-10 69-72-68-67—276	6,750.00		T-32 71-73-70-68282	1,825.00
Bob Eastwood/Vicki Fergon			Lon Hinkle/Sharon Barrett	
T-14 69-70-71-67—277	4,650.00		T-38 74-70-71-68—283	1,625.00
Vance Heafner/Patti Rizzo			Ralph Landrum/Janet Anderson	
T-14 73-71-67-66—277	4,650.00		T-38 74-67-73-69283	1,625.00
Scott Hoch/Jane Blalock	08/7/7/7/7/7/		Joe Inman/Sherri Turner	
T-14 70-71-69-67—277	4.650.00		T-40 73-71-70-70-284	1,525.00
Jim Nelford/Barb Bunkowsky			J.C. Snead/Muffin Spencer Devlin	
T-14 68-73-69-67—277	4.650.00		T-40 71-70-73-70—284	1.525.00
Tim Norris/Sandra Palmer	1,000.00		Gary Koch/Judy Clark	11040.00
T-14 71-66-69-71—277	4,650.00		42 75-72-73-65—285	1,450.00
Andy Bean/Ayako Okamoto	4,000.00		Joey Sindelar/Lauri Peterson	1,100.00
T-19 71-72-69-66—278	3.375.00		T-43 74-71-70286	1,375.00
Jim Colbert/Silvia Bertolaccini	3,373.00		Doug Tewell/Alice Miller	1,373.00
	2 275 00		T-43 72-71-73-70286	1 275 00
T-19 73-67-69-69—278	3,375.00			1,375.00
Gil Morgan/Marlene Hagge	0.075.00		John Adams/Penny Pulz	4 075 00
T-19 73-69-67—278	3,375.00		T-45 70-74-69-75—288	1,275.00
Mark O'Meara/Arny Alcott			Ed Fiori/Betsy King	4.075.00
T-19 74-72-68-64—278	3,375.00		T-45 72-77-68-71—288	1,275.00
Mark McCumber/Pat Bradley			Jim Simons/Dot Germain	
T-23 71-70-69-69—279	2,533.34		47 72-73-71-73—289	1,200.00
Mark Pfeil/Cathy Marino			Pat Lindsey/Dale Eggeling	
T-23 69-71-67-72—279	2,533.33		48 76-73-74-67—290	1,150.00
D.A. Weibring/M. Figueras-Dotti				
T-23 71-69-69-70—279	2,533.33	197		

CHRYSLER TEAM INVITATIONAL

Boca West Resort & Club, Boca Raton, FL Purse: \$400,000 Course One - Par: 72, Yards: 7,180 Course Two - Par: 72, Yards: 6,875

December 13-16, 1984



LEADERS: First round—Hal Sutton/Ray Floyd and Greg Powers/Dan Pohl each posted 11-under par 61s and led Johnny Miller/Jack Nicklaus, Brad Faxon/Willie Wood, Tommy Nakajima/Joey Sindelar, Phil Hancock/Ron Streck, and Mike Nicolette/Tim Norris by one stroke, Second round—Powers/Pohl moved to 20-under par 124 with a 9-under par 63 to share the lead with Hancock/Streck, who posted 62-62-124. Third round- Hancock/Streck moved to 29-under par 187 after 63 and led by one stroke over Powers/Pohl, who shot 64.

CUT: 29 teams at 12-under-par 192.

WEATHER: Partly sunny with mild temperatures and breezes all week.

Winners: PHIL HANCOCK-RON STRECK 62-62-63-68-255 \$50,000

Gary Hallberg/Scott Hoch		John Mahaffey/Leonard Thompson	
2 64-63-64-65-256	28.700.00	16 66-65-65-68—264	2.750.00
Dan Pohl/Greg Powers		P. Kostis/Mike Sullivan	
	16.300.00	T-17 65-66-69-65265	2,450.00
Mark Hayes/Doug Tewell		Tommy Nakajima/Joey Sindelar	7
T-4 66-61-65-67—259	11.633.34	T-17 62-66-70-67—265	2,450.00
Ray Floyd/Hal Sutton		Jim Dent/Clarence Rose	
T-4 61-65-67-66—259	11 633 33	T-19 67-64-68-67—266	2,000.00
Brad Faxon/Willie Wood		Russ Cochran/Ralph Landrum	
T-4 62-68-68-61—259	11 633 33	T-19 68-62-68-68—266	2,000.00
Jim Nelford/Richard Zokol	11,000.00	Mark Brooks/Dan Forsman	2,000.00
T-7 65-64-65-66260	7.725.00	T-19 65-66-69-66—266	2,000.00
Lee Elder/Calvin Peete	1,120,000	Jim Thorpe/Lee Trevino	2,000.00
T-7 64-63-68-65—260	7.725.00	T-22 64-67-67-69—267	1,720.00
John Adams/Rod Nuckolls	7,720.00	Bobby Wadkins/Lanny Wadkins	1,720.00
T-9 68-60-67-66—261	5,800.00	T-22 65-66-66-70—267	1,720.00
Jodie Mudd/Bobby Nichols	3,000.00	Bob Murphy/Mike Reid	1,720.00
T-9 65-63-66-67261	5,800.00	T-22 66-65-67-69267	1,720.00
Peter Jacobsen/D.A. Weibring	3,000.00	Jim Colbert/Jim Simons	1,720.00
11 63-68-63-68—262	4,650.00	T-25 66-65-68-69—268	1,520.00
Andy Bean/Greg Norman	4,650.00	Buddy Gardner/Roger Maltbie	1,520.00
	3,462.50	T-25 63-66-68-71—268	1,520.00
T-12 65-67-65-66—263	3,402.50	Joe Inman/Sammy Rachels	1,020.00
Bill Kratzert/Chi Chi Rodriguez	0.460.50		1,320.00
T-12 64-67-67-65—263	3,462.50	T-27 65-67-68-69—269	1,320.00
Mike Nicolette/Tim Norris	0.400.50	Dale Douglass/Charles Coody	1 220 00
T-12 62-67-67-67—263	3,462.50	T-27 65-66-69-69—269	1,320.00
Johnny Miller/Jack Nicklaus	0.400.50	Pat Lindsey/Mike McCullough	1 200 00
T-12 62-66-69-66—263	3,462.50	T-27 69-63-67-70—269	1,320.00

BOB HOPE CLASSIC

Indian Wells (host) Yards: 6,478 Bermuda Dunes Yards: 6,837

LaQuinta Yards: 6,911 Tamarisk Yards: 6,829 All Par: 36-36—72 Purse: \$500,000 (official) \$555,000 (total) January 9-13, 1985



LEADERS: First round—Gil Morgan, John Mahaffey, Doug Tewell and Craig Stadler all shot 66s. There were seven players at 67. Second round—Tim Simpson, after a six-under par 66 (T) for an 11-under par 133 was one ahead of Stadler, Tewell, Mark O'Meara, Lanny Wadkins and Paul Azinger. Third round—Stadler had an eight-under par 64 (BD) for an 18-under par 198 and was three ahead of Ron Streck who had a 66 (IW) for 201. Fourth round—Stadler remained in front after a 69 (T) for a 21-under par 267. Wadkins was at 268 after his 66 (IW).

CUT: 75 players at three-under par 285.

PRO-AMATEUR: Peter Oosterhuis, with a 61-under par 227 won the overall title, earning \$3,000. **WEATHER:** Cool in the morning but sunny every day. It was cooler and windy on Saturday.

Winner: LANNY WADKINS 67-67-68-66-65—333 \$90,000.00 (Won playoff with birdie on 5th extra hole).

Craig Stadler	2	66-68-64-69-66-333	\$54,000.00	Gary McCord T-36	69-67-72-69-74-351	2,354.80
Hubert Green	3	68-68-69-70-65-340	34,000.00	John Fought T-36	73-71-64-73-70-351	2,354.80
Ron Streck	. 4	68-67-66-70-70-341	24,000.00	Peter Oosterhuis . T-41	70-68-70-71-73-352	1,900.00
Larry Mize	T-5	68-68-67-68-71-342	18,250.00	Pat Lindsey T-41	69-71-69-71-72-352	1,900.00
Ray Floyd	T-5	70-69-66-70-67-342	18,250.00	Wayne Grady T-41	73-71-68-68-72-352	1,900.00
Buddy Gardner	. T-5	74-64-67-71-66-342	18,250.00	Vance Heafner T-41	70-70-71-73-68352	1,900.00
John Mahaffey	. T-8	66-69-72-72-64343	14,500.00	Andy North T-45	74-71-69-71-68-353	1,376.25
Jack Renner	T-8	70-70-67-68-68343	14,500.00	Scott Simpson T-45	71-68-74-69-71-353	1,376.25
Ed Fiori	T-8	71-67-67-69-69-343	14,500.00	Mark Pfeil T-45	68-68-69-72-76353	1,376.25
Corey Pavin	T-11	68-72-66-70-68-344	12,000.00	Brett Upper T-45	71-69-68-75-70353	1,376.25
Chip Beck	T-11	67-72-66-69-70-344	12,000.00	Tze-Chung Chen . T-45		1,376.25
Johnny Miller	.T-13	71-69-68-67-70-345	10,000.00	Brad Fabel T-45	71-71-71-69-71-353	1,376.25
Bobby Clampett	T-13	70-68-69-71-67-345	10,000.00	Barry Jaeckel T-45		1,376.25
Gil Morgan	T-15	66-72-72-70-67-347	8,000.00	Jim Nelford T-45		1.376.25
Doug Tewell	T-15	66-68-70-76-67-347	8,000.00	Mark Wiebe T-53		1,141.43
Jodie Mudd	T-15	70-76-65-68-68347	8,000.00	Curtis Strange T-53		1,141.43
Fred Couples	.T-15	67-69-68-76-67-347	8,000.00	Larry Rinker T-53		1,141,43
Dan Halldorson	T-15	69-66-72-69-71-347	8,000.00	John Adams T-53		1,141.43
Calvin Peete	T-20	67-69-75-70-67-348	5,825.00	Jack Nicklaus T-53		1,141.43
Mark O'Meara	T-20	67-67-69-76-69-348	5,825.00	Mike Donald T-53	72-72-69-70-71-354	1,141,43
Mark Brooks	T-20	71-68-72-70-67-348	5,825.00	Loren Roberts T-53		1,141.42
Joe Inman	T-20	72-69-67-75-65-348	5,825.00	J.C. Snead T-60	72-68-73-72-70-355	1,075.00
Larry Nelson	T-24	68-74-68-69-70-349	3,957.15	Miller Barber T-60	69-73-72-70-71-355	1,075.00
Brad Faxon	T-24	74-71-66-69-69-349	3,957.15	Charles Bolling T-60	71-71-69-70-74355	1,075.00
Willie Wood	T-24	71-70-68-71-69-349	3,957.14	Wayne Levi T-60		1,075.00
Pat McGowan	T-24	68-68-69-73-71-349	3,957.14	Lee Elder T-60	75-68-70-72-70-355	1,075.00
Mike Reid	T-24	71-67-68-72-71349	3,957.14	Mike McCullough T-60	71-71-72-69-72355	1,075.00
Paul Azinger	T-24	70-64-75-73-67-349	3,957.14	Tony Sills T-66	70-72-70-68-76—356	1,015.00
Jim Colbert	T-24	69-69-73-71-67-349	3,957.14	Tommy Valentine T-66	70-70-72-71-73-356	1,015.00
Richard Zokol	T-31	79-69-67-66-69-350	2,965.20	Lance Ten Broeck T-66	70-74-68-71-73-356	1,015.00
Mac O'Grady	T-31	71-73-70-67-69350	2.965.20	Dave Stockton T-66	70-70-73-71-72-356	1,015.00
Tim Simpson	T-31	67-66-74-73-70350	2.965.20	Danny Edwards T-66	71-71-69-73-72-356	1,015.00
Don Pooley	T-31	68-70-68-72-72-350	2,965.20	Al Geiberger T-66	71-72-69-72-72356	1,015.00
Gary Koch	T-31	68-71-71-70-70-350	2.965.20	Orville Moody 72	72-72-67-74-72-357	980.00
Mike Sullivan	T-36	72-68-68-76-67-351	2.354.80	Gary Hallberg 73	68-75-70-71-74—358	970.00
Leonard Thompson	T-36	70-69-71-72-69-351	2,354.80	Joey Sindelar 74	71-71-69-74-75-360	960.00
Bobby Wadkins	T-36	73-70-70-70-68351	2,354.80	Mark Hayes 75		950.00

PHOENIX OPEN

Phoenix CC, Phoenix, AZ Par: 36-35-71 Yards: 6,726 Purse: \$450,000 January 17-20, 1985



LEADERS: First round—Calvin Peete shot a six-under par 65 and led by one over Isao Aoki, Morris Hatalsky and Phil Blackmar. Second round—Peete added another 65 for a 12-under par 130. He led by five over Bob Eastwood, Doug Tewell and Tim Norris. Third round—Tewell birdied the last three holes for a 65 and 13-under par 200. Peete and Hatalsky were at 202 and Aoki at 203.

CUT: 81 players at one-over par 143.

PRO-AMATEUR: \$15,000, Individual-Jay Haas and Mike Reid, 66, \$1,125. Team-Tom Purtzer and Gary Hallberg, 52, \$1,125.

WEATHER: Cool early in the morning, but sunny and pleasant every day.

Winner: CALVIN PEETE 65-65-72-68-270 \$81,000.00

Doug Tewell	Morris Hatalsky	T-2	66-70-66-70-272	39.600.00	Tim Simpson T-36	68-72-69-73-282	1,892.20
John Mahaffey Loren Roberts T-4 68-72-72-63-275 16,312.50 Wayne Grady T-36 70-72-71-69-282 1,892.20 Don Pooley T-4 70-67-70-68-275 16,312.50 Wayne Grady T-36 70-72-69-71-282 1,170.00 Mike Sullivan T-46 72-69-70-72-283 1,170.00 Mike Sullivan T-47 70-67-73-69-66-275 16,312.50 Mark Lye Mark Gey-74-71-72-83 1,170.00 Lang Mark Lye Mark Ty-6-69-72-71-71 1,35							1,892.20
Loren Roberts							1,892.20
Don Pooley							1,892.20
Corey Pavin T-4 70-69-67-89—275 16,312.50 Lance Ten Broeck T-46 68-73-71-71—283 1,170.00 Lancy Mark Lye T-46 69-72-71-71—283 1,170.00 Lancy Wadkins T-17 70-69-70-66—275 16,312.50 Mark Lye T-46 69-72-71-71—283 1,170.00 Lancy Wadkins T-11 67-06-71-67-277 10,350.00 Kikuo Arai T-46 70-68-71-4283 1,170.00 Lancy Wadkins T-11 68-70-67-74—277 10,350.00 Lon Hinkle T-46 74-67-67-75—283 1,170.00 Lon Hinkle T-46 74-67-67-72—278 7,425.00 Lon Hinkle T-46 70-68-71-1—284 Lon Hinkle T-46 70-68-71-72—278 7,425.00 Lon Hinkle T-46 70-68-71-1—284 Lon Hinkle T-46 70-68-71-228 7,425.00 Lon Hinkle T-46 70-68-71-1—284 Lon Hinkle T-46 70-68-71-278 7,425.00 Lon Hinkle T-46 70-68-71-1—284 Lon Hinkle T-46 70-68-71-278 7,425.00 Lon Hinkle T-46 70-68-71-1—284 Lon Hinkle T-46 70-70-71-284 Lon Hinkle T-46 70-70-71-1—284 Lon Hinkle T-46 70-70-71-1—284 Lon Hinkle T-46 70-70-71-284 Lon Hinkle T-46 70-70-71-70-284 Lon Hinkle T-46 70-70-71-284 Lon Hinkle T-46 70-70-71-284 Lon Hinkle T-46 70-70-71-284 Lon							1,170.00
Nick Faldo T-4 67-73-69-66—275 16,312.50 Mark Lye T-46 72-68-71-71—283 1,170.00 Dan Forsman T-4 70-69-70-66—275 16,312.50 Andrew Magee T-46 69-72-71-71—283 1,170.00 Lan Wadkins T-11 70-69-71-67—277 10,350.00 Jerry Pate T-46 70-68-71-74—283 1,170.00 Jervy Madkins T-11 70-69-71-67—277 10,350.00 Lon Hinkle T-46 71-72-69-711—283 1,170.00 Jervy Madkins T-11 69-70-67-74—277 10,350.00 Lon Hinkle T-46 71-72-69-711—283 1,170.00 Jervy Madkins T-11 69-69-71-68—277 10,350.00 Lon Hinkle T-46 71-72-69-711—283 1,170.00 Jervy Mark T-46 71-72-69-711—283 1,170.00 Jervy Mark T-46 71-70-269-71—283 1,170.00 Jervy Mark T-46 71-70-269-71—283 1,170.00 Jervy Mark T-46 71-70-269-71—283 1,170.00 Jervy Mark T-46 71-70-27-72-283 1,170.00 Jervy Mark T-46 71-70-28-72-283 1,170.00 Jervy Mark T-46 71-70-28-72-283 1,170.00 Jervy Mark T-46 71-70-28-73-284 1,170.00 Jervy Mark T-46 71-70-28-72-283 1,170.00 Jervy Mark T-46 71-70-26-71-283 1,170.00 Jervy Mark T-46 71-70-72-68-71-283 1,170.00 Jervy Mark T-46 71-70-70-283 1,170.00 Jervy Mark T-46 71-70-70-72-83 1,170.00 Jervy Mark T-46 71-70-70-72-83 1,170.00 Jervy Mark T-46 71-70-70-72-83 1,170.00 Jervy Mark T-46 71-70-70-71-283 1,170.00 Jervy Mar							1,170.00
Dan Forsman	Miels Foldo	T.A					1,170.00
Ed Fiori 10 69-71-65-71—276 12,150.00 Jerry Pate T.46 70-68-71-74—283 1,170.00 Lanny Wadkins T.11 70-69-71-67-277 10,350.00 Kikuo Arai T.46 71-72-69-71—283 1,170.00 Isao Aoki T.11 69-69-71-68—277 10,350.00 Lon Hinkle T.46 71-72-69-71—283 1,170.00 Johnny Miller T.14 71-69-68-278 7,425.00 Dennis Trixler T.55 73-69-71-71—284 990.00 Johnny Miller T.14 71-70-69-68—278 7,425.00 Dennis Trixler T.55 73-69-71-71—284 990.00 Johnny Miller T.14 69-70-72-67—278 7,425.00 Dennis Trixler T.55 68-74-71-1—284 990.00 Johnny Miller T.14 69-70-72-67-278 7,425.00 Tom Purtzer T.55 68-74-71-71—284 990.00 Johnny Miller T.14 69-70-67-72—278 7,425.00 Tom Purtzer T.55 68-74-71-71—284 990.00 Johnny Miller T.14 69-70-67-72—278 7,425.00 Johnny Miller T.14 69-70-67-72—278 7,425.00 Johnny Miller T.14 69-70-67-72—278 7,425.00 Johnny Miller T.15 73-69-71-71—284 990.00 Johnny Miller T.14 69-70-67-72—278 7,425.00 Johnny Miller T.55 70-73-11-70—284 990.00 Johnny Miller T.14 73-69-69-70—279 5,058.00 Lee Trevino T.55 68-74-71-71—284 990.00 Johnny Miller T.14 73-69-69-70—279 5,058.00 Lee Trevino T.55 68-74-71-72-284 990.00 Johnny Miller T.20 70-69-70-70—279 5,058.00 Jeff Thomsen T.55 68-74-72-72-73—284 990.00 Johnny Miller T.20 70-69-70-70—279 5,058.00 Jeff Thomsen T.55 68-74-69-72—284 990.00 Jeff Thomsen T.55 68-74-69-72—284 990.00 Jeff Thomsen T.55 68-72-72-73—284 990.00 Jeff Thomsen T.55 68-73-72-72-73—28	Nick Faido	T-A					1,170.00
Lanny Wadkins T-11 70-69-71-67-277 10,350.00 Kikuo Arai T-46 71-72-69-71-283 1,170.00 1,170.00 Isao Aoki T-11 66-70-67-74-277 10,350.00 Lon Hinkle T-46 74-67-67-75-283 1,170.00 1,170.00 Johnny Miller T-14 71-68-67-72-278 7,425.00 David Graham T-46 71-70-72-70-283 1,170.00 1,170.00 Johnny Miller T-14 71-68-67-72-278 7,425.00 Pay Floyd T-46 70-68-74-71-284 990.00 Larry Mize T-14 69-70-72-67-278 7,425.00 Tom Purtzer T-55 68-74-71-71-284 990.00 Path McGowan T-14 70-70-67-72-278 7,425.00 Pannis Trikler T-55 67-72-72-32-284 990.00 Path McGowan T-14 70-70-67-71-278 7,425.00 Willie Wood T-55 70-73-71-70-284 990.00 Pannis Trikler T-55 71-69-74-70-284 990.00 Pannis Trikler T-55 70-73-71-70-284 990.00 Pannis Trikle							1,170.00
Sao Aok				Control of the Contro			1,170.00
Brad Fabel T-11 69-69-71-68—277 10,350.00 David Graham T-46 71-70-72-70—283 1,170.00 Johnny Miller T-14 71-68-67-72—278 7,425.00 Ray Floyd T-46 71-70-72-70—283 1,170.00 Larry Mize T-14 71-70-69-68—278 7,425.00 Dennis Trixler T-55 68-74-71-71—284 990.00 Pat McGowan T-14 73-69-69-67—278 7,425.00 Common Strick T-55 68-74-71-71—284 990.00 Chip Beck T-14 69-70-67-72—278 7,425.00 Leonard Thompson T-55 67-72-72-73—284 990.00 Mike Donald T-14 70-70-67-71—278 7,425.00 Leonard Thompson T-55 68-74-71-70—284 990.00 Joe Inman T-20 68-72-69-70—279 5,058.00 Lee Trevino T-55 68-72-2-73-284 990.00 Joe Liman T-20 68-67-71-73—279 5,058.00 George Archer T-55 68-72-2-72-73 284 990.00 Joe Liman T-25 68-67-71-72—289 3,435.00 <td></td> <td></td> <td></td> <td></td> <td></td> <td></td> <td>1,170.00</td>							1,170.00
Johnny Miller T-14 T1-88-67-72—278 T,425.00 Tom Sieckmann T-14 T1-70-69-68—278 T,425.00 Tom Purtzer T-55 G8-74-71-284 990.00 Pat McGowan T-14 T3-69-67-72—278 T,425.00 Tom Purtzer T-55 G8-74-71-71—284 990.00 Tom Purtzer T-55 G8-74-71-71—284 Py0.00 T-55 T1-69-74-70—284 Py0.00 T-55 T1-69-74-70—284 Py0.00 T-55 G8-74-71-70—284 Py0.00 T-55 G8-74-71-70—284 Py0.00 T-55 G8-74-71-70—284 Py0.00 T-55 G8-74-71-70—284 Py0.00 Tom Purtzer T-55 G8-74-71-70—284 Py0.00 T-55 G8-74-71-70—284 Py0.00 Tom Purtzer T-55 G8-74-71-70—284 Py0.00 T-55 G8-74-71-70—284 Py0.00 Tom Purtzer T-55 G8-74-71-70—284 Py0.00 Tom Purtzer T-55 G8-74-71-70—284 Py0.00 T-55 G8-74-71-70—284 Py0.00 Tom Purtzer T-55 G8-74-71-70—284 Py0.00 Tom Purtzer T-55 G8-74-71-70—284 Py0.00 Tom Purtzer T-55 G8-74-71-72-84 Py0.00 Tom Purtzer T-55 G8-74-71-71—284 Py0.00 Tom Purtzer T-55 G8-74-71-71—284 Py0.00 Tom Purtzer T-55 G8-74-71-72-84 Py0.00 Tom Purtzer T-55 G8-74-71-72-84 Py0.00 Tom Purtzer T-55 G8-74-71-72-85 Py0.00 Tom Purtzer T-55 G8-74-71-72-85 Py0.00 T-55 T1-69-74-70—285 Py0.00 Tom Purtzer T-55 G8-74-71-72-85 Py0.00 Tom Purtzer T-55 G8-7							1,170.00
Tom Sieckmann T-14 71-70-69-68—278 7,425.00 Dennis Trixler T-55 73-69-71-71—284 990.00 Larry Mize T-14 69-70-72-67—278 7,425.00 Pat McGowan T-14 73-69-69-67—278 7,425.00 Ron Streck T-55 68-74-71-71—284 990.00 Ron Streck T-55 66-72-72-73—284 990.00 Ron Streck T-55 66-72-72-73—284 990.00 Ron Streck T-55 66-74-71-73—284 990.00 Ron Streck T-55 66-74-71-73—284 990.00 Ron Streck T-55 66-74-71-73—284 Policy Mike Donald T-14 70-70-67-71—278 7,425.00 Leonard Thompson T-55 71-69-74-70—284 Policy Roch T-20 67-73-68-70—279 5,058.00 Leo Trevino T-55 68-74-71-71—284 Policy Roch T-50 68-74-71-73—284 Policy Roch T-50 68-74-71-73—284 Policy Roch T-55 74-69-74-70—284 Policy Roch T-55 74-69-74-70—284 Policy Roch T-55 74-69-74-70—284 Policy Roch T-55 74-69-74-70—284 Policy Roch T-56 68-74-71-73—284 Policy Roch T-57 74-69-74-72—284 Policy Roch T-58 68-74-71-73—284 Policy Roch T-58 68-74-71-71—284 Policy Roch T-58 68-74-71-71—284 Policy Roch T-58 68-74-71-71—284 Policy Roch T-58 68-74-71-71—284 Policy Roch T-59 68-74-71-73—279 Policy Roch Roch T-56 68-74-71-73—284 Policy Roch T-57 74-69-74-72-84 Policy Roch Roch T-58 68-74-71-73—284 Policy Roch T-59 68-74-71-73—279 Policy Roch Roch T-59 74-69-72-284 Policy Roch Roch Roch T-59 74-69-74-72—284 Policy Roch Roch Roch T-59 74-69-74-72—284 Policy Roch Roch Roch Roch Roch Roch Roch T-55 74-69-74-72—284 Policy Roch Roch Roch Roch Roch Roch Roch Roch							1,170.00
Larry Mize T-14 69-70-72-67—278 7,425.00 Tom Purtzer T-55 68-74-71-71—284 990.00 Pat McGowan T-14 73-69-69-67—278 7,425.00 Ron Streck T-55 67-72-72-73—284 990.00 Chip Beck T-14 69-70-67-71—278 7,425.00 Willie Wood T-55 70-73-71-70—284 990.00 Mike Donald T-14 70-70-67-71—278 7,425.00 Leonard Thompson T-55 71-69-74-70—284 990.00 Gary Koch T-20 67-73-69-70—279 5,058.00 Lee Trevino T-55 68-74-71-71—284 990.00 Joe Inman T-20 68-72-69-70—279 5,058.00 Mick Soli T-55 67-72-72-73—284 990.00 D. A. Weibring T-20 70-69-70-70—279 5,058.00 Mick Soli T-55 68-76-68-73—284 990.00 Bill Kratzert T-25 68-67-17-73-3-279 5,058.00 Brad Faxon T-55 69-74-69-72—284 990.00 Bill Kratzert T-25 68-69-73-70—280 3,435.00 Brad Faxon	Tom Sicokmann	T-14					990.00
Pat McGowan T-14 73-69-69-67-278 7,425.00 Chip Beck T-14 69-70-67-72-278 7,425.00 Mike Donald T-14 70-70-67-71-278 7,425.00 Mike Donald T-14 70-70-67-71-278 7,425.00 Lee Trevino T-55 70-73-71-70-284 990.00 Mike Donald T-14 70-70-67-71-278 7,425.00 Lee Trevino T-55 71-69-74-70-284 990.00 Lee Trevino T-55 68-74-71-71-284 990.00 Lee Trevino T-55 68-74-71-73-284 990.00 Lee Trevino T-55 68-74-71-71-284 990.00 Lee Trevino T-55 68-74-71-73-284 990.00 Lee Trevino T-55 68-74-71-71-284 990.00 Lee Trevino T-55 68-74-71-73-284 990.00 Lee Trevino T-55 68-74-71-73-284 990.00 Lee Trevino T-55 68-74-71-72-73-284 990.00 Lee Trevino T-55 68-74-71-72-73-284 990.00 Lee Trevino T-55 68-74-71-72-72-73-284 990.00 Lee Trevino T-55 68-74-71-72-72-73-284 990.00 Lee Trevino T-55 68-74-71-72-72-73-284 990.00 Lee Trevino T-55 68-74-71-72-84 990.00 Lee Trevino T-55 68-74-71-72-72-73-284 990.00 Lee Trevino T-55 68-74-71-71-71-72-84 990.00 Lee Trevino T-55 68-74-71-71-72-72-73-72-74 990.00 Lee Trevino T-55 68-74-71-71-71-72-84 99	LassyMize	T-14					990.00
Chip Beck T-14 69-70-67-72—278 7,425.00 Willie Wood T-55 70-73-71-70—284 990.00 Mike Donald T-14 70-70-67-71—278 7,425.00 Leonard Thompson T-55 71-69-74-70—284 990.00 Gary Koch T-20 67-73-69-70—279 5,058.00 Lee Trevino T-55 68-74-71-71—284 990.00 Joe Inman T-20 68-72-69-70—279 5,058.00 Jeff Thomsen T-55 67-72-72-73—284 990.00 D. A. Weibring T-20 70-69-70-70—279 5,058.00 George Archer T-55 68-75-68-73—284 990.00 Bob Eastwood T-20 68-67-71-73—279 5,058.00 Skeeter Heath T-55 69-74-69-72—284 990.00 Mike Reid T-25 70-70-72-68—280 3,435.00 Brad Faxon T-55 72-71-73-68—284 990.00 Ralph Landrum T-25 70-71-69-70—280 3,435.00 Mark Pfeil T-66 70-70-73-72—285 927.00 Curtis Strange T-25 71-69-69-68-74—280 3,435.00 Steve	Pat McCowan	T-14					990.00
Mike Donald T-14 70-70-67-71—278 7,425.00 Leonard Thompson T-55 71-69-74-70—284 990.00 Gary Koch T-20 67-73-69-70—279 5,058.00 Lee Trevino T-55 68-74-71-71—284 990.00 Tim Norris T-20 71-64-71-73—279 5,058.00 Jeff Thomsen T-55 68-72-72-73—284 990.00 Joe Inman T-20 68-72-69-70—279 5,058.00 Mick Soli T-55 68-76-68-73—284 990.00 D. A. Weibring T-20 70-69-70-70—279 5,058.00 Mick Soli T-55 68-75-68-73—284 990.00 Bob Eastwood T-20 68-67-71-73—279 5,058.00 Skeeter Heath T-55 69-74-69-72—284 990.00 Mike Reid T-25 70-70-72-68—280 3,435.00 Brad Faxon T-55 72-71-68-72-22-84 990.00 Bill Kratzert T-25 68-69-73-70—280 3,435.00 Mark Pfell T-66 70-70-73-72—285 927.00 Curtis Strange T-25 70-69-68-74—280 3,435.00 Larry Nelso							990.00
Gary Koch T-20 67-73-69-70—279 5,058.00 Lee Trevino T-55 68-74-71-71—284 990.00 Tim Norris T-20 71-64-71-73—279 5,058.00 Jeff Thomsen T-55 67-72-72-73—284 990.00 Joe Inman T-20 68-72-69-70—279 5,058.00 Mick Soli T-55 74-65-68-77—284 990.00 D. A. Weibring T-20 70-69-70-70—279 5,058.00 George Archer T-55 68-75-68-73—284 990.00 Bob Eastwood T-20 68-67-71-73—279 5,058.00 Skeeter Heath T-55 69-74-69-72—284 990.00 Mike Reid T-25 70-70-72-68—280 3,435.00 Brad Faxon T-55 72-71-73-68—284 990.00 Bill Kratzert T-25 68-69-73-70—280 3,435.00 Mark Pfell T-66 70-70-73-72—285 927.00 Raiph Landrum T-25 70-71-69-70—280 3,435.00 Steve Pate T-66 69-73-71-70-73—285 927.00 Curlis Strange T-25 71-69-69-68-74—280 3,435.00 Bobby C	Mike Depoid	T-14					990.00
Tim Norris T-20 71-64-71-73—279 5,058.00 Jeff Thomsen T-55 67-72-72-73—284 990.00 Joe Inman T-20 68-72-69-70—279 5,058.00 Mick Soli T-55 74-65-68-77—284 990.00 D.A. Weibring T-20 70-69-70-70—279 5,058.00 George Archer T-55 68-75-68-73—284 990.00 Bob Eastwood T-20 68-67-71-73—279 5,058.00 Skeeter Heath T-55 69-74-69-72—284 990.00 Skeeter Heath T-55 72-71-73-68—284 990.00 Skeeter Heath T-55 72-71-73-68—285 927.00 Skeeter Heath T-55 72-71-73-72-285							
Joe Inman	Tim Norris	T-20					990.00
D. A. Weibring T-20 70-69-70-70—279 5,058.00 George Archer T-55 68-75-68-73—284 990.00 Bob Eastwood T-20 68-67-71-73—279 5,058.00 Skeeter Heath T-55 69-74-69-72—284 990.00 Mike Reid T-25 70-70-72-68—280 3,435.00 Brad Faxon T-55 72-71-73-68—284 990.00 Bill Kratzert T-25 68-69-73-70—280 3,435.00 Brad Faxon T-66 70-70-73-72—285 927.00 Brad Faxon T-66 70-70-73-72—285 927.00 Brad Faxon T-66 69-73-71-72—285 927.00 Brad Faxon T-66 71-71-70-73—285 927.00 Brad Faxon T-66 71-71-70-73—285 927.00 Brad Faxon T-66 71-71-70-72-74—286 904.50 Brad Faxon T-69 70-70-72-74-286 904.50 Brad Faxon T-69 70-70-71-76—287 Brad Faxon T-69 70-70-71-76—287 Brad Faxon T-69 70-70-71-76—287 Brad Faxon T-70-70-71-70-281 2,668.60 Brad Faxon T-73 69-73-71-75—288 Brad Faxon T-73 69-73-71-72-288 Brad Faxon T-73 69-73-71-72-288 Brad Faxon T-73 69-73-71-72-288 Brad Faxon T-73 70-71-70-70-281 2,668.60 Brad Faxon T-73 70-71-74-72-288 Brad Faxon T-73 70-71-74-73-288 Brad Faxon T-73 70-71-75-289 Bra	loo loman	T-20			Mick Soli T-5	5 74-65-68-77—284	
Bob Eastwood T-20 68-67-71-73—279 5,058.00 Skeeter Heath T-55 69-74-69-72—284 990.00 Mike Reid T-25 70-70-72-68—280 3,435.00 Brad Faxon T-55 72-71-73-68—284 990.00 Bill Kratzert T-25 68-69-73-70—280 3,435.00 Mark Pteil T-66 70-70-73-72—285 927.00 Raiph Landrum T-25 70-71-69-70—280 3,435.00 Larry Nelson T-66 69-73-71-72—285 927.00 Curtis Strange T-25 70-69-71—280 3,435.00 Steve Pate T-66 71-71-70-73—285 927.00 George Burns T-25 69-69-68-74—280 3,435.00 Bobby Clampett T-69 70-70-72-74—286 904.50 Bobby Wadkins T-31 70-72-71-68—281 2,668.60 Gary McCord T-71 70-70-71-76—287 886.50 Howard Twitty T-31 70-70-71-70-281 2,668.60 Barry Jaeckel T-71 72-69-74-72—288 859.50 Dan Halldorson T-31 73-70-67-71—281 2,668.60 B	D A Weibring	T-20			George Archer T-5	5 68-75-68-73-284	
Mike Reid T-25 70-70-72-68—280 3,435.00 Brad Faxon T-55 72-71-73-68—284 990.00 Bill Kratzert T-25 68-69-73-70—280 3,435.00 Mark Pfell T-66 70-70-73-72—285 927.00 Ark Pfell T-69-73-71-72—285 927.00 Mark Pfell T-69-73-71-72—286 904.50 Mark Pfell T-69-73-71-72-4—286 904.50 Mark Pfell T-69-73-71-72-4—286 904.50 Mark Pfell T-69-73-71-72-74—286 904.50 Mark Pfell T-69-73-71-70-74—286 904.50 Mark Pfell T-69-73-71-70-74—286 904.50 Mark Pfell T-69-73-71-70-72-287 904.50 Mark Pfell T-69-73-71-70-72-287 904.50 Mark Pfell T-69-73-71-70-72-287 904.50 Mark Pfell T-69-73-71-72-287 904.50 Mark Pfell T-69-73-71-72-287 904.50 Mark Pfell T-69-73-71-72-288 86.50 Mark Pfell T-69-73-71-72-288 86.50 Mark Pfell T-69-73-71-72-288 86.50 Mark Pfell T-69-73-71-72-288 86.50 Mark Pfell T-69-73-71-72-288 859.50 Mark Pfell T-69-73-72-74-288 85				A CARLO CONTRACTOR	Skeeter Heath T-5	5 69-74-69-72-284	
Bill Kratzert T-25 68-69-73-70—280 3,435.00 Mark Pfell T-66 70-70-73-72-285 927.00 Raiph Landrum T-25 70-71-69-70—280 3,435.00 Larry Nelson T-66 69-73-71-72—285 927.00 Curtis Strange T-25 71-69-69-71—280 3,435.00 Steve Pate T-66 70-70-72-74—286 907.00 George Burns T-25 69-69-68-74—280 3,435.00 Bobby Clampett T-69 70-70-72-74—286 904.50 Tze-Chung Chen T-25 68-72-66-74—280 3,435.00 Tom Jenkins T-69 71-71-70-74—286 904.50 Bobby Wadkins T-31 70-72-71-68—281 2,668.60 Gary McCord T-71 70-70-71-76—287 886.50 Howard Twitty T-31 73-70-68-70—281 2,668.60 Joey Sindelar T-73 69-73-71-72—288 859.50 Dan Pohl T-31 73-70-67-71—281 2,668.60 Jodie Mudd T-73 69-73-72-74—288 859.50 Dan Halldorson T-31 73-70-67-71—281 2,668.60 <td< td=""><td></td><td></td><td></td><td></td><td>Brad Faxon T-5</td><td>5 72-71-73-68—284</td><td></td></td<>					Brad Faxon T-5	5 72-71-73-68—284	
Raiph Landrum T-25 70-71-69-70—280 3,435.00 Larry Nelson T-66 69-73-71-72—285 927.00 Curtis Strange T-25 71-69-69-71—280 3,435.00 Steve Pate T-66 71-71-70-73—285 927.00 George Burns T-25 69-69-68-74—280 3,435.00 Bobby Clampett T-69 70-70-72-74—286 904.50 Tze-Chung Chen T-25 68-72-66-74—280 3,435.00 Tom Jenkins T-69 71-71-70-4—286 904.50 Bobby Wadkins T-31 70-72-71-68—281 2,668.60 Gary McCord T-71 70-70-71-76—287 886.50 Howard Twitty T-31 73-70-68-70—281 2,668.60 Barry Jaeckel T-71 72-69-74-72—287 886.50 Russ Cochran T-31 70-71-70-70—281 2,668.60 Joey Sindelar T-73 69-73-72-74—288 859.50 Larry Rinker T-36 71-71-72-68—282 1,892.20 John Fought T-73 70-71-74-73—289 859.50 Dave Stockton T-36 72-69-71-72—282 1,892.20				3.435.00	Mark Pfeil T-6	6 70-70-73-72-285	
Curtis Strange T-25 71-69-69-71—280 3,435.00 Steve Pate T-66 71-71-70-73—285 927.00 George Burns T-25 69-69-68-74—280 3,435.00 Bobby Clampett T-69 70-70-72-74—286 904.50 Tze-Chung Chen T-25 68-72-66-74—280 3,435.00 Torm Jenkins T-69 71-71-70-74—286 904.50 Bobby Wadkins T-31 70-72-71-68—281 2,668.60 Gary McCord T-71 70-70-71-76—287 886.50 Howard Twitty T-31 70-70-71-70-281 2,668.60 Barry Jaeckel T-71 72-69-74-72—287 886.50 Joep Sindelar T-73 69-73-71-75—288 859.50 Barry	Dalph Landrum	*T-25			Larry Nelson T-6	6 69-73-71-72—285	
George Burns T-25 69-69-68-74—280 3,435.00 Bobby Clampett T-69 70-70-72-74—286 904.50 Tze-Chung Chen T-25 68-72-66-74—280 3,435.00 Tom Jenkins T-69 71-71-70-74—286 904.50 Bobby Wadkins T-31 70-72-71-68—281 2,668.60 Gary McCord T-71 70-70-71-76—287 886.50 Howard Twitty T-31 70-70-71-70-281 2,668.60 Barry Jaeckel T-71 72-69-74-72—287 886.50 Dan Pohl T-31 73-70-68-70—281 2,668.60 Jodie Mudd T-73 69-73-71-75—288 859.50 Dan Halldorson T-31 73-70-67-71—281 2,668.60 Bernhard Langer T-73 70-71-74-73—288 859.50 Dan Halldorson T-31 73-70-67-71—281 2,668.60 Bernhard Langer T-73 70-71-74-73—288 859.50 Larry Rinker T-36 71-71-72-68—282 1,892.20 John Fough T-73 72-71-73-72—288 859.50 Dave Stockton T-36 70-69-71-72—282 1,892.20 John Cook T-77 71-72-76-70—289 832.50 J.C. Snead T-36 70-72-72-68—282 1,892.20 Sandy Lyle 79 69-73-72-77-291 819.00	Curtie Strange	T-25					
Tze-Chung Chen T-25 68-72-66-74—280 3,435.00 Tom Jenkins T-69 71-71-70-74—286 904.50 Bobby Wadkins T-31 70-72-71-68—281 2,668.60 Gary McCord T-71 70-70-71-76—287 886.50 Howard Twitty T-31 70-70-71-70—281 2,668.60 Barry Jaeckel T-71 72-69-74-72—287 886.50 Dan Pohl T-31 73-70-68-70—281 2,668.60 Joey Sindelar T-73 69-73-71-75—288 859.50 Russ Cochran T-31 73-70-67-71—281 2,668.60 Jodie Mudd T-73 69-73-72-74—288 859.50 Larry Rinker T-36 71-71-72-68—282 1,892.20 John Fought T-73 70-71-73-72—288 859.50 Roger Maltbie T-36 70-69-71-72—282 1,892.20 John Cook T-77 71-72-76-70—289 832.50 J.C. Snead T-36 70-72-72-68—282 1,892.20 Sandy Lyle 79 69-73-72-77-291 819.00	Contro Burns	T-25		3,435.00	Bobby Clampett T-6	9 70-70-72-74—286	
Bobby Wadkins T-31 70-72-71-68—281 2,668.60 Gary McCord T-71 70-70-71-76—287 886.50 Howard Twitty T-31 70-70-71-70—281 2,668.60 Barry Jaeckel T-71 72-69-74-72—287 886.50 Dan Pohl T-31 73-70-68-70—281 2,668.60 Joey Sindelar T-73 69-73-71-75—288 859.50 Russ Cochran T-31 70-71-70-0—281 2,668.60 Jodie Mudd T-73 69-73-72-74—288 859.50 Dan Halldorson T-31 73-70-67-71—281 2,668.60 Bernhard Langer T-73 70-71-74-73—288 859.50 Larry Rinker T-36 71-71-72-68—282 1,892.20 John Fought T-73 72-71-73-72—288 859.50 Roger Maltible T-36 72-69-72-69—282 1,892.20 John Cook T-77 73-70-71-75—289 832.50 J. C. Snead T-36 70-72-72-68—282 1,892.20 Sandy Lyle 79 69-73-72-77-—291 819.00				3,435.00	Tom Jenkins T-6	9 71-71-70-74—286	
Howard Twitty T-31 70-70-71-70—281 2,668.60 Barry Jaeckel T-71 72-69-74-72—287 886.50 Dan Pohl T-31 73-70-68-70—281 2,668.60 Joey Sindelar T-73 69-73-71-75—288 859.50 Russ Cochran T-31 70-71-70-70—281 2,668.60 Joey Sindelar T-73 69-73-72-74—288 859.50 Dan Halldorson T-31 73-70-67-71—281 2,668.60 Bernhard Langer T-73 70-71-74-73—288 859.50 Larry Rinker T-36 71-71-72-68—282 1,892.20 John Fought T-73 72-71-73-72—288 859.50 Dave Stockton T-36 70-69-71-72—282 1,892.20 John Fought T-73 73-70-71-75—289 832.50 Roger Maltible T-36 72-69-72-69—282 1,892.20 John Cook T-77 71-72-76-70—289 832.50 J.C. Snead T-36 70-72-72-68—282 1,892.20 Sandy Lyle 79 69-73-72-77-291 819.00				2,668.60	Gary McCord T-7	1 70-70-71-76—287	
Dan Pohl T-31 73-70-68-70—281 2,668.60 Joey Sindelar T-73 69-73-71-75—288 859.50 Russ Cochran T-31 70-71-70-70—281 2,668.60 Jodie Mudd T-73 69-73-72-74—288 859.50 Dan Halldorson T-31 73-70-67-71—281 2,668.60 Bernhard Langer T-73 70-71-74-73—288 859.50 Larry Rinker T-36 71-71-72-68-282 1,892.20 John Fought T-73 72-71-73-72—289 859.50 Dave Stockton T-36 70-69-71-72—282 1,892.20 Frank Conner T-77 73-70-71-75—289 832.50 Roger Maltbie T-36 70-72-72-69—282 1,892.20 John Cook T-77 71-72-76-70—289 832.50 J.C. Snead T-36 70-72-72-68—282 1,892.20 Sandy Lyle 79 69-73-72-77-72-91 819.00				2.668.60	Barry Jaeckel T-7	1 72-69-74-72-287	
Russ Cochran T-31 70-71-70-70—281 2,668.60 Jodie Mudd T-3 69-73-72-74—288 859.50 Dan Halldorson T-31 73-70-67-71—281 2,668.60 Bernhard Langer T-73 70-71-74-73—288 859.50 Larry Rinker T-36 71-71-72-68—282 1,892.20 John Fought T-73 72-71-73-72—288 859.50 Dave Stockton T-36 70-69-71-72—282 1,892.20 John Cook T-77 73-70-71-75—289 832.50 Roger Maltbie T-36 72-69-72-69—282 1,892.20 John Cook T-77 71-72-76-70—289 832.50 J.C. Snead T-36 70-72-72-68—282 1,892.20 Sandy Lyle 79 69-73-72-77-291 819.00				2.668.60	Joey Sindelar T-7		
Dan Halldorson T-31 73-70-67-71—281 2,668.60 Bernhard Langer T-73 70-71-74-73—288 859.50 Larry Rinker T-36 71-71-72-68—282 1,892.20 John Fought T-73 72-71-73-72—288 859.50 Dave Stockton T-36 70-69-71-72—282 1,892.20 Frank Conner T-77 73-70-71-75—289 832.50 Roger Maltbie T-36 72-69-72-69—282 1,892.20 John Cook T-77 71-72-77-0289 832.50 J. C. Snead T-36 70-72-72-68—282 1,892.20 Sandy Lyle 79 69-73-72-77-299 819.00				2,668.60	Jodie Mudd T-7		
Larry Rinker T-36 71-71-72-68—282 1,892.20 John Fought T-73 72-71-73-72—288 859.50 Dave Stockton T-36 70-69-71-72—282 1,892.20 Frank Conner T-77 73-70-71-75—289 832.50 Roger Maltbie T-36 72-69-72-69—282 1,892.20 John Cook T-77 71-72-76-70—289 832.50 J. C. Snead T-36 70-72-72-68—282 1,892.20 Sandy Lyle 79 69-73-72-77-299 819.00					Bernhard Langer T-7		
Dave Stockton T-36 70-69-71-72—282 1,892.20 Frank Conner T-77 73-70-71-75—289 832.50 Roger Maltbie T-36 72-69-72-69—282 1,892.20 John Cook T-77 71-72-77-099 832.50 J. C. Snead T-36 70-72-72-68—282 1,892.20 Sandy Lyle 79 69-73-72-77-299 819.00				1,892.20	John Fought T-7		
Roger Maltible T-36 72-69-72-69—282 1,892.20 John Cook T-77 71-72-76-70—289 832.50 J.C. Snead T-36 70-72-72-68—282 1,892.20 Sandy Lyle 79 69-73-72-77-—291 819.00				1,892.20	Frank Conner		
J.C. Snead T-36 70-72-72-68—282 1,892.20 Sandy Lyle 79 69-73-72-77—291 819.00				1,892.20	John Cook		
0.0.01688					Sandy Lyle		
Patt indeav 1-3b /1-/1-07-73-202 1,032.20 Violatiogalas	Pat Lindsey		71-71-67-73—282	1,892.20	Victor Regalado 8		670.00
Scott Simpson T-36 74-69-70-69—282 1,892.20 Miller Barber 81 70-71-76-81—298 801.00	Scott Simpson	T-36		1,892.20	Miller Barber 8	1 70-71-76-81—298	801.00

LOS ANGELES OPEN

Riviera CC, Pacific Palisades, CA Par: 35-36—71 Yards: 6,946 Purse: \$400,000 January 24-27, 1985



LEADERS: First round—Lanny Wadkins equaled the course record with an eight-under par 63. He led by two strokes over Tony Sills and Pat Lindsey. Second Round—Larry Mize set a course record with a nine-under par 62 for a 10-under par 132 and was tied with Hal Sutton and Gary Koch. Wadkins was alone at 133. **Third Round**—Wadkins shot a 67 for a 13-under par 200. Sutton, Koch and Corey Pavin were at 202.

CUT: 72 players (71 pros, 1 amateur) at two-over par 144.

PRO-AMATEUR: \$12,500. Individual—Greg Norman, George Archer, David Edwards, Gary Hallberg and Bill Kratzert, 68, each \$900. Team-Scott Simpson, George Burns, Miller Barber, 53, each \$1,041.67.

WEATHER: Mostly sunny every day, but it was cool early in morning and again late in afternoon.

Winner: LANNY WADKINS 63-70-67-64-264 \$72,000.00

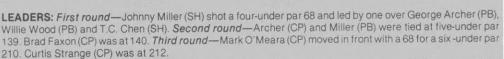
			C TOC	00 74 74 74 004	1 004 00
Hal Sutton 2	66-66-70-69271	43,200.00	Curtis Strange T-36	68-71-71-74284	1,884.00
Corey Pavin	68-70-64-70—272	27,200.00	David Edwards T-36	75-66-69-74284	1,884.00
Chip Beck T-4	71-66-66-70—273	16,533.34	Wayne Grady T-36	69-71-69-75-284	1,884.00
Gary Koch T-4	66-66-70-71—273	16,533.33	Jay Haas T-36	68-76-68-72—284	1,884.00
Craig Stadler T-4	68-69-70-66-273	16,533.33	Peter Oosterhuis T-41	70-74-68-73—285	1,480.00
Don Pooley T-7	69-66-70-70—275	12,050.00	J. C. Snead T-41	69-73-70-73-285	1,480.00
Larry Mize T-7	70-62-71-72275	12,050.00	Mac O'Grady T-41	68-72-72-73—285	1,480.00
Scott Simpson T-7	66-71-66-72-275	12,050.00	Dan Halldorson T-⊿1	70-74-71-70—285	1,480.00
Larry Rinker T-7	71-70-65-69—275	12,050.00	Danny Edwards T-41	72-71-71-71-285	1,480.00
Brett Upper	68-69-70-69-276	10,000.00	Jim Nelford T-46	72-72-69-73286	1,134.00
Howard Twitty T-12	67-73-68-69-277	8.800.00	Bobby Wadkins T-46	67-73-75-71—286	1,134.00
Mark O'Meara T-12	67-67-74-69-277	8,800.00	Philip Blackmar T-46	67-74-76-69-286	1,134.00
Mark Lye T-14	68-68-70-72-278	7,200.00	Hubert Green T-46	71-71-73-71—286	1,134.00
Calvin Peete T-14	68-70-70-70-278	7,200.00	Johnny Miller T-50	73-69-71-74-287	974.00
George Burns T-14	69-72-68-69-278	7,200.00	Ron Commans T-50	71-71-73-72-287	974.00
Gil Morgan T-17	70-69-71-69-279	5,800.00	Ed Fiori T-50	72-69-72-74287	974.00
Mike Reid T-17	67-73-68-71-279	5,800.00	David Graham T-50	69-73-70-75-287	974.00
Jack Nicklaus T-17	67-71-70-71 279	5,800.00	Mark Pfeil 54	68-76-73-71-288	928.00
Keith Fergus T-17	70-70-69-70-279	5,800.00	Doug Tewell T-55	72-71-72-74-289	912.00
Bruce Lietzke T-21	66-70-68-76-280	4,320.00	Charles Coody T-55	69-73-72-75-289	912.00
Dan Pohl T-21	71-70-66-73280	4,320.00	Tom Jenkins T-55	72-71-72-74-289	912.00
George Archer . T-21	71-69-69-71-280	4,320.00	Ken Brown 58	73-68-76-73-290	896.00
Andy Bean T-21	67-71-67-75-280	4,320.00	Joe Ozaki T-59	71-71-76-73-291	880.00
Payne Stewart T-25	70-67-72-72-281	3,266.67	Tom Purtzer T-59	75-69-73-74291	880.00
Tom Watson T-25	67-70-72-72-281	3,266.67	Mike Donald T-59	73-71-74-73-291	880.00
Fred Couples T-25	71-71-68-71-281	3,266.66	Leonard Thompson T-62	72-72-74-74-292	852.00
Tony Sills T-28	65-76-69-72-282	2,780.00	Ron Streck T-62	73-69-77-73-292	852.00
Ralph Landrum . T-28	69-71-70-72-282	2,780.00	Isao Aoki . T-62	71-72-74-75-292	852.00
Morris Hatalsky T-28	69-70-71-72-282	2,780.00	Phil Hancock T-62	72-71-71-78-292	852.00
Donnie Hammond . T-28	71-70-73-68282	2,780.00	Skeeter Heath T-66	73-69-76-75-293	828.00
Willie Wood T-32	70-72-70-71-283	2,315.00	Pat Lindsey T-66	65-77-78-73-293	828.00
Dan Forsman T-32	69-71-69-74-283	2,315.00	Mike Nicolette 68	71-73-74-78296	816.00
Buddy Gardner T-32	71-73-70-69—283	2.315.00	Duffy Waldorf 69	70-71-77-80-298	
Bob Gilder T-32	66-73-72-72-283	2,315.00	Rusty Clark 70	69-70-81-79-299	808.00
Joey Sindelar T-36	68-72-70-74284	1,884.00			

BING CROSBY NATIONAL PRO-AM

Pebble Beach GL, Pebble Beach, CA Pebble Beach GL, Par 72, Yards: 6,799 Cypress Point GC, Par 72, Yards: 6,506 Spyglass Hill GC, Par 72, Yards: 6,810

Purse: \$500,000

January 31, February 3, 1985



CUT: 73 players at seven-over par 223 after 54 holes, with the low 60s (63 players) and ties playing the final round. Team cut was 12-under par 204 with 28 teams making it (low 25 and ties).

WEATHER: Thursday, sunny but cool with very strong winds. Friday, still sunny but winds decreased. Saturday, sunny with slightly more wind. Sunday, periods of rain in morning, clearing in afternoon.

Winner: MARK O'MEARA 70-72-68-73-283 \$90,000.00

Larry Rinker	T-2	73-72-70-69-284	\$37,333,34	Peter Oosterhuis	T-36	76-72-74-71-293	2,354.80
Curtis Strange		75-69-68-72-284	37.333.33	Andy Bean	T-36	78-72-66-77293	2,354.80
Kikuo Arai		73-69-71-71—284	37.333.33	Brad Faxon		72-68-77-76-293	2,354.80
Payne Stewart		72-73-74-66285	19,000.00	Hale Irwin	T-41	77-71-73-73294	1,750.00
Rex Caldwell		75-72-72-66-285	19,000.00	Gary McCord	T-41	75-70-72-77294	1,750.00
Greg Norman		74-68-73-71—286	15,583.34	Joey Rassett		72-76-74-72-294	1,750.00
Tom Watson		75-71-71-69—286	15.583.33	Bill Kratzert		78-75-68-73-294	1,750.00
Bernhard Langer		73-71-71-71—286	15,583.33	Craig Stadler	.T-41	78-76-68-72-294	1,750.00
Lanny Wadkins		73-74-68-72-287	11,500.00	Danny Edwards		75-76-71-72-294	1,750.00
Doug Tewell		72-70-72-73-287	11,500.00	David Graham	T-41	73-73-74-74294	1,750.00
Corey Pavin		74-72-73-68-287	11,500.00	Lee Trevino	T-48	75-73-74-73-295	1,290.00
Johnny Miller		68-71-77-71—287	11,500.00	Jim Simons		72-71-79-73-295	1,290.00
George Archer		69-70-76-72-287	11,500.00	Jeff Hart	T-48	75-73-74-73-295	1,290.00
	T-15	76-72-73-67-288	8,500.00	Lee Elder	T-48	70-75-73-77295	1,290.00
Jay Haas		75-68-70-75-288	8,500.00	Ralph Landrum	T-52	77-70-74-75296	1,172.50
Sandy Lyle		76-71-74-67—288	8,500.00	Joe Inman	T-52	75-73-74-74296	1,172.50
Wayne Levi		77-70-71-71-289	6,520.00	Tom Jenkins	T-52	76-72-74-74296	1,172.50
Mark Lye		75-70-71-73-289	6,520.00	Roger Maltbie	T-52	73-73-73-77—296	1,172.50
Dan Pohl		76-72-71-70-289	6,520.00	Greg Powers	T-56	73-72-76-76-297	1,130.00
Isao Aoki		73-74-72-70-289	6,520.00	Lon Hinkle	T-56	76-69-70-82-297	1,130.00
Tze-Chung Chen		69-73-80-67-289	6,520.00	Jim Nelford		74-72-76-75297	1,130.00
Larry Mize		75-70-76-69290	5,000.00	Tim Simpson	T-59	74-72-75-77—298	1,100.00
Ken Brown	. T-23	71-70-76-73-290	5,000.00	Woody Blackburn		77-68-75-78298	1,100.00
Willie Wood	T-25	69-77-74-71-291	3,900.00	George Burns		73-74-73-78298	1,100.00
D.A. Weibring		73-69-73-76291	3,900.00	Bob Eastwood		75-75-72-77—299	1,080.00
John Mahaffey		78-72-71-70-291	3,900.00	David Frost		75-73-74-79301	1,070.00
David Ogrin		72-73-72-74-291	3,900.00	Dick Lotz		76-73-74 —223	1,015.00
Larry Nelson		72-73-76-70-291	3,900.00	Ken Green		74-73-76 —223	1,015.00
Jim. Thorpe		76-69-71-76-292	3,037.67	Brett Upper		77-69-77 —223	1,015.00
Mike Nicolette	. T-30	74-75-71-72-292	3,037.67	Gay Brewer		75-75-73 —223	1,015.00
Mike Reid	. T-30	70-78-74-70-292	3,037.67	Loren Roberts .		81-70-72 —223	1,015.00
Hubert Green	T-30	72-72-75-73292	3,037.67	Mike McCullough		72-75-76 —223	1,015.00
Tim Norris	T-30	72-74-75-71-292	3,037.66	Mike Smith		77-75-71 —223	1,015.00
Tom Kite	T-30	77-74-71-70-292	3,037.66		T-64	76-74-73223	1,015.00
Skeeter Heath	T-36	73-72-76-72-293	2,354.80	Thomas Lehman		76-74-73 —223	1,015.00
Dan Halldorson	T-36	78-71-72-72-293	2,354.80	Chip Beck	T-64	75-72-76 —223	1,015.00

HAWAIIAN OPEN

Waialae CC, Honolulu, Hawaii Par: 36-36—72 Yards: 6,914 Purse: \$500,000 February 7-10, 1985



LEADERS: First round—Andy North, Dan Halldorson, Scott Simpson and Hal Sutton were tied at sixunder par 66. There were six players at 67. **Second round**—Mark O'Meara moved into a tie with North at 11-under par 133. Simpson, Larry Nelson, Jim Simons and Larry Mize were tied at 10-under par 134. **Third** round—O'Meara shot a seven-under par 65 for an 18-under par 198 and was four ahead of Nelson and Simons.

CUT: 82 players at two-under par 142.

PRO-AMATEUR: \$15,000. Individual—Bernhard Langer, 65, \$1,500. Team—Scott Simpson, 54, \$1,500.

WEATHER: Mostly sunny and relatively calm every day.

Winner: MARK O'MEARA 67-66-65-69-267 \$90,000.00

Craig Stadler 2	68-70-66-64-268	\$54,000.00	Tom Watson T-36	71-69-71-70-281	2,152.66
Larry Mize T-3	67-67-69-69-272	29,000.00	Don Pooley T-36	69-68-73-71-281	2,152.66
Ed Flori T-3	68-68-67-69-272	29,000.00	Roger Maltbie T-45	70-72-71-69282	1,376.25
Buddy Gardner 5	69-70-65-69273	20,000.00	Willie Wood T-45	69-67-71-75-282	1,376.25
Dan Pohl	67-68-72-67274	16,750.00	Clarence Rose T-45	70-69-71-72-282	1,376.25
Andy North T-6	66-67-73-68274	16,750.00	Jim Thorpe T-45	73-67-67-75-282	1,376.25
Jim Simons T-6	68-66-68-72-274	16,750.00	Gil Morgan T-45	72-68-69-73-282	1,376.25
Scott Simpson T-9	66-68-70-71-275	13,000.00	Bill Kratzert T-45	71-71-70-70-282	1,376.25
Larry Nelson T-9	70-64-68-73-275	13,000.00	Vance Heafner T-45	67-72-73-70-282	1,376.25
Fred Couples T-9	67-71-69-68-275	13,000.00	Nick Faldo T-45	70-71-74-67-282	1,376.25
Jay Delsing T-9	69-69-71-66-275	13,000.00	Mike Hulbert T-53	72-68-74-69-283	1,170.00
Howard Twitty	69-70-69-68-276	10,500.00	Barry Jaeckel T-53	68-72-72-71—283	1,170.00
Ron Streck T-14	68-69-75-65277	8,750.00	Mac O'Grady T-55	69-72-71-72-284	1,125.00
Mike Smith	67-69-70-71-277	8,750.00	Curtis Strange T-55	72-69-71-72-284	1,125.00
George Burns T-14	71-71-67-68-277	8,750.00	Payne Stewart T-55	71-68-68-77-284	1,125.00
Lon Hinkle T-14	70-69-70-68-277	8,750.00	Rex Caldwell T-55	69-69-72-74284	1,125.00
Hal Sutton T-18	66-71-73-68-278	6,300.00	Charles Coody T-55	72-70-69-73-284	1,125.00
Brett Upper T-18	72-70-68-68278	6,300.00	David Frost T-55	69-71-71-73-284	1,125.00
J.C. Snead T-18	71-69-71-67-278	6,300.00	Larry Rinker T-61	70-72-70-73-285	1,065.00
Andy Bean T-18	68-70-72-68278	6,300.00	Loren Roberts T-61	72-69-74-70-285	1,065.00
Ben Crenshaw T-18	69-71-67-71-278	6,300.00	Isao Aoki T-61	70-71-72-72-285	1,065.00
Bob Eastwood T-18	68-67-71-72-278	6,300.00	George Archer T-61	71-71-70-73-285	1,065.00
Jim Nelford T-24	68-71-71-69-279	3,957.15	Al Geiberger T-61	72-69-71-73-285	1,065.00
Hubert Green T-24	74-66-74-65-279	3,957.15	Jay Haas T-61	71-69-73-72-285	1,065.00
Chi Chi Rodriguez T-24	69-71-69-70-279	3,957.14	Shinsaku Maeda T-67	74-68-72-72-286	1,015.00
Bernhard Langer T-24	72-66-71-70-279	3,957.14	Andrew Magee T-67	71-69-68-78-286	1,015.00
Sandy Lyle T-24	73-65-72-69-279	3,957.14	Mike Donald T-67	68-74-72-72-286	1,015.00
Brad Faxon T-24	71-67-73-68-279	3,957.14	John Mahaffey T-67	72-69-74-71 — 286	1,015.00
Bob Gilder T-24	70-68-73-68-279	3,957.14	Gary Pinns T-71	75-66-72-74-287	980.00
Mike Nicolette T-31	69-71-69-71-280	2,965.20	Woody Blackburn T-71	75-67-75-70-287	980.00
Tommy Valentine T-31	73-65-70-72-280	2,965.20	Frank Conner T-71	72-70-70-75—287	980.00
Tom Purtzer T-31	69-72-68-71-280	2,965.20	David Ogrin T-74	70-70-69-79288	945.00
Ronnie Black	68-71-68-73-280	2,965.20	Kosaku Shimada T-74	73-69-74-72-288	945.00
Scott Hoch T-31	72-68-70-70-280	2,965.20	John Cook T-74	71-69-73-75-288	945.00
Corey Pavin	71-71-71-68-281	2,152.67	Danny Edwards T-74	71-66-73-78288	945.00
Chris Perry T-36	71-69-71-70-281	2,152.67	Mark Wiebe 78	70-71-75-74-290	920.00
Mike Bright T-36	72-69-72-68-281	2,152.67	Robert Wrenn T-79	74-67-73-77—291	905.00
Kenny Knox T-36	68-72-70-71-281	2,152.67	Tze-Chung Chen T-79	72-70-76-73-291	905.00
Jim Colbert T-36	68-71-69-73-281	2,152.67	Tony Sills	71-70-74-78-293	890.00
Brad Fabel T-36	74-67-69-71-281	2,152.67	Dan Halldorson 82	66-72-76-81-295	880.00
Wayne Levi T-36	69-69-73-70-281	2.152.66			

ISUZU-ANDY WILLIAMS SAN DIEGO OPEN



Torrey Pines GC, LaJolla, CA

North-Par: 36-36—72 Yards: 6,667 (2 rounds)

South-Par: 36-36—72 Yards: 7,002 (4 rounds)

Purse: \$400,000 February 14-17, 1985

LEADERS: First round—Gary Hallberg, Don Pooley, Howard Twitty and Tommy Valentine were tied at 8-under par 64. There were five players at 67. Second round—Hallberg and Peter Oosterhuis were tied at 13-under par 131. Woody Blackburn, Dan Pohl and Craig Stadler were tied at 132. Third round—Blackburn, with his third straight 66, was at 18-under par 198 and one ahead of Ron Streck. Hallberg was two behind at 200

CUT: 74 players at five-under par 139.

PRO-AMATEUR: North course, \$10,000, Individual—Dan Pohl, 65, \$1,000. Team—Lennie Clements, David Ogrin, 52, each \$900. South course, \$10,000, Individual—Howard Twitty, 65, \$1,000. Team—Brad Faxon, 51, \$1,000.

WEATHER: Beautiful first three days. Sunday, cooler but still sunny.

Winner: WOODY BLACKBURN 66-66-66-71—269 \$72,000.00 (Won playoff with par on fourth extra hole)

D C+	0	67.66.66.70 060	\$43,200.00	Willie Wood T-37	69-68-70-72-279	1.880.00
Ron Streck	2	67-66-66-70-269 65-68-69-68-270	27.200.00	Willie Wood 1-37 Howard Twitty T-40	64-71-71-74—280	1,600.00
Loren Roberts Dan Pohl	T-4	67-65-70-69—271	17,600.00	David Ogrin T-40	72-66-71-71—280	1,600.00
	T-4	71-66-69-65—271	17,600.00	Robert Wrenn T-40	68-69-69-74-280	1,600.00
Rex Caldwell	T-6	68-69-67-69-273	13,900.00	Dan Halldorson T-40	68-67-71-74-280	1,600.00
Mark Pfeil	T-6	67-69-65-72—273	13,900.00	Steven Liebler T-44	68-68-70-75-281	1,156.00
Fred Couples	1-6 T-8	64-69-70-71—274	11,200.00	Mike Malaska T-44	71-67-74-69-281	1,156.00
Don Pooley	T-8	65-70-66-73-274	11,200.00	Paul Azinger T-44	68-69-70-74281	1,156.00
Vance Heafner	T-8		11,200.00	Phil Hancock T-44	66-73-68-74-281	1,156.00
Bill Glasson	T-8	68-68-67-71-274	11,200.00		72-66-73-70-281	1,156.00
Ed Fiori		66-68-70-70274		Curt Byrum I-44 Lennie Clements T-44	66-72-74-69-281	1,156.00
Robert Lohr	T-12	66-70-68-71—275	7,371.43	morning ordering	70-69-69-73-281	1,156.00
Gary Hallberg	T-12	64-67-69-75-275	7,371.43		70-69-65-77—281	1,156.00
Tim Norris	T-12	67-66-69-73-275	7,371.43		64-72-72-74282	932.80
Craig Stadler	T-12	67-65-70-73—275	7,371.43		70-69-73-70-282	932.80
Mac O'Grady	T-12	72-66-68-69-275	7,371.43	Larry Mize T-52	73-65-69-75—282	932.80
Bobby Clampett	T-12	67-68-66-74275	7,371.43		66-70-73-73—282	932.80
Tze-Chung Chen	T-12	68-67-70-70275	7,371.42			932.80
Johnny Miller	T-19	67-66-68-75-276	4,514.29	Wayne Grady T-52	68-70-70-74282	896.00
Philip Blackmar	T-19	67-68-67-74276	4,514.29	Jodle Mudd T-57	71-68-72-72—283	896.00
Al Geiberger	T-19	71-64-67-74—276	4,514.29	Mike Smith	70-69-71-73—283	896.00
Keith Fergus	T-19	70-68-70-68276	4,514.29	Mike Barnblatt T-57	68-71-71-73-283	876.00
Scott Simpson	T-19	67-71-68-70—276	4,514.28	Ken Green T-60	69-70-73-72—284	
Pat McGowan	T-19	68-67-69-72—276	4,514.28	Jeff Coston T-60	68-71-71-74284	876.00
Peter Oosterhuis	T-19	67-64-70-75—276	4,514.28	Buddy Gardner T-62	68-71-71-75-285	856.00
Payne Stewart	T-26	69-70-69-69277	3,080.00	Ernie Gonzalez T-62	66-72-73-74285	856.00
Bill Rogers	T-26	68-69-67-73—277	3,080.00	Ben Crenshaw T-62	66-70-73-76285	856.00
Mike Hulbert	T-26	70-67-68-72—277	3,080.00	Chris Perry T-65	69-70-72-75—286	832.00
Tim Simpson	T-29	69-67-69-73—278	2,435.00	Andy North T-65	68-71-73-74286	832.00
Gary Koch	T-29	71-65-70-72—278	2,435.00	Steve Jones T-65	73-66-72-75—286	832.00
D.A. Weibring	T-29	68-69-69-72-278	2,435.00	Steve Pate	65-74-72-76-287	812.00
Tom Purtzer	T-29	70-67-67-74—278	2,435.00	Jeff Sluman T-68	74-65-72-76—287	812.00
David Thore	T-29	68-69-69-72-278	2,435.00	Doug Tewell T-70	67-70-72-79288	792.00
Gene Sauers	. T-29	67-70-69-72-278	2,435.00	David Lundstrom T-70	69-69-74-76-288	792.00
Jay Haas	. T-29	66-68-71-73-278	2,435.00	Cesar Sanudo T-70	69-70-73-76-288	792.00
John Cook	T-29	68-70-70-70-278	2,435.00	Frank Conner	72-66-73-79290	776.00
Bruce Lietzke	T-37	65-72-71-71-279	1,880.00	Gene Littler	65-72-70-86—293	768.00
J.C. Snead	T-37	68-70-70-71-279	1,880.00			

DORAL-EASTERN OPEN

Doral CC (Blue Course), Miami, FL Par: 36-36—72 Yards: 6,939 Purse: \$400,000 February 21-24, 1985



LEADERS: First round—Greg Twiggs, with a four-under par 68, held a one shot lead over Fred Couples and Lee Trevino. Second round—Tom Kite, Mark McCumber and Gary Hallberg all shared the lead at three-under par 141. They held a one stroke lead over Gibby Gilbert, Morris Hatalsky and Peter Oosterhuis. Third round—Kite shared the lead with Bill Kratzert and Frank Conner at four-under par 212. They held a one shot advantage over Oosterhuis, McCumber and Jack Nicklaus.

CUT: 81 players at five-over par 149 or better.

PRO-AMATEUR: \$12,500. Individual—Keith Fergus, 64, \$1,250. Team—Lee Trevino and Curtis Strange, 52, \$1,125 each.

WEATHER: Warm temperatures all week with strong and steady winds everyday. Occasional wind gusts of 40 mph.

Winner: MARK MCCUMBER 70-71-72-71-284 \$72,000.00

Tom Kite 2	71-70-71-73-285	\$43,200.00	Bill Glasson	75-74-72-73-294	1,847.50
Roger Maltbie T-3	71-74-72-70-287	23,200.00	Bill Rogers T-43	75-73-69-78-295	1,400.00
Jack Nicklaus T-3	76-68-69-74-287	23,200.00	Nick Price T-43	73-72-72-78-295	1,400.00
Loren Roberts T-5	75-69-72-72288	13,560.00	David Frost T-43	74-72-78-71—295	1,400.00
Calvin Peete	73-71-70-74288	13,560.00	Dennis Trixler T-46	71-74-75-76-296	1,069.72
Bill Kratzert T-5	70-73-69-76-288	13,560.00	Clarence Rose T-46	73-75-74-74296	1,069.72
Mark Pfeil	74-73-69-72-288	13,560.00	Fuzzy Zoeller T-46	74-73-77-72-296	1,069.72
Andy Bean T-5	70-74-72-72-288	13,560.00	Mike Nicolette T-46	76-73-74-73-296	1,069.71
Morris Hatalsky T-10	73-69-73-74-289	8,571.43	David Thore T-46	73-70-76-77-296	1,069.71
Andrew Magee T-10	71-73-72-73-289	8,571.43	Jeff Hart T-46	72-75-76-73-296	1,069.71
Peter Oosterhuis T-10	70-72-71-76—289	8,571.43	Brad Fabel T-46	74-75-71-76-296	1,069.71
Scott Hoch T-10	75-71-70-73-289	8,571.43	Ivan Smith T-53	76-73-77-71—297	904.89
George Archer T-10	75-70-71-73289	8,571.43	Steve Pate	73-75-75-74—297	904.89
Fred Couples T-10	69-76-74-70-289	8,571.43	Pat Lindsey T-53	73-74-75-75297	904.89
Lee Trevino T-10	69-75-71-74-289	8,571.42	Mark Lye T-53	73-74-75-75297	904.89
Denis Watson T-17	73-73-69-75-290	5,800.00	Bobby Wadkins T-53	75-74-75-73-297	904.89
David Lundstrom T-17	73-74-70-73-290	5,800.00	Bob Tway	76-71-76-74-297	904.89
Gene Sauers T-17	71-74-71-74-290	5,800.00	Tom Jenkins T-53	72-77-75-73-297	904.89
Mike Bright T-17	71-73-73-73290	5,800.00	Jim Dent	75-73-72-77 — 297	904.89
Gary Hallberg T-21	71-70-74-76-291	4,480.00	Mark Calcavecchia T-53	75-73-73-76-297	904.88
Jim ColbertT-21	75-71-73-72291	4,480.00	Chi Chi Rodriguez T-62	74-74-77-73—298	848.00
Keith Fergus T-21	71-75-75-70—291	4,480.00	Tim Norris T-62	77-72-77-72—298	848.00
Mike McCullough T-24	72-74-70-76-292	3,165.72	Joe Inman T-62	73-75-74-76-298	848.00
Bob Eastwood T-24	74-73-72-73-292	3,165.72	Ernie Gonzalez T-62	76-73-75-74—298	848.00
Hubert Green T-24	71-75-73-73-292	3,165.72	Ken Green	76-72-76-74—298	848.00
Robert Lohr	72-72-73-75292	3,165.71	Larry Nelson T-67	74-74-79-72-299	812.00
Jeff Sluman T-24	75-71-73-73—292	3,165.71	Thomas Lehman T-67	76-72-77-74299	812.00
Wayne Levi	71-76-71-74—292	3,165.71	Lennie Clements T-67	73-73-74-79-299	812.00
Frank Conner T-24	74-71-67-80—292	3,165.71	Mike Donald T-67	74-75-73-77—299	812.00
Curtis Strange T-31	75-72-73-73-293	2,425.00	Hal Sutton T-71	72-77-73-78300	776.00
Larry Rinker T-31	75-73-70-75—293	2,425.00	Robert Wrenn T-71	70-78-76-76-300	776.00
Bruce Lietzke T-31	72-73-75-293	2,425.00	Rex Caldwell T-71	71-75-77-77—300	776.00
Chris Perry T-31	74-72-73-74-293	2,425.00	Mark Hayes T-71	71-77-78-74—300	776.00
Sandy Lyle	74-73-72-75—294	1,847.50	Gibby Gilbert T-71	70-72-76-82-300	776.00
Johnny Miller T-35	74-73-72-75—294	1,847.50	Greg Twiggs T-76	68-75-80-78301	748.00
Woody Blackburn T-35	73-73-74-74—294	1,847.50	Stuart Smith	74-75-78-74-301	748.00
George Burns T-35	75-72-76-71—294	1,847.50	Bill Bergin	76-72-79-75-302	736.00
John Deforest T-35	72-73-72-77—294	1,847.50	Tom Woodard T-79	74-74-78-80-306	724.00
Mike Hill	73-76-74-71294	1,847.50	Gary Pinns	75-74-76-81-306	724.00
Ray Floyd	73-75-74-72—294	1,847.50	Bill Sander 81	75-74-78-82—309	712.00

HONDA CLASSIC

TPC at Eagle Trace, Coral Springs, FL Purse: \$500,000 Par 36-36-72 Yards: 7,037

Feb. 28-Mar. 3, 1985

LEADERS: First round—Fred Couples with a course record nine-under par 63 led by two over Willie Wood. Second round—Couples and Curtis Strange shared the lead at 13-under par 131. Couples had a second-round 68 while Strange fired a eight-under par 64. They led by two over Mike Bright. Third round—Couples and Strange shared lead after both fired two-under par 70's to finish 54 holes at 15-under 201. They led by four over Don Pooley.



PRO-AMATEUR: \$12,500. Individual—Larry Rinker, 66 \$1,250. Team—Joey Sindelar, 51, \$1.250.

WEATHER: Warm and sunny with little or no wind the first two days. A little windier on Saturday and Sunday was cooler with stronger winds and a little rain.

Winner: CURTIS STRANGE 67-64-70-74-275 \$90,000.00 (Won playoff with par on first extra hole).

Peter Jacobsen	2	66-71-70-68-275	\$54,000.00	Loren Roberts	T-35	71-69-72-73-285	2,309.25
Willie Wood	3	65-72-70-71-278	34,000.00	George Archer	T-35	71-70-69-75—285	2,309.25
Fred Couples	. T-4	63-68-70-78-279	22,000.00	David Ishii	T-35	71-69-74-71—285	2,309.25
Ray Floyd	T-4	69-72-68-70-279	22,000.00	Nick Faldo	T-35	67-72-74-72—285	2,309.25
Tom Kite	T-6	69-69-75-67-280	17,375.00	Wayne Grady	T-35	71-69-73-72285	2,309.25
Gary Koch	T-6	68-68-72-72280	17,375.00	Chris Perry	T-43	69-68-76-73286	1,650.00
Dave Barr	T-8	67-69-70-75-281	14,500.00	Don Pooley	T-43	69-66-70-81 — 286	1,650.00
Andy Bean	T-8	70-69-69-73-281	14,500.00	Greg Powers	T-43	72-70-71-73—286	1,650.00
Dan Forsman	T-8	72-71-70-68281	14,500.00	Bob Eastwood	T-43	69-68-76-73-286	1,650.00
Scott Simpson	. T-11	70-70-68-74-282	9,333.34	Barry Jaeckel	T-43	73-69-72-72-286	1,650.00
Brad Fabel	T-11	72-69-69-72-282	9,333.34	Bob Murphy	T-48	70-71-71-75—287	1,310.00
Hubert Green	T-11	66-74-72-70-282	9,333.34	Payne Stewart	T-48	72-71-73-71—287	1,310.00
Jim Nelford	T-11	69-71-73-69-282	9,333.33	Bernhard Langer	T-48	73-70-70-74287	1,310.00
Mike Sullivan	T-11	71-66-75-70-282	9,333.33	Tom Purtzer	T-51	72-66-75-75-288	1,192.50
Wayne Levi	T-11	69-67-70-76-282	9,333.33	Andy North	. T-51	71-72-70-75-288	1,192.50
Mark McCumber	T-11	70-69-70-73-282	9,333.33	Robert Wrenn	T-51	75-68-74-71—288	1,192.50
Bruce Lietzke	T-11	72-71-70-69-282	9,333.33	John Mahaffey	T-51	70-73-72-73288	1,192.50
Jim Colbert	T-11	74-68-70-70-282	9,333.33	Bobby Nichols	T-55	71-70-71-77—289	1,120.00
Fuzzy Zoeller	T-20	71-70-70-72-283	5,214.29	Mike Nicolette	T-55	72-70-72-75—289	1,120.00
Seve Ballesteros	T-20	72-69-72-70-283	5,214.29	Larry Rinker	T-55	70-73-72-74—289	1,120.00
Mike Bright	T-20	68-65-73-77-283	5,214.29	George Burns	T-55	70-72-78-69289	1,120.00
Gibby Gilbert	T-20	71-72-71-69-283	5,214.29	Brad Faxon	T-55	72-70-74-73—289	1,120.00
Tim Norris	T-20	69-68-71-75-283	5,214.28	Thomas Lehman	T-55	70-71-75-73289	1,120.00
Bill Kratzert	T-20	71-70-72-70-283	5,214.28	Dan Halldorson	T-55	70-69-76-74—289	1,120.00
Jeff Coston	T-20	71-71-70-71-283	5,214.28	Mick Soli	T-62	72-71-74-73—290	1,070.00
Jim Simons	T-27	67-74-71-72-284	3,328.25	Bobby Clampett	T-62	71-69-77-73—290	1,070.00
Jim Thorpe	T-27	68-68-78-70-284	3,328.25	David Frost	T-62	72-69-77-72—290	1,070.00
Jack Nicklaus	T-27	70-68-73-73284	3,328.25	Greg Twiggs	T-65	73-70-76-72-291	1,040.00
Tim Simpson	T-27	74-67-71-72-284	3,328.25	Richard Zokol .	T-65	70-71-77-73-291	1,040.00
Jim Dent	T-27	69-72-72-71-284	3,328.25	Tony Sills	T-65	69-70-79-73291	1,040.00
Ken Green	T-27	66-71-75-72-284	3,328.25	Mark Wiebe	T-68	73-70-76-73-292	1,015.00
Jeff Grygiel	T-27	70-71-72-71-284	3,328.25	Lou Graham	. T-68	68-68-77-79-292	1,015.00
Phil Hancock	T-27	71-71-73-69-284	3,328.25	Jerry Pate	T-70	71-69-79-74293	995.00
Doug Tewell	T-35	70-71-70-74-285	2,309.25	Ed Sneed	. T-70	69-71-74-79—293	995.00
Pat Lindsey	T-35	68-71-75-71-285	2,309.25	Steve Pate	. 72	70-73-75-78296	980.00
Lance Ten Broeck	T-35	74-69-70-72-285	2,309.25				

HERTZ BAY HILL CLASSIC

Bay Hill Club & Lodge, Orlando, FL Par: 36-35—71 Yards: 7,103 Purse: \$500,000 March 7-10, 1985



LEADERS: First round—Morris Hatalsky, with a five-under par 66, led by two over Mark McCumber. Second round—Paul Azinger, after a 65, had a five-under par 137. Bill Kratzert was at 138. Third round—Fuzzy Zoeller, with birdies on five of the last six holes, and Curtis Strange were tied at five—under par 208. Andy Bean, Andrew Magee, Larry Nelson and Tom Watson were tied at 210.

CUT: 75 players at six-over par 148.

PRO-AMATEUR: \$12,500, Individual—Tom Purtzer, Ray Floyd and Craig Stadler, 67, each \$1,041.67. Team—Greg Norman, Mike Donald, Jay Haas and Buddy Gardner, 56, each \$968.75.

WEATHER: Beautiful every day, although there were wind gusts up to 25 mph on Thursday.

Winner: FUZZY ZOELLER 70-72-66-67-275 \$90,000.00

Tom Watson	2 73-67-70-67-277	\$54,000.00	Nick Price T-39	70-73-73-72—288	1,950.00
Mark Lye	3 71-72-68-67-278	34,000.00	Bob Murphy T-39	73-72-69-74-288	1,950.00
Curtis Strange	4 73-67-68-72-280	24,000.00	Jim Colbert . T-39	71-76-70-71—288	1,950.00
Larry Nelson T-	5 72-68-70-71 - 281	18,250.00	Roger Maltbie T-39	75-72-69-72-288	1,950.00
Paul Azinger T-	5 72-65-74-70-281	18,250.00	Greg Norman T-39	71-70-70-77—288	1,950.00
Bill Glasson T-	5 70-75-68-68-281	18,250.00	Dan Halldorson T-39	71-71-72-74—288	1,950.00
Bill Kratzert	3 72-66-75-69—282	14,000.00	Donnie Hammond T-39	71-70-77-70—288	1,950.00
Corey Pavin	3 72-67-72-71—282	14,000.00	Mark McCumber T-46	68-76-73-72289	1,500.00
Andy North	3 75-70-69-68-282	14,000.00	Chip Beck T-46	76-71-69-73-289	1,500.00
Andy Bean T-	3 73-68-69-72-282	14,000.00	George Archer T-48	76-70-68-76290	1,290.00
Brett Upper T-1	2 71-75-69-68—283	9,500.00	Seve Ballesteros T-48	71-69-75-75-290	1,290.00
Payne Stewart T-1	2 71-70-70-72—283	9,500.00	Mike Donald T-48	76-68-71-75-290	1,290.00
Kikuo Arai	2 73-70-73-67—283	9,500.00	Hale Irwin T-48	76-72-70-72-290	1,290.00
Ronnie Black T-1	2 73-70-71-69-283	9,500.00	Lanny Wadkins T-52	73-72-73-73-291	1,160.00
Keith Fergus T-1	2 72-70-69-72—283	9,500.00	Doug Tewell T-52	75-73-71-72-291	1,160.00
Ray Floyd T-1	2 71-69-72-71—283	9,500.00	Bobby Clampett . T-52	76-71-70-74-291	1,160.00
Mac O'Grady T-1	8 74-68-71-71—284	6,520.00	Fred Couples T-52	74-74-71-72-291	1,160.00
Larry Mize T-1	8 71-71-73-69-284	6,520.00	David Graham T-52	72-71-75-73-291	1,160.00
Dan Pohl T-1	8 76-71-64-73-284	6,520.00	Mark Hayes T-52	73-73-71-74291	1,160.00
Bernhard Langer T-1	8 74-70-69-71—284	6,520.00	Jim Thorpe T-58	72-74-74-72292	1,110.00
Nick Faldo T-1	8 70-71-72-71—284	6,520.00	Mike Nicolette T-58	76-71-73-72-292	1,110.00
Joey Sindelar T-2	3 72-70-71-72-285	4,214.29	Jay Delsing T-58	74-74-70-74292	1,110.00
D.A. Weibring T-2	3 75-65-72-73-285	4,214.29	Jerry Pate 61	75-71-74-73293	1,090.00
Brad Faxon T-2	3 74-70-70-71-285	4,214.29	Tom Purtzer	79-69-68-78-294	1,065.00
Buddy Gardner T-2	3 69-73-72-71285	4,214.29	Johnny Miller T-62	76-71-71-76-294	1,065.00
Tim Simpson T-2	3 70-70-72-73285	4,214.28	Loren Roberts T-62	73-72-74-75-294	1,065.00
Scott Simpson T-2	3 76-69-69-71—285	4,214.28	Vance Heafner T-62	74-69-72-79294	1,065.00
Gary Koch T-2	3 75-67-73-70—285	4,214.28	Sandy Lyle T-66	72-72-79-72-295	1,035.00
Bill Rogers T-3	0 71-73-69-73—286	2,971.43	Brad Bryant T-66	74-73-72-76-295	1,035.00
Craig Stadler T-3	0 75-71-69-71—286	2,971.43	Robert Lohr T-68	70-75-78-73296	1,015.00
George Burns T-3	0 73-69-73-71—286	2,971.43	Dan Forsman T-68	72-73-75-76-296	1,015.00
Pat McGowan T-3	0 72-71-70-73—286	2,971.43	Ron Streck 70	75-69-80-73297	1,000.00
Andrew Magee T-3	0 73-69-68-76—286	2,971.43	Leonard Thompson . T-71	76-70-72-80-298	985.00
Morris Hatalsky T-3	0 66-75-73-72—286	2,971.43	Dave Eichelberger T-71	73-69-79-77298	985.00
Jay Haas T-3	0 73-71-72-70—286	2,971.42	Howard Twitty 73	74-68-79-78-299	970.00
Hal Sutton T-3	7 73-70-76-68—287	2,400.00	Larry Rinker 74	74-73-74-79-300	960.00
Woody Blackburn T-3	7 77-69-72-69—287	2,400.00	David Edwards 75	76-72-75-78-301	950.00

USF&G CLASSIC

Lakewood CC, New Orleans, LA Par: 36-36—72 Yards: 7,080 Purse: \$400,000 March 14-17, 1985



LEADERS: First round—John Mahaffey, with a nine-under par 63, held a two stroke lead over Gibby Gilbert and Peter Jacobsen. Second round—Brett Upper and Tony Sills, with nine-under par 135's, led by one over Gilbert and Mahaffey. Four others were at seven-under par 137.

CUT: 79 players at even par 144 or better

PRO-AMATEUR: \$12,500. Individual—Dave Barr, Corey Pavin, Jack Nicklaus, Tom Watson, Buddy Gardner, Jim Nelford, 67, \$833.34 each. Team—Chi Chi Rodriguez, 52, \$1,250.

WEATHER: Thursday, fog delayed play for 22 minutes at 7:45 a.m. Play was resumed at 8:07 a.m. and then was suspended due to rain at 4:55 p.m. with 36 players still on course. Friday was cool and clear with stronger winds. Saturday, play was cancelled at 10:25 a.m. due to wet conditions. Sunday was cool with steady winds.

Winner: SEVE BALLESTEROS 68-69-68-205 \$72,000.00

Peter Jacobsen	T-2	65-72-70-207	\$35,200.00	Bob Gilder	T-35	72-70-72-214	1,847.50
John Mahaffey	T-2	63-73-71-207	35,200.00	Scott Hoch	T-35	71-72-71—214	1,847.50
Mark Lye	T-4	67-72-69-208	17,600.00	Thomas Lehman	T-43	70-72-73—215	1,282.67
Tony Sills	T-4	66-69-73208	17,600.00	Barry Jaeckel	T-43	72-70-73215	1,282.67
Clarence Rose	T-6	71-68-70-209	12,520.00	Don Pooley	T-43	69-72-74215	1,282.67
Joe Inman	T-6	68-70-71-209	12,520.00	Lon Hinkle	T-43	69-74-72-215	1,282.67
Lanny Wadkins	T-6	67-72-70—209	12,520.00	Mick Soli	T-43	72-71-72-215	1,282.66
Hal Sutton	T-6	70-71-68-209	12,520.00	Bill Calfee	.T-43	68-74-73-215	1,282.66
Kikuo Arai		69-70-70-209	12,520.00	Tim Norris	T-49	70-74-72-216	962.00
Richard Zokol	. T-11	69-73-68-210	7,942.86	Allen Miller	.T-49	71-72-73-216	962.00
Greg Twiggs	T-11	72-72-66-210	7,942.86	Ken Green	T-49	69-74-73-216	962.00
George Archer	T-11	71-68-71-210	7,942.86	Wayne Grady	.T-49	71-70-75—216	962.00
Keith Fergus		69-72-69-210	7,942.86	Dave Barr	T-49	73-71-72-216	962.00
Gibby Gilbert	. T-11	65-71-74-210	7,942.86	Russ Cochran	T-49	69-73-74-216	962.00
Brett Upper	T-11	67-68-75210	7,942.85	Larry Hinson	T-49	68-75-73-216	962.00
Chi Chi Rodriguez	. T-11	70-69-71-210	7,942.85	David Frost	T-49	70-72-74216	962.00
Corey Pavin	T-18	68-69-74-211	5,400.00	Joey Sindelar	.T-57	70-74-73-217	872.00
Jim Nelford	. T-18	67-71-73-211	5,400.00	Jeff Sanders	T-57	71-73-73217	872.00
Willie Wood	. T-18	68-70-73211	5,400.00	Steve Pate	T-57	70-73-74217	872.00
Frank Conner	T-18	68-71-72-211	5,400.00	Lance Ten Broeck	T-57	67-75-75-217	872.00
Chris Perry	T-22	68-72-72-212	4,000.00	John Adams	T-57	72-71-74217	872.00
Ken Brown	T-22	70-70-72-212	4,000.00	Mark Brooks	T-57	71-71-75-217	872.00
John Cook	T-22	67-74-71-212	4,000.00	Kenny Knox	T-57	71-73-73-217	872.00
Brad Faxon	. T-22	66-72-74-212	4,000.00	Dave Davis	T-57	72-72-73-217	872.00
Sandy Lyle	T-26	67-74-72-213	2,722.23	David Lundstrom	.T-57	67-75-75217	872.00
Mike Reid	. T-26	69-71-73-213	2,722.23	Jeff Sluman	T-66	70-72-76-218	804.00
David Thore	T-26	70-72-71213	2,722.22	Victor Regalado	T-66	72-71-75-218	804.00
Andrew Magee	T-26	72-71-70-213	2,722.22	Steven Bowman	T-66	71-70-7: —218	804.00
Peter Oosterhuis	. T-26	69-73-71213	2,722.22	George Burns	T-66	69-74-75218	804.00
Nick Price	T-26	69-68-76-213	2,722.22	Rex Caldwell	T-66	71-71-76-218	804.00
Tom Watson	T-26	73-69-71213	2,722.22	Dave Eichelberger	T-66	71-70-77-218	804.00
Philip Blackmar	T-26	69-72-72-213	2,722.22	Mike McCullough	T-66	70-74-74218	804.00
Donnie Hammond	T-26	73-70-70-213	2,722.22	Buddy Gardner	T-66	70-73-75-218	804.00
Mike Smith	T-35	67-74-73-214	1,847.50	Leonard Thompson	T-74	72-70-77-219	756.00
Jack Nicklaus	. T-35	68-72-74214	1,847.50	Charles Bolling	T-74	69-74-76-219	756.00
Terry Snodgrass	. T-35	66-72-76-214	1,847.50	David Edwards	T-74	70-74-75-219	756.00
Larry Rinker	. T-35	68-75-71-214	1,847.50	Skeeter Heath	T-74	71-72-76-219	756.00
Jim Simons	. T-35	66-75-73-214	1,847.50	David Ogrin	T-78	71-71-78220	732.00
Jay Delsing	. T-35	67-73-74214	1,847.50	Ralph Landrum .	T-78	71-73-76-220	732.00

PANASONIC-LAS VEGAS INVITATIONAL

Las Vegas CC, Par 35-36—71; Yards 7,077 (Host course)

Desert Inn CC, Par 36-36—72; Yards 7,016 Tropicana CC, Par 35-35—70; Yards 6,481 Purse: \$950,000

March 20-24, 1985



LEADERS: First round—Bill Glasson (T), shot an eight-under par 62 and led by three over Paul Azinger (T), Phil Blackmar (T) and Scott Hoch (T). Second round—Glasson (LV) added a 68 for a 11-under par 130 and led by one over Tom Watson (T). Third round—Watson (LV) moved in front with a 68 for a 14-under par 199. Glasson (DI) and Mike Smith (T) were tied at 202. Fourth round (all play at Las Vegas)—Watson's even-par 71 gave him a 14-under par 270 and a one-stroke lead over Glasson.

CUT: 70 players at one-over par 214 (after 54 holes).

WEATHER: Clear and sunny every day. Thursday, was the only really windy day.

Winner: CURTIS STRANGE 69-73-64-66-66—338 \$171,000.00

Mike Smith 2	67-69-66-71-66-339	102,600.00	Jim Thorpe T-35	71-69-71-68-71-350	4,583.33
Mac O'Grady 3	67-71-70-65-67-340	64,600.00	Gary Koch T-35	72-71-69-70-68-350	4,583.33
Tom Watson T-4	66-65-68-71-71-341	41,800.00	Ken Brown T-35	68-73-73-67-69-350	4,583.33
Fred Couples T-4	67-69-71-69-65-341	41,800.00	Charles Coody T-35	69-70-72-71-68-350	4,583.33
Greg Norman 6	68-70-71-67-66-342	34,200.00	Bernhard Langer T-41	70-74-65-71-71-351	3,325.00
Fuzzy Zoeller T-7	73-69-67-71-63-343	30,637.50	Tony Sills T-41	70-71-70-67-73-351	3,325.00
Jay Haas T-7	68-70-67-67-71-343	30,637.50	Tim Simpson T-41	67-69-74-71-70-351	3,325.00
Barry Jaeckel T-9	69-70-71-68-66-344	25,650.00	Jay Delsing T-41	70-72-70-71-68-351	3,325.00
Mike Reid T-9	69-71-68-66-70-344	25,650.00	Ray Floyd T-41	70-74-70-71-66351	3,325.00
Johnny Miller T-9	67-73-66-68-70-344	25,650.00	John Fought T-41	67-76-69-68-71-351	3,325.00
Roger Maltbie T-12	68-71-71-65-70-345	18,050.00	Bill Kratzert T-41	70-72-70-69-70-351	3,325.00
Jim Nelford T-12	68-71-69-67-70-345	18,050.00	Larry Mize T-48	76-69-68-67-72-352	2,455.00
Nick Price T-12	72-69-69-68-67-345	18,050.00	Sandy Lyle T-48	71-73-70-69-69—352	2,455.00
Frank Conner T-12	66-68-69-73-69-345	18,050.00	Bob Eastwood T-48	70-70-70-69-73—352	2,455.00
Danny Edwards T-12	69-72-73-63-68-345	18,050.00	Scott Hoch. T-48	65-72-73-73-69-352	2,455.00
Bill Glasson T-12	62-68-72-69-74-345	18,050.00	Pat Lindsey	78-70-64-74-67353	2,218.00
Denis Watson T-18	72-72-66-69-68-347	13,300.00	Willie Wood	66-74-73-71-69-353	2,218.00
Brett Upper T-18	71-67-66-71-72-347	13,300.00	Ron Streck T-52	66-71-72-72-72-353	2,218.00
Wayne Grady T-18	66-72-70-70-69—347	13,300.00	Gary McCord T-52	68-71-74-72-68353	2,218.00
Tom Kite T-21	67-69-75-68-69348	9,187.86	Wayne Levi	72-68-68-76-69-353	2,218.00
Hal Sutton T-21	68-73-68-71-68-348	9,187.86	Leonard Thompson T-57	71-75-66-69-73354	2,130.00
Jack Renner T-21	67-73-70-69-69—348	9,187.86	Dan Pohl T-57	71-74-69-73-67—354	2,130.00
Philip Blackmar T-21	65-74-70-70-69—348	9,187.86	Pat McGowan T-57	67-76-71-67-73—354	2,130.00
Donnie Hammond T-21	74-71-67-65-71—348	9,187.86	Clarence Rose T-60	71-68-70-71-75-355	2,070.00
Don Pooley T-21	67-74-68-71-68-348	9,187.85	Bobby Wadkins T-60	72-71-70-70-72355	2,070.00
David Frost T-21	69-69-71-72-67-348	9.187.85	J. C. Snead T-60	68-70-73-72-72-355	2,070.00
Mark Lye T-28	70-67-70-72-70—349	6,182.86	Victor Regalado T-63	69-75-69-75-68-356	2,020.00
Howard Twitty T-28	73-70-71-66-69349	6,182.86	Woody Blackburn T-63	68-74-71-70-73-356	2,020.00
Tze-Chung Chen . T-28	67-73-68-69-72-349	6,182.86	Bob Murphy T-65	73-68-70-72-75—358	1,960.00
John Cook T-28	73-71-67-68-70—349	6,182.86	Mark O'Meara T-65	73-70-71-69-75-358	1,960.00
Buddy Gardner T-28	73-68-72-67-69—349	6.182.86	Paul Azinger T-65	65-72-74-72-75358	1,960.00
Lance Ten Broeck, T-28	70-72-70-68-69—349	6,182.85	Mark Hayes T-65	68-75-70-76-69-358	1,960.00
Gary Hallberg T-28	73-69-69-70-68-349	6.182.85	David Lundstrom 69	68-74-72-73-72-359	1,915.00
Andy North T-35	67-72-75-69-67-350	4.583.34	David Ogrin 70	76-73-65-73-75-362	1,900.00
Keith Fergus . T-35	69-74-70-67-70-350	4,583.34			

TOURNAMENT PLAYERS CHAMPIONSHIP

Tournament Players Club, Ponte Vedra, FL Par 36-36—72. Yards: 6,857 Purse: \$900,000 March 28-31, 1985



LEADERS: First round—Hale Irwin, with a five-under par 67, was one stroke ahead of Bernhard Langer, D.A. Weibring, Larry Rinker and Morris Hatalsky. Second round—Weibring, with a second straight 68, was at eight-under par 136 and led by two over Langer and Dan Halldorson. Third round—Weibring, Irwin and Calvin Peete tied for the lead at eight-under par 208. They led by two over Gary Hallberg and Halldorson.

CUT: 75 players at two-over par 146 or better.

PRO-AMATEUR: \$15,000. Individual, Peter Jacobsen, Greg Norman and Woody Blackburn, 69, \$1,250 each. Team, Peter Jacobsen, 52, \$1,500.

WEATHER: Sunny and mild all week with light winds in the morning getting stronger in the afternoon. Near perfect conditions all week. Winds were considerably stronger on Sunday.

Winner: CALVIN PEETE 70-69-69-66-274 \$162,000.00

D.A. Weibring	2	68-68-72-69277	\$97,200.00	Bob Gilder	. T-33	72-74-71-74291	4,654.28
Larry Rinker		68-72-71-70-281	61,200.00	Allen Miller	T-40	71-74-74-73—292	3,154.00
Gary Hallberg		72-71-67-72-282	43,200.00	Mark Pfeil	.T-40	73-72-71-76—292	3,154.00
Hale Irwin	T-5	67-72-69-75-283	34,200.00	Tom Purtzer	T-40	74-69-72-77292	3,154.00
Dan Halldorson	T-5	70-68-72-73283	34,200.00	Jodie Mudd		71-70-75-76-292	3,154.00
Bruce Lietzke		71-72-70-71-284	27,112.50	Mike Reid	T-40	72-74-71-75-292	3,154.00
	T-7	71-72-71-70-284	27,112.50	Mike Nicolette	T-40	77-69-75-71-292	3,154.00
Bernhard Langer		68-70-75-71-284	27,112.50	Ronnie Black	.T-40	69-75-71-77—292	3,154.00
Isao Aoki		70-75-74-65-284	27,112.50	Mike Bright	T-40	72-73-75-72-292	3,154.00
Doug Tewell		75-67-72-71-285	22,500.00	Keith Fergus	.T-40	72-72-75-73—292	3,154.00
Pat McGowan		70-74-70-72-286	20,700.00	Greg Twiggs	T-49	73-72-67-81-293	2,199.00
Craig Stadler		73-70-75-69-287	16,875.00	Richard Zokol	T-49	71-75-70-77293	2,199.00
Bill Rogers		73-72-71-71-287	16,875.00	Greg Norman	T-49	71-71-74-77—293	2,199.00
Payne Stewart		73-70-69-75-287	16,875.00	George Archer	.T-49	72-74-75-72-293	2,199.00
Dan Forsman		74-69-69-75-287	16,875.00	Fred Couples	T-49	73-72-74-74293	2,199.00
Don Pooley		72-72-71-73-288	12,600.00	Mike Donald	T-49	71-71-77-74-293	2,199.00
Mark O'Meara		70-75-72-71-288	12,600.00	Jack Renner	T-55	75-71-72-76-294	2,007.00
Jack Nicklaus		71-70-71-76-288	12,600.00	Lee Trevino	T-55	73-73-70-78-294	2,007.00
	T-17	71-71-74-72-288	12,600.00	Andy North	.T-55	72-72-75-75-294	2,007.00
Jim Dent	T-17	71-74-74-69288	12,600.00	Tom Watson	T-55	71-74-72-77294	2,007.00
Hal Sutton .		76-69-70-74-289	8,640.00	Chris Perry	T-55	72-71-70-81-294	2,007.00
Nick Price		73-69-72-75-289	8,640.00	Gibby Gilbert	T-55	75-70-73-76-294	2,007.00
Brett Upper		72-70-73-74289	8,640.00	Gary Koch	T-55	74-72-76-72-294	2,007.00
Dave Barr		75-70-71-73-289	8,640.00	Jay Haas	.T-55	73-72-75-74294	2,007.00
Ken Brown		75-70-73-71—289	8,640.00	Barry Jaeckel	63	71-73-73-78295	1,926.00
Clarence Rose		75-68-72-75-290	6,255.00	Jerry Pate	T-64	75-70-74-77296	1,872.00
Fuzzy Zoeller	. T-27	72-74-72-72-290	6,255.00	Bobby Wadkins	T-64	69-76-75-76—296	1,872.00
Roger Maltbie	T-27	74-71-70-75-290	6,255.00	Peter Oosterhuis .	.T-64	71-75-75-75296	1,872.00
Joey Sindelar		73-70-71-76-290	6,255.00	Philip Blackmar	.T-64	73-73-79-71—296	1,872.00
Howard Twitty		74-71-73-72-290	6,255.00	Tom Kite	T-64	70-75-75-76296	1,872.00
Ed Fiori	T-27	72-72-73-73290	6,255.00	Denis Watson	T-69	73-69-76-79297	1,791.00
Curtis Strange	T-33	70-73-72-76-291	4,654.29	Arnold Palmer	T-69	74-72-75-76-297	1,791.00
Jim Colbert	T-33	71-73-74-73-291	4,654.29	Ralph Landrum	T-69	73-73-70-81—297	1,791.00
Ray Floyd		75-71-71-74-291	4,654.29	Danny Edwards	T-69	74-72-70-81-297	1,791.00
David Graham	T-33	73-71-76-71-291	4,654.29	Bobby Clampett		74-70-76-78298	1,746.00
Scott Simpson .		73-73-70-75-291	4,654.28	Dan Pohl	. 74	71-73-74-81299	1,728.00
	. T-33	72-71-73-75-291	4,654.28				

GREATER GREENSBORO OPEN

Forest Oaks CC, Greensboro, NC Par: 36-36—72 Yards: 6,984 Purse: \$400,000 April 4-7, 1985



LEADERS: First round—Jeff Sluman shot a six-under par 66 and led by one over Sandy Lyle. Second round—Sluman added a 71 for a seven-under par 137 and still led by one, now over Bobby Clampett. Third round—Raymond Floyd, with a 30-36—66, and Phil Blackmar, with a 68, were tied at four-under par 212. Clampett, Peter Jacobsen and Dan Pohl were tied at 213.

CUT: 77 players at four-over par 149.

PRO-AMATEUR: \$12,500, Individual—Andy Bean, 69, \$1,250. Team—Gary McCord, 55, \$1,250.

WEATHER: Sunny every day, but windy with gusts as high as 30 mph the first two days.

Winner: JOEY SINDELAR 68-76-72-69-285 \$72,000.00

Craig Stadler	T-2	70-74-71-71—286	35,200.00	Russ Cochran T-37	73-74-75-74-296	1,760.00
Isao Aoki		71-69-74-72-286	35,200.00	Danny Edwards T-37	73-75-73-75—296	1,760.00
Corey Pavin		75-70-71-71—287	19,200.00	Phil Hancock T-37	70-74-74-78296	1,760.00
Bill Kratzert		71-74-69-74-288	13.560.00	Andrew Magee T-43	73-76-71-77-297	1.282.67
Doug Tewell		71-72-71-74288	13,560.00	Mark McCumber T-43	74-71-79-73-297	1.282.67
Dan Pohl		68-74-71-75-288	13.560.00	Jim Dent T-43	74-71-77-75—297	1,282.67
Jeff Sluman		66-71-77-74-288	13,560.00	Vance Heafner T-43	71-76-76-74—297	1,282.67
Ed Fiori		74-73-71-70-288	13.560.00	Bobby Wadkins T-43	74-73-72-78-297	1.282.66
Lanny Wadkins	T-10	69-74-72-74-289	9.200.00	Dan Halldorson T-43	74-75-74-74-297	1.282.66
Fuzzy Zoeller	T-10	72-72-74-71-289	9.200.00	Steven Liebler T-49	70-75-76-77-298	998.00
Jodie Mudd		70-75-74-70-289	9,200.00	Brett Upper T-49	73-73-75-77-298	998.00
Nick Faldo		73-73-70-73-289	9.200.00	Robert Lohr T-49	77-71-75-75-298	998.00
Brad Faxon	T-10	71-71-77-70-289	9,200.00	Victor Regalado T-49	74-75-75-74298	998.00
Sandy Lyle	T-15	67-75-73-75-290	7.000.00	Willie Wood T-53	71-77-74-77-299	913.15
Ray Floyd	T-15	70-76-66-78-290	7,000.00	David Frost T-53	72-77-76-74299	913.15
Peter Jacobsen	T-17	74-69-70-78291	6,000.00	Loren Roberts T-53	76-73-74-76-299	913.14
Mark Brooks	T-17	72-72-73-74291	6,000.00	Tommy Nakajima T-53	76-73-69-81-299	913.14
John Cook	T-17	73-71-71-76-291	6,000.00	lan Baker-Finch T-53	73-71-78-77299	913.14
Scott Simpson	T-20	73-73-73-73-292	5,000.00	Rex Caldwell T-53	70-74-78-77-299	913.14
Bob Gilder	T-20	73-71-76-72-292	5,000.00	Ralph Landrum T-53	78-70-75-76299	913.14
Jim Simons	T-22	70-75-72-76-293	3,713.34	Pat McGowan T-60	74-71-75-80-300	848.00
Buddy Gardner		71-74-71-77—293	3,713.34	Dave Stockton T-60	74-73-76-77-300	848.00
Payne Stewart		71-77-72-73-293	3,713.33	Richard Zokol T-60	73-75-73-79-300	848.00
Tommy Valentine		76-73-71-73-293	3,713.33	Ken Green T-60	71-76-74-79-300	848.00
Philip Blackmar		70-74-68-81-293	3,713.33	Woody Blackburn T-60	71-75-77-77—300	848.00
Bobby Clampett		68-70-75-80-293	3,713.33	Fred Couples T-60	72-72-73-83-300	848.00
Peter Oosterhuis		77-71-73-73-294	2,780.00	Barry Jaeckel T-60	74-70-77-79300	848.00
Roger Maltbie		69-73-72-80-294	2,780.00	Joe Inman T-60	74-74-75-77—300	848.00
Andy North		72-74-72-76—294	2,780.00	Dave Eichelberger T-60	72-74-76-78300	848.00
Jim Nelford	VALUE IN COLUMN	70-72-72-80-294	2,780.00	Greg Powers T-69	75-71-77-79-302	800.00
John Mahaffey		74-75-70-76—295	2,264.00	Ron Streck T-69	72-75-81-74-302	800.00
Mike Reid		73-72-76-74-295	2,264.00	Kenny Knox T-69	75-73-75-79-302	800.00
Lance Ten Broeck		71-70-75-79—295	2,264.00	Leonard Thompson T-72	73-76-77-77—303	776.00
Jack Renner		70-75-76-74—295	2,264.00	George Burns T-72	75-73-78-77-303	776.00
Wayne Grady		74-70-72-79—295	2,264.00	Lon Hinkle	71-78-78-76303	776.00
Denis Watson		74-75-73-74—296	1,760.00	Clarence Rose	73-76-77-78-304	760.00
Tom Purtzer		73-73-80-70—296	1,760.00	Jay Haas T-76	74-75-76-81-306	748.00
Andy Bean	T-37	74-74-73-75—296	1,760.00	Mark Hayes T-76	74-75-76-81-306	748.00

THE MASTERS TOURNAMENT

Augusta National GC, Augusta, GA Par: 36-36—72 Yards: 6,905 Purse: \$700,793 April 11-14, 1985



LEADERS: First round—Gary Hallberg shot a four-under par 68 and led by one over Payne Stewart and Ton Vatson. Second round—Stewart, Watson and Craig Stadler were tied at four-under par 140. Hallberg wa lone at 141. Third round—Raymond Floyd, with a three-under par 69, moved in front at four-under par 212 Curtis Strange was alone at 213. Bernhard Langer and Seve Ballesteros were at 214. **CUT:** 60 players (56 pros and 4 amateurs) at 6-over par 150. The cut is to the low 44 players or those within 10 trokes of the lead.

VEATHER: Sunny and pleasant the first two days. Partly cloudy Saturday and Sunday.

Vinner: BERNHARD LANGER 72-74-68-68-282 \$126,000.00

Curtis Strange T-2	80-65-68-71-284	52,267.00	Calvin Peete	75-70-74-74293	4,445.0
Seve Ballesteros T-2	72-71-71-70-284	52,267.00	Joey Sindelar T-31	73-73-75-72293	4,445.0
Ray Floyd T-2	70-73-69-72-284	52,267.00	Hal Sutton T-31	77-69-70-77293	4,445.0
ay Haas 5	73-73-72-67-285	28,000.00	Jerry Haas T-31	76-69-73-75293	
Craig Stadler T-6	73-67-76-70-286	22,663.00	Lennie Clements T-36	75-75-73-71294	3,612.0
ary Hallberg T-6	68-73-75-70-286	22,663.00	Gary Player T-36	71-75-73-75-294	3,612.0
Bruce Lietzke T-6	72-71-73-70-286	22.663.00	Hale Irwin T-36	78-71-73-72294	3,612.0
ack Nicklaus T-6	71-74-72-69-286	22.663.00	Mark Lye T-36	72-73-79-70-294	3,612.0
ee Trevino T-10	70-73-72-72-287	16,800.00	Larry Nelson T-36	73-75-74-72-294	3,612.0
om Watson T-10	69-71-75-72-287	16,800.00	Scott Simpson T-41	71-73-77-74-295	3,010.0
red Couples T-10	75-73-69-70-287	16,800.00	Ronnie Black T-41	74-71-75-75-295	3,010.0
David Graham T-10	74-71-71-71-287	16,800.00	David Edwards T-41	74-72-77-72-295	3,010.0
3III Kratzert T-14	73-77-69-69-288	12,950.00	Jay Sigel T-41	76-71-77-72-296	
ohn Mahaffey T-14	72-75-70-71-288	12,950.00	Charles Coody T-45	72-77-74-73-296	2,660.0
sao Aoki T-16	72-74-71-72-289	11,550.00	Bob Gilder T-45	72-75-81-68296	2,660.00
ary Koch T-16	72-70-73-74-289	11,550.00	Woody Blackburn T-47	78-71-72-77-298	2,115.0
im Thorpe T-18	73-71-72-74290	9,128.00	Jack Renner T-47	72-77-70-79298	2,115.00
anny Wadkins T-18	72-73-72-73-290	9,128.00	Danny Edwards T-47	77-72-71-78298	2,115.00
im Simpson T-18	73-72-75-70-290	9,128.00	Larry Mize T-47	71-75-76-76298	2,115.00
Vayne Levi T-18	75-72-70-73-290	9,128.00	Tommy Nakajima T-45	77-70-78-73-298	2,115.00
Aark McCumber T-18	73-73-79-65-290	9,128.00	Greg Norman T-47	73-72-75-78298	2,115.00
iam Rudolph T-18	70-75-72-73290		George Archer . T-53	73-74-79-73299	1,800.00
Aark O'Meara 24	73-76-72-70-291	7,280.00	Denis Watson T-53	76-72-75-76299	1,800.00
indy Bean T-25	72-74-73-73-292	5,670.00	Scott Hoch T-53	73-76-74-76299	1,800.00
lick Faldo T-25	73-73-75-71-292	5,670.00	Rex Caldwell	73-74-77-77-301	1,760.00
Corey Pavin T-25	72-75-75-70-292	5,670.00	Billy Casper T-57	71-78-74-79-302	1,730.00
landy Lyle T-25	78-65-76-73-292	5,670.00	Ben Crenshaw T-57	70-76-77-79-302	1,730.00
ayne Stewart . T-25	69-71-76-76-292	5,670.00	John Inman 59	70-76-80-77-303	
ohnny Miller T-25	77-68-76-71-292	5,670.00	Bob Eastwood 60	77-72-82-77-308	1,700.00
Sam Torrance T-31	73-73-75-72-293	4,445.00			

SEA PINES HERITAGE CLASSIC

Harbour Town GL, Hilton Head Island, SC Par: 36-35—71 Yards: 6,788

Purse: \$400,000 April 18-21, 1985



LEADERS: First round—Bobby Wadkins shot a six-under par 65 to lead by one over Paul Azinger. Second round—Azinger, with a 67, moved into a tie with Wadkins at nine-under par 133. Bernhard Langer shot a 66 for a 134 total. Third Round—Langer birdied five of last 10 holes for a 69 and a 10-under par score of 203. Danny Edwards was at 204 and Larry Mize and Wadkins were tied at 205.

CUT: 73 players at three-over par 145.

PRO-AMATEUR: \$12,500. Individual—Fuzzy Zoeller, 65, \$1,250. Team—Johnny Miller, 52, \$1,250.

WEATHER: Sunny and very pleasant every day. There was some wind on Thursday and Friday afternoons.

Winner: BERNHARD LANGER 68-66-69-70 — 273 \$72,000.00 (Won playoff with par on first extra hole)

Dobby Working 0	GE 0 70 GB 070	43.200.00	Chi Chi Dodriguez T 27	68-72-71-75—286	1 700 00
Bobby Wadkins 2	65-08-72-68273		Chi Chi Rodriguez T-37		1,760.00
Tim Norris T-3	70-71-66-67—274	23,200.00	Brett Upper T-37	72-68-75-71 — 286	1,760.00
Hal Sutton	72-67-68-67274	23,200.00	Jodie Mudd T-37	68-69-73-76286	1,760.00
Mike Smith	73-67-68-67-275	16,000.00	David Edwards T-37	72-71-69-74—286	1,760.00
Larry Nelson 6	67-69-70-70—276	14,400.00	Ed Fiori T-37	73-68-76-69—286	1,760.00
Dan Pohl T-7	68-67-72-70277	12,050.00	Chris Perry T-43	73-72-70-72—287	1,282.67
Jim Thorpe T-7	67-68-72-70277	12,050.00	Buddy Gardner T-43	68-72-75-72-287	1,282.67
Larry Mize T-7	68-70-67-72—277	12,050.00	Bill Glasson T-43	73-72-72-70-287	1,282.67
Danny Edwards T-7	71-65-68-73—277	12,050.00	Donnie Hammond . T-43	74-67-73-73-287	-1,282.67
Paul Azinger 11	66-67-74-71—278	10,000.00	Brad Fabel T-43	75-69-71-72—287	1,282.66
Hale Irwin 12	67-68-74-70—279	9,200.00	Lon Hinkle T-43	70-74-73-70-287	1,282.66
Craig Stadler T-13	71-66-73-70—280	7,500.00	Denis Watson T-49	73-72-73-70—288	1,024.00
John Mahaffey T-13	74-69-67-70-280	7,500.00	Bobby Clampett T-49	67-73-74-74—288	1,024.00
Don Pooley T-13	71-73-66-70—280	7,500.00	Mike Sullivan T-51	72-72-72-73-289	947.20
Chip Beck T-13	69-72-69-70-280	7,500.00	Dave Barr T-51	70-72-74-73289	947.20
Richard Zokol T-17	71-72-73-66-282	6,000.00	Ralph Landrum T-51	73-72-72-72-289	947.20
Scott Simpson T-17	70-72-71-69-282	6,000.00	John Fought T-51	77-67-72-73-289	947.20
Woody Blackburn T-17	72-68-73-69282	6,000.00	Wayne Grady T-51	71-72-75-71-289	947.20
Larry Rinker T-20	68-71-72-72-283	4,496.00	Tim Simpson T-56	73-70-71-76-290	904.00
Sandy Lyle T-20	72-71-71-69-283	4,496.00	Fuzzy Zoeller T-56	73-72-73-72-290	904.00
Barry Jaeckel T-20	70-70-71-72-283	4,496.00	David Frost T-56	74-71-75-70-290	904.00
Ken Green T-20	71-70-72-70-283	4.496.00	Gene Sauers T-59	70-74-74-73-291	876.00
Mark Hayes T-20	72-71-70-70-283	4.496.00	Frank Conner T-59	73-72-70-76-291	876.00
Joey Sindelar T-25	73-67-73-71-284	3.120.00	Charles Coody T-59	68-73-73-77-291	876.00
Johnny Miller T-25	70-70-71-73-284	3.120.00	Bob Murphy T-59	73-71-73-74291	876.00
Clarence Rose T-25	71-72-73-68284	3,120.00	Victor Regalado T-63	73-71-74-74292	844.00
Pat Lindsey T-25	72-69-72-71284	3.120.00	Gary Koch T-63	77-68-72-75292	844.00
Joe Inman T-25	69-73-72-70-284	3,120.00	Mark Brooks T-63	71-74-72-75292	844.00
Mike Reid T-30	77-68-67-73-285	2.377.15	John Inman T-63	71-74-75-72-292	844.00
Mike Donald T-30	67-73-69-76-285	2,377.15	George Archer 67	72-72-69-79—293	824.00
Doug Tewell T-30	71-69-71-74285	2.377.14	Vance Heafner 68	73-72-76-73-294	816.00
Hubert Green T-30	73-68-72-72—285	2.377.14	Jim Simons T-69	69-75-81-70-295	804.00
Jay Haas T-30	74-70-71-70—285	2.377.14	David Ogrin T-69	71-74-75-75—295	804.00
Scott Hoch T-30	72-69-72-72—285	2.377.14	Loren Roberts71	71-72-77-76-296	792.00
Tom Kite T-30	75-68-71-71—285	2.377.14	Andy North	74-69-82-74-299	784.00
Gary Player T-37	69-74-72-71—286	1,760.00	Mike Bright 73	71-71-82-76—300	
Caty Hayor	00-14-16-11-200	1,700.00	WING DIIGHT	11-11-02-10-300	776.00

HOUSTON OPEN

TPC at The Woodlands The Woodlands, TX Par: 36-36—72 Yards: 7,042

Purse: \$500,000 April 25-28, 1985



LEADERS: First round—Payne Stewart, with a six-under par 66, led by one over Mike Nicolette, Calvin Peete, David Frost and Keith Fergus. Second round—Jim Simons, with a five-under 67 was at eight-under par 136 and held a two stroke advantage over Frost, Stewart, Wayne Levi and Kenny Knox. Third round—Fergus, Stewart and Ray Floyd, at eight-under par 208, held a one stroke advantage over six players.

CUT: 74 players (73 pros, 1 amateur) at even par 144.

PRO-AMATEUR: \$12,500. Individual—Mike Donald, 65, \$1,250; Team—Hale Irwin and Nick Price, 55, \$1,125 each.

WEATHER: Warm and sunny on Thursday, but steady rains on Friday. The start of Friday's round was delayed one and one-half hours and the afternoon was played in steady light rains. The round was suspended at 6:50 p.m. due to darkness with 36 players still on the course. The second round was completed Saturday morning and the weather for the day was warm and muggy. Sunday was warm and sunny.

Winner: RAY FLOYD 69-70-69-69-277 \$90,000.00

Robert Lohr T-2	73-68-70-67-278	44,000.00	Chris Perry T-37	74-70-74-68—286	\$1,950.00
David Frost T-2	67-71-71-69278	44,000.00	Sandy Lyle	73-70-70-73-286	1,950.00
Bob Murphy T-4	71-68-73-67279	19,687.50	Barry Jaeckel T-37	71-73-72-70-286	1,950.00
Payne Stewart T-4	66-72-70-71-279	19,687.50	Jim Simons T-37	69-67-75-75286	1,950.00
Russ Cochran T-4	72-68-69-70-279	19,687.50	Greg Twiggs T-37	70-72-74-70—286	1,950.00
Keith Fergus T-4	67-72-69-71-279	19,687.50	Chip Beck T-37	73-66-71-76-286	1,950.0
Calvin Peete T-8	67-72-71-70—280	15,000.00	Ronnie Black T-37	71-71-73-71-286	1,950.0
Philip Blackmar T-8	69-72-68-71 — 280	15,000.00	Jim Gallagher, Jr T-37	71-73-69-73-286	1,950.00
John Mahaffey T-10	70-70-70-71—281	13,000.00	Buddy Gardner T-37	68-75-70-73-286	1,950.00
Donnie Hammond T-10	70-70-71-70-281	13,000.00	Gary McCord T-48	71-71-71-74—287	1,242.8
Don Pooley T-12	71-71-73-67282	9,214.29	Bill Rogers T-48	71-71-76-69287	1,242.8
Clarence Rose T-12	69-71-71-71-282	9,214.29	Bernhard Langer T-48	70-71-75-71-287	1,242.8
Mark Brooks T-12	70-71-72-69-282	9,214.29	Dan Forsman T-48	72-71-71-73-287	1,242.8
Ken Green T-12	70-72-71-69-282	9,214.29	Mike Hulbert T-48	72-72-70-73-287	1,242.8
Morris Hatalsky T-12	71-73-69-69-282	9,214.28	Ed Fiori T-48	72-72-73-70—287	1,242.8:
Hal Sutton T-12	72-69-71-70-282	9,214.28	Bill Glasson	71-73-70-73-287	1,242.8:
Hale Irwin T-12	70-72-69-71—282	9,214.28	Ralph Landrum T-55	73-68-68-79288	1,135.0
Richard Zokol T-19	71-72-71-69—283	6,060.00	Mike Nicolette T-55	67-74-71-76-288	1,135.0
Bobby Wadkins T-19	69-70-70-74283	6,060.00	Jay Delsing T-55	71-71-73-73288	1,135.0
Gary Koch T-19		6,060.00	Mark Hayes T-55	72-72-70-74288	1,135.0
Wayne Levi T-19	71-67-74-71—283	6,060.00	Jack Renner T-59	75-69-73-72-289	1,105.0
Nick Price	72-70-73-68—283	6,060.00	Leonard Thompson . T-59	70-73-75-71—289	1,105.0
Joey Sindelar T-24	72-71-70-71—284	4,050.00	Steve Elkington T-59	72-71-71-75—289	
Gary Player T-24	70-71-71-72-284	4,050.00	Mark Wiebe T-62	72-71-75-72-290	1,085.0
Philip Parkin T-24	69-75-69-71—294	4,050.00	Ken Brown T-62	68-75-73-74-290	1,085.0
Dave Barr T-24		4,050.00	Willie Brown T-64	72-72-75-72-291	1,060.0
Fred Couples T-24		4,050.00	Paul Azinger T-64	71-71-77-72-291	1,060.0
Wayne Grady T-24		4,050.00	John Cook T-64	74-69-72-76291	1,060.0
Roger Maltbie T-30		2,971.43	Jodie Mudd 67	70-74-71-77—292	1,040.0
Ron Streck T-30		2,971.43	David Graham 68	74-70-72-77—293	1,030.0
Chi Chi Rodriguez T-30		2,971.43	Jerry Pate T-69	73-70-78-74—295	1,010.0
Kenny Knox T-30		2,971.43	Terry Snodgrass T-69	73-71-74-77—295	1,010.0
Mark O'Meara T-30		2,971.43	Brad Faxon T-69	69-75-72-79-295	1,010.C
Richard Fehr T-30		2,971.43	Jeff Hart 72	69-75-74-78296	990.C
Brett Upper T-30		2,971.42	Gil Morgan T-73	75-69-72-82298	975.C
Corey Pavin T-37		1,950.00	Mike Holland T-73	71-73-80-74—298	975.C
Jeff Sluman T-37	70-73-73-70-286	1,950.00			

MONY TOURNAMENT OF CHAMPIONS



La Costa CC, Carlsbad, CA Par: 36-36—72 Yards: 6,911 Purse: \$400,000 May 2-5, 1985

LEADERS: First round—Tom Kite equaled the course-and-tournament record with an eight under par 64 and led by four shots over Fuzzy Zoeller. Second round—Kite added a 72 for an eight-under par 136 and led by one over Lanny Wadkins. Third Round—Kite moved into a three-stroke lead with his 10-under par 206. Scott Simpson was at 209. Zoeller and Wadkins were tied at 210.

PRO-AMATEUR: The 36 pros in the field received equal shares of the \$15,000.

WEATHER: Very pleasant every day, although it was much cooler on Sunday.

Winner: TOM KITE 64-72-70-69-275 \$72,000.00

Mark McCumber 2	69-71-71-70-281	49,000.00
Scott Simpson	72-70-67-73-282	32,500.00
Mark O'Meara T-4	73-73-70-67-283	22,875.00
Fuzzy Zoeller T-4	68-72-70-73-283	22,875.00
Larry Nelson	70-69-72-73284	18,250.00
Ray Floyd T-7	70-75-72-68-285	15,133.34
Craig Stadler	73-71-71-70-285	15,133.33
Lanny Wadkins T-7	69-68-73-75-285	15,133.33
Joey Sindelar 10	70-74-72-70-286	13,100.00
Woody Blackburn 11	71-70-76-70-287	12,100.00
Bill Kratzert T-12	72-71-73-72-288	9,725.00
Bernhard Langer T-12	76-66-72-74-288	9,725.00
Wayne Levi T-12	69-72-73-74-288	9,725.00
Lee Trevino T-12	74-67-74-73-288	9,725.00
Ronnie Black T-16	70-74-71-75-290	7,850.00
Curtis Strange T-16	70-75-72-73-290	7,850.00
Hubert Green T-18	73-73-70-75291	6,666.67
Tom Watson T-18	75-73-73-70-291	6,666.67
Greg Norman T-18	69-76-71-75-291	6,666.66
George ArcherT-21	75-72-71-74-292	5,700.00
Peter Jacobsen T-21	73-72-72-75-292	5,700.00
Jack Nicklaus T-21	74-72-72-74—292	5,700.00
Scott Hoch	74-77-73-70-294	5,200.00
Bob Eastwood	71-75-73-76—295	5,100.00
Denis Watson 26	72-80-69-77-298	5,000.00

BYRON NELSON GOLF CLASSIC

Las Colinas Sports Club, Irving, TX Par: 36-35—71 Yards: 6,982 Purse: \$500,000 May 9-12, 1985



LEADERS: First round—Mac O'Grady shot a course record eight-under par 63 and led by one stroke over Andrew Magee. Second round—O'Grady added a 69 for a 10-under par 132 and his lead was three strokes over Peter Oosterhuis, Buddy Gardner and Bob Eastwood. Third round—O'Grady held his three-stroke lead with a 12-under par 201. Payne Stewart was at 204.

CUT: 79 players at seven-over par 142.

PRO-AMATEUR: \$12,500, Individual-Dan Pohl, 66, \$1,250. Team-Dave Stockton, 52, \$1,250.

WEATHER: Thursday and Friday mostly sunny. Saturday, overcast most of the day. There was a one-hour, 43-minute suspension due to lightning, starting at 11:15 a.m. Sunday, mostly sunny.

Winner: BOB EASTWOOD 69-66-70-67—272 \$90,000.00 (Won playoff with bogey on first extra hole).

Payne Stewart 2	67-71-66-68-272	54,000.00	Bob Tway	T-38	71-69-68-76-284	1,950.00
Tom Watson	67-69-73-66-275	29,000.00	John Adams	T-38	73-68-70-73-284	1,950.00
Mac O'Grady T-3	63-69-69-74-275	29,000.00	Hubert Green		72-70-68-74284	1,950.00
Lee TrevinoT-5	70-71-69-67-277	18,250.00	Bobby Clampett	T-38	74-66-70-74284	1,950.00
Chi Chi Rodriguez T-5	72-70-69-66277	18,250.00	Dan Halldorson	T-38	67-71-76-70-284	1,950.00
Craig Stadler T-5	67-70-69-71-277	18,250.00	David Edwards	.T-38	72-67-72-73284	1,950.00
Robert Lohr T-8	73-69-66-70-278	14,000.00	Peter Oosterhuis	T-47	66-69-72-78285	1,268.75
Ron Streck T-8	71-67-71-69-278	14,000.00	Thomas Lehman .	T-47	69-71-69-76285	1,268.75
Philip Blackmar T-8	69-73-70-66-278	14,000.00	Roger Maltbie	T-47	70-72-72-71-285	1,268.75
Russ Cochran T-8	71-67-71-69-278	14,000.00	Howard Twitty	T-47	69-73-71-72-285	1,268.75
Tom Sieckmann T-12	69-68-69-73-279	10,500.00	lan Baker-Finch		69-71-69-76-285	1,268.75
George Archer T-12	73-68-68-70-279	10,500.00	Morris Hatalsky	T-47	71-71-67-76—285	1,268.75
John Cook T-12	66-70-73-70279	10,500.00	Gibby Gilbert	T-47	72-67-75-71—285	1,268.75
Joe Inman T-15	67-70-70-73280	8,500.00	Dave Eichelberger.	.T-47	70-71-71-73—285	1,268.75
Chris Perry T-15	71-71-69-69-280	8,500.00	Jim Nelford	T-55	74-68-70-74-286	1,120.00
Buddy Gardner T-15	67-68-73-72-280	8,500.00	Mike Smith	T-55	71-71-72-72—286	1,120.00
D. A. Weibring T-18	68-71-72-70-281	6,520.00	Rafael Alarcon	.T-55	71-67-75-73—286	1,120.00
Kenny Knox T-18	69-73-70-69281	6,520.00	Dave Barr	T-55	70-72-73-71—286	1,120.00
Bill Kratzert T-18	67-70-71-73281	6,520.00	Ronnie Black	.T-55	69-69-74-74286	1,120.00
Tony Sills	68-69-70-74281	6,520.00	Rex Caldwell	T-55	67-71-75-73—286	1,120.00
Tom Kite T-18	69-69-74-69-281	6,520.00	Donnie Hammond	.T-55	67-75-71-73—286	1,120.00
Ken Green T-23	69-71-72-70-282	4,214.29	Jeff Sluman	T-62	69-69-79-70-287	1,070.00
Andrew MageeT-23	64-74-70-74282	4,214.29	Jodie Mudd	T-62	66-71-73-77—287	1,070.00
Pat McGowan T-23	71-70-70-71-282	4,214.29	John Fought	T-62	70-71-74-72-287	1,070.00
Dan Forsman T-23	69-68-70-75-282	4,214.29	Steven Liebler	. 65	69-73-72-74288	1,050.00
Mike Holland T-23	65-75-69-73-282	4,214.28	Nick Price	T-66	68-71-73-77—289	1.025.00
David Thore T-23	70-70-69-73-282	4,214.28	Mike Nicolette		66-76-74-73-289	1,025.00
George Burns T-23	68-72-69-73-282	4,214.28	Mike Peck	T-66	71-68-74-76-289	1,025.00
Hal Sutton T-30	70-71-71-71-283	2,906.25	Mark Brooks	T-66	70-70-77-72—289	1,025.00
Mark Lye T-30	70-70-71-72-283	2,906.25	Vance Heafner	T-70	68-74-72-76-290	995.00
Gary McCord T-30	67-70-71-75-283	2,906.25	Ed Fiori	T-70	70-70-75-75—290	995.00
Al Geiberger T-30	68-69-72-74283	2,906.25	Curt Byrum	72	70-72-73-78293	980.00
Mark Calcavecchia T-30	72-69-72-70-283	2,906.25	Dennis Trixler	.T-73	72-69-74-79-294	965.00
Jim Colbert T-30	72-68-71-72-283	2,906.25	Pat Lindsey .	T-73	74-68-76-76-294	965.00
Danny Edwards T-30	68-74-70-71-283	2,906.25	Barry Jaeckel		69-73-77-76-295	950.00
Keith Fergus T-30	67-71-67-78-283	2,906.25	Tom Byrum	T-76	70-67-77-82-296	935.00
Robert Wrenn T-38	66-72-72-74284	1,950.00	Mark Hayes	T-76	70-72-80-74—296	935.00
Mark Wiebe T-38	67-70-72-75-284	1,950.00	Lanny Wadkins		71-68-78-80-297	920.00
Tim Simpson T-38	71-69-72-72-284	1,950.00				

COLONIAL NATIONAL INVITATION

Colonial CC, Fort Worth, Texas Par: 35-35—70 Yards: 7,116 Purse: \$500,000 May 16-19, 1985



LEADERS: First round—Corey Pavin, Mark O'Meara, Jim Thorpe and Willie Wood were tied at four-under par 66. There were five players tied at 67. **Second round**—Pavin added a 64 for a tournament record 10-under par 130 (previous record was 131). O'Meara was four strokes behind at 134. **Third round**—Pavin shot a 68 and equaled the tournament record with a total of 12-under par 198. He led by five over Bob Murphy, Scott Hoch and Bill Glasson. Joey Sindelar shot a course record eight-under par 62.

CUT: 72 players (71 pros, and 1 amateur) at three-over par 143.

PRO-AMATEUR: \$12,500, Individual-Fred Couples, Chi Chi Rodriguez, 65, \$1,125. Team—Larry Rinker, 54, \$1,250.

WEATHER: Very pleasant with little wind Thursday and Friday. Some light showers on Saturday. Sunday, very pleasant.

1	Winner: COREY PAV	/IN 66-64-68-6	8266	\$90,000.00		
ı	Bob Murphy2	68-70-65-67-270	54,000.00	Don Pooley T-35	73-68-71-69-281	2,464.80
ı	Scott Hoch 3	69-68-66-69272	34,000.00	Donnie Hammond T-35	70-68-71-72-281	2,464.80
1	Mark O'MearaT-4	66-68-71-68273	22,000.00	Doug Tewell T-40	71-71-68-72-282	1,900.00
ı	Nick Price T-4	69-70-70-64-273	22,000.00	Bobby Wadkins T-40	69-69-71-73-282	1,900.00
ı	Larry Mize 6	71-70-65-68-274	18,000.00	Russ Cochran T-40	71-70-73-68-282	1,900.00
ı	Joey Sindelar T-7	71-72-62-70-275	15,062.50	Danny Edwards T-40	74-69-65-74282	1,900.00
ı	Willie Wood T-7	66-69-72-68-275	15.062.50	David Edwards T-40	70-71-67-74—282	1,900.00
1	Buddy Gardner T-7	68-70-68-69-275	15,062.50	Dan Halldorson T-40	68-67-75-72-282	1,900.00
1	John Mahaffey T-7	70-66-71-68-275	15,062.50	Tommy Nakajima T-46	70-67-74-72—283	1,500.00
1	Tim Norris T-11	69-66-70-71-276	11,000.00	Bruce Lietzke T-46	70-73-66-74—283	1,500.00
ı	D. A. Weibring T-11	73-67-68-68-276	11,000.00	John Adams T-48	70-69-75-70-284	1,290.00
ı	Mike Smith T-11	67-69-74-66-276	11,000.00	Andy Bean T-48	72-68-73-71-284	1,290.00
ı	Mike Donald T-11	68-68-68-72-276	11,000.00	Jim Nelford T-48	74-69-72-69-284	1,290.00
1	Hal Sutton T-15	70-68-67-73-278	8,250.00	Charles Coody T-48	69-73-72-70—284	1,290.00
J	Larry Nelson T-15	70-68-71-69-278	8,250.00	Dave Stockton T-52	70-69-70-76-285	1,143.34
1	Lee Trevino T-15	70-69-68-71-278	8,250.00	George Archer T-52	72-68-70-75—285	1,143.34
ı	Mark Pfeil T-15	71-67-72-68-278	8,250.00	Ralph Landrum T-52	71-70-72-72—285	1,143.34
ı	Mike Reid T-19	72-67-69-71-279	5,642.86	Ian Baker-Finch T-52	71-71-69-74—285	1,143.33
ı	Keith Fergus T-19	72-70-68-69279	5,642.86	Dave Barr T-52	72-71-72-70—285	1,143.33
1	Ray Floyd T-19	72-66-70-71—279	5,642.86	David Graham T-52	67-70-74-74285	1,143.33
ı	Lon Hinkle	68-69-71-71-279	5,642.86	Gary Hallberg T-52	69-68-75-73-285	1,143.33
1	Bill Kratzert T-19	68-70-70-71-279	5,642.86	Gil Morgan T-52	71-72-69-73—285	1,143.33
ı	Payne Stewart T-19	71-71-66-71-279	5,642.85	Tom Kite T-52	72-71-69-73—285	1,143.00
1	Peter Jacobsen T-19	67-73-69-70-279	5,642.85	Chi Chi Rodriguez T-61	68-74-71-73—286	1,080.00
J	Tim Simpson T-26	69-73-71-67—280	3,402.89	Larry Rinker T-61	70-72-71-73—286	1,080.00
1	Jim Thorpe T-26	66-72-69-73-280	3,402.89	Tom Purtzer T-61	69-71-74-72—286	1,080.00
ı	Chip Beck	67-70-68-75—280	3,402.89	Steve Elkington T-61	73-68-74-71—286	
1	Rex Caldwell T-26	70-68-71-71—280	3,402.89	Tony Sills	70-70-75-72—287	1,045.00
1	Roger Maltble T-26	69-69-70-72280	3,402.89	George Burns T-65	71-69-75-72-287	1,045.00
ı	Gibby Gilbert T-26	71-72-69-68280	3,402.89	Curtis Strange T-65	72-69-70-76-287	1,045.00
ı	Bill Glasson T-26	68-71-64-77—280	3,402.89	Vance Heafner T-65	73-70-71-73-287	1,045.00
1	Mac O'Grady T-26	68-70-74-68280	3,402.89	John Cook T-69	69-71-74-74—288	1,010.00
1	Paul Azinger T-26	70-67-70-73280	3,402.88	Fred Couples T-69	73-68-77-70—288	1,010.00
ı	Ron Streck	68-69-69-75-281	2,464.80	Robert Lohr T-69	73-69-71-75288	1,010.00
1	Howard Twitty T-35	72-69-72-68281	2,464.80	Pat McGowan72	67-76-71-75—289	990.00
1	Tom Watson T-35	74-66-73-68281	2,464.80			

MEMORIAL TOURNAMENT

Muirfield Village GC, Dublin, Ohio Par: 36-36-72 Yards: 7,106 Purse: \$579,230 (official) May 23-26, 1985



LEADERS: First round—Lon Hinkle and Jim Simons shot five-under par 67s and led by one over Hale Irwin and Dave Barr. Second round—Irwin added a 68 for an eight-under par 136. He led by four over Barr, Nick Price and BIII Kratzert. Third round—Wadkins played the last five holes in four-under par for a 67 on the round and an eight-under par 208. He led by one over Irwin.

CUT: 72 players (71 pros and one amateur) at six-over par 150.

PRO-AMATEUR: \$12,500. Individual—Mark O'Meara and Jim Thorpe, 67, \$1,125. Team—Mike Reid, 55, \$1,250

WEATHER: Pleasant every day with gusty winds on Thursday and Sunday.

Winner: HALE IRWIN 68-68-73-72-281 \$100,000.00

to the way of	00 70 07 74 000	#00.000.00	Mike Reid T-38	77-71-71-76-295	2.890.00
Lanny Wadkins 2	69-72-67-74282	\$60,000.00	Andy Bean T-38	74-74-73-295	2,890.00
Bill Kratzert	69-71-71-73284	37,780.00	Jim Nelford T-38	74-74-76-71—295	2,890.00
George Burns T-4	72-74-71-69286	22,963.34	Denis Watson T-41	76-74-71-75-296	2.500.00
Corey Pavin	72-74-70-70-286	22,963.33	Calvin Peete T-41	74-74-69-79-296	2.500.00
Keith Fergus T-4	73-72-69-72-286	22,963.33		74-76-70-76-296	2,500.00
Bill Rogers 7	73-70-70-74287	18,610.00	Morris Hatalsky T-41	72-72-78-74296	2,500.00
Jack Renner T-8	76-73-70-69288	16,665.00	Mark Lye T-41	76-72-72-77-297	2,014.00
Gil Morgan	70-72-75-71—288	16,665.00	Craig Stadler T-45		2,014.00
Mark O'Meara T-10	70-74-70-75—289	12,856.00	John Cook T-45	77-71-76-73—297	2.014.00
Doug Tewell T-10	71-71-74-73—289	12,856.00	Fred Couples T-45	71-78-73-75297	
Paul Azinger T-10	74-74-74-67—289	12,856.00	Tim Norris	73-74-75-75297	2,014.00
Lon Hinkle T-10	67-75-71-76-289	12,856.00	Johnny Miller T-45	76-74-73-74297	2,014.00
Roger Maltbie T-10	72-70-72-75-289	12,856.00	Joey Sindelar T-50	74-72-77-75—298	1,742.50
Scott Hoch T-15	69-73-72-76-290	9,833.34	Nick Faldo T-50	74-75-77-72—298	1,742.50
Jim Simons	67-77-71-75-290	9,833.33	Dan Forsman	71-77-75-75—298	1,742.50
Bob Murphy T-15	70-72-76-72-290	9,833.33	Buddy Gardner T-50	75-74-70-79—298	1,742.50
D.A. Weibring T-18	72-74-73-72291	7,390.00	Tommy Nakajima T-54	74-74-73-78299	1,638.75
Payne Stewart T-18	71-70-75-75291	7,390.00	Ronnie Black T-54	74-70-74-81-299	1,638.75
Willie Wood T-18	73-70-73-75-291	7,390,00	Russ Cochran T-54	72-75-75-77—299	1,638.75
Andy North T-18	72-72-75-291	7.390.00	David Graham T-54	73-70-76-80-299	1,638.75
Ray Floyd T-18	72-74-71-74—291	7.390.00	Jack Nicklaus T-54	71-76-74-78299	1,638.75
Hubert Green T-18	72-74-69-76-291	7,390.00	Robert Lohr T-54	71-74-77-77-299	1,638.75
	72-75-70-75-292	4,785.72	Mack McCumber T-54	74-75-75-75299	1,638.75
Hal SuttonT-24	74-70-73-75-292	4,785.72	Mac O'Grady T-54	77-73-71-78299	1.638.75
Peter Jacobsen T-24	76-71-69-76—292	4,785.72	Philip Blackmar 62	72-76-75-77-300	1,590.00
Pat McGowanT-24	73-73-72-74—292	4,785.71	Larry Rinker 63	73-76-76-76301	1,580.00
Brett Upper T-24		4,785.71	Mike Bright T-64	77-73-74-78—302	1,550.00
Dan Pohl	73-73-70-76292		Lou Graham T-64	72-75-75-80-302	1.550.00
Jim Colbert T-24	73-75-70-74—292	4,785.71	Jav Haas T-64	73-75-75-79-302	1.550.00
John Mahaffey T-24	73-77-69-73—292	4,785.71	Gary Hallberg T-64	71-76-74-81-302	1,550.00
Curtis Strange T-31	74-72-74-73—293	3,833.34	Loren Roberts T-68	73-71-80-79303	1,515.00
Tom Purtzer. T-31	76-71-72-74—293	3,833.33		76-74-70-83-303	1,515.00
Dan Halldorson T-31	74-69-73-77—293	3,833.33	Larry Nelson T-68		1,515.00
Tim Simpson T-34	69-73-73-79294	3,320.00	lan Baker-Finch70	76-74-79-75—304	
Nick Price T-34	73-67-76-78-294	3,320.00	Mark McNulty71	74-73-77-84—308	1,500.00
Tom Watson T-34	75-72-76-71—294	3,320.00	Randy Sonnier	71-74-83-83-311	
Dave Barr T-34	68-72-74-80-294	3,320.00			

KEMPER OPEN

Congressional CC, Bethesda, MD Par: 36-36-72 Yards: 7,173 Purse: \$500,000 May 30-June 2, 1985



LEADERS: First round—Hale Irwin, with a 66, led by two over David Lundstrom, Peter Oosterhuis, Barry Jaeckel and George Archer. Second Round—Archer, who shot 69, was at seven-under 137, one ahead of Larry Mize. Third Round—Larry Mize, with a 68, was at 10-under 206, four ahead of Corey Pavin, who also shot 68.

CUT: 81 players at three-over par 147 or better.

PRO-AMATEUR: \$12,500. Individual—Lanny Wadkins, Willie Wood, Bobby Wadkins, 69, \$1,041.67 each. Team—George Archer, Mike Sullivan, Greg Norman, 56, \$1,041.67 each.

WEATHER: Sunny and pleasant every day but Friday. Steady rain through morning on Friday but no delay.

Winner: BILL GLASSON 72-70-70-66—278 \$90,000.00

Corey Pavin	72-70-68-69279	\$44,000.00	Barry Jaeckel T-39	68-72-76-75-291	1.950.00
Larry Mize	70-68-68-73-279	44,000.00	Peter Oosterhuis T-39	68-77-73-73291	1,950.00
Curtis Strange T-4	70-72-74-65-281	22,000.00	Gary McCord T-39	74-71-74-72291	1.950.00
Willie Wood T-4	69-71-74-67-281	22.000.00	Vance Heafner T-39	74-73-73-71291	1,950.00
Greg Norman 6	73-70-73-66-282	18,000.00	David Ogrin T-46	72-73-75-72292	1,360.00
Jeff Sluman T-7	71-70-72-70-283	16,125.00	Greg Powers T-46	70-74-74-74-292	1,360,00
Lanny Wadkins T-7	71-73-73-66283	16,125.00	Mike Nicolette T-46	73-73-75-71292	1,360.00
Robert Wrenn T-9	70-74-72-68284	13,500.00	Nick Price T-46	72-70-75-75292	1,360,00
George Archer T-9	68-69-75-72-284	13,500.00	Chris Perry T-46	74-73-73-72-292	1,360.00
Dave Barr T-9	71-72-73-68-284	13,500.00	Jim Dent T-46	74-73-72-73-292	1,360.00
Craig Stadler T-12	69-77-71-68-285	10,500.00	Doug Tewell T-52	70-71-72-80293	1,172.50
John Mahaffey T-12	69-75-73-68-285	10,500.00	Mark Pfeil	71-74-75-73293	1,172.50
Ronnie Black T-12	70-77-73-65-285	10,500.00	Andy Bean T-52	69-73-74-77-293	1,172.50
Hal Sutton	72-71-71-72-286	9,000.00	George Burns T-52	72-73-74-74293	1,172.50
Pat McGowan T-16	69-77-69-72-287	7,750.00	Payne Stewart T-56	71-73-78-72-294	1,115.00
Jim Simons T-16	73-73-71-70-287	7,750.00	Howard Twitty T-56	69-75-77-73-294	1,115.00
Lon Hinkle T-16	71-70-73-73-287	7,750.00	Robert Lohr T-56	74-72-75-73294	1,115.00
Chip Beck T-16	71-76-72-68-287	7,750.00	Tze-Chung Chen T-56	73-74-70-77-294	1,115.00
Bob Tway T-20	75-68-76-70-289	5,043.75	Bobby Clampett T-56	74-72-75-73-294	1,115.00
Jim Nelford T-20	69-74-68-78-289	5,043.75	Mike Hulbert T-56	72-74-80-68294	1,115.00
Mark Calcavecchia T-20	74-71-75-69-289	5,043.75	Greg Twiggs T-62	71-76-74-74295	1,055.00
Dan Halldorson T-20	73-72-74-70-289	5,043.75	Mark Wiebe T-62	74-71-76-74-295	1,055.00
Donnie Hammona T-20	69-74-70-76-289	5,043.75	Joey Sindelar T-62	73-71-77-74295	1,055.00
Lennie Clements T-20	72-70-69-78-289	5,043.75	Jim Booros T-62	73-73-77-72295	1,055.00
Mike Donald T-20	74-72-71-72-289	5,043.75	Peter Jacobsen T-62	72-73-76-74295	1,055.00
Buddy Gardner T-20	72-73-74-70-289	5,043.75	Tony Deluca T-62	73-74-77-71—295	1,055.00
Dan Pohl T-28	75-70-75-70-290	2,986.37	Scott Simpson T-68	71-76-75-74—296	1,015.00
Jodie Mudd T-28	72-71-75-72-290	2,986.37	Wayne Grady T-68	71-74-77-74—296	1,015.00
Ken Green T-28	71-74-77-68-290	2,986.37	Stuart Smith T-70	72-75-77-73—297	995.00
Russ Cochran T-28	69-78-74-69-290	2,986.37	Nick Faldo T-70	73-72-76-76297	995.00
Tom Purtzer T-28	71-73-73-73-290	2,986.36	Ralph Landrum T-72	74-73-77-74-298	975.00
Mike Reid T-28	70-74-76-70-290	2,986.36	Gil Morgan T-72	74-71-78-75-298	975.00
Hale Irwin T-28	66-75-73-76-290	2,986.36	Dennis Trixler T-74	70-75-77-77—299	940.00
Steve Jones T-28	73-74-71-72-290	2,986.36	Loren Roberts T-74	72-73-76-78-299	940.00
David Lundstrom T-28	68-74-78-70-290	2,986.36	Frank Conner T-74	71-76-76-76299	940.00
J.C. Snead	71-72-73-74—290	2,986.36	Dave Eichelberger T-74	77-69-78-75—299	940.00
Mark Brooks T-28	74-73-67-76-290	2,986.36	Thomas Lehman T-74	71-76-79-73—299	940.00
Richard Zokol T-39	73-71-74-73-291	1,950.00	Victor Regalado 79	76-71-81-74—302	910.00
Joe Inman T-39	74-72-74-71-291	1,950.00	Lou Graham 80	74-72-78-79—303	900.00
Ivan Smith T-39	73-72-78-68-291	1,950.00	John Yancey 81	69-76-84-82-311	890.00

MANUFACTURERS HANOVER WESTCHESTER CLASSIC

Westchester CC, Harrison, NY Par: 36-35-71 Yards: 6,722 Purse: \$500,000 June 6-9, 1985

LEADERS: First round—George Burns and Ernie Gonzalez shot five under par 66s and led by one over Woody Blackburn. Second round—Burns added another 66 for a 10-under par 132. Roger Maltbie (34-29—63) was at 133. Third round—Maltbie birdied final hole to tie Burns at eight-under par 205. Clarence Rose was alone at 206.

CUT: 78 players at three-over par 145.

PRO-AMATEUR: Play halted at mid-day by heavy rain. Players received equal shares, \$240.39.

WEATHER: Very pleasant Thursday and Friday. Saturday, rain in morning but cloudy rest of the day. Sunday, mostly cloudy.

Winner: ROGER MALTBIE 70-63-72-70 — 275 \$90,000.00 (Won playoff with birdie on first extra hole).

George BurnsT-2	66-66-73-70 - 275	44,00.00	Mike Donald T-36	70-67-72-78 - 287	2,304.00
Raymond Floyd T-2	69-72-69-65 - 275	44,000.00	David Frost T-36	71-71-75-70 - 287	2,304.00
Mark Wiebe 4	68-72-70-67 - 277	24,000.00	Gary Koch T-42	72-73-73-70 288	1,900.00
Willie Wood 5	72-66-71-70 - 279	20,000.00	Jack Renner T-42	75-68-72-73 - 288	1,900.00
Peter Jacobsen 6	74-68-69-69-280	18,000.00	Mark LyeT-44	69-73-75-72-289	1,554.00
J.C. Snead	70-68-72-71 - 281	15,583.34	Andrew Magee T-44	69-72-76-72 - 289	1,554.00
Barry Jaeckel T-7 .	72-69-69-71 281	15,583.33	Jeff Sluman T-44	72-73-75-69 - 289	1,554.00
Wayne Levi T-7	72-71-65-73 - 281	15,583.33	Thomas Lehman T-44	74-71-72-72-289	1,554.00
Don Pooley T-10	68-74-70-70 - 282	13,000.00	Chris Perry T-44	72-73-73-71 - 289	1,554.00
Tony Sills T-10	70-71-71-70-282	13,000.00	Brett Upper T-49	72-70-71-77 - 290	1,247.50
Crain Stadler T-12	71-71-70-283	8,937.50	Loren Roberts T-49	70-74-74-72-290	1,247.50
Clarence RoseT-12	70-66-70-77 - 283	8,937.50	John AdamsT-49	72-73-73-72-290	1,247.50
Mike McCullough T-12	72-70-68-73 - 283	8,937.50	Jay Haas T-49	71-73-72-74 - 290	1,247.50
Joey Sindelar T-12	71-70-66-76-283	8,937.50	Skeeter Heath T-53	74-67-75-75 - 291	1,157.50
David GrahamT-12	73-68-72-70 - 283	8,937.50	Scott Simpson T-53	74-71-71-75-291	1,157.50
Donnie Hammond T-12	75-69-68-71 - 283	8,937.50	Bill Britton T-53	74-69-74-74 - 291	1,157.50
Mike Smith T-12	72-69-72-70 - 283	8,937.50	Dan Forsman T-53	71-70-74-76-291	1,157.50
Jim Gallagher, Jr T-12	73-72-71-67 - 283	8,937.50	Pat McGowan T-57	70-71-78-73 - 292	1,115.00
Bob Tway T-20	72-69-70-73 - 284	5,620.00	Calvin Peete T-57	68-74-75-75-292	1,115.00
Steven Liebler, T-20	71-73-69-71 - 284	5,620.00	Bobby Clampett T-57	72-72-75-73 - 292	1,115.00
Corey Pavin T-20	72-71-70-71 - 284	5,620.00	James Hallet T-57	75-70-76-71 - 292	1,115.00
Woody Blackburn T-20	67-71-73-73 - 284	5,620.00	Lance Ten Broeck T-61	69-76-76-72 - 293	1,080.00
Richard FehrT-20	73-69-71-71 - 284	5,620.00	John Deforest T-61	68-70-75-80 - 293	1,080.00
Mark Hayes T-25	73-69-74-69 - 285	3,900.00	Jay DelsingT-61	72-72-74-75 – 293	1,080.00
Lon Hinkle T-25	70-75-72-68 - 285	3,900.00	Bobby Nichols T-64	72-70-75-77 - 294	1,055.00
Wayne Grady T-25	68-70-73-74 - 285	3,900.00	Ed Fiori T-64	74-69-75-76 294	1,055.00
Lennie Clements T-25	70-73-76-76 - 285	3,900.00	Howard Twitty T-66	75-70-76-74 - 295	1,030.00
Jim Colbert T-25	70-70-73-72 285	3,900.00	Robert WrennT-66	72-73-79-71 — 295	1,030.00
Fuzzy Zoeller T-30	73-70-73-70 – 286	3,037.67	Jim Albus T-66	75-70-77-73 – 295	1,030.00
Tim SimpsonT-30	70-73-69-74 — 286	3,037.67	Tom Jenkins69	74-71-74-77 - 296	1,010.00
Terry Snodgrass T-30	71-70-71-74 - 286	3,037.67	Bob Murphy T-70	70-73-74-80 297	990.00
Danny Edwards T-30	73-68-70-75 - 286	3,037.67	Kenny Knox T-70	73-70-81-73 - 297	990.00
Mike Reid T-30	73-71-67-75 – 286	3,037.66	Tim NorrisT-70	71-70-80-76—297	990.00
Tom Kite	75-69-74-68 286	3,037.66	Jerry PateT-73	75-70-79-74 - 298	965.00
Mick Soli	69-73-72-73 - 287	2,304.00	Steve PateT-73	71-73-79-75 - 298	965.00
Dennis Trixler T-36	75-69-70-73 - 287	2,304.00	Richard Zokol 75	73-71-77-78 - 299	950.00
Gene Sauers T-36	72-71-69-75 - 287	2,304.00	Fred Couples T-76	72-72-82-74 – 300	935.00
Tze-Chung Chen T-36	73-70-71-73 - 287	2,304.00	Ernie Gonzalez T-76	66-78-83-73 - 300	935.00

UNITED STATES OPEN

Oakland Hills CC, Birmingham, MI Par: 35-35-70 Yards: 6,996 Purse: \$650,000 June 13-16, 1985



LEADERS: First round—T.C. Chen equaled the competitive course record with a five-under par 65 to lead by one over Fred Couples. Second round—Chen added a 69 for a six-under par 134 and a one-stroke lead over Jay Haas and Andy North. Third round—Chen remained in the lead with another 69 for a seven-under par 203. North was at 205 and Dave Barr at 208.

CUT: 66 players (64 pros and 2 amateurs) at six-over par 146. (Cut is to low 60s and ties or those within 10 strokes of the leader.

WEATHER: Thursday, bad weather late and there was a 15-minute delay due to lightning starting at 7:05. It was cloudy and windy all day. Friday, mostly sunny. Saturday, rain all day. Sunday, partly sunny.

Winner: ANDY NORTH 70-65-70-74-279 \$103,000.00

Denis Watson T-2	72-65-73-70 - 280	\$39,185.00	Jim ThorpeT-34	73-69-74-73 - 289	4,994.00
Dave BarrT-2	70-68-70-72-280	39,185.00	Skeeter Heath T-34	70-70-77-72 - 289	4,994.00
Tze-Chung ChenT-2	65-69-69-77 - 280	39,185.00	Scott Hoch T-34	73-72-71-73 - 289	4,994.00
Lanny WadkinsT-5	70-72-69-70-281	18,458.67	Scott Verplank T-34	77-69-74-69 - 289	Amateur
Payne Stewart T-5	70-70-71-70-281	18,458.67	Larry NelsonT-39	71-71-77-71 - 290	4,433.40
Steve Ballesteros T-5	71-70-69-71 281	18,458.66	John Mahaffey T-39	72-70-75-73 290	4,433.40
Johnny Miller8	74-71-68-69 - 282	14,921.00	Larry Mize T-39	72-73-70-75 - 290	4,433.40
Fuzzy Zoeller T-9	71-69-72-71 - 283	12,439.75	Fred Couples T-39	66-78-73-73 - 290	4,433.40
Corey Pavin T-9	72-68-73-70-283	12,439.75	Bill Glasson T-39	70-71-75-74 - 290	4,433.40
Jack Renner T-9	72-69-72-70-283	12,439.75	Ronnie Black T-44	71-69-76-75-291	3,996.50
Richard Fehr T-9	69-67-73-74-283	12,439.75	Danny Edwards T-44	72-86-73-77-291	3,996.50
Tom Kite	69-70-71-74 - 284	10,738.00	Tim Simpson T-46	74-72-72-74 - 292	3,496.17
Hale Irwin14	73-72-70-70 285	10,237.00	Wayne Levi T-46	75-71-70-76-292	3,496.17
Greg Norman T-15	72-71-71-72-286	8,397.50	Bobby Wadkins T-46	72-69-75-76 - 292	3,496.17
Don Pooley T-15	73-69-73-71 - 286	8,397.50	Frank ConnerT-46	74-68-77-73 - 292	3,496.17
Scott Simpson T-15	73-73-68-72 - 286	8,397.50	Jeff Sanders T-46	71-75-73-73-292	3,496.16
Mark O'Meara T-15	72-67-75-72 - 286	8,397.50	Ed Fiori	72-71-76-73-292	3,496.16
Joey Sindelar T-15	72-72-69-73 286	8,397.50	Dick Mast T-52	71-71-77-74 - 293	2,887.00
Tony Sills T-15	75-70-71-70-286	8,397.50	Rafael Alarcon T-52	73-72-72-76-293	2,887.00
Andy Bean T-15	69-72-73-72 - 286	8,397.50	Morris Hatalsky T-52	71-72-77-73 - 293	2,887.00
Jay Haas T-15	69-66-77-74-286	8,397.50	Bill Israels T-52	71-72-75-75 - 293	2,887.00
Tom Sieckmann T-23	73-73-70-71 - 287	6,344.63	Peter Oosterhuis 56	73-71-76-74 - 294	2,698.00
Hal Sutton T-23	74-71-74-68 287	6,344.63	Brad Faxon 57	71-72-77-75 - 295	2,667.00
Ray Floyd T-23	72-67-73-75 - 287	6,344.63	Lee Rinker T-58	74-69-75-78 - 296	2,606.34
David Graham T-23	73-72-74-68 - 287	6,344.63	Ken Mattiace T-58	74-72-73-77 – 296	2,606.33
Mike Reid T-23	69-75-70-73 - 287	6,344.62	Gene Sauers T-58	70-73-80-73 - 296	2,606.33
Gil Morgan T-23	71-72-72-72-287	6,344.62	Bob Eastwood T-61	72-73-80-74 - 299	2,550.50
David Frost T-23	74-68-74-71 - 287	6,344.62	Ken Green T-61	73-73-79-74 - 299	2,550.50
Fred FunkT-23	75-70-72-70-287	6,344.62	Jeff Grygiel 63	73-70-76-81 - 300	2,549.00
Bruce Leitzke T-31	72-71-74-71 - 288	5,431.00	Curt ByrumT-64	71-75-80-76 - 302	2,548.00
Curtis StrangeT-31	71-68-76-73 - 288	5,431.00	Jay Sigel T-64	76-69-78-79 - 302	Amateur
Peter Jacobsen T-31	71-73-72-72-288	5,431.00	Gregory Chapman 66	75-71-80-78 - 304	2,547.00
Loren Roberts T-34	74-71-74-70 - 289	4.994.00			

GEORGIA-PACIFIC ATLANTA CLASSIC

Atlanta CC, Marietta, GA Par: 36-36-72 Yards: 7,018

CUT: 70 players at two-under par 142.

Purse: \$500,000 June 20-23, 1985

LEADERS: First round —Tony Sills shot a seven-under par 65 and led by one over Fuzzy Zoeller. Second round —Steve Pate's 66 gave him an 11-under par 133 and he was one ahead of Danny Edwards. Third round — David Frost shot an eight-under par 32-32—64 and was tied with Edwards at 14-under par 202. Raymond Floyd and Pate were tied at 204.

PRO-AMATEUR: \$12,500. Individual-Buddy Gardner, 65, \$1,250. Team-Charles Coody, 51, \$1,250.

WEATHER: Perfect first three days. Sunday, mostly cloudy and there was a 50-minute suspension due to lightning and rain, starting at 1:05.

Winner: WAYNE LEVI 71-68-67-67—273 \$90,000.00 (Won playoff with birdie on second extra hole).

Steve Pate 2	67-66-71-69-273	\$54,000.00	Gary Koch T-37	68-73-71-71 283	2.250.00
Ray Floyd3	68-68-68-70-274	34.000.00	Paul Azinger T-37	70-68-70-75 283	2,250.00
Mac O'Grady T-4	67-70-70-69 - 276	22.000.00	Bobby Clampett T-37	72-69-71-71 - 283	2,250.00
David Frost T-4	60-69-64-74-276	22.000.00	Brad Fabel T-37	71-65-74-73 - 283	2.250.00
Scott Simpson T-6	68-69-69-71 - 277	17,375.00	Buddy Gardner T-37	69-71-74-69 - 283	2.250.00
Danny Edwards T-6	69-65-68-75-277	17,375.00	Tom Kite T-42	68-72-72-72 - 284	1.700.00
Tim Simpson T-8	67-73-69-69-278	14.000.00	Andy Bean T-42	75-66-71-72 - 284	1,700.00
Tony Sills T-8	65-72-72-69 - 278	14.000.00	George BurnsT-42	69-69-72-74 - 284	1,700.00
Larry Mize T-8	73-67-69-69-278	14.000.00	Frank Conner T-42	71-69-73-71 - 284	1,700.00
Jim Colbert T-8	70-68-73-67-278	14.000.00	Scott Hoch T-42	70-70-74-70 - 284	1,700.00
Don Pooley T-12	69-70-68-72-279	9.800.00	Gibby Gilbert T-42	69-68-72-75 - 284	1,700.00
Roger MaltbieT-12	69-72-66-72-279	9,800.00	Bob Tway T-48	72-67-77-69 - 285	1,335.00
Joe InmanT-12	70-72-69-68 - 279	9,800.00	David Lundstrom T-48	67-75-67-76 - 285	1,335.00
Clarence Rose T-12	69-69-71-70-279	9,800.00	Ken Brown T-50	70-70-71-75-286	1,245.00
Charles Coody T-12	74-64-71-70-279	9,800.00	Jim Dent	70-71-71-74 - 286	1,245.00
Larry Nelson T-17	72-66-72-70-280	6,766.67	Jim Thorpe T-52	70-72-70-75 287	1,172.50
Jeff Sanders T-17	69-68-71-72-280	6,766.67	Fuzzy Zoeller T-52	66-73-75-73 - 287	1,172.50
Tommy Valentine T-17	68-74-68-70 - 280	6,766.67	Morris Hatalsky T-52	74-70-73-73 - 287	1,172.50
Keith Fergus T-17	72-70-69-69 - 280	6,766.67	Dave Eichelberger . T-52	72-70-73-72 - 287	1,172.50
Lanny Wadkins T-17	69-71-70-70 - 280	6,766.66	Bobby Nichols T-56	76-66-70-76 - 288	1,130.00
Bob Eastwood T-17	70-66-75-69 - 280	6,766.66	Lon Hinkle T-56	71-69-75-73 - 288	1,130.00
Hal Sutton T-23	69-72-70-70-281	4,112.50	Barry Jaeckel T-56	72-68-72-76 - 288	1,130.00
Hale Irwin T-23	71-70-74-66 - 281	4,112.50	Mike Nicolette T-59	70-70-74-75 - 289	1,095.00
Loren Roberts T-23	69-67-70-75 - 281	4,112.50	Donnie Hammond T-59	72-70-74-73 - 289	1,095.00
Dan Pohl T-23	70-71-71-69-281	4,112.50	Ronnie Black T-59	68-71-75-75-289	1,095.00
Bobby Wadkins T-23	71-70-71-69-281	4,112.50	Tom Jenkins T-59	71-71-73-74 - 289	1,095.00
Chip Beck T-23	69-71-69-72-281	4,112.50	Gary Pinns	70-70-75-75 - 290	1,060.00
Lennie Clements T-23	70-70-69-72 - 281	4,112.50	Robert Wrenn T-63	71-70-74-75 - 290	1,060.00
Lou Graham T-23	74-65-72-70-281	4,112.50	Wayne Grady T-63	71-71-76-72-290	1,060.00
Andrew Magee T-31	70-65-74-73 282	2,900.00	Mike Hulbert T-66	72-70-68-81 291	1,035.00
David Thore T-31	74-68-70-70 - 282	2,900.00	Dan Forsman T-66	72-70-79-70 - 291	1,035.00
Larry Rinker T-31	67-72-73-70 - 282	2,900.00	Ron Streck	68-72-77-75 - 292	1,020.00
Bob Murphy T-31	72-69-73-68 - 282	2,900.00	Dennis Trixler T-69	69-72-74-78 - 293	1,005.00
George Archer T-31	71-68-71-72 - 282	2,900.00	Bob Gilder T-69	71-69-75-78 - 293	1,005.00
Dave BarrT-31	72-65-73-72 - 282	2,900.00			

ST. JUDE MEMPHIS CLASSIC

St. Jude Memphis Classic

Colonial CC, Cordova, TN Par: 36-36-72 Yards: 7,282 Purse: \$500,000 June 27-30, 1985

LEADERS: First round—Hal Sutton and Bill Sander, with seven-under par 65s, led by one over David Ogrin. Second round—Sander, Ogrin and George Burns were tied at eight-under par 136. John Mahaffey and Richard Zokol were

George Burns were tied at eight-under par 136. John Mahaffey and Richard Zokol were tied at 137. *Third round*—Burns posted a two-under par 70 for a 10-under par 206. He led by two over Andy Bean and Ogrin.

CUT: 82 players at one-over par 145.

PRO-AMATEUR: \$12,500. Individual — Doug Tewell, 66, \$1,250. Team — Doug Tewell and Andy Bean, 54, \$1,125. **WEATHER:** Thursday, there was a 90-minute suspension, starting at 2:40 p.m., due to lightning. Cloudy and cooler Friday. Sunny with some wind Saturday. Mostly sunny Sunday.

Winner: HAL SUTTON 65-76-73-65 — 279 \$90,000.00 (Won playoff with birdie on first extra hole).

David Oakla 0	66-70-72-71 - 279	\$54,000.00	Donnie Hammond . T-38	74-69-76-70 - 289	2,100.00
David Ogrin	69-72-72-67 - 280	29.000.00	Kermit Zarley T-44	73-71-75-71 - 290	1,445.00
Gil Morgan T-3 Russ Cochran T-3	70-68-71-71 - 280	29.000.00	Denis Watson T-44	73-72-73-72 - 290	1,445.00
	69-69-73-70 - 281	19.000.00	Larry Rinker T-44	72-73-75-70 – 290	1,445.00
Bob Tway	68-72-70-71 - 281	19.000.00	Buddy Gardner T-44	69-72-75-74 - 290	1,445.00
Tony Sills	73-70-69-70 - 282	13,535.72	David Graham T-44	72-69-73-76 - 290	1.445.00
Scott Hoch	72-68-71-71 - 282	13.535.72	Mark Haves T-44	70-70-78-72 - 290	1,445.00
Bill KratzertT7	71-68-72-71 – 282	13,535.72	Ron Commans T-44	70-74-74-72 - 290	1,445.00
Johnny Miller	65-71-73-73 - 282	13,535.72	Danny Edwards T-44	71-73-75-71 – 290	1.445.00
Bill Sander	70-72-71-69 - 282	13,535.71	Mark Wiebe T-52	72-72-76-71 – 291	1.166.00
Wayne Grady T-7	69-70-69-74 - 282	13,535.71	Clarence Rose	70-73-75-73 - 291	1,166.00
Andy Bean	67-69-70-76 - 282	13,535.71	Chip Beck	73-71-75-72 - 291	1,166.00
George Burns T-7	72-70-74-67 - 283	8.250.00	Lon Hinkle T-52	75-70-75-71 – 291	1,166.00
Robert Wrenn T-14		8.250.00	Ernie Gonzalez T-52	74-71-72-74 - 291	1.166.00
Richard Zokol T-14	68-69-74-72 - 283	8.250.00	Tommy Valentine T-57	71-71-74-76 - 292	1.090.00
Larry Nelson T-14	72-66-77-68 - 283	8.250.00	Lance Ten Broeck T-57	71-71-77-73 – 292	1.090.00
Larry Mize T-14	72-70-69-72 - 283		Doug Tewell T-57	70-73-77-72 - 292	1,090.00
Gibby Gilbert T-14	69-71-70-73 - 283	8.250.00		73-70-75-74 – 292	1,090.00
Mark O'Meara T-14	74-68-70-71 - 283	8.250.00	Dennis Trixler T-57	71-74-73-74 - 292	1.090.00
Tom Purtzer T-20	71-70-72-71 — 284	6.250.00	Jim Simons T-57	73-70-74-75 – 292	1,090.00
Bob Eastwood . T-20	72-72-71-69 - 284	6.250.00	Jeff Hart T-57	71-74-76-71 - 292	1,090.00
Mark Lye T-22	72-72-69-72 - 285	5,400.00	Skeeter Heath T-57	73-72-73-74 – 292	1,090.00
David FrostT-22	70-71-75-69 - 285	5,400.00	Ken Brown T-57		1,090.00
Curtis StrangeT-24	72-70-73-71 - 286	4.150.00	Ken Green T-57	69-75-75-73 - 292	1.020.00
Greg NormanT-24	73-72-73-68 - 286	4,150.00	Chris PerryT-66	75-69-75-74 - 293	
Bobby Clampett T-24	71-71-72-72 – 286	4,150.00	Mick Soll	75-70-73-75 – 293	1,020.00
Keith Fergus T-24	75-70-73-68 – 286	4,150.00	Tom Jenkins T-66	73-70-79-71 - 293	1,020.00
Ed Fiori T-24	72-70-77-67 - 286	4,150.00	Lou GrahamT-66	70-73-78-72 - 293	1,020.00
Payne Stewart T-29	72-72-71 - 287	3,179.34	Jay DelsingT-66	73-68-73-79 - 293	1.020.00
Mike DonaldT-29	73-71-74-69 - 287	3,179.34	Gene Sauers T-71	70-73-74-77 - 294	980.00
John Mahaffey T-29	67-70-73-77 – 287	3,179.33	Steven Liebler T-71	72-71-74-77 - 294	980.00
Woody Blackburn T-29	72-69-74-72 – 287	3,179,33	Bill Britton, T-71	71-74-74-75 - 294	980.00
3ill Glasson T-29	72-71-73-71 – 287	3,179.33	Bobby Wadkins T-74	71-71-80-73 – 295	935.00
3rad Faxon T-29	76-69-73-69 - 287	3,179.33	Terry Snodgrass T-74	69-73-80-73 – 295	935.00
Roger Maltbie T-35	73-71-72-72 - 288	2,574.67	Steven Bowman T-74	75-68-76-76 – 295	935.00
Gary Koch	70-73-71-74 – 288	2,574.67	Rex Caldwell T-74	70-73-76-76 - 295	935.00
John Cook	70-70-74-74 288	2,574.66	Jim Colbert T-74	73-71-76-75 – 295	935.00
Mark Pfeil T-38	69-75-73-72 - 289	2,100.00	Dave Hill	70-75-72-78 – 295	935.00
_arry Ziegler	72-73-71-73 - 289	2,100.00	Tom Sieckmann 80	70-71-78-77 - 296	900.00
Mike Holland T-38	70-74-72-73 - 289	2,100.00	Gary McCord81	71-74-75-77 – 297	890.00
Mark McCumber T-38	74-70-74-71 – 289	2,100.00	Bill Buttner 82	73-71-77-79 - 300	880.00
_ennie Clements T-38	69-71-74-75 - 289	2,100.00			

CANADIAN OPEN

Glen Abbey GC, Oakville, Ontario Par: 35-37-72 Yards: 7,102 Purse: \$480,000 (U.S.) July 4-7, 1985

LEADERS: First round — Greg Norman and Jim Gallagher were tied at 5-under par 67. Johnny Miller was alone at 68. Second round — Norman added a 68 for a 9-under par 135 and was alone in the lead. Curtis Strange and Larry Mize, after a 66, were tied at 6-under par 138. Third round — Strange eagled the par 5 18th hole and took the lead at 10-under par 206. Norman was at 208 and Jack Nicklaus, after a 66, was at 209.

CUT: 73 players at 4-over par 148.

PRO-AMATEUR: \$10,000. Individual - Andy Bean, 66, \$1,000. Team - Jim Thorpe, 51, \$1,000.

WEATHER: Mostly sunny and breezy Thursday and Friday. Mostly cloudy on Saturday and there was an 85-minute delay due to lightning and heavy rain, starting at 1:43 p.m. Sunday, mostly sunny and breezy.

Winner: CURTIS STRANGE 69-69-68-73-279 \$86,506.52

Jack Nicklaus T-2	70-73-66-72 281	\$42,144,21	Wayne Grady T-37	73-71-73-75 - 292	2,122.62
Greg Norman T-2	67-68-73-73 - 281	42,144.20	Andy North T-37	71-76-73-72 - 292	2,122.61
Fuzzy Zoeller T-4	73-66-71-72 - 282	18.262.49	Willie Wood T-37	70-72-76-74 - 292	2,122.61
Tommy Valentine T-4	73-69-70-70 - 282	18,262.49	Tom Kite	74-69-76-73 - 292	2,122,61
Johnny Miller T-4	68-75-72-67-282	18.262.49	Pat McGowan T-37	69-76-74-73 - 292	2,122,61
Bill Sander T-4	75-68-69-70 282	18,262,49	Hal Sutton T-43	73-75-72-73 - 293	1.700.56
Peter Jacobsen T-4	70-72-70-70 - 282	18.262.48	John Cook T-43	74-74-70-75 - 293	1,700.56
Larry Mize	72-66-72-74 284	12,476.91	Joey Rassett T-43	75-73-73-72 - 293	1,700.55
Jim Colbert	70-74-67-73 - 284	12,476.91	D. A. Weibring T-46	73-75-71-75 - 294	1,422.06
Corey Pavin T-9	76-70-68-70 - 284	12,476.90	Donnie Hammond . T-46	73-73-72-76 - 294	1,422.06
Bruce Lietzke T-9	69-73-68-74-284	12,476.90	Mike Bright T-46	73-73-74-74-294	1,422.05
Jeff Sluman	73-68-71-73 285	10,166.37	Tom Purtzer T-49	71-74-77-73 - 295	1,206.10
Gil MorganT-14	75-71-68-72 - 286	8,964.89	Mick Soli T-49	71-73-75-76 - 295	1,206.10
Larry Rinker T-14	73-73-67-73 - 286	8,964.88	Frank Conner T-49	77-71-69-78 - 295	1,206.10
Mike Donald T-16	73-75-70-69 - 287	7,855.83	Jim Gallagher, Jr T-49	67-78-75-75-295	1,206.10
David Graham T-16	76-66-76-69 - 287	7,855.82	Bobby Cole T-53	74-72-76-74 - 296	1,107.22
Richard Zokol T-18	74-71-70-73 288	6,746.77	Mark Lye T-53	72-75-73-76 - 296	1,107.21
Dan Halldorson T-18	71-72-70-75 - 288	6,746.77	Kelly Murray T-53	75-72-75-74 - 296	1,107.21
Bob TwayT-20	69-76-72-72 - 289	5,175.61	Mike Sullivan T-53	74-72-78-72 296	1,107.21
Allen Miller T-20	69-75-73-72 - 289	5,175.61	Bill Britton T-53	75-71-78-72 - 296	1,107.21
Bob Gilder T-20	76-71-68-74 289	5,175.61	Skeeter Heath T-53	71-68-79-78 296	1,107.21
Robert Lohr T-20	76-72-67-74 289	5,175.60	Jim Thorpe T-59	76-72-71-78 - 297	1,044.74
Lance Ten Broeck T-20	72-74-70-73 289	5,175.60	Pat Lindsey T-59	77-68-74-78 - 297	1,044.74
Barry Jaeckel T-20	75-72-70-72 - 289	5,175.60	Jodie Mudd T-59	74-74-77-72 297	1,044.73
Greg Twiggs T-26	71-69-78-72 - 290	3,341.04	Stuart Smith T-59	77-71-72-77 297	1,044.73
Brett Upper T-26	69-75-72-74 - 290	3,341.04	Mike Hulbert T-59	74-74-78-71 - 297	1,044.73
Paul Azinger T-26	71-73-72-74 290	3,341.04	Craig Stadler T-64	72-75-71-80 - 298	1,001.85
Dave Barr T-26	72-71-74-73 290	3,341.04	Ray Stewart T-64	71-76-72-79 - 298	1,001.85
Ken GreenT-26	70-75-72-73 - 290	3,341.04	Dale Douglass T-64	70-74-77-77 - 298	1,001.85
Keith Fergus T-26	73-73-74-70 - 290	3,341.04	Bill Glasson T-64	77-71-77-73 - 298	1,001.85
Andrew Magee T-26	77-71-69-73 - 290	3,341.03	Bill Buttner	77-70-75-77 – 299	979.67
Bobby Clampett T-26	73-70-70-77 - 290	3,341.03	Bill Bergin T-68	74-74-76-75 - 299	979.66
Mark HayesT-34	74-74-69-74 291	2,587.81	John Fought70	73-74-73-81 - 301	968.58
Clarence Rose T-34	74-71-76-70 - 291	2,587.80	Mike Barnblatt T-71	76-71-77-78 - 302	953.79
Ralph Landrum T-34	71-73-71-76 - 291	2,587.80	Steven Leibler T-71	76-69-75-82 - 302	953.79
Mark Brooks T-37	72-74-72-74 - 292	2.122.62	Richard Fehr T-71	71-77-76-78 - 302	953.79

ANHEUSER-BUSCH GOLF CLASSIC

Kingsmill GC, Williamsburg, VA Par: 36-35-71 Yards: 6,746 Purse: \$500,000 July 11-14, 1985

LEADERS: First round — Lon Hinkle shot a seven-under par 64 and led by two over Jay Haas, Mike Hulbert and Steve Pate. Second round — Hinkle added a 68 for a 10-under par 132. Keith Fergus was at 133. Third round — Danny Edwards shot a 68 for a total of 11-under par 202 and gained a one-stroke lead over Mark Weibe.

CUT: 74 players at even-par 142.

PRO-AMATEUR: \$15,000. Individual – Lanny Wadkins, Jack Renner and Doug Tewell, 65, each \$1,250. Team – Vance Heafner and Joey Sindelar, 53, each \$1,350.

WEATHER: Thursday, warm and humid. Friday, there was a 70-minute suspension due to lightning, starting at 1:25 p.m. Saturday, warm and not quite so humid.

Winner: MARK WIEBE 70-69-64-70 — 273 \$90,000.00 (Won playoff with birdie on first extra hole.)

John Mahaffey2	69-68-67-69 - 273	\$54,000.00	Mike Bright	69-72-72-68 - 281	2,660.00
Scott Simpson T-3	68-67-73-66 - 274	26,000.00	Bobby Cole T-31	72-70-71-68 - 281	2,660.00
Joey Sindelar T-3	71-66-69-68 - 274	26,000.00	Rod Curl T-31	71-67-70-73 281	2,660.00
Danny Edwards T3	70-64-68-72 - 274	26,000.00	Scott HochT-41	69-70-68-75 - 282	1,900.00
Keith Fergus 6	69-64-71-71 - 275	18.000.00	Ronnie Black T-41	68-72-72-70 - 282	1,900.00
Hal Sutton	68-69-73-66 - 276	14,041.67	John Cook T-41	71-71-69-71 - 282	1,900.00
Donnie Hammond T-7	68-70-70-68 - 276	14,041.67	Jay Delsing T-41	72-69-70-71 - 282	1,900.00
Frank Conner T-7	67-68-70-71 - 276	14.041.67	Wayne Levi T-45	71-71-70-71 - 283	1,354.45
Wayne Grady T-7	67-67-73-69 - 276	14.041.67	Steve PateT-45	66-74-71-72 - 283	1,354.45
Roger Maltbie T-7	68-66-70-72 - 276	14.041.66	Mike Donald T-45	69-72-72-70 - 283	1,354.45
Jay Haas T-7	66-71-71-68 - 276	14.041.66	Ray Floyd T-45	69-72-69-73 - 283	1,354.45
Fuzzy Zoeller T-13	69-72-68-68 - 277	10.000.00	Steven Liebler T-45	71-71-74-67-283	1,354.44
Mark Hayes T-13	67-71-68-71 - 277	10,000.00	Howard Twitty T-45	72-69-70-72 - 283	1,354.44
Andy North T-15	72-64-75-67-278	7,500.00	Clarence Rose T-45	70-69-70-74 283	1,354.44
Stuart Smith T-15	71-69-69-69 278	7.500.00	Bobby Wadkins T-45	68-69-73-73 - 283	1,354.44
Mike ReidT-15	67-68-69-74 - 278	7.500.00	Mike Barnblatt T-45	69-71-72-71 - 283	1,354.44
Bruce Lietzke T-15	70-69-68-71 - 278	7.500.00	Chris Perry T-54	71-68-71-74-284	1,140.00
Jeff Sluman T-15	69-69-69-71 - 278	7,500.00	Mark Pfeil T-54	72-69-69-74 - 284	1,140.00
Curtis Strange T-15	70-65-71-72 - 278	7.500.00	Ron Streck	71-66-74-73 - 284	1,140.00
Richard Fehr T-15	73-64-69-72 - 278	7.500.00	Bobby Clampett T-54	70-68-68-78 - 284	1,140.00
Bill Sander	71-66-70-72 - 279	5.200.00	Mike Gove T-54	73-67-71-73 284	1,140.00
Mike Hulbert T-22	66-71-68-74-279	5,200.00	David Ogrin T-59	70-72-68-75 285	1,095.00
Steven Bowman T-22	72-68-73-66 - 279	5,200.00	Mike Smith	71-68-72-74 - 285	1,095.00
Joe Inman	70-71-71-68 - 280	3.816.67	Bill Bergin	70-72-70-73 - 285	1,095.00
Hale IrwinT-25	69-70-73-68 - 280	3,816.67	Bob Gilder T-59	68-73-73-71 - 285	1,095.00
Jodie Mudd T-25	70-71-71-68 - 280	3.816.67	Bill Kratzert T-63	72-69-69-76 286	1,065.00
Mac O'Grady T-25	71-67-71-71 - 280	3.816.67	Jon Chaffee T-63	69-69-72-76 - 286	1,065.00
Lanny Wadkins T-25	71-71-71-67-280	3.816.66	Ivan Smith	68-74-71-74 287	1,035.00
Steve Jones T-25	70-72-69-69 - 280	3.816.66	Tom Sieckmann T-65	68-70-73-76 - 287	1,035.00
Andrew Magee T-31	71-69-70-71 - 281	2.660.00	Tony Deluca T-65	70-71-74-72 - 287	1,035.00
Jim Simons T-31	68-68-74-71 - 281	2,660.00	Jim Gallagher, Jr T-65	73-69-71-74 287	1,035.00
Mike McCullough T-31	71-67-71-72 - 281	2,660.00	Dave Stockton T-69	70-71-72-75 - 288	995.00
Lon Hinkle T-31	64-68-76-73 - 281	2,660.00	Gene Sauers T-69	72-70-77-69 288	995.00
Allen Miller	70-69-70-72 281	2,660.00	Philip Blackmar T-69	73-67-69-79-288	995.00
Don Pooley T-31	68-66-74-73 - 281	2,660.00	Lennie Clements T-69	70-71-74-73 - 288	995.00
Paul Azinger T-31	67-67-75-72 - 281	2,660.00	Willie Wood 73	71-71-72-76 - 290	970.00

LITE QUAD CITIES OPEN

Oakwood CC, Coal Valley, IL Par: 35-35-70 Yards: 6,514 Purse: \$300,000 July 17-21, 1985



LEADERS: First round — Steve Jones and Bob Tway, each with a six-under par 64, led by two over Dave Eichelberger. Second round — Tway, with a three-under 67, took the lead at nine-under par 131 and led by one over Brett Upper and Scott Hoch. Third round — Dan Forsman led by one after firing a seven-under par 63 to give him a three-round total of 10-under par 200. Upper, Tway and Leonard Thompson were one back.

CUT: 70 players at one-over par 141 or better.

PRO-AMATEUR: \$12,500. Individual—Tim Norris, 65, \$1250. Team—Frank Conner and Bill Calfee, 51, \$1125 each. **WEATHER:** Thursday was warm and windy. Friday had light showers for most of morning. Saturday was perfect while Sunday was cloudy.

Winner: DAN FORSMAN 68-69-63-67-267 \$54,000.000

Bob Tway 2	64-67-70-67 - 268	\$32,400.00	John Mahaffey T-37	67-67-72-70-276	1,380.00
Brett Upper T-3	68-64-69-68 269	17,400.00	Tom Sieckmann T-37	72-67-68-69 - 276	1,380.00
Brad Fabel	69-67-68-65 - 269	17,400.00	Ron Streck T-37	68-72-74-62-276	1,380.00
Jim Thorpe T-5	68-68-69-65 - 270	10,950.00	Bobby Clampett T-37	73-67-69-67 - 276	1,380.00
Mark Wiebe T-5	72-64-66-68-270	10,950.00	J. C. SneadT-41	72-67-69-69 - 277	1.080.00
Dan Halldorson T-5	68-68-67-67-270	10,950.00	Chip BeckT-41	71-69-67-70-277	1,080.00
Roger Maltbie T-8	68-68-67-68-271	8,700.00	Mark Brooks T-41	68-70-69-70-277	1,080.00
Bill Calfee T-8	70-68-67-66 - 271	8,700.00	Bill Glasson T-41	69-72-68-68-277	1,080.00
Scott Hoch T-8	67-65-71-68-271	8,700.00	Wayne Grady T-41	71-70-66-70 277	1,080.00
Thomas Lehman T-11	68-68-69-67-272	6,360.00	Jeff Hart T-41	70-67-69-71 - 277	1,080.00
Mike Morley T-11	70-67-69-66 - 272	6,360.00	Mick Soli T-47	71-69-69-69-278	746.40
Tim NorrisT-11	73-68-68-63 - 272	6,360.00	Curt Byrum T-47	72-69-67-70 - 278	746.40
Mike McCullough T-11	69-70-66-67 - 272	6,360.00	Tze-Chung Chen T-47	67-73-70-68-278	746.40
Jay DelsingT-11	69-64-70-69 272	6,360.00	Andrew Magee T-47	71-68-69-70-278	746.40
Gene Sauers T-16	70-69-66-68-273	3,681.82	Frank Conner T-47	72-67-68-71 278	746.40
Leonard Thompson .T-16	67-68-66-72-273	3,681.82	Rod Curl T-47	69-69-69-71 - 278	746.40
Chris Perry T-16	72-67-67-67 - 273	3,681.82	John Deforest T-47	71-66-71-70-278	746.40
David Ogrin T-16	67-69-66-71 - 273	3,681.82	Dale Douglass T-47	72-69-70-67 - 278	746.40
Ivan Smith T-16	67-70-67-69-273	3,681.82	Pat Lindsey T-47	69-69-70-70 - 278	746.40
Russ Cochran T-16	68-67-69-69 - 273	3,681.82	Ken Green T-47	73-67-70-68 - 278	746.40
Steve Jones T-16	64-70-72-67 - 273	3,681.82	Bill Sander T-57	71-67-71-70 279	669.00
Jim Gallagher, Jr T-16	71-64-72-66 - 273	3,681.82	Robert Lohr T-57	72-68-69-70 279	669.00
Mark Hayes T-16	68-72-65-68 - 273	3,681.82	Eugene Elliott T-57	68-69-69-73 - 279	669.00
Sammy Rachels T-16	71-66-65-71 - 273	3,681.81	Mike Hulbert T-57	70-69-69-71 - 279	669.00
Dave BarrT-16	71-67-66-69 - 273	3,681.81	Brad Bryant T-61	68-73-73-66 280	648.00
Allen Miller T-27	70-70-67-67-274	2,085.00	Steve Elkington T-61	72-69-69-70 280	648.00
Victor Regalado T-27	69-67-71-67-274	2,085.00	Gary Krueger T-61	72-66-73-69 280	648.00
Steven Bowman T-27	69-70-67-68 - 274	2,085.00	John Slaughter 64	71-69-76-65 - 281	636.00
Lennie Clements T-27	74-66-66-68-274	2,085.00	Terry Snodgrass T-65	70-70-71-71 - 282	627.00
Dave Eichelberger . T-27	66-68-69-71 - 274	2,085.00	Ralph Landrum T-65	73-67-68-74 – 282	627.00
Richard Fehr T-27	70-71-65-68-274	2,085.00	Stuart Smith T-67	73-67-74-69 283	615.00
Pat McGowan T-33	73-68-69-65 - 275	1,657.50	John Fought T-67	71-69-69-74 - 283	615.00
Calvin Peete T-33	73-66-68-68 - 275	1,657.50	Bob E. Smith	71-69-75-70 - 285	606.00
Jim Dent	70-71-67-67 - 275	1,657.50	John Adams 70	73-65-73-78 - 289	600.00
Morris Hatalsky T-33	69-67-68-71 - 275	1,657.50			

THE BRITISH OPEN

Royal St. George, Sandwich, England Par: 35-35-70 Yards: 6,829

July 18-21, 1985

LEADERS: First round—Christy O'Connor, Jr., with a course record six-inder par 64, led by four shots over Sandy Lyle, David Graham, Philip Parkin, Robert Lee and Tony Johnstone. Second round—Lyle and Graham, each with a one-under par total of 139, led by one over D.A. Weibring, O'Connor and Johnstone. Third round—Graham and Bernhard Langer, with totals of one-under par 209, led by three over Lyle, O'Connor, lan Woosnam and Mark O'Meara.

**DUT: After 36 holes—86 players at nine-over par 149 or better. After 54 holes—61 players at 11 over par 121 or better.

VEATHER: Intermittent rain during the week with a one-hour rain delay occuring on Saturday. The wind was noderate to heavy throughout the week.

Vinner: SANDY LYLE 68-71-73-70 - 282 \$94,250.000

Yayne Stewart	70-75-70-68 - 283 74-72-70-68 - 284 64-76-72-72 - 284 70-72-70-72 - 284	\$62,350.00 34,220.00 34,220.00 34,220.00	Robert Lee	68-73-74-74 - 289 71-78-70-71 - 290 71-70-77-72 - 290 75-74-71-71 - 291	5,427.00 4,567.00 4,567.00 4,150.00
avid GrahamT-3	68-71-70-75 - 284	34,220.00	Ben Crenshaw T-35	73-75-70-73 291	4,150.00
Bernhard Langer T-3	72-69-68-75 284	34,220.00	Andy Bean T-35	72-72-73-74 291 75-73-68-75 291	4,150.00 4,150.00
anders Forsbrand T-8	70-76-69-70 - 285	22,572.00	Bob Shearer T-35	68-72-80-72 - 292	3,770.00
).A. Weibring, JrT-8	69-71-74-71 285 73-73-67-72 285	22,572.00	Tony Johnstone T-39 Magnus Persson T-39	71-73-76-72 - 292	3,770.00
om Kite	76-68-74-68-286	16,530.00	Jeffrey Pinsent T-39	73-74-72-73 – 292	3.770.00
lamonn Darcy T-11	75-72-70-69 - 286	16,530.00	Seve Ballesteros T-39	75-74-70-73 - 292	3:770.00
ose-Maria CanizaresT-11	72-75-70-69 - 286	16,530.00	Corey Pavin T-39	70-74-72-76 - 292	3,770.00
uzzy Zoeller T-11	69-76-70-71 - 286	16.530.00	Peter Senior T-44	70-71-80-72-293	3,480.00
eter JacobsenT-11	71-74-68-73 286	16,530.00	Ronan Rafferty T-44	74-73-71-75 - 293	3,480.00
imon Bishop T-16	71-75-72-69-287	11,455.00	David Russell T-44	74-72-71-76-293	3,480.00
am Torrance T-16	74-74-69-70 - 287	11,455.00	Denis Watson T-47	72-74-75-73 - 294	3,086.00
areg Norman T-16	71-72-71-73 - 287	11,455.00	Mark Mouland T-47	72-75-74-73 - 294	3,086.00
an Woosnam T-16	70-71-71-75-287	11,455.00	Gordon Brand, Jr T-47	69-74-77-74 - 294	3,086.00
an Baker-FinchT-20	71-73-74-70 - 288	7,627.00	Bernard Gallacher T-47	73-76-71-74 - 294	3,086.00
aime Gonzalez T-20	72-72-73-71 - 288	7,627.00	Martin Poxon T-47	73-75-71-75 - 294	3,086.00
ee Trevino T-20	73-76-68-71 – 288	7,627.00	Howard Clark T-47	70-71-76-77 – 294	3.086.00
Graham Marsh T-20	71-75-69-73 - 288	7,627.00	Tom Watson T-47	72-73-72-77 – 294	3,086.00
Aark James T-20	71-78-66-73 288	7,627.00	Nick Faldo T-54	73-73-75-74 – 295	2,537.00
hilip Parkin T-25	68-76-77-68 - 289	5,427.00	Emilio Rodriguez T-54	71-70-77-77 295	2,537.00
(risten MoeT-25	70-76-73-70 - 289	5,427.00	Larry Nelson T-56	70-75-75-77 - 297	2,356.00
ose-Maria Olazabal T-25	72-76-71-70 - 289	5,427.00	Pete FowlerT-56	70-79-70-78 297	2,356.00
Aichael Cahill T-25	72-74-71-72 - 289	5,427.00	David Williams 58	69-74-75-80 - 298	2,247.00
David Frost T-25	70-74-73-72 289	5,427.00	David Williams 59	74-71-74-81 — 300 76-72-73-80 — 301	2,175.00
Gordon Brand T-25	73-72-72-72-289	5,427.00 5,427.00	Vaughan Somers 60 Bob Charles	70-76-69 WD	2,102.00
Aanuel Pinero T-25	11-13-12-13-209	0,427.00	DOD Charles	10-10-09 - VVD	

CANON SAMMY DAVIS, JR.—GREATER HARTFORD OPEN

TPC of Connecticut, Cromwell, CT Par: 36-35 – 71 Yards: 6,786 Purse: \$600,000 July 25-28, 1985



LEADERS: First round—Ray Floyd, with a seven-under par 64, led by two over Hubert Green, John Cook, Greg Norman, Ron Streck, Hale Irwin and John Mahaffey. Second round—Played over two days due to rain delay, Ray Floyd led at 10-under 132 with second round 68. Steve Pate was one back with second-round 65. Third round—Floyd, with a 68, was a 13-under 200, tied with Wayne Grady, who posted a third-round 65.

CUT: 66 players played final 36 holes at one-under 141 or better. 77 players at 142 or better were paid. 11 player paid equal shares of \$1,176.

PRO-AMATEUR: \$12,500. Individual - Ronnie Black, 65, \$1250. Team - Jack Renner, 49, \$1250.

WEATHER: Thursday, Saturday, Sunday pleasant and mild. Friday rain caused five-hour, ten-minute susper sion from 8:30 a.m. to 1:40 p.m. Play finally suspended at 7:22 p.m. with 78 players still on the course. The completed the second round on Saturday, with a 36-hole Sunday final.

Winner: PHILIP BLACKMAR 72-67-64-68—271 \$108,000.00 (Won playoff with birdie on first extra hole)

Jodie Mudd T-2	68-67-70-66 - 271	\$52,800.00	Larry MizeT-29	71-70-69-68 - 278	3,652.5
Dan PohlT-2	68-69-68-66 - 271	52,800.00	David Lundstrom T-29	72-63-68-75-278	3,652.5
Ray Floyd T-4	64-68-68-72 - 272	25,200.00	Tim Simpson T-37	71-68-69-71 - 279	2,580.0
Wayne Grady T-4	70-65-65-72 - 272	25,200.00	Hale Irwin T-37	66-72-71-70-279	2,580.0
Brett Upper T-6	71-68-66-68 - 273	19,425.00	Corey Pavin T-37	74-64-67-74 - 279	2,580.0
Peter Jacobsen T-6	71-69-67-66 - 273	19,425.00	Robert Lohr T-37	68-70-70-71-279	2,580.0
Andrew MageeT-6	72-68-65-68 - 273	19,425.00	Payne Stewart T-37	68-71-74-66 - 279	2,580.0
Lon Hinkle T-6	70-66-69-68 - 273	19,425.00	Paul Azinger T-37	70-70-71-68279	2,580.0
Mark Wiebe T-10	68-71-68-67 - 274	14,400.00	Buddy GardnerT-37	69-71-71-68-279	2,580.0
Larry Rinker T-10	69-68-66-71-274	14,400.00	Jim Thorpe 44	69-69-69-73-280	2,100.0
Scott Hoch	69-71-66-68 - 274	14,400.00	Barry Jaeckel T-45	69-70-71-71 - 281	1,756.8
John Cook T-10	66-69-72-67 - 274	14,400.00	Jim Simons T-45	71-69-67-74-281	1,756.8
Jack Renner T-14	71-68-68-68 - 275	10,200.00	J. C. Snead T-45	69-72-70-70-281	1,756.8
Gil Morgan T-14	69-69-69-68 - 275	10,200.00	Ronnie Black T-45	69-70-72-70-281	1,756.8
Mark O'Meara T-14	69-70-68-68 - 275	10,200.00	Brad FaxonT-45	72-67-71-71 - 281	1,756.8
Bob Eastwood T-14	75-66-69-65 - 275	10,200.00	Peter Oosterhuis T-50	73-68-67-74 - 282	1,461.0
Dan Forsman T-14	70-70-69-66 - 275	10,200.00	Bobby Nichols T-50	73-68-69-72 282	1,461.0
Fuzzy Zoeller T-19	67-71-68-70 - 276	6,771.43	Tze-Chung Chen T-50	69-69-72-72-282	1,461.0
Jim Nelford T-19	71-66-70-69 - 276	6,771.43	David Edwards T-50	70-69-70-73 - 282	1,461.0
Clarence Rose T-19	72-69-67-68 - 276	6,771.43	Dennis Trixler T-54	72-69-70-72 - 283	1,386.0
Joe InmanT-19	70-69-69-68 - 276	6,771.43	Calvin Peete T-54	68-72-71-72 - 283	1,386.0
Mark Lye T-19	72-66-70-68 - 276	6,771.43	Pat McGowan T-56	72-68-73-71 - 284	1,362.0
Hubert Green T-19	66-71-69-70 - 276	6,771.43	Bob Gilder T-56	74-65-70-75 - 284	1,362.0
John Mahaffey T-19	66-71-70-69 276	6,771.42	Chip Beck58	70-71-70-74 285	1,344.0
Roger Maltbie T-26	69-70-68-70 – 277	4,620.00	Joey Sindelar59	71-68-74-73 - 286	1,332.0
Wayne Levi T-26	68-70-73-66 - 277	4,620.00	Tim Norris T-60	70-70-74-73 – 287	1,314.0
George BurnsT-26	71-66-70-70 - 277	4,620.00	Charles Bolling T-60	72-69-73-73 - 287	1,314.0
Bobby Wadkins T-29	67-69-71-71 - 278	3,652.50	Jim DentT-62	70-70-74-74 - 288	1,290.0
Tom KiteT-29	72-68-72-66 - 278	3,652.50	Brad Fabel T-62	72-69-75-72 - 288	1,290.0
Steve PateT-29	68-65-75-70 - 278	3,652.50	Ron Streck T-64	66-74-76-74 - 290	1,266.0
Greg Norman T-29	66-71-69-72 - 278	3.652.50	Woody Blackburn T-64	68-72-71-79 - 290	1,266.0
Tom Purtzer T-29	71-70-68-69 - 278	3,652.50	Jeff Sluman 66	72-68-78-73-291	1,248.0
Victor Regalado T-29	67-73-68-70-278	3,652.50			

NESTERN OPEN

utler National GC, Oak Brook, IL ar: 36-36-72 Yards: 7,097 Purse: \$500,000 August 1-4, 1985

EADERS: First round — Scott Verplank, with a four-under 68, led by one

ver Danny Edwards, Ernie Gonzalez, Larry Rinker and David Ogrin. It as the first time that an amateur had led a round by himself in a PGA TOUR event since Mike Reid led after e first round of the 1976 U.S. Open. *Second round*—Verplank, with a second straight 68, was at eight-under 36, three ahead of Steve Jones, who shot 67. *Third Round*—Verplank, with a 69, was at 11-under 205, two shots head of Thorpe.

UT: 77 players (76 pros, 1 amateur) at four-over par 148 or better.

RO-AMATEUR: \$12,500. Individual - Tom Watson, 69, \$1,250. Team - Corey Pavin, 55, \$1,250.

EATHER: Steady rain throughout pro-am competition on Wednesday. Clear and comfortable Thrusday through aturday. Overcast Sunday, with light rain.

/inner: SCOTT VERPLANK 68-68-69-74-279 Amateur Von playoff with par on second extra hole)

n Thorpe2	75-66-66-72 - 279	90,000.00	Ken Brown T-35	74-72-71-76 - 293	2,525.00
eve Ballesteros 3	75-68-72-68 283	54,000.00	D. A. Weibring T-41	74-74-73-73 - 294	1,950.00
ndy North	71-74-71-70 - 286	22,550.00	Scott Hoch T-41	75-72-74-73 - 294	1,950.00
prey PavinT-4	75-67-70-74 286	22,550.00	Ralph Landrum T-41	74-72-73-75 - 294	1,950.00
uce Lietzke T-4	74-70-68-74 286	22,550.00	Larry Nelson T-41	75-72-70-77 - 294	1,950.00
an Halldorson T-4	73-73-71-69 - 286	22,550.00	Pat Lindsey T-41	73-73-75-73 - 294	1,950.00
obby ClampettT-4	73-73-71-69 - 286	22,550.00	Howard Twitty T-46	75-73-69-78 - 295	1,430.00
on Streck	72-73-74-68 287	14,500.00	Mark Pfeil	70-76-73-76 - 295	1,430.00
eve Pate	73-73-71-70 - 287	14,500.00	J. C. Snead T-46	74-71-76-74 - 295	1,430.00
anny Edwards T-9	69-74-72-72 - 287	14,500.00	Mike Donald T-46	72-72-73-78 - 295	1,430.00
ubert Green T-12	75-72-70-71 - 288	10,600.00	Ernie Gonzalez T-46	69-73-75-78 - 295	1,430.00
n Simons T-12	70-76-73-69 288	10,600.00	Nick Faldo	77-71-75-72 - 295	1,430.00
iter Jacobsen T-12	72-71-72-73 288	10,600.00	Andy BeanT-52	72-76-80-68-296	1,203.34
m Simpson T-12	73-70-70-75 288	10,600.00	Steve Jones T-52	72-67-79-78 - 296	1,203.33
ave BarrT-12	74-67-75-72 288	10,600.00	Nick Price	73-70-78-75 - 296	1,203.33
Ilie WoodT-17	73-70-74-72 289	7,500.00	Mike NicoletteT-55	72-76-71-78 - 297	1,135.00
die Mudd T-17	74-69-71-75 - 289	7,500.00	Tony Sills	75-73-76-73 - 297	1,135.00
ey Sindelar T-17	75-73-70-71 – 289	7,500.00	David OgrinT-55	69-76-76-76 - 297	1,135.00
ayne Grady T-17	74-72-75-68 - 289	7,500.00	Russ CochranT-55	75-69-76-77-297	1,135.00
nnie Clements T-17	71-72-73-73 – 289	7,500.00	Ben Crenshaw T-55	72-76-74-75 - 297	1,135.00
m Kite	72-75-74-69 290	5,200.00	Buddy Gardner T-55	73-72-77-75 297	1,135.00
irry Jaeckel T-22	76-70-74-70 - 290	5,200.00	Bobby Wadkins T-61	73-71-78-76 298	1,085.00
in Pohl T-22	71-76-70-73 - 290	5,200.00	Kenny Knox T-61	74-69-80-75 - 298	1,085.00
ott Simpson T-22	72-70-70-78 - 290	5,200.00	Jack Nicklaus T-61	76-72-74-76 - 298	1,085.00
n Colbert T-22	72-74-70-74 - 290	5,200.00	Jay Delsing T-61	76-72-75-75 - 298	1,085.00
ary KochT-27	76-68-69-78 - 291	3,700.00	Tom Watson T-65	74-72-78-75 299	1,030.00
iris Perry T-27	73-75-73-70 291	3,700.00	Lance Ten BroeckT-65	70-76-75-78 299	1,030.00
n Green T-27	72-72-71-76 – 291	3,700.00	Robert LohrT-65	73-71-78-77-299	1,030.00
ith Fergus T-27	73-72-74-72 - 291	3,700.00	Mark Lye	72-76-79-72 - 299	1,030.00
Fiori	74-74-73-70 - 291	3,700.00	Roy Biancalana T-65	72-73-77-77 - 299	1,030.00
KratzertT-32	74-74-67-77 – 292	3,100.00	Frank Conner T-65	72-76-74-77 - 299	1,030.00
tor RegaladoT-32	74-74-70-74 - 292	3,100.00	John Cook T-65	74-73-75-77-299	1,030.00
b Gilder	75-72-73-72 - 292	3,100.00	Loren Roberts	74-70-75-81 - 300	990.00
aig StadlerT-35	71-71-71-80 - 293	2,525.00	Clarence Rose T-73	75-73-75-78 - 301	970.00
b Murphy T-35	72-72-76-73 - 293	2,525.00	Robert Wrenn T-73	73-73-79-76 301	970.00
rry Mize T-35	71-73-73-76 - 293	2,525.00	Mike Barnblatt T-73	72-75-80-74 - 301	970.00
nnie Black T-35	72-73-75-73 293	2,525.00	Mick Soli 76	73-73-80-76 - 302	950.00
even BowmanT-35	75-68-71-79 293	2,525.00	Ivan Smith	72-75-81-75 - 303	940.00

PGA CHAMPIONSHIP

Cherry Hills CC, Denver, CO Par: 35-36-71 Yards: 7,089 Purse: \$700,000 August 8-11, 1985

LEADERS: First round — Doug Tewell, with a course record 64, led by two over Peter Jacobsen, Jack Nicklaus, Lee Trevino and Corey Pavin. Second round — Trevino, with a 68, was at eight-under 134, one ahead of Fred Couples. Third round — Hubert Green, with 70 for a seven-under par total of 206, was three ahead of Trevino.

CUT: 76 players at five-over par 147 or better.

WEATHER: Sunny and hot Thursday. Clear and windy Friday and Saturday. Overcast and threatening on Sunday

Winner: HUBERT GREEN 67-69-70-72-278 \$125,000.00

Lee Trevino 2	66-68-75-71 - 280	\$75,000.00	Bobby Nichols T-40	75-71-75-70 - 291	2,500.0
Andy Bean T-3	71-70-72-68-281	42,500.00	Bill Kratzert T-40	72-71-78-70 - 291	2,500.0
Tze-Ming Chen T-3	69-76-71-65-281	42,500.00	Tim Norris T-40	71-70-74-76 - 291	2,500.0
Nick Price5	73-73-65-71 - 282	25.000.00	Denis Watson T-40	74-73-74-70 - 291	2,500.0
Tom Watson T-6	67-70-74-72-283	17,125.00	Mark Pfeil T-40	70-70-74-77 - 291	2,500.0
Corey Pavin T-6	66-75-73-69-283	17,125.00	Woody Blackburn . T-40	72-71-74-74-291	2,500.0
Fred Couples T-6	70-65-76-72-283	17,125.00	Frank Conner T-40	71-73-72-75-291	2,500.0
Buddy Gardner T-6	73-73-70-67-283	17,125.00	David Ogrin T-47	76-70-76-70-292	2.075.0
Lanny Wadkins T-10	70-69-73-72-284	12,625.00	Mark Lye T-47	70-72-77-73-292	2,075.0
Peter Jacobsen T-10	66-71-75-72-284	12,625.00	George Archer T-47	72-71-73-76 - 292	2,075.0
Doug Tewell T-12	64-72-77-72-285	9,016.67	Danny Edwards T-47	67-76-73-76-292	2,075.0
Dan PohlT-12	72-74-69-70 - 285	9,016.67	Howard Twitty T-51	70-77-74-72-293	1,905.0
Scott Simpson T-12	72-68-72-73 - 285	9,016.67	Lon Hinkle T-51	70-75-76-72 - 293	1,905.0
Scott Hoch T-12	70-73-73-69 - 285	9,016.67	Ed Fiori	70-76-76-71 - 293	1,905.0
Tom KiteT-12	69-75-71-70 - 285	9,016.66	Brett UpperT-54	72-74-73-75-294	1,764.0
Payne Stewart T-12	72-72-73-68 - 285	9,016.66	Fuzzy Zoeller T-54	71-73-75-75 - 294	1,764.0
Wayne Levi T-18	72-69-74-71 - 286	6,600.00	Morris Hatalsky T-54	68-74-72-80 - 294	1,764.0
Craig Stadler T-18	72-73-74-67 - 286	6,600.00	Nick Faldo T-54	70-77-73-74-294	1,764.0
Bruce Lietzke T-18	70-74-72-70 - 286	6,600.00	Bill GlassonT-54	71-76-74-73 - 294	1,764.0
Calvin Peete T-18	69-72-75-70 - 286	6,600.00	Dave Stockton T-59	72-72-77-74 - 295	1,661.6
Bob Gilder T-18	73-70-74-69 - 286	6,600.00	Gary HallbergT-59	73-74-74-74 - 295	1,661.6
Willie Wood T-23	71-73-74-69 - 287	5,260.00	Ben Crenshaw T-59	73-72-75-75 - 295	1,661.6
Larry Nelson T-23	70-74-71-72 - 287	5,260.00	Don PooleyT-62	70-71-76-79 - 296	1,600.0
John Mahaffey T-23	74-73-71-69 - 287	5,260.00	Bob Murphy T-62	73-71-80-72 - 296	1,600.0
Larry Mize T-23	71-70-73-73 - 287	5,260.00	Mike Donald T-62	73-72-80-71 - 296	1,600.0
Tze-Chung Chen T-23	73-74-74-66 - 287	5,260.00	Hal Sutton T-65	69-75-76-78-298	1,536.0
Mark O'Meara T-28	71-76-71-70 - 288	4,300.00	Arnold Palmer T-65	75-72-75-76 – 298	1,536.0
Roger Maltbie T-28	69-73-72-74-288	4,300.00	D. A. Weibring T-65	72-71-77-78 - 298	1,536.0
Joey Sindelar T-28	71-75-71-71 – 288	4,300.00	Ron Streck T-65	70-76-77-75 — 298	1,536.0
Gil Morgan T-28	69-77-72-70 - 288	4,300.00	Philip Blackmar T-65	71-74-83-70 - 298	1,536.0
Jack Nicklaus T-32	66-75-74-74 - 289	3,408.34	Mark McNultyT-70	74-73-77-75 - 299	1,500.0
Donnie Hammond . T-32	71-76-73-69 - 289	3,408.34	Mike Reid T-70	72-75-75-77 – 299	1,500.0
Hale Irwin	71-73-72-73 - 289	3,408.33	Robert Hoyt72	73-74-76-77 - 300	1,500.0
Bernhard Langer T-32	69-72-76-72 - 289	3,408.33	Kevin Morris73	72-74-78-77 – 301	1,500.0
Seve Ballesteros T-32	73-72-68-76 - 289	3,408.33	Al Geiberger T-74	74-73-80-75 – 302	1,500.0
David Graham T-32	75-70-69-75 - 289	3,408.33	David Glenz T-74	75-72-76-79 - 302	1,500.0
Dave Barr T-38	71-74-72-73 - 290	2,950.00	Mike Smith76	71-76-83-75 - 305	1,500.0
Jav Haas T-38	71-75-74-70 - 290	2.950.00			

BUICK OPEN

Warwick Hills G & CC, Grand Blanc, MI Par: 36-36-72 Yards: 7,014 Purse: \$450,000 August 15-18, 1985

LEADERS: First round — Rick Fehr, with a seven-under par 65, led by one over Paul Azinger. Second round — Wayne Grady, with an eight-under

par 64, held a one shot advantage with his 36-hole total of 11-under par 133. Ken Green was one back after a 65 left him at 10-under 134. *Third round*—Green, with a 67, was in at 15-under par 201 and led by one over Grady and Gene Sauers.

CUT: 83 players at one-under par 143 or better.

PRO-AM: \$12,500. Individual, George Archer, 66. \$1,250. Team, Loren Roberts, 51, \$1,250.

WEATHER: Thursdays start was delayed from 8 a.m. to 8.30 a.m. due to rain. Play was suspended at 9:02 a.m. and resumed at 10:10 a.m. Friday and Saturday were perfect. Sundays start was delayed from 9:10 a.m. to 10:10 a.m. due to rain and lightning. Play was resumed at 10:10 a.m. and stopped at 10:53 due to heavy rain. The morning round was cancelled and play was resumed at 12:56 p.m. from both tees.

Winner: KEN GREEN 69-65-67-67-268 \$81,000.00

Wayne Grady	. 2	69-64-69-70 - 272	\$48,600,00	Steven Bowman	T-38	70-69-71-73 283	1.845.00
	3	70-69-67-68 - 274	30,600.00	Mark Calcavecchia	T-38	70-72-69-72 - 283	1.845.00
Gary Hallberg		68-72-67-68 - 275	18.600.00	Leonard Thompson		77-66-70-71 - 284	1.317.60
Gene Sauers		72-64-66-73 - 275	18,600.00	Jim Thorpe		71-69-75-69 - 284	1.317.60
George Burns	T-4	68-70-68-69 - 275	18,600.00	David Ogrin	T-45	75-68-71-70 - 284	1,317.60
Brett Upper		71-69-66-70 - 276	14.512.50	Charles Bolling	T-45	67-74-68-75 - 284	1.317.60
Roger Maltble	T-7	69-68-68-71-276	14,512.50	Rex Caldwell		70-72-75-67 - 284	1,317,60
David Graham		69-72-67-69 - 277	11.250.00	Greg Twiggs		67-73-73-72 - 285	1,063.13
Calvin Peete		68-70-69-70 - 277	11.250.00	Larry Ziegler	T-50	73-67-74-71 - 285	1.063.13
Jack Renner		68-72-69-68 - 277	11.250 00	Mike Hulbert		72-71-70-72 - 285	1,063,13
	T-9	69-67-67-74-277	11.250.00	Jim Dent		69-73-73-70 - 285	1.063.13
Andy Bean	T-9	70-70-71-66 - 277	11,250.00	Willie Wood	.T-50	73-69-72-71 - 285	1,063.12
Scott Hoch	T-14	67-74-65-72 - 278	8.325 00	Jeff Sanders		71-72-68-74 - 285	1,063.12
Dave Barr	T-14	71-66-71-70 - 278	8.325.00	Bob Eastwood	.T-50	71-71-72-71 - 285	1,063.12
D. A. Weibring	T-16	70-67-73-69 - 279	6.750.00	Danny Edwards	T-50	71-70-67-77 - 285	1.063.12
Larry Mize	T-16	68-71-68-72 - 279	6,750.00	Andrew Magee .	T-58	71-71-75-69 - 286	994.50
Dan Pohl	T-16	70-69-68-72 - 279	6,750.00	Bobby Wadkins	. T-58	71-71-71-73-286	994.50
Mike Nicolette .	T-16	68-68-68-75-279	6.750.00	Bill Sander	T-58	72-68-73-73 - 286	994.50
Ernie Gonzalez	T-16	72-68-69-70 - 279	6.750 00	Mark Lye	T-58	73-70-75-68 - 286	994.50
Bill Kratzert	.T-21	67-72-69-72 - 280	4,860.00	Payne Stewart	T-62	70-71-75-71 - 287	954.00
Steve Jones		71-72-67-70 - 280	4,860.00	Mick Soli	T-62	73-69-72-73 - 287	954 00
Terry Snodgrass	T-21	70-68-72-70-280	4,860.00	Dennis Trixler	T-62	68-74-75-70 - 287	954.00
Vance Heafner	T-21	73-68-69-70-280	4,860.00	Bobby Cole	T-62	72-71-73-71 - 287	954.00
Lanny Wadkins	T-25	68-72-72-69 - 281	3,510,00	Bill Glasson	T-62	69-72-74-72 - 287	954.00
Denis Watson	T-25	70-70-75-66 - 281	3,510.00	Joey Sindelar .	T-67	68-73-73-74-288	913.50
Bob Tway	T-25	69-70-73-69 - 281	3.510.00	Gary McCord	T-67	73-69-69-77 - 288	913.50
Tze-Ming Chen	T-25	73-67-69-72 - 281	3.510.00	John Cook	T-67	70-73-73-72 - 288	913.50
Ray Floyd	T-25	73-69-70-69 - 281	3.510.00	Dale Douglass	T-67	72-70-71-75 - 288	913.50
Jodie Mudd	T-30	70-72-70-70 - 282	2.615.63	Tony Sills		69-71-74-75 - 289	877.50
Tim Purtzer	T-30	69-71-71-71 - 282	2,615.63	Bill Buttner	T-71	70-73-71-75 - 289	877 50
Peter Oosterhuis	T-30	72-69-66-75 - 282	2.615.63	Charles Coody	T-71	69-72-74-74-289	877.50
Richard Fehr	T-30	65-74-73-70 - 282	2,615 63	Dave Hill	T-71	72-71-72-74 - 289	877.50
Victor Regalado	T-30	70-69-73-70 - 282	2,615 62	Howard Twitty		71-70-75-74 - 290	846.00
Mark McCumber :	T-30	70-72-69-71 - 282	2,615.62	John Adams	T-75	69-71-73-77 - 290	846.00
James Hallet	T-30	70-68-73-71 - 282	2.615.62	Rick Dalpos	T-75	69-73-76-72 - 290	846.00
Paul Azinger	T-30	66-69-73-74 - 282	2.615.62	Ivan Smith	T-78	72-67-69-83 - 291	814.50
Gil Morgan		67-76-70-70 - 283	1,845.00	Jeff Sluman	T-78	70-72-74-75 - 291	814.50
Jim Simons		69-71-72-71 - 283	1.845.00	Brian Fogt	T-78	71-71-71-78 - 291	814.50
Robert Lahr	T-38	68-75-69-71 - 283	1,845 00	Lennie Clements	T-78	70-73-74-74 - 291	814.50
Skeeter Heath	T-38	71-72-68-72 - 283	1.845.00	Ron Streck	82	72-70-72-78 - 292	792 00
David Lundstrom	T-38	70-73-69-71 - 283	1.845.00	Mike Barnblatt	83	75-67-76-77 - 295	783 00

NEC WORLD SERIES OF GOLF

Firestone CC, South Course, Akron, OH

Par: 35-35-70 Yards: 7,173

Purse: \$700.000 August 22-25, 1985



WORLD SERIES OF GOLF.

LEADERS: First round - Denis Watson and Roger Maltbie shot 5-under FIRESTONE C.C. par 65s and led by one stroke over Calvin Peete. Second round - Maltbie and Gordon Brand Jr. were tied for the lead at 6-under par 134. Peete, Bill Glasson, Fuzzy Zoeller and Tom Kite were tied at 135. Third round - Watson moved back into a tie with Maltbie at 8-under par 202. Brand was at 204 and alone in third place.

PRO-AMATEUR: \$15,000 Individual, Lanny Wadkins, 66, \$1,500. Team, Gordon Brand, 53, \$1,500.

WEATHER: Mostly sunny and pleasantly cool Thursday and Friday. Mostly cloudy on Saturday with late afternoon showers. Sunday, mostly sunny starting early in afternoon.

Winner: ROGER MALTBIE 65-69-68-66 - 268 \$126,000.00

Denis Watson 2	65-71-66-70 - 272		Joey Sindelar	69-68-71-73 - 281	8,800.00
Tom Kite	67-68-70-68 - 273	40,600.00	Hale Irwin	72-70-69-71 - 282	8,600.00
Calvin Peete	66-69-71-67 - 273	40,600.00	Corey Pavin T-24	71-71-69-72-283	8,300.00
Hal Sutton 5	68-68-70-68 - 274	28,000.00	Lanny Wadkins T-24	69-68-72-74 - 283	8,300.00
Ray Floyd 6	70-71-70-64 275	25,200.00	Mark O'Meara T-26	72-72-72-68 - 284	7.700.00
Woody Blackburn T-7	67-71-67-71 - 276	20,400.00	Mark Wiebe T-26	74-70-69-71 - 284	7,700.00
Larry Nelson T-7	69-68-70-69 - 276	20,400.00	Seiji Ebihara T-26	74-73-69-68 - 284	7,700.00
Andy North T-7	69-69-73-65 - 276	20,400.00	Gavin Levenson . T-26	77-67-68-72 - 284	7,700.00
Gordon BrandT-7	67-67-70-72-276	20.400.00*	Bill Kratzert T-30	75-68-75-67 - 285	7,100.00
Greg Norman T-7	71-68-70-67 - 276	20,400.00*	Manuel Pinero T-30	72-70-69-74 285	7.100.00*
Hubert Green . T-12	68-70-70-69 - 277	14,800.00	Philip Blackmar T-32	74-68-73-71 - 286	6,750.00
Mark McCumber T-12	69-68-68-72-277	14,800.00	Curtis Strange T-32	70-73-70-73 - 286	6.750.00
Tom Watson . T-12	69-67-72-69 - 277	14,800.00*	Ken Green 34	71-74-74-69 - 288	6,600.00
Fuzzy Zoeller	68-67-77-66 - 278	12,700.00	Mark Aebli 35	71-76-72-71 - 290	6,500.00
George Archer T-16	67-73-65-74 - 279	11.300.00	Bob Eastwood 36	67-76-73-78 - 294	6.400.00
Dan Forsman T-16	68-70-72-69 - 279	11,300.00	Bill Schumaker 37	73-74-75-74 - 296	6,300.00*
Bill Glasson T-16	69-66-73-71 - 279	11,300.00	Koichi Uehara 38	72-74-76-75 - 297	6,200.00*
Wayne Levi T-19	72-68-70-70 - 280	9.500.00	Chris Williams 39	71-78-73-76 - 298	6,100.00*
lan Baker-Finch T-19	73-70-67-70 - 280	9,500.00*	Paul Way . 40	75-70-75-79 - 299	6.000.00*
Scott Simpson T-19	68-72-72-68 - 280	9.500.00*	Jerry Anderson 41	77-74-74-75 - 300	5.900 00

^{*}Unofficial Money

B. C. OPEN

En-Joie Golf Club, Endicott, NY Par: 37-34-71 Yards: 6,966



Purse: \$300,000

August 28-September 1, 1985

LEADERS: First round—Bruce Lietzke, Joey Sindelar and Brett Upper shot 5-under par 66s and were one stroke ahead of Don Pooley, Denis Watson, Mike Reid and Andrew Magee. Second round—Jay Delsing tied the course record with a 9-under par 62 for a total of 7-under par 135 and was tied with Doug Tewell. Mark Calcavecchia was alone at 136. Third round—Lietzke birdied the last hole to tie Sindelar at 7-under par 206. Delsing, Reid, Pat Lindsey and David

CUT: 76 players at 2-over par 144.

Lundstrum were tied at 207.

PRO-AMATEUR: \$12,000, Individual, Jeff Sluman, 67, \$1,250. Team, Vance Heafner and George Burns, 52, \$1,125. **WEATHER:** Thursday, mostly sunny, Friday, rain most of day. Play was suspended for 2½ hours starting at 1.05. Play resumed at 3:25 p.m., but suspended again by darkness at 7:35 p.m. with 20 players still on course. Second round completed Saturday morning and then third round started at 11:30 a.m. It was cloudy and cool all day. Sunday, mostly sunny.

Winner: JOEY SINDELAR 66-71-69-68-274 \$54,000.00

Mike Reid 2 Bill Glasson 3 Bruce Lietzke T.4 David Lundstrom T.4 Pat Lindsey 6 Jay Delsing T.7 Ken Green T.7 Mac OGrady T.9 Andrew Magee T.9 Gene Sauers T.11 Lonnie Nielsen T.11 Mark Hayes T.11 Wayne Lev T.11 Jeff Sanders T.41 Howard Twitty T.11 Dave Eichelberger T.11 Gil Morgan T.18 Mike Sullivan T.18 Greg Powers T.18 Greg Powers T.18 Jett Sluman T.18 Leonard Thompson T.18 Steve Jones T.25 Doug Tewell T.25 Bob Tway T.25 Vance Heafner T.25 John Fought T.25 Peter Oosterhuis T.30	67.71.69.68 - 275 68.72.69.67 - 276 68.72.68.71 - 277 70.68.69.70 - 277 70.68.69.70 - 279 70.70.69.70 - 279 72.70.69.70 - 281 68.69.71.73 - 281 70.69.73.69 - 281 70.69.73.69 - 281 70.69.73.69 - 281 70.70.73.68 - 281 70.70.73.68 - 281 70.70.71.71 - 282 70.71.70.71 - 282 70.70.74.68 - 282 70.70.74.68 - 282 70.70.74.68 - 282 70.70.74.68 - 282 70.70.74.68 - 282 70.70.74.68 - 282 70.70.74.68 - 282 70.70.74.68 - 282 70.70.74.68 - 282 70.70.74.68 - 282 70.70.74.69 - 70.282 68.69.74.71 - 282 68.69.74.71 - 282 70.69.70 - 282 70.69.69.70 - 283 70.69.69.75 - 283 70.69.69.75 - 283 70.69.69.75 - 283 70.69.69.75 - 283 70.69.69.75 - 283 70.69.69.75 - 283 70.69.69.75 - 283	20,400 00 13,200 00 13,200 00 10,800 00 9,675 00 9,675 00 8,400 00 5,957 15 5,957 14 5,957 14 5,957 14 5,957 14 3,651 43 3,651 43 4,651 45 4,651 45	Mike Donald Jodie Mudd Loren Roberts Brett Upper George Burns Jeff Hart Jeff Hart Dan Forsman Bobby Wadkins TDave Peege Frank Conner Rod Curl James Hallet Terry Snodgras Mark Calcavecchia Rick Dalpos Steve Elkington Tim Norris Kenny Knox Larry Rinker Mark Wiebe Peter Jacobsen Bruce Soulsby Denis Watson Chris Perry Chip Beck Philip Blackmar Ken Brown Fred Couples Time Vorles Time Perry The Chip Beck The Politic Politic Politic Politic Politic Time Tered Couples Time Mike Hulbert Time Tered Couples Time Tered Tere	41 41 41 41 41 41 47 47 47 47 47 52 52 55 56 56 56 61 61 61 61 61	70 69 75 71 285 71 70 73 72 286 69 75 72 70 286 66 73 74 73 286 68 71 73 74 286 68 71 73 74 286 69 73 76 69 287 72 72 74 70 287 73 69 70 75 73 287 69 73 72 74 288 69 73 72 74 288 69 67 76 76 288 70 75 73 287 70 75 73 287 70 75 73 287 70 75 73 287 70 75 74 288 70 75 74 289 71 73 77 71 289 71 73 77 75 290 71 73 71 75 290 71 73 71 75 290 71 72 74 73 290 71 71 77 70 290 71 71 76 72 290	1.447.50 1.080.00 1.080.00 1.080.00 1.080.00 1.080.00 1.080.00 793.20 793.20 793.20 793.20 793.50 703.50 703.50 672.00 672.00 672.00 630.00 630.00 630.00 630.00 630.00 630.00
Bob Tway T-25	72-71-71 69 - 283	2.340.00	Philip Blackmar T-	-61	71-72-74-73 - 290	630.00
Vance Heafner T-25			Ken Brown T-	-61		
Peter Oosterhuis T-30	72-72-72-68 - 284	1.863.00	Mike Hulbert T-	-61	69-73-73-75 - 290	630.00
Scott Simpson . T/30 Tim Simpson . T/30	71 71 73 69 – 284 68 72 70 74 – 284	1.863.00	Bob Gilder T- Bob Eastwood		72-70-72-76 – 290 73-67-75-76 – 291	630.00
Tom Purtzer . T-30	73-68-74-69 - 284	1,863.00	Tom Sieckmann T-	71	70-74-75-73 292	582.00
Jay Haas T-30 Willie Wood T-35	74 70 70 70 – 284 72 69 72 72 – 285	1,863.00	David Thore T- Richie Karl		72-72-76 - 292 72-68-75-77 - 292	582.00 582.00
Scott Hoch T-35	71-73-68-73 - 285	1.447.50	Curt Byrum		72-72-77-71 - 292	582.00
Larry Ziegler . T-35	73-70-72-70 - 285	1,447.50	Wayne Grady T-	-71	74-68-74-76 - 292	582.00
Richard Zokol T-35 Pat McGowan T-35	69-74-70-72 - 285 69-69-75-72 - 285	1.447 50 1.447 50	Bill Sander	76	74-69-74-78 – 295	564 00

BANK OF BOSTON CLASSIC

Purse: \$400,000 September 5-8, 1985

BANK OF BOSTON CLASSIC

Pleasant Valley CC, Sutton, MA Par: 36-35-71 Yards: 7,102

LEADERS: First round - John Mahaffey, Brad Fabel and Steve Elkington

posted 6-under par 65s and led by one over Leonard Thompson and Jim Hallet. **Second round** — George Burns shot a 5-under par 66 for a total of 9-under par 133 and led by two strokes over Mahaffey and Greg Norman. Third round - Mahaffey shot a 66 and moved into a tie with Burns at 12-under par 201. Norman was alone at 203.

CUT: 79 players at even par 142.

PRO-AMATEUR: \$12,500. Individual - Denis Watson, 66, \$1,250. Team - Fuzzy Zoeller, 53, \$1,250.

WEATHER: Thursday, mostly cloudy. Friday, cloudy with some rain. Saturday, misty early but clearing partially in afternoon. Sunday, sunny.

Winner: GEORGE BURNS 67-66-68-66 - 267 \$72,000.00

Greg Norman T-2	67-68-68-70-273	26,400.00	Steve Elkington T-37	65-73-70-73-281	1,720.00
Leonard Thompson . T-2	66-71-69-67 - 273	26,400.00	Ken GreenT-37	70-71-69-71 - 281	1,720.00
Jodie Mudd T-2	69-67-70-67 273	26.400.00	James Hallet T-37	66-72-69-74 - 281	1,720.00
John Mahaffev T-2	65-70-66-72 - 273	26,400.00	Larry Rinker T-44	72-68-65-77 282	1,180.58
Calvin Peete	71-69-68-66-274	14,400.00	Tim Simpson T-44	72-70-69-71 - 282	1,180.57
Joey Sindelar T-7	70-68-67-70 - 275	12,466.67	Terry Snodgrass T-44	71-68-72-71 - 282	1,180.57
Lennie Clements T-7	74-63-68-70-275	12.466.67	Ron Streck T-44	68-72-72-70 - 282	1,180.57
Brad Fabel T-7	65-72-68-70-275	12,466.66	Jack Renner T-44	67-72-73-70 - 282	1,180.57
Steve Pate T-10	68-70-68-70-276	9.200.00	Mark Hayes T-44	67-73-72-70 - 282	1,180.57
Chris Perry T-10	68-68-71-69-276	9.200.00	Robert Lohr T-44	71-66-75-70 - 282	1,180.57
Fuzzy Zoeller T-10	71-68-69-68 276	9,200.00	Kermit Zarley T-51	72-68-72-71 - 283	931.00
Frank Conner T-10	69-67-72-68 - 276	9.200.00	Bobby Wadkins T-51	70-72-73-68 - 283	931.00
Wayne Levi T-10	68-68-72-68 - 276	9.200.00	Gene Sauers T-51	70-72-73-68 - 283	931.00
Loren Roberts T-15	70-69-67-71 - 277	6,200.00	Ronnie Black T-51	73-69-72-69-283	931.00
Don Pooley T-15	71-70-69-67-277	6.200.00	Curt Byrum T-51	72-69-70-72 - 283	931.00
Howard Twitty T-15	69-69-71-68 - 277	6.200.00	Greg Powers T-51	73-69-69-72-283	931.00
Chip Beck T-15	69-69-67-72-277	6,200.00	Clarence Rose T-51	69-73-69-72-283	931.00
Brad Faxon T-15	71-68-65-73-277	6.200.00	Mark Lye	68-69-71-75 - 283	931.00
Mike Nicolette T-15	75-65-68-69-277	6,200.00	Bill Bergin T-59	68-73-70-73 - 284	880.00
John Fought. T-21	74-65-70-69 - 278	4.480.00	Mike Donald T-59	70-71-70-73-284	880.00
David Frost T-21	72-70-70-66-278	4,480.00	Mark Pfeil T-59	71-71-71-71 - 284	880.00
Pat Lindsey T-21	71-69-70-68 - 278	4,480.00	Mark Wiebe T-62	69-72-73-71 - 285	840.00
David Thore T-24	70-68-69-72-279	3,240.00	Gary Pinns T-62	69-72-73-71 285	840.00
Bill Sander T-24	70-68-73-68 279	3,240.00	Bobby Cole T-62	68-71-71-75 - 285	840.00
Tim Norris T-24	70-68-69-72 - 279	3,240.00	Curtis Strange T-62	67-75-71-72-285	840.00
David Graham T-24	69-71-68-71-279	3.240.00	Jim Rutledge . T-62	68-70-73-74 - 285	840.00
Jay Haas T-24	70-71-70-68 - 279	3.240.00	Mike Gove T-62	69-73-70-73 285	840.00
Mike McCullough . T-24	68-70-73-68 - 279	3,240.00	Jeff Hart T-62	70-72-74-69 - 285	840.00
Ken Brown T-30	70-70-68-72 280	2,377.15	Bill Buttner T-69	73-69-71-73 286	800.00
Buddy Gardner T-30	68-67-71-74-280	2,377.15	Gil Morgan . T-69	70-70-73-73 - 286	800.00
Robert Wrenn T-30	68-70-70-72 - 280	2,377.14	Bob Gilder T-69	72-69-72-73 286	800.00
Brett Upper . T-30	71-69-67-73 - 280	2,377.14	Mike Sullivan T-72	72-68-76-71 - 287	776.00
Bill Calfee T-30	70-72-68-70 - 280	2,377.14	Jim Thorpe T-72	73-68-73-73 287	776.00
David Edwards T-30	70-69-71-70 - 280	2,377 14	Barry Jaeckel T-72	70-70-75-72 - 287	776.00
Victor RegaladoT-30	72-67-69-72 - 280	2,377.14	Willie Wood T-75	72-68-72-76 - 288	744 00
George Archer T-37	68-71-72-70 281	1,720.00	Jim Gallagher, Jr T-75	72-70-75-71 - 288	744 00
Steven Bowman . T-37	67-69-72-73 281	1,720.00	Ernie Gonzalez . T-75	69-71-73-75 - 288	744.00
Fred Couples T-37	67-71-72-71 281	1,720.00	Lance Ten Broeck T-75	71-71-75-71 288	744.00
Rod Curl T-37	73-67-71-70 - 281	1,720.00	Morris Hatalsky T-75	72-69-74-73-288	744.00

GREATER MILWAUKEE OPEN

Tuckaway CC, Franklin, WI Par: 36-36-72 Yards: 7,010 Purse: \$300,000 September 12-15, 1985

LEADERS: First round — Jim Colbert, with a six-under par 66, led by two over 12 players. Second round — Colbert and Jeff Sanders shared the lead at nine-under par 135. They led by one over Greg Twiggs. Third round — Jim Thorpe, with a tournament record 62, was at 12-under 204 and led Sanders by one.

CUT: 72 players at one-over par 145 or better.

PRO-AMATEUR: \$12,500. Individual — Mark Lye and Tim Simpson, 68, \$1,125 each. Team — Allen Miller, 54, \$1,250. **WEATHER:** Cool, cloudy and breezy on Thursday and Friday, warmer and sunny the last two days.

Winner: JIM THORPE 73-69-62-70 - 274 \$54,000.00

Jack Nicklaus2	70-69-67-71 - 277	\$32,400.00	Mike Gove T-34	72-71-72-70-285	1,482.86
Tim Simpson T-3	70-71-66-72-279	13,530.00	Victor Regalado T-34	70-74-71-70 - 285	1,482.85
Greg Twiggs T-3	68-68-70-73 - 279	13,530.00	Phil Hancock T-34	71-72-69-73 285	1,482.85
Larry Rinker T-3	68-70-68-73-279	13,530.00	J. C. Snead T-41	71-74-68-73-286	1,050.00
Brad Fabel T-3	68-73-69-69 - 279	13,530.00	Bobby Clampett T-41	69-70-71-76 - 286	1,050.00
Pat McGowanT-3	72-73-69-65 - 279	13,530.00	Peter Oosterhuis T-41	73-70-70-73 - 286	1,050.00
Mike Sullivan T-8	68-74-71-67-280	8,700.00	Brad Faxon T-41	69-69-74-74 - 286	1,050.00
David Frost T-8	70-68-70-72-280	8,700.00	Gary Hallberg T-41	71-73-68-74-286	1,050.00
Jodie Mudd T-8	72-70-66-72 - 280	8,700.00	Mike Hill T-41	73-69-70-74 286	1,050.00
Don Pooley T-11	72-66-72-71 - 281	6,600.00	Roger MaltbieT-41	68-70-75-73-286	1,050.00
Payne Stewart T-11	68-72-71-70-281	6,600.00	Paul Azinger T-48	70-75-70-72 - 287	754.00
Andy Bean T-11	71-68-70-72 - 281	6,600.00	Tim NorrisT-48	71-70-68-78-287	754.00
James Hallet T-11	70-71-67-73 - 281	6,600.00	Bill CalfeeT-48	73-70-72-72-287	754.00
Jeff Sanders T-15	68-67-70-77 - 282	4,800.00	Rick Dalpos T-48	70-73-69-75-287	754.00
George Burns T-15	69-68-73-72 - 282	4,800.00	John Mahaffey T-48	74-67-73-73-287	754.00
Clark BurroughsT-15	74-70-71-67 - 282	4,800.00	Mark McCumber T-48	75-68-71-73-287	754.00
Russ Cochran T-15	68-71-68-75 - 282	4,800.00	Loren Roberts T-54	68-76-71-73-288	681.00
Steve Elkington T-15	72-69-71-70 - 282	4,800.00	Richard FehrT-54	69-72-75-72-288	681.00
David Thore T-20	70-69-69-75 - 283	3,372.00	Jay Haas T-54	74-68-74-72-288	681.00
Dan PohlT-20	73-72-69-69 - 283	3,372.00	Gary Koch T-54	71-72-70-75 - 288	681.00
Jim DentT-20	73-71-69-70 - 283	3,372.00	Steven Liebler T-54	75-70-71-72 - 288	681.00
Steve Jones T-20	74-68-74-67 - 283	3,372.00	Gary McCord T-54	70-70-75-73-288	681.00
Bill Kratzert T-20	68-73-68-74 - 283	3,372.00	David Ogrin T-60	70-73-68-78 - 289	657.00
Richard ZokolT-25	74-70-71-69-284	2,146.67	Gary Groh T-60	72-72-75-70 - 289	657.00
Bill Sander T-25	69-71-70-74 - 284	2,146.67	Joey Sindelar T-62	68-69-75-78 - 290	645.00
Chi Chi Rodriguez T-25	72-71-70-71 - 284	2,146.67	Mike Morley T-62	75-69-72-74 - 290	645.00
Bill Bergin T-25	70-71-70-73 - 284	2,146.67	Ron Commans T-64	75-69-76-71 - 291	633.00
Barry Jaeckel T-25	71-72-69-72 - 284	2,146.67	Bob Murphy T-64	70-73-69-79 - 291	633.00
Pat Lindsey T-25	71-73-69-71 - 284	2,146.67	George Archer T-66	73-71-72-76 - 292	621.00
Robert WrennT-25	73-72-68-71 - 284	2,146.66	Mick Soli T-66	70-75-73-74 - 292	621.00
Steven Bowman T-25	74-67-69-74 - 284	2,146.66	Ronnie Black T-68	73-70-73-77 - 293	606.00
Rex Caldwell T-25	72-69-70-73 - 284	2,146.66	John FoughtT-68	74-71-76-72-293	606.00
Tommy Valentine T-34	73-71-69-72 - 285	1,482.86	Ed TerasaT-68	68-74-76-75-293	606.00
Howard Twitty T-34	71-74-70-70 285	1,482.86	Dave Davis T-71	73-71-72-78-294	591.00
Jim Colbert T-34	66-69-75-75 - 285	1,482.86	Lee Rinker T-71	75-70-76-73 - 294	591.00
Keith Fergus T-34	73-71-69-72 - 285	1,482.86			

SOUTHWEST GOLF CLASSIC

Fairway Oaks G&RC, Abilene, TX Par: 36-36-72 Yards: 7,166 Purse: \$400,000
September 19-22, 1985

LEADERS: First round — Andy Bean and Steve Jones shot six-under par 66s and led by one stroke over Ben Crenshaw and David Lundstrom.

Second round — Bean added a 67 for an 11-under par 133 and led by one over Mike Reid. Third round — Bean and Reid were tied at 14-under par 202. Hall Sutton was alone at 203.

CUT: 72 players at even-par 144.

PRO-AMATEUR: \$12,500. Individual – Tom Watson, 64, \$1,250. Team – Tim Simpson, 52, \$1,250. WEATHER: Very windy Thursday and Friday. Calm on Saturday, Windy again on Sunday.

Winner: HAL SUTTON 68-67-67-71—273 \$72,000.00 (Won playoff with birdie on first extra hole).

Mike Reid 2	68-66-67-72-273	\$43,200.00	Chris Perry T-33	72-71-69-76 288	2,025.00
Howard Twitty 3	69-68-68-69-274	27,200.00	Steve Elkington T-33	68-72-75-73-288	2.025.00
Richard Zokol 4	69-72-64-70 - 275	19,200.00	Mark O'Meara T-33	71-72-70-75 288	2.025.00
Jack Renner T-5	72-68-67-70-277	14,600.00	J. C. Snead T-41	75-67-73-74 289	1,520.00
Jeff Sluman T-5	72-68-69-68-277	14,600.00	Tony Sills T-41	74-69-69-77 289	1,520.00
Andy Bean	66-67-68-76-277	14,600.00	Rod Curl T-41	69-74-72-74-289	1,520.00
Wayne Levi 8	70-71-68-69-278	12,400.00	Ralph Landrum T-41	72-71-69-77 289	1.520.00
Dan Pohl 9	68-69-68-74-279	11.600.00	D. A. Weibring T-45	69-75-72-74-290	1.204.00
Charles Bolling T-10	71-69-69-71 - 280	10,400.00	Bob Tway T-45	72-72-71-75 - 290	1.204.00
Pat Lindsey T-10	70-72-69-69-280	10,400.00	John Fought T-45	74-69-70-77 - 290	1,204.00
Curtis Strange T-12	70-69-69-74-282	7,150.00	David Lundstrom T-45	67-75-74-74-290	1.204.00
Wille Wood	70-68-71-73-282	7,150.00	Rives McBee T-49	72-72-71-76-291	1,010.67
Tom Purtzer T-12	70-68-69-75 - 282	7,150.00	Nick Price	71-70-72-78-291	1,010.67
Bill Sander T-12	68-67-71-76 - 282	7,150.00	Peter Oosterhuis T-49	72-71-70-78-291	1,010.66
Lindy Miller T-12	71-71-69-71 - 282	7,150.00	Leonard Thompson .T-52	71-73-70-78-292	928.00
Bill Buttner T-12	69-73-67-73 - 282	7,150.00	John Adams T-52	71-70-72-79-292	928.00
Rex Caldwell T-12	69-71-68-74 - 282	7,150.00	Jim Gallagher, Jr T-52	74-70-72-76 - 292	928.00
Ben CrenshawT-12	67-73-72-70 - 282	7,150.00	Morris Hatalsky T-52	73-67-76-76-292	928.00
Gil Morgan T-20	71-72-65-75 - 283	5,000.00	Mike Hulbert T-52	72-71-71-78-292	928.00
Ken BrownT-20	70-70-69-74 283	5,000.00	Tom Jenkins T-52	73-68-75-76 - 292	928.00
Thomas Lehman 22	70-72-69-73 - 284	4,480.00	Steven Bowman T-58	72-70-73-78293	888.00
Tom Watson T-23	77-67-70-71 – 285	3,840.00	Mac O'Grady T-58	71-71-73-78293	888.00
Doug Tewell T-23	69-69-72-75 - 285	3,840.00	Kenny Knox T-58	69-75-70-79 - 293	888.00
Mark Calcavecchia T-23	74-70-70-71 - 285	3,840.00	Vance Heafner 61	69-75-71-79 - 294	872.00
David ThoreT-26	70-73-66-77 - 286	3,080.00	Bill Bergin T-62	70-73-76-76 - 295	856.00
Jay Delsing T-26	70-71-68-77 - 286	3,080.00	Charles CoodyT-62	71-70-74-80 295	856.00
Bob Gilder T-26	70-71-70-75 – 286	3,080.00	Bill GlassonT-62	72-72-79 - 295	856.00
Johnny Miller T-29	69-73-66-79 - 287	2,660.00	Mike Bright T-65	71-73-75-77 - 296	836.00
Keith Fergus T-29	70-68-72-77 – 287	2,660.00	Pat McGowan T-65	73-71-74-78 - 296	836.00
Steve Jones T-29	66-74-70-77 - 287	2,660.00	Lennie Clements 67	72-71-77-77 - 297	824.00
Mark Lye	70-74-68-75 – 287	2,660.00	Ron Commans 68	71-70-75-84 300	816.00
Clarence Rose T-33	71-71-69-77 — 288	2,025.00	Chip BeckT-69	73-70-74-84 - 301	800.00
Ron Streck T-33	74-68-71-75 — 288	2,025.00	Danny Mijovic T-69	73-71-71-86-301	800.00
George Archer T-33	68-74-70-76 - 288	2,025.00	Frank Conner T-69	70-73-72-86 - 301	800.00
Fred Couples T-33	70-71-67-80 - 288	2,025.00	Stuart Smith72	70-74-78-82 304	784.00
David Edwards T-33	73-69-67-79 - 288	2,025.00			

TEXAS OPEN

Oak Hills CC, San Antonio, TX Par: 35-35-70 Yards: 6,576 Purse: \$350,000 September 26-29, 1985

LEADERS: First round — Mike Gove shot a 7-under par 29-34—63 and led by one over Jodie Mudd. Second round — Mudd added a 65 for an

11-under par 129 and led by four strokes over Mark Hayes and Tony Sills. *Third round* – Mudd retained a four-stroke lead after his round of 68 for a 13-under par 197. Mahaffey was at 201 after a 65 and Hayes was at 202.

CUT: 79 players at three-over par 143.

PRO-AMATEUR: \$12,500. Individual - Mark O'Meara, 62, \$1,250. Team - Ralph Landrum, 48, \$1,250.

WEATHER: Mostly sunny on Thursday and Friday. Saturday, there was a 1-hour, 50-minute delay starting at 1:40 p.m. due to severe thunderstorms. Play was halted for the day at 6 p.m. due to more rain. Fifteen players still had to complete the third round. Heavy rain made it impossible to play Sunday, so the third round was resumed Monday morning at 8 a.m. The fourth round started at 10 a.m., Monday under clear skies but it was cool and windy.

Winner: JOHN MAHAFFEY 68-68-65-67—268 \$63,000.00 (Won playoff with par on second extra hole)

Jodie Mudd	64-65-68-71 - 268 69-68-67-67 - 271 66-67-69-69 - 271	\$37,800.00 20,300.00 20,300.00	Larry Ziegler T-34 Joe Inman T-34 Richard Zokol T-42	71-72-67-72 – 282 72-70-68-72 – 282 69-71-73-70 – 283	1,693.12 1,693.12 1,190.00
Jim Colbert	72-66-66-68 – 272 66-68-71-68 – 273	14,000.00	Brandel Chamblee . T-42 Bobby Clampett T-42	74-67-71-71 – 283 69-70-69-75 – 283	1,190.00
Andrew MageeT-6	71-71-67-64 - 273	12,162.50	Frank Conner T-42	66-70-73-74 - 283	1,190.00
Lanny WadkinsT-8	68-70-69-69 - 276	9,800.00	Steve Pate T-42	68-68-73-74 - 283	1,190.00
J. C. SneadT-8	71-70-67-68 - 276	9,800.00	Mike HulbertT-42	69-70-70-74 - 283	1,190.00
Tom Kite	69-68-67-72 - 276	9,800.00	Dan Pohl	65-73-71-75 – 284	959.00
Gary KochT-8	70-69-68-69 - 276	9,800.00	David Frost T-49	72-68-74-71 - 285	896.00
Ken Brown T-12	70-67-67-73 - 277	7,700.00	Pat McGowan T-49	71-72-69-73 - 285	896.00
Tim Norris T-12	71-70-67-69 - 277	7,700.00	Steve Veriato T-51	66-72-70-78 - 286	828.80
Chris Perry T-14	70-67-73-68 - 278	6,125.00	Jim Dent T-51	72-70-73-71 - 286	828.80
Mike Sullivan T-14	72-71-66-69 – 278 69-69-69-71 – 278	6,125.00 6.125.00	Mike Reid	68-75-70-73 - 286 70-71-72-73 - 286	828.80 828.80
On PooleyT-14 Charles BollingT-14	67-72-69-70 - 278	6.125.00	Gary Pinns T-51 Gary McCord T-51	71-70-71-74 - 286	828.80
Jim Thorpe	68-73-65-73 - 279	4.260.00	Mike Donald T-56	67-70-74-76 - 287	794.50
Fony Sills T-18	70-63-75-71 – 279	4,260.00	Richard Fehr T-56	70-70-71-76-287	794.50
George ArcherT-18	69-69-72-69 - 279	4.260.00	Rafael Alarcon T-58	70-69-75-74 – 288	770.00
Danny Edwards T-18	69-66-74-70 - 279	4.260.00	Paul AzingerT-58	72-71-73-72 - 288	770.00
Wayne Grady T-18	74-69-67-69 - 279	4.260.00	Jay Delsing T-58	71-69-74-74 - 288	770 00
Jonnie Hammond . T-18	67-71-71-70-279	4,260.00	Bill Glasson T-58	74-69-72-73 - 288	770.00
_arry Mize T-18	69-69-71-70-279	4,260.00	Bobby Nichols T-58	72-68-70-78 - 288	770.00
Mike Nicolette T-25	70-69-71-70 - 280	2.858.34	John Adams T-63	69-73-71-76-289	738.50
Ed Fiori	69-71-68-72-280	2,858.33	Bill Buttner T-63	70-72-72-75 - 289	738.50
Robert Lohr T-25	67-71-71-71-280	2,858.33	Dave Stockton T-63	67-73-74-75 - 289	738.50
Jim Rutledge T-28	67-71-72-71 - 281	2,327.50	Mike Gove T-63	63-78-75-73 - 289	738.50
Ron Streck T-28	74-69-65-73 - 281	2,327.50	Mark Calcavecchia .T-67	71-70-73-76 - 290	714.00
Howard Twitty T-28	71-70-69-71 – 281	2,327.50	Clarence Rose T-67	72-69-73-76 - 290	714.00
Fred Couples T-28	72-68-69-72 - 281	2,327.50	Lennie Clements T-67	67-73-72-78 - 290	714.00
Ben Crenshaw T-28	68-73-67-73 - 281	2,327.50	Vance Heafner T-70	73-70-71-77 – 291	689.50
Nick Price T-28	70-69-69-73 - 281	2,327.50	Jack Renner T-70	71-68-78-74 - 291	689.50
Peter Oosterhuis T-34	70-71-69-72 - 282	1,693.13	Greg Twiggs T-70	70-70-77-74 - 291	689.50
David Edwards T-34	68-69-73-72 - 282	1,693.13	Steven Liebler T-70	71-72-70-78 - 291	689.50
Keith Fergus T-34	70-71-67-74 - 282	1,693.13	Bob Gilder	71-67-74-80 - 292	672.00
Scott Hoch T-34	70-69-69-74 282 67-70-71-74 282	1.693.13	Nick Faldo	72-71-70-80 - 293	665.00
Willie Wood T-34 , eff Sluman T-34	73-69-68-72 - 282	1,693.12	Lance Ten Broeck76	72-71-76-75 – 294	658.00
cen olulian 1-34	10-03-00-12-202	1093.12			

SOUTHERN OPEN

Green Island CC, Columbus, GA Par: 35-35-70 Yards: 6,791

Purse: \$350,000 October 3-6, 1985

LEADERS: First round - Joey Sindelar shot a 7-under par 63 and led by one over Clarence Rose, Tim Simpson and Billy Pierot. Second round-Simpson added another 64 for a tournament record 12-under par 128.

He led by two over Rose. Third round - Simpson shot a 69 for a tournament record 13-under par 197 and he led by two over Rose and Bob Tway.

CUT: 75 players (including 2 amateurs) at one-over par 141.

PRO-AMATEUR: \$12,500. Individual - Corey Pavin, 65, \$1,250. Team - J.C. Snead, 50, \$1,250.

WEATHER: Mostly sunny Thursday, Friday and Saturday with swirling winds on Saturday. Sunday, sunny and mild.

Winner: TIM SIMPSON 64-64-69-67-264 \$63,000.00

| Pat Lindsey T-27 70-67-73-68 – 278 2,233.00 Peter Persons 71 71-70-73-73 – 289 Bill Sander T-27 67-67-72-72 – 278 2,233.00 Mike Smith 72 70-71-76-73 – 290 700.01 Larry Mize T-27 69-70-68-71 – 278 2,233.00 Jerry Pate T-73 72-69-72-79 – 292 689.51 J. C. Snead T-37 67-68-73-71 – 279 1,610.00 Mike Donald T-73 68-68-77-79 – 292 689.51 Bobby Cole T-37 70-69-70-70 – 279 1,610.00 68-68-77-79 – 292 689.51 | Wayne Grady T-27 68-71-71-68-278 2.233.00 Dennis Trixler T-69 69-70-73-76-288 710. Jeff Hart T-27 68-70-67-73-278 2.233.00 Allen Miller T-69 70-70-72-76-288 710.

 | Loren Roberts T-27 67-70-70-71 – 278 2,233.00 Mark Brooks T-67 68-71-71-77 – 287 724.
 | Charles Coody T-27 65-71-71-71 = 278 2.233.00 Ronnie Black T-63 67-71-76-72 = 286 745.
 | Bobby Wadkins T-27 70-67-72-69 – 278 2.233.00 Jim Rutledge T-63 72-68-72-74 – 286 745.1
 | Gary KochT-22 70-66-71-70 – 277 3,360.00 Hugh I RoyerT-60 69-72-71-73 – 285 | Richard Fehr T-22 71-69-68-69 – 277 3,360.00 Bob Murphy T-60 70-70-69-76 – 285 766. | Gene Sauers T-22 69-70-69-69 - 277 3,360.00 Kenny Knox T-58 67-71-76-70 - 284 780.
 | John Mahaffey T-17 68-68-67-73-276 4,900.00 Lennie Clements T-58 68-69-74-73-284 780. | Scott Hoor | Andy BeanT-17 69-70-70-67 – 276 4,900.00 Woody Blackburn . T-55 69-66-75-73 – 283 798.1 | Tom Purtzer T-17 66-71-69-70-276 4,900.00 Mike Nicolette T-50 69-69-70-74-282 844. | George Archer 114 03007000 270 0,000.00 Domino Flat Top 000 044
 | Larry Hillings | Paul AzingerT-10 68-70-70-66 - 274 8,400.00 Dan ForsmanT-50 68-68-70-76 - 282 844. | Mike Sullivan T-10 69-65-68-72 - 274 8,400.00 David Ogrin T-43 67-69-73-72 - 281 1,092.0 | Gorey Pavili 110 0/100000 2/4 0,400.00 Dilly 110.00 | Suey Sindelar Supplied to the supplied | Bobby Clampett T-6 71-65-67-69-272 11,725.00 Jay Delsing T-43
69-70-68-74-281 1,092.0 | Joey Sindelar .9 Corey Pavin .T-10 Jeff Sluman .T-10 Mike Sullivan .T-10 Paul Azinger .T-10 Larry Rinker .T-14 George Archer .T-14 Ken Green .T-14 Tom Purtzer .T-17 Andy Bean .T-17 Scott Hoch .T-17 Steve Jones .T-17 John Mahaffey .T-17 John Mahaffey .T-17 Gene Sauers .T-22 Charles Bolling .T-22 Richard Fehr .T-22 Gary Koch .T-22 Robert Lohr .T-22 Bobby Wadkins .T-27 Charles Coody .T-27 Loren Roberts .T-27 Charles Coody .T-27 Loren Roberts .T-27 Wayne Grady .T-27 Vayne Grady .T-27 Pat Lindsey .T-27 Pat Lindsey .T-27 Larry Mize .T-27 Larry Mize .T-27 Larry Mize .T-27 Lonen Roberts .T-27 Larry Mize .T-27 Larry Mize .T-27 Larry Mize .T-27 Jeff Hart .T-27 Larry Mize .T-27 J. C. Snead .T-37 | 63-68-72-70 - 273 67-70-69-68 - 274 67-66-70-71 - 274 69-65-68-72 - 274 68-70-70-66 - 274 68-70-73-67 - 275 69-68-70-68 - 275 69-68-70-70-67 69-70-70-67 - 276 69-70-70-67 - 276 69-70-69-69 - 277 70-70-70-70-70-77 70-70-70-70-70-70 69-71-70-68-277 70-67-72-68 - 277 70-67-72-68 - 277 70-67-72-68 - 277 70-67-72-68 - 277 70-67-72-68 - 277 70-67-72-68 - 277 70-67-72-68 - 277 70-67-72-68 - 278 69-70-68-71 - 278 68-71-71-68 - 278 68-71-71-68 - 278 68-71-71-68 - 278 68-71-71-68 - 278 68-71-71-68 - 278 68-71-71-68 - 278 68-71-71-68 - 278 68-71-71-68 - 278 68-71-71-68 - 278 68-71-71-68 - 278 68-71-71-68 - 278 68-71-71-68 - 278 68-71-71-68 - 278 68-71-71-68 - 278 69-70-68-71 - 278 69-70-68-71 - 278 67-68-73 - 1 - 278 | 10,150.00
8,400.00
8,400.00
8,400.00
6,300.00
6,300.00
4,900.00
4,900.00
4,900.00
4,900.00
3,360.00
3,360.00
3,360.00
2,233.00
2,233.00
2,233.00
2,233.00
2,233.00
2,233.00
2,233.00
2,233.00
2,233.00
2,233.00
2,233.00
2,233.00
2,233.00
2,233.00
2,233.00 | Dan Halldorson T-43 Billy Pierot T-43 Sammy Rachels T-43 David Ogrin T-43 Dan Forsman T-50 Hubert Green T-50 Donnie Hammond T-50 Mike Nicolette T-50 Woody Blackburn T-55 Lou Graham T-55 Lou Graham T-55 Lennie Clements T-58 Kenny Knox T-58 David Lundstrom T-60 Bob Murphy T-60 Hugh I. Royer T-60 Bill Calfee T-63 Jim Rutledge T-63 Jim Rutledge T-63 Alm Rutledge T-63 Ronnie Black T-63 Ronnie Black T-63 Mark Brooks T-67 Dewitt Weaver T-67 Dennis Trixler T-69 Allen Miller T-69 Allen Miller T-69 Peter Persons T-1 Mike Smith T-22 Jerry Pate T-573 | 69-72-71-69 - 281 64-69-74-74 - 281 72-69-72-68 - 281 67-69-73-72 - 281 68-68-70-76 - 282 69-71-72-70 - 282 70-68-75-69 - 282 69-69-70-74 - 282 69-69-70-74 - 282 69-69-70-74 - 282 69-69-70-74 - 283 68-69-72-72 - 283 68-69-74-73 - 284 67-73-73-70 - 284 69-67-79-70 - 285 70-70-69-76 - 285 69-68-72-77 - 286 72-68-72-74 - 286 72-68-72-74 - 286 68-71-71-76-72 - 286 68-71-71-76-72 - 286 68-71-71-76-73 - 286 70-70-71-76 - 287 69-70-73-76 - 288 70-70-72-76 - 288 70-70-72-76 - 288 70-70-72-76 - 288 70-71-76-73 - 290 70-71-67-33 - 290 70-71-67-33 - 290 70-71-67-63 - 290 70-69-72-79 - 292 | 1,400.0
1,092.0
1,092.0
1,092.0
1,092.0
1,092.0
1,092.0
1,092.0
1,092.0
844.2
844.2
844.2
844.2
798.0
780.0
766.0
766.5
745.0
745.0
724.7
724.7
724.7
720.0
710.0
710.0
710.0
710.0
710.0
710.0
710.0
710.0
710.0
710.0
710.0
710.0
710.0
710.0
710.0
710.0
710.0
710.0
710.0
710.0
710.0
710.0
710.0
710.0
710.0
710.0
710.0
710.0
710.0
710.0
710.0
710.0
710.0
710.0
710.0
710.0
710.0
710.0
710.0
710.0
710.0
710.0
710.0
710.0
710.0
710.0
710.0
710.0
710.0
710.0
710.0
710.0
710.0
710.0
710.0
710.0
710.0
710.0
710.0
710.0
710.0
710.0
710.0
710.0
710.0
710.0
710.0
710.0
710.0
710.0
710.0
710.0
710.0
710.0
710.0
710.0
710.0
710.0
710.0
710.0
710.0
710.0
710.0
710.0
710.0
710.0
710.0
710.0
710.0
710.0
710.0
710.0
710.0
710.0
710.0
710.0
710.0
710.0
710.0
710.0
710.0
710.0
710.0
710.0
710.0
710.0
710.0
710.0
710.0
710.0
710.0
710.0
710.0
710.0
710.0
710.0
710.0
710.0
710.0
710.0
710.0
710.0
710.0
710.0
710.0
710.0
710.0
710.0
710.0
710.0
710.0
710.0
710.0
710.0
710.0
710.0
710.0
710.0
710.0
710.0
710.0
710.0
710.0
710.0
710.0
710.0
710.0
710.0
710.0
710.0
710.0
710.0
710.0
710.0
710.0
710.0
710.0
710.0
710.0
710.0
710.0
710.0
710.0
710.0
710.0
710.0
710.0
710.0
710.0
710.0
710.0
710.0
710.0
710.0
710.0
710.0
710.0
710.0
710.0
710.0
710.0
710.0
710.0
710.0
710.0
710.0
710.0
710.0
710.0
710.0
710.0
710.0
710.0
710.0
710.0
710.0
710.0
710.0
710.0
710.0
710.0
710.0
710.0
710.0
710.0
710.0
710.0
710.0
710.0
710.0
710.0
710.0
710.0
710.0
710.0
710.0
710.0
710.0
710.0
710.0
710.0
710.0
710.0
710.0
710.0
710.0
710.0
710.0
710.0
710.0
710.0
710.0
710.0
710.0
710.0
710.0
710.0
710.0
710.0
710.0
710.0
710.0
710.0
710.0
710.0
710.0
710.0
710.0
710.0
710.0
710.0
710.0
710.0
710.0
710.0
710.0
710.0
710.0
710.0
710.0
710.0
710.0
710.0
710.0
710.0
710.0
710.0
710.0
710.0
710.0
710.0
710.0
710.0
710.0
710.0
710.0
710.0
710.0
710.0
710.0
710.0
710.0
710.0
710.0
710.0
710.0
710.0
710.0
710.0
710.0
710.0
710.0
710.0
710.0
710.0
710.0
710.0
710.0
710.0
710.0
710.0
710.0
710.0
710.0
710.0
710.0
710.0
710.0
710.0
710.0
710.0
710.0
710.0
710.0
710.0 |
--
--
--
---|---
--
---|--|---
--	--	--	---
--	--	--	--
--			
Bobby Clampett T-6	Bobby Clampett T-6 71-65-67-69-272 11,725.00 Jay Delsing T-43 69-70-68-74-281 1,092. Joey Sindelar 9 63-68-72-70-273 10,150.00 Dan Halidorson T-43 69-72-71-69-281 1,092. Joey Sindelar 9 63-68-72-70-273 10,150.00 Dan Halidorson T-43 69-72-71-69-281 1,092. Joeff Sluman T-10 67-66-70-71-274 8,400.00 Sammy Rachels T-43 72-69-72-68-281 1,092. Mike Sullivan T-10 69-65-68-72-274 8,400.00 David Ogrin T-43 67-69-73-72-281 1,092. Paul Azinger T-10 68-70-70-66-274 8,400.00 Dan Forsman T-50 68-68-70-76-282 844. Larry Rinker T-14 65-70-73-67-275 6,300.00 Hubert Green T-50 69-71-72-70-282 844. Ken Green T-14 69-68-70-275 6,300.00 Donnie Hammond T-50 70-68-75-9-282 844. Ken Green T-14 70-68-67-70-275 6,300.00 Barry Jaeckel T-50 69-72-71-70-282 844. Tom Purtzer T-17 66-71-69-70-276 4,900.00 Mike Nicolette T-50 69-69-70-74-282 844. Andy Bean T-17 69-70-70-67-276 4,900.00 Woody Blackburn T-55 69-66-75-73-283 798. Steve Jones T-17 68-68-70-71-276 4,900.00 Lou Graham T-55 70-69-72-72-283 798. John Mahaffey T-17 68-68-67-32-276 4,900.00 Lou Graham T-55 70-69-72-72-283 798. John Mahaffey T-17 68-68-69-277 3,360.00 Ronnie Black D-18 67-71-76-70-285 766. Gary Koch T-22 70-66-71-70-277 3,360.00 Bob Murphy T-60 69-67-79-70-285 766. Gary Koch T-22 70-67-72-68-277 3,360.00 Bill Calfee T-63 72-68-72-71-286 745. Bobby Wadkins T-27 70-67-72-68-277 3,360.00 Bill Calfee T-63 72-68-72-71-286 745. George Burns T-27 69-71-71-67-278 2,233.00 Chip Beck T-63 70-68-71-71-72-8 745. Loren Roberts T-27 67-70-70-71-278 2,233.00 Mark Brooks T-67 68-71-71-77-287 724.		

 | Bobby Clampett T-6
 | Bobby Clampett T-6
 | Bobby Clampett T-6 71-65-67-69 - 272 11,725.00 Jay Delsing T-43 69-70-68-74 - 281 1,092.0 Joey Sindelar 9 63-68-72-70 - 273 10,150.00 Dan Halldorson T-43 69-72-71-69 - 281 1,092.0 Joey Sindelar 9 63-68-72-70 - 273 10,150.00 Dan Halldorson T-43 69-72-71-69 - 281 1,092.0 Joepf Sluman T-10 67-66-70-71 - 274 8,400.00 Sammy Rachels T-43 72-69-72-68-281 1,092.0 Joepf Sluman T-10 69-65-68-72 - 274 8,400.00 David Ogrin T-43 67-69-73-72 - 281 1,092.0 Joepf Sluman T-10 69-65-68-72 - 274 8,400.00 David Ogrin T-43 67-69-73-72 - 281 1,092.0 Joepf Sluman T-10 69-65-68-72-274 8,400.00 David Ogrin T-43 67-69-73-72 - 281 1,092.0 Joepf Sluman T-10 69-65-68-72-275 6,300.00 David Ogrin T-43 67-69-73-72 - 281 1,092.0 Joepf Sluman T-10 69-65-68-72-275 6,300.00 David Ogrin T-43 67-69-72-70-282 844.0 Joepf Sluman T-14 69-68-70-275 6,300.00 David Green T-50 69-71-72-70-282 844.0 Joepf Sluman T-14 69-68-70-275 6,300.00 Barry Jaeckel T-50 69-71-72-70-282 844.0 Joepf Sluman T-17 69-70-70-67-276 4,900.00 Mike Nicolette T-50 69-69-70-74-282 844.0 Joepf Sluman T-17 69-68-73-276 4,900.00 Mork Lye T-55 67-67-73-283 798.0 John Mahaffey T-17 68-68-67-73-276 4,900.00 Mark Lye T-55 67-73-73-70-283 798.0 John Mahaffey T-17 68-68-69-277 3,360.00 Bob Murphy T-60 69-77-70-69-76-285 766.0 Gary Koch T-22 71-69-68-69-277 3,360.00 Bob Murphy T-60 69-77-70-69-76-285 766.0 Joepf Sluman T-50 69-70-70-67-277 3,360.00 Bob Murphy T-60 69-72-71-73-285 745.0 Joepf Sluman T-18 69-70-70-67-277 3,360.00 Bob Murphy T-60 70-70-69-76-285 766.0 Joepf Sluman T-18 69-70-70-67-277 3,360.00 Bob Murphy T-60 70-70-69-76-285 766.0 Joepf Sluman T-18 69-70-70-67-277 3,360.00 Bob Murphy T-60 70-70-69-76-285 766.0 Joepf Sluman T-18 69-70-70-67-277 3,360.00 Bob Murphy T-60 70-70-69-76-285 766.0 Joepf Sluman T-18 69-70-70-67-277 3,360.00 Bob Murphy T-60 70-70-69-76-285 766.0 Joepf Sluman T-18 69-70-70-67-277 3,360.00 Bob Murphy T-60 70-70-69-76-285 766.0 Joepf Sluman T-18 69-70-70-67-277 3,360.00 Bob Murphy T-60 70-70-69-76-285 766.0 J
 | Bobby Clampett T-6 71-65-67-69-272 11,725.00 Jay Delsing T-43 69-70-88-74-281 1,092.1 Joey Sindelar 9 63-68-72-70-273 10,150.00 Dan Halidorson T-43 69-72-71-69-281 1,092.1 Corey Pavin T-10 67-66-70-72-724 8,400.00 Billy Pierot T-43 64-69-74-74-281 1,092.1 Jeff Sluman T-10 67-66-70-71-274 8,400.00 Sammy Rachels T-43 67-69-72-72-281 1,092.1 Mike Sullivan T-10 69-65-68-72-274 8,400.00 David Ogrin T-43 67-69-73-72-281 1,092.1 Larry Rinker T-14 65-70-73-67-275 6,300.00 Dan Forsman T-50 68-68-70-76-282 844. Ken Green T-14 69-88-70-68-275 6,300.00 Barry Jaeckel T-50 69-71-72-70-282 844. Tom Purtzer T-17 66-71-97-0-275 6,300.00 Mike Nicolette T-50 69-67-77-74-282 844. Andy Bean T-17 71-68-65-72-276 4,900.00 Mike N | Bobby Clampett T-6 71-65-67-69-272 11,725.00 Jay Delsing T-43 69-70-68-74-281 1,092. Joey Sindelar 9 63-68-72-70-273 10,150.00 Dan Halidorson T-43 69-72-71-69-281 1,092. Corey Pavin T-10 67-66-70-71-274 8,400.00 Billy Pierot T-43 64-69-74-74-281 1,092. Jeff Sluman T-10 67-66-70-71-274 8,400.00 Sammy Rachels T-43 67-69-72-72-286-281 1,092. Mike Sullivan T-10 68-70-76-68-274 8,400.00 David Ogrin T-43 67-69-73-72-281 1,092. Paul Azinger T-10 68-70-76-68-72-274 8,400.00 Dan Forsman T-50 68-68-70-76-282 844. Larry Rinker T-14 65-70-73-67-275 6,300.00 Hubert Green T-50 69-71-72-70-282 844. Ken Green T-14 69-68-70-68-275 6,300.00 Barry Jaeckel T-50 69-72-71-70-282 844. Tom Purtzer T-17 66-71-69-70-276 4,900.00 Mi | Bobby Clampett T-6 71-65-67-69-272 11,725.00 Jay Delsing T-43 69-70-68-74-281 1,092. Joey Sindelar 9 63-68-72-70-273 10,150.00 Dan Halidorson T-43 69-72-71-69-281 1,092. Corey Pavin T-10 67-66-70-71-274 8,400.00 Billy Pierot T-43 64-69-74-74-281 1,092. Jeff Sluman T-10 67-66-70-71-274 8,400.00 Sammy Rachels T-43 67-69-73-72-281 1,092.
Mike Sullivan T-10 68-70-76-68-274 8,400.00 David Ogrin T-43 67-69-73-72-281 1,092. Paul Azinger T-10 68-70-76-68-72-274 8,400.00 Dan Forsman T-50 68-68-70-76-282 844. Larry Rinker T-14 65-70-73-68-275 6,300.00 Hubert Green T-50 69-71-72-70-282 844. Ken Green T-14 66-71-69-70-275 6,300.00 Barry Jaeckel T-50 69-72-71-70-282 844. Tom Purtzer T-17 66-71-69-70-276 4,900.00 Mike N | Bobby Clampett T-6 71-65-67-69 – 272 11,725.00 Jay Delsing T-43 69-70-68-74 – 281 1,092.1 Joey Sindelar 9 63-68-72-70 – 273 10,150.00 Dan Halldorson T-43 69-72-71-69 – 281 1,092.1 Corey Pavin T-10 67-66-70-71 – 274 8,400.00 Billy Pierot T-43 64-69-74-74 – 281 1,092.1 Jeff Sluman T-10 67-66-70-71 – 274 8,400.00 Sammy Rachels T-43 72-69-72-68-281 1,092.1 Mike Sullivan T-10 68-70-76-62-274 8,400.00 David Ogrin T-43 67-69-73-72-281 1,092.1 Larry Rinker T-14 65-70-73-67-275 6,300.00 Dan Forsman T-50 68-67-07-62-282 844. George Archer T-14 69-68-70-68-275 6,300.00 Donnie Hammond T-50 70-68-75-69-282 844. Ken Green T-14 70-68-67-70-275 6,300.00 Barry Jaeckel T-50 69-72-71-70-282 844. Tom Purtzer T-17 66-71-69-70-276 4,900.00 | Bobby Clampett T-6 71-65-67-69-272 11,725.00 Jay Delsing T-43 69-70-68-74-281 1,092.1 Joey Sindelar 9 63-68-72-70-273 10,150.00 Dan Halidorson T-43 69-72-71-69-281 1,092.1 Corey Pavin T-10 67-66-70-71-274 8,400.00 Billy Pierot T-43 64-69-74-74-281 1,092.1 Jeff Sluman T-10 67-66-70-71-274 8,400.00 Sammy Rachels T-43 67-69-73-72-281 1,092.1 Mike Sullivan T-10 68-70-70-66-274 8,400.00 David Ogrin T-43 67-69-73-72-281 1,092.1 Paul Azinger T-10 68-70-76-66-274 8,400.00 Dan Forsman T-50 68-68-70-76-282 844. Larry Rinker T-14 65-70-73-67-275 6,300.00 Hubert Green T-50 69-71-72-70-282 844. Ken Green T-14 70-68-67-70-275 6,300.00 Barry Jaeckel T-50 69-72-71-70-282 844. Tom Purtzer T-17 66-71-69-70-276 4,900.00 Mike | Bobby Clampett .T-6 71-65-67-69-272 11,725.00 Jay Delsing .T-43 69-70-68-74-281 1,092.0 Joey Sindelar .9 63-68-72-70-273 10,150.00 Dan Halidorson .T-43 69-72-71-69-281 1,092.0 Corey Pavin .T-10 67-66-70-71-274 8,400.00 Billy Pierot .T-43 64-69-74-74-281 1,092.0 Jeff Sluman .T-10 67-66-70-71-274 8,400.00 Sammy Rachels .T-43 67-69-73-72-281 1,092.0 Mike Sullivan .T-10 68-70-70-66-274 8,400.00 David Ogrin .T-43 67-69-73-72-281 1,092.0 Paul Azinger .T-10 68-70-76-66-274 8,400.00 Dan Forsman .T-50 68-68-70-76-282 844.1 Larry Rinker .T-14 69-68-68-70-73-67-275 6,300.00 Donnie Hammond .T-50 69-72-71-70-282 844.1 Ken Green .T-14 70-68-67-70-275 6,300.00 Barry Jaeckel .T-50 69-72-71-70-282 844.1 Tom Purtzer .T-17 66-71-69-70-276 4, | Bobby Clampett .T-6 71-65-67-69 – 272 11,725.00 Jay Delsing .T-43 69-70-68-74 – 281 1,092.0 Joey Sindelar .9 63-68-72-70 – 273 10,150.00 Dan Halldorson .T-43 69-72-71-69 – 281 1,092.0 Corey Pavin .T-10 67-66-70-71 – 274 8,400.00 Billy Pierot .T-43 64-69-74-74 – 281 1,092.0 Jeff Sluman .T-10 69-65-68-72-274 8,400.00 Sammy Rachels .T-43 72-69-72-68 – 281 1,092.0 Mike Sullivan .T-10 69-65-68-72-274 8,400.00 Dan Forsman .T-50 68-68-70-76-282 844. Paul Azinger .T-14 65-70-73-67 – 275 6,300.00 Donnie Hammond .T-50 70-68-75-69 – 282 844. George Archer .T-14 69-68-70-68 – 275 6,300.00 Donnie Hammond .T-50 70-68-75-69 – 282 844. | Bobby Clampett T-6 71-65-67-69-272 11,725.00 Jay Delsing T-43 69-70-68-74-281 1,092.0 Joey Sindelar 9 63-68-72-70-273 10,150.00 Dan Halldorson T-43 69-72-71-69-281 1,092.0 Corey Pavin T-10 67-70-69-68-274
 8,400.00 Billy Pierot T-43 64-69-74-74-281 1,092.0 Jeff Sluman T-10 67-66-70-71-274 8,400.00 Sammy Rachels T-43 72-69-72-68-281 1,092.0 Mike Sullivan T-10 69-65-68-72-274 8,400.00 David Ogrin T-43 67-69-73-72-281 1,092.0 Paul Azinger T-10 68-70-70-66-274 8,400.00 Dan Forsman T-50 68-68-70-76-282 844.1 Larry Rinker T-14 65-70-73-67-275 6,300.00 Hubert Green T-50 69-71-72-70-282 844.1 | Bobby Clampett .T-6 71-65-67-69-272 11,725.00 Jay Delsing .T-43 69-70-88-74-281 1,092. Joey Sindelar .9 63-68-72-70-273 10,150.00 Dan Halidorson .T-43 69-72-871-69-281 1,092. Corey Pavin .T-10 67-60-69-68-274 8,400.00 Billy Pierot .T-43 64-69-74-74-281 1,092. Jeff Sluman .T-10 67-66-70-71-274 8,400.00 Sammy Rachels .T-43 67-69-73-72-281 1,092. Mike Sullivan .T-10 68-70-70-66-274 8,400.00 David Ogrin .T-43 67-69-73-72-281 1,092. Paul Azinger .T-10 68-70-70-66-274 8,400.00 Dan Forsman .T-50 68-68-70-76-282 844. | Bobby Clampett T-6 71-65-67-69-272 11,725.00 Jay Delsing T-43 69-70-68-74-281 1,092.1 Joey Sindelar 9 63-68-72-70-273 10,150.00 Dan Halidorson T-43 69-72-71-69-281 1,092.1 Corey Pavin T-10 67-69-68-274 8,400.00 Billy Pierot T-43 64-69-74-74-281 1,092.1 Jeff Sluman T-10 67-66-70-71-274 8,400.00 Sammy Rachels T-43 72-69-72-68-281 1,092.1 Mike Sullivan T-10 69-65-68-72-274 8,400.00 David Ogrin T-43 67-69-73-72-281 1,092.1 | Bobby Clampett T-6 71-65-67-69-272 11,725.00 Jay Delsing T-43 69-70-68-74-281 1,092.00 Jay Delsing T-43 69-70-68-74-281 1,092.00 Dan Halldorson T-43 69-72-71-69-281 1,092.00 Dan Halldorson T-43 64-69-74-74-281 1,092.00 Dan Halldorson Dan Halldors | Bobby Clampett T-6 71-65-67-69—272 11,725.00 Jay Delsing T-43 69-70-68-74—281 1,092.00 Jay Delsing T-43 69-72-71-69—281 1,092.00 Dan Halldorson T-43 69-72-71-69 1,092.00 Dan Halldorson | Bobby Clampett T-6 71-65-67-69-272 11,725.00 Jay Delsing T-43 69-70-68-74-281 1,092.0 | | |
 | | | 69-68-73-71 281 | |
| Payne Stewart T-6 68-68-69-67-272 11,725.00 Tom Sleckmann T-43 69-68-73-71-281 1,092.1 Bobby Clampett T-6 71-65-67-69-272 11,725.00 Jay Delsing T-43 69-70-68-74-281 1,092.1 Joey Sindelar 9 63-68-72-70-273 10,150.00 Dan Halldorson T-43 69-72-71-69-281 1,092.1 Jeff Sluman T-10 67-66-70-71-274 8,400.00 Billy Pierot T-43 64-69-74-74-281 1,092.1 Mike Sullivan T-10 69-65-68-72-274 8,400.00 David Ogrin T-43 67-69-73-72-281 1,092.1 Mike Sullivan T-10 68-70-70-66-274 8,400.00 Dan Forsman T-50 68-68-70-72-282 844.1 Larry Rinker T-14 69-70-73-67-275 6,300.00 Hubert Green T-50 69-71-72-70-282 844.1 Ken Green T-14 69-68-70-0-275 6,300.00 Barry Jaeckel T-50 69-72-71-70-282 844.1 Andy Bean T-17 76-68-70-272 6,300.00 Mike | Payne Stewart T-6 68-68-69-67-272 11,725.00 Tom Sieckmann T-43 69-68-73-71-281 1,092. Bobby Clampett T-6 71-65-67-69-272 11,725.00 Jay Delsing T-43 69-76-88-74-281 1,092. Joey Sindelar .9 63-68-72-70-273 10,150.00 Dan Halldorson T-43 69-72-71-69-281 1,092. Corey Pavin T-10 67-70-69-68-274 8,400.00 Billy Pierot T-43 69-72-71-69-281 1,092. Jeff Sluman T-10 67-66-70-71-274 8,400.00 Dan Halldorson T-43 64-69-74-74-281 1,092. Mike Sullivan T-10 69-66-70-71-274 8,400.00 Dan Forsman T-50 66-87-72-68-281 1,092. Paul Azinger T-10 68-70-73-67-275 6,300.00 Dan Forsman T-50 69-71-72-70-282 844. Larry Rinker T-14 69-68-70-68-275 6,300.00 Barry Jaeckel T-50 69-72-71-70-282 844. Ken Green T-14 70-68-71-69-70-276 4,900.00 <td< td=""><td>Payne Stewart T-6 68-68-69-67-272 11,725.00 Tom Sieckmann T-43 69-68-73-71-281 1,092.1 Bobby Clampett T-6 71-65-67-69-272 11,725.00 Jay Delsing T-43 69-76-87-71-281 1,092.1 Joey Sindelar 9 63-68-72-70-273 10,150.00 Dan Halldorson T-43 69-72-71-69-281 1,092.1 Corey Pavin T-10 67-70-69-68-274 8,400.00 Dan Halldorson T-43 69-72-71-69-281 1,092.1 Jeff Sluman T-10 67-66-70-71-274 8,400.00 Sammy Rachels T-43 72-69-72-68-281 1,092.1 Mike Sullivan T-10 68-66-87-2-274 8,400.00 David Ogrin T-43 67-69-72-68-281 1,092.1 Larry Rinker T-14 69-68-70-68-275 6,300.00 Hubert Green T-50 68-70-77-282 844. George Archer T-14 69-68-70-68-275 6,300.00 Barry Jaeckel T-50 69-72-71-70-282 844. Ken Green T-14 70-68-67-0-276 4,900.00 <td< td=""><td>Payne Stewart T-6 68-68-69-67-272 11,725.00 Tom Sieckmann T-43 69-68-73-71-281 1,092.1 Bobby Clampett T-6 71-65-67-69-272 11,725.00 Jay Delsing T-43 69-76-88-74-1281 1,092.1 Joey Sindelar 9 63-68-72-70-273 10,150.00 Dan Halldorson T-43 69-72-71-69-281 1,092.1 Corey Pavin T-10 67-66-70-71-274 8,400.00 Billy Pierot T-43 69-72-71-69-281 1,092.1 Jeff Sluman T-10 67-66-70-71-274 8,400.00 Sammy Rachels T-43 72-69-72-68-281 1,092.1 Mike Sullivan T-10 68-70-76-66-274 8,400.00 Dan Forsman T-50 68-67-07-2-288 844. Larry Rinker T-14 65-70-73-67-275 6,300.00 Hubert Green T-50 69-72-71-70-282 844. Ken Green T-14 69-68-70-68-275 6,300.00 Barry Jaeckel T-50 69-72-71-70-282 844. Andy Bean T-17 66-71-69-70-276 4,900.00 Mik</td><td>Payne Stewart T-6 68-68-69-67-272 11,725.00 Tom Sieckmann T-43 69-68-73-71-281 1,092.1 Bobby Clampett T-6 71-65-67-69-272 11,725.00 Jay Delsing T-43 69-70-68-74-281 1,092.1 Joey Sindelar 9 63-68-72-70-273 10,150.00 Dan Halldorson T-43 69-72-71-69-281 1,092.1 Corey Pavin T-10 67-66-70-71-274 8,400.00 Billy Pierot T-43 64-69-74-74-281 1,092.1 Jeff Sluman T-10 67-66-70-71-274 8,400.00 Sammy Rachels T-43 72-69-72-68-281 1,092.1 Mike Sullivan T-10 69-65-68-72-274 8,400.00 David Ogrin T-43 67-69-72-68-281 1,092.1 Haul Azinger T-10 68-70-76-66-274 8,400.00 Dary Grammy Rachels T-43 67-69-73-72-68-281 1,092.1 Larry Rinker T-14 69-65-68-72-275 6,300.00 Hubert Green T-50 69-71-72-0-282 844.1 Ken Green T-14 69-68-70-68-275 6,300.00<td>Payne Stewart T-6 68-68-69-67-272 11,725.00 Tom Sieckmann T-43 69-68-73-71-281 1,092.1 Bobby Clampett T-6 71-65-67-69-272 11,725.00 Jay Delsing T-43 69-70-68-74-281 1,092.1 Joey Sindelar 9 63-68-72-70-273 10,150.00 Dan Halldorson T-43 69-72-71-69-281 1,092.1 Corey Pavin T-10 67-66-70-71-274 8,400.00 Billy Pierot T-43 64-69-74-74-281 1,092.1 Jeff Sluman T-10 67-66-70-71-274 8,400.00 Sammy Rachels T-43 72-69-72-68-281 1,092.1 Mike Sullivan T-10 69-65-68-72-274 8,400.00 David Ogrin T-43 67-69-73-72-68-281 1,092.1 Larry Rinker T-14 69-65-68-72-274 8,400.00 Dan Forsman T-50 68-68-70-76-282 844. Larry Rinker T-14 69-86-70-68-275 6,300.00 Hubert Green T-50 69-71-72-70-282 844. Ken Green T-14 70-68-67-70-275 6,300.00</td><td>Payne Stewart T-6 68-68-69-67-272 11,725.00 Tom Sieckmann T-43 69-68-73-71-281 1,092. Bobby Clampett T-6 71-65-67-69-272 11,725.00 Jay Delsing T-43 69-70-68-74-281 1,092. Joey Sindelar 9 63-68-72-70-273 10,150.00 Dan Halidorson T-43 69-72-71-69-281 1,092. Corey Pavin T-10 67-66-70-71-274 8,400.00 Billy Pierot T-43 64-69-74-74-281 1,092. Jeff Sluman T-10 67-66-70-71-274 8,400.00 Sammy Rachels T-43 67-69-72-72-281 1,092. Mike Sullivan T-10 69-65-68-72-274 8,400.00 David Ogrin T-43 67-69-73-72-281 1,092. Paul Azinger T-10 68-70-76-68-72-274 8,400.00 Dan Forsman T-50 68-68-70-76-282 844. Larry Rinker T-14 69-68-70-68-275 6,300.00 Hubert Green T-50 69-71-72-70-282 844. Ken Green T-14 69-68-70-82-276 4,900.00 Mi</td><td>Payne Stewart T-6 68-68-69-67-272 11,725.00 Tom Sieckmann T-43 69-68-73-71-281 1,092. Bobby Clampett T-6 71-65-67-69-272 11,725.00 Jay Delsing
 T-43 69-70-68-74-281 1,092. Joey Sindelar 9 63-68-72-70-273 10,150.00 Dan Halidorson T-43 69-72-71-69-281 1,092. Corey Pavin T-10 67-66-70-71-274 8,400.00 Billy Pierot T-43 64-69-74-74-281 1,092. Jeff Sluman T-10 69-65-68-72-274 8,400.00 Sammy Rachels T-43 67-69-72-74-281 1,092. Mike Sullivan T-10 69-65-68-72-274 8,400.00 David Ogrin T-43 67-69-73-72-281 1,092. Paul Azinger T-10 68-70-76-62-72-274 8,400.00 Dan Forsman T-50 68-68-70-76-282 844. Larry Rinker T-14 69-68-70-68-275 6,300.00 Hubert Green T-50 69-71-72-70-282 844. Ken Green T-14 69-67-169-70-276 4,900.00 M</td><td>Payne Stewart T-6 68-68-69-67-272 11,725.00 Tom Sieckmann T-43 69-68-73-71-281 1,092.1 Bobby Clampett T-6 71-65-67-69-272 11,725.00 Jay Delsing T-43 69-76-88-74-281 1,092.1 Joey Sindelar 9 63-68-72-70-273 10,150.00 Dan Halldorson T-43 69-72-71-69-281 1,092.1 Corey Pavin T-10 67-70-69-68-274 8,400.00 Billy Pierot T-43 64-69-74-74-281 1,092.1 Jeff Sluman T-10 69-65-68-72-274 8,400.00 Sammy Rachels T-43 72-69-72-68-281 1,092.1 Mike Sullivan T-10 69-70-70-66-274 8,400.00 David Ogrin T-43 67-69-73-72-281 1,092.1 Paul Azinger T-10 68-70-73-67-275 6,300.00 Dan Forsman T-50 68-87-07-62-282 844.1 George Archer T-14 69-68-70-68-275 6,300.00 Donnie Hammond T-50 69-72-71-70-282 844.1 Ken Green T-14 70-68-67-0-275 6,300.00</td><td>Payne Stewart T-6 68-68-69-67-272 11,725.00 Tom Sieckmann T-43 69-68-73-71-281 1,092.1 Bobby Clampett T-6 71-65-67-69-272 11,725.00 Jay Delsing T-43 69-70-88-74-281 1,092.1 Joey Sindelar 9 63-68-72-70-273 10,150.00 Dan Halldorson T-43 69-70-71-69-281 1,092.1 Corey Pavin T-10 67-66-70-71-274 8,400.00 Billy Pierot T-43 64-69-74-74-281 1,092.1 Jeff Sluman T-10 67-66-70-71-274 8,400.00 Sammy Rachels T-43 67-69-73-72-281 1,092.1 Mike Sullivan T-10 68-70-70-66-274 8,400.00 David Ogrin T-43 67-69-73-72-281 1,092.1 Paul Azinger T-10 68-70-76-6-274 8,400.00 Dan Forsman T-50 68-68-70-76-282 844. Larry Rinker T-14 69-68-70-82-75 6,300.00 Hubert Green T-50 69-71-72-70-282 844. Ken Green T-14 70-68-67-70-275 6,300.00 B</td><td>Payne Stewart T-6 68-68-69-67-272 11,725.00 Tom Sieckmann T-43 69-68-73-71-281 1,092.1 Bobby Clampett T-6 71-65-67-69-272 11,725.00 Jay Delsing T-43 69-76-88-74-281 1,092.1 Joey Sindelar 9 63-68-72-70-273 10,150.00 Dan Halidorson T-43 69-72-71-69-281 1,092.1 Corey Pavin T-10 67-66-70-71-274 8,400.00 Billy Pierot T-43 64-69-74-74-281 1,092.1 Jeff Sluman T-10 67-66-70-71-274 8,400.00 Sammy Rachels T-43 72-69-72-68-281 1,092.1 Mike Sullivan T-10 68-70-76-66-274 8,400.00 David Ogrin T-43 67-69-73-72-281 1,092.1 Paul Azinger T-10 68-70-76-62-274 8,400.00 Dan Forsman T-50 68-68-70-76-282 844. Larry Rinker T-14 69-68-68-70-73-67-275 6,300.00 Donnie Hammond T-50 69-71-72-70-282 844. Ken Green T-14 70-68-67-70-275 6,300.00</td><td>Payne Stewart T-6 68-68-69-67-272 11,725.00 Tom Sieckmann T-43 69-68-73-71-281 1,092.1 Bobby Clampett T-6 71-65-67-69-272 11,725.00 Jay Delsing T-43 69-76-68-74-281 1,092.1 Joey Sindelar 9 63-68-72-70-273 10,150.00 Dan Halldorson T-43 69-72-71-69-281 1,092.1 Corey Pavin T-10 67-70-69-68-274 8,400.00 Billy Pierot T-43 64-69-74-74-281 1,092.1 Jeff Sluman T-10 67-66-70-71-274 8,400.00 Sammy Rachels T-43 72-69-72-68-281 1,092.1 Mike Sullivan T-10 69-70-66-274 8,400.00 David Ogrin T-43 67-69-73-72-281 1,092.1 Paul Azinger T-10 68-70-73-67-275 6,300.00 Dan Forsman T-50 68-68-70-76-282 844.1 Larry Rinker T-14 69-68-70-68-275 6,300.00 Donnie Hammond T-50 70-68-75-69-282 844.1 George Archer T-14 69-68-70-68-275 6,300.00</td><td>Payne Stewart T-6 68-68-69-67-272 11,725.00 Tom Sieckmann T-43 69-68-73-71-281 1,092.0 Bobby Clampett T-6 71-65-67-69-272 11,725.00 Jay Delsing T-43 69-70-68-74-281 1,092.0 Joey Sindelar 9 63-68-72-70-273 10,150.00 Dan Halldorson T-43 69-72-71-69-281 1,092.0 Corey Pavin T-10 67-70-69-68-274 8,400.00 Billy Pierot T-43 64-69-74-74-281 1,092.0 Jeff Sluman T-10 69-65-68-72-724 8,400.00 Sammy Rachels T-43 72-69-72-68-281 1,092.0 Mike Sullivan T-10 68-70-70-66-274 8,400.00 David Ogrin T-43 67-69-73-72-281 1,092.0 Paul Azinger T-10 68-70-73-67-275 6,300.00 Hubert Green T-50 69-71-72-70-282 844.1</td><td>Payne Stewart T-6 68-68-69-67-272 11,725.00 Tom Sieckmann T-43 69-68-73-71-281 1,092.0 Bobby Clampett T-6 71-65-67-69-272 11,725.00 Jay Delsing T-43 69-70-68-74-281 1,092.0 Joey Sindelar 9 63-68-72-70-273 10,150.00 Dan Halidorson T-43 69-72-71-69-281 1,092.0 Corey Pavin T-10 67-76-69-68-274 8,400.00 Billy Pierot T-43 64-69-74-74-281 1,092.0 Jeff Sluman T-10 69-65-68-72-274 8,400.00 Sammy Rachels T-43 67-69-73-72-281 1,092.0 Mike Sullivan T-10 68-70-70-66-274 8,400.00 David Ogrin T-43 67-69-73-72-281 1,092.0 Paul Azinger T-10 68-70-70-66-274 8,400.00 Dan Forsman T-50 68-68-70-76-282 844.0</td><td>Payne Stewart T-6 68-68-69-67-272 11,725.00 Tom Sieckmann T-43 69-68-73-71-281 1,092.0 Bobby Clampett T-6 71-65-67-69-272 11,725.00 Jay Delsing T-43 69-70-68-74-281 1,092.0 Joey Sindelar 9 63-68-72-70-273 10,150.00 Dan Halidorson T-43 69-72-71-69-281 1,092.0 Corey Pavin T-10 67-66-70-71-274 8,400.00 Billy Pierot T-43 64-69-74-74-281 1,092.0 Jeff Sluman T-10 69-65-68-72-274 8,400.00 Sammy Rachels T-43 67-69-73-72-281 1,092.0 Mike Sullivan T-10 69-65-68-72-274 8,400.00 David Ogrin T-43 67-69-73-72-281 1,092.0</td><td>Payne Stewart T-6 68-68-69-67-272 11,725.00 Tom Sieckmann T-43 69-68-73-71-281 1,092.1 Bobby Clampett T-6 71-65-67-69-272 11,725.00 Jay Delsing T-43 69-70-68-74-281 1,092.1 Joey Sindelar 9 63-68-72-70-273 10,150.00 Dan Halldorson T-43 69-72-71-69-281 1,092.1 Corey Pavin T-10 67-70-69-68-274 8,400.00 Billy Pierot T-43 64-69-74-74-281 1,092.1</td><td>Payne Stewart T-6 68-68-69-67-272 11,725.00 Tom Sieckmann T-43 69-68-73-71-281 1,092.1 Bobby Clampett T-6 71-65-67-69-272
 11,725.00 Jay Delsing T-43 69-70-68-74-281 1,092.1 Joey Sindelar 9 63-68-72-70-273 10,150.00 Dan Halldorson T-43 69-72-71-69-281 1,092.0</td><td>Payne Stewart T-6 68-68-69-67-272 11,725.00 Tom Sieckmann T-43 69-68-73-71-281 1,092.0 Bobby Clampett T-6 71-65-67-69-272 11,725.00 Jay Delsing T-43 69-70-68-74-281 1,092.0</td><td>Payne Stewart T-6 68-68-69-67-272 11,725.00 Tom Sieckmann T-43 69-68-73-71-281 1,092.0</td><td></td><td></td><td></td><td></td><td></td><td></td></td></td<></td></td<> | Payne Stewart T-6 68-68-69-67-272 11,725.00 Tom Sieckmann T-43 69-68-73-71-281 1,092.1 Bobby Clampett T-6 71-65-67-69-272 11,725.00 Jay Delsing T-43 69-76-87-71-281 1,092.1 Joey Sindelar 9 63-68-72-70-273 10,150.00 Dan Halldorson T-43 69-72-71-69-281 1,092.1 Corey Pavin T-10 67-70-69-68-274 8,400.00 Dan Halldorson T-43 69-72-71-69-281 1,092.1 Jeff Sluman T-10 67-66-70-71-274 8,400.00 Sammy Rachels T-43 72-69-72-68-281 1,092.1 Mike Sullivan T-10 68-66-87-2-274 8,400.00 David Ogrin T-43 67-69-72-68-281 1,092.1 Larry Rinker T-14 69-68-70-68-275 6,300.00 Hubert Green T-50 68-70-77-282 844. George Archer T-14 69-68-70-68-275 6,300.00 Barry Jaeckel T-50 69-72-71-70-282 844. Ken Green T-14 70-68-67-0-276 4,900.00 <td< td=""><td>Payne Stewart T-6 68-68-69-67-272 11,725.00 Tom Sieckmann T-43 69-68-73-71-281 1,092.1 Bobby Clampett T-6 71-65-67-69-272 11,725.00 Jay Delsing T-43 69-76-88-74-1281 1,092.1 Joey Sindelar 9 63-68-72-70-273 10,150.00 Dan Halldorson T-43 69-72-71-69-281 1,092.1 Corey Pavin T-10 67-66-70-71-274 8,400.00 Billy Pierot T-43 69-72-71-69-281 1,092.1 Jeff Sluman T-10 67-66-70-71-274 8,400.00 Sammy Rachels T-43 72-69-72-68-281 1,092.1 Mike Sullivan T-10 68-70-76-66-274 8,400.00 Dan Forsman T-50 68-67-07-2-288 844. Larry Rinker T-14 65-70-73-67-275 6,300.00 Hubert Green T-50 69-72-71-70-282 844. Ken Green T-14 69-68-70-68-275 6,300.00 Barry Jaeckel T-50 69-72-71-70-282 844. Andy Bean T-17 66-71-69-70-276 4,900.00 Mik</td><td>Payne Stewart T-6 68-68-69-67-272 11,725.00 Tom Sieckmann T-43 69-68-73-71-281 1,092.1 Bobby Clampett T-6 71-65-67-69-272 11,725.00 Jay Delsing T-43 69-70-68-74-281 1,092.1 Joey Sindelar 9 63-68-72-70-273 10,150.00 Dan Halldorson T-43 69-72-71-69-281 1,092.1 Corey Pavin T-10 67-66-70-71-274 8,400.00 Billy Pierot T-43 64-69-74-74-281 1,092.1 Jeff Sluman T-10 67-66-70-71-274 8,400.00 Sammy Rachels T-43 72-69-72-68-281 1,092.1 Mike Sullivan T-10 69-65-68-72-274 8,400.00 David Ogrin T-43 67-69-72-68-281 1,092.1 Haul Azinger T-10 68-70-76-66-274 8,400.00 Dary Grammy Rachels T-43 67-69-73-72-68-281 1,092.1 Larry Rinker T-14 69-65-68-72-275 6,300.00 Hubert Green T-50 69-71-72-0-282 844.1 Ken Green T-14 69-68-70-68-275 6,300.00<td>Payne Stewart T-6 68-68-69-67-272 11,725.00 Tom Sieckmann T-43 69-68-73-71-281 1,092.1 Bobby Clampett T-6 71-65-67-69-272 11,725.00 Jay Delsing T-43 69-70-68-74-281 1,092.1 Joey Sindelar 9 63-68-72-70-273 10,150.00 Dan Halldorson T-43 69-72-71-69-281 1,092.1 Corey Pavin T-10 67-66-70-71-274 8,400.00 Billy Pierot T-43 64-69-74-74-281 1,092.1 Jeff Sluman T-10 67-66-70-71-274 8,400.00 Sammy Rachels T-43 72-69-72-68-281 1,092.1 Mike Sullivan T-10 69-65-68-72-274 8,400.00 David Ogrin T-43 67-69-73-72-68-281 1,092.1 Larry Rinker T-14 69-65-68-72-274 8,400.00 Dan Forsman T-50 68-68-70-76-282 844. Larry Rinker T-14 69-86-70-68-275 6,300.00 Hubert Green T-50 69-71-72-70-282 844. Ken Green T-14 70-68-67-70-275 6,300.00</td><td>Payne Stewart T-6 68-68-69-67-272 11,725.00 Tom Sieckmann T-43 69-68-73-71-281 1,092. Bobby Clampett T-6 71-65-67-69-272 11,725.00 Jay Delsing T-43 69-70-68-74-281 1,092. Joey Sindelar 9 63-68-72-70-273 10,150.00 Dan Halidorson T-43 69-72-71-69-281 1,092. Corey Pavin T-10 67-66-70-71-274 8,400.00 Billy Pierot T-43 64-69-74-74-281 1,092. Jeff Sluman T-10 67-66-70-71-274 8,400.00 Sammy Rachels T-43 67-69-72-72-281 1,092. Mike Sullivan T-10 69-65-68-72-274 8,400.00 David Ogrin T-43 67-69-73-72-281 1,092. Paul Azinger T-10 68-70-76-68-72-274 8,400.00 Dan Forsman T-50 68-68-70-76-282 844. Larry Rinker T-14 69-68-70-68-275 6,300.00 Hubert Green T-50 69-71-72-70-282 844. Ken Green T-14 69-68-70-82-276 4,900.00 Mi</td><td>Payne Stewart T-6 68-68-69-67-272 11,725.00 Tom Sieckmann T-43 69-68-73-71-281 1,092. Bobby Clampett T-6 71-65-67-69-272 11,725.00 Jay Delsing T-43 69-70-68-74-281 1,092. Joey Sindelar 9 63-68-72-70-273 10,150.00 Dan Halidorson T-43 69-72-71-69-281 1,092. Corey Pavin T-10 67-66-70-71-274 8,400.00 Billy Pierot T-43 64-69-74-74-281 1,092. Jeff Sluman T-10 69-65-68-72-274 8,400.00 Sammy Rachels T-43 67-69-72-74-281 1,092. Mike Sullivan T-10 69-65-68-72-274 8,400.00 David Ogrin T-43 67-69-73-72-281 1,092. Paul Azinger T-10 68-70-76-62-72-274 8,400.00 Dan Forsman T-50 68-68-70-76-282 844. Larry Rinker T-14 69-68-70-68-275 6,300.00 Hubert Green T-50 69-71-72-70-282 844. Ken Green T-14 69-67-169-70-276 4,900.00 M</td><td>Payne Stewart T-6 68-68-69-67-272 11,725.00 Tom Sieckmann T-43 69-68-73-71-281 1,092.1 Bobby Clampett T-6 71-65-67-69-272 11,725.00 Jay Delsing T-43 69-76-88-74-281 1,092.1 Joey Sindelar 9 63-68-72-70-273 10,150.00 Dan Halldorson T-43 69-72-71-69-281 1,092.1 Corey Pavin T-10 67-70-69-68-274 8,400.00 Billy Pierot T-43 64-69-74-74-281 1,092.1 Jeff
Sluman T-10 69-65-68-72-274 8,400.00 Sammy Rachels T-43 72-69-72-68-281 1,092.1 Mike Sullivan T-10 69-70-70-66-274 8,400.00 David Ogrin T-43 67-69-73-72-281 1,092.1 Paul Azinger T-10 68-70-73-67-275 6,300.00 Dan Forsman T-50 68-87-07-62-282 844.1 George Archer T-14 69-68-70-68-275 6,300.00 Donnie Hammond T-50 69-72-71-70-282 844.1 Ken Green T-14 70-68-67-0-275 6,300.00</td><td>Payne Stewart T-6 68-68-69-67-272 11,725.00 Tom Sieckmann T-43 69-68-73-71-281 1,092.1 Bobby Clampett T-6 71-65-67-69-272 11,725.00 Jay Delsing T-43 69-70-88-74-281 1,092.1 Joey Sindelar 9 63-68-72-70-273 10,150.00 Dan Halldorson T-43 69-70-71-69-281 1,092.1 Corey Pavin T-10 67-66-70-71-274 8,400.00 Billy Pierot T-43 64-69-74-74-281 1,092.1 Jeff Sluman T-10 67-66-70-71-274 8,400.00 Sammy Rachels T-43 67-69-73-72-281 1,092.1 Mike Sullivan T-10 68-70-70-66-274 8,400.00 David Ogrin T-43 67-69-73-72-281 1,092.1 Paul Azinger T-10 68-70-76-6-274 8,400.00 Dan Forsman T-50 68-68-70-76-282 844. Larry Rinker T-14 69-68-70-82-75 6,300.00 Hubert Green T-50 69-71-72-70-282 844. Ken Green T-14 70-68-67-70-275 6,300.00 B</td><td>Payne Stewart T-6 68-68-69-67-272 11,725.00 Tom Sieckmann T-43 69-68-73-71-281 1,092.1 Bobby Clampett T-6 71-65-67-69-272 11,725.00 Jay Delsing T-43 69-76-88-74-281 1,092.1 Joey Sindelar 9 63-68-72-70-273 10,150.00 Dan Halidorson T-43 69-72-71-69-281 1,092.1 Corey Pavin T-10 67-66-70-71-274 8,400.00 Billy Pierot T-43 64-69-74-74-281 1,092.1 Jeff Sluman T-10 67-66-70-71-274 8,400.00 Sammy Rachels T-43 72-69-72-68-281 1,092.1 Mike Sullivan T-10 68-70-76-66-274 8,400.00 David Ogrin T-43 67-69-73-72-281 1,092.1 Paul Azinger T-10 68-70-76-62-274 8,400.00 Dan Forsman T-50 68-68-70-76-282 844. Larry Rinker T-14 69-68-68-70-73-67-275 6,300.00 Donnie Hammond T-50 69-71-72-70-282 844. Ken Green T-14 70-68-67-70-275 6,300.00</td><td>Payne Stewart T-6 68-68-69-67-272 11,725.00 Tom Sieckmann T-43 69-68-73-71-281 1,092.1 Bobby Clampett T-6 71-65-67-69-272 11,725.00 Jay Delsing T-43 69-76-68-74-281 1,092.1 Joey Sindelar 9 63-68-72-70-273 10,150.00 Dan Halldorson T-43 69-72-71-69-281 1,092.1 Corey Pavin T-10 67-70-69-68-274 8,400.00 Billy Pierot T-43 64-69-74-74-281 1,092.1 Jeff Sluman T-10 67-66-70-71-274 8,400.00 Sammy Rachels T-43 72-69-72-68-281 1,092.1 Mike Sullivan T-10 69-70-66-274 8,400.00 David Ogrin T-43 67-69-73-72-281 1,092.1 Paul Azinger T-10 68-70-73-67-275 6,300.00 Dan Forsman T-50 68-68-70-76-282 844.1 Larry Rinker T-14 69-68-70-68-275 6,300.00 Donnie Hammond T-50 70-68-75-69-282 844.1 George Archer T-14 69-68-70-68-275 6,300.00</td><td>Payne Stewart T-6 68-68-69-67-272 11,725.00 Tom Sieckmann T-43 69-68-73-71-281 1,092.0 Bobby Clampett T-6 71-65-67-69-272 11,725.00 Jay Delsing T-43 69-70-68-74-281 1,092.0 Joey Sindelar 9 63-68-72-70-273 10,150.00 Dan Halldorson T-43 69-72-71-69-281 1,092.0 Corey Pavin T-10 67-70-69-68-274 8,400.00 Billy Pierot T-43 64-69-74-74-281 1,092.0 Jeff Sluman T-10 69-65-68-72-724 8,400.00 Sammy Rachels T-43 72-69-72-68-281 1,092.0 Mike Sullivan T-10 68-70-70-66-274 8,400.00 David Ogrin T-43 67-69-73-72-281 1,092.0 Paul Azinger T-10 68-70-73-67-275 6,300.00 Hubert Green T-50 69-71-72-70-282 844.1</td><td>Payne Stewart T-6 68-68-69-67-272 11,725.00 Tom Sieckmann T-43 69-68-73-71-281 1,092.0 Bobby Clampett T-6 71-65-67-69-272 11,725.00 Jay Delsing T-43 69-70-68-74-281 1,092.0 Joey Sindelar 9 63-68-72-70-273 10,150.00 Dan Halidorson T-43 69-72-71-69-281 1,092.0 Corey Pavin T-10 67-76-69-68-274 8,400.00 Billy Pierot T-43 64-69-74-74-281 1,092.0 Jeff Sluman T-10 69-65-68-72-274 8,400.00 Sammy Rachels T-43 67-69-73-72-281 1,092.0 Mike Sullivan T-10 68-70-70-66-274 8,400.00 David Ogrin T-43 67-69-73-72-281 1,092.0 Paul Azinger T-10 68-70-70-66-274 8,400.00 Dan Forsman T-50 68-68-70-76-282 844.0</td><td>Payne Stewart T-6 68-68-69-67-272 11,725.00 Tom Sieckmann T-43 69-68-73-71-281 1,092.0 Bobby Clampett T-6 71-65-67-69-272 11,725.00 Jay Delsing T-43 69-70-68-74-281 1,092.0 Joey Sindelar 9 63-68-72-70-273 10,150.00 Dan Halidorson T-43 69-72-71-69-281 1,092.0 Corey Pavin T-10 67-66-70-71-274 8,400.00 Billy Pierot T-43 64-69-74-74-281 1,092.0 Jeff Sluman T-10 69-65-68-72-274 8,400.00 Sammy Rachels T-43 67-69-73-72-281 1,092.0 Mike Sullivan T-10 69-65-68-72-274 8,400.00 David Ogrin T-43 67-69-73-72-281 1,092.0</td><td>Payne Stewart T-6 68-68-69-67-272 11,725.00 Tom Sieckmann T-43 69-68-73-71-281 1,092.1 Bobby Clampett T-6 71-65-67-69-272 11,725.00 Jay Delsing T-43 69-70-68-74-281 1,092.1 Joey Sindelar 9 63-68-72-70-273 10,150.00 Dan Halldorson T-43 69-72-71-69-281 1,092.1 Corey Pavin T-10 67-70-69-68-274 8,400.00 Billy Pierot T-43 64-69-74-74-281 1,092.1</td><td>Payne Stewart T-6 68-68-69-67-272 11,725.00 Tom Sieckmann T-43 69-68-73-71-281 1,092.1 Bobby Clampett T-6 71-65-67-69-272 11,725.00 Jay Delsing T-43 69-70-68-74-281 1,092.1 Joey Sindelar 9 63-68-72-70-273 10,150.00 Dan Halldorson T-43 69-72-71-69-281 1,092.0</td><td>Payne Stewart T-6 68-68-69-67-272 11,725.00 Tom Sieckmann T-43 69-68-73-71-281 1,092.0 Bobby Clampett T-6 71-65-67-69-272 11,725.00 Jay Delsing T-43 69-70-68-74-281 1,092.0</td><td>Payne Stewart T-6 68-68-69-67-272 11,725.00 Tom Sieckmann T-43 69-68-73-71-281 1,092.0</td><td></td><td></td><td></td><td></td><td></td><td></td></td></td<> | Payne Stewart T-6 68-68-69-67-272 11,725.00 Tom Sieckmann T-43 69-68-73-71-281 1,092.1 Bobby Clampett T-6 71-65-67-69-272 11,725.00 Jay Delsing T-43 69-76-88-74-1281 1,092.1 Joey Sindelar 9 63-68-72-70-273 10,150.00 Dan Halldorson T-43 69-72-71-69-281 1,092.1 Corey Pavin T-10 67-66-70-71-274 8,400.00 Billy Pierot T-43 69-72-71-69-281 1,092.1 Jeff Sluman T-10 67-66-70-71-274 8,400.00 Sammy Rachels T-43 72-69-72-68-281 1,092.1 Mike Sullivan T-10 68-70-76-66-274 8,400.00 Dan Forsman T-50 68-67-07-2-288 844. Larry Rinker T-14
65-70-73-67-275 6,300.00 Hubert Green T-50 69-72-71-70-282 844. Ken Green T-14 69-68-70-68-275 6,300.00 Barry Jaeckel T-50 69-72-71-70-282 844. Andy Bean T-17 66-71-69-70-276 4,900.00 Mik | Payne Stewart T-6 68-68-69-67-272 11,725.00 Tom Sieckmann T-43 69-68-73-71-281 1,092.1 Bobby Clampett T-6 71-65-67-69-272 11,725.00 Jay Delsing T-43 69-70-68-74-281 1,092.1 Joey Sindelar 9 63-68-72-70-273 10,150.00 Dan Halldorson T-43 69-72-71-69-281 1,092.1 Corey Pavin T-10 67-66-70-71-274 8,400.00 Billy Pierot T-43 64-69-74-74-281 1,092.1 Jeff Sluman T-10 67-66-70-71-274 8,400.00 Sammy Rachels T-43 72-69-72-68-281 1,092.1 Mike Sullivan T-10 69-65-68-72-274 8,400.00 David Ogrin T-43 67-69-72-68-281 1,092.1 Haul Azinger T-10 68-70-76-66-274 8,400.00 Dary Grammy Rachels T-43 67-69-73-72-68-281 1,092.1 Larry Rinker T-14 69-65-68-72-275 6,300.00 Hubert Green T-50 69-71-72-0-282 844.1 Ken Green T-14 69-68-70-68-275 6,300.00 <td>Payne Stewart T-6 68-68-69-67-272 11,725.00 Tom Sieckmann T-43 69-68-73-71-281 1,092.1 Bobby Clampett T-6 71-65-67-69-272 11,725.00 Jay Delsing T-43 69-70-68-74-281 1,092.1 Joey Sindelar 9 63-68-72-70-273 10,150.00 Dan Halldorson T-43 69-72-71-69-281 1,092.1 Corey Pavin T-10 67-66-70-71-274 8,400.00 Billy Pierot T-43 64-69-74-74-281 1,092.1 Jeff Sluman T-10 67-66-70-71-274 8,400.00 Sammy Rachels T-43 72-69-72-68-281 1,092.1 Mike Sullivan T-10 69-65-68-72-274 8,400.00 David Ogrin T-43 67-69-73-72-68-281 1,092.1 Larry Rinker T-14 69-65-68-72-274 8,400.00 Dan Forsman T-50 68-68-70-76-282 844. Larry Rinker T-14 69-86-70-68-275 6,300.00 Hubert Green T-50 69-71-72-70-282 844. Ken Green T-14 70-68-67-70-275 6,300.00</td> <td>Payne Stewart T-6 68-68-69-67-272 11,725.00 Tom Sieckmann T-43 69-68-73-71-281 1,092. Bobby Clampett T-6 71-65-67-69-272 11,725.00 Jay Delsing T-43 69-70-68-74-281 1,092. Joey Sindelar 9 63-68-72-70-273 10,150.00 Dan Halidorson T-43 69-72-71-69-281 1,092. Corey Pavin T-10 67-66-70-71-274 8,400.00 Billy Pierot T-43 64-69-74-74-281 1,092. Jeff Sluman T-10 67-66-70-71-274 8,400.00 Sammy Rachels T-43 67-69-72-72-281 1,092. Mike Sullivan T-10 69-65-68-72-274 8,400.00 David Ogrin T-43 67-69-73-72-281 1,092. Paul Azinger T-10 68-70-76-68-72-274 8,400.00 Dan Forsman T-50 68-68-70-76-282 844. Larry Rinker T-14 69-68-70-68-275 6,300.00 Hubert Green T-50 69-71-72-70-282 844. Ken Green T-14 69-68-70-82-276 4,900.00 Mi</td> <td>Payne Stewart T-6 68-68-69-67-272 11,725.00 Tom Sieckmann T-43 69-68-73-71-281 1,092. Bobby Clampett T-6 71-65-67-69-272 11,725.00 Jay Delsing T-43 69-70-68-74-281 1,092. Joey Sindelar 9 63-68-72-70-273 10,150.00 Dan Halidorson T-43 69-72-71-69-281 1,092. Corey Pavin T-10 67-66-70-71-274 8,400.00 Billy Pierot T-43 64-69-74-74-281 1,092. Jeff Sluman T-10 69-65-68-72-274 8,400.00 Sammy Rachels T-43 67-69-72-74-281 1,092. Mike Sullivan T-10 69-65-68-72-274 8,400.00 David Ogrin T-43 67-69-73-72-281 1,092. Paul Azinger T-10 68-70-76-62-72-274 8,400.00 Dan Forsman T-50 68-68-70-76-282 844. Larry Rinker T-14 69-68-70-68-275 6,300.00 Hubert Green T-50 69-71-72-70-282 844. Ken Green T-14 69-67-169-70-276 4,900.00 M</td> <td>Payne Stewart T-6 68-68-69-67-272 11,725.00 Tom Sieckmann T-43 69-68-73-71-281 1,092.1 Bobby Clampett T-6 71-65-67-69-272 11,725.00 Jay Delsing T-43 69-76-88-74-281 1,092.1 Joey Sindelar 9 63-68-72-70-273 10,150.00 Dan Halldorson T-43 69-72-71-69-281 1,092.1 Corey Pavin T-10 67-70-69-68-274 8,400.00 Billy Pierot T-43 64-69-74-74-281 1,092.1 Jeff Sluman T-10 69-65-68-72-274 8,400.00 Sammy Rachels T-43 72-69-72-68-281 1,092.1 Mike Sullivan T-10 69-70-70-66-274 8,400.00 David Ogrin T-43 67-69-73-72-281 1,092.1 Paul Azinger T-10 68-70-73-67-275 6,300.00 Dan Forsman T-50 68-87-07-62-282 844.1 George Archer T-14 69-68-70-68-275 6,300.00 Donnie Hammond T-50 69-72-71-70-282 844.1 Ken Green T-14 70-68-67-0-275 6,300.00</td> <td>Payne Stewart T-6 68-68-69-67-272 11,725.00 Tom Sieckmann T-43 69-68-73-71-281 1,092.1 Bobby Clampett T-6 71-65-67-69-272 11,725.00 Jay Delsing T-43 69-70-88-74-281 1,092.1 Joey Sindelar 9 63-68-72-70-273 10,150.00 Dan Halldorson T-43 69-70-71-69-281 1,092.1 Corey Pavin T-10 67-66-70-71-274 8,400.00 Billy Pierot T-43 64-69-74-74-281 1,092.1 Jeff Sluman T-10 67-66-70-71-274 8,400.00 Sammy Rachels T-43 67-69-73-72-281 1,092.1 Mike Sullivan T-10 68-70-70-66-274 8,400.00 David Ogrin T-43 67-69-73-72-281 1,092.1 Paul Azinger T-10 68-70-76-6-274 8,400.00 Dan Forsman T-50 68-68-70-76-282 844. Larry Rinker T-14 69-68-70-82-75 6,300.00 Hubert Green T-50 69-71-72-70-282 844. Ken Green T-14 70-68-67-70-275 6,300.00 B</td> <td>Payne Stewart T-6 68-68-69-67-272 11,725.00 Tom Sieckmann T-43 69-68-73-71-281 1,092.1 Bobby Clampett T-6 71-65-67-69-272 11,725.00 Jay Delsing T-43 69-76-88-74-281 1,092.1 Joey Sindelar 9 63-68-72-70-273 10,150.00 Dan Halidorson T-43 69-72-71-69-281 1,092.1 Corey Pavin T-10 67-66-70-71-274 8,400.00 Billy Pierot T-43 64-69-74-74-281 1,092.1 Jeff Sluman T-10 67-66-70-71-274 8,400.00 Sammy Rachels T-43 72-69-72-68-281 1,092.1 Mike Sullivan T-10 68-70-76-66-274 8,400.00 David Ogrin T-43 67-69-73-72-281 1,092.1 Paul Azinger T-10 68-70-76-62-274 8,400.00 Dan Forsman T-50 68-68-70-76-282 844. Larry Rinker T-14 69-68-68-70-73-67-275 6,300.00 Donnie Hammond T-50 69-71-72-70-282
 844. Ken Green T-14 70-68-67-70-275 6,300.00</td> <td>Payne Stewart T-6 68-68-69-67-272 11,725.00 Tom Sieckmann T-43 69-68-73-71-281 1,092.1 Bobby Clampett T-6 71-65-67-69-272 11,725.00 Jay Delsing T-43 69-76-68-74-281 1,092.1 Joey Sindelar 9 63-68-72-70-273 10,150.00 Dan Halldorson T-43 69-72-71-69-281 1,092.1 Corey Pavin T-10 67-70-69-68-274 8,400.00 Billy Pierot T-43 64-69-74-74-281 1,092.1 Jeff Sluman T-10 67-66-70-71-274 8,400.00 Sammy Rachels T-43 72-69-72-68-281 1,092.1 Mike Sullivan T-10 69-70-66-274 8,400.00 David Ogrin T-43 67-69-73-72-281 1,092.1 Paul Azinger T-10 68-70-73-67-275 6,300.00 Dan Forsman T-50 68-68-70-76-282 844.1 Larry Rinker T-14 69-68-70-68-275 6,300.00 Donnie Hammond T-50 70-68-75-69-282 844.1 George Archer T-14 69-68-70-68-275 6,300.00</td> <td>Payne Stewart T-6 68-68-69-67-272 11,725.00 Tom Sieckmann T-43 69-68-73-71-281 1,092.0 Bobby Clampett T-6 71-65-67-69-272 11,725.00 Jay Delsing T-43 69-70-68-74-281 1,092.0 Joey Sindelar 9 63-68-72-70-273 10,150.00 Dan Halldorson T-43 69-72-71-69-281 1,092.0 Corey Pavin T-10 67-70-69-68-274 8,400.00 Billy Pierot T-43 64-69-74-74-281 1,092.0 Jeff Sluman T-10 69-65-68-72-724 8,400.00 Sammy Rachels T-43 72-69-72-68-281 1,092.0 Mike Sullivan T-10 68-70-70-66-274 8,400.00 David Ogrin T-43 67-69-73-72-281 1,092.0 Paul Azinger T-10 68-70-73-67-275 6,300.00 Hubert Green T-50 69-71-72-70-282 844.1</td> <td>Payne Stewart T-6 68-68-69-67-272 11,725.00 Tom Sieckmann T-43 69-68-73-71-281 1,092.0 Bobby Clampett T-6 71-65-67-69-272 11,725.00 Jay Delsing T-43 69-70-68-74-281 1,092.0 Joey Sindelar 9 63-68-72-70-273 10,150.00 Dan Halidorson T-43 69-72-71-69-281 1,092.0 Corey Pavin T-10 67-76-69-68-274 8,400.00 Billy Pierot T-43 64-69-74-74-281 1,092.0 Jeff Sluman T-10 69-65-68-72-274 8,400.00 Sammy Rachels T-43 67-69-73-72-281 1,092.0 Mike Sullivan T-10 68-70-70-66-274 8,400.00 David Ogrin T-43 67-69-73-72-281 1,092.0 Paul Azinger T-10 68-70-70-66-274 8,400.00 Dan Forsman T-50 68-68-70-76-282 844.0</td> <td>Payne Stewart T-6 68-68-69-67-272 11,725.00 Tom Sieckmann T-43 69-68-73-71-281 1,092.0 Bobby Clampett T-6 71-65-67-69-272 11,725.00 Jay Delsing T-43 69-70-68-74-281 1,092.0 Joey Sindelar 9 63-68-72-70-273 10,150.00 Dan Halidorson T-43 69-72-71-69-281 1,092.0 Corey Pavin T-10 67-66-70-71-274 8,400.00 Billy Pierot T-43 64-69-74-74-281 1,092.0 Jeff Sluman T-10 69-65-68-72-274 8,400.00 Sammy Rachels T-43 67-69-73-72-281 1,092.0 Mike Sullivan T-10 69-65-68-72-274 8,400.00 David Ogrin T-43 67-69-73-72-281 1,092.0</td> <td>Payne Stewart T-6 68-68-69-67-272 11,725.00 Tom Sieckmann T-43 69-68-73-71-281 1,092.1 Bobby Clampett T-6 71-65-67-69-272 11,725.00 Jay Delsing T-43 69-70-68-74-281 1,092.1 Joey Sindelar 9 63-68-72-70-273 10,150.00 Dan Halldorson T-43 69-72-71-69-281 1,092.1 Corey Pavin T-10 67-70-69-68-274 8,400.00 Billy Pierot T-43 64-69-74-74-281 1,092.1</td> <td>Payne Stewart T-6 68-68-69-67-272 11,725.00 Tom Sieckmann T-43 69-68-73-71-281 1,092.1 Bobby Clampett T-6 71-65-67-69-272 11,725.00 Jay Delsing T-43 69-70-68-74-281 1,092.1 Joey Sindelar 9 63-68-72-70-273 10,150.00 Dan Halldorson T-43 69-72-71-69-281 1,092.0</td> <td>Payne Stewart T-6 68-68-69-67-272 11,725.00 Tom Sieckmann T-43 69-68-73-71-281 1,092.0 Bobby Clampett T-6 71-65-67-69-272 11,725.00 Jay Delsing T-43 69-70-68-74-281 1,092.0</td> <td>Payne Stewart T-6 68-68-69-67-272 11,725.00 Tom Sieckmann T-43 69-68-73-71-281 1,092.0</td> <td></td> <td></td> <td></td> <td></td> <td></td> <td></td> | Payne Stewart T-6 68-68-69-67-272 11,725.00 Tom Sieckmann T-43 69-68-73-71-281 1,092.1 Bobby Clampett T-6 71-65-67-69-272 11,725.00 Jay Delsing T-43 69-70-68-74-281 1,092.1 Joey Sindelar 9 63-68-72-70-273 10,150.00 Dan Halldorson T-43 69-72-71-69-281 1,092.1 Corey Pavin T-10 67-66-70-71-274 8,400.00 Billy Pierot T-43 64-69-74-74-281 1,092.1 Jeff Sluman T-10 67-66-70-71-274 8,400.00 Sammy Rachels T-43 72-69-72-68-281 1,092.1 Mike Sullivan T-10 69-65-68-72-274 8,400.00 David Ogrin T-43 67-69-73-72-68-281 1,092.1 Larry Rinker T-14 69-65-68-72-274 8,400.00 Dan Forsman T-50 68-68-70-76-282 844. Larry Rinker T-14 69-86-70-68-275 6,300.00 Hubert Green T-50 69-71-72-70-282 844. Ken Green T-14 70-68-67-70-275 6,300.00 | Payne Stewart T-6 68-68-69-67-272 11,725.00 Tom Sieckmann T-43 69-68-73-71-281 1,092. Bobby Clampett T-6 71-65-67-69-272 11,725.00 Jay Delsing T-43 69-70-68-74-281 1,092. Joey Sindelar 9 63-68-72-70-273 10,150.00 Dan Halidorson T-43 69-72-71-69-281 1,092. Corey Pavin T-10 67-66-70-71-274 8,400.00 Billy Pierot T-43 64-69-74-74-281 1,092. Jeff Sluman T-10 67-66-70-71-274 8,400.00 Sammy Rachels T-43 67-69-72-72-281 1,092. Mike Sullivan T-10 69-65-68-72-274 8,400.00 David Ogrin T-43 67-69-73-72-281 1,092. Paul Azinger T-10 68-70-76-68-72-274 8,400.00 Dan Forsman T-50 68-68-70-76-282 844. Larry Rinker T-14 69-68-70-68-275 6,300.00 Hubert Green T-50 69-71-72-70-282 844. Ken Green T-14 69-68-70-82-276 4,900.00 Mi | Payne Stewart T-6 68-68-69-67-272 11,725.00 Tom Sieckmann T-43 69-68-73-71-281 1,092. Bobby Clampett T-6 71-65-67-69-272 11,725.00 Jay Delsing T-43 69-70-68-74-281 1,092. Joey Sindelar 9 63-68-72-70-273 10,150.00 Dan Halidorson T-43 69-72-71-69-281 1,092. Corey Pavin T-10 67-66-70-71-274 8,400.00 Billy Pierot T-43 64-69-74-74-281 1,092.
 Jeff Sluman T-10 69-65-68-72-274 8,400.00 Sammy Rachels T-43 67-69-72-74-281 1,092. Mike Sullivan T-10 69-65-68-72-274 8,400.00 David Ogrin T-43 67-69-73-72-281 1,092. Paul Azinger T-10 68-70-76-62-72-274 8,400.00 Dan Forsman T-50 68-68-70-76-282 844. Larry Rinker T-14 69-68-70-68-275 6,300.00 Hubert Green T-50 69-71-72-70-282 844. Ken Green T-14 69-67-169-70-276 4,900.00 M | Payne Stewart T-6 68-68-69-67-272 11,725.00 Tom Sieckmann T-43 69-68-73-71-281 1,092.1 Bobby Clampett T-6 71-65-67-69-272 11,725.00 Jay Delsing T-43 69-76-88-74-281 1,092.1 Joey Sindelar 9 63-68-72-70-273 10,150.00 Dan Halldorson T-43 69-72-71-69-281 1,092.1 Corey Pavin T-10 67-70-69-68-274 8,400.00 Billy Pierot T-43 64-69-74-74-281 1,092.1 Jeff Sluman T-10 69-65-68-72-274 8,400.00 Sammy Rachels T-43 72-69-72-68-281 1,092.1 Mike Sullivan T-10 69-70-70-66-274 8,400.00 David Ogrin T-43 67-69-73-72-281 1,092.1 Paul Azinger T-10 68-70-73-67-275 6,300.00 Dan Forsman T-50 68-87-07-62-282 844.1 George Archer T-14 69-68-70-68-275 6,300.00 Donnie Hammond T-50 69-72-71-70-282 844.1 Ken Green T-14 70-68-67-0-275 6,300.00 | Payne Stewart T-6 68-68-69-67-272 11,725.00 Tom Sieckmann T-43 69-68-73-71-281 1,092.1 Bobby Clampett T-6 71-65-67-69-272 11,725.00 Jay Delsing T-43 69-70-88-74-281 1,092.1 Joey Sindelar 9 63-68-72-70-273 10,150.00 Dan Halldorson T-43 69-70-71-69-281 1,092.1 Corey Pavin T-10 67-66-70-71-274 8,400.00 Billy Pierot T-43 64-69-74-74-281 1,092.1 Jeff Sluman T-10 67-66-70-71-274 8,400.00 Sammy Rachels T-43 67-69-73-72-281 1,092.1 Mike Sullivan T-10 68-70-70-66-274 8,400.00 David Ogrin T-43 67-69-73-72-281 1,092.1 Paul Azinger T-10 68-70-76-6-274 8,400.00 Dan Forsman T-50 68-68-70-76-282 844. Larry Rinker T-14 69-68-70-82-75 6,300.00 Hubert Green T-50 69-71-72-70-282 844. Ken Green T-14 70-68-67-70-275 6,300.00 B | Payne Stewart T-6 68-68-69-67-272 11,725.00 Tom Sieckmann T-43 69-68-73-71-281 1,092.1 Bobby Clampett T-6 71-65-67-69-272 11,725.00 Jay Delsing T-43 69-76-88-74-281 1,092.1 Joey Sindelar 9 63-68-72-70-273 10,150.00 Dan Halidorson T-43 69-72-71-69-281 1,092.1 Corey Pavin T-10 67-66-70-71-274 8,400.00 Billy Pierot T-43 64-69-74-74-281 1,092.1 Jeff Sluman T-10 67-66-70-71-274 8,400.00 Sammy Rachels T-43 72-69-72-68-281 1,092.1 Mike Sullivan T-10 68-70-76-66-274 8,400.00 David Ogrin T-43 67-69-73-72-281 1,092.1 Paul Azinger T-10 68-70-76-62-274 8,400.00 Dan Forsman T-50 68-68-70-76-282 844. Larry Rinker T-14 69-68-68-70-73-67-275 6,300.00 Donnie Hammond T-50 69-71-72-70-282 844. Ken Green T-14 70-68-67-70-275 6,300.00 | Payne Stewart T-6 68-68-69-67-272 11,725.00 Tom Sieckmann T-43 69-68-73-71-281 1,092.1 Bobby Clampett T-6 71-65-67-69-272 11,725.00 Jay Delsing T-43 69-76-68-74-281 1,092.1 Joey Sindelar 9 63-68-72-70-273 10,150.00 Dan Halldorson T-43 69-72-71-69-281 1,092.1 Corey Pavin T-10 67-70-69-68-274 8,400.00 Billy Pierot T-43 64-69-74-74-281 1,092.1 Jeff Sluman T-10 67-66-70-71-274 8,400.00 Sammy Rachels T-43 72-69-72-68-281 1,092.1 Mike Sullivan T-10 69-70-66-274 8,400.00 David Ogrin T-43 67-69-73-72-281 1,092.1 Paul Azinger T-10 68-70-73-67-275 6,300.00 Dan Forsman T-50 68-68-70-76-282 844.1 Larry Rinker T-14 69-68-70-68-275 6,300.00 Donnie Hammond T-50 70-68-75-69-282 844.1 George Archer T-14 69-68-70-68-275 6,300.00 | Payne Stewart T-6 68-68-69-67-272 11,725.00 Tom Sieckmann T-43 69-68-73-71-281 1,092.0 Bobby Clampett T-6 71-65-67-69-272 11,725.00 Jay Delsing T-43 69-70-68-74-281 1,092.0 Joey Sindelar 9 63-68-72-70-273
 10,150.00 Dan Halldorson T-43 69-72-71-69-281 1,092.0 Corey Pavin T-10 67-70-69-68-274 8,400.00 Billy Pierot T-43 64-69-74-74-281 1,092.0 Jeff Sluman T-10 69-65-68-72-724 8,400.00 Sammy Rachels T-43 72-69-72-68-281 1,092.0 Mike Sullivan T-10 68-70-70-66-274 8,400.00 David Ogrin T-43 67-69-73-72-281 1,092.0 Paul Azinger T-10 68-70-73-67-275 6,300.00 Hubert Green T-50 69-71-72-70-282 844.1 | Payne Stewart T-6 68-68-69-67-272 11,725.00 Tom Sieckmann T-43 69-68-73-71-281 1,092.0 Bobby Clampett T-6 71-65-67-69-272 11,725.00 Jay Delsing T-43 69-70-68-74-281 1,092.0 Joey Sindelar 9 63-68-72-70-273 10,150.00 Dan Halidorson T-43 69-72-71-69-281 1,092.0 Corey Pavin T-10 67-76-69-68-274 8,400.00 Billy Pierot T-43 64-69-74-74-281 1,092.0 Jeff Sluman T-10 69-65-68-72-274 8,400.00 Sammy Rachels T-43 67-69-73-72-281 1,092.0 Mike Sullivan T-10 68-70-70-66-274 8,400.00 David Ogrin T-43 67-69-73-72-281 1,092.0 Paul Azinger T-10 68-70-70-66-274 8,400.00 Dan Forsman T-50 68-68-70-76-282 844.0 | Payne Stewart T-6 68-68-69-67-272 11,725.00 Tom Sieckmann T-43 69-68-73-71-281 1,092.0 Bobby Clampett T-6 71-65-67-69-272 11,725.00 Jay Delsing T-43 69-70-68-74-281 1,092.0 Joey Sindelar 9 63-68-72-70-273 10,150.00 Dan Halidorson T-43 69-72-71-69-281 1,092.0 Corey Pavin T-10 67-66-70-71-274 8,400.00 Billy Pierot T-43 64-69-74-74-281 1,092.0 Jeff Sluman T-10 69-65-68-72-274 8,400.00 Sammy Rachels T-43 67-69-73-72-281 1,092.0 Mike Sullivan T-10 69-65-68-72-274 8,400.00 David Ogrin T-43 67-69-73-72-281 1,092.0 | Payne Stewart T-6 68-68-69-67-272 11,725.00 Tom Sieckmann T-43 69-68-73-71-281 1,092.1 Bobby Clampett T-6 71-65-67-69-272 11,725.00 Jay Delsing T-43 69-70-68-74-281 1,092.1 Joey Sindelar 9 63-68-72-70-273 10,150.00 Dan Halldorson T-43 69-72-71-69-281 1,092.1 Corey Pavin T-10 67-70-69-68-274 8,400.00 Billy Pierot T-43 64-69-74-74-281 1,092.1 | Payne Stewart T-6 68-68-69-67-272 11,725.00 Tom Sieckmann T-43 69-68-73-71-281 1,092.1 Bobby Clampett T-6 71-65-67-69-272 11,725.00 Jay Delsing T-43 69-70-68-74-281 1,092.1 Joey Sindelar 9 63-68-72-70-273 10,150.00 Dan Halldorson T-43 69-72-71-69-281 1,092.0 | Payne Stewart T-6 68-68-69-67-272 11,725.00 Tom Sieckmann T-43
69-68-73-71-281 1,092.0 Bobby Clampett T-6 71-65-67-69-272 11,725.00 Jay Delsing T-43 69-70-68-74-281 1,092.0 | Payne Stewart T-6 68-68-69-67-272 11,725.00 Tom Sieckmann T-43 69-68-73-71-281 1,092.0 | | | | | | |
| Jack Renner T-6 66-68-71-67-272 11,725.00 Ken Brown T-43 72-67-71-71-281 1,092.01 Payne Stewart T-6 68-68-69-67-272 11,725.00 Jon Sieckmann T-43 69-72-71-71-281 1,092.01 Joby Sindelar 9 63-68-72-70-273 10,150.00 Dan Halldorson T-43 69-70-68-74-74-281 1,092.01 Corey Pavin T-10 67-70-69-68-274 8,400.00 Billy Pierot T-43 69-72-71-69-281 1,092.01 Mike Sullivan T-10 67-66-70-71-274 8,400.00 Dan Forsman T-50 68-68-70-76-282 1,092.01 Mike Sullivan T-10 68-66-87-2-274 8,400.00 Dan Forsman T-50 68-68-70-76-282 844.2 Larry Rinker T-14 69-68-70-86-275 6,300.00 Dan Forsman T-50 68-70-73-72-281 1,092.01 Ken Green T-14 69-68-70-82-275 6,300.00 Donnie Hammond T-50 69-71-72-70-282 844.2 Ken Green T-14 69-68-70-72-275 6,300.00 | Jack Renner T-6 66-68-71-67-272 11,725.00 Ken Brown T-43 72-67-71-71-281 1,092 Inches Payne Stewart T-6 68-68-69-67-272 11,725.00 Tom Sieckmann T-43 69-68-73-71-281 1,092 Inches Bobby Clampett T-6 71-65-67-69-272 11,725.00 Jay Delsing T-43 69-70-68-74-74-281 1,092 Inches Joey Sindelar 9 63-68-72-70-273 10,150.00 Dan Halldorson T-43 69-72-71-69-281 1,092 Inches Corey Pavin T-10 67-66-70-71-274 8,400.00 Billy Pierot T-43 64-69-74-74-281 1,092 Inches Jeff Sluman T-10 67-66-70-71-274 8,400.00 Dan Forsman T-43 67-69-73-72-281 1,092 Inches Jeff Sluman T-10 69-68-70-275 6,300.00 Dan Forsman T-50 66-69-74-74-281 1,092 Inches Jeff Sluman T-14 65-68-72-275 6,300.00 Dan Forsman T-50 69-71-72-72-281 1,092 Inches Jeff Sluman T-14 65-68-68-76-82-275 <td>Jack Renner T-6 66-68-71-67-272 11,725.00 Ken Brown T-43 72-67-71-71-281 1,092.0 Payne Stewart T-6 68-68-69-67-272 11,725.00 Tom Sieckmann T-43 69-68-73-71-281 1,092.0 Bobby Clampett T-6 71-65-67-69-272 11,725.00 Jay Delsing T-43 69-70-68-74-281 1,092.0 Joey Sindelar 9 63-68-72-70-273 10,150.00 Dan Halldorson T-43 69-70-68-74-74-281 1,092.0 Corey Pavin T-10 67-66-70-71-274 8,400.00 Billy Pierot T-43 64-69-74-74-281 1,092.0 Jeff Sluman T-10 69-65-68-72-274 8,400.00 Danyle Green T-43 67-69-72-68-281 1,092.0 Mike Sullivan T-10 69-65-68-72-274 8,400.00 Dan Facelis T-43 72-69-72-68-281 1,092.0 Mike Sullivan T-10 69-70-70-66-274 8,400.00 Dan Facelis 7-43 67-69-72-68-281 1,092.0 Larry Rinker T-14 65-70-73-67-275 6,300.00</td> <td>Jack Renner T-6 66-68-71-67-272 11,725.00 Ken Brown T-43 72-67-71-71-281 1,092.0 Payne Stewart T-6 68-68-69-67-272 11,725.00 Tom Sieckmann T-43 69-68-73-71-71-281 1,092.0 Bobby Clampett T-6 71-65-67-69-272 11,725.00 Jay Delsing T-43 69-70-68-74-281 1,092.0 Joey Sindelar 9 63-68-72-70-273 10,150.00 Dan Halldorson T-43 69-72-71-69-281 1,092.0 Corey Pavin T-10 67-70-69-68-274 8,400.00 Billy Pierot T-43 69-72-71-69-281 1,092.0 Jeff Sluman T-10 69-66-70-71-274 8,400.00 Dawid Ogrin T-43 72-69-73-72-281 1,092.0 Mike Sullivan T-10 69-66-70-71-274 8,400.00 Dan Forsman T-50 68-88-70-76-282 844.2 Larry Rinker T-14 65-70-73-67-275 6,300.00 Hubert Green T-50 69-71-72-70-282 844.2 Ken Green T-14 70-68-70-275 6,300.00 Ba</td> <td>Jack Renner T-6 66-68-71-67-272 11,725.00 Ken Brown T-43 72-67-71-71-281 1,092.0 Payne Stewart T-6 68-68-69-67-272 11,725.00 Tom Sieckmann T-43 69-68-73-71-281 1,092.0 Bobby Clampett T-6 71-65-67-69-272 11,725.00 Jay Delsing T-43 69-70-68-74-72-281 1,092.0 Joey Sindelar 9 63-68-72-70-273 10,150.00 Dan Halldorson T-43 69-72-71-69-281 1,092.0 Corey Pavin T-10 67-70-69-68-274 8,400.00 Billy Pierot T-43 64-69-74-74-281 1,092.0 Jeff Sluman T-10 67-66-70-71-274 8,400.00 Sammy Rachels T-43 72-69-72-68-281 1,092.0 Mike Sullivan T-10 69-65-68-72-274 8,400.00 David Ogrin T-43 67-69-73-72-281 1,092.0 Mike Sullivan T-10 68-70-70-66-274 8,400.00 Dan Forsman T-50 68-68-70-76-282 1,092.0 Larry Rinker T-14 69-67-73-68-275 6,300.00</td> <td>Jack Renner T-6 66-68-71-67-272 11,725.00 Ken Brown T-43 72-67-71-71-281 1,092.0 Payne Stewart T-6 68-68-69-67-272 11,725.00 Tom Sieckmann T-43 69-68-73-71-281 1,092.0 Bobby Clampett T-6 71-65-67-69-272 11,725.00 Jay Delsing T-43 69-70-68-74-281 1,092.0 Joey Sindelar 9 63-68-72-70-273 10,150.00 Dan Halldorson T-43 69-72-71-69-281 1,092.0 Corey Pavin T-10 67-70-69-68-274 8,400.00 Billy Pierot T-43 69-72-71-69-281 1,092.0 Jeff Sluman T-10 67-66-70-71-274 8,400.00 Sammy Rachels T-43 72-69-72-68-281 1,092.0 Mike Sullivan T-10 69-65-68-72-274 8,400.00 David Ogrin T-43 67-69-73-72-282 1,092.0 Larry Rinker T-14 69-68-70-68-275 6,300.00 Dan Forsman T-50 69-71-72-70-282 844. Ken Green T-14 69-68-70-2275 6,300.00 Ba</td> <td>Jack Renner T-6 66-68-71-67-272 11,725.00 Ken Brown T-43 72-67-71-71-281 1,092 Payne Stewart T-6 68-68-69-67-272 11,725.00 Tom Sieckmann T-43 69-68-73-71-281 1,092 Bobby Clampett T-6 71-65-67-69-272 11,725.00 Jay Delsing T-43 69-70-68-74-281 1,092 Joey Sindelar 9 63-68-72-70-273 10,150.00 Dan Halldorson T-43 69-72-71-69-281 1,092 Corey Pavin T-10 67-70-69-68-274 8,400.00 Billy Pierot T-43 64-69-74-74-281 1,092 Jeff Sluman T-10 67-66-70-71-274 8,400.00 Sammy Rachels T-43 72-69-72-68-281 1,092 Mike Sullivan T-10 69-65-87-2-274 8,400.00 David Ogrin T-43 67-69-73-72-281 1,092 Paul Azinger T-10 68-70-73-67-275 6,300.00 Dan Forsman T-50 68-68-70-76-282 844 Larry Rinker T-14 65-70-73-67-275 6,300.00 Hubert Green<</td> <td>Jack Renner T-6 66-68-71-67-272 11,725.00 Ken Brown T-43 72-67-71-71-281 1,092 Payne Stewart T-6 68-68-69-67-272 11,725.00 Tom
Sieckmann T-43 69-68-73-71-281 1,092 Bobby Clampett T-6 71-65-67-69-272 11,725.00 Jay Delsing T-43 69-70-68-74-281 1,092 Joey Sindelar 9 63-68-72-70-273 10,150.00 Dan Halldorson T-43 69-72-71-69-281 1,092 Corey Pavin T-10 67-70-69-68-274 8,400.00 Billy Pierot T-43 64-69-74-74-281 1,092 Jeff Sluman T-10 67-66-70-71-274 8,400.00 Sammy Rachels T-43 72-69-72-68-281 1,092 Mike Sullivan T-10 69-65-87-2-274 8,400.00 David Ogrin T-43 67-69-73-72-281 1,092 Paul Azinger T-10 68-70-73-67-275 6,300.00 Dan Forsman T-50 68-68-70-76-282 844 Larry Rinker T-14 65-70-73-67-275 6,300.00 Hubert Green<</td> <td>Jack Renner T-6 66-68-71-67-272 11,725.00 Ken Brown T-43 72-67-71-71-281 1,092.0 Payne Stewart T-6 68-68-69-67-272 11,725.00 Tom Sieckmann T-43 69-68-73-71-281 1,092.0 Bobby Clampett T-6 71-65-67-69-272 11,725.00 Jay Delsing T-43 69-70-68-74-281 1,092.0 Joey Sindelar 9 63-68-72-70-273 10,150.00 Dan Halldorson T-43 69-72-71-69-281 1,092.0 Corey Pavin T-10 67-70-69-68-274 8,400.00 Billy Pierot T-43 69-72-71-69-281 1,092.0 Jeff Sluman T-10 67-66-70-71-274 8,400.00 David Ogrin T-43 72-69-72-68-281 1,092.0 Mike Sullivan T-10 68-70-73-67-274 8,400.00 David Ogrin T-43 67-69-73-72-281 1,092.0 Paul Azinger T-10 68-70-73-67-275 6,300.00 Dan Forsman T-50 68-87-07-6-282 844. Larry Rinker T-14 69-68-70-68-275 6,300.00</td> <td>Jack Renner T-6 66-68-71-67-272 11,725.00 Ken Brown T-43 72-67-71-71-281 1,092.0 Payne Stewart T-6 68-68-69-67-272 11,725.00 Tom Sieckmann T-43 69-68-73-71-281 1,092.0 Bobby Clampett T-6 71-65-67-69-272 11,725.00 Jay Delsing T-43 69-70-68-74-281 1,092.0 Joey Sindelar 9 63-68-72-70-273 10,150.00 Dan Halldorson T-43 69-72-71-69-281 1,092.0 Corey Pavin T-10 67-70-69-68-274 8,400.00 Billy Pierot T-43 64-69-74-74-281 1,092.0 Jeff Sluman T-10 67-66-70-71-274 8,400.00 Sammy Rachels T-43 72-69-72-68-281 1,092.0 Mike Sullivan T-10 69-65-87-22-274 8,400.00 David Ogrin T-43 67-69-73-72-281 1,092.0 Paul Azinger T-10 68-70-73-67-275 6,300.00 Dan Forsman T-50 68-68-70-76-282 844. Larry Rinker T-14 65-70-73-67-275 6,300.00 <</td> <td>Jack Renner T-6 66-68-71-67-272 11,725.00 Ken Brown T-43 72-67-71-71-281 1,092.0 Payne Stewart T-6 68-68-69-67-272 11,725.00 Tom Sieckmann T-43 69-68-73-71-281 1,092.0 Bobby Clampett T-6 71-65-67-69-272 11,725.00 Jay Delsing T-43 69-76-88-74-281 1,092.0 Joey Sindelar 9 63-68-72-70-273 10,150.00 Dan Halldorson T-43 69-72-71-69-281 1,092.0 Corey Pavin T-10 67-70-69-68-274 8,400.00 Billy Pierot T-43 64-69-74-74-281 1,092.0 Jeff Sluman T-10 67-66-70-71-274 8,400.00 Sammy Rachels T-43 72-69-72-68-281 1,092.0 Mike Sullivan T-10 68-70-70-66-274 8,400.00 David Ogrin T-43 67-69-73-72-281 1,092.0 Paul Azinger T-10 68-70-76-66-274 8,400.00 Dan Forsman T-50 68-68-70-76-282 844.1 Larry Rinker T-14 69-68-70-68-275 6,300.00</td> <td>Jack Renner T-6 66-68-71-67-272 11,725.00 Ken Brown T-43 72-67-71-71-281 1,092.0 Payne Stewart T-6 68-68-69-67-272 11,725.00 Tom Sieckmann T-43 69-68-73-71-281 1,092.0 Bobby Clampett T-6 71-65-67-69-272 11,725.00 Jay Delsing T-43 69-70-68-74-281 1,092.0 Joey Sindelar 9 63-68-72-70-273 10,150.00 Dan Halldorson T-43 69-72-71-69-281 1,092.0 Corey Pavin T-10 67-70-69-68-274 8,400.00 Billy Pierot T-43 64-69-74-74-281 1,092.0 Jeff Sluman T-10 67-66-70-71-274 8,400.00 Sammy Rachels T-43 72-69-72-68-281 1,092.0 Mike Sullivan T-10 69-65-87-22-274 8,400.00 David Ogrin T-43 67-69-73-72-281 1,092.0 Paul Azinger T-10 68-70-70-66-274 8,400.00 Dan Forsman T-50 68-87-0-76-282 844.2 George Archer T-14 69-68-70-68-275 6,300.00</td> <td>Jack Renner T-6 66-68-71-67-272 11,725.00 Ken Brown T-43 72-67-71-71-281 1,092.0 Payne Stewart T-6 68-68-69-67-272 11,725.00 Tom Sieckmann T-43 69-76-37-11-281 1,092.0 Bobby Clampett T-6 71-65-67-69-272 11,725.00 Jay Delsing T-43 69-76-87-4-281 1,092.0 Joey Sindelar 9 63-68-72-70-273 10,150.00 Dan Halldorson T-43 69-76-87-4-169-281 1,092.0 Corey Pavin T-10 67-66-68-274 8,400.00 Billy Pierot T-43 64-69-74-74-281 1,092.0 Jeff Sluman T-10 67-66-68-72-274 8,400.00 Sammy Rachels T-43 72-69-72-68-281 1,092.0 Mike Sullivan T-10 69-65-68-72-274 8,400.00 David Ogrin T-43 67-69-73-772-281 1,092.0 Paul Azinger T-10 68-70-70-66-274 8,400.00 David Ogrin T-50 68-68-70-76-282 844.2 Larry Rinker T-14 65-70-73-67-275 6,300.00</td> <td>Jack Renner T-6 66-68-71-67-272 11,725.00 Ken Brown T-43 72-67-71-71-281 1,092.0 Payne Stewart T-6 68-68-69-67-272 11,725.00 Tom Sieckmann T-43 69-68-73-71-281 1,092.0 Bobby Clampett T-6 71-65-67-69-272 11,725.00 Jay Delsing T-43 69-70-88-74-281 1,092.0 Joey Sindelar 9 63-68-72-70-273 10,150.00 Dan Halidorson T-43 69-72-71-69-281 1,092.0 Corey Pavin T-10 67-66-70-71-274 8,400.00 Billy Pierot T-43 64-69-74-74-281 1,092.0 Jeff Sluman T-10 67-66-70-71-274 8,400.00 Sammy Rachels T-43 67-69-73-72-281 1,092.0 Mike Sullivan T-10 68-70-70-66-274 8,400.00 David Ogrin T-43 67-69-73-72-281 1,092.0 Paul Azinger T-10 68-70-70-66-274 8,400.00 Dan Forsman T-50 68-68-70-76-282 844.0</td> <td>Jack Renner T-6 66-68-71-67-272 11,725.00 Ken Brown T-43 72-67-71-71-281 1,092.0 Payne Stewart T-6 68-68-69-67-272 11,725.00 Tom Sieckmann T-43 69-68-73-71-281 1,092.0 Bobby Clampett T-6 71-65-67-69-272 11,725.00 Jay Delsing T-43 69-70-88-74-281 1,092.0 Joey Sindelar 9 63-68-72-70-273 10,150.00 Dan Halidorson T-43 69-72-71-69-281 1,092.0 Corey Pavin T-10 67-66-70-71-274 8,400.00 Billy Pierot T-43 64-69-74-74-281 1,092.0 Jeff Sluman T-10 69-65-68-72-274 8,400.00 Sammy Rachels T-43 67-69-73-72-281 1,092.0 Mike Sullivan T-10 69-65-68-72-274 8,400.00 David Ogrin T-43 67-69-73-72-281 1,092.0</td> <td>Jack Renner T-6 66-68-71-67-272 11.725.00 Ken Brown T-43 72-67-71-71-281 1,092 (1) Payne Stewart T-6 68-68-69-67-272 11.725.00 Tom Sieckmann T-43
69-68-73-71-281 1,092 (1) Bobby Clampett T-6 71-65-67-69-272 11.725.00 Jay Delsing T-43 69-70-68-74-281 1,092 (1) Joey Sindelar 9 63-68-72-70-273 10,150.00 Dan Halldorson T-43 69-72-71-69-281 1,092 (1) Corey Pavin T-10 67-70-69-68-274 8,400.00 Billy Pierot T-43 64-69-74-74-281 1,092 (1)</td> <td>Jack Renner T-6 66-68-71-67-272 11.725.00 Ken Brown T-43 72-67-71-71-281 1,092.0 Payne Stewart T-6 68-68-69-67-272 11.725.00 Tom Sieckmann T-43 69-68-73-71-281 1,092.0 Bobby Clampett T-6 71-65-67-69-272 11.725.00 Jay Delsing T-43 69-70-68-74-281 1,092.0 Joey Sindelar 9 63-68-72-70-273 10,150.00 Dan Halldorson T-43 69-72-71-69-281 1,092.0</td> <td>Jack Renner T-6 66-68-71-67-272 11.725.00 Ken Brown T-43 72-67-71-71-281 1,092.0 Payne Stewart T-6 68-68-69-67-272 11.725.00 Tom Sieckmann T-43 69-68-73-71-281 1,092.0 Bobby Clampett T-6 71-65-67-69-272 11.725.00 Jay Delsing T-43 69-70-68-74-281 1,092.0</td> <td>Jack Renner T-6 66-68-71-67-272 11.725.00 Ken Brown T-43 72-67-71-71-281 1,092.0 Payne Stewart T-6 68-68-69-67-272 11.725.00 Tom Sieckmann T-43 69-68-73-71-281 1,092.0</td> <td></td> <td></td> <td></td> <td></td> <td></td> <td></td> | Jack Renner T-6 66-68-71-67-272 11,725.00 Ken Brown T-43 72-67-71-71-281 1,092.0 Payne Stewart T-6 68-68-69-67-272 11,725.00 Tom Sieckmann T-43 69-68-73-71-281 1,092.0 Bobby Clampett T-6 71-65-67-69-272 11,725.00 Jay Delsing T-43 69-70-68-74-281 1,092.0 Joey Sindelar 9 63-68-72-70-273 10,150.00 Dan Halldorson T-43 69-70-68-74-74-281 1,092.0 Corey Pavin T-10 67-66-70-71-274 8,400.00 Billy Pierot T-43 64-69-74-74-281 1,092.0 Jeff Sluman T-10 69-65-68-72-274 8,400.00 Danyle Green T-43 67-69-72-68-281 1,092.0 Mike Sullivan T-10 69-65-68-72-274 8,400.00 Dan Facelis T-43 72-69-72-68-281 1,092.0 Mike Sullivan T-10 69-70-70-66-274 8,400.00 Dan Facelis 7-43 67-69-72-68-281 1,092.0 Larry Rinker T-14 65-70-73-67-275 6,300.00
 | Jack Renner T-6 66-68-71-67-272 11,725.00 Ken Brown T-43 72-67-71-71-281 1,092.0 Payne Stewart T-6 68-68-69-67-272 11,725.00 Tom Sieckmann T-43 69-68-73-71-71-281 1,092.0 Bobby Clampett T-6 71-65-67-69-272 11,725.00 Jay Delsing T-43 69-70-68-74-281 1,092.0 Joey Sindelar 9 63-68-72-70-273 10,150.00 Dan Halldorson T-43 69-72-71-69-281 1,092.0 Corey Pavin T-10 67-70-69-68-274 8,400.00 Billy Pierot T-43 69-72-71-69-281 1,092.0 Jeff Sluman T-10 69-66-70-71-274 8,400.00 Dawid Ogrin T-43 72-69-73-72-281 1,092.0 Mike Sullivan
T-10 69-66-70-71-274 8,400.00 Dan Forsman T-50 68-88-70-76-282 844.2 Larry Rinker T-14 65-70-73-67-275 6,300.00 Hubert Green T-50 69-71-72-70-282 844.2 Ken Green T-14 70-68-70-275 6,300.00 Ba | Jack Renner T-6 66-68-71-67-272 11,725.00 Ken Brown T-43 72-67-71-71-281 1,092.0 Payne Stewart T-6 68-68-69-67-272 11,725.00 Tom Sieckmann T-43 69-68-73-71-281 1,092.0 Bobby Clampett T-6 71-65-67-69-272 11,725.00 Jay Delsing T-43 69-70-68-74-72-281 1,092.0 Joey Sindelar 9 63-68-72-70-273 10,150.00 Dan Halldorson T-43 69-72-71-69-281 1,092.0 Corey Pavin T-10 67-70-69-68-274 8,400.00 Billy Pierot T-43 64-69-74-74-281 1,092.0 Jeff Sluman T-10 67-66-70-71-274 8,400.00 Sammy Rachels T-43 72-69-72-68-281 1,092.0 Mike Sullivan T-10 69-65-68-72-274 8,400.00 David Ogrin T-43 67-69-73-72-281 1,092.0 Mike Sullivan T-10 68-70-70-66-274 8,400.00 Dan Forsman T-50 68-68-70-76-282 1,092.0 Larry Rinker T-14 69-67-73-68-275 6,300.00
 | Jack Renner T-6 66-68-71-67-272 11,725.00 Ken Brown T-43 72-67-71-71-281 1,092.0 Payne Stewart T-6 68-68-69-67-272 11,725.00 Tom Sieckmann T-43 69-68-73-71-281 1,092.0 Bobby Clampett T-6 71-65-67-69-272 11,725.00 Jay Delsing T-43 69-70-68-74-281 1,092.0 Joey Sindelar 9 63-68-72-70-273 10,150.00 Dan Halldorson T-43 69-72-71-69-281 1,092.0 Corey Pavin T-10 67-70-69-68-274 8,400.00 Billy Pierot T-43 69-72-71-69-281 1,092.0 Jeff Sluman T-10 67-66-70-71-274 8,400.00 Sammy Rachels T-43 72-69-72-68-281 1,092.0 Mike Sullivan T-10 69-65-68-72-274 8,400.00 David Ogrin T-43 67-69-73-72-282 1,092.0 Larry Rinker T-14 69-68-70-68-275 6,300.00 Dan Forsman T-50 69-71-72-70-282 844. Ken Green T-14 69-68-70-2275 6,300.00 Ba | Jack Renner T-6 66-68-71-67-272 11,725.00 Ken Brown T-43 72-67-71-71-281 1,092 Payne Stewart T-6 68-68-69-67-272 11,725.00 Tom Sieckmann T-43 69-68-73-71-281 1,092 Bobby Clampett T-6 71-65-67-69-272 11,725.00 Jay Delsing T-43 69-70-68-74-281 1,092 Joey Sindelar 9 63-68-72-70-273 10,150.00 Dan Halldorson T-43 69-72-71-69-281 1,092 Corey Pavin T-10 67-70-69-68-274 8,400.00 Billy Pierot T-43 64-69-74-74-281 1,092 Jeff Sluman T-10 67-66-70-71-274 8,400.00 Sammy Rachels T-43 72-69-72-68-281 1,092 Mike Sullivan T-10 69-65-87-2-274 8,400.00 David Ogrin T-43 67-69-73-72-281 1,092 Paul Azinger T-10 68-70-73-67-275 6,300.00 Dan Forsman T-50 68-68-70-76-282 844 Larry Rinker T-14 65-70-73-67-275 6,300.00 Hubert Green< | Jack Renner T-6 66-68-71-67-272 11,725.00 Ken Brown T-43 72-67-71-71-281 1,092 Payne Stewart T-6 68-68-69-67-272 11,725.00 Tom Sieckmann T-43 69-68-73-71-281 1,092 Bobby Clampett T-6 71-65-67-69-272 11,725.00 Jay Delsing T-43 69-70-68-74-281 1,092 Joey Sindelar 9 63-68-72-70-273 10,150.00 Dan Halldorson T-43 69-72-71-69-281 1,092
 Corey Pavin T-10 67-70-69-68-274 8,400.00 Billy Pierot T-43 64-69-74-74-281 1,092 Jeff Sluman T-10 67-66-70-71-274 8,400.00 Sammy Rachels T-43 72-69-72-68-281 1,092 Mike Sullivan T-10 69-65-87-2-274 8,400.00 David Ogrin T-43 67-69-73-72-281 1,092 Paul Azinger T-10 68-70-73-67-275 6,300.00 Dan Forsman T-50 68-68-70-76-282 844 Larry Rinker T-14 65-70-73-67-275 6,300.00 Hubert Green< | Jack Renner T-6 66-68-71-67-272 11,725.00 Ken Brown T-43 72-67-71-71-281 1,092.0 Payne Stewart T-6 68-68-69-67-272 11,725.00 Tom Sieckmann T-43 69-68-73-71-281 1,092.0 Bobby Clampett T-6 71-65-67-69-272 11,725.00 Jay Delsing T-43 69-70-68-74-281 1,092.0 Joey Sindelar 9 63-68-72-70-273 10,150.00 Dan Halldorson T-43 69-72-71-69-281 1,092.0 Corey Pavin T-10 67-70-69-68-274 8,400.00 Billy Pierot T-43 69-72-71-69-281 1,092.0 Jeff Sluman T-10 67-66-70-71-274 8,400.00 David Ogrin T-43 72-69-72-68-281 1,092.0 Mike Sullivan T-10 68-70-73-67-274 8,400.00 David Ogrin T-43 67-69-73-72-281 1,092.0 Paul Azinger T-10 68-70-73-67-275 6,300.00 Dan Forsman T-50 68-87-07-6-282 844. Larry Rinker T-14 69-68-70-68-275 6,300.00 | Jack Renner T-6 66-68-71-67-272 11,725.00 Ken Brown T-43 72-67-71-71-281 1,092.0 Payne Stewart T-6 68-68-69-67-272 11,725.00 Tom Sieckmann T-43 69-68-73-71-281 1,092.0 Bobby Clampett T-6 71-65-67-69-272 11,725.00 Jay Delsing T-43 69-70-68-74-281 1,092.0 Joey Sindelar 9 63-68-72-70-273 10,150.00 Dan Halldorson T-43 69-72-71-69-281 1,092.0 Corey Pavin T-10 67-70-69-68-274 8,400.00 Billy Pierot T-43 64-69-74-74-281 1,092.0 Jeff Sluman T-10 67-66-70-71-274 8,400.00 Sammy Rachels T-43 72-69-72-68-281 1,092.0 Mike Sullivan T-10 69-65-87-22-274 8,400.00 David Ogrin T-43 67-69-73-72-281 1,092.0 Paul Azinger T-10 68-70-73-67-275 6,300.00 Dan Forsman T-50 68-68-70-76-282 844. Larry Rinker T-14 65-70-73-67-275 6,300.00 < | Jack Renner T-6 66-68-71-67-272 11,725.00 Ken Brown T-43 72-67-71-71-281 1,092.0 Payne Stewart T-6 68-68-69-67-272 11,725.00 Tom Sieckmann T-43 69-68-73-71-281 1,092.0 Bobby Clampett T-6 71-65-67-69-272 11,725.00 Jay Delsing T-43 69-76-88-74-281 1,092.0 Joey Sindelar 9 63-68-72-70-273 10,150.00 Dan Halldorson T-43 69-72-71-69-281 1,092.0 Corey Pavin T-10 67-70-69-68-274 8,400.00 Billy Pierot T-43 64-69-74-74-281 1,092.0 Jeff Sluman T-10 67-66-70-71-274 8,400.00 Sammy Rachels T-43 72-69-72-68-281 1,092.0 Mike Sullivan T-10 68-70-70-66-274 8,400.00 David Ogrin T-43 67-69-73-72-281 1,092.0 Paul Azinger T-10 68-70-76-66-274 8,400.00 Dan Forsman T-50 68-68-70-76-282 844.1 Larry Rinker T-14 69-68-70-68-275 6,300.00 | Jack Renner T-6 66-68-71-67-272 11,725.00 Ken Brown T-43 72-67-71-71-281 1,092.0 Payne Stewart T-6 68-68-69-67-272 11,725.00 Tom Sieckmann T-43 69-68-73-71-281 1,092.0 Bobby Clampett T-6 71-65-67-69-272 11,725.00 Jay Delsing T-43 69-70-68-74-281 1,092.0 Joey Sindelar 9 63-68-72-70-273 10,150.00 Dan Halldorson T-43 69-72-71-69-281 1,092.0 Corey Pavin T-10 67-70-69-68-274 8,400.00 Billy Pierot T-43 64-69-74-74-281 1,092.0 Jeff Sluman T-10 67-66-70-71-274 8,400.00 Sammy Rachels T-43 72-69-72-68-281 1,092.0 Mike Sullivan T-10 69-65-87-22-274 8,400.00 David Ogrin T-43 67-69-73-72-281 1,092.0 Paul Azinger T-10 68-70-70-66-274 8,400.00 Dan Forsman T-50 68-87-0-76-282 844.2 George Archer T-14 69-68-70-68-275 6,300.00 | Jack Renner T-6 66-68-71-67-272 11,725.00 Ken Brown T-43 72-67-71-71-281 1,092.0 Payne Stewart T-6 68-68-69-67-272 11,725.00 Tom Sieckmann T-43 69-76-37-11-281 1,092.0 Bobby Clampett T-6
71-65-67-69-272 11,725.00 Jay Delsing T-43 69-76-87-4-281 1,092.0 Joey Sindelar 9 63-68-72-70-273 10,150.00 Dan Halldorson T-43 69-76-87-4-169-281 1,092.0 Corey Pavin T-10 67-66-68-274 8,400.00 Billy Pierot T-43 64-69-74-74-281 1,092.0 Jeff Sluman T-10 67-66-68-72-274 8,400.00 Sammy Rachels T-43 72-69-72-68-281 1,092.0 Mike Sullivan T-10 69-65-68-72-274 8,400.00 David Ogrin T-43 67-69-73-772-281 1,092.0 Paul Azinger T-10 68-70-70-66-274 8,400.00 David Ogrin T-50 68-68-70-76-282 844.2 Larry Rinker T-14 65-70-73-67-275 6,300.00 | Jack Renner T-6 66-68-71-67-272 11,725.00 Ken Brown T-43 72-67-71-71-281 1,092.0 Payne Stewart T-6 68-68-69-67-272 11,725.00 Tom Sieckmann T-43 69-68-73-71-281 1,092.0 Bobby Clampett T-6 71-65-67-69-272 11,725.00 Jay Delsing T-43 69-70-88-74-281 1,092.0 Joey Sindelar 9 63-68-72-70-273 10,150.00 Dan Halidorson T-43 69-72-71-69-281 1,092.0 Corey Pavin T-10 67-66-70-71-274 8,400.00 Billy Pierot T-43 64-69-74-74-281 1,092.0 Jeff Sluman T-10 67-66-70-71-274 8,400.00 Sammy Rachels T-43 67-69-73-72-281 1,092.0 Mike Sullivan T-10 68-70-70-66-274 8,400.00 David Ogrin T-43 67-69-73-72-281 1,092.0 Paul Azinger T-10 68-70-70-66-274 8,400.00 Dan Forsman T-50 68-68-70-76-282 844.0 | Jack Renner T-6 66-68-71-67-272 11,725.00 Ken Brown T-43 72-67-71-71-281 1,092.0 Payne Stewart T-6 68-68-69-67-272 11,725.00 Tom Sieckmann T-43 69-68-73-71-281 1,092.0 Bobby Clampett T-6 71-65-67-69-272 11,725.00 Jay Delsing T-43 69-70-88-74-281 1,092.0 Joey Sindelar 9 63-68-72-70-273 10,150.00 Dan Halidorson T-43 69-72-71-69-281 1,092.0 Corey Pavin T-10 67-66-70-71-274 8,400.00 Billy Pierot T-43 64-69-74-74-281 1,092.0 Jeff Sluman T-10 69-65-68-72-274 8,400.00 Sammy Rachels T-43 67-69-73-72-281 1,092.0 Mike Sullivan T-10 69-65-68-72-274 8,400.00 David Ogrin T-43 67-69-73-72-281 1,092.0 | Jack Renner T-6 66-68-71-67-272 11.725.00 Ken Brown T-43 72-67-71-71-281 1,092 (1) Payne Stewart T-6 68-68-69-67-272 11.725.00 Tom Sieckmann T-43 69-68-73-71-281 1,092 (1) Bobby Clampett T-6 71-65-67-69-272 11.725.00 Jay Delsing T-43 69-70-68-74-281 1,092 (1) Joey Sindelar 9 63-68-72-70-273 10,150.00 Dan Halldorson T-43 69-72-71-69-281 1,092 (1) Corey Pavin T-10 67-70-69-68-274 8,400.00 Billy Pierot T-43 64-69-74-74-281 1,092 (1) | Jack Renner T-6 66-68-71-67-272 11.725.00 Ken Brown T-43 72-67-71-71-281 1,092.0 Payne Stewart T-6 68-68-69-67-272 11.725.00 Tom Sieckmann T-43 69-68-73-71-281 1,092.0 Bobby Clampett T-6 71-65-67-69-272 11.725.00 Jay Delsing T-43 69-70-68-74-281 1,092.0 Joey Sindelar 9 63-68-72-70-273 10,150.00 Dan Halldorson T-43 69-72-71-69-281 1,092.0 | Jack Renner T-6 66-68-71-67-272 11.725.00 Ken Brown T-43
72-67-71-71-281 1,092.0 Payne Stewart T-6 68-68-69-67-272 11.725.00 Tom Sieckmann T-43 69-68-73-71-281 1,092.0 Bobby Clampett T-6 71-65-67-69-272 11.725.00 Jay Delsing T-43 69-70-68-74-281 1,092.0 | Jack Renner T-6 66-68-71-67-272 11.725.00 Ken Brown T-43 72-67-71-71-281 1,092.0 Payne Stewart T-6 68-68-69-67-272 11.725.00 Tom Sieckmann T-43 69-68-73-71-281 1,092.0 | | | | | | |
| Jim Thorpe T-4 66-69-69-67-271 15,400.00 Bob Gilder T-41 68-73-68-71-280 1,400.00 Jack Renner T-6 66-68-71-67-272 11,725.00 Ken Brown T-43 72-67-71-71-281 1,092.00 Tom Sieckmann T-43 69-68-73-71-281 1,092.00 Joey Sindelar 9 63-68-72-70-273 10,150.00 Dan Halldorson T-43 69-72-71-69-281 1,092.00 Joey Sindelar 9 63-68-72-70-273 10,150.00 Dan Halldorson T-43 69-72-71-69-281 1,092.00 Joey Sindelar 9 67-66-70-71-274 8,400.00 Billy Pierot T-43 64-69-74-74-281 1,092.00 Joey Sindelar 9 68-68-70-70-67-68-274 8,400.00 Sammy Rachels T-43 72-69-72-68-281 1,092.00 Joey Sindelar T-10 69-65-68-274 8,400.00 Sammy Rachels T-43 72-69-72-68-281 1,092.00 Joey Sindelar T-10 68-67-07-069-68-274 8,400.00 David Ogrin T-43 67-69-73-72-281 1,092.00 Joey Sindelar T-10 68-70-70-66-274 8,400.00 David Ogrin T-43 66-87-70-72-881 1,092.00 Joey Sindelar T-10 68-70-70-66-274 8,400.00 David Ogrin T-43 66-87-70-72-881 1,092.00 Joey Sindelar T-10 68-70-70-66-274 8,400.00 David Ogrin T-43 66-87-70-72-881 1,092.00 Joey Sindelar T-10 68-70-70-66-274 8,400.00 David Ogrin T-43 66-87-70-72-881 1,092.00 Joey Sindelar T-10 68-70-70-66-275 6,300.00 David Ogrin T-43 68-87-70-72-881 1,092.00 Joey Sindelar T-10 68-70-70-66-275 6,300.00 David Joey Sindelar T-50 68-68-70-72-88 344.20 Joey Sindelar T-10 68-67-70-275 6,300.00 Barry Jaeckel T-50 69-70-71-282 844.20 Joey Sindelar T-10 68-70-70-67-276 4,900.00 Mike Nicolette T-50 69-67-70-42-82 844.20 Joep Sindelar T-10 68-68-67-70-276 4,900.00 Joep Sindelar T-50 69-67-70-282 844.20 Joep Sindelar T-10 68-68-69-277 3,360.00 Joep Sindelar T-10 68-68-70-70-276 4,900.00 Joep Sindelar T-10 69-68-69-277 3,360.00 Joep Sindelar T-10 69-70-70-67-283 798.00 Joep Sindelar T-10 69-70-70-67-277 3,360.00 Joep Sindelar T-10 69-70-70-68-70-285 766.50 Joep Sindelar T-10 69-70-70-68-71-70-278 2,233.00 Joep Sindelar T-60 69-70-71-72-88 745.50 Joep Sindelar T-10 69-70-70-70-70-70-72-78 2,233.00 Joep Sindelar T-60 69-70-71-72-78 745.50 Joep Sindelar T-60 69-70-72-6-88 710.50 Joep Sindelar T-10 69-70-72-78 2,233.00 Joep Sindelar T-60 69-7 | Jim Thorpe

 | Jim Thorpe T-4 66-69-69-67-271 15,400.00 Bob Gilder T-41 68-73-68-71-280 1,400.00 Jack Renner T-6 66-68-71-67-272 11,725.00 Ken Brown T-43 72-67-71-71-281 1,092.0 Payne Stewart T-6 68-68-69-67-272 11,725.00 Tom Sleckmann T-43 69-68-73-71-281 1,092.0 Bobby Clampett T-6 71-65-67-69-272 11,725.00 Dan Halldorson T-43 69-70-71-69-281 1,092.0 Joey Sindelar 9 63-68-72-70-273 10,150.00 Dan Halldorson T-43 69-77-71-69-281 1,092.0 Corey Pavin T-10 67-70-69-68-274 8,400.00 Billy Pierot T-43 69-72-71-69-281 1,092.0 Jeff Sluman T-10 68-65-872-2274 8,400.00 Danrid Ogrin T-43 67-69-73-72-281 1,092.0 Mike Sullivan T-10 69-65-68-72-274 8,400.00 Dan Forsman T-50 68-68-70-76-2281 1,092.0 Mike Sullivan T-10 69-70-73-67-275 6,300.00
 | Jim Thorpe T-4 66-69-69-67-271 15,400.00 Bob Gilder T-41 68-73-68-71-280 1,400.0 Jack Renner T-6 66-68-71-67-272 11,725.00 Ken Brown T-43 72-67-71-71-281 1,092.0 Payne Stewart T-6 68-68-69-67-272 11,725.00 Tom Sieckmann T-43 69-76-87-71-71-281 1,092.0 Bobby Clampett T-6 71-65-67-69-272 11,725.00 Dan Halldorson T-43 69-76-74-281 1,092.0 Joey Sindelar 9 63-68-72-70-273 10,150.00 Dan Halldorson T-43 69-72-71-69-281 1,092.0 Corey Pavin T-10 67-70-69-68-274 8,400.00 Billy Pierot T-43 64-69-74-74-281 1,092.0 Mike Sullivan T-10
69-65-68-72-274 8,400.00 Sammy Rachels T-43 72-69-72-68-281 1,092.0 Mike Sullivan T-10 68-70-73-67-275 6,300.00 Dan Forsman T-50 68-70-72-281 1,092.0 Larry Rinker T-14 65-70-73-67-275 6,300.00 | Jim Thorpe T-4 66-69-69-67-271 15,400.00 Bob Gilder T-41 68-73-68-71-280 1,400.00 Jack Renner T-6 66-68-71-67-272 11,725.00 Ken Brown T-43 72-67-71-71-281 1,092.0 Payne Stewart T-6 68-68-69-67-272 11,725.00 Tom Sieckmann T-43 69-68-73-71-281 1,092.0 Bobby Clampett T-6 71-65-67-69-272 11,725.00 Jay Delsing T-43 69-70-68-74-281 1,092.0 Joey Sindelar 9 63-68-72-70-273 10,150.00 Dan Halldorson T-43 69-72-71-69-281 1,092.0 Corey Pavin T-10 67-70-69-68-274 8,400.00 Sammy Rachels T-43 72-69-72-68-281 1,092.0 Mike Sullivan T-10 69-65-67-71-274 8,400.00 David Ogrin T-43 67-69-73-72-281 1,092.0 Mike Sullivan T-10 68-70-76-62-274 8,400.00 David Ogrin T-43 67-69-73-72-281 1,092.0 Maike Sullivan T-14 69-68-70-68-2275 6,300.00
 | Jim Thorpe | Jim Thorpe T-4 66-69-69-67-271 15,400.00 Bob Gilder T-41 68-73-68-71-280 1,400.1 Jack Renner T-6 66-68-71-67-272 11,725.00 Ken Brown T-43 72-67-71-71-281 1,092.1 Payne Stewart T-6 66-68-69-67-272 11,725.00 Tom Sieckmann T-43 69-68-73-71-281 1,092.1 Bobby Clampett T-6 71-65-67-69-272 11,725.00 Jay Delsing T-43 69-70-87-71-69-281 1,092.1 Joey Sindelar 9 63-68-72-70-273 10,150.00 Dan Halldorson T-43 69-70-87-71-69-281 1,092.1 Corey Pavin T-10 67-70-69-68-274 8,400.00 Sammy Rachels T-43 72-69-72-68-281 1,092.1 Mike Sullivan T-10 69-65-68-72-274 8,400.00 Sammy Rachels T-43 72-69-72-68-281 1,092.1 Harry Rinker T-10 68-70-70-66-274 8,400.00 David Ogrin T-43 68-68-70-76-282 844.1 Larry Rinker T-14 65-70-73-67-275 6,300.00 | Jim Thorpe T-4 66-69-69-67-271 15,400.00 Bob Gilder T-41 68-73-68-71-280 1,400.1 Jack Renner T-6 66-68-71-67-272 11,725.00 Ken Brown T-43 72-67-71-71-281 1,092.1 Payne Stewart T-6 66-68-69-67-272 11,725.00 Tom Sieckmann T-43 69-68-73-71-281 1,092.1 Bobby Clampett T-6 71-65-67-69-272 11,725.00 Jay Delsing T-43 69-70-87-71-69-281 1,092.1
 Joey Sindelar 9 63-68-72-70-273 10,150.00 Dan Halidorson T-43 69-70-88-74-74-281 1,092.1 Corey Pavin T-10 67-70-69-68-274 8,400.00 Billy Pierot T-43 64-69-74-74-281 1,092.1 Jeff Sluman T-10 67-66-70-71-274 8,400.00 Sammy Rachels T-43 72-69-72-68-281 1,092.1 Mike Sullivan T-10 68-70-70-66-274 8,400.00 David Ogrin T-43 66-69-70-72-282 844.1 Larry Rinker T-14 65-70-73-67-275 6,300.00 | Jim Thorpe T-4 66-69-69-67-271 15,400.00 Bob Gilder T-41 68-73-68-71-280 1,400.0 Jack Renner T-6 66-68-71-67-272 11,725.00 Ken Brown T-43 72-67-71-71-281 1,092.1 Payne Stewart T-6 66-68-69-67-272 11,725.00 Tom Sieckmann T-43 69-76-71-71-281 1,092.1 Bobby Clampett T-6 71-65-67-69-272 11,725.00 Jay Delsing T-43 69-76-873-71-281 1,092.1 Joey Sindelar 9 63-68-72-70-273 10,150.00 Dan Halldorson T-43 69-70-68-74-281 1,092.1 Corey Pavin T-10 67-70-69-68-274 8,400.00 Billy Pierot T-43 69-72-71-69-281 1,092.1 Jeff Sluman T-10 67-66-70-71-274 8,400.00 Sammy Rachels T-43 72-69-72-68-281 1,092.1 Mike Sullivan T-10 69-65-87-22-274 8,400.00 David Ogrin T-43 67-69-73-72-281 1,092.1 Larry Rinker T-14 65-70-73-67-275 6,300.00 | Jim Thorpe T-4 66-69-69-67-271 15,400.00 Bob Gilder T-41 68-73-68-71-280 1,400.0 Jack Renner T-6 66-68-71-67-272 11,725.00 Ken Brown T-43 72-67-71-71-281 1,092.1 Payne Stewart T-6 66-68-69-67-272 11,725.00 Tom Sieckmann T-43 69-68-73-71-281 1,092.1 Bobby Clampett T-6 71-65-67-69-272 11,725.00 Jay Delsing T-43 69-70-88-74-281 1,092.1 Joey Sindelar 9 63-68-72-70-273 10,150.00 Dan Halldorson T-43 69-72-71-69-281 1,092.1 Corey Pavin T-10 67-70-69-68-274 8,400.00 Billy Pierot T-43 64-69-74-74-281 1,092.1 Jeff Sluman T-10 67-66-68-72-274 8,400.00 Sammy Rachels T-43 72-69-72-68-281 1,092.1 Mike Sullivan T-10 68-65-68-72-274 8,400.00 David Ogrin T-43 67-69-73-72-281 1,092.1 Larry Rinker T-14 65-70-73-67-275 6,300.00 < | Jim Thorpe T-4 66-69-69-67-271 15,400.00 Bob Gilder T-41 68-73-68-71-280 1,400.0 Jack Renner T-6 66-68-71-67-272 11,725.00 Ken Brown T-43 72-67-71-71-281 1,092.0 Payne Stewart T-6 68-68-69-67-272 11,725.00 Tom Sieckmann T-43 69-768-73-71-281 1,092.0 Bobby Clampett T-6 71-65-67-69-272 11,725.00 Jay Delsing T-43 69-70-88-74-281 1,092.0 Joey Sindelar 9 63-68-72-70-273 10,150.00 Dan Halldorson T-43 69-72-71-69-281 1,092.0 Corey Pavin T-10 67-70-69-68-274 8,400.00 Billy Pierot T-43 64-69-74-74-281 1,092.0 Mike Sullivan T-10 69-65-68-72-274 8,400.00 Sammy Rachels T-43 72-69-72-68-281 1,092.0 Havinger T-10 68-70-70-66-274 8,400.00 David Ogrin T-43 67-69-73-72-281 1,092.0 Havinger T-10 68-70-73-67-275 6,300.00 Dan | Jim Thorpe T-4 66-69-69-67-271 15,400.00 Bob Gilder T-41 68-73-68-71-280 1,400.0 Jack Renner T-6 66-68-71-67-272 11,725.00 Ken Brown T-43 72-67-71-71-281 1,092.0 Payne Stewart T-6 68-68-69-67-272 11,725.00 Tom Sieckmann T-43 69-68-73-71-281 1,092.0 Bobby Clampett T-6 71-65-67-69-272 11,725.00 Jay Delsing T-43 69-70-68-74-281 1,092.0 Joey Sindelar 9 63-68-72-70-273 10,150.00 Dan Halldorson T-43 69-72-71-69-281 1,092.0 Corey Pavin T-10 67-70-69-68-274 8,400.00 Billy Pierot T-43 64-69-74-74-281 1,092.0 Jeff Sluman T-10 67-66-70-71-274 8,400.00 Dawing Rachels T-43 72-69-72-68-281 1,092.0 Mike Sullivan T-10 69-65-87-22-274 8,400.00 David Ogrin T-43 67-69-73-72-281 1,092.0 Paul Azinger T-10 68-70-70-66-274 8,400.00 | Jim Thorpe T-4 66-69-69-67-271 15,400.00 Bob Gilder T-41 68-73-68-71-280 1,400.0 Jack Renner T-6 66-68-71-67-272 11,725.00 Ken Brown T-43 72-67-71-71-281 1,092.0 Payne Stewart T-6 68-68-69-67-272
11,725.00 Tom Sieckmann T-43 69-68-73-71-281 1,092.0 Bobby Clampett T-6 71-65-67-69-272 11,725.00 Jay Delsing T-43 69-70-87-71-69-281 1,092.0 Joey Sindelar 9 63-68-72-70-273 10,150.00 Dan Halldorson T-43 69-72-71-69-281 1,092.0 Corey Pavin T-10 67-70-69-68-274 8,400.00 Billy Pierot T-43 64-69-74-74-281 1,092.0 Jeff Sluman T-10 67-66-70-71-274 8,400.00 Sammy Rachels T-43 72-69-72-68-281 1,092.0 Mike Sullivan T-10 68-70-70-66-274 8,400.00 David Ogrin T-43 67-69-73-72-281 1,092.0 Paul Azinger T-10 68-70-73-67-275 6,300.00 | Jim Thorpe T-4 66-69-69-67-271 15,400.00 Bob Gilder T-41 68-73-68-71-280 1,400.0 Jack Renner T-6 66-68-71-67-272 11,725.00 Ken Brown T-43 72-67-71-71-281 1,092.1 Payne Stewart T-6 68-68-69-67-272 11,725.00 Tom Sieckmann T-43 69-68-73-71-281 1,092.1 Bobby Clampett T-6 71-65-67-69-272 11,725.00 Jay Delsing T-43 69-70-88-74-281 1,092.1 Joey Sindelar 9 63-68-72-70-273 10,150.00 Dan Halldorson T-43 69-72-71-69-281 1,092.1 Corey Pavin T-10 67-66-69-68-274 8,400.00 Billy Pierot T-43 64-69-74-74-281 1,092.1 Jeff Sluman T-10 67-66-70-71-274 8,400.00 Sammy Rachels T-43 72-69-72-68-281 1,092.1 Mike Sullivan T-10 68-70-70-66-274 8,400.00 David Ogrin T-43 67-69-73-72-281 1,092.1 Paul Azinger T-10 68-70-70-66-274 8,400.00 < | Jim Thorpe T-4 66-69-69-67-271 15,400.00 Bob Gilder T-41 68-73-68-71-280 1,400.0 Jack Renner T-6 66-68-71-67-272 11,725.00 Ken Brown T-43 72-67-71-71-281 1,092.0 Payne Stewart T-6 68-68-69-67-272 11,725.00 Tom Sieckmann T-43 69-68-73-71-281 1,092.0 Bobby Clampett T-6 71-65-67-69-272 11,725.00 Jay Delsing T-43 69-76-71-281 1,092.0 Joey Sindelar 9 63-68-72-70-273 10,150.00 Dan Halldorson T-43 69-72-71-69-281 1,092.0 Corey Pavin T-10 67-66-70-71-274 8,400.00 Billy Pierot T-43 64-69-74-74-281 1,092.0 Jeff Sluman T-10 69-65-68-72-274 8,400.00 David Ogrin T-43 67-69-73-72-281 1,092.0 | Jim Thorpe T-4 66-69-67-271 15,400.00 Bob Gilder T-41 68-73-68-71-280 1,400.01 Jack Renner T-6 66-68-71-67-272 11,725.00 Ken Brown T-43 72-67-71-71-281 1,092. Payne Stewart T-6 68-68-69-67-272 11,725.00 Tom Sieckmann T-43 69-68-73-71-281 1,092. Bobby Clampett T-6 71-65-67-69-272 11,725.00 Jay Delsing T-43 69-70-68-74-281 1,092. Joey Sindelar 9 63-68-72-70-273 10,150.00 Dan Halldorson T-43 69-72-71-69-281 1,092. Corey Pavin T-10 67-70-69-68-274 8,400.00 Billy Pierot T-43 64-69-74-74-281 1,092. | Jim Thorpe T-4 66-69-67-271 15,400.00 Bob Gilder T-41 68-73-68-71-280 1,400.0 Jack Renner T-6 66-68-71-67-272 11,725.00 Ken Brown T-43 72-67-71-71-281 1,092.0 Payne Stewart T-6 68-68-69-67-272 11,725.00 Tom Sieckmann T-43 69-68-73-71-281 1,092.0 Bobby Clampett T-6 71-65-67-69-272 11,725.00 Jay Delsing T-43 69-70-68-74-281 1,092.0 Joey Sindelar 9 63-68-72-70-273 10,150.00 Dan Halldorson T-43 69-72-71-69-281 1,092.0 | Jim Thorpe T-4 66-69-67-271 15,400.00 Bob Gilder T-41 68-73-68-71-280 1,400.0
 Jack Renner T-6 66-68-71-67-272 11,725.00 Ken Brown T-43 72-67-71-71-281 1,092.0 Payne Stewart T-6 68-68-69-67-272 11,725.00 Tom Sieckmann T-43 69-68-73-71-281 1,092.0 Bobby Clampett T-6 71-65-67-69-272 11,725.00 Jay Delsing T-43 69-70-68-74-281 1,092.0 | Jim Thorpe T-4 66-69-69-67-271 15,400.00 Bob Gilder T-41 68-73-68-71-280 1,400.0 Jack Renner T-6 66-68-71-67-272 11,725.00 Ken Brown T-43 72-67-71-71-281 1,092.0 Payne Stewart T-6 68-68-69-67-272 11,725.00 Tom Sieckmann T-43 69-68-73-71-281 1,092.0 | | | | | | |
| Tony Sills | Tony Sills

 | Tony Sills T-4 68-67-69-67-271 15,400.00 Forrest Fezler T-41 70-70-70-70-280 1,400.01 Jim Thorpe T-4 66-69-69-67-271 15,400.00 Bob Gilder T-41 68-73-68-71-280 1,400.01 Jack Renner T-6 66-68-71-67-272 11,725.00 Ken Brown T-43 72-67-71-71-281 1,092.01 Jack Renner T-6 68-68-69-67-272 11,725.00 Jack Renner T-43 69-88-73-71-281 1,092.01 Jack Renner T-43 69-70-68-74-281 1,092.01 Jack Renner T-43 69-70-70-66-274 8,400.00 Jack Renner T-43 69-70-73-72-281 1,092.01 Jack Renner T-43 69-68-70-70-66-274 8,400.00 Jack Renner T-43 69-69-73-72-281 1,092.01 Jack Renner T-43 69-68-70-76-68-274 8,400.00 Jack Renner T-43 69-69-73-72-281 1,092.01 Jack Renner T-43 69-68-70-66-274 8,400.00 Jack Renner T-43 69-69-73-72-281 1,092.01 Jack Renner T-44 69-68-70-68-275 6,300.00 Jack Renner T-50 69-71-72-70-282 844.21 Jack Renner T-44 69-68-70-68-275 6,300.00 Jack Renner T-50 69-71-72-70-282 844.21 Jack Renner T-44 69-68-70-276 4,900.00 Jack Renner T-50 69-68-70-74-282 844.21 Jack Renner T-44 69-70-70-67-276 4,900.00 Jack Renner T-50 69-69-70-74-282 844.21 Jack Renner T-50 69-70-70-67-276 4,900.00 Jack Renner T-50 69-67-79-70-283 798.01 Jack Renner T-50 69-70-70-67-276 4,900.00 Jack Renner T-50 69-70-70-62-283 798.01 Jack Renner T-50 69-70-70-69-277 Jack Renner T-50 69-70-70-69-277 Jack Renner T-50 69-70-70-69-285 766.11 Jack Renner T-50 69-70-70-69-285 766.11 Jack Renner T-50 69-70-70-69-285 766.11 Jack Renner T-50 69-70-70-70-285 766.11 Jack Renner T-50 69-70-70-70-285 766.11 Jack Renner T-50 69-70-70-7
 | Tony Sills T-4 68-67-69-67-271 15,400.00 Forrest Fezler T-41 70-70-70-70-280 1,400.01 Jim Thorpe T-4 66-69-69-67-271 15,400.00 Bob Gilder T-41 68-73-68-71-280 1,400.01 Jim Thorpe T-4 66-69-69-67-272 11,725.00 Ken Brown T-43 72-67-71-71-281 1,092.01 Joey Stewart T-6 68-68-69-67-272 11,725.00 Jay Delsing T-43 69-87-371-281 1,092.01 Joey Sindelar P-9 63-68-72-70-273 10,150.00 Dan Halldorson T-43 69-70-68-74-281 1,092.01 Joey Sindelar P-9 63-68-72-70-273 10,150.00 Dan Halldorson T-43 69-70-68-74-281 1,092.01 Joey Sindelar P-9 63-68-72-72 48,400.00 Billy Pierot T-43 64-69-74-74-281 1,092.01 Joey Sindelar P-9 68-66-70-71-274 8,400.00 Dan Halldorson T-43 69-70-76-88-281 1,092.01 Joey Sindelar P-9 68-70-69-68-274 8,400.00 Dan Halldorson T-43 64-69-74-74-281 1,092.01 Joey Sindelar P-9 68-70-69-68-274 8,400.00 Dan Halldorson T-43 64-69-74-74-281 1,092.01 Joey Sindelar P-9 68-70-69-68-72-74 8,400.00 Dan Forsman T-40 69-67-73-72-281 1,092.01 Joep Sindelar P-9 68-70-70-66-274 8,400.00 Dan Forsman T-50 68-68-70-76-282 844.21 Joep Sindelar P-9 70-70-66-274 8,400.00 Dan Forsman T-50 69-71-72-72-881 1,092.01 Joep Sindelar P-9 70-70-66-275 6,300.00 Hubert Green T-50 69-71-72-72-82 844.21 Joep Sindelar P-9 70-70-67-276 4,900.00 Joen Joep Sindelar P-9 70-70-68-72-72-283 798.01 Joep Sindelar P-9 70-70-67-277 3,360.00 Joep Sindelar P-9 70-70-68-284 780.01 Joep Sindelar P-9 70-70-67-277 3,360.00 Joep Sindelar P-9 70-70-68-285 766.01 Joep Sindelar P-9 70-70-67-277 3,360.00 Joep Sindelar
P-9 70-70-68-72-70-285 766.01 Joep Sindelar P-9 70-70-67-277 3,360.00 Joep Sindelar P-9 70-70-68-72-70-285 766.01 Joep Sindelar P-9 70-70-70-72-68-277 3,360.00 Joep Sindelar P-9 70-70-70-285 766.01 | Tony Sills T-4 68-67-69-67-271 15,400.00 Forrest Fezler T-41 70-70-70-70-280 1,400.01 Jim Thorpe T-4 66-69-69-67-271 15,400.00 Bob Gilder T-41 68-73-68-71-280 1,400.01 Jack Renner T-6 66-68-71-67-272 11,725.00 Ken Brown T-43 72-67-71-71-281 1,092.01 Jack Renner T-6 68-68-69-67-272 11,725.00 Jack Renner T-43 69-88-73-71-281 1,092.01 Jack Renner T-45 69-70-68-74-281 1,092.01 Jack Renner T-45 69-70-68-74-74
 | Tony Sills T-4 68-67-69-67-271 15,400.00 Forrest Fezler T-41 70-70-70-70-280 1,400.0 Jim Thorpe T-4 66-69-69-67-271 15,400.00 Bob Gilder T-41 68-73-68-71-280 1,400.0 Jack Renner T-6 66-68-71-67-272 11,725.00 Ken Brown T-43 72-67-71-71-281 1,092.0 Jack Renner T-6 68-68-69-67-272 11,725.00 Jack Renner T-43 69-68-74-281 1,092.0 Jack Renner T-45 69-68-74-281 1,092.0 Jack Renner T-45 69-76-74-281 1,092.0 Jack Renner T-45 69-76-74-72-281 1,092.0 Jack Renner T-45 69-76-76-76-72-75 6,300.0 Jack Renner T-45 69-76-73-72-281 1,092.0 Jack Renner T-45 69-76-76-76-72-75 6,300.0 Jack Renner T-45 69-76-76-78-78 344.0 Jack Renner T-45 69-76-76-76-72-76 4,900.0 Jack Renner T-55 69-66-75-73-283 798.0 Jack Renner T-45 69-70-70-67-276 4,900.0 Jack Renner T-55 69-66-75-73-283 798.0 Jack Renner T-26 69-70-76-72-77 4,900.0 Jack Lundstrom T-55 69-67-73-72-83 798.0 Jack Renner T-27 68-68-70-71-276 4,900.0 Jack Lundstrom T-56 69-67-79-70-285 766.0 Richard Fehr T-22 71-69-68-69-277 3,360.0 Bob Murphy T-60 70-70-69-76-285 766.0 Richard Fehr T-22 71-69-68-69-277 3,360.0 Bob Murphy T-60 70-70-69-76-285 766.0 Richard Fehr T-22 71-69-68-69-277 3,360.0 Bob Murphy T-60 70-70-69-76-285 766.0 Richard Fehr T-22 71-69-68-69-277 7,360.00 Bob Murphy T-60 70-70-69-76-285 766.0 Richard Fehr T-22 71-69-68-69-277 3,360.0 Bob Murphy T-60 70-70-69-76-285 766.0 Ri | Tony Sills T-4 68-67-69-67-271 15,400.00 Forrest Fezier T-41 70-70-70-70-280 1,400.1 Jim Thorpe T-4 66-69-69-67-271 15,400.00 Bob Gilder T-41 68-73-68-71-280 1,400.1 Jack Renner T-6 66-68-71-67-272 11,725.00 Ken Brown T-43 72-67-71-71-281 1,092.1 Payne Stewart T-6 68-68-69-67-272 11,725.00 Tom Sieckmann T-43 69-768-73-12-81 1,092.1 Joey Sindelar 9 63-68-72-70-273 10,150.00 Dan Halldorson T-43 69-76-87-4-74-281 1,092.1 Joey Sindelar 9 63-68-72-70-273 10,150.00 Dan Halldorson T-43 69-72-71-69-281 1,092.1 Jeff Sluman T-10 67-70-69-68-274 8,400.00 Billy Pierot T-43 64-69-74-74-281 1,092.1 Jeff Sluman T-10 67-66-70-71-274 8,400.00 Sammy Rachels T-43 72-69-72-68-281 1,092.1 Jeff Sluman T-10 69-65-68-72-274 8,400.00 David Ogrin T-43 67-69-73-72-281 1,092.1 Jeff Sluman T-10 69-65-68-70-71-275 6,300.00 David Ogrin T-43 67-69-73-72-281 1,092.1 Jeff Sluman T-14 68-70-73-67-275 6,300.00 David Ogrin T-45 67-69-73-72-282 844.1 Jeff Sluman T-14 69-68-70-68-275 6,300.00 Barry Jaeckel T-50 69-72-71-70-282 844.1 Jeff Sluman T-17 69-70-70-67-276 4,900.00 Mike Nicolette T-50 69-69-70-74-282 844.1 Jeff Sluman T-17 69-70-70-72-76 4,900.00 Woody Blackburn T-55 70-69-72-72-283 798.1 John Mahaffey T-17 68-68-70-71-276 4,900.00 Lennie Clements T-58 68-69-74-73-284 780.1 John Mahaffey T-17 68-68-70-71-276 4,900.00 Lennie Clements T-58 68-69-74-73-284 780.1 John Mahaffey T-17 68-68-70-71-277 3,360.00 Kenny Knox T-58 67-71-76-284 780. | Tony Sills T-4 68-67-69-67-271 15,400.00 Forrest Fezier T-41 70-70-70-70-280 1,400.1 Jim Thorpe T-4 66-69-69-67-271 15,400.00 Bob Gilder T-41 68-73-68-71-280 1,400.1 Jack Renner T-6 66-68-71-67-272 11,725.00 Ken Brown T-43 72-67-71-71-281 1,092.1 Payne Stewart T-6 68-68-69-67-272 11,725.00 Tom Sieckmann T-43 69-768-73-12-81 1,092.1 Joey Sindelar 9 63-68-72-70-273 10,150.00 Dan Halldorson T-43 69-76-87-4-74-281 1,092.1 Joey Sindelar 9 63-68-72-70-273 10,150.00 Dan Halldorson T-43 69-72-71-69-281 1,092.1 Jeff Sluman T-10 67-70-69-68-274 8,400.00 Billy Pierot T-43 64-69-74-74-281 1,092.1 Jeff Sluman T-10 67-66-70-71-274 8,400.00 Sammy Rachels T-43 72-69-72-68-281 1,092.1 Jeff Sluman T-10 69-65-68-72-274 8,400.00 David Ogrin T-43 67-69-73-72-281 1,092.1 Jeff Sluman T-10 69-65-68-70-70-66-274 8,400.00 David Ogrin T-43 67-69-73-72-281 1,092.1 Jeff Sluman T-10 69-65-68-70-70-66-274 8,400.00 David Ogrin T-43 67-69-73-72-281 1,092.1 Jeff Sluman T-10 68-70-70-66-274 8,400.00 David Ogrin T-43 67-69-73-72-281 1,092.1 Jeff Sluman T-10 68-70-70-66-274 8,400.00 David Ogrin T-43 67-69-73-72-281 1,092.1 Jeff Sluman T-10 68-70-70-66-274 8,400.00 David Ogrin T-43 67-69-73-72-281 1,092.1 Jeff Sluman T-10 68-70-70-66-274 8,400.00 David Ogrin T-43 67-69-73-72-281 1,092.1 Jeff Sluman T-10 68-70-70-66-274 8,400.00 David Ogrin T-43 67-69-73-72-282 844.1 Jeff Sluman T-10 68-70-70-66-274 8,400.00 David Ogrin T-43 67-69-73-72-282 844.1 Jeff Sluman T-10 68-70-70-66-274 8,400.00 David Ogrin T-43 67-69-73-72-282 844.1 Jeff Sluman T-10 68-68-67-70-275 6,300.00 David Ogrin T-50 69-70-74-282 844.1 Jeff Sluman T-50 69-68-70-74-282 844.1 Jeff Sluman T-50 69-68-70-72-283 798.1 Jeff Sluman T-50 68-68-67-73-2-276 4,900.00 Jeff Sluman T-50 68-68-67-73-2-83 798.1 Jeff Sluman T-50 68-68-67-73-2-276 4,900.00 Jeff Sluman T-50 68-68-67-73-2-88 798.1 Jeff Sluman T-50 68-68-67-73- | Tony Sills T-4 68-67-69-67-271 15,400.00 Forrest Fezler T-41 70-70-70-70-280 1,400.0 Jim Thorpe T-4 66-69-69-67-271 15,400.00 Bob Gilder T-41 68-73-68-71-280 1,400.0 Jack Renner T-6 66-68-71-67-272 11,725.00 Ken Brown T-43 72-67-71-71-281 1,092.0 Payne Stewart T-6 68-68-69-67-272 11,725.00 Tom Sieckmann T-43 69-68-73-71-281 1,092.0 Jack Benner T-6 68-68-69-67-272 11,725.00 Jack Belsing T-43 69-70-88-74-281 1,092.0 Jack Brown T-43 69-70-87-4-281 1,092.0 Jack Brown T-43 69-70-88-74-281 1,092.0 Jack Brown T-43 69-70-88-74-281 1,092.0 Jack Brown T-43 69-70-88-74-281 1,092.0 Jack Brown T-43 69-70-70-69-281 1,092.0 Jack Brown T-43 69-70-70-69-281 1,092.0 Jack Brown T-43 69-70-70-69-281 1,092.0 Jack
Brown T-43 69-70-70-68-281 1,092.0 Jack Brown T-43 69-70-70-70-281 1,092.0 Jack Brown T-43 69-70-7 | Tony Sills T-4 68-67-69-67-271 15,400.00 Forrest Fezler T-41 70-70-70-70-280 1,400.0 Jim Thorpe T-4 66-69-69-67-271 15,400.00 Bob Gilder T-41 68-73-68-71-280 1,400.0 Jack Renner T-6 66-68-71-67-272 11,725.00 Ken Brown T-43 72-67-71-71-281 1,092.0 For Sindelar T-6 68-68-69-67-272 11,725.00 Jay Delsing T-43 69-768-74-281 1,092.0 Jay Delsing T-43 69-70-68-74-281 1,092.0 Jay Delsing T-43 69-70-70-69-281 1,092.0 Jay Delsing T-43 69-70-70-68-281 1,092.0 Jay Delsing T-43 69-70-70-69-281 1,092.0 Jay Delsing T-43 69-70-70-68-281 1,092.0 Jay Delsing T-43 69-70-70-69-281 1,092.0 Jay Delsing T-43 69-70-70-70-282 844.0 Jay D | Tony Sills T-4 68-67-69-67-271 15,400.00 Forrest Fezler T-41 70-70-70-70-280 1,400.0 Jim Thorpe T-4 66-69-69-67-271 15,400.00 Bob Gilder T-41 68-73-68-71-280 1,400.0 Jack Renner T-6 66-68-71-67-272 11,725.00 Ken Brown T-43 72-67-71-71-281 1,092.0 For Sieckmann T-43 69-70-71-71-281 1,092.0 Jack Renner T-6 68-68-69-67-272 11,725.00 Jack Renner T-43 69-70-71-71-281 1,092.0 Jack Renner T-43 69-70-68-74-281 1,092.0 Jack Renner T-43 69-70-68-74-74-281 1,092.0 Jack Renner T-43 69-70-70-68-281 1,092.0 Jack Renner T-43 69-70-70-68-282 844.0 Jack Renner T-44 69-68-70-70-68-275 6,300.00 Jack Renner T-50 68-70-70-282 844.0 Jack Renner T-44 70-68-67-70-275 6,300.00 Jack Renner T-50 69-70-70-282 844.0 Jack Renner T-44 70-68-67-70-275 6,300.00 Jack Renner T-50 69-70-70-282 844.0 Jack Renner T-45 69-70-70-276 8,400.00 Jack Renner T-50 69-70-70-282 844.0 Jack Renner T-50 69-70-70-282 | Tony Sills T-4 68-67-69-67-271 15,400.00 Forrest Fezler T-41 70-70-70-70-280 1,400.00 Jim Thorpe T-4 66-69-69-67-271 15,400.00 Bob Gilder T-41 68-73-68-71-280 1,400.00 Jack Renner T-6 66-68-71-67-272 11,725.00 Ken Brown T-43 72-67-71-71-281 1,092.00 Jack Renner T-6 68-68-69-67-272 11,725.00 Jack Renner T-43 69-68-73-71-281 1,092.00 Jack Renner T-6 71-65-67-69-272 11,725.00 Jack Renner T-43 69-70-68-73-71-281 1,092.00 Jack Renner T-43 69-70-68-74-281 1,092.00 Jack Renner T-43 69-70-70-69-68-281 1,092.00 Jack Renner T-43 67-69-73-72-281 1,092.00 Jack Renner T-43 68-68-70-76-282 844.00 Jack Renner T-44 69-68-70-68-8-275 6,300.00 Jack Renner T-50 69-71-72-70-282 844.00 Jack Renner T-50 69-71-72-70-282 844.00 Jack Renner T-50 69-71-72-70-282 844.00 Jack Renner T-44 69-68-70-68-8-275 6,300.00 Jack Renner T-50 69-71-72-70-282 844.00 Jack Renner T-7 | Tony Sills T-4 68-67-69-67-271 15,400.00 Forrest Fezler T-41 70-70-70-70-280 1,400.0 Jim Thorpe T-4 66-69-69-67-271 15,400.00 Bob Gilder T-41 68-73-68-71-280 1,400.0 Jack Renner T-6 66-68-71-67-272 11,725.00 Ken Brown T-43 72-67-71-71-281 1,092.0 Renner T-6 68-68-69-67-272 11,725.00 Jay Delsing T-43 69-70-68-74-281 1,092.0 Jay Delsing T-43 69-70-68-74-74-281 1,092.0 Jay Delsing T-43 69-70-68-74-74-281 1,092.0 Jay Delsing T-43 69-70-68-74-74-281 1,092.0 Jay Delsing T-43 69-70-78-78-281 1,092.0 Jay Delsing T-43 69-70-78-68-281 1,092.0 Jay Delsing T-43 68-68-70-76-282 844.0 Jay Delsing T-43 67-69-73-72-281 1,092.0 Jay Delsing T-43 67-69-73-72-68-281 1,092.0 Jay Delsing T-43 67-69-73-69-282 844.0 Jay Delsing T-43 67-69-73-69-72-88 844.0 Jay Delsing T-43 67-69-73-69 | Tony Sills T-4 68-67-69-67-271 15,400.00 Forrest Fezler T-41 70-70-70-70-280 1,400.0 Jim Thorpe T-4 66-69-69-67-271 15,400.00 Bob Gilder T-41 68-73-68-71-280 1,400.0 Jack Renner T-6 66-68-71-67-272 11,725.00 Ken Brown T-43 72-67-71-71-281 1,092.0 Payne Stewart T-6 68-68-69-67-272 11,725.00 Tom Sieckmann T-43 69-68-73-71-281 1,092.0 Joey Sindelar T-6 71-65-67-69-272 11,725.00 Jay Delsing T-43 69-70-87-74-281 1,092.0 Joey Sindelar T-7 10 67-70-69-68-274 8,400.00 Jay Delsing T-43 69-70-74-74-281 1,092.0 Jeff Sluman T-10 67-70-69-68-274 8,400.00 Billy Pierot T-43 64-69-74-74-281 1,092.0 Jeff Sluman T-10 67-67-07-1274 8,400.00 Silly Pierot T-43 67-69-73-72-68-281 1,092.0 Jeff Sluman T-10 69-65-68-72-274 8,400.00 David Ogrin T-43 67-69-73-72-281 1,092.0 Paul Azinger T-10 68-70-70-66-274 8,400.00 Dan Forsman T-50 68-68-70-76-282 844.0 844.0 Jeff Sluman T-10 68-70-70-66-274 8,400.00 Dan Forsman T-50 68-68-70-76-282 844.0 844.0 Jeff Sluman T-50 68-67-70-68-274 8,400.00 Dan Forsman T-50 68-68-70-76-282 844.0 840.00 Dan Forsman T-50 68-70-76-282 844.0 840.00 Dan Forsman T-50 68-70-76-282 844.0 840.00 Dan Forsman T-50 68-70-76-282 844.0 840.00 Dan Forsman T-50 68-68-70-76-282 844.0 840.00 Dan Forsman T-50 68-68-70-76-282 844.0 840.00 Dan Forsman T-50 68-70-76-282 844.0 840.00 Dan Forsman T-50 68-70-76-282 844.0 840.00 Dan Forsman T-50 68-70-76-282 844.0 840.00 Dan Forsman T-50 68-70-70-68-270 844.0 840.00 Dan Forsman T-50 68-70-70-68-27 | Tony Sills T-4 68-67-69-67-271 15,400.00 Forrest Fezler T-41 70-70-70-70-280 1,400.0 Jim Thorpe T-4 66-69-69-67-271 15,400.00 Bob Gilder T-41 68-73-68-71-280 1,400.0 Jack Renner T-6 66-68-71-67-272 11,725.00 Ken Brown T-43 72-67-71-71-281 1,092.0 Payne Stewart T-6 68-68-69-67-272 11,725.00 Tom Sieckmann T-43 69-68-71-281 1,092.0 Joey Sindelar P-6 71-65-67-69-272 11,725.00 Jay Delsing T-43 69-70-68-74-281 1,092.0 Joey Sindelar P-6 63-68-72-70-273 10,150.00 Dan Halldorson T-43 69-72-71-69-281 1,092.0 Jeff Sluman T-10 67-66-70-71-274 8,400.00 Billy Pierot T-43 64-69-74-74-281 1,092.0 Jeff Sluman T-10 69-65-68-72-274 8,400.00 David Ogrin T-43 72-69-72-68-281 1,092.0 Jay Delsing T-43 72-69-72-68-281 1,092.0 Jeff Sluman T-10 69-65-68-72-72-274 8,400.00 David Ogrin T-43 72-69-72-68-281 1,092.0 Jay Delsing T-43 72-69-72-68-281 1,092.0 Jeff Sluman T-10 69-65-68-72-72-274 8,400.00 David Ogrin T-43 72-69-72-68-281 1,092.0 Jay Delsing T-43 72-69-72-68-281 1,092.0 Jeff Sluman T-10 69-65-68-72-72-274 8,400.00 David Ogrin T-43 72-69-72-68-281 1,092.0 Jay Delsing T-43 72-69-72-68-281 1,092.0 Jeff Sluman T-10 69-65-68-72-72-274 8,400.00 David Ogrin T-43 72-69-72-68-281 1,092.0 Jeff Sluman T-10 69-65-68-72-72-274 8,400.00 David Ogrin T-43 72-69-72-68-281 1,092.0 Jeff Sluman T-10 69-65-68-72-72-274 8,400.00 Jeff Sluman T-43 72-69-72-68-281 1,092.0 Jeff Sluman T-43 72-69-73-72-281 1,092. | Tony Sills T-4 68-67-69-67-271 15,400.00 Forrest Fezler T-41 70-70-70-70-280 1,400.0 Jim Thorpe T-4 66-69-69-67-271 15,400.00 Bob Gilder T-41 68-73-68-71-280 1,400.0 Jack Renner T-6 66-68-71-67-272 11,725.00 Ken Brown T-43 72-67-71-71-281 1,092.0 Payne Stewart T-6 68-68-69-67-272 11,725.00 Tom Sieckmann T-43 69-68-73-71-281 1,092.0 Joey Sindelar 9 63-68-72-70-273 10,150.00 Dan Halldorson T-43 69-72-71-69-281 1,092.0 Corey Payin T-10 67-70-69-68-274 8,400.00 Billy Pierot T-43 64-69-74-74-281 1,092.0 Corey Payin T-10 67-70-69-68-274 8,400.00 Billy Pierot T-43 64-69-74-74-281 1,092.0 Corey Payin T-10 67-70-69-68-274 8,400.00 Billy Pierot T-43 64-69-74-74-281 1,092.0 Corey Payin T-10 67-70-69-68-274 8,400.00 Billy Pierot T-43 64-69-74-74-281 1,092.0 Corey Payin T-10 67-70-69-68-274 8,400.00 Billy Pierot T-43 64-69-74-74-281 1,092.0 Corey Payin T-10 67-70-69-68-274 8,400.00 Billy Pierot T-43 64-69-74-74-281 1,092.0 Corey Payin T-10 67-70-69-68-274 8,400.00 Billy Pierot T-43 64-69-74-74-281 1,092.0 Corey Payin T-10 67-70-69-68-274 8,400.00 Billy Pierot T-43 64-69-74-74-281 1,092.0 Corey Payin T-10 67-70-69-68-274 8,400.00 Billy Pierot T-43 64-69-74-74-281 1,092.0 Corey Payin T-10 67-70-69-68-274 8,400.00 Billy Pierot T-43 64-69-74-74-281 1,092.0 Corey Payin T-10 67-70-69-68-274 8,400.00 Billy Pierot T-43 64-69-74-74-281 1,092.0 Corey Payin T-10 67-70-69-68-274 8,400.00 Billy Pierot T-43 64-69-74-74-281 1,092.0 Corey Payin T-10 67-70-69-68-274 8,400.00 Billy Pierot T-43 64-69-74-74-281 1,092.0 Corey Payin T-43 64-69-74-74-281 1,092.0 C | Tony Sills T-4 68-67-69-67-271 15,400.00 Forrest Fezler T-41 70-70-70-70-280 1,400.0 Jim Thorpe T-4 66-69-69-67-271 15,400.00 Bob Gilder T-41 68-73-68-71-280 1,400.0 Jack Renner T-6 66-68-71-67-272 11,725.00 Ken Brown T-43 72-67-71-71-281 1,092.0 Payne Stewart T-6 68-68-69-67-272 11,725.00 Jay Delsing T-43 69-68-73-71-281 1,092.0 Joey Sindelar 9 63-68-72-70-273 10,150.00 Dan Halldorson T-43 69-72-71-69-281 1,092.0 Jay Delsing T-43 69-72-71-69- | Tony Sills T-4 68-67-69-67-271 15.400.00 Forrest Fezier T-41 70-70-70-70-280 1,400.0 Jim Thorpe T-4 66-69-69-67-271 15,400.00 Bob Gilder T-41 68-73-68-71-280 1,400.0 Jack Renner T-6 66-68-71-67-272 11,725.00 Ken Brown T-43 72-67-71-71-281 1,092.0 Payne Stewart T-6 68-68-69-67-272 11,725.00 Tom Sieckmann T-43 69-68-73-71-281 1,092.0 Bobby Clampett T-6 71-65-67-69-272 11,725.00 Jay Delsing T-43 69-70-68-74-281 1,092.0
 | Tony Sills T-4 68-67-69-67-271 15.400.00 Forrest Fezler T-41 70-70-70-70-280 1,400.0 Jim Thorpe T-4 66-69-69-67-271 15.400.00 Bob Gilder T-41 68-73-68-71-280 1,400.0 Jack Renner T-6 66-68-71-67-272 11.725.00 Ken Brown T-43 72-67-71-71-281 1,092.0 Payne Stewart T-6 68-68-69-67-272 11.725.00 Tom Sieckmann T-43 69-68-73-71-281 1,092.0 | | | | | | |

WALT DISNEY WORLD/OLDSMOBILE CLASSIC

Walt Disney World, Lake Buena Vista, FL Magnolia Course: Par 36-36-72 Yards: 7,150 Purse: \$400,000 October 10-13, 1985 Walt Tenney World

Palm Course: Par 36-36-72 Yards: 6,917

Lake Buena Vista Course: Par 36-36-72 Yards: 6,655

LEADERS: First round—Clarence Rose, with an eight-under par 64 at
Palm, led by one over Craig Stadler (Magnolia). Second round—Scott Hoch
fired a nine-under par 63 (LBV) to hold a two-shot lead at 12-under par 132 over Gary Koch. Third round—Hoch
added a five-under par 67 (Magnolia) to stand at 17-under par 199 and held a two-shot lead over Mike Donald.
CUT: 74 players at three-under par 213 or better.

PRO-AMATEUR: Total of \$30,000 was donated to Jim Nelford. No money was distributed.

WEATHER: Thursday had light rain in the morning. Friday's start was delayed from 7:30 a.m. to 8:40 a.m. due to fog. Saturday's start was delayed due to fog from 7:30 a.m. to 7:45 a.m. Sunday's play was delayed at 8:42 and resumed at 9:55 a.m. due to fog.

Winner: LANNY WADKINS 68-67-69-63-267 \$72,000.00

MI Desire					
Mike Donald T-2	66-69-66-67 - 268	\$35,200.00	John Mahaffey T-34	70-70-68-71279	1,935.00
Scott Hoch T-2	69-63-67-69 - 268	35,200.00	Ron Streck T-34	70-68-70-71 - 279	1,935.00
Payne Stewart T-4	69-69-65-66 - 269	17,600.00	Larry Mize T-34	72-64-70-73 – 279	1,935.00
Gary Koch T-4	66-68-72-63 - 269	17,600.00	Howard Twitty T-42	70-71-71-68 - 280	1,400.00
Gary McCord6	67-68-70-66 - 271	14,400.00	Mark Brooks T-42	73-71-68-68 280	1,400.00
Andy Bean	70-68-66-68 - 272	13,400.00	Buddy GardnerT-42	70-71-72-67 – 280	1,400.00
Don Pooley T-8	70-66-69-68 - 273	11,600.00	Tom JenkinsT-42	70-70-68-72 - 280	1,400.00
Craig Stadler T-8	65-70-69-69 - 273	11,600.00	Thomas Lehman T-42	71-71-70-68 - 280	1,400.00
Donnie Hammond T-8	70-68-68-67 - 273	11,600.00	Bob Gilder	72-71-70-68-281	1,098.67
Clarence Rose T-11	64-71-72-67 - 274	9,200.00	Larry Rinker T-47	71-70-68-72 - 281	1,098.67
Jeff Sluman T-11	70-67-69-68 - 274	9,200.00	Charles Bolling T-47	69-73-70-69 - 281	1,098.66
Mark McCumber T-11	69-70-68-67 – 274	9,200.00	Mike Smith T-50	73-67-70-72 - 282	957.34
Joey Sindelar T-14	71-68-68-68 - 275	7,200.00	Johnny Miller T-50	73-67-69-73 - 282	957.34
Ken Brown T-14	66-71-66-72 - 275	7,200.00	Paul Azinger T-50	68-70-75-69 282	957.33
Danny Edwards T-14	70-70-69-66 - 275	7,200.00	Fred Couples T-50	67-70-68-77 - 282	957.33
Jim Thorpe T-17	71-66-71-68 - 276	5,060.00	Vance Heafner T-50	71-71-70-70 - 282	957.33
Ronnie Black T-17	72-68-67-69 - 276	5,060.00	Jodie Mudd T-50	69-68-76-69 - 282	957.33
Nick Faldo T-17	70-70-67-69 - 276	5,060.00	Keith Fergus T-56	71-69-73-70 - 283	884.00
Wayne Grady T-17	70-69-67-70 – 276	5,060.00	Bill Buttner T-56	71-70-69-73 - 283	884.00
Lon Hinkle T-17	69-71-67-69 - 276	5,060.00	J. C. SneadT-56	68-70-71-74-283	884.00
Peter Jacobsen T-17	70-71-69-66 - 276	5,060.00	Andrew Magee T-56	73-73-66-71 – 283	884.00
Bill Kratzert T-17	74-67-66-69 – 276	5,060.00	Allen Miller T-56	70-69-72-72 - 283	884.00
Larry Nelson T-17	69-71-67-69 276	5,060.00	Chip Beck	71-71-69-72-283	884.00
Gibby Gilbert	69-69-70-69 - 277	3,520.00	Woody Blackburn T-56	66-72-68-77 - 283	884.00
Hal Sutton T-26	71-74-66-67 - 278	2,780.00	George Burns T-56	71-67-72-73 - 283	884.00
David Frost T-26	66-69-70-73 - 278	2,780.00	Dave Barr T-64	72-71-70-71 - 284	836.00
Chris Perry T-26	67-69-75-67 - 278	2,780.00	Brett Upper T-64	70-70-73-71 - 284	836.00
Tom Kite	70-67-67-74 - 278	2,780.00	Kenny Knox T-64	70-71-68-75 - 284	836.00
Roger Maltbie T-26	67-69-72-70 - 278	2,780.00	Wayne Levi T-64	73-70-69-72 - 284	836.00
Mark Pfeil T-26	67-69-71-71 - 278	2,780.00	Bobby Wadkins T-68	71-68-74-72 - 285	808.00
Pat McGowan T-26	68-69-68-73 278	2,780.00	Barry Jaeckel T-68	74-67-71-73 - 285	808.00
Loren Roberts T-26	70-69-72-67 - 278	2,780.00	David Thore T-68	75-66-70-74 - 285	808.00
Russ Cochran T-34	68-68-69-74 - 279	1,935.00	Ken Green T-71	71-71-71-73 286	788.00
Bill Glasson T-34	72-69-68-70 - 279	1,935.00	Bobby Nichols T-71	68-72-73-73-286	788.00
Mike Reid T-34	67-70-69-73 - 279	1,935.00	Mark Hayes73	69-71-72-75 - 287	776.00
Ralph Landrum T-34	71-68-73-67 - 279	1,935.00	Brad Fabel74	72-70-69-78 - 289	768.00
Pat Lindsey T-34	72-71-67-69 - 279	1,935.00			

PENSACOLA OPEN

Perdido Bay Inn & GC, Pensacola, FL Par: 35-36-71 Yards: 7,093 Purse: \$300,000 October 17-20, 1985



LEADERS: First round— John Cook shot an eight-under par 63 and led by one over Gil Morgan, Tim Simpson, Ed Fiori, Greg Powers and Ronnie Black. Second round—Morgan and Scott Hoch moved into a tie at

nine-under par 133. Tied at 134 were Cook, Simpson, Black and Bill Kratzert. *Third round*—Ken Brown had a front nine 29 and finished with a 64 to tie Cook and Danny Edwards at 11-under par 202. Morgan, Calvin Peete, Mark McCumber and Steve Bowman were at 203.

CUT: 76 players at one-under par 141.

PRO-AMATEUR: \$10,000. Individual—Scott Hoch, 63, \$1,000. Team—Lon Hinkle, 55, \$1,000. WEATHER: Breezy on Thursday and Friday. Calmer on Saturday but some breeze on Sunday.

Winner: DANNY EDWARDS 67-68-67-67-269 \$54,000.00

Gil Morgan	65-68-70-67-270	26,400.00	Pat LindseyT-37	71-69-70-68 - 278	1,380.00
John Mahaffey T-2	70-69-65-66-270	26,400.00	Richard Zokol T-41	70-69-69-71 - 279	1.080.00
Mark McCumber 4	69-66-68-68-271	14,400.00	Lanny Wadkins T-41	70-71-66-72-279	1.080.00
Calvin Peete T-5	68-68-67-69-272	10.950.00	Frank Conner T-41	72-68-68-71 - 279	1.080.00
Tim Simpson T-5	65-69-71-67-272	10,950.00	Jim DentT-41	69-72-68-70-279	1.080.00
Tony Sills	70-68-70-64 - 272	10.950.00	Richard FehrT-41	69-71-65-74 279	1,080.00
Dan Pohl T-8	70-68-68-67-273	8.400.00	Buddy Gardner T-41	70-69-70-70 - 279	1.080.00
Steven Bowman T-8	71-66-66-70-273	8,400.00	Willie Wood T-47	70-68-75-67 - 280	793.20
Kenny Knox T-8	73-68-66-66-273	8.400.00	Dennis Trixler T-47	68-70-70-72-280	793.20
Bill Kratzert T-8	66-68-71-68-273	8.400.00	Tom Sieckmann T-47	70-71-67-72 - 280	793.20
Mike Nicolette T-12	69-69-67-69 - 274	6,075.00	Mike Donald T-47	69-70-70-71 - 280	793.20
Ken Brown T-12	68-70-64-72-274	6.075.00	Jeff HartT-47	68-70-72-70 280	793.20
John Cook T-12	63-71-68-72-274	6.075.00	Bobby Wadkins T-52	67-71-74-69-281	699.60
Gary Koch	70-70-69-65 - 274	6,075.00	J. C. Snead T-52	69-69-68-75-281	699.60
Jeff SlumanT-16	67-70-67-71 - 275	4,208.58	Woody Blackburn . T-52	71-69-68-73-281	699.60
Mike Reid T-16	68-69-72-66 - 275	4,208.57	Bobby Cole T-52	71-67-73-70-281	699.60
Larry Rinker T-16	67-70-70-68-275	4.208.57	Bob Gilder T-52	67-72-73-69-281	699.60
Paul Azinger T-16	67-70-70-68 - 275	4,208.57	Ivan Smith T-57	70-69-70-73-282	666.00
Donnie Hammond T-16	70-68-68-69 - 275	4.208.57	Corey Pavin T-57	70-69-68-75-282	666.00
Scott Hoch	67-66-71-71 - 275	4,208.57	Ron Commans T-57	67-71-74-70-282	666.00
Barry Jaeckel T-16	71-66-71-67 275	4,208.57	Wayne Grady T-57	70-70-70-72-282	666.00
Mike Sullivan T-23	68-70-68-70 - 276	2,467.50	Mark Lye T-57	72-69-68-73 - 282	666.00
Leonard Thompson . T-23	71-70-71-64 - 276	2,467.50	Robert Wrenn T-62	68-72-70-73 - 283	639.00
Clarence Rose T-23	69-70-67-70-276	2,467.50	Rex Caldwell T-62	69-71-72-71 - 283	639.00
Andy Fean T-23	66-74-66-70 - 276	2,467.50	Joe Inman T-62	67-74-65-77 - 283	639.00
Jodie Wildd T-23	71-70-67-68 - 276	2,467.50	Robert Lohr T-62	69-71-70-73 - 283	639.00
Lennie Clements T-23	67-73-69-67 - 276	2,467.50	Brett Upper T-66	71-70-71-73-285	615.00
Ed Fior	65-70-71-70-276	2,467.50	Mick Soli	71-68-75-71 - 285	615.00
Larry Mize T-23	69-71-68-68-276	2,467.50	Loren Roberts T-66	71-68-76-70 - 285	615.00
Payne Stewart T-31	69-70-69-69-277	1,740.00	Vance Heafner T-66	71-69-71-74-285	615.00
Bob Tway T-31	71-70-69-67 - 277	1,740.00	David Thore T-70	66-71-70-79-286	597.00
George Archer T-31	69-70-68-70 - 277	1,740.00	Skeeter Heath T-70	68-71-69-78 - 286	597.00
Mike Barnblatt T-31	70-70-70-67 - 277	1,740.00	Billy Pierot	71-68-75-73-287	588.00
Charles Coody T-31	68-70-67-72-277	1,740.00	Jim Gallagher, Jr T-73	69-72-74-73 - 288	579.00
David Edwards T-31	70-70-70-67 - 277	1,740.00	Andrew Magee . T-73	69-68-74-77 - 288	579.00
Don Pooley T-37	66-69-72-71 - 278	1,380.00	Greg Powers	65-74-76-75290	570.00
Ronnie Black T-37	65-69-71-73-278	1,380.00	Steve Jones 76	70-71-75-76 - 292	564.00
Ken Green T-37	68-69-71-70 - 278	1,380.00			

EIKO/TUCSON MATCH PLAY CHAMPIONSHIP

andolph Park Municipal GC, Tucson, AZ r: 35-35-70 Yards: 6,860 Purse: \$700,000 October 24-27, 1985

RO-AMATEUR: \$15,000. Individual—Bill Kratzert, 64, \$1,500. Team—Peter Jacobsen, 51, \$1,500. EATHER: Thursday through Sunday sunny and warm with light afternoon breezes.

FIRST ROUND MATCHES

m Watson def. Lon Hinkle, 5 & 3 ike Reid def. Scott Simpson, 3 & 1 rett Upper def. George Burns, 1 up ayne Levi def. Gil Morgan, 3 & 2 avid Frost def. Craig Stadler, 1 up arry Rinker def. D. A. Weibring, 1 up by Haas def. Joey Sindelar, 1 up ac O'Grady def. Bob Eastwood, 1 up brey Pavin def. Dan Halldorson, 1 up brey Pavin def. Dan Halldorson, 1 up brey Pavin def. Tony Sills, 1 up an Pohl def. Woody Blackburn, 1 up brey Maltbie def. Mark Lye, 20th hole. It Weibe def. Bill Kratzert, 4 & 2 ave Barr def. Hubert Green, 19th hole an Forsman def. Bill Glasson, 2 up

Bob Tway def. Lanny Wadkins, 2 up Wayne Grady def. Fred Couples, 4 & 3 Ron Streck def. Payne Stewart, 1 up Andy North def. Keith Fergus, 1 up John Mahaffey def. Ed Fiori, 19th hole Danny Edwards def. Willie Wood, 19th hole Tom Kite def. Buddy Gardner, 5 & 4 Mark McCumber def. Ken Green, 2 & 1 Calvin Peete def. George Archer, 3 & 1 Phil Blackmar def. Tim Simpson, 22nd hole Larry Mize def. Johnny Miller, 2 & 1 Peter Jacobson def. Doug Tewell, 19th hole Jack Renner def. Mark O'Meara, 2 & 1 Scott Hoch def. Mike Smith, 2 & 1 Clarence Rose def. Fuzzy Zoeller, 2 up Larry Nelson def. Andy Bean, 2 & 1

of the above losers collect \$2,500.00 each.

SECOND ROUND MATCHES

m Watson def. Mike Reid, 4 & 2 ayne Levi def. Brett Upper, 2 up arry Rinker def. David Frost, 1 up ac O'Grady def. Jay Haas, 1 up odie Mudd def. Corey Pavin, 20th hole m Thorpe def. Dan Pohl, 1 up ark Weibe def. Roger Maltbie, 19th hole ob Tway def. Wayne Grady, 3 & 2

Each loser collects \$5,000.00

Ron Streck def. Andy North, 3 & 2 Danny Edwards def. John Mahaffey, 3 & 1 Tom Kite def. Mark McCumber, 1 up Phil Blackmar def. Calvin Peete, 20th hole Peter Jacobson def. Larry Mize, 4 & 2 Jack Renner def. Scott Hoch, 2 & 1 Clarence Rose def. Larry Nelson, 3 & 2 Dan Forsman def. Dave Barr, 2 & 1

THIRD ROUND MATCHES

m Watson def. Wayne Levi, 1 up ac O'Grady def. Larry Rinker, 3 & 2 m Thorpe def. Jodie Mudd, 2 & 1 bb Tway def. Ron Streck, 3 & 2

Each loser collects \$12,500.00

Mark Wiebe def. Dan Forsman, 1 up Danny Edwards def. Tom Kite, 19th hole Phil Blackmar def. Peter Jacobsen, 2 & 1 Jack Renner def. Clarence Rose, 2 & 1

Seiko/Tucson Match Play Championship (Cont'd.)

QUARTERFINAL RESULTS

fac O'Grady-def. Tom Watson, 1 up im Thorpe def. Mark Wiebe, 6 & 5 Bob Tway def. Danny Edwards, 6 & 5 Jack Renner def. Phil Blackmar, 4 & 3

Each loser receives \$25,000.00

SEMI-FINAL RESULTS

Jim Thorpe def. Mac O'Grady, 1 up Jack Renner def. Bob Tway, 22nd hole

FINAL RESULTS

Jim Thorpe def. Jack Renner, 4 & 3 1st Place: Jim Thorpe \$150,000 2nd Place: Jack Renner \$ 90,000

Bob Tway def. Mac O'Grady, 1 up 3rd Place: Bob Tway \$ 60,000 4th Place: Mac O'Grady \$ 40,000

VISSAN CUP WORLD CHAMPIONSHIP OF GOLF



Japan PGA 3

ay Course apalua, Maui, Hawaii ar: 36-36-72 Yards: 6,879

Purse: \$800,000 November 6-9, 1985

FIRST ROUND RESULTS

GA European Tour 19*

*Includes 10 bonus points for winning match.
am Torrance, Europe, tied with Isao Aoki, Japan, 74-74
in Woosnam, Europe, defeated Kikuo Arai, Japan, 67-69
andy Lyle, Europe, defeated Naomichi Ozaki, Japan, 68-70
ordon Brand Jr., Europe, defeated Shinsaku Maeda, Japan, 70-72
ateo Ozaki, Japan, defeated Howard Clark, Europe, 66-70
ernhard Langer, Europe, defeated Tommy Nakajima, Japan, 67-71

.S. PGA TOUR 18*

Australia/New Zealand 4

Japan PGA 5-Total: 8

*Includes 10 bonus points for winning match.

urtis Strange, U.S., defeated Greg Norman, Australia/New Zealand, 66-70 ark O'Meara, U.S., defeated Graham Marsh, Australia/New Zealand, 67-71 in Baker-Finch, Australia/New Zealand, defeated Lanny Wadkins, U.S., 69-70 aymond Floyd, U.S. defeated Brian Jones, Australia/New Zealand, 67-70 (ayne Grady, Australia/New Zealand, defeated Corey Pavin, U.S., 68-69 alvin Peete, U.S., defeated David Graham, Australia/New Zealand, 67-71

SECOND ROUND RESULTS

ustralia/New Zealand 17* - Total: 21

*Includes 10 bonus points for winning match

reg Norman, Australia/New Zealand, defeated Shinsaku Maeda, Japan, 66-73 ateo Ozaki, Japan, defeated Graham Marsh, Australia/New Zealand, 67-72 n Baker-Finch, Australia/New Zealand, defeated Naomichi Ozaki, Japan, 67-71 ao Aoki, Japan, defeated Brian Jones, Australia/New Zealand, 67-73 'ayne Grady, Australia/New Zealand, defeated Kikuo Arai, Japan, 70-74 avid Graham, Australia/New Zealand, halved with Tommy Nakajima, Japan, 70-70

GA European Tour 20*-Total: 39

U.S. PGA TOUR 2-Total: 20

*Includes 10 bonus points for winning match am Torrance, Europe, defeated Curtis Strange, U.S., 68-70 n Woosnam, Europe, defeated Mark O'Meara, U.S., 70-71 andy Lyle, Europe, defeated Corey Pavin, U.S., 67-69 aymond Floyd, U.S., defeated Gordon Brand Jr., Europe, 71-72 oward Clark, Europe, defeated Calvin Peete, U.S., 69-71 ernhard Langer, Europe, defeated Lanny Wadkins, U.S., 67-71

EY: + Player winning match receives 2 points.

- + In event of tie, each player receives 1 point.
- + Winning team receives 10 bonus points.

Nissan Cup World Championship of Golf (Cont'd)

Individual Scores:

Tateo Ozaki, Japan 66-67-133	Howard Clark, Europe 70-69 - 139
Bernhard Langer, Europe 67-67 – 134	Naomichi Ozaki, Japan70-71 – 141
Sandy Lyle, Europe 68-67 – 135	Isao Aoki, Japan
Greg Norman, Australia/NZ70-66-136	Tommy Nakajima, Japan71-70-141
lan Baker-Finch, Australia/NZ 69-67-136	David Graham, Australia/NZ71-70-141
Curtis Strange, U.S 66-70 – 136	Lanny Wadkins, U.S 70-71 - 141
lan Woosnam, Europe 67-70-137	Gordon Brand Jr., Europe70-72-142
Wayne Grady, Australia/NZ 68-70-138	Sam Torrance, Europe 74-68-142
Mark O'Meara, U.S 67-71 - 138	Graham Marsh, Australia/NZ 71-72-143
Corey Pavin, U.S 69-69-138	Brian Jones, Australia/NZ 70-73-143
Raymond Floyd, U.S 67-71 – 138	Kikuo Arai, Japan 69-74-143
Calvin Peete, U.S 67-71 – 138	Shinsaku Maeda, Japan 72-73-145
Raymond Floyd, U.S 67-71 – 138	Kikuo Arai, Japan69-74-143

THIRD ROUND RESULTS

U.S. PGA TOUR 18*-Total: 38

*Includes 10 bonus points for winning match Corey Pavin, U.S., defeated, Tateo Ozaki, Japan, 67-69 Lanny Wadkins, U.S., defeated Shinsaku Maeda, Japan, 68-71 Naomichi Ozaki, Japan, defeated Mark O'Meara, U.S., 68-70 Calvin Peete, U.S., defeated Tommy Nakajima, Japan, 68-70 Curtis Strange, U.S., defeated Kikuo Arai, Japan, 67-74 Isao Aoki, Japan, defeated Raymond Floyd, U.S., 67-71

PGA European Tour 11*-Total: 50

*Includes 5 bonus points for halving match

Australia/New Zealand 11* - Total: 32

Japan PGA 4-Total: 12

Sam Torrance, Europe, defeated Greg Norman, Australia/NZ, 66-67 Ian Woosnam, Europe, halved with Wayne Grady, Australia/NZ, 65-65 Sandy Lyle, Europe, halved with Ian Baker-Finch, Australia/NZ, 68-68 Brian Jones, Australia/NZ, defeated Gordon Brand Jr., Europe, 66-73

Graham Marsh, Australia/NZ, defeated Howard Clark, Europe, 69-70 Bernhard Langer, Europe, defeated David Graham, Australia/NZ, 65-67

Individual Scores After 54 Holes:

Bernhard Langer, Europe 67-67-65-199	Sam Torrance, Europe 74-68-66-208
Tateo Ozaki, Japan 66-67-69-202	David Graham, Australia/NZ71-70-67-208
Ian Woosnam, Europe 67-70-65 - 202	Lanny Wadkins, U.S 70-71-68-209
Curtis Strange, U.S 66-70-67 – 203	Naomichi Ozaki, Japan 70-71-68-209
Greg Norman, Australia/NZ70-66-67-203	Raymond Floyd, U.S 67-71-71 – 209
Wayne Grady, Australia/NZ 68-70-65-203	Brian Jones, Australia/NZ 70-73-66-209
Sandy Lyle, Europe 68-67-68 – 203	Howard Clark, Europe 70-69-70 – 209
Ian Baker-Finch, Australia/NZ 69-67-68-204	Tommy Nakajima, Japan 71-70-70-211
Corey Pavin, U.S 69-69-67-205	Graham Marsh, Australia/NZ .71-72-69-212
Calvin Peete, U.S 67-71-68-206	Gordon Brand Jr., Europe 70-72-73-215
Mark O'Meara, U.S 67-71-70 – 208	Shinsaku Maeda, Japan72-73-71-216
Isao Aoki, Japan74-67-67-208	Kikuo Arai, Japan69-74-74-217

Vissan Cup World Championship of Golf (Cont'd)

CHAMPIONSHIP

.S. PGA TOUR 10

(Winning team members—\$50,000 each) (Runner-up team members—\$30,000 each)

orey Pavin, U.S., defeated Sam Torrance, Europe, 71-74 urtis Strange, U.S., defeated Ian Woosnam, Europe, 67-69 andy Lyle, Europe, defeated Mark O'Meara, U.S., 64-69 aymond Floyd, U.S., defeated Gordon Brand Jr., Europe, 71-72 alvin Peete, U.S., defeated Howard Clark, Europe, 68-72 anny Wadkins, U.S., defeated Bernhard, Langer, Europe, 71-73

PGA European Tour 2

Australia/New Zealand PGA 3

CONSOLATION

apan PGA 9

(Third-place team members—\$20,000 each) (Fourth-place team members—\$15,000 each)

ikuo Arai, Japan, defeated Greg Norman, Australia/NZ, 71-73 (ayne Grady, Australia/NZ, defeated Shinsaku Maeda, Japan, 73-76 ommy Nakajima, Japan, defeated Ian Baker-Finch, Australia/NZ, 68-71 rian Jones, Australia/NZ, halved with Naomichi Ozaki, Japan, 72-72 ao Aoki, Japan, defeated Graham Marsh, Australia/NZ, 69-73 ateo Ozaki, Japan, defeated David Graham, Australia/NZ, 69-72

Final Individual Results:

ommy Nakajima, Japan71-70-70-68-279 aymond Floyd, U.S67-71-71-280
avid Graham, Aus/NZ 71-70-67-72 - 280
anny Wadkins, U.S 70-71-68-71 - 280
rian Jones, Aus/NZ 70-73-66-72 - 281
aomichi Ozaki, Japan 70-71-68-72 - 281
oward Clark, Europe 70-69-70-72-281
am Torrance, Europe 74-68-66-74 - 282
raham Marsh, Aus/NZ71-72-69-73 - 285
ordon Brand Jr., Europe .70-72-73-72-287
ikuo Arai, Japan 69-74-74-71 – 288
hinsaku Maeda, Japan 72-73-71-76 - 292
10 10 10 10 10

MONEY BREAKDOWN (Individual):

1.	Sandy Lyle	\$50,000
2.	Curtis Strange	\$30,000
T-3.	lan Woosnam	\$10,000
T-3.	Tateo Ozaki	\$10,000

Nissan Cup World Championship of Golf (Cont'd)

MATCH VICTORY POINTS:

PGA EUROPEAN TOUR vs:	Japan	United States	Australia New Zealand	United States	TOTAL
Gordon Brand Jr.	2				2
Howard Clark		2			2
Bernhard Langer	2	2	2		6
Sandy Lyle	2	2	1	2	7
Sam Torrance	1	2	2		5
lan Woosnam	2	2	1		5
AUSTRALIA/NEW ZEALAND PGA vs:	United States	Japan	Europe	Japan	TOTAL
lan Baker-Finch	2	2	1		5
Wayne Grady	2	2	1	2	7
David Graham		1			1
Brian Jones			2	1	3
Graham Marsh			2		2
Greg Norman		2			2
JAPAN PGA vs:	Europe	Australia New Zealand	United States	Australia New Zealand	TOTAL
Isao Aoki	1	2	2	2	7
Kikuo Arai				2	2
Shinsaku Maeda					0
Tommy Nakajima		1		2	3
Naomichi Ozaki			2	1	3
Tateo Ozaki	2	2		2	6
U.S. PGA TOUR vs:	Australia New Zealand	Europe	Japan	Europe	TOTAL
Raymond Floyd	2	2		2	6
Mark O'Meara	2				2
Corey Pavin			2	2	4
Calvin Peete	2		2	2	6
Curtis Strange	2		2	2	6
Lanny Wadkins			2	2	4

ISUZU KAPALUA INTERNATIONAL

Bay Course, Kapalua, Maui, Hawaii Par: 36-36-72 Yards: 6,879

Purse: \$500,000 November 13-16, 1985



LEADERS: First round - Sandy Lyle shot a 6-under par 66 and led by one over 8 players - David Ishii, Andy Bean, Bernhard Langer, Mark O'Meara, Dan Halldorson, John Mahaffey, Lanny Wadkins and Corey Pavin.

Second round - Pavin added a 66 for an 11-under par 133. Ishii was at 134 and Langer and Bean at 135. Third round - Nick Faldo shot a 5-under par 67 and tied with Pavin at 10-under par 206. Langer and O'Meara were

WEATHER: First two days, sunny and with slight breezes. Third day (Friday), mostly sunny but with winds of 30 mph and gusts to 40 mph. Final round on Saturday, mostly sunny and windy.

Winner: MARK O'MEARA 67-70-70-68 - 275 \$125,000.00 Won playoff with birdie on third extra hole

Corey Pavin2	67-66-73-69 - 275	72,000.00	Roger Maltbie T-22	71-74-70-70 - 285	4,450.00
Nick Faldo	69-70-67-71 - 277	46,000.00	D. A. Weibring T-22	73-69-73-70 - 285	4,450.00
Bernhard Langer 4	67-68-72-71 - 278	32,000.00	Ben Crenshaw T-26	73-70-77-66 - 286	3.700.00
David Ishii	67-67-75-70-279	19,000.00	George BurnsT-26	70-74-69-73 - 286	3.700.00
Joey Sindelar T-5	72-68-72-67-279	19.000.00	Larry Mize 28	70-75-72-70 - 287	3,400.00
Graham Marsh T-7	70-71-68-71 - 280	12,000.00	Wayne Levi T-29	71-73-75-70 - 289	3,000.00
Howard Clark T-7	71-67-72-70-280	12,000.00	Woody Blackburn T-29	72-74-71-72 - 289	3,000.00
Massy Kuramoto T-7	69-68-76-67-280	12,000.00	Warren Chancellor . T-29	74-72-73-70 289	3.000.00
John Mahaffey T-10	67-69-77-68-281	9.875.00	Bill Glasson T-32	72-74-74-71 - 291	2,400.00
Dan Halldorson T-10	67-71-72-71-281	9.875.00	Jim Thorpe T-32	70-74-76-71 - 291	2,400.00
Sam Torrance T-12	71-71-72-68 - 282	7,590.00	Tom Kite	74-73-72-72-291	2,400.00
Andy Bean T-12	67-68-75-72 - 282	7,590.00	Denis Watson35	71-74-74-75-294	2,000.00
Lee Trevino T-12	71-75-70-66 - 282	7,590.00	Neil Finch36	72-70-76-77 - 295	1,800.00
Peter Jacobsen T-12	71-72-70-69 - 282	7,590.00	Denis Rose	73-77-75-71 - 296	1,700.00
Lanny Wadkins T-12	67-72-75-68 - 282	7,590.00	Gordon Brand Jr T-38	74-78-75-72-299	1,550.00
lan Woosnam T-17	69-68-74-72 - 283	5,950.00	Mark Rolfing T-38	74-74-73-78-299	1,550.00
Wayne Grady T-17	68-74-71-70 - 283	5,950.00	David Ven Vertloh 40	78-74-74-77 303	1,400.00
Scott Simpson T-17	70-70-71-72 - 283	5,950.00	Brad Brewer41	73-80-78-76-307	1,350.00
Andy NorthT-17	70-74-72-67 - 283	5,950.00	Buddy Phillips 42	74-79-81-75-309	1.300.00
Gary Hallberg21	69-74-71-70 - 284	5,200.00	Randy Smith43	82-77-85-77 - 321	1,275.00
Sandy Lyle T-22	66-70-78-71 - 285	4,450.00	Jerry Pate Disq.	74-70-74	
Hale Irwin T.22	73.73.60.70 285	4 450 00			



1985 PGA TOUR FACTS AND FIGURES

1985 PGA TOUR TOURNAMENT SUMMARY

*Denotes First Time Winner

COURSE	WINNER	SCORE	UNDER	MARGIN	MONEY	RUNNERS-UP
Indian Wells CC Bermuda Dunes CC LaQuinta CC Tamarisk CC	LANNY WADKINS 333 27 (Won playoff with birdie on litth extra hole)	333 birdie on fifth e	27 xtra hole)	Playoff	\$ 90,000	Craig Stadler
Phoenix CC	CALVIN PEETE	270	14	2	\$ 81,000	T-Doug Tewell, Morris Hatalsky
Riviera CC	LANNY WADKINS (2)	264	20	7	\$ 72,000	Hal Sutton
Pebble Beach GL. Cypress Point GC Spyglass Hill GC	MARK O'MEARA	283	5	-	\$ 90,000	T.Curtis Strange Kikuo Arai Larry Rinker
Waialae CC	MARK O'MEARA (2)	267	21	-	\$ 90,000	Craig Stadler
Torrey Pines GC North & South courses	WOODY BLACKBURN* 269 19 (Won playoff with par on fourth extra hole)	269 par on fourth e	19 xtra hole).	Playoff	\$ 72,000	Ron Streck
Doral CC Blue course	MARK McCUMBER	284	2	-	\$72,000	Tom Kite
TPC at Eagle Trace	CURTIS STRANGE 275 13 (Won playoff with par on first extra hole)	275 th par on first e	13 xtra hole)	Playoff	\$ 90,000	Peter Jacobsen
Bay Hill Club & Lodge	FUZZY ZOELLER	275	6	2	\$ 90,000	Torn Watson
Lakewood CC	SEVE BALLESTEROS	(+ 54 holes due to weather)	11 weather).	2	\$ 72,000	T-Peter Jacobsen John Mahaffey
Las Vegas CC Desert Inn CC Tropicana CC	CURTIS STRANGE (2)	338	17	-	\$171,000	Mike Smith
Tournament Players Club	CALVIN PEETE (2)	274	14	9	\$162,000	D. A. Weibring
Forest Oaks CC	JOEY SINDELAR	285	3	-	\$ 72,000	T.Craig Stadler Isao Aoki
Augusta National Golf Club	BERNHARD LANGER*	282	9	2	\$126,000	T.Seve Ballesteros Raymond Floyd Curtis Strange
Harbour Town GL	BERNHARD LANGER (2) 273 11 (Won playoff with par on first extra hole)	273 th par on first e	11 xtra hole).	Playoff	\$ 72,000	Bobby Wadkins
TPC at Woodlands	RAYMOND FLOYD	277	=	-	\$ 90,000	T-David Frost Bob Lohr

1985 Tournament Summary (continued) Denotes First Time Winner

DURNAMENT	COURSE	WINNER	SCORE	PAR	MARGIN	MONEY	RUNNERS-UP
MONY-Tournament of Champions	La Costa CC	TOM KITE	275	13	7	\$ 72,000	Mark McCumber
Byron Nelson Classic	Las Colinas SC	BOB EASTWOOD (Won playoff with	TWOOD 272 12 (Won playoff with bogey on first extra hole)	12 ra hole).	Playoff	\$ 90,000	Payne Stewart
Colonial National Invitation	Colonial CC	COREY PAVIN	266	14	4	\$ 90,000	Bob Murphy
Memorial Tournament	Muirfield Village	HALE IRWIN	281	7	-	\$100,000	Lanny Wadkins
Kemper Open	Congressional CC	BILL GLASSON	278	10	,	\$ 90,000	T-Larry Mize Corey Pavin
Manufacturers Hanover Westchester Classic	Westchester CC	ROGER MALTBIE 275 9 (Won playoff with birdie on fourth extra hole)	275 rdie on fourth extr	g ra hole).	Playoff	\$ 90,000	T-George Burns- Raymond Floyd
United States Open	Oakland Hills CC	ANDY NORTH	279	-	-	\$103,000	T-Dave Barr Tze-Chung Chen Denis Watson
Georgia Pacific Atlanta Classic	Atlanta CC	WAYNE LEVI (Won playoff with birdie on second extra hole)	273 Jie on second extr	15 ra ħole).	Playoff	\$ 90,000	Steve Pate
St. Jude Memphis Classic	Colonial CC	HAL SUTTON (Won playoff with	(Won playoff with birdie on first extra hole)	9 ra hole).	Playoff	\$ 90,000	David Ogrin
Canadian Open	Glen Abbey GC	CURTIS STRANGE (3)	279	o	2	\$ 86,507	T-Jack Nicklaus Greg Norman
Anheuser-Busch Classic	Kingsmill GC	MARK WIEBE* (Won playoff with	**BE* 273 11 Won playoff with birdie on first extra hole)	11 ra hole).	Playoff	\$ 90,000	John Mahaffey
Lite Quad Cities Open	Oakwood CC	DAN FORSMAN*	267	13	-	\$ 54,000	Bob Tway
Canon-Sammy Davis Jr. Greater Hartford Open	TPC of Connecticut	PHIL BLACKMAR* (Won playoff with	XMAR* 271 13 Won playoff with birdie on first extra hole)	13 ra hole).	Playoff	\$108,000	T-Jodie Mudd Dan Pohl
Western Open	Butler National GC	SCOTT VERPLANK* 279 (Won playoff with par on second extra hole) (Verplank an Amaleur, so \$90,000 check went to Thorpe)	PLANK* 279 (Won playoff with par on second extra hole) an Amateur, so \$90,000 check went to Thorpe)	9 extra hole) nt to Thorpe).	Playoff		Jim Thorpe
PGA Championship	Cherry Hills CC	HUBERT GREEN	278	9	2	\$125,000	Lee Trevino
Buick Open	Warwick Hills CC	KEN GREEN*	268	20	4	\$ 81,000	Wayne Grady
NEC World Series of Golf	Firestone CC South Course	ROGER MALTBIE (2)	268	12	4	\$126,000	Denis Watson
B. C. Open	En-Joie GC	JOEY SINDELAR (2)	274	10	-	\$ 54,000	Mike Reid
Bank of Boston Classic	Pleasant Valley CC	GEORGE BURNS	267	11	9	\$ 72,000	T-Jodie Mudd John Mahaffey Greg Norman

23.

*Denotes First Time Winner 1985 Tournament Summary (continued)

2	TOURNAMENT	COURSE	WINNER	SCORE	UNDER	MARGIN	MONEY	RUNNERS-UP
	36. Greater Milwaukee Open	Tuckaway CC	JIM THORPE*	274	14	3	\$ 54,000	Jack Nicklaus
	37. Southwest Golf Classic	Fairway Oaks G&RC	HAL SUTTON (2) 273 15 (Won playoff with birdie on first extra hole).	273 virdie on first ex	15 tra hole).	Playoff	\$ 72,000	Mike Reid
76	38. Texas Open	Oak Hills CC	JOHN MAHAFFEY 268 12 (Won playoff with par on second extra hole)	268 r on second ex	12 tra hole).	Playoff	\$ 63,000	Jodie Mudd
	39. Southern Open	Green Island CC	TIM SIMPSON	264	16	2	\$ 63,000	Clarence Rose
	40. Walt Disney World/ Oldsmobile Golf Classic	Magnolia, Palm. Lake Buena Vista golf courses	LANNY WADKINS (3)	267	21	-	\$ 72,000	T-Mike Donald Scott Hoch
-	41. Pensacola Open	Perdido Bay GC	DANNY EDWARDS	269	15	-	\$ 54,000	T-Gil Morgan John Mahaffey
	42. Seiko-Tucson Match Play Championship	Randolph Park GC	JIM THORPE (2)	dn t			\$150,000	Jack Renner
150	43. Nissan Cup	Bay Course Kapalua, Maui, HI	Team: U.S. PGA TOUR Ind: SANDY LYLE	10-2	- 19	1 8	\$50,000	PGA European Tour Curtis Strange
-	44. Isuzu Kapalua International	Bay Course Kapalua, Maui, HI	MARK O'MEARA 275 13 (Won playoff with birdie on third extra hole)	275 rdie on third ex	13 tra hole).	Playoff	\$125,000	Corey Pavin
77.5	45. Skins Game	Bear Creek CC Murrietta, CA	FUZZY ZOELLER	1	1	ľ	\$255,000	Tom Watson

*Denotes First Time Winner 1985 TOURNAMENT PLAYERS SERIES SUMMARY

TOURNAMENT	COURSE	WINNER	SCORE	UNDER	MARGIN	MONEY	RUNNERS-UP
1. Magnolia Classic	Hattiesburg CC	JIM GALLAGHER, JR. 131 9 (Won playoff with birdie on first extra hole).	131 birdie on first ex	9 tra hole).	Playoff	\$ 27,000	Paul Azinger
2. Tallahassee Open	Killearn G&CC	JEFF SLUMAN	269	19	÷	\$ 36,000	T-Kenny Knox Gary Player
3 St. Joseph-Charley Pride Golf Classic	Rio Rancho CC	JIM GALLAGHER, JR.	500	7	-	\$ 36,000	Kenny Perry
4. Provident Classic	Valleybrook G&CC	BILLY PIEROT 200 10 (Won playoff with birdie on first extra hole)	200 birdie on first ex	10 tra hole).	Playoff	\$ 36,000	T-Joe Hager John McComish
5. Pay Less Open	Royal Colwood G&CC	JEFF SANDERS	198	12	9	\$ 36,000	T-Mark Blakely Andy Dillard
6. Seattle-Everett Open	Everett G&CC	BOBBY COLE	201	12	-	\$ 36,000	Dave Stockton

CURTIS STRANGE CAPTURES PALMER AWARD

Curtis Strange, with a record total of \$542,321 won during the 1985 season, was the winner of the Arnold Palmer Award. A winner three times during the season, Strange's earnings topped the five-year-old record of Tom Watson who won \$530,808 during the 1980 campaign.

Lanny Wadkins, who also won three times last year, entered the season's final event with a chance of catching and passing Strange, but he needed a victory at the Seiko-Tucson Match Play Championship to do so. He was an upset loser in the first round, though, and he ended the year in second place on the final Official Money List with \$446,893.

The Palmer Award, presented for the first time in 1981 to Tom Kite, will be awarded to Strange at the PGA TOUR's National Awards Dinner. The trophy, a bronze casting of "Arnie", was created by sculptor Jack Worthington of Venice, FL, who presented the original to Palmer in 1980. The other recipients of the award are Craig Stadler, Hal Sutton and Tom Watson.



		NAME RNDS			NAME RNDS	
	1	Curtis Strange	542.321	# 36	Mark Wiebe 87	181,894
	2	Lanny Wadkins 88	446.893	37	Bill Kratzert 99	180,331
	3	Calvin Peete	384.489	38	Fred Couples 97	171,272
	4	Jim Thorpe	379,091	39	Scott Simpson 95	171,245
	5	Ray Floyd	378.989	40	Mike Reid 93	169,871
	6	Corey Pavin	367,506	# 41	Wayne Grady	167,497
	7	Hal Sutton	365,340	42	Greg Norman 59	165,458
	8	Roger Maltbie	360,554	43	Jack Nicklaus 58	165,456
	9	John Mahaffey	341,595	44	Tim Simpson	164,702
	10	Mark O'Meara	340,840	# 45	Bob Tway 76	164,023
	11	Craig Stadler 86	297,926	46	Don Pooley 97	162,094
	12	Joey Sindelar	282,762	47	Mike Smith	158,918
	13	Bernhard Langer 59	271,044	48	Denis Watson	155,845
	14	Tom Kite 87	258,793	49	Willie Wood	153,706
	15	Fuzzy Zoeller	244,003	50	D. A. Weibring 76	153,079
	16	Hubert Green	233,527	51	Bob Eastwood 88	152,839
	17	Larry Mize	231,041	# 52	Ken Green100	151,355
	18	Tom Watson 68	226,778	53	Dan Forsman	150,334
	19	Payne Stewart	225,729	54	Larry Nelson	143,993
	20	Mac O'Grady 79	223,808	55	Ron Streck	142,848
	21	George Burns 101	223,352	56	Lee Trevino 42	140,883
	22	Wayne Levi	221,425	# 57	Woody Blackburn 91	139,257
	23	Peter Jacobsen	214,959	58	Doug Tewell 79	137,426
	24	Andy North 78	212,268	59	Bruce Lietzke 63	136,992
	25	Danny Edwards 99	206,891	60	Keith Fergus	136,352
	26	Jack Renner 81	202,761	61	Brett Upper	136,187
	27	Dan Pohl	198,829	62	Gil Morgan 84	133,941
#	28	Philip Blackmar	198,537	63	Clarence Rose113	133,610
#	29	Bill Glasson 92	195,449	64	Johnny Miller 70	126,616
	30	Larry Rinker104	195,390	65	Dave Barr 88	126,177
	31	Hale Irwin 68	195,007	66	Tony Sills	125,255
	32	Mark McCumber	192,752	67	Buddy Gardner	121,809
	33	Andy Bean	190,871	68	Gary Koch94	121,566
	34	Jodie Mudd	186,648	69	Jay Haas	121,488
	35	Scott Hoch	186,020	# 70	David Frost	118,537
		Non-PGA TOUR Member		#	1984 Qualifying Tournament Grad	luate

	NAME RNDS			NAME	ANDS	
71	Ed Fiori	116,002	140	Gary McCord	79	32,198
72	Mark Lye	112,735	141	Mark Brooks	88	32,094
73	Dan Halldorson 89	112,102	142	Vance Heafner	86	31,964
74	George Archer107	109,096	#143	Tom Sieckmann	82	30.052
75	Gary Hallberg 83	108,872	144	Jim Dent		30,012
76	Lon Hinkle 87	105,499	145	Mike McCullough		27,257
77	Donnie Hammond 99	102,719	#146	Kenny Knox		26,968
# 78						
	Jeff Sluman	100,523	147	Charles Coody		26,953
79	Bob Murphy	99,031	#148	Steven Bowman		26,549
80	Nick Price 67	96,069	149	Ben Crenshaw		25,814
# 81	Robert Lohr 98	93,651	150	Charles Bolling		25,446
82	Howard Twitty	92,958	#151	David Thore	74	25,020
83	Loren Roberts	92,761	152	Ralph Landrum	. 98	23,644
84	Isao Aoki	92,650	153	Lance Ten Broeck	. 95	23,591
85	Mike Donald	91,888	#154	Mike Bright	83	23,565
# 86	Steve Pate 81	89,358	#155	Jeff Sanders		22.955
87	Russ Cochran	87,331	156	Victor Regalado		21,699
88	Jim Colbert 80	86,214	157	David Edwards		21,506
89	Pat McGowan	86,032	#158	Thomas Lehman		20,232
90	Bobby Wadkins	84,542	159	Jim Gallagher, Jr.		19,061
91		82.235	160			18,770
92	Tim Norris			John Fought		
	Barry Jaeckel	81,765	#161	Mike Hulbert		18,368
# 93	Paul Azinger	81,179	162	Mark Calcavecchia		15,957
94	Bobby Clampett	81,121	#163	Skeeter Heath		15,720
95	David Ogrin 95	76,294	164	Allen Miller	69	15,631
96	Morris Hatalsky 76	76,059	#165	Terry Snodgrass	. 62	14,201
97	Chip Beck	76,038	166	Dave Eichelberger	. 78	14,060
98	Tze-Chung Chen	75,862	167	Bill Calfee	38	13.859
#99	Andrew Magee 97	75,593	#168	Bill Buttner		13,486
#100	Brad Fabel 89	74,425	#169	Steven Liebler		13,483
101	David Graham 75	72,802	*170	James Hallet		12,844
102	Richard Zokol	71,192	#171	Ernie Gonzalez		12,729
103	Frank Conner	68.804	#172	Dennis Trixler		12,207
104	J. C. Snead 96	65,697	#173			
105				Mick Soli		11,759
	Jim Simons	65,218	#174	Stuart Smith		11,687
106	John Cook	63,573	175	Gary Player		11,032
107	Joe Inman	62,562	176	Al Geiberger		11,001
108	Mark Hayes 95	61,988	#177	Jeff Hart		10,466
109	Ronnie Black	61,684	178	Greg Powers		10,092
#110	Chris Perry	60,801	#179	Ivan Smith	- 55	9,992
111	Kikuo Arai	60,523	*180	Steve Elkington	28	9,897
112	Jim Nelford 74	60,276	181	John Adams	67	9,613
113	Ken Brown 80	59,138	182	Lou Graham	. 65	9,396
114	Rex Caldwell 87	58,689	183	Tom Jenkins		9,347
115	Bill Sander 57	54,707	184	Bobby Nichols		8,824
116	Mark Pfeil	54.098	185	Phil Hancock		8,579
117	Nick Faldo	54,060	186	Dave Stockton		8.294
118						
	Pat Lindsey	51,253	187	Bobby Cole		7,871
119	Tom Purtzer	49,979	188	Jerry Pate		7,792
#120	Lennie Clements 81	49.383	189	Rod Curl		7,440
121	Gene Sauers 66	48,526	190	Mike Holland		7,289
122	Leonard Thompson 84	48,395	*191	Lindy Miller		7,150
123	Bob Gilder 96	47,152	192	Mike Morley	. 8	7,005
124	Brad Faxon 94	46,813	193	Curt Byrum	38	6,943
#125	Jay Delsing	46,480	#194	Mike Barnblatt	51	6,697
126	Tze-Ming Chen 8	46,010	#195	Bill Bergin		6,693
127	Mike Sullivan	45,032	*196	Fred Funk		6,345
128	Bill Rogers 50	44,179	197	Larry Ziegler		6.304
#129	Steve Jones 67		198			6,304
130		43,379		Tommy Nakajima		
	Peter Oosterhuis 96	41,805	#199	Jeff Coston		6,090
131	Mike Nicolette 92	41,750	*200	Lonnie Nielsen		5,957
132	Sandy Lyle	40,452	*201	Jeff Grygiel		5.877
133	Richard Fehr 52	40,101	*202	lan Baker-Finch		4,825
134	Chi Chi Rodriguez 58	38,956	*203	Clark Burroughs	8	4,800
#135	Robert Wrenn 84	36,396	*204	Rafael Alarcon	17	4,777
136	Tommy Valentine 83	36,228	205	Sammy Rachels		4,774
100						4,534
#137	David Lundstrom	34,368	#206	Hon Commans	59	
				Ron Commans		
#137	David Lundstrom 76 Gibby Gilbert 53 Greg Twiggs 82	34,368 34,082 33,559	*207 #208	Sam Torrance	4	4,445 4,433

	NAME RI	NDS			NAME R	NDS	
#209	Mike Gove	39	4,201	*244T	Jim Albus	. 6	1.030
*210	Philip Parkin	4	4,050		Roy Biancalana		1.030
*211	Jim Rutledge	18	3,913	*246	Mike Peck		1.025
#212	John DeForest	54	3,674	247T	Dick Lotz		1,015
*213	Joey Rassett	8	3,451		Shinsaku Maeda		1,015
214	Arnold Palmer	18	3,327		Gay Brewer		1,015
#215	Bill Britton	40	3,245	*250	Rives McBee	. 4	1,011
*216	Lee Rinker	8	3,197	*251	Ray Stewart	. 4	1.002
*217	Mark McNulty	12	3,000	252	Ed Sneed	. 24	995
218	Mike Hill	10	2,898	*253	Jeff Thomsen		990
*219T	Dick Mast	6	2,887	254	Orville Moody	. 9	980
*219T	Bill Israels	4	2,887	255	Larry Hinson		962
221	Dale Douglass	21	2.662	*256	Kosaku Shimada	. 4	945
*222	Ken Mattiace	12	2,606	*257	Tom Byrum	. 4	935
*223	Gregory Chapman	4	2.547	*258	John Yancey		890
224	Kermit Zarley	12	2,376	*259	Joe Ozaki	. 6	880
225	Lee Elder	11	2,365	*260	John Inman	. 18	844
*226	David Ishii	4	2,309	*261	Steve Veriato	. 6	829
*227	Rick Dalpos		2,304	*262	Brian Fogt	. 8	815
*228	Tony Deluca		2,090	*263	Rusty Clark	4	808
229	Miller Barber	15	1,876	*264	Danny Mijovic	. 10	800
230	Dave Hill	8	1,813	*265	Dave Peege	4	793
231	Billy Casper		1,730	266	Cesar Sanudo		792
232	Brad Bryant	37	1,683	267	Gene Littler		768
*233	Billy Pierot	10	1,680	268	Dewitt Weaver		725
	Kevin Morris	6	1,500	#269	Tom Woodard		724
	David Glenz		1,500	*270	Eugene Elliott		669
	Robert Hoyt		1,500	271	Gary Groh		657
#237	Dave Davis	37	1,463	*272	Gary Krueger		648
238	Forrest Fezler	6	1,400	*273	John Slaughter		636
*239	Brandel Chamblee		1,190	*274	Bruce Soulsby		630
*240	Mike Malaska		1,156				606
*241	Kelly Murray		1,107		Ed Terasa		606
*242	Jon Chaffee	8	1,065	277	Richie Karl	. 8	582
*243	Jim Booros	8	1.055				
	max mailmix					720	

*Non-PGA TOUR Member

LEADERS IN CAREER MONEY EARNINGS

1	Jack Nicklaus 4,686,280	51 Lee Elder
	Tom Watson	52 Chi Chi Rodriguez
	Lee Trevino	53 Frank Beard
	Ray Floyd	54 Roger Maltbie
	Hale Irwin 2,751,051	55 Mark Hayes
	Tom Kite	56 Scott Simpson
	Lanny Wadkins 2,324,333	57 Julius Boros
	Tom Weiskopf	58 Gibby Gilbert
	Johnny Miller	59 Bobby Nichols
	Hubert Green	60 Mark O'Meara
	Andy Bean	61 Keith Fergus
	Bruce Lietzke 1,972,386	62 Tom Purtzer
	Curtis Strange	63 Jim Simons
	Ben Crenshaw	64 Mike Reid
	Arnold Palmer 1,891,020	65 Bruce Devlin
	Craig Stadler	66 Tommy Aaron
	John Mahaffey	67 Bob Eastwood
	Gary Player	
	Gil Morgan	68 Fred Couples 872.124 69 Jerry McGee 871.545
	Billy Casper	70 Danny Edwards
	Fuzzy Zoeller	71 Gary Koch
	Calvin Peete	72 Scott Hoch
	George Archer	73 Ed Sneed
	Miller Barber	74 Rex Caldwell
	Gene Littler	75 Howard Twitty
	David Graham	76 Jim Thorpe
	J. C. Snead	77 Dan Sikes
	Larry Nelson	78 Don Pooley
	Jerry Pate 1,483,383	79 Dan Pohl
	Jim Colbert	80 Payne Stewart 805,420
	Bruce Crampton 1,374,294	81 Grier Jones
	Bob Murphy	82 Gay Brewer
	Lou Graham	83 Doug Tewell
	George Burns	84 Dave Eichelberger
	Wayne Levi	85 Jerry Heard
	Bill Rogers	86 Doug Sanders
	Hal Sutton	87 Mark McCumber
	Jack Renner	88 Mark Lye
	Al Geiberger	89 Denis Watson
	Jay Haas	90 D. A. Weibring
	Dave Stockton	91 Peter Oosterhuis
	Charles Coody	92 Kermit Zarley
	Don January	93 Ed Fiori
	Peter Jacobsen	94 Bobby Wadkins
	Dave Hill. 1,130,430	95 Joe Inman
	Lon Hinkle	96 Bert Yancey
	Andy North	97 Larry Ziegler
	Bob Gilder	98 Homero Blancas
	Bill Kratzert	99 Tim Simpson
50	Leonard Thompson	100 Bob Goalby

EPSON TO SPONSOR OFFICIAL STATISTICS PROGRAM



Introduced prior to the start of the 1980 season, the PGA TOUR's Official Statistics Program has brought a new dimension to the game. The nine major categories provide a valuable detailed look at the particular skills of TOUR players.

Beginning in 1986, the Epson Computer Company is providing overall sponsorship of the Official Statistics Program, including the awarding of cash prizes to the winners of each statistical category. Epson will award each statistical champion with \$25,000 at season's end.

Statistics are gathered at each PGA TOUR event by scorers who accompany each threesome. Official Statistician Byron Ferguson then enters the raw data into Epson's onsite computer, which feeds the information back to TOUR Headquarters in Ponte Vedra, FL. There the weekly money lists and statistical standings are tabulated.

Had it not been for the Official Statistics, only a handful of golf enthusiasts would have recognized Calvin Peete as the game's most accurate player, prior to his emergence as a four-time winner in 1982. Peete has dominated the greens in regulation and driving accuracy categories from the beginning.

Listed below are the top 50 players in each of the nine performance categories for the 1985 season (minimum of 50 rounds required for listing):

1985 PGA TOUR OFFICIAL STATISTICS

AVE	RAGE DRIVING	DISTANCE	23T	David Graham 267.2	50T	Bobby Clampett 263.1
	Name	Yards	25 26	Hal Sutton 266.6 Paul Azinger 266.4	50T	Nick Faldo 263.1
1	Andy Bean	278.2	27T	Buddy Gardner 266.2	DRIV	ING ACCURACY
2	Fred Couples	276.9	27T	Gil Morgan 266.3		Name Det
3	Greg Norman	276.6	29	Tom Sieckmann 266.1		Name Pct.
4	Joey Sindelar	274.8	30	Ronnie Black 265.8	1	Calvin Peete 806
5	Grea Twiggs	274.4	31	Keith Fergus 265.7	2	David Edwards793
6	Tom Watson .	274.3	32	Donnie Hammond 265.6	3	Jack Renner
7T	Jim Dent	273.0	33	Jay Delsing 265.4	4	Mike Reid
7T	Tom Purtzer .	273.0	34	Howard Twitty 265.3	5	Larry Nelson753
9	Dan Pohl	272.0	35	Jodie Mudd 265.2	6	David Frost743
10	Lon Hinkle	271.9	36T	Ray Floyd 265.1	7T	Tom Kite
11	Ivan Smith	271.8	36T	Ken Green 265.1	7T	Tim Norris
12	Clarence Ros	e 270.5	38	Dan Forsman 265.0	9	Hale Irwin
13	Mick Soli	270.4	39T	Tommy Valentine . 264.8	10	Allen Miller
14	Bernhard Lan	ger . 269.7	39T	Nick Price 264.8	11	John Maharrey 731
15	Craig Stadler	269.3	41	Jack Nicklaus 264.5	12	Scott Simpson
16	Mark O'Meara	268.8	42	Ernie Gonzalez 264.3	13T	Wayne Levi727
17	John Defores	t 268.6	43	Bill Kratzert 264.2	13T	Larry Mize727
18T	Fuzzy Zoeller	268.3	44	John Mahaffey 264.0	15	Bruce Lietzke
18T	Bruce Lietzke	268.3	45T	Jim Thorpe 263.9	16	Danny Edwards 724
20	George Burns	3 268.2	45T	Bob Gilder 263.9	17	Corey Pavin716
21	Philip Blackm	ar 267.9	45T	Bill Sander 263.9	18	D. A. Weibring 715
22	Tze-Chung C	hen . 267.5	48	Dave Barr 263.8	19T	Donnie Hammond711
23T	Payne Stewar	t 267.2	49	Andrew Magee 263.3	19T	Peter Jacobsen711

1985 PGA TOUR Official Statistics (cont'd.)

21	Chip Beck707	19T	Tze-Chung Che	n680	17T	Fuzzy Zoeller	29.17
22	Hal Sutton705	19T	Tim Norris		17T	Huber: Green	
23	Curtis Strange 702	21T	Mike Reid	679	17T	Johnny Miller	29.17
24T	Payne Stewart701	21T	Payne Stewart	679	20	Morris Hatalsky	29.18
24T	Richard Zokol701	21T	Buddy Gardner		21T	Lanny Wadkins	29.20
24T	Nick Price701	24	Keith Fergus		21T	Larry Rinker	29.20
27	Gil Morgan 698	25T	Paul Azinger		23	Tom Jenkins	. 29.21
28	Hubert Green 694	25T	Scott Hoch	675	24	Mark O'Meara	29.22
29	Don Pooley 693	25T	Mark Lye	675	25	Keith Fergus	29.24
30	Gary Koch 691	28	Curtis Strange		26T	Payne Stewart	29.27
31	Tony Sills 689	29T	Clarence Rose	673	26T	Loren Roberts	29.27
32	Joe Inman 688	29T	Scott Simpson	673	26T	Joe Inman	29.27
33	Johnny Miller 686	31T	Wayne Grady	671	26T	Steve Jones	29.27
34	Mike Barnblatt 685	31T	Larry Nelson .	671	30T	Wayne Brady .	29.31
35	Roger Maltbie 683	33T	Ray Floyd	670	30T	Nick Price	29.31
36T	John Cook 682	33T	Russ Cochran	670	32T	Chip Beck	29.32
37	Jeff Hart	33T	Tom Purtzer	670	32T	Bernhard Lange	er . 29.32
38T	Wayne Grady 678	33T	Hale Irwin	670	34T	Curtis Strange	29.33
38T	Jay Haas 678	33T	Tom Kite	670	34T	George Archer	29.33
40T	Keith Fergus 677	33T	J. C. Snead	670	34T	Chi Chi Rodrigu	iez 29.33
40T	David Graham 677	39	Gil Morgan	669	37	Larry Mize	29.34
42T	Jim Simons 675	40T	Peter Jacobsen	668	38	Gary Koch	29.39
42T	Lanny Wadkins675	40T	Brett Upper	668	39	Bill Sander	29.40
44	Steven Liebler 674	42T	D. A. Weibring	667	40	Pat McGowan	29.41
45T	Jim Colbert673	42T	Gary Koch	667	41	Jack Renner.	29.42
45T	Thomas Lehman673	42T	Bill Kratzert	667	42	Tom Kite	29.43
47T	Morris Hatalsky 671	42T	Richard Zokol.		43	Scott Simpson	29.44
47T	Brett Upper 671	46	Tom Watson	666	44	Mike Reid	
47T	Jack Nicklaus 671	47	Jim Simons	665	45T	Mark Wiebe	29.46
50T	Chi Chi Rodriguez669	48	Jim Thorpe	664	45T	Brad Faxon	
50T	Fuzzy Zoeller	49T	Jodie Mudd	663	47T	John Deforest	
		49T	Mark O'Meara	663	47T	Richard Fehr .	
					49	Jeff Hart	29.49
GRE	ENS IN REGULATION				50	Ed Fiori	29.51
	Name Pct.	PUT	TING LEADERS				
1	John Mahaffey 719		Name	Avg.	PAR	BREAKERS	
2	Jack Nicklaus 716						
3	Bruce Lietzke 714	1	Craig Stadler .	. 28.627		Name	Pct.

	Name Po	π.				
1	John Mahaffey 71	19	Name Avg.	PAR	BREAKERS	
2	Jack Nicklaus71	16				
3	Bruce Lietzke71	14 1	Craig Stadler 28.627		Name Po	ct.
4	Calvin Peete 71	12 2	Bobby Clampett . 28.634			
5	Andy Bean70	08 3	Ray Floyd 28.77	1	Craig Stadler 2	18
6	Dan Pohl	05 4	Mike Donald 28.84	2	Lanny Wadkins 2	12
7	Corey Pavin	00 5	Frank Conner 28.86	3T	Tom Watson 20	80
8	Wayne Levi69	98 6	Rex Caldwell 28.91	3T	Andy Bean20	80
9T	Dave Barr69	97 7	Brad Fabel 28.99	5	Ray Floyd	06
9T	Roger Maltbie 69	97 8T	George Burns 29.02	6	Hal Sutton	04
11	Danny Edwards 69	90 8T	Gibby Gilbert 29.02	7	Don Pooley2	03
12	Joey Sindelar 68	38 10	Bob Tway 29.03	8T	Tze-Chung Chen	02
13	Tim Simpson 68	36 11	Don Pooley 29.09	8T	Larry Nelson 20	02
14T	Lanny Wadkins 68	34 12	Dan Forsman 29.11	10	Fred Couples 2	00
14T	Hal Sutton68	34 13T	Jim Thorpe 29.12	11T	Wayne Levi1	99
14T	Larry Mize68	34 13T	Robert Lohr 29.12	11T	Payne Stewart 11	99
17	Don Pooley68	33 15	David Frost 29.15	13	Greg Norman 1	98
18	Donnie Hammond68	32 16	Ken Green 29.16	14T	Buddy Gardner1	97

1985 PGA TOUR Official Statistics (cont'd.)

14T	Bernhard Langer 197	11T	Greg Norman 9	11	Andy Bean 352
14T	Larry Mize197	11T	Greg Twiggs 9	12T	Brett Upper 350
17T	Dan Pohl	11T	Don Pooley 9	12T	Roger Maltbie 350
17T	Fuzzy Zoeller 196	11T	Craig Stadler 9	14	Larry Rinker 349
17T	Wayne Grady 196	18T	Andy Bean 8	15	Don Pooley 346
171		18T	Chip Beck 8	16	Paul Azinger 342
	Gil Morgan	18T	George Burns 8	17T	Howard Twitty 339
21	Joey Sindelar 195	18T	John Cook 8	17T	Fred Couples 339
22	Larry Rinker	18T	Jay Delsing 8	19	
23T	Corey Pavin	18T	Barry Jaeckel 8		Loren Roberts 336
23T	Bobby Clampett 193	18T	Steve Jones 8	20	Payne Stewart 334
23T	Scott Hoch 193	18T	Howard Twitty 8	21T	Ronnie Black 332
23T	John Mahaffey 193	26T	George Archer 7	21T	George Burns 332
27T	Clarence Rose 192	26T	Lanny Wadkins 7	23	Dan Pohl
27T	Lon Hinkle 192	26T	Bill Bergin 7	24	Mike Donald 330
27T	Gary Koch 192	26T	Rex Caldwell 7	25T	Lanny Wadkins 329
27T	Calvin Peete 192	26T	Bobby Clampett 7	25T	Craig Stadler 329
31	Mark O'Meara 191	26T	Gary Koch 7	27T	Pat McGowan 328
32	Tim Simpson 190	26T	Jack Nicklaus 7	27T	Jodie Mudd 328
33T	Curtis Strange189	26T	Tom Purtzer 7	29	Mark Lye 326
33T	Brett Upper	26T	Tom Sieckmann 7	30	Corey Pavin 325
33T	Johnny Miller 189	35T	Lon Hinkle 6	31	George Archer 320
33T	Jim Thorpe	35T	Wayne Levi 6	32T	Curtis Stange 318
37T	Philip Blackmar 188	35T	Roger Maltbie 6	32T	Gary Koch 318
37T	Keith Fergus 188	35T	Johnny Miller 6	34	Danny Edwards 317
37T	Roger Maltbie 188	35T	Gil Morgan 6	35T	Jim Thorpe 316
		35T	Mark O'Meara 6	35T	Frank Conner 316
40T	George Burns 187	35T	Peter Oosterhuis 6	37	Andrew Magee 315
40T	Tom Kite	35T	Chris Perry 6	38	Ray Floyd 314
42T	Paul Azinger 186	35T	Tommy Valentine 6	39	Ken Green 312
42T	Ronnie Black 186	35T	Mike Sullivan 6	40T	Keith Fergus 311
44T	Bob Tway	35T	Hal Sutton 6	40T	
44T	Jodie Mudd 185	35T	Richard Zokol 6		Mark Hayes 311
46	Brad Fabel	35T	Ronnie Black 6	42	Donnie Hammond . 310
47	Andrew Magee 183	35T	Woody Blackburn 6	43	Scott Simpson 307
48	Mark Hayes 182	35T	Tom Watson 6	44	Barry Jaeckel 305
49T	Mike Sullivan181	35T	Tze-Chung Chen 6	45	Tony Sills 303
49T	Pat McGowan 181	35T	D. A. Weibring 6	46	Wayne Levi 302
		35T	Mark Wiebe 6	47	Bill Kratzert 299
		35T	Dan Halldorson 6	48	Bob Gilder 298
EAGI	LE LEADERS			49T	Chris Perry 295
				49T	John Cook 295
	Name Total	BIRD	IE LEADERS		
1	Larry Rinker 14		Name Total	SCO	RING LEADERS
2	Corey Pavin 12		Name Total	3001	IIIIG LEADENS
	Philip Blackmar 11				
3T	Philip Blackmar 11	1	Joey Sindelar 411		Name Avg.
ЗТ	Jodie Mudd11	2	Wayne Grady 388		
3T 3T	Jodie Mudd11 Joey Sindelar11		Wayne Grady 388 Clarence Rose 387		Don Pooley 70.36
3T 3T 6T	Jodie Mudd	2	Wayne Grady 388 Clarence Rose 387 Larry Mize 365	2T	Don Pooley 70.36 Lanny Wadkins . 70.44
3T 3T 6T 6T	Jodie Mudd 11 Joey Sindelar 11 Paul Azinger 10 Fred Couples 10	2	Wayne Grady 388 Clarence Rose 387 Larry Mize 365 Tim Simpson 364		Don Pooley 70.36 Lanny Wadkins 70.44 John Mahaffey 70.44
3T 3T 6T 6T 6T	Jodie Mudd	2 3 4	Wayne Grady 388 Clarence Rose 387 Larry Mize 365 Tim Simpson 364 Hal Sutton 364	2T 2T 4	Don Pooley 70.36 Lanny Wadkins 70.44 John Mahaffey 70.44 Corey Pavin 70.49
3T 3T 6T 6T 6T 6T	Jodie Mudd 11 Joey Sindelar 11 Paul Azinger 10 Fred Couples 10 David Graham 10 Bill Kratzert 10	2 3 4 5T	Wayne Grady 388 Clarence Rose 387 Larry Mize 365 Tim Simpson 364 Hal Sutton 364 Scott Hoch 362	2T 2T	Don Pooley 70.36 Lanny Wadkins 70.44 John Mahaffey 70.44 Corey Pavin 70.49 Ray Floyd 70.53
3T 3T 6T 6T 6T 6T 6T	Jodie Mudd 11 Joey Sindelar 11 Paul Azinger 10 Fred Couples 10 David Graham 10 Bill Kratzert 10 Payne Stewart 10	2 3 4 5T 5T	Wayne Grady 388 Clarence Rose 387 Larry Mize 365 Tim Simpson 364 Hal Sutton 364	2T 2T 4	Don Pooley 70.36 Lanny Wadkins 70.44 John Mahaffey 70.44 Corey Pavin 70.49 Ray Floyd 70.53 Calvin Peete 70.56
3T 6T 6T 6T 6T 6T 6T	Jodie Mudd 11 Joey Sindelar 11 Paul Azinger 10 Fred Couples 10 David Graham 10 Bill Kratzert 10 Payne Stewart 10 Curtis Strange 9	2 3 4 5T 5T 7T	Wayne Grady 388 Clarence Rose 387 Larry Mize 365 Tim Simpson 364 Hal Sutton 364 Scott Hoch 362	2T 2T 4 5	Don Pooley 70.36 Lanny Wadkins 70.44 John Mahaffey 70.44 Corey Pavin 70.49 Ray Floyd 70.53 Calvin Peete 70.56 Larry Mize 70.59
3T 3T 6T 6T 6T 6T 6T	Jodie Mudd 11 Joey Sindelar 11 Paul Azinger 10 Fred Couples 10 David Graham 10 Bill Kratzert 10 Payne Stewart 10	2 3 4 5T 5T 7T 7T	Wayne Grady 388 Clarence Rose 387 Larry Mize 365 Tim Simpson 364 Hal Sutton 364 Scott Hoch 362 John Mahaffey 362	2T 2T 4 5	Don Pooley 70.36 Lanny Wadkins 70.44 John Mahaffey 70.44 Corey Pavin 70.49 Ray Floyd 70.53 Calvin Peete 70.56

1985 PGA TOUR Official Statistics (cont'd.)

9	Roger Maltbie 70.84	42	Larry Rinker	71.44	18	Hale Irwin540
10	Craig Stadler 70.93	43	Bernhard Langer		19T	Brad Faxon 538
11	Dan Pohl 70.94	44	Peter Jacobsen		19T	Brett Upper 538
12	Mark O'Meara 70.97	44T	Bob Tway		21	Jodie Mudd 537
13	Wayne Levi 71.00	44T	Ken Brown		22	Chip Beck535
14	Tom Kite 71.01	44T	Ed Fiori	71.55	23T	Greg Powers 533
15	Tom Watson 71.06	48T	J. C. Snead		23T	Keith Fergus 533
16	Scott Simpson 71.09	48T	Jodie Mudd		2T	Kenny Knox 533
17T	Hal Sutton 71.10	50	Hale Irwin		26T	Mike Sullivan528
17T	Tim Simpson 71.10				26T	Tony Sills
17T	Keith Fergus 71.10				26T	Tom Kite
20	Wayne Grady 71.12				26T	Jack Renner528
21	Mike Reid 71.13	SAND	SAVES		26T	David Ogrin
22	Curtis Strange 71.15				31	Tim Simpson525
23T	Fuzzy Zoeller 71.20		Name	Pct.	32	Jim Simons 523
23T	Gary Koch 71.20				33	Roger Maltbie 522
23T	Bill Kratzert 71.20	1	Tom Purtzer	. 608	34T	Dan Halldorson 520
26	Greg Norman 71.25	2	Larry Mize		34T	George Burns520
27	Bruce Lietzke 71.27	ЗТ	Bob Eastwood		36	Mike Donald 518
28T	Jim Thorpe 71.28	ЗТ	Bill Kratzert		37	Bernhard Langer517
28T	Andy Bean 71.28	5	Rex Caldwell		38	Gil Morgan 516
28T	Scott Hoch 71.28	6	Andy North		39	Pat McGowan 515
31	Buddy Gardner 71.29	7	Ray Floyd		40T	Peter Oosterhuis514
32	Brett Upper 71.30	8	Ken Green		40T	Bill Buttner 514
33	Tze-Chung Chen . 71.31	9	David Frost		42	Peter Jacobsen513
34	Danny Edwards 71.34	10	Ernie Gonzalez	570	43T	Barry Jaeckel511
35	Johnny Miller 71.36	11	Allen Miller		44T	J. C. Snead 508
36	George Burns 71.37	12	Ken Brown	557	44T	Ed Fiori 508
37T	Joey Sindelar 71.38	13	Lance Ten Broeck	552	44T	Scott Simpson 508
37T	Richard Fehr 71.38	14	Leonard Thompso	n .547	47	Brad Fabel507
39	Larry Nelson 71.42	15T	Payne Stewart		48T	Gary Pinns 505
40T	Donnie Hammond 71.43	15T	Greg Norman		48T	John Deforest 505
40T	Jack Renner 71.43	17	Steve Jones		50	Danny Edwards504

	AR BY YEA	AR STAT		L LEADE	RS
	Raymond Floyd	69.73 69.80 70.21 70.61 70.56 70.36	1980 1981 1982 1983 1984 1985	Tom Watson Isao Aoki Isao Aoki Peter Oosterhuis	.654 .601 .602 .623 s .647 .608
DRIVI	NG DISTANCE		PAR-	BREAKERS	
1980 1981 1982 1983 1984 1985	Bill Calfee John McComish Bill Glasson	274.3 280.1 275.3 277.4 276.5 278.2	1980 1981 1982 1983 1984 1985	Bruce Lietzke Tom Kite Tom Watson	.213 .225 .2154 .211 .220 .218
DRIVI	NG ACCURACY		EAGL	ES	
1982 1983	Calvin Peete Calvin Peete Calvin Peete Calvin Peete	.795 .819 .846 .813 .775 .806	1980 1981 1982 1983 1984 1985	Bruce Lietzke Tom Weiskopf J. C. Snead Andy Bean Chip Beck	ger 16 12 10 10 10 15 15
GREE	NS IN REGULATION				
1980 1981 1982 1983 1984 1985	Calvin Peete Calvin Peete Andy Bean John Mahaffey	.721 .731 .724 .714 .721 .719		Andy Bean Vance Heafner Andy Bean Hal Sutton Mark O'Meara	388 388 392 399 419 411
1980	Jerry Pate	28.81	OFFIC	CIAL MONEY	
1981 1982 1983 1984 1985	Alan Tapie Ben Crenshaw Morris Hatalsky Gary McCord Craig Stadler	28.70 28.65 27.96 28.57 28.627	1980 1981 1982 1983 1984 1985	Tom Watson Tom Kite Craig Stadler Hal Sutton Tom Watson Curtis Strange	\$530,808 \$375,699 \$446,462 \$426,668 \$476,260 \$542,321

1985 PGA TOUR STATISTICAL HIGHS/LOWS

Those with 50 rounds or more based on 178 ranked players.

STATISTICAL CATEGORY	HIGHEST	AVERAGE	LOWEST
Driving Distance	278.2	259.8	241.7
Driving Accuracy	.806	.650	.485
Greens in Regulation	.719	.649	.541
Putting	28.63	29.64	31.08
Par Breakers	.218	.172	.129
Eagle Leaders	14	4	1
Birdie Leaders	411	256	124
Sand Saves	.608	.476	.304
Scoring Leaders	70.36	71.91	74.81

CUMULATIVE STATISTICAL RANKINGS 1980-85

	SCORING LEAD	ERS		DRIVING DISTA	NCE		DRIVING ACCURA	CY
1	Tom Kite	70.62	1	Fred Couples	273.9	1	Calvin Peete	.808
	Tom Watson	70.64		Dan Pohl	273.3	2	Mike Reid	.753
	Calvin Peete	70.78	_	Tom Purtzer	272.5	3	Jack Renner	.746
4	Ray Floyd	70.90	-	Lon Hinkle	271.1	4	Tim Norrs	.733
	Curtis Strange	70.92		Tom Weiskopf	271.0	5	Larry Ne son	.730
	Bruce Lietzke	70.98	6	Bill Calfee	269.9	6	Bill Rogers	.729
7	Jack Nicklaus	70.99	7	Fuzzy Zoeller	269.6		Tom Kite	.715
	Johnny Miller	71.01	8	Andy Bean	269.1	8	John Manaffey	.714
	Hal Sutton	71.02		Payne Stewart	269.0	9		.711
0.55	Andy Bean	71.04	10	Jim Dent	268.9	10	Bob Murphy	.709
G	REENS IN REGUI	LATION		PUTTING LEAD	ERS		PAR BREAKERS	S
1	Calvin Peete	.718	- 1	Morris Hatalsky	28.84	1	Tom Watson	.210
2	Jack Nicklaus	.711		Tom Watson	29.01	2	Andy Bean	.205
T3	Andy Bean	.700	3	George Burns	29.03	T3	Hal Sutton	.198
	Bruce Lietzke	.700	T4	Ben Crenshaw	29.07	T3	Craig Stadler	.198
5	John Mahaffey	.699	T4	Ray Floyd	29.07	T3	Ray Floyd	.198
6	Hal Sutton	.694	6		29.08	6	Tom Kite	.197
7	Peter Jacobsen	.693	7		29.15	7	Fred Couples	.195
8	Johnny Miller	.690	8	Frank Conner	29.21	T8	Payne Stewart	.192
9	Dan Pohl	.689	9	Tom Kite	29.22	T8	Fuzzy Zoeller	.192
10	Curtis Strange	.684	T10	2 tied with	29.27	T10	2 tied with	.191
	EAGLE LEADE	RS		BIRDIE LEADE	ERS		SAND-SAVES	
1	Chip Beck	47	1	Curtis Strange	2,079	1	Bob Eastwood	.561
2	Buddy Gardner	46	2	Mark Lye	2,055	2	George Archer	.549
3	Fred Couples	45	3	George Burns	2,034	T3	Larry Mize	.548
	Howard Twitty	43	4	Andy Bean	2,023	T3	Ray Floyd	.548
T4	Craig Stadler	43	5	Bobby Wadkins	2,020	5	Tom Kite	.543
T4	Bruce Lietzke	43	6	Tom Kite	1,993	6	Peter Ocsterhuis	.539
T4	Mark Lye	43	7	George Archer	1,972	7	Ben Crenshaw	.536
T8	Lon Hinkle	42	8	Jay Haas	1,952		Morris Hatalsky	.531
T8	Andy Bean	42	9	Craig Stadler	1,927		Mike Nicolette	.524
10	Tom Purtzer	41	10	Dan Pohl	1,907	10	Lee Elder	.518

TOUGHEST HOLES ON THE 1985 PGA TOUR

	Golf Course	Hole #	Par	Avg. Score	Avg. Over Under-Par	Eagles	Birdies	Pars	Bogeys	Double	Triple Bogey +	Tournament Name
	Cynness Point	16	m	3.758	.758		80	19	88	24	80	Bing Crosby National Pro-Am
	Blue Monster Course	18	4	4.751	.751		20	162	181	29	12	Doral-Eastern Open
	Cypress Point	80	4	4.739	.739		12	99	49	27	6	Bing Crosby National Pro-Am
	Cypress Point	14	4	4.552	.552		11	83	44	23	4	Bing Crosby National Pro-Am
	Forest Oaks CC	n	4	4.522	.522		24	212	149	33	7	Greater Greensboro Open
	Forest Oaks CC	16	4	4.513	.513		27	206	163	22	10	Greater Greensboro Open
	Dak Hills CC	70	4	4.483	.483		27	230	169	25	6	Texas Open
	Westchester CC	12	4	4.476	476		25	220	182	27	2	Manufacturers Hanover Westchester
	Snydlass Hill	00	4	4.476	.476		6	82	62	13		Bing Crosby National Pro-Am
	Desert Inn CC	7	60	3.472	.472		7	17	47	Ξ	2	Panasonic Las Vegas Invitational
	Spyralss Hill	16	4	4.458	.458		6	82	61	6	2	Bing Crosby National Pro-Am
	Bay Hill	18	4	4,449	449		32	190	93	41	2	Hertz Bay Hill Classic
	Cynress Point	200	4	4.448	448		=======================================	96	38	15	2	Bing Crosby National Pro-Am
	Blue Monster Course	m	4	4.432	.432		24	246	134	33	5	Doral-Eastern Open
	<i>r</i> .	ı.	c	3 428	428		2	96	54	1		Bing Crosby National Pro-Am
	Pahhla Reach	14	· · ·	5 425	425		24	116	65	16	7	Bing Crosby National Pro-Am
	Butler National GC	14	4	4.425	.425		44	250	107	38	17	Western Open
	Westchester CC	4	4	4.419	.419		30	254	135	28	6	Manufacturers Hanover Westchester
	Butler National GC	18	4	4.404	404		32	251	137	31	2	Western Open
i e Tra	Westchester CC	0	4	4.386	386		31	260	128	33	4	Manufacturers Hanover Westchester
	Butler National GC	17	4	4.382	.382		28	246	162	20		Western Open
	Butler National GC	6	4	4.379	.379		34	253	139	23	7	Western Open
23	Palm Course	9	4	4.354	.354		=	79	56	Ξ	3	Walt Disney World/Oldsmobile Golf Classic
12,523	Blue Monster Course	13	3	3.348	.348		17	259	191	2		Doral-Eastern Open
	Tropicana CC	m	4	4.347	.347		14	74	20	2	-	Panasonic Las Vegas Invitational
	Pehble Beach	00	4	4.346	.346		14	132	75	4	e	Bing Crosby National Pro-Am
	Cypress Point	12	4	4.345	.345		13	94	49	9	3	Bing Crosby National Pro-Am
	Oakwood CC	4	4	4.344	.344		21	212	120	12	-	Lite Quad Cities Open
	Spyciass Hill	9	4	4.343	.343		10	26	23	4	2	Bing Crosby National Pro-Am
	Tuckaway CC	တ	4	4.333	.333		17	258	140	6		Greater Milwaukee Open
	Las Colinas CC	18	4	4.330	.330	-	30	263	159	12	-	Byron Nelson Golf Classic
	Westrhester CC	11	4	4.327	.327		32	260	150	Ξ	က	Manufacturers Hanover Westchester
	Glen Abbey GC	14	4	4.326	326		38	256	116	24	5	Canadian Open
	Westchester CC	5	4	4.325	325		30	273	134	14	2	Manufacturers Hanover Westchester
	Tuckamay C	10	A	4 325	325		27	243	147	2	2	Greater Milwaukee Open
36	Glen Abbey GC	2 00	4	4.321	.321		40	252	117	26	4	Canadian Open

Tourshart Holes On The 1985 PGA TOUR (cont'd.)

	Snoi	gnest	Holes		on Ine	e L	1985		T S	2	2	LOUR (conta.)
Rank	Golf Course	Hole #	Par	Avg. Score	Avg. Over Under-Par	Eagles	Birdies	Pars	Bogeys	Double	Triple Bogey +	Tournament Name
36	Cypress Point	17	4	4.321	321		21	91	36	13	4	Bing Crosby National Pro-Am
8 8	Anonista National	5	٠.	3319	319		27	163	99	12	9	Masters
3 8	Tronicana CC	0	· c	3319	319		F	85	33	6		Panasonic Las Vegas Invitational
8 8	Pehhle Reach	10	0 4	4316	316		15	133	70	8	-	Bing Crosby National Pro-Am
41	Fairway Daks G&BC	1,	4	4315	315		29	290	105	24	9	Southwest Golf Classic
42	Glen Abbey GC	. 5	· m	3314	314		28	265	130	12	4	Canadian Open
43	Spyrolass Hill	5	4	4 313	313		14	96	48	9	2	Bing Crosby National Pro-Am
77	Pahhla Reach	2 2	· LC	5.31	311	-	30	129	43	18	7	Bing Crosby National Pro-Am
77	Congressional CC	200	4	4.311	311		41	275	124	27	2	Kemper Open
A6	Congressional	e e	4	4.307	307		36	269	149	14	+	Kemper Open
47	Colonial CC	o rc	4	4.305	305		25	214	06	17	2	Colonial National Invitation
48	Rav Hill	00	· co	3 302	302		26	212	112	10	-	Hertz Bay Hill Classic
707	TDC at Camerace	14	V 4	4 300	300		41	255	110	23	2	Tournament Players Championship
2 05	La Orinta CC.	. ~	4	4 299	299	,	7	80	33	4	2	Bob Hope Chrysler Classic
25	Glan Abhav GC	-	4	4 298	298		27	268	130	14		Canadian Open
5 10	Fn-Inje GC		4	4.298	298		37	258	110	21	4	B.C. Open
5 15	Dak Hills CC	. 6.	C.	3 298	298		36	286	110	22	9	Texas Open
54	Bav Hill	0	4	4 296	296		23	221	104	13		Hertz Bay Hill Classic
2 2	Muirfield Village GC	1,	4	4 295	295		27	209	87	16	3	Memorial Tournament
348	TPC at Facile Trace	7	· 67	3 294	294		47	254	83	28	7	Honda Classic
25.0	Green Island CC	. LC	4	4.291	291		27	259	105	14	4	Southern Open
3,00	Oak Hills CC	7	4	4 291	291		37	268	139	16		Texas Open
26	Cynress Point	7	3	3 291	291		22	84	45	12	-	Bing Crosby National Pr-Am
90	Forest Daks CC	10	4	4.288	288		29	261	129	12		Greater Greensboro Open
9	Fn-Joie GC	15	4	4.288	.288		26	268	122	14		B.C. Open
69	Congressional CC	14	4	4.286	286		33	284	138	13	-	Kemper Open
2 2	Kingmill GC	α	4	4 284	284		35	286	114	15	7	Anheuser-Busch Golf Classic
64	Forest Oaks CC	9 4	· (C)	3.281	281		31	267	116	15	2	Greater Greensboro Open
97	Kingsmill GC	4	4	4.280	280		49	254	133	19	2	Anheuser-Busch Golf Classic
99	Bav Hill	4	4	4.277	.277		26	219	106	10		Hertz Bay Hill Classic
99	TPC at Faole Trace	18	4	4.277	.277		27	263	132	7		Honda Classic
68	Butler National GC	10	4	4.276	.276		54	272	83	34	7	Western Open
69	Forest Oaks CC	12	3	3.274	.274		24	276	121	6	-	Greater Greensboro Open
69	Tuckaway OC	17	es	3.274	.274		34	254	122	14		Greater Milwaukee Open
71	Torrey Pines-South	7	4	4.273	.273		27	178	93	m	က	Isuzu-Andy Williams San Diego

Toughest Holes On The 1985 PGA TOUR (cont'd.)

Cypress Point Spyglass Hill Spyglass Mill Spyglass Mill Spyglass Hill Forest Oaks CC Augusta National Lakewood CC TPC at the Wood TPC at Sawgrass La Costa CC Glen Abbey GC Riviera CC Glen Abbey GC Glen Abbey GC Glen Abbey GC Palm Course TPC at Sawgrass Augusta National Indian Wells CC Perclido Bay CC Muirfield Village (Pebble Beach Pleasant Valley CT PC at The Wood TprC at The Wood Torrey Pines-North Harbour Towns Pines-North Pine	Cypress Point		# 9101	Par	Score	Under-Par	Eagles	Birdies	Pars	Bogeys	Bogeys	Bogey +	Tournament Name
Spygla Spygla Spygla Spygla Spygla Spygla Augus Augus Augus Augus Augus Augus Augus Augus Augus Augus Augus Augus TPC a	- 1000	Ħ		4	4.273	.273		12	108	35	00	2	Bing Crosby National Pro-Am
Spygla Spygla Forest Augus TPC at TPC at Riviera Glen A Glen A Glen A Augus Indian Perdid Muirfie Pebble Pe	ass Hill	4		5	5.271	.271	-	0	68	49	7	ı -	Croshy National
Spygla Forest August Lakew TPC at TPC at TPC at TPC at TPC at Coal Clen A Glen A Glen A Augus Indian Perdid Muirfie Pebble Pebble Pebble TPC at TPC a	ass Mill	6		4	4.271	.271		0	105	25	2		
Augus Lakew TPC at TPC at TPC at Riviera Glen A Riviera Glen A Palm (PPC at Augus Indian Perdid Muirfie Pebble Pe	Spyglass Hill	13		4	4.271	.271		o	106	48	(m		Crosby
Augus TPC at TPC at TPC at TPC at TPC at TPC at Riviera Glen A Palm (TPC at TP	Forest Oaks CC	17		3	3.269	.269		56	264	140	-		
Lakew TPC at TPC at TPC at TPC at TPC at Riviera Glen A Desert Glen A Paim (Augus Augus Augus Perdid Muirfie Pebble Pebble Pebble TPC at TPC	Augusta National	10		4	4.267	.267		26	155	85	7		Masters
TPC at TPC at TPC at TPC at TPC at Glen A Glen A Paim (Figure 2) TPC at August Indian Perdid Muirtie Pebble Pleasa TPC at Torrey Harry	-akewood CC	18		4	4.267	.267		24	226	105	00		USF&G Classic
TPC at Riviera Riviera Riviera Riviera Riviera Riviera Besert Glen A Glen A Palm (1) TPC at Augus Indian Perdid Muirtie Pebble Pleasa TPC at Tprc at T	PC at the Woodlands	17		4	4.264	.264		65	259	79	40	7	Houston Open
La Cos Glen A Riviera Glen A Glen A Palm (Augus Indian Perdid Perdid Perdid Perdid Perdid Perdid Perdid Perdid Perdid	nt Sawgrass	18		4	4.263	.263		35	289	78	56	6	Tournament Plavers Championship
Glen A Riviera Glen A Desert Glen A Palm (Augus) Indian Perdid Perdid Perblic Perblic Perblic Perblic Perblic Perblic Perblic	sta CC	2		4	4.260	.260		Ξ	27	34	2		MONY Tournament of Champions
Riviera Glen A Glen A Glen A Glen A Rugusi Indian Perdid Muirtie Pebble Pleasa TPC al	Glen Abbey GC	10		4	4.260	.260	-	38	259	129	=	-	Canadian Open
Glen A Desert Glen A Glen A Palm (TPC al August Indian Perdid Muirtie Pebble Pleasa TPC as August Harbon	300	19		4	4.259	.259		35	260	115	5		Los Angeles Open
Desert Glen A Palm (TPC at August Indian Perdid Muirfie Pebble Pleasa TPC at Torrey	Glen Abbey GC	17		4	4.257	.257		36	271	117	13	2	Canadian Open
Glen A Palm C TPC at August Indian Perdid Muinte Pebble Pleasa TPC at Torrey	Desert Inn OC	00		4	4.257	.257		10	94	33	7		Panasonic Las Vecas Invitational
Palm (TPC at August August Indian Perdid Muirtie Pebblic Pleasa TPC at Torrey Harbon	Glen Abbey GC	7		9	3.255	.255		36	276	110	14	co	Canadian Open
TPC at August Indian Perdid Muirie Pebble Pleasa TPC at Torrey	Palm Course	10		4	4.254	.254		-	78	38	33		Walt Disney World/Oldemobile Golf Classic
August Indian Perdid Muirtie Pebble Pleasa TPC at Torrey	PC at Sawgrass	S		4	4.253	253		34	276	108	12	4	Tournament Players Championship
Indian Perdid Muirfie Pebble Pleasa TPC at Torrey	Augusta National	n	200 X 150 300 300 300 300 300 300 300 300 300 3	4	4.253	.253	-	27	156	80	ō		Masters
Perdid Muirfie Pebble Pleasa TPC at Torrey	ndian Wells CC	10		4	4.252	.252		24	115	23	00	2	Bob Hope Chrysler Classic
Muirfie Pebble Pleasa TPC at Torrey	Perdido Bay CC	14	-11	4	4.252	.252		32	296	118	12	2	Pensacola Open
Pebble Pleasa TPC at Torrey Harbo	Muirfield Village GC	9		4	4.251	.251		32	205	83	Ξ	,	Memorial Tournament
Pleasa TPC at Torrey Harbo	Pebble Beach	12		3	3.250	.250		11	154	29	m		Bing Crosby National Pro-Am
TPC at Torrey Harbo	Pleasant Valley CC	10		4	4.250	.250		30	293	130	9	-	Bank of Boston Classic
Torrey	PC at The Woodlands	100		4	4.249	.249		37	286	106	20	-	Houston Open
Harhor	orrey Pines-North	7		**	4.247	.247		12	26	40	2		Isuzu-Andv Williams San Diego
5000	Harbour Town	10	-4	4	4.246	.246		42	229	94	12	10	Sea Pines Heritane Classic
Forest	orest Oaks CC	4		4	4.246	.246		34	272	110	12		Greater Greenshorn Onen
Muirfie	Muirfield Village GC	•	-4	ngt.	4.246	.246	****	32	205	35	10	0	Memorial Tournament
Congre	Congressional CC	13	4	**	4.245	.245	+-	41	281	135	10		Kemner Onen
Tamari	amarisk CC	15	4	¥	4.244	.244		12	80	25	0		Roh Hone Classic
Riviera CC	201	4	200	3	3.242	.242		26	279	Ξ	0		Los Anneles Onen
Butler	3utter National GC	5	A.7.0	co	3.241	.241		37	300	86	15	9	Western Onen
Firesto	irestone CC	4	4	w.t	4.238	.238		12	107	41	2	2	NEC World Series of Golf
Pebble	ebble Beach	10	4	*	4.237	.237		22	133	70	n		Bing Crosby National Pro-Am
Muirfie	Nuirfield Village GC	2	7	+	4.234	.234		59	215	88	6	-	Memorial Tournament

1985 PGA TOUR FACTS AND FIGURES

LOW 9:

29 (7 under), Jim Thorpe, Milwaukee. 29 (6 under), John Mahaffey, Bob Hope, Larry Mize, Los Angeles. Tom Watson, Colonial, Roger Maltbie, Westchester. Brad Fabel, Quad Cities. Mike Gove, Texas. Ken Brown, Pensacola.

62 (10 under), Jim Thorpe, Milwaukee. LOW 18:

62 (9 under), Larry Mize, Los Angeles, Jay Delsing, B.C. Open. 62 (8 under), Bill Glasson, Las Vegas, Ron Streck, Quad Cities.

128 (12 under), *Tim Simpson*, Southern. 129 (11 under), *Jodie Mudd*, Texas. LOW 36:

LOW 54:

197 (13 under), Jodie Mudd, Texas. Tim Simpson, Southern. 198 (18 under), Craig Stadler, Bob Hope. Mark O'Meara, Hawaii. Woody Blackburn, San Diego.

LOW 72:

264 (20 under), *Lanny Wadkins*, Los Angeles. 264 (16 under), *Tim Simpson*, Southern. 267 (21 under), *Mark O'Meara*, Hawaii. *Lanny Wadkins*, Disney World.

BIGGEST WINNING MARGIN: 7 strokes, Lanny Wadkins, Los Angeles. HIGHEST WINNING SCORE: 285 (3 under), Joey Sindelar, Greensboro. 279 (1 under), Andy North, U.S. Open.

LOW START BY WINNER: 63 (8 under), Lanny Wadkins, Los Angeles. 64 (8 under), Tom Kite, MONY-TofC.

HIGH START BY WINNER: 72 (even) Bernhard Langer, Masters. Bill Glasson, Kemper. 72 (1 over). Phil Blackmar, Hartford.

LOW FINISH BY WINNER: 63 (9 under), Lanny Wadkins, Walt Disney World.

HIGH FINISH BY WINNER: 74 (2 over), Curtis Strange, Honda. Scott Verplank, Western. 74 (4 over), Andy North, U.S. Open.

LARGEST 36-HOLE LEAD: 5 strokes, Calvin Peete, Phoenix LARGEST 54-HOLE LEAD: 5 strokes, Corey Pavin, Colonial NIT. BEST COME FROM BEHIND: 8 strokes, Hal Sutton, Memphis.

LOW 36-HOLE CUT: 139 (5 under), San Diego. HIGH 36-HOLE CUT: 150 (6 over), Memorial. MOST TO MAKE 36-HOLE CUT: 83 at Buick Open.

FEWEST TO MAKE 36-HOLE CUT: 70 at Atlanta Classic, Quad Cities Open. MOST CONSECUTIVE EVENTS IN THE MONEY: 14 by Tom Kite, Scott Hoch.

TWO EAGLES ONE ROUND: Rex Caldwell, Crosby (back-to-back). John Mahaffey, USF&G. Phil Blackmar, Las Vegas. Greg Twiggs, TPC. Mike Holland, Honda. Kermit Zarley, Canada. Jack Nicklaus, Milwaukee. Jay Delsing, Southwest.

MOST CONSECUTIVE BIRDIES: 7 by Hubert Green, Western.

BEST BACK-TO-BACK ROUNDS: 64-64-128 (12 under), Tim Simpson, Southern (1st/2nd rounds). 64-65-129 (11 under), Jodie Mudd, Texas (1st/2nd rounds).

HOLES-IN-ONE (35): Mark Brooks, Bob Hope. Curtis Strange, David Graham, Phoenix. Mike Reid, Payne Stewart,

Mike Donald, Los Angeles. Hal Sutton, John Fought, Hubert Green, John Mahaffey, Bing Crosby, Ronnie Black, San Diego. Wayne Grady, Honda. Hal Sutton, Bay Hill. Mike Smith, USF&G. Corey Pavin, Las Vegas. Barry Jaeckel, Greensboro. George Archer, Colonial NIT. Richard Zokol, Kemper. Mike Reid, Westchester. Ben Crenshaw, U.S. Open. Steve Bowman, Western. Mike Hulbert, Bobby Nichols, Atlanta. David Lundstrom, Hartford. John Mahaffey, Larry Nelson, Memphis. Donnie Hammond, PGA. Dave Eichelberger, John Adams, Quad Cities. Ron Streck, Buick. Regan O'Rourke, Joey Sindelar, B.C. Open. Michael Barnblatt, Boston, Sammy Rachels, Southern. Kenny Knox, Pensacola.

COURSE RECORDS: 62 (9 under), Larry Mize, Riviera CC, Los Angeles Open (No ties) 62 (8 under), Joey Sindelar, Colonial CC, Colonial NIT. 63 (9 under), Fred Couples, TPC/Eagle Trace, Honda Classic.

63 (8 under), Mac O'Grady, Las Colinas SC, Byron Nelson. 64 (7 under), Doug Tewell, Cherry Hills CC, PGA Championship

MULTIPLE WINNERS: 3 - Curtis Strange, Honda, Las Vegas, Canada

3 — Lanny Wadkins, Bob Hope, Los Angeles, Walt Disney.
 2 — Mark O'Meara, Bing Crosby, Hawaii (back-to-back).
 2 — Calvin Peete, Phoenix, TOURNAMENT PLAYERS CHAMPIONSHIP.

2 - Calvin Peter, Priodrik, TOONNAMENT PLATERS Criv.
2 - Bernhard Langer, MASTERS, Heritage (back-to-back).
2 - Roger Maltbie, Westchester, World Seires of Golf.
2 - Hal Sutton, Memphis, Southwest Classic.
2 - Joey Sindelar, Greensboro, B.C. Open.
2 - Jim Thorpe, Milwaukee, Seiko-Tucson Match Play.

FIRST-TIME WINNERS (11): (Individual events only) Woody Blackburn, San Diego. Joey Sindelar, Greensboro, Bernhard Langer, MASTERS, Bill Glasson, Kemper, Mark Wiebe, Anheuser-Busch. Dan Forsman, Quad Cities. Phil Blackmar, Hartford. Scott Verplank, (amateur) Western. Ken Green, Buick. Jim Thorpe, Milwaukee. Tim Simpson, Southern.

WIRE-TO-WIRE LEADERS: (No ties involved) Tom Kite, MONY-TofC

ALL-TIME PGA TOUR RECORDS

All Information Based on Official PGA TOUR Co-Sponsored or Approved Events

SCORING RECORDS

72 holes:

- 257 (60-68-64-65) by Mike Souchak, at Brackenridge Park Golf Course, San Antonio, Tex., in 1955 Texas Open (27 under par).
- 259 (62-68-63-66) by Byron Nelson, at Broadmoor Golf Club, Seattle Wash., in 1945 Seattle Open (21 under par).
- 259 (70-63-63-63) by Chandler Harper at Brackenridge Park Golf Course, San Antonio, Tex., in 1954 Texas Open (25 under par).
- 259 (63-64-66-66) by Tim Norris, at Wethersfield CC, Hartford, CT, in 1982 Sammy Davis, Jr.-Greater Hartford Open (25 under par).

Best under par performance:

- —27 Mike Souchak in winning the 1955 Texas Open with 257.
- -27 Ben Hogan in winning the 1945 Portland Invitational with 261.
- -26 Gay Brewer in winning the 1967 Pensacola Open with 262.
- -25 Chandler Harper in winning the 1954 Texas Open with 259
- —25 Johnny Miller in winning the 1975 Tucson Open with 263.
- -25 Tim Norris in winning the 1982 Sammy Davis, Jr. Greater Hartford Open with 259

54 holes:

Opening rounds

- 191 (66-64-61) by Gay Brewer, at Pensacola CC, Pensacola, FL, in winning 1967 Pensacola Open
- 192-(60-68-64) by Mike Souchak, at Brackenridge Park Golf Course, San Antonio, Tex., in 1955 Texas Open
- 192-(64-63-65) by Bob Gilder, at Westchester CC, Harrison, NY, in 1982 Manufacturers Hanover Westchester Classic.

Consecutive rounds

189-(63-63-63) by Chandler Harper in the last three rounds of the 1954 Texas Open at Brackenridge.

36 holes:

Opening rounds

126—(64-62) by Tommy Bolt, at Cavalier Yacht & Country Club, Virginia Beach, Va., in 1954 Virginia Beach Open.

Consecutive rounds

- 125-(63-62) by Ron Streck in the last two rounds of the 1978 Texas Open at Oak Hills Country Club, San Antonio, Tex.
- 126-(62-64) by Johnny Palmer in the last two rounds of the 1948 Tucson Open at El Rio Country Club, Tucson, Ariz.
- 126 (63-63) by Sam Snead in the last two rounds of the 1950 Texas Open at Brackenridge.
- 126 (63-63) by Chandler Harper in the middle rounds and last two rounds of the 1954 Texas Open at Brackenridge.
- 126-(60-66) by Sam Snead in the middle rounds of the 1957 Dallas Open at Glen Lakes Country Club, Dallas, Tex.
- 126 (61-65) by Jack Rule, Jr. in the middle rounds of the 1963 St. Paul Open at Keller Golf Club, St. Paul, Minn.
- 126— (63-63) by Mark Pfeil, in the middle rounds of the 1983 Texas Open at Oak Hills CC, San Antonio, Tex.

18 holes:

- 59-by Al Geiberger, at Colonial Country Club, Memphis, Tenn., in second round of 1977 Memphis Classic.
- 60-by Al Brosch, at Brackenridge Park Golf Course, San Antonio, Tex., in third round of 1951 Texas Open
- 60 by Bill Nary, at El Paso Country Club, El Paso, Tex., in third round of 1952 El Paso Open.
- 60-by Ted Kroll, at Brackenridge Park Golf Course, San Antonio, Tex., in third round of 1954 Texas Open.
- 60-by Wally Ulrich, at Cavalier Yacht and Country Club, Virginia Beach, Va., in second round of 1954 Virginia Beach Open.
- 60 by Tommy Bolt, at Wethersfield Country Club Hartford, Conn., in second round of 1954 Insurance City Open.

- 60 by Mike Souchak, at Brackenridge Park Golf Course, San Antonio, Tex., n first round of 1955 Texas Open.
- 60—by Sam Snead, at Glen Lakes Country Club, Dallas, Tex., in second round of 1957 Dallas Open.

9 holes:

- 27—by Mike Souchak, at Brackenridge Park Golf Course, San Antonio, Tex., on par-35 second nine of first round in 1955 Texas Open.
- 27— by Andy North, at En-Joie Golf Club, Endicott, N.Y., on par-34 second nine of first round in 1975 B.C. Open.

Best Vardon Trophy scoring average:

- 69.23 Sam Snead in 1950 (6646 strokes, 96 rounds).
- 69.30 Ben Hogan in 1948 (5267 strokes, 76 rounds).
- 69.37 Sam Snead in 1949 (5064 strokes, 73 rounds).

Most consecutive rounds under 70:

19- Byron Nelson in 1945.

Most birdies in a row:

8— Bob Goalby, at Pajadena Golf Club, St. Petersburg, Fla., during fourth round of 1961 St. Petersburg Open; Fuzzy Zoeller, at Oakwood Country Club, Coal Valley, Ill., during first round of 1976 Quad Cities Open.

Best Birdie-eagle streak:

6— birdies and 1 eagle by Al Geiberger, at Colonial Country Club, Memphis, Tenn., during second round of 1977 Danny Thomas Memphis Classic.

Most birdies in a row to win:

5-by Jack Nicklaus to win 1978 Jackie Gleason Inverrary Classic (last 5 holes).

Fewest putts, one round:

- 18 Sam Trahan, at Whitemarsh Valley Country Club, in final round of 1979 IVB-Philadelphia Golf Classic.
- 19 Bill Nary, at El Paso Country Club, El Paso, Tex., in third round of 1952 El Paso Open.
- 19—Bob Rosburg, at Pensacola Country Club, Pensacola, Fla., in third round of 1959 Pensacola Open.
- 19 Randy Glover, at Keller Golf Course, St. Paul, Minn., in fourth round of 1965 St. Paul Open.
- 19 Deane Bernan, at Mesa Verde Country Club, Costa Mesa, Calif., in first round of 1968 Haig Open.

Fewest putts, four rounds:

- 94— George Archer in 1980 Sea Pines Heritage Classic at Harbour Town Golf Links, Hilton Head Island, S.C.
- 99 Steve Melnyk in 1980 Sea Pines Heritage Classic at Harbour Town Golf Links, Hilton Head Island, S.C.
- 99 Bob Menne in 1977 Tournament Players Championship at Sawgrass, Jacksonville, Fla.

Fewest putts, nine holes:

- 8— Jim Colbert, at the Deerwood Club, Jacksonville, Fla., on front nine of last round in 1967 Greater Jacksonville Open.
- 8—Sam Trahan at Whitemarsh Valley Country Club, on the back nine of the last round in the 1979 IVB-Philadelphia Golf Classic.

VICTORY RECORDS

Most victories during career (PGA TOUR co-sponsored and/or approved tournaments only):

- 84 Sam Snead
- 70 Jack Nicklaus
- 62 Ben Hogan
- 61 Arnold Palmer
- 54- Byron Nelson
- 51 Billy Casper

Most consecutive years winning tournament:

- 17-Jack Nicklaus (1962-78)
- 17-Arnold Palmer (1955-71)
- 16-Billy Casper (1956-71)

Most consecutive victories:

11—Byron Nelson, from Miami Four Ball, March 8-11, 1945, through Canadian Open, August 2-4, 1945. Tournament, site, dates, score, purse—Miami Four Ball, Miami

Springs Course, Miami, Fla., March 8-11, won 8-6, \$1500; Charlotte Open, Myers Park Golf Club, Charlotte, N.C., March 16-19, 272, \$2000; Greensboro Open, Starmount Country Club, Greensboro, N.C., March 23-25, 271, \$1000; Durham Open, Hope Valley Country Club, Durham, N.C., March 30-April 1, 276, \$1000; Atlanta Open, Capital City Course, Atlanta, Ga., April 5-8, 263, \$2000; Montreal Open, Islemere Golf and Country Club, Montreal, Que., June 7-10, 268, \$2000; Philadelphia Inquirer Invitational, Llanerch Country Club, Phila., Pa., June 14-17, 269, \$3000; Chicago Victory National Open, Calumet Country Club, Chicago, Ill., June 29-July 1, 275, \$2000; PGA Championship, Moraine Country Club, Dayton, Ohio, July 9-15, 4-3, \$3750; Tam O'Shanter Open, Tam O'Shanter Country Club, Chicago, Ill., July 26-29, 269, \$10,000; Canadian Open, Thornhill Country Club, Toronto, Ont., August 2-4, 280, \$2000; Winnings for streak: \$30,250. NOTE: Nelson won a 12th event in Spring Lake, N.J. which is not accounted as official, as its \$2,500 total purse was below the PGA \$3,000 minimum.

4— Jackie Burke, Jr. in 1952: From February 14 to March 9-Texas Open, Houston Open, Raton Rouge Open, St. Petersburg Open.

 Jackie Burke, Jr. In 1982. 1980.
 Baton Rouge Open, St. Petersburg Open.
 Byron Nelson in 1944, 1945-46; Sam Snead in 1945; Ben Hogan in 1946; Bobby Locke
 Byron Nelson in 1944, 1945-46; Sam Snead in 1960; Arnold Palmer in 1960, 1962; Johnny in 1947; Jim Ferrier in 1951; Billy Casper in 1960; Arnold Palmer in 1960, 1962; Johnny Miller in 1974; Hubert Green in 1976; Gary Player in 1978.

Most victories in a single event:

8 - Sam Snead, Greater Greensboro Open: 1938, 1946, 1949, 1950, 1955, 1956, 1960, and

6—Sam Snead, Miami Open: 1937, 1939, 1946, 1950, 1951, and 1955. 5—Walter Hagen, PGA Championship: 1921, 1924, 1925, 1926, and 1927; Ben Hogan, Colonial NIT: 1946, 1947, 1952, 1953, and 1959. Arnold Palmer, Bob Hope Desert Classic: 1960, 1962, 1968, 1971, and 1973. Jack Nicklaus, Masters: 1963, 1965, 1966, 1972, and 1975; Jack Nicklaus, Tournament of Champions: 1963, 1964, 1971, 1973, and 1977. Jack Nicklaus, PGA: 1963, 1971, 1973, 1975, and 1980; Walter Hagen, Western Open: 1916, 1921, 1926, 1927, 1932.

Most years between victories:

11 by Bob Rosburg (1961-1972) Most years from first victory to last:

29 by Sam Snead (1936-1965) 23 by Gene Littler (1954-1977)

22 by Ray Floyd (1963-1985)

22 by Jack Nicklaus (1962-1984) 22 by Art Wall (1953-1975)

Most consecutive victories in a single event:

4- Walter Hagen, PGA Championship, 1924-1927

Walter Hagen, PGA Championship, 1924-1921.
Willie Anderson, U.S. Open, 1903-1905.
Ralph Guldahl, Western Open, 1936-1938.
Gene Littler, Tournament of Champions, 1955-1957.
Billy Casper, Portland Open, 1959-1961.

3 — Arnold Palmer, Texas Open, 1960-1962; Phoenix Open, 1961-1963.
 3 — Jack Nicklaus, Disney World Golf Classic, 1971-1973.

3- Johnny Miller, Tucson Open, 1974-1976. 3-Tom Watson, Byron Nelson Classic, 1978-1980.

Most victories in a calendar year:

18 — Byron Nelson (1945). 13 — Ben Hogan (1946).

11— Ben Hogan (1948). 10— Sam Snead (1950). 8— Byron Nelson (1944)

8-Lloyd Mangrum (1948).

8— Arnold Palmer (1960). 8— Johnny Miller (1974).

7— Sam Snead (1938).

7— Ben Hogan (1947). 7— Arnold Palmer (1962, 1963). 7— Jack Nicklaus (1972, 1973).

Most first-time winners during one calendar year:

12— 1968, 1969, 1979, 1980

Youngest winners:

Johnny McDermott, 19 years and 10 months, 1911 U.S. Open. Gene Sarazen, 20 years and 4 months, 1922 U.S. Open.

Horton Smith, 20 years and 5 months, 1928 Oklahoma City Open.

Ray Floyd, 20 years and 6 months, 1963 St. Petersburg Open.

Seve Ballesteros, 20 years and 11 months, 1978 Greater Greensboro Open.

Sam Snead, 52 years and 10 months, 1965 Greater Greensboro Open.

MONEY-WINNING RECORDS

Most money won in a calendar year: \$542,321 by Curtis Strange in 1985. \$530,808 by Tom Watson in 1980. \$476,260 by Tom Watson in 1984. \$465,873 by Mark O'Meara in 1984.

Most money won by a rookie: \$260,536 by Corey Pavin in 1984. \$237,434 by Hal Sutton in 1982. \$198,537 by Phil Blackmar in 1985. \$167,497 by Wayne Grady in 1985.

Most money won by a second-year player: \$426,668 by Hal Sutton in 1983. \$367.506 by Corey Payin in 1985.

\$367,506 by Corey Pavin in 1985. \$1

Most money won in calendar year without a victory:

\$297,926 by Craig Stadler in 1985. \$288,795 by Payne Stewart in 1984. \$281,948 by Gil Morgan in 1984.

Most consecutive years \$100,000 or more:

16—Jack Nicklaus (1963-1978) 14—Hale Irwin (1972-present)

Most consecutive years \$200,000 or more:

9—Tom Watson (1977-present) 8—Jack Nicklaus (1971-1978)

Most consecutive years \$300,000 or more:

6-Tom Watson (1977-1982)

Most consecutive years \$400,000 or more: 2—Tom Watson (1978-1980)

Greatest one season money increase: \$396,519 by Mark O'Meara (1984) First-year players to gain \$100,000 or more:

\$260,536 by Corey Pavin in 1984. \$237,434 by Hal Sutton in 1982. \$210,933 by Seve Ballesteros in 1983. \$198,537 by Phil Blackmar in 1985. \$184,710 by Bobby Clampett in 1981. \$167,497 by Wayne Grady in 1985. \$153,102 by Jerry Pate in 1976. \$118,537 by David Frost in 1985. \$116,616 by Lanny Wadkins in 1972.

\$116,528 by Joey Sindelar in 1984. \$108,427 by John Fought in 1979. \$105,595 by Bob Murphy in 1968. \$101,262 by Bob Gilder in 1976.

Most years Top Ten Money List: 18 by Jack Nicklaus

MISCELLANEOUS RECORDS

Most consecutive events without missing cut:

113-Byron Nelson, during the 1940's.

105—Jack Nicklaus, from Sahara Open, November 1970, through World Series of Golf, September 1976 (missed cut in 1976 World Open).
 86—Hale Irwin, from Tucson Open, 1975, through conclusion of 1978 season.

60—Traie II Will, Horn Tucson Open, 1070, through conclusion

Widest winning margin:

16 strokes - Bobby Locke, 1948 Chicago Victory National Championship.

14 strokes - Ben Hogan, 1945 Portland Invitational; Johnny Miller, 1975 Phoenix Open.

13 strokes - Byron Nelson, 1945 Seattle Open.

12 strokes - Arnold Palmer, 1962 Phoenix Open.

Longest sudden-death playoffs:

11 holes — Cary Middlecoff and Lloyd Mangrum were declared co-winners by mutual agreement in the 1949 Motor City Open.

8 holes - Dick Hart defeated Phil Rodgers in the 1965 Azalea Open.

8 holes — Lee Elder defeated Lee Trevino in the 1978 Greater Milwaukee Open.

8 holes—Dave Barr defeated Woody Blackburn, Dan Halldorson, Frank Conner and Victor Regalado in the 1981 Quad Cities Open.

8 holes—Bob Gilder defeated Rex Caldwell, Johnny Miller and Mark O'Meara in the 1983 Phoenix Open.

Youngest pro shooting age:

66-(4 under), Sam Snead (age 67), 1979 Quad Cities Open.

NUMBER OF \$100,000 WINNERS IN A SINGLE YEAR

1963— 2 1964— 2 1965— 2 1966— 3 1967— 7	1968—14 1969—11 1970—16 1971—12 1972—16	1973—14 1974—20 1975—14 1976—24 1977—25	1978—24 1979—35 1980—44 1981—38 1982—36	1983—57 1984—69 1985—78
\$200,000				
1968—1 1971—3 1972—2	1973—5 1974—4 1975—4	1976—4 1977—5 1978—6	1979—7 1980—9 1981—9	1982—15 1983—21 1984—28
\$300,000				1985—26
1972—1 1973—1 1974—1	1977—1 1978—1	1979—1 1980—2	1981—5 1982—7	1983—5 1984—9 1985—10
\$400,000				
1979—1 1980—1	1981—0	1982—1	1983—2	1984—4 1985—2
\$500,000				
1980—1	1981—0	1982—0	1983—0	1984—0 1985—1

\$200,000 + GAINS IN ONE SEASON

		Season	Money	Season	Money	Gain
1.	Mark O'Meara	1983	\$69,354	1984	\$465,873	+\$396,519
2.	Denis Watson	1983	\$59,284	1984	\$408,562	+\$349,278
3.	Fuzzy Zoeller	1982	\$126,512	1983	\$417,597	+\$291,085
4.	Ray Floyd	1984	\$102,813	1985	\$378,989	+\$276,176
5.	Curtis Strange	1984	\$276,773	1985	\$542,321	+\$265,548
6.	Lanny Wadkins	1981	\$51,704	1982	\$319,271	+\$255,123
7.	Lanny Wadkins	1984	\$198,996	1985	\$446,893	+\$247,897
8.	Jim Thorpe	1984	\$135,818	1985	\$379,091	+\$243,273
9.	Roger Maltbie	1984	\$118,128	1985	\$360,554	+\$242,426
10.	Andy Bean	1983	\$181,246	1984	\$422,995	+\$241,749
11.	Greg Norman	1983	\$71,411	1984	\$310,230	+\$238,819
12.	Tom Watson	1983	\$237,519	1984	\$476,260	+\$238,741
13.	Mark McCumber	1982	\$31,684	1983	\$268,294	+\$236,610
14.	Bob Gilder	1981	\$74,756	1982	\$308,648	+\$233,892
15.	Craig Stadler	1981	\$218,829	1982	\$446,462	+\$227,633
16.	Tom Kite	1980	\$152,490	1981	\$375,699	+\$223,209
17.	Ben Crenshaw	1982	\$54,277	1983	\$275,474	+\$221,197
18.	Rex Caldwell	1982	\$64,622	1983	\$284,434	+\$219,812
19.	Wayne Levi	1981	\$62,177	1982	\$280,681	+\$218,504
20.	Larry Nelson	1978	\$65,686	1979	\$281,022	+\$215,336
21.	Lanny Wadkins	1976	\$42,849	1977	\$244,882	+\$202,033

PLAYERS EARNING \$200,000 OR MORE IN A SINGLE SEASON ON TOUR

George Archer 1984 — 207,543 Seve Ballesteros 1983 — 210,933 1985 — 206,638 Andy Bean 1978 — 267,241 1979 — 208,253 1980 — 269,033 1982 — 208,627 1984 — 422,995 George Burns
Seve Ballesteros 1983 — 210,933 1985 — 206,638 Andy Bean 1978 — 267,241 1979 — 208,253 1980 — 269,033 1982 — 208,627 1984 — 422,995 George Burns
1983 — 210,933 1985 — 206,638 Andy Bean 1978 — 267,241 1979 — 208,253 1980 — 269,033 1982 — 208,627 1984 — 422,995 George Burns
1985 - 206,638 Andy Bean 1978 - 267,241 1979 - 208,253 1980 - 269,033 1982 - 208,627 1984 - 422,995 George Burns
1985 - 206,638 Andy Bean 1978 - 267,241 1979 - 208,253 1980 - 269,033 1982 - 208,627 1984 - 422,995 George Burns
1978 — 267,241 1979 — 208,253 1980 — 269,033 1982 — 208,627 1984 — 422,995 George Burns
1982 — 208,627 1984 — 422,995 George Burns
1982 — 208,627 1984 — 422,995 George Burns
1982 — 208,627 1984 — 422,995 George Burns
1984 - 422,995 George Burns
George Burns
1980 - 219,928
1985 — 223,352
Rex Caldwell
1983 - 284,434
Billy Casper
1968 - 205,168
Jim Colbert
1983 - 223,810
John Cook
1983 - 216,868
Fred Couples
1983 — 209,733 1984 — 334,573
Bruce Crampton
1973 — 274,266
Ben Crenshaw

1983	_	209,733
1984	-	334,573
		mpton
1973	-	274,266
Ben Cr	en	shaw
		257,759
		236,770
		237,727
		275,474
1984	-	270,989
Bob Ea	st	wood
1984	-	232,742
Danny	Ed	wards
1985	-	206,891
David B	Edv	wards
1984	-	236,061
Ray Flo	oyo	
		359.360
		386,809
		208,353
		378,989
Bob Gi	lde	r
		The second

1982 - 308,648

1983 - 244,924

David Graham

LE S	S	EAS
	-	een 211,709 228,031
		247,406 233,527
Jay Ha		229,746
Lon Hir 1979		e 247,693
Scott H		h 224,345
1976 1977 1981		205,380 252,718 221,456 276,499 232,567

Hale Irv	vir	1
1975	-	205,380
1976	-	252,718
1977	_	221,456
1981	_	276,499
1983	-	232,567
Peter J	ac	obsen
1984	-	295,025
1985	(see	214,959

Tom Ki	to	
1981	-	375,699
1982	-	341,081
1983	_	257,066
1984	_	348,640
1985	-	258,793

Bernhard Langer 1985 - 271,044 Wayne Levi 1982 - 280,681 1984 - 252,921 1985 - 221,425

Gary Koch 1984 - 262,679

1000		
Bruce	Lie	tzke
1977	_	202,156
1981	_	343,446
1982	_	217,447
1984	-	342,853

John Mal	haffey
1984 -	252,548
1985 -	341,595
Roger Ma	altbie

1985 - 360,554

Mark McCumber
1983 - 268,294
Johnny Miller

Other,	14111101
1974	-353,021
1975	-226,118
1983	-230,186

Larry Mize 1985 - 231,041

Gil Mor	ga	n
1978	-	267,459
1983	-	306,133
1984	-	281,948
Larry N	els	son

1979 - 281,022

Jack N	ck	laus
1971	_	244,490
1972	-	320,542
1973	-	308,362
1974		238,178
1975	_	298,149
1976	_	266,438
1977	_	284,509
1070		256 672

	1910	-	230,143
	1976	-	266,438
	1977	_	284,509
	1978	-	256,672
	1982	_	232,645
	1983	_	256,158
	1984	-	272,595
0	roa N	011	man

Greg Norman
1984 - 310,230
Andy North 1985 - 212,268

Mac O'Gra	ady
1985 —	223,808
Mark O'M	eara

	- 465,873 - 340,840
Arnold	Palmer
1971	-209,603

erry Pa	ite
1980 -	- 222,976
1981 -	- 280,627
1982 .	- 280 141

Corey I	a	vin
1984	_	260,536
1985	_	367,506

Calvin Peete

1982	_	318,470
1983	_	313,845
1984	_	232,124
1985	-	384,489
Mike R	eid	

1900 -	200,097
Jack Rer	ner
1984 -	260,153
1985 -	202,761

Bill Roge	rs
1979 -	230,500
1981 -	315,411

Scott Sin	npson
1984 -	248,581

Joey Si 1985		lelar 282,762
Craig S	ta	dler
1980	_	206,291
1981	-	218,829
1982	-	446,462
1983	_	214,496
1984	-	324,241
1985	-	297,926

Payne St	ewart	
1984 -	288,795	
1985 -	225,729	
Curtis Strange		

Curtis Strange			
1980	_	271,888	
1981	terior.	201,513	
1982	-	263,378	
1983	-	200,116	
1984	-	276,773	
1985		542,321	
Hal Sutton			

LO	11	
	237,434	
-	426,668	
-	227,949	
	365,340	
	1 3 1	

Jim	Tho	rpe	
1	985 -	- 379	091

1971	_	231,202
1972	-	214,805
1973	-	210,017
1974	-	203,422
1978	-	228,723
1979	-	238,732
1980	1	385,814
1984		282,907

Lanny	Wa	dkins
1973	-	200,455
1977	_	244,822
1982	-	306,827
1983		319,271
985	-	446,893

984	-	408,562
Tom W	ats	son
-977	-	310,653
-978	_	362,429
1979	_	462,636
1980	_	530,808
1981	_	347,660
1982	_	316,483
1983	_	237,519
4004		470 DO

Denis Watson

1985	- 226,778
	- 245,463
1975	- 219,140

Fuzzy Zoeller 1983 — 417,597 1985 — 244,003

PAST LEADING MONEY-WINNERS

1934	Paul Runyan \$ 6,767.00	1960	Arnold Palmer \$ 75,262.85
1935	Johnny Revolta	1961	
1936	Horton Smith 7,682.00		Arnold Palmer
1937	Harry Cooper 14,138.69		Arnold Palmer
	Sam Snead		Jack Nicklaus
1939	Henry Picard 10,303.00		Jack Nicklaus
	Ben Hogan	1966	그 그의 자기가 있다면 하면 하면 하면 하다는 것이 되었다. 그런 그렇게 그렇게 그렇게 함께 가게 하셨다
	Ben Hogan	1967	
1942	Ben Hogan	*1968	
	No Statistics Compiled		Frank Beard
	Byron Nelson (War Bonds) 37,967.69		Lee Trevino
	Byron Nelson (War Bonds) 63,335.66		Jack Nicklaus 244,490.50
	Ben Hogan 42,556.16		Jack Nicklaus
	Jimmy Demaret 27,936.83		Jack Nicklaus 308,362.10
	Ben Hogan 32,112.00		Johnny Miller
	Sam Snead		
	Sam Snead		Jack Nicklaus 298,149.17
			Jack Nicklaus 266,438.57
	Lloyd Mangrum 26,088.83		Tom Watson
	Julius Boros 37,032.97		Tom Watson
	Lew Worsham 34,002.00		Tom Watson
	Bob Toski 65,819.81		Tom Watson 530,808.33
	Julius Boros 63,121.55		Tim Kite
	Ted Kroll		Craig Stadler
	Dick Mayer 65,835.00		Hal Sutton
	Arnold Palmer		Tom Watson 476,260.00
	Art Wall 53,167.60	1985	Curtis Strange 542,321.00
*TO	TAL MONEY LISTED BEGINNING IN 196	88 THROL	JGH 1974

^{**}OFFICIAL MONEY LISTED BEGINNING IN 1975.

GROWTH OF TOUR PURSES

YEAR	NO. OF EVENTS	TOTAL PURSE	YEAR	NO. OF EVENTS	TOTAL PURSE
1938	38	\$ 158,000	1962	49	\$ 1,790,320
1939	28	121,000	1963	43	2,044,900
1940	27	117,000	1964	41	2,301,063
1941	30	169,200	1965	36	2,848,515
1942	21	116,650	1966	36	3,704,445
1943	3	17,000	1967	37	3,979,162
1944	22	150,500	1968	45	5,077,600
1945	36	435,380	1969	47	5,465,875
1946	37	411,533	1970	55	6,751,523
1947	31	352,500	1971	63	7,116,000
1948	34	427,000	1972	71	7,596,749
1949	25	338,200	1973	75	8,657,225
1950	33	459,950	1974	57	8,165,941
1951	30	460,200	1975	51	7,895,450
1952	32	498,016	1976	49	9,157,522
1953	32	562,704	1977	48	9,688,977
1954	26	600,819	1978	48	10,337,332
1955	36	782,010	1979	46	12,801,200
1956	36	847,070	1980	45	13,371,786
1957	32	820,360	1981	45	14,175,393
1958	39	1,005,800	1982	46	15,089,576
1959	43	1,225,205	1983	45	17,588,242
1960	41	1,335,242	1984	46	21,251,382
1961	45	1,461,830	1985	47	25,290,526

ALL-TIME TOUR WINNERS

4	Com Coood 94	Tto	Harry Cooper 20	T40.	Ralph Guldahl 14
	Sam Snead	119.	Harry Cooper 20	140.	
	Jack Nicklaus 70	-	Doug Sanders 20		Ken Venturi
	Ben Hogan 62	T21.	Johnny Revolta 19		Art Wall, Jr
4.	Arnold Palmer 61		Doug Ford 19	T43.	George Archer 13
5.	Byron Nelson 54		Raymond Floyd 19		Vic Ghezzi 13
6.	Billy Casper 51		Hubert Green		Dave Hill
7.	Cary Middlecoff 37	T25.	Julius Boros 18	T46.	
	Lloyd Mangrum 34		Johnny Ferrell 18		Bobby Nichols
T9.	Jimmy Demaret 31		Gene Sarazen	T48.	
	Tom Watson 31	T28.	Harold McSpaden 17		Frank Beard
11.	Horton Smith 30		Craig Wood		Gay Brewer
12.	Gene Littler 29		Hale Irwin		Al Geiberger
T13.	Walter Hagen 27	T31.	Bobby Cruickshank 16		Bob Goalby
	Henry Picard 27		Mike Souchak 16		Don January
	Lee Trevino 27	T33.	Tommy Bolt 15		Bobby Locke
16.	Johnny Miller 22		Jack Burke, Jr 15		Dave Stockton
	Jim Ferrier 21		Bruce Crampton 15		
	Gary Player 21		Dutch Harrison 15		
	Saly mayor manager		Paul Runyan		
			Tom Weiskopf 15		
	المستعادي والمستعادية		Lanny Wadkins 15		

MOST TOUR WINS YEAR BY YEAR

1933	Paul Runyan	5	1966	Arnold Palmer	4
1934	Paul Runyan	6		Billy Casper	4
1935	Horton Smith	5	1967	Jack Nicklaus	5
1936	Henry Picard	4	1968	Billy Casper	5
1937	Sam Snead	4	1969	Dave Hill	5 3
1938	Sam Snead	7		Jack Nicklaus	3
1939	Byron Nelson	4	1970	Billy Casper	4
	Sam Snead	4	1971	Jack Nicklaus	5
1940	Jimmy Demaret	6		Lee Trevino	5
1941	Ben Hogan	5	1972	Jack Nicklaus	7
	Sam Snead	5	1973	Jack Nicklaus	7
1942	Ben Hogan	6	1974	Johnny Miller	8
1943	No Tour - WWII		1975	Jack Nicklaus	5
1944	Byron Nelson	8	1976	Ben Crenshaw	3
1945	Byron Nelson	18	18-02	Hubert Green	3
1946	Ben Hogan	13	1977	Tom Watson	4
1947	Ben Hogan	7	1978	Tom Watson	5
1948	Ben Hogan	11	1979	Tom Watson	5
1949	Sam Snead	6	1980	Tom Watson	3
1950	Sam Snead	10	1981	Tom Watson	3
1951	Cary Middlecoff	5		Ray Floyd	3
	Jim Ferrier	5		Bill Rogers	3
1952	Sam Snead	6		Bruce Lietzke	3
1953	Ben Hogan	4	1982	Craig Stadler	4
1954	Bob Toski	3		Calvin Peete	4
1955	Cary Middlecoff	5	1983	Seve Ballesteros	2
1956	Mike Souchak	4		Hal Sutton	2
1957	Arnold Palmer	4		Fuzzy Zoeller	2
1958	Billy Casper	4		Lanny Wadkins	2
	Ken Venturi			Calvin Peete	2
1959	Gen Littler	5		Gil Morgan	2
1960	Arnold Palmer	8		Mark McCumber	2
1961	Arnold Palmer	5		Jim Colbert	2
	Doug Sanders	5	1984	Denis Watson	3
1962	Arnold Palmer	7		Tom Watson	3
1963	Arnold Palmer	7	1985	Curtis Strange	3
1964	Jack Nichlaus	4	1000	Lanny Wadkins	3
	Billy Casper	4		The second of	,
	Tony Lema	4			
1965	Jack Nicklaus	5			
		100			

	DOLLAR WI	14141110		
NAME	DATE/EVENT/POSITION	FIRST MONEY	TIME ELAPSED	WINS
1-PALMER, Arnold	July 21, 1968 PGA Championship Tied 2nd	May 29, 1955 Ft. Wayne Open Tied 25th-\$145.00	13 yrs., 2 mos.	52
2-CASPER, Billy	January 11, 1970 Los Angeles Open Winner	June 26, 1955 Western Open Tied 30th-\$33,33	14 yrs., 7 mos.	43
3-NICKLAUS, Jack	January 25, 1970 Bing Crosby 2nd	January 8, 1962 Los Angeles Open Tied 50th-\$33,33	8 yrs.	30
(2nd million)	December 1, 1973 Disney World Winner	January 25, 1970 Bing Crosby 2nd-\$11,840.83 towards 2nd million	3 yrs, 11 mos.	21
(3rd million)	May 22, 1977 Memorial Winner	December 1, 1973 Disney World Winner-\$12,068.09 towards 3rd million	3 yrs., 5 mos.	12
(4th million)	February 6, 1983 Bing Crosby Pro-Am 6th	May 22, 1977 Memorial Winner-\$45,000	6 yrs., 9 mos.	6
4-TREVINO, Lee	May 20, 1973 Memphis Classic Tied 2nd	June 20, 1966 U.S. Open Tied 54th-\$600.00	6 yrs., 11 mos.	15
(2nd million)	June 24, 1979 Canadian Open Winner	May 20, 1973 Memphis Classic Tied 2nd-\$16,187	6 yrs., 1 mo.	7
(3rd million)	August 19, 1984 PGA Championship Winner	June 24, 1979 Canadian Open Winner-\$63,000	5 yrs., 2 mos.	5
5-CRAMPTON, Bruce	July 1, 1973 Western Open Tied 4th	February 25, 1957 Houston Open Tied 13th-\$693.75	16 yrs., 5 mos	14
6-PLAYER, Gary	April 14, 1974 Masters Winner	March 31, 1957 Azalea Open Tied 25th-\$16.16	17 yrs., 1 mo.	17
7-WEISKOPF, Tom	August 25, 1974 Westchester Classic 3rd	August 9, 1964 Western Open Tied 30th-\$487.50	10 yrs.	9
(2nd million)	September 20, 1981 LaJet Classic Winner	August 25, 1974 Westchester Classic 3rd-\$17,750	7 yrs., 1 mo.	5
8-LITTLER, Gene	September 1, 1974 Tournament Players Championship 4th	August 1, 1954 Kansas City Open Tied 2nd-\$1,950.00	20 yrs., 1 mo.	25
9-MILLER, Johnny	February 8, 1976 Bob Hope Classic Winner	May 11, 1969 Texas Open Tied 23rd-\$810.00	6 yrs., 9 mos.	17
(2nd million)	April 1, 1984 TPC Tied 29th	February 8, 1976 Bob Hope Classic Winner-\$36,000	8 yrs., 2 mos.	5
10-BARBER, Miller	February 29, 1976 Tournament Players Championship Tied 43rd	September 20, 1959 El Paso Open Tied 26th-\$77.78	16 yrs., 5 mos.	9
11-HILL, Dave	August 15, 1976 PGA Championship Tied 22nd	August 30, 1959 Miller Open Tied 15th-\$780.00	17 yrs.	13
12-IRWIN, Hale	September 5, 1976 World Series of Golf 2nd	June 30, 1968 Cleveland Open Tied 39th-\$457.41	8 yrs., 3 mos.	7
(2nd million)	March 14, 1982 Honda Inverrary Classic Winner	Sept. 5, 1976 World Series of Golf 2nd-\$50,000	5 yrs., 6 mos.	7

Million Dollar Winners (cont'd.)

NAME	DATE/EVENT/POSITION	FIRST MONEY	TIME ELAPSED	WINS
13-GEIBERGER, AI	April 3, 1977 Greater Greensboro Tied 8th	January 24, 1960 Bing Crosby Tied 42nd-\$100.00	17 yrs., 3 mos.	10
14-BOROS, Julius	July 17 1977 Pleasart Valley Tied 59th	June 10, 1950 U.S. Open 9th-\$300.00	27 yrs., 1 mo.	18
15-FLOYD, Ray	July 17 1977 Pleasart Valley Winner	March 17, 1963 St. Petersburg Open Winner-\$3,500.00	14 yrs., 4 mos.	10
(2nd million)	June 13, 1982 Danny Thomas Memphis Winner	July 17, 1977 Pleasant Valley Winner-\$50,000	4 yrs., *1 mos.	7
16-GREEN, Hubert	March 26, 1978 Heritage Winner	November 28, 1970 Sea Pines Open Tied 13th-\$540.00	7 yrs., 4 mos.	14
(2nd million)	August 11, 1985 PGA Winner	March 26, 1978 Sea Pines Heritage Winner-\$45,000	7 yrs., 5 mos.	5
17-WATSON, Tom	May 7, 1978 Byron Nelson Winner	October 24, 1971 Kaiser Open Tied 28th-\$1,065.00	6 yrs., 7 mos.	9
(2nd million)	May 25, 1980 Memorial Tournament 2nd-\$32,400	May 7, 1978 Byron Nelson Classic Winner	2 yrs., 1 mo.	13
(3rd million)	June 19, 1983 U.S. Open 2nd	May 25, 1980 Memorial Tournament 2nd-\$32,400	3 yrs., 1 mo.	7
18-STOCKTON, Dave	June 18, 1978 U.S. Open Tied 2nd	November 1, 1964 Almaden Open Tied 10th-\$875.00	13 yrs., 7 mos.	11
19-BEARD, Frank	Feb. 18, 1979 Tucson Tied 21st	Nov. 18, 1962 Mobile Sertoma Open Tied 15th-\$270	16 yrs., 3 mos.	11
20-JANUARY, Don	May 20 1979 Colonia Tied 2nd	Feb. 12, 1956 Tucson Open Tied 4th-\$700	22 yrs., 3 mos.	12
21-GRAHAM, Lou	July 29, 1979 Philadelphia Winner	Oct. 25, 1964 Mt. View Open Tied 11th-\$1,110	14 yrs., 9 mos.	6
22-SNEAD, J.C.	August 19, 1979 Westchester Tied 7th	June 30, 1968 Cleveland Open Tied 39th-\$457	11 yrs., 2 mos.	6
23-ARCHER, George	Feb. 24, 1980 Campbell-L.A. Open Tied 7th	Jan. 6, 1964 L.A. Open Tied 35th-\$337	16 yrs., 1 mo.	12
24-COODY, Charles	March 9, 1980 Gleasor-Inverrary Tied 2nd	Sept. 22, 1963 Portland Open Tied 22nd-\$430	16 yrs., 6 mos.	3
25-CRENSHAW, Ben	March 23, 1980 TPC 2nd	Aug. 16, 1973 USI Classic Tied 35th-\$903	6 yrs., 7 mos.	6
26-MURPHY, Bob	May 18 1980 Colonial NIT Tied 7th	Jan. 21, 1968 Kaiser Int'l Tied 25th-\$906	12 yrs., 4 mos.	4
27-WADKINS, Lanny	Oct. 12, 1980 Pensacola Open Tied 10th	Oct. 31, 1971 Sahara Inv. Tied 9th-\$3,378	9 yrs., 1 mo.	7
(2nd million)	January 27, 1985 Los Angeles Open Winner	October 12, 1980 Pensacola Open Tied 10th-\$4,150	4 yrs., 3 mos.	7

Million Dollar Winners (cont'd.)

NAME	DATE/EVENT/POSITION	FIRST MONEY	TIME ELAPSED	WINS
28-KITE, Tom	March 8, 1981 American Motors- Inverrary Classic Winner	August 13, 1972 Westchester Classic Tied 32nd-\$1,425	8 yrs., 7 mos	3
(2nd million)	March 11, 1984 Doral-Eastern Open Winner	March 8, 1981 Am.Motors-Inverrary Winner-\$54,000	3 yrs.	3
29-LIETZKE, Bruce	May 10, 1981 Byron Nelson Classic Winner	July 5, 1975 Greater Milwaukee Open Tied 50th-\$299	5 yrs., 10 mo.	8
30-PATE, Jerry	June 28, 1981 Danny Thomas-Memphis Classic Winner	January 15, 1976 Phoenix Open Tied 25th-\$1,480	5 yrs., 6 mo.	6
31-MAHAFFEY, John	July 26, 1981 Anheuser-Busch Classic Winner	January 9, 1972 Glen Campbell-L.A. Open Tied 30th-\$702	9 yrs., 7 mo.	6
32-GRAHAM, David	August 2, 1981 Canadian Open Tied 5th	November 27, 1971 Sea Pines Open Tied 9th-\$780	9 yrs., 8 mo.	7
33-BEAN, Andy	Jan. 24, 1982 Phoenix Open Tied 4th	March 7, 1976 Citrus Open Tied 40th-\$760	5 yrs., 10 mos.	7
34-NELSON, Larry	April 11, 1982 Masters Tied 7th	Dec. 2, 1973 Disney World Open Tied 51st-\$356	8 yrs., 4 mos.	5
35-ROGERS, Bill	April 18, 1982 MONY T of C Tied 26th	Sept. 5, 1974 Southern Open Tied 21st-\$925	7 yrs., 7 mos.	4
36-MORGAN, GII	June 6, 1982 Kemper Open Tied 3rd	Dec. 2, 1973 Disney World Open Tied 11th-\$3,300	8 yrs., 6 mos.	4
37-STADLER, Craig	August 29, 1982 World Series of Gelf Winner	Aug. 22, 1976 Hartford Open Tied 50th-\$520	6 yrs.	7
38-COLBERT, Jim	Oct. 3, 1982 Texas Open Tied 14th	March 7, 1966 Pensacola Open Tied 68th-\$294	16 yrs., 7 mos.	6
39-STRANGE, Curtis	March 28, 1983 TPC Tied 8th	February 24, 1977 Inverrary Tied 63-\$443.75	6 yrs., 1 mo.	4
40-ZOELLER, Fuzzy	June 12, 1983 Westchester Tied 4th	February 3, 1975 Hawaiian Open Tied 14th-\$3,300	8 yrs., 4 mos.	5
41-GILDER, Bob	June 20, 1983 U.S. Open Tied 39th	January 15, 1976 Phoenix Open Winner-\$40,000	7 yrs., 5 mos.	6
42-PEETE, Calvin	August 28, 1983 World Series of Golf Tied 22nd	January 15, 1976 Phoenix Open Tied 60-\$380	7 yrs., 7 mos.	7
43-ELDER, Lee	Feb. 5, 1984 Bing Crosby Tied 17th	Jan. 14, 1968 Bing Crosby Tied 19th-\$960	16 yrs., 1 mo.	4
44-BURNS, George	March 18, 1984 Bay Hill Classic 2nd	Aug. 3, 1975 Westchester Classic Tied 21st-\$2,257.15	8 yrs., 7 mos.	2
45-HAAS, Jay	June 10, 1984 Westchester Classic Tied 2nd	Jan. 9, 1977 Phoenix Open Tied 58th-\$410	7 yrs., 5 mos.	5
46-LEVI, Wayne	July 15, 1984 Anheuser-Busch Classic 4th	June 26, 1977 Western Open Tied 33rd-\$1,056.66	7 yrs., 1 mo.	6

Million Dollar Winners (cont'd.)

NAME	DATE/EVENT/POSITION	FIRST MONEY	TIME ELAPSED	WINS
47-RENNER, Jack	August 12, 1984 Buick Open Tied 10th	July 10, 1977 Quad Cities Open Tied 6th-\$4,250	7 yrs., 1 mo.	2
48-HINKLE, Lon	Sept, 23. 1984 Panasonic Las Vegas Tied 10th	Nov. 27, 1972 Heritage Classic Tied 3rd-\$7,350	11 yrs., 10 mcs.	3
49-JACOBSEN, Peter	March 17, 1985 USF&G Classic Tied 2nd	January 23, 1977 Bing Crosby Tied 43rd-\$623	8 yrs., 2 mos.	3
50-SUTTON, Hal	April 21, 1985 Sea Pines Heritage Tied 3rd	January 31, 1982 Wickes-San Diego Tied 12th-\$6,075	3 yrs., 3 mos.	3
51-RODRIGUEZ, Chi Chi	May 12, 1985 Byron Nelson Tied 5th	February 15, 1959 Puerto Rico Open Tenth, -\$300	26 yrs., 3 mos.	8
52 – NORTH, Andy	June 16, 1985 U.S. Open Winner	January 7, 1973 Glen Campbell-L.A. Open Tied 54th-\$310	12 yrs., 5 mos.	3
53-KRATZERT, Bill	June 30, 1985 St. Jude Memphis Tied 7th	July 4, 1976 Milwaukee Open Tied 7th-\$3,549	9 yrs.	4
54-SIMPSON, Scott	August 4, 1985 Western Open Tied 22nd	January 28, 1979 San Diego Open Tied 10th-\$6,000	6 yrs., 7 mos.	2
55-MALTBIE, Roger	August 25, 1985 NEC World Series of Golf Winner	January 12, 1975 Phoenix Open Tied 69th-\$229	10 yrs., 7 mos.	5
56-THOMPSON, Leonard	September 1, 1985 B.C. Open Tied 18th	November 21, 1971 Azalea Open Tied 21st-\$343	13 yrs., 10 mos.	2

INDIVIDUAL PLAYOFF RECORDS

- \ARON, Tommy 0-4: 1963: Lost to Tony Lemz, Memphis Open Invit; Lost to Arnold Palmer, Cleveland Open. 1972: Lost to George Archer, L.A. Open; Lost to George Archer, Greensboro Open.
- IDAMS, John 0-1: 1982 Lost to Jay Haas, Hall of Fame Tournament.
- LLIN, Bud-1-0: 1971: Defeated Rod Funseth and Dave Eichelberger in Greater Greensboro Open.
- RCHER, George 4-3: 1965: Defeated Bob Charles in Lucky Internat'l Open. 1969: Lost to Jack Nicklaus, Kaiser Internat'l Open. 1970: Lost to George Knudson, Robinson Open. 1971: Defeated J. C. Snead, Lou Graham, Hartford Open. 1972: Defeated Tommy Aaron, Dave Hill, L.A. Open; Lost to Miller Barber, Tucson Open; Defeated Tommy Aaron, Greensboro Open.
- SAIRD, Butch 1-0: 1976: Defeated Miller Barber, San Antonio Texas Open.
- SARBER, Miller—3-4: 1964: Lost to Gary Player, Pensacola Open Invit. 1967: Defeated Gary Player, Oklahoma City Open. 1970: Defeated Bob Charles, Howie Johnson, New Orleans. 1972: Defeated George Archer, Tucson Open. 1973: Lost to Jack Nicklaus, New Orleans; Lost to Bert Greene, Liggett & Myers Open. 1976: Lost to Butch Baird, San Antonio Texas Open.
- 3ARR, Dave 1-0: 1981: Defeated Frank Conner, Woody Blackburn, Dan Halldorson, Victor Regalado, Quad Cities Open.
- 3EAN, Andy 2-3: 1981: Defeated Lee Trevino, Memphis Classic; Defeated Bill Rogers, Western Open. 1979: Lost to Lon Hinkle, Crosby. 1984: Lost to Bruce Lietzke, Honda Classic. Lost to Jack Nicklaus, Memorial.
- 3EARD, Frank—0-3: 1968; Lost to Jack Nicklaus, American Golf Classic. 1969: Lost to Larry Hinson, New Orleans. 1974; Lost to Johnny Miller, World Open.
- 3IES, Don-1-0: 1975: Defeated Hubert Green, Hartford Open.
- 3LACK, Ronnie 1-0: 1983: Defeated Sam Torrance, Southern Open.
- 3LACKBURN, Woody 2-1: 1976: Defeated Gay Brewer/Bobby Nichols, Walt Disney Team Championship with Bill Kratzert. 1981: Lost to Dave Barr, Quad Cities Open. 1985: Defeated Ron Streck, Isuzu Andy Williams San Diego Open.
- **3LACKMAR, Phil** 1-0: 1985: Defeated Jodie Mudd, Dan Pohl, Canon Sammy Davis, Jr.-Greater Hartford Open. **3LANCAS, Homero** 1-1: 1969: Lost to Larry Ziegler, Michigan Classic. 1972: Defeated Lanny Wadkins, Phoenix Open.
- 30ROS, Julius 4-5: 1952: Defeated Cary Middlecoff, World Championship of Golf. 1954: Defeated George Fazio, Carling's Open. 1958: Lost to Sam Snead, Dallas Open Invit. 1959: Lost to Jack Burke, Houston Classic. 1963: Defeated Arnold Palmer, Jacky Cupt, U.S.G.A Open; Lost to Arnold Palmer, Western Open. 1964: Defeated Doug Sanders, Greater Greensboro Open. 1969: Lost to Gene Littler, Greater Greensboro Open. 1975: Lost to Gene Littler, Westchester Classic.
- 3REWER, Gay 2-6: 1959: Lost to Arnold Palmer, West Palm Beach Open. 1965: Defeated Doug Sanders, Greater Seattle Open Invit; Defeated Bob Goalby, Hawaiian Open Invit. 1966: Lost to Jack Nicklaus, Masters; Lost to Arnold Palmer, Tournament of Champions. 1969: Lost to Dave Hill, IVB-Philadelphia Classic. 1974 Lost to Jim Colbert, American Golf Classic. 1976: Lost to Woody Blackburn/Bill Kratzert, Disney Team Championship.
- 3RITTON, BIII 0-1: 1982: Lost to Hal Sutton, Walt Disney World Golf Classic.
- 3ROWN, Pete 1-1: 1964: Lost to Billy Casper, Almaden Open Invit. 1970: Defeated Tony Jacklin, San Diego Open.
 3URNS, George 0-2: 1984: Lost to Gary Koch, Bay Hill Classic. 1985: Lost to Roger Maltbie, Manufacturers Hanover Westchester Classic.
- 3YMAN, Bob-1-0: 1979: Defeated John Schroeder, Bay Hill.
- CADLE, George 0-1: 1983: Lost to Morris Hatalsky, Greater Milwaukee Open.
- SALDWELL, Rex 0-2: 1983: Lost to Keith Fergus, Bob Hope Desert Classic; Lost to Bob Gilder, Phoenix Open.
- CASPER, Billy 8-8: Defeated Ken Venturi, Greater New Orleans. 1961: Lost to Jack Burke, Buick Open. 1964: Defeated Pete Brown, Jerry Steelsmith, Almaden Open Invit. 1965: Lost to Wes Ellis, San Diego Open; Defeated Johnny Pott, Insurance City Invit. 1966: Defeated Arnold Palmer, U.S. Open. 1967: Defeated Art Wall, Canadian Open; Defeated Al Geiberger, Carling World Open; Lost to Dudley Wysong, Hawaiian Open. 1968: Lost to Johnny Pott, Bing Crosby National Pro-Am. 1969: Lost to Jack Nicklaus, Kaiser. 1970: Defeated Hale Irwin, L.A. Open; Defeated Gene Littler, Masters. 1971: Lost to Bob Lunn, L.A. Open. 1972: Lost to Juan Rodriquez, Byron Nelson. 1975: Lost to Jack Nicklaus, World Open.
- CharLES, Bob 0-2: 1965: Lost to George Archier, Lucky International Open. 1970: Lost to Miller Barber, New Orleans
- CHEN, Tze-Chung 0-1: 1983: Lost to Fred Couples, Kemper Open.
- CLAMPETT, Bobby 0-2: 1981: Lost to John Cook, Crosby Pro-Am; Lost to Hale Irwin, Buick Open.
- COLBERT, Jim 2:0: 1974: Defeated Ray Floyd, Gay Brewer, Forrest Fezler, American Golf Classic. 1983: Defeated Fuzzy Zoeller, Colonial National Invitation.
- CONNER, Frank-0-2: 1981: Lost to Dave Barr, Quad Cities Open. 1982: Lost to Tom Watson, Heritage Classic.
- 200K, John 2-0: 1981: Defeated Hale Irwin, Bobby Clampett, Ben Crenshaw, Barney Thompson, Crosby Pro-Am. 1983 Defeated Johnny Miller, Canadian Open.
- COUPLES, Fred 1-0: 1983: Defeated Tze-Chung Chen, Barry Jaeckel, Gil Morgan, Scott Simpson, Kemper Open. COURTNEY. Chuck 0-1: 1972: Lost to DeWitt Weaver, Southern Open.

CRAMPTON, Bruce – 0-2: 1970: Lost to Gibby Gilbert, Houston Champions. 1974: Lost to Richie Karl, B.C. Open.
CRENSHAW, Ben – 0-5: 1978: Lost to Tom Watson, Bing Crosby National Pro-Am. 1979: Lost to Larry Nelson, Western; Lost to David Graham, PGA. 1981: Lost to John Cook, Crosby Pro-Am; Lost to Bill Rogers, Texas Open.

DEVLIN, Bruce - 0-3: 1968: Lost to Johnny Pott, Bing Crosby National Pro-Am. 1969: Lost to Bert Yancey, Atlanta Classic. 1972: Lost to David Graham, Cleveland Open.

DIEHL, Terry-0-1: 1976: Lost to Tom Kite, IVB-Bicentennial Golf Classic.

DOUGLASS, Dale – 0-3: 1968: Lost to Juan Rodriquez, Sahara Invitational. 1970: Lost to Don January, Jacksonville Open. 1971: Lost to Tom Weiskopf, Kemper Open.

EASTWOOD, Bob - 1-0: 1985: Defeated Payne Stewart, Byron Nelson Classic.

EDWARDS, Danny - 1-0: 1983: Defeated Morris Hatalsky, Miller High Life QCO.

EICHELBERGER, Dave – 1-1: 1971: Lost to Bud Allin, Greater Greensboro Open. 1981: Defeated Bob Murphy, Mark O'Meara, Tallahassee Open.

ELDER, Lee — 2-2: 1968: Lost to Jack Nicklaus, American Golf Classic. 1972: Lost to Lee Trevino, Hartford Open. 1974: Defeated Peter Oosterhuis, Monsanto Open. 1978: Defeated Lee Trevino; Greater Milwaukee Open.

ERSKINE, Randy-0-1: 1976: Lost to Ed Sabo, Buick Open.

FERGUS, Keith — 2-0: 1982: Defeated Raymond Floyd, Georgia-Pacific Atlanta Classic. 1983: Defeated Rex Caldwell, Bob Hope Desert Classic.

FEZLER, Forrest - 0-1: 1974: Lost to Jim Colbert, American Golf Classic

FINSTERWALD, Dow – 2-4: 1956: Lost to Doug Sanders, Canadian Open. 1957: Defeated Don Whitt, Tucson Open Invit. 1958: Lost to Art Wall, Rubber City Open. 1959: Lost to Art Wall, Buick Open; Defeated Don Fairfield, Kansas City Open Invit. 1962: Lost to Arnold Palmer, Masters:

FIORI, Ed – 2-0: 1979: Defeated Tom Weiskopf, Southern Open. 1982: Defeated Tim Kite, Bob Hope Desert Classic. FLECKMAN, Marty – 1-0: 1967: Defeated Jack Montgomery, Cajun Classic.

FLOYD, Ray – 4-8: 1969: Defeated Gardner Dickinson, Greater Jacksonville Open, 1971: Lost to Arnold Palmer, Bob Hope Desert Classic. 1973: Lost to Jack Nicklaus, Bing Crosby National Pro-Am. 1974: Lost to J m Colbert, American Golf Classic. 1975: Lost to J. C. Snead, Andy Williams San Diego Open, 1976: Defeated Jerry McGee, World Open. 1980: Defeated Jack Nicklaus, Doral. 1981: Lost to Bruce Lietzke, Andy Williams-San Diego Open; Defeated Barry Jaeckel, Curtis Strange, TPC. 1982: Lost to Keith Fergus, Georgia-Pacific Atlanta Classic: Lost to Craig Stadler, World Series of Golf. 1985: Lost to Roger Maltbie, Manufacturers Havover Westchester Classic.

FORD, Doug – 5-7: 1951: Lost to E. J. Harrison, Texas Open; Lost to Cary Middlecoff, Kansas City Open. 1952: Defeated Sam Snead, Jacksonville Open. 1953: Lost to Earl Steward, Greensboro Open. 1954: Defeated Marty Furgol, Greensboro Open. 1955: Lost to Henry Ransom, Rubber City Open; Lost to Ted Kroll, Philadelphia Daily News Open. 1956: Lost to Mike Fetchick, Western Open. 1957: Lost to Arnold Palmer, Rubber City Open; Defeated George Bayer, Gene Littler, Billy Maxwell, Western Open. 1961: Defeated Arnold Palmer, "500" Festival Open Invit. 1962: Defeated Joe Campbell, Bing Crosby National.

FOUGHT, John-1-0: 1979: Defeated Jim Simons, Buick

FUNSETH, Rod-0-1: 1971: Lost to Bud Allin, Greater Greensboro Open.

GARDNER, Buddy - 0-1: 1979: Lost to Bobby Walzel, Magnolia.

GEIBERGER, Al – 1-1: 1967: Lost to Billy Casper, Carling World Open. 1975: Defeated Gary Player, Tournament of Champions.

GILBERT, GIbby-1-0: 1970: Defeated Bruce Crampton, Houston Champions.

GILDER, Bob-1-0: 1983: Defeated Rex Caldwell, Johnny Miller, Mark O'Meara, Phoenix Open.

GOALBY, Bob – 2-1: 1962: Defeated Art Wall, Insurance City Open. 1965: Lost to Gay Brewer, Hawaiian Open Invit. 1969: Defeated Jim Wiechers, Robinson Open.

GRAHAM, David—2-1: 1972: Defeated Bruce Devlin, Cleveland Open; Lost to Lou Graham, Liggett & Myers Open. 1979: Defeated Ben Crenshaw, PGA.

GRAHAM, Lou – 3-1: 1971: Lost to George Archer, Hartford Open. 1972: Defeated Hale Irwin, _arry Ziegler, David Graham, Liggett & Myers Open. 1975: Defeated John Mahaffey, U.S. Open. 1979: Defeated Bobby Wadkins, Philadelphia.

GREEN, Hubert – 2-2: 1971: Defeated Don January, Houston Champions. 1975: Lost to Don Eies, Hartford Open. 1978: Defeated Bill Kratzert, Hawaiian Open; Lost to Gil Morgan, World Series of Golf.

HAAS, Jay-1-0: 1982: Defeated John Adams, Hall of Fame Tournament.

HALLBERG, Gary - 0-1: 1984: Lost to Gary Koch, Isuzu-Andy Williams San Diego Open.

HALLDORSON, Dan - 0-1: 1981: Lost to Dave Barr, Quad Cities Open.

HARRIS, Labron – 1-1: 1968: Lost to Bob Murphy, Philadelphia Golf Classic. 1971: Defeated Bert Yancey, Robinson Open.

HATALSKY, Morris – 1-1: 1983: Defeated George Cadle, Greater Milwaukee Open. Lost to Danny Edwards, Miller High Life QCO.

HAYES, Mark-0-2: 1979: Lost to Lon Hinkle, Crosby. 1981: Lost to Larry Nelson, Greater Greensboro.

HEARD, Jerry - 0-1: 1974: Lost to Bob Menne, Kemper Open.

HEBERT, Lionel – 1-1: 1956: Lost to Mike Fetchick, St. Petersburg Open. 1962: Defeated Gary Player, Gene Littler, Memphis Open Invit.

HILL, Dave – 4-2: 1961: Defeated Tommy Bolt, Bud Sullivan, Home of the Sun Open. 1963: Defeated Mike Souchak, Hot Springs Open. 1969: Defeated Gay Brewer, Tom Jacobs, R. H. Sikes, IVB-Philadelphia; Lost to Boo Lunn, Hartford Open. 1972: Lost to George Archer, L.A. Open. 1975: Defeated Rik Massengale, Sahara Invit.

HINKLE, Lon – 1-1: 1977: Lost to Ed Sneed, Tallahassee Open. 1979: Defeated Mark Hayes, Andy Bean, Crosby. HINSON, Larry – 1-1: 1969: Defeated Frank Beard, New Orleans. 1975: Lost to Don January, San Antonic-Texas. HISKEY, Babe – 1-0: 1965: Defeated Dudley Wysong, Cajun Classic.

IRWIN, Hale—3-4: 1970: Lost to Billy Casper, L.A. Open. 1972: Lost to Lou Graham, Miggett & Myers Open. 1976: Defeated Kermit Zarley, Florida Citrus Open; Lost to Roger Maltbie, Memorial. 1981: Lost to John Cook, Crosby Pro-Am; Defeated Bobby Clampett, Peter Jacobsen, Gil Morgan, Buick Open. 1984: Defeated Jim Nelford, Bing Crosby Pro-Am.

JACKLIN, Tony – 1-1: 1973: Lost to Pete Brown, San Diego Open. 1972: Defeated John Jacobs, Jacksonville Open.
JACOBSEN, Peter – 1-2: 1981: Lost to Hale Irwin, Buick Open. 1984: Defeated Payne Stewart, Colonial National Invitation. 1985: Lost to Curtis Strange, Honda CLassic.

JAECKEL, Barry – 1-2: 1978: Defeated Bruce Lietzke, Tallahassee Open. 1981: Lost to Ray Floyd, TPC. 1933: Lost to Fred Couples, Kemper Open.

JANUARY, Don — 3-5: 1956: Lost to Mike Fetchick, Western Open. 1961: Lost to Jerry Barber, PGA Championship. 1964: Lost to Chi Chi Rodriguez, Lucky Internat'l Open. 1967: Defeated Don Massengale, PGA Championship. 1969: Lost to Jack Nicklaus, Kaiser Internat'l. 1970: Defeated Dale Douglass, Jacksonville Open. 1971: Lost to Hubert Green, Houston Champions. 1975: Defeated Larry Hinson, San Antonio-Texas Open.

JENKINS, Tom-0-1: 1981: Lost to Bruce Lietzke, Williams-San Diego Open

JONES, Grier – 2-0: 1972: Defeated Bob Murphy, Hawaiian Open. Defeated Dave Marad, Robinson's Fall Classic, KARL, Richie – 1-0: 1974: Defeated Bruce Crampton, B.C. Open.

KITE, Tom –2-1: 1976: Defeated Terry Diehl, Philadelphia Classic. 1982: Lost to Ed Fiori, Bob Hope Desert Classic. Defeated Jack Nicklaus, Denis Watson, Bay Hill Classic.

KNUDSON, George — 4-0: 1962: Defeated Jim Ferree, Maracaibo Open Invit. 1963: Defeated Mason Rudolph, Portland Open Invit. 1964: Defeated Al Balding, Fresno Open Invit. 1970: Defeated George Archer, Robinson Open.

KOCH, Gary - 2-0: 1984: Defeated Gary Hallberg, Isuzu-Andy Williams San Diego Open. Defeated George Burns, Bay Hill Classic.

KRATZERT, BIII – 1-1: 1976: Defeated Gay Brewer/Bobby Nichols, Walt Disney Team Championship with Woody Blackburn, 1978: Lost to Hubert Green, Hawaiian Open.

LANGER, Bernhard - 1-0; 1985; Defeated Bobby Wadkins, Sea Pines Heritage Classic.

LEVI, Wayne – 2-1: 1980: Defeated Gil Morgan, Pleasant Valley Jimmy Fund. 1984: Lost to Jack Renner, Hawaiian Open. 1985: Defeated Steve Pate, Georgia-Pacific Atlanta Classic.

LIETZKE, Bruce — 4-2: 1977: Defeated Gene Littler, Tucson Open; Lost to Jack Nicklaus, Tournament of Champions. 1978: Lost to Barry Jaeckel, Tallahassee Open. 1981: Defeated Ray Floyd, Tom Jenkins, Andy Williams-San Diego Open; Defeated Tom Watson, Byron Nelson Classic. 1984: Defeated Andy Bean, Honda Classic.

LITTLER, Gene — 3-8: 1955: Defeated Stan Leonard, Labatt Open. 1956: Lost to Peter Thomson, Texas Internat! Open. 1957: Lost to Doug Ford, Western Open. 1960: Lost to Tommy Bolt, Memphis Open. 1962: Lost to Lionel Hebert, Memphis Open Invit. 1966: Lost to Joe Campbell, Tucson Open. 1969: Defeated Orville Moody, Julius Boros, Tom Weiskopf, Greater Greensboro Open. 1970: Lost to Billy Casper, Masters, 1975: Defeated Julius Boros, Westchester Classic. 1977: Lost to Bruce Lietzke, Tucson Open; Lost to Lanny Wadkins, PGA Championship.

LUNN, Bob-2-0: 1969: Defeated Dave Hill, Hartford Open. 1971: Defeated Billy Casper, L.A. Open.

McGEE, Jerry-0-1: 1976: Lost to Ray Floyd, World Open.

McLENDON, Mac-1-0: 1978: Defeated Mike Reid, Pensacola Open.

MAHAFFEY, John – 3-2: 1975: Lost to Lou Graham, U.S. Open. 1978: Defeated Tom Watson and Jerry Pate, PGA Championship. 1984: Defeated Jim Simons, Bob Hope Classic. 1985: Lost to Mark Wiebe, Anheuser-Busch Classic; Defeated Jodie Mudd, Texas Open.

MALTBIE, Roger – 2-0: 1976: Defeated Hale Irwin, Memorial Tournament. 1985: Defeated George Burns, Ray Floyd, Manufacturers Hanover Westchester Classic.

MARAD, Dave - 0-1: 1972: Lost to Grier Jones, Robinson's Fall Classic.

MARR, Dave — 2-0: 1961: Defeated Bob Rosburg, Jacky Cupit, Greater Seattle Open Invit. 1962: Defeated Jerry Steelsmith, Azalea Open.

MASSENGALE, Don-0-1: 1967: Lost to Don January, PGA Championship.

MASSENGALE, Rik-0-1: 1975: Lost to Dave Hill, Sahara Open

MAXWELL, Billy — 1-2: 1955: Lost to Bo Wininger, Baton Rouge Open. 1957: Lost to Doug Ford, Western Open. 1961: Defeated Ted Kroll, Insurance City Open Invit.

MENNE, Bob – 1-1: 1970: Lost to Lee Trevino, National Airlines Open. 1974: Defeated Jerry Heard, Kemper Open.
MILLER, Johnny – 1-5: 1972: Lost to Jack Nicklaus, Bing Crosby National Pro-Am. 1974: Defeated Frank Beard, Jack Nicklaus, Bob Murphy, World Open. 1979: Lost to Tom Watson, Hall of Fame. 1982: Lost to Tom Watson, Glen

Campbell Los Angeles Open. 1983: Lost to Bob Gilder, Phoenix Open. Lost to John Cook, Canadian Open. MITCHELL, Bobby - 1-0: 1972: Defeated Jack Nicklaus, Tournament of Champions.

MOODY, Orville – 0-2: 1969: Lost to Gene Littler, Greater Greensboro Open. 1973: Lost to Jack Nicklaus, Bing Crosby National Pro-Am.

MORGAN, Gil – 3-3: 1978: Defeated Hubert Green, World Series of Golf. 1979: Defeated Larry Nelson, Memphis. 1980: Lost to Wayne Levi, Pleasant Valley Jimmy Fund. 1981: Lost to Hale Irwin, Buick Open. 1983: Defeated Lanny Wadkins, Curtis Strange, Joe Garagiola-Tucson Open. Lost to Fred Couples, Kemper Open.

MUDD, Jodie – 0-2: 1985: Lost to Phil Blackmar, Canon Sammy Davis, Jr.-Greater Hartford Open; Lost to John Mahaffey, Texas Open.

MURPHY, Bob – 1-5: 1968: Defeated Labron Harris, Philadelphia Golf Classic. 1970: Lost to Lee Trevino, Tucson Open. 1972: Lost to Grier Jones, Hawaiian Open. 1973: Lost to Bobby Nichols, Westchester Classic. 1974: Lost to Johnny Miller, World Open. 1981: Lost to Dave Eichelberger, Tallahassee Open.

NELFORD, Jim-0-1: 1984: Lost to Hale Irwin, Bing Crosby Pro-Am.

NELSON, Larry – 2-1: 1979: Lost to Gil Morgan, Memphis; Defeated Ben Crenshaw, Western. 1981: Defeated Mark Hayes, Greater Greensboro.

NEWTON, Jack-1-0: 1978: Defeated Mike Sullivan, Buick-Goodwrench Open.

NICHOLS, Bobby - 2-3: 1961: Lost tc Eric Monti, Ontario Open. 1962: Defeated Dan Sikes, Jack Nicklaus, Houston Classic. 1973: Defeated Bob Murphy, Westchester Classic. 1975: Lost to J. C. Snead, Andy Williams San Diego Open. 1976: Lost to Woody Blackburn/Bill Kratzert, Walt Disney Team Championship.

NICKLAUS, Jack – 13-10: 1962: Lost to Bobby Nichols, Houston Classic; Defeated Arnold Palmer, U.S. Open. 1963: Defeated Gary Player, Palm Springs Golf Classic: Lost to Arnold Palmer, Western Open. 1965: Lost to Doug Sanders, Pensacola Open; Defeated Johnny Pott, Memphis Open. 1966: Defeated Tom Jacobs, Gay Brewer, Masters. 1968: Defeated Frank Beard, Lee Elder, American Golf Classic. 1969: Defeated George Archer, Billy Casper, Don January, Kaiser International. 1970: Defeated Arnold Palmer, Byron Nelson Classic. 1971: Lost to Gardner Dickinson, Atlanta Golf Classic; Lost to Lee Trevino, U.S. Open. 1972: Defeated Johnny Miller, Bing Crosby Pro-Am; Lost to Bobby Mitchell, Tournament of Champions. 1973: Defeated Orville Moody. Ray Floyd, Bing Crosby Pro-Am; Defeated Miller Barber, New Orleans. 1974: Lost to Johnny Miller, World Open. 1975: Lost to Tom Weiskopf, Canadian Open; Defeated Billy Casper, World Open. 1977: Defeated Bruce Lietzke, Tournament of Champions. 1980: Lost to Ray Floyd, Doral. 1982: Lost to Tim Kite, Bay Hill Classic. 1984: Defeated Andy Bean, Memorial.

NICOLETTE, Mike-1-0: 1983: Defeated Greg Norman, Bay Hill Classic

NORMAN, Greg – 0-3: 1983: Lost to Mike Nicolette, Bay Hill Classic. 1984: Lost to Fuzzy Zoeller, U.S. Open; Lost to Tom Watson, Western Open.

O'MEARA, Mark—0-2: 1981: Lost to Cave Eichelberger, Tallahassee Open. 1983: Lost to Bob Gilder, Phoenix Open. OGRIN, David—0-1: 1985: Lost to Hal Sutton, St. Jude Memphis Classic.

OOSTERHUIS, Peter - 0-1: 1974: Lost to Lee Elder, Monsanto Open.

PALMER, Arnold – 14-10: 1956: Defeated Ted Kroll, Insurance City Open. 1957: Defeated Doug Ford, Rubber City Open. 1958: Lost to Howie Johnson, Azalia Open Internatil. 1959: Defeated Gay Brewer, Peter Cooper, West Palm Beach Open Invit. 1960: Lost to Bill Collins, Houston Classic; Defeated Bill Collins, Jack Fleck, Insurance City Open. 1961: Defeated Al Balding, San Diego Open; Defeated Doug Sanders, Phoenix Open; Lost to Doug Ford. "500" Festival Open. 1962: Defeated Gary Player, Dow Finsterwald, Masters; Defeated Johnny Pott, Colonial Nattl Invit; Lost to Jack Nicklaus, U.S. Open. 1963: Defeated Paul Harney, Thunderbird Classic; Lost to Julius Boros, U.S. Open; Defeated Tommy Aaron, Torly Lema, Cleveland Open; Defeated Julius Boros, Jack Nicklaus, Western Open. 1964: Lost to Gary Player, Pensacola Open; Lost to Tony Lema, Cleveland Open. 1966: Lost to Doug Sanders, Bob Hope Desert Classic; Defeated Gay Brewer, Tournament of Champions; Lost to Billy Casper, U.S. Open. 1968: Defeated Deane Beman, Bob Hope Desert Classic. 1970: Lost to Jack Nicklaus, Byron Nelscn Golf Classic. 1971: Defeated Ray Floyd, Bob Hope Desert Classic.

PATE, Jerry – 1-2: 1977: Defeated Dave Stockton, Phoenix Open. 1978: Lost to John Mahaffey, PGA Championship. 1980: Lost to Doug Tewell, Heritage.

PATE, Steve - 0-1: 1985: Lost to Wayne Levi, Georgia-Pacific Atlanta Classic.

PLAYER, Gary—3-11: 1958: Lost to Sam Snead, Greenbrier Invit; Lost to Sam Snead, Dallas Cpen Invit. 1959: Lost to Don Whitt, Memphis Open Invit. 1961: Lost to Jay Hebert, American Golf Classic. 1962: Lost to Arnold Palmer, Masters; Lost to Lionel Hebert, Memphis Open. 1963: Lost to Jack Nicklaus, Palm Springs Golf Classic. 1964: Defeated Arnold Palmer, Miller Barber, Pensacola Open. 1965: Defeated Kel Nagle, U.S. Open. 1967: Lost to Miller Barber, Oklahoma City Open. 1968: Lost to Steve Reid, Azalea Open. 1971: Defeated Hal Lnderwood, Jackson-ville Open; Lost to Tom Weiskopf, Kemper Open. 1975: Lost to Al Geiberger, Torunament of Champions.

POHL, Dan – 0-2: 1982: Lost to Craig Stadler, Masters. 1985: Lost to Phil Blackmar, Canon Sammy Davis, Jr.-Greater Hartford Open.

REGALADO, Victor - 0-1: 1981: Lost to Dave Barr, Quad Cities Open.

REID, Mike - 0-2: 1978: Lost to Mac McLendon, Pensacola Open; 1985: Lost to Hal Sutton, Southwest Golf Classic.

RENNER, Jack-1-0: 1984: Defeated Wayne Levi, Hawaiian Open.

RODGERS, Phil - 0-1: 1965: Lost to Dick Hart, Azalea Open.

RODRIGUEZ, Chi Chi – 3-1: 1964: Defeated Don January, Lucky International Open. 1966: Lost to Jacky Cupit, Cajun Classic. 1968: Defeated Dale Douglass, Sahara Invit. 1972: Defeated Billy Casper, Byron Nelson Golf Classic.

ROGERS, Bill – 1-2: 1978: Lost to Andy Bean, Western Open. 1979: Lost to Tom Watson, Byron Nelson. 1981: Defeated Ben Crenshaw, Texas Open.

RUDOLPH, Mason - 0-1: 1963: Lost to George Knudson, Portland Open Invit.

SCHLEE, John - 0-1: 1973: Lost to Ed Sneed, Kaiser Open.

SCHROEDER, John-0-1: 1979: Lost to Bob Byman, Bay Hill

SHEARER, Bob-0-1: 1982: Lost to Ed Sneed, Michelob-Houston Open.

SIFFORD, Charles – 2-0: 1957: Defeated Eric Monti, Long Beach Open. 1969: Defeated Harold Henning, L.A. Open. SIKES, Dan – 0-2: 1962: Lost to Bobby Nichols, Houston Classic. 1973: Lost to Lanny Wadkins, Byron Nelson Classic.

SIKES, R. H. – 0-1: 1969: Lost to Dave Hill, IVE-Philadelphia Classic.
SIMONS, Jim – 0-3: 1979: Lost to John Fought, Buick. 1980: Lost to Howard Twitty, Hartford. 1984: Lost to John Mahaffey, Bob Hope Classic.

SIMPSON, Scott - 0-1: 1983: Lost to Fred Couples, Kemper Open.

SNEAD, Sam — 8-6: 1945: Defeated Byron Nelson, Gulfport Open; Lost to Byron Nelson, Charlotte Open. 1947: Lost to Lew Worsham, U.S. Open. 1949: Defeated Lloyd Mangrum, Greater Greensboro Open. 1950: Defeated Ben Hogan, L.A. Open; Tied with Jack Burke, Dale Douglass, Smiley Quick, Crosby Pro-Am (no playoff, equal money); Lost to Jim Ferrier, St. Paul Open. 1952: Lost by forfeit to Doug Ford, Jacksonville Open. 1953: Lost to Earl Steward, Greensboro Open. 1954: Defeated Ben Hogan, Masters. 1955: Defeated Tommy Bolt, Miami Beach Open. 1956: Defeated Fred Wampler, Greensboro Open. 1958: Defeated Gary Player, Greenbrier Invit; Defeated Gary Player, Julius Boros, John McMullin, Dallas Open Invit; Lost to George Bayer, Havana International.

SNEED Ed—3-1: 1973: Defeated John Schlee, Ka.ser International Open. 1977: Defeated Lon Hinkle, Tallahassee Open. 1979: Lost to Fuzzy Zoeller, Masters. 1982: Defeated Bob Shearer, Michelob-Houston Open.

STADLER, Craig — 2-1: 1982: Defeated Dan Pohl, Masters; Defeated Raymond Floyd, World Series of Golf. 1985: Lost to Lanny Wadkins, Bob Hope Classic.

STEWART, Payne — 0-2: 1984: Lost to Peter Jacobsen, Colonial National Invitation. 1985: Lost to Bob Eastwood, Byron Nelson CLassic.

STILL, Ken-1-0: 1970: Defeated Bert Yancey, Lee Trevino, Kaiser International Open.

STOCKTON, Dave - 0-1: 1977: Lost to Jerry Pate, Phoenix Open.

STRANGE, Curtis – 2-2: 1980: Defeated Lee Trevino, Houston. 1981; Lost to Ray Floyd, TPC. 1983: Lost to Gil Morgan, Joe Garagiola-Tucson Open. 1985: Defeated Peter Jacobsen, Hohda Classic.

STRECK, Ron-0-1: 1985: Lost to Woody Blackburn, Isuzu-Andy Williams San Diego Open.

SULLIVAN, Mike – 0-2: 1978: Lost to Jack Newton, Buick-Goodwrench Open. 1981: Lost to J. C. Snead, Southern Open. SUTTON, Hal – 3-0: 1982: Defeated Bill Britton, Walt Disney World Golf Classic. 1985: Defeated David Ogrin, St. Jude Memphis Classic; Defeated Mike Reid, Southwest Golf Classic.

TEWELL, Doug-1-0: 1980: Defeated Jerry Pate, Heritage.

THOMPSON, Barney - 0-1: 1981: Lost to John Cook, Crosby Pro-Am.

THORPE, Tim-0-1: 1985: Lost to Scott Verplank, Western Open.

TREVINO, Lee – 5-5: 1970: Defeated Bob Murphy, Tucson Open; Defeated Bob Menne, National Airlines Open; Lost to Ken Still, Internat'i Open. 1971: Defeated Jack Nicklaus, U.S. Open; Lost to Tom Weiskopf, Kemper Open; Defeated Art Wall, Canadian Open. 1972: Defeated Lee Elder, Hartford Open. 1978: Lost to Andy Bean, Memphis Classic; Lost to Lee Elder, Greater Milwaukee Open. 1980: Lost to Curtis Strange, Houston.

TWITTY, Howard - 1-0: 1980: Defeated Jim Simons, Hartford.

VALENTINE, Tommy-0-1: 1981: Lost to Tom Watson, Atlanta Classic

VERPLANK, Scott - 1-0: 1985: Defeated Jim Thorpe, Western Open.

WADKINS, Bobby – 0-2: 1979: Lost to Lou Graham, Philadelphia. 1985: Lost to Bernhard Langer, Sea Pines Heritage Classic.

WADKINS, Lanny — 3-2: 1972: Lost to Homero Blancas, Phoenix Open. 1973: Defeated Dan Sikes, Byron Nelson Golf Classic. 1977: Defeated Gene Littler, PGA Championship. 1983: Lost to Gil Morgan, Joe Garagiola-Tucson Open. 1985: Defeated Craig Stadler, Bob Hope Chassic.

WALL, Art – 6-5: 1953: Lost to Earl Steward, Greensboro Open; Defeated Cary Middlecoff, Fort Wayne Open. 1956: Defeated Bill Trombley, Gardner Dickinson, Fort Wayne Open. 1958: Defeated Jack Burke, Bob Rosburg, Eastern Open Invit; Defeated Dow Finsterwald, Rubber City Open. 1959: Defeated Dow Finsterwald, Buick Open. 1960: Lost to Stan Leonard, Western Open. 1962: Lost to Bob Goalby, Insurance City Open. 1964: Defeated Jay Dolan, Puerto Rico Open. 1967: Lost to Billy Casper, Canadian Open. 1971: Lost to Lee Trevino, Canadian Open.

WATSON, Denis - 0-1: 1982: Lost to Tom Kite, Bay Hill Classic.

WATSON, Tom—8-3: 1978: Defeated Ben Crenshaw, Bing Crosby National Pro-Am; Lost to John Mahaffey, PGA Championship. 1979: Lost to Fuzzy Zoeller, Masters; Defeated Bill Rogers, Byron Nelson; Defeated Johnny Miller, Hall of Fame. 1980: Defeated D. A. Weibring, San Diego. 1981: Lost to Bruce Lietzke, Byron Nelson Classic; Defeated Tommy Valentine, Atlanta Classic. 1982: Defeated Johnny Miller, Glen Campbell, Los Angeles Open; Defeated Frank Conner, Heritage Classic. 1984: Defeated Greg Norman, Western Open.

WEAVER, DeWitt-1-0: 1972: Defeated Chuck Courtney, Southern Open.

WEIBRING, D. A.-0-1: 1980: Lost to Tom Watson, San Diego.

WEISKOPF, Tom—2-3: 1966: Lost to Doug Sanders, Greensboro Open. 1969: Lost to Gene Littler, Greater Greensboro Open. 1971: Defeated Dale Doug ass, Gary Player, Lee Trevino, Kemper Open. 1975: Defeated Jack Nicklaus, Canadian Open. 1979: Lost to Ed Fiori, Southern.

WIEBE, Mark-1-0: 1985: Defeated John Mahaffey, Anheuser-Busch Classic.

WIECHERS, Jim-0-1: 1969: Lost to Bob Goalby, Robinson Open.

YANCEY, Bert - 2-2: 1969: Defeated Bruce Devlin, Atlanta Classic. 1970: Lost to Ken Still, Kaiser Internat'l. 1971: Lost to Labron Harris, Robinson Open. 1972: Defeated Tom Ulozas, American Golf Classic.

ZARLEY, Kermit - 0-1: 1976: Lost to Hale Irwin, Florida Citrus Open.

ZIEGLER, Larry—1-1: 1969: Defeated Homero Blancas, Michigan Golf Classic. 1972: Lost to Lou Graham, Liggett & Myers Open.

ZOELLER, Fuzzy – 2-1: 1979: Defeated Ed Sneed and Tom Watson, Masters. 1983: Lost to Jim Colbert, Colonial National Invitation. 1984: Defeated Greg Norman, U.S. Open.

PAST WINNERS OF PGA TOUR EVENTS

BOB HOPE	1964 Jack Nic	klaus 271 1960	D. Finsterwald280
CHRYSLER CLASSIC		seth274 1961	
OTHER DEADOID		Nysong 278 1962	
Year Winner Score		oros 272 1963	
1960 Arnold Palmer338		Knudson 272 1964	
1961 Billy Maxwell 345			
1962 Arnold Palmer 342			
1963 *Jack Nicklaus 345		uglass 271 1966	
1964 *Tommy Jacobs 348		arber261 1967	
1965 Billy Casper 348		Blancas 273 1968	
			*Charles Sifford 276
1966 *Doug Sanders 349		Miller 271 1970	
1967 Tom Nieporte 349		Miller 260 1971	
1968 *Arnold Palmer 348			*George Archer 270
1969 Billy Casper 345		te277 1973	
1970 Bruce Devlin 339	1978 Miller Ba	arber 272 1974	
1971 *Arnold Palmer 342	1979 ‡Ben Cre	nshaw 199 1975	Pat Fitzsimons 275
1972 Bob Rosburg 344	1980 Jeff Mito	hell 272 1976	Hale Irwin 272
1973 Arnold Palmer343	1981 David G	raham 268 1977	Tom Purtzer 273
1974 Hubert Green 341	1982 Lanny W	/adkins 263 1978	Gil Morgan 278
1975 Johnny Miller 339	1983 *Bob Gild	der 271 1979	Lanny Wadkins276
1976 Johnny Miller 344	1984 Tom Pur	tzer 268 1980	Tom Watson 276
1977 Rik Massengale 337	1985 Calvin P	eete 270 1981	Johnny Miller 270
1978 Bill Rogers	,	1982	
1979 John Mahaffey 343		1983	
1980 Craig Stadler 343	LOS ANGE	LES OPEN 1984	
1981 Bruce Lietzke 335	Year Winner	Score 1985	
1982 *Ed Fiori			
1983 *Keith Fergus 335		ooper 279	T DEDDI E
1984 *John Mahaffey 340			AT PEBBLE
1985 *Lanny Wadkins 333		ith 284 BEA	ACH PRO-AM
	tooo Man Con	AL 200	
		ith 285	
PHOENIX OPEN	1930 Densmo	ith285 re Shute296 Year	Winner Score
PHOENIX OPEN	1930 Densmo 1931 Ed Dudl	ith 285 re Shute 296 Year ey 285 1937	Winner Score Sam Snead 68
PHOENIX OPEN Year Winner Score	1930 Densmo 1931 Ed Dudl 1932 Mac Sm	ith 285 re Shute 296 Year ey 285 1937 ith 281 1938	Winner Score Sam Snead
PHOENIX OPEN Year Winner Score 1935 Ky Laffoon281	1930 Densmo 1931 Ed Dudl 1932 Mac Sm 1933 Craig W	ith 285 re Shute 296	Winner Score Sam Snead .68 Sam Snead .139 Dutch Harrison .138
PHOENIX OPEN Year Winner Score 1935 Ky Laffoon	1930 Densmo 1931 Ed Dudl 1932 Mac Sm 1933 Craig W 1934 Mac Sm	ith 285 re Shute 296 vear ey 285 1937 ith 281 1938 ood 281 1939 ith 280 1940	WinnerScoreSam Snead.68Sam Snead.139Dutch Harrison.138Ed Oliver.135
PHOENIX OPEN Year Winner Score 1935 Ky Laffoon 281 1936- 1938 No Tournaments	1930 Densmo 1931 Ed Dudl 1932 Mac Sm 1933 Craig W 1934 Mac Sm 1935 *Vic Ghea	ith 285 re Shute 296 ey 285 1937 ith 281 1938 ood 281 1939 ith 280 1940 zzi 285 1941	Winner Score Sam Snead 68 Sam Snead 139 Dutch Harrison 138 Ed Oliver 135 Sam Snead 136
PHOENIX OPEN Year Winner Score 1935 Ky Laffoon	1930 Densmo 1931 Ed Dudl 1932 Mac Sm 1933 Craig W 1934 Mac Sm 1935 *Vic Gheat 1936 Jimmy F	ith 285 re Shute 296 ey 285 1937 ith 281 1938 ood 281 1938 ith 280 1940 zzi 285 1941 dines 280 1942	Winner Score Sam Snead 68 Sam Snead 139 Dutch Harrison 138 Ed Oliver 135 Sam Snead 136 Tie-Lloyd Mangrum
PHOENIX OPEN Year Winner Score 1935 Ky Laffoon . 281 1936- . 281 1938 No Tournaments 1939 Byron Nelson . 198 1940 Ed Oliver . 205	1930 Densmo 1931 Ed Dudl 1932 Mac Sm 1933 Craig W 1934 Mac Sm 1935 Vic Ghe: 1936 Jimmy F 1937 Harry Co	ith 285 re Shute 296 ey 285 1937 ith 281 1938 oood 281 1938 ith 280 1940 zzi 285 1941 dines 280 1942 ooper 274	WinnerScoreSam Snead68Sam Snead139Dutch Harrison138Ed Oliver135Sam Snead136Tie-Lloyd Mangrum Leland Gibson133
PHOENIX OPEN Year Winner Score 1935 Ky Laffoon 281 1936- 1938 No Tournaments 1939 Byron Nelson 198 1940 Ed Oliver 205 1941-	1930 Densmo 1931 Ed Dudl 1932 Mac Sm 1933 Craig W 1934 Mac Sm 1935 *Vic Ghez 1936 Jimmy F 1937 Harry Co 1938 Jimmy T	ith 285 re Shute 296 ey 285 1937 ith 281 1938 ood 281 1939 ith 280 1940 zzi 285 1941 lines 280 1942 copper 274 homson 273 1943	WinnerScoreSam Snead68Sam Snead139Dutch Harrison138Ed Oliver135Sam Snead136Tie-Lloyd Mangrum Leland Gibson133
PHOENIX OPEN Year Winner Score 1935 Ky Laffoon 281 1936- 1938 No Tournaments 1939 Byron Nelson 198 1940- Ed Oliver 205 1941- 1943 No Tournament	1930 Densmo 1931 Ed Dudl 1932 Mac Sm 1933 Craig W 1934 Mac Sm 1935 *Vic Gyb- 1936 Jimmy T 1938 Jimmy T 1939 Jimmy D	ith 285 re Shute 296 ey 285 1938 ood 281 1939 ith 280 1940 zzi 285 1941 dines 280 1942 copper 274 homson 273 1943 Demaret 274 1946	Winner Score Sam Snead .68 Sam Snead .139 Dutch Harrison .138 Ed Oliver .135 Sam Snead .136 Tie-Lloyd Mangrum Leland Gibson .133 No Tournaments
PHOENIX OPEN Year Winner Score 1935 Ky Laffoon 281 1936 1938 No Tournaments 1939 Byron Nelson 198 1940 Ed Oliver 205 1941- 1943 No Tournament 1944 *H. McSpaden 273	1930 Densmo 1931 Ed Dudl 1932 Mac Sm 1933 Craig W 1934 Mac Sm 1935 *Vic Ghe. 1936 Jimmy I 1937 Jimmy I 1939 Jimmy I 1940 Lawson	ith 285 re Shute 296 ey 285 1937 ith 281 1938 ood 281 1939 ith 280 1940 zzi 285 1941 dines 280 1942 coper 274 homson 273 1943 Demaret 274 1946 Little 282 1947	Winner Score Sam Snead .68 Sam Snead .139 Dutch Harrison .138 Ed Oliver .135 Sam Snead .136 Tie-Lloyd Mangrum Leland Gibson .133 No Tournaments Tie-Ed Furgol
PHOENIX OPEN Year Winner Score 1935 Ky Laffoon 281 1936- 1938 No Tournaments 1939 Byron Nelson 198 1940 Ed Oliver 205 1941- 1943 No Tournament 1944 *H. McSpaden 273 1945 Byron Nelson 274	1930 Densmo 1931 Ed Dudl 1932 Mac Sm 1933 Craig W 1934 Mac Sm 1935 *Vic Ghe: 1936 Jimmy I 1937 Harry Ct 1938 Jimmy I 1939 Jimmy I 1939 Lawson 1941 Johnny	ith 285 re Shute 296 ey 285 1937 ith 281 1938 ood 281 1939 ith 280 1940 zzi 285 1941 dines 280 1942 oopper 274 homson 273 1943 Demaret 274 1946 Little 282 1947 Bulla 281	Winner Score Sam Snead
PHOENIX OPEN Year Winner Score 1935 Ky Laffoon 281 1936- 1938 No Tournaments 1939 Byron Nelson 198 1940 Ed Oliver 205 1941- 1943 No Tournament 1944 *H. McSpaden 273 1945 Byron Nelson 274 1946 *Ben Hogan 273	1930 Densmo 1931 Ed Dudl 1932 Mac Sm 1933 Craig W 1934 Mac Sm 1935 *Vic Ghe: 1936 Jimmy I 1937 Harry Ct 1938 Jimmy I 1939 Jimmy I 1939 Lawson 1941 Johnny	ith 285 re Shute 296 vear ey 285 1937 ith 281 1938 ood 281 1939 ith 280 1940 zzi 285 1941 dines 280 1942 ooper 274 homson 273 1943 Demaret 274 1947 Bulla 281 gan 282 1948	Winner Score Sam Snead 68 Sam Snead 139 Dutch Harrison 138 Ed Oliver 135 Sam Snead 136 Tie-Lloyd Mangrum Leland Gibson 133 No Tournaments Tie-Ed Furgol George Fazio 213 Lloyd Mangrum 205
PHOENIX OPEN Year Winner Score 1935 Ky Laffoon 281 1936- 1938 No Tournaments 1939 Byron Nelson 198 1940 Ed Oliver 205 1941- 1943 No Tournament 1944 *H. McSpaden 273 1945 Byron Nelson 274	1930 Densmo 1931 Ed Dudl 1932 Mac Sm 1933 Craig W 1934 Mac Sm 1935 *Vic Ghe: 1936 Jimmy F 1937 Harry Ci 1938 Jimmy T 1939 Jimmy D 1940 Lawson 1941 Johnny 1942 *Ben Hog	ith 285 re Shute 296 ey 285 re Shute 296 fey 285 ith 281 good 282	Winner Score Sam Snead 68 Sam Snead 139 Dutch Harrison 138 Ed Oliver 135 Sam Snead 136 Tie-Lloyd Mangrum Leland Gibson 133 No Tournaments Tie-Ed Furgol George Fazio 213 Lloyd Mangrum 205 Ben Hogan 208
PHOENIX OPEN Year Winner Score 1935 Ky Laffoon 281 1936- 1938 No Tournaments 1939 Byron Nelson 198 1940 Ed Oliver 205 1941- 1943 No Tournament 1944 *H. McSpaden 273 1945 Byron Nelson 274 1946 *Ben Hogan 273	1930 Densmo 1931 Ed Dudl 1932 Mac Sm 1933 Craig W 1934 Mac Sm 1935 *Vic Ghe: 1936 Jimmy F 1937 Harry Ci 1938 Jimmy I 1939 Jimmy I 1940 Lawson 1941 Johnny 1942 *Ben Hot 1943 No Tour	ith 285 re Shute 296 vear ey 285 1937 ith 281 1938 ood 281 1939 ith 280 1940 zzi 285 1941 dines 280 1942 ooper 274 homson 273 1943 Demaret 274 1946 Little 282 1947 gan 282 1948	Winner Score Sam Snead .68 Sam Snead .139 Dutch Harrison .138 Ed Oliver .135 Sam Snead .136 Tie-Lloyd Mangrum Leland Gibson .133 No Tournaments Tie-Ed Furgol George Fazio .213 Lloyd Mangrum .205 Ben Hogan .208 Tie-Sam Snead .208 .208
PHOENIX OPEN Year Winner Score 1935 Ky Laffoon 281 1936- 1938 No Tournaments 1939 Byron Nelson 198 1940 Ed Oliver 205 1941- 1943 No Tournament 1944 *H. McSpaden 273 1945 Byron Nelson 274 1946 *Ben Hogan 273 1947 Ben Hogan 270	1930 Densmo 1931 Ed Dudl 1932 Mac Sm 1933 Craig W 1934 Mac Sm 1935 *Vic Ghe: 1936 Jimmy F 1937 Harry Ci 1938 Jimmy T 1939 Jimmy D 1940 Lawson 1941 Johnny 1942 *Ben Hog 1943 No Tour 1944 H. McSp	ith 285 re Shute 296 vear ey 285 1937 ith 281 1938 ood 281 1939 ith 280 1940 zzi 285 1941 dines 280 1942 copper 274 homson 273 1943 Demaret 274 1946 Little 282 1947 gan 282 1948 nament 1949	Winner Score Sam Snead .68 Sam Snead .139 Dutch Harrison .138 Ed Oliver .135 Sam Snead .136 Tie-Lloyd Mangrum Leland Gibson .133 No Tournaments Tie-Ed Furgol George Fazio .213 Lloyd Mangrum .205 Ben Hogan .208 Tie-Sam Snead Jack Burke, Jr.
PHOENIX OPEN Year Winner Score 1935 Ky Laffoon 281 1936- 1938 No Tournaments 1939 Byron Nelson 198 1940 Ed Oliver 205 1941- 1943 No Tournament 1944 *H. McSpaden 273 1945 Byron Nelson 274 1946 *Ben Hogan 273 1947 Ben Hogan 270 1948 Bobby Locke 268	1930 Densmo 1931 Ed Dudl 1932 Mac Sm 1933 Craig W 1934 Mac Sm 1935 *Vic Ghe: 1936 Jimmy I 1937 Harry Ci 1938 Jimmy I 1939 Jimmy I 1940 Lawson 1941 Johnny 1942 *Ben Hot 1943 No Tour 1944 H. McSr 1945 Sam Sn 1946 Byron N	ith 285 re Shute 296 ey 285 1937 ith 281 1938 ood 281 1939 ith 280 1940 zzi 285 1941 dines 280 1942 coper 274 homson 273 1943 Demaret 274 1946 Little 282 1947 Bulla 281 gan 282 1948 nament 1949 oaden 278 1950 ead 283 lelson 284	Winner Score Sam Snead .68 Sam Snead .139 Dutch Harrison .138 Ed Oliver .135 Sam Snead .136 Tie-Lloyd Mangrum Leland Gibson .133 No Tournaments Tie-Ed Furgol George Fazio .213 Lloyd Mangrum .205 Ben Hogan .208 Tie-Sam Snead Jack Burke, Jr. Smiley Quick
PHOENIX OPEN Year Winner Score 1935 Ky Laffoon 281 1936- 1938 No Tournaments 1939 Byron Nelson 198 1940 Ed Oliver 205 1941- 1943 No Tournament 1944 *H. McSpaden 273 1945 Byron Nelson 274 1946 *Ben Hogan 273 1947 Ben Hogan 270 1948 Bobby Locke 268 1949 *Jimmy Demaret 278	1930 Densmo 1931 Ed Dudl 1932 Mac Sm 1933 Craig W 1934 Mac Sm 1935 *Vic Ghe: 1936 Jimmy F 1937 Harry Ci 1938 Jimmy I 1939 Jimmy I 1940 Lawson 1941 Johnny 1942 *Ben Hog 1943 No Tour 1944 H. McSp 1945 Sam Sm 1946 Byron N 1947 Ben Hog	ith 285 re Shute 296 vex 285 re Shute 296 yex 285 gex 285 gex 281 gex 285 gex 284 gex 285 gex	Winner Score Sam Snead
PHOENIX OPEN Year Winner Score 1935 Ky Laffoon 281 1936- 1938 No Tournaments 1939 Byron Nelson 198 1940 Ed Oliver 205 1941- 1943 No Tournament 1944 *H. McSpaden 273 1945 Byron Nelson 274 1946 *Ben Hogan 270 1948 Bobby Locke 268 1949 *Jimmy Demaret 278 1950 Jimmy Demaret 269 1951 Lew Worsham 272 1952 Lloyd Mangrum 274	1930 Densmo 1931 Ed Dudl 1932 Mac Sm 1933 Craig W 1934 Mac Sm 1935 *Vic Ghe: 1936 Jimmy F 1937 Harry Ci 1938 Jimmy I 1939 Jimmy I 1940 Lawson 1941 Johnny 1942 *Ben Hog 1943 No Tour 1944 H. McSp 1945 Sam Sm 1946 Byron N 1947 Ben Hog	ith 285 re Shute 296 ey 285 1937 ith 281 1938 ood 281 1939 ith 280 1940 zzi 285 1941 dines 280 1942 coper 274 homson 273 1943 Demaret 274 1946 Little 282 1947 Bulla 281 gan 282 1948 nament 1949 oaden 278 1950 ead 283 lelson 284	Winner Score Sam Snead
PHOENIX OPEN Year Winner Score 1935 Ky Laffoon 281 1936- 1938 No Tournaments 1939 Byron Nelson 198 1940 Ed Oliver 205 1941- 1943 No Tournament 1944 *H. McSpaden 273 1945 Byron Nelson 274 1946 *Ben Hogan 270 1948 Bobby Locke 268 1949 *Jimmy Demaret 278 1950 Jimmy Demaret 269 1951 Lew Worsham 272 1952 Lloyd Mangrum 274	1930 Densmo 1931 Ed Dudl 1932 Mac Sm 1933 Craig W 1934 Mac Sm 1935 Vic Ghe: 1936 Jimmy F 1937 Harry Ci 1938 Jimmy T 1939 Jimmy E 1940 Lawson 1941 Johnny 1942 *Ben Hot 1943 No Tour 1944 H. McSr 1945 Sam Sn 1946 Byron N 1947 Ben Hot 1948 Ben Hot 1949 Lloyd M	ith 285 re Shute 296 rey 285 1937 rey 281 1938 ood 281 1939 rith 280 1940 zzi 285 1941 flines 280 1942 oooper 274 homson 273 1943 Demaret 274 1946 Little 282 1947 Bulla 281 gan 282 1948 nament 1949 oaden 278 1950 ead 283 relson 284 gan 280 gan 280 gan 275 1951 angrum 284 1952	Winner Score Sam Snead 68 Sam Snead 139 Dutch Harrison 138 Ed Oliver 135 Sam Snead 136 Tie-Lloyd Mangrum Leland Gibson 133 No Tournaments Tie-Ed Furgol George Fazio 213 Lloyd Mangrum 205 Ben Hogan 208 Tie-Sam Snead Jack Burke, Jr. Smilley Quick Dave Douglas 214 Byron Nelson 209 Jimmy Demaret 145
PHOENIX OPEN Year Winner Score 1935 Ky Laffoon 281 1936- 1938 No Tournaments 1939 Byron Nelson 198 1940 Ed Oliver 205 1941- 1943 No Tournament 1944 *H. McSpaden 273 1945 Byron Nelson 274 1946 *Ben Hogan 273 1947 Ben Hogan 270 1948 Bobby Locke 268 1949 *Jimmy Demaret 278 1950 Jimmy Demaret 269 1951 Lew Worsham 272 1952 Lloyd Mangrum 274 1953 Lloyd Mangrum 272	1930 Densmo 1931 Ed Dudl 1932 Mac Sm 1933 Craig W 1934 Mac Sm 1935 *Vic Ghe: 1936 Jimmy F 1937 Harry Ci 1938 Jimmy T 1939 Jimmy E 1940 Lawson 1941 Johnny 1942 *Ben Hog 1943 No Tour 1944 H. McSp 1945 Sam Sn 1946 Byron N 1947 Ben Hog 1948 Ben Hog 1949 Lloyd M 1950 *Sam Sn 1949 Lloyd M	ith 285 re Shute 296 re Shute 296 rey 285 1937 ith 281 1938 ood 281 1939 ith 280 1940 zzi 285 1941 dines 280 cooper 274 homson 273 Demaret 274 homson 273 Demaret 274 Little 282 1947 Bulla 281 gan 282 nament 282 nament 1948 ead 283 lelson 284 gan 280 gan 280 gan 275 angrum 284 ead 284 1952 ead 280 1953	Winner Score Sam Snead .68 Sam Snead .139 Dutch Harrison .138 Ed Oliver .135 Sam Snead .136 Tie-Lloyd Mangrum Leland Gibson .133 No Tournaments Tie-Ed Furgol .203 George Fazio .213 .209 Lloyd Mangrum .208 Tie-Sam Snead .208 Jack Burke, Jr. .5miley Quick Dave Douglas .214 Byron Nelson .209 Jimmy Demaret .145 Lloyd Mangrum .204
PHOENIX OPEN Year Winner Score 1935 Ky Laffoon 281 1936- 1938 No Tournaments 1939 Byron Nelson 198 1940 Ed Oliver 205 1941- 1943 No Tournament 1944 *H. McSpaden 273 1945 Byron Nelson 274 1946 *Ben Hogan 270 1948 Bobby Locke 268 1949 *Jimmy Demaret 278 1950 Jimmy Demaret 269 1951 Lew Worsham 272 1952 Lloyd Mangrum 274	1930 Densmo 1931 Ed Dudl 1932 Mac Sm 1933 Craig W 1934 Mac Sm 1935 *Vic Ghe: 1936 Jimmy F 1937 Harry Ci 1938 Jimmy T 1939 Jimmy E 1940 Lawson 1941 Johnny 1942 *Ben Hog 1943 No Tour 1944 H. McSp 1945 Sam Sn 1946 Byron N 1947 Ben Hog 1948 Ben Hog 1949 Lloyd M 1950 *Sam Sn 1949 Lloyd M	ith 285 re Shute 296 re Shute 296 rey 285 1937 ith 281 1938 ood 281 1939 ith 280 1940 zzi 285 1941 dines 280 cooper 274 homson 273 Demaret 274 homson 273 Demaret 274 Little 282 1947 Bulla 281 gan 282 nament 282 nament 1948 ead 283 lelson 284 gan 280 gan 280 gan 275 angrum 284 ead 284 1952 ead 280 1953	Winner Score Sam Snead 68 Sam Snead 139 Dutch Harrison 138 Ed Oliver 135 Sam Snead 136 Tie-Lloyd Mangrum Leland Gibson 133 In No Tournaments 136 Tie-Ed Furgol George Fazio 213 Lloyd Mangrum 205 Ben Hogan 208 Tie-Sam Snead Jack Burke, Jr. Smiley Quick Dave Douglas 214 Byron Nelson 209 Jimmy Demaret 145 Elloyd Mangrum 204 Dutch Harrison 210
PHOENIX OPEN Year Winner Score 1935 Ky Laffoon 281 1936- 1938 No Tournaments 1939 Byron Nelson 198 1940- Ed Oliver 205 1941- 1943 No Tournament 1944- H. McSpaden 273 1945- Byron Nelson 274 1946- *Ben Hogan 273 1947- Ben Hogan 270 1948- Bobby Locke 268 1949- *Jimmy Demaret 278 1950- Jimmy Demaret 269 1951- Lew Worsham 272 1952- Lloyd Mangrum 274 1953- Lloyd Mangrum 272 1954- *Ed Furgol 272	1930 Densmo 1931 Ed Dudl 1932 Mac Sm 1933 Craig W 1934 Mac Sm 1935 *Vic Ghe: 1936 Jimmy F 1937 Harry Ci 1938 Jimmy T 1939 Jimmy E 1940 Lawson 1941 Johnny 1942 *Ben Hog 1943 No Tour 1944 H. McSp 1945 Sam Sn 1946 Byron N 1947 Ben Hog 1948 Ben Hog 1949 Lloyd M 1950 *Sam Sn 1951 Lloyd M	ith 285 re Shute 296 ey 285 1938 ood 281 1939 ith 280 1940 zzi 285 1941 dines 280 1942 ooper 274 homson 273 1943 Demaret 274 1946 Little 282 1947 Bulla 281 gan 282 1948 paden 282 1948 ead 283 elson 284 gan 280 gan 280 gan 280 gan 280 gan 284 gan 280 gan 284 ead 284 ead 284 ead 284 ead 285 ead 284 ead 285 ead 286 ead 287 ead 289 ead 289 gan 280 gan 280 gan 284 ead 280	Winner Score Sam Snead 68 Sam Snead 139 Dutch Harrison 138 Ed Oliver 135 Sam Snead 136 Tie-Lloyd Mangrum Leland Gibson 133 Initial Color Factor 133 Initial Color Factor 213 Initial Color Factor 213 Initial Color Factor 208 Tie-Sam Snead 208 Tie-Sam Snead 208 Jack Burke, Jr. Smiley Quick Dave Douglas 214 Byron Nelson 209 Jimmy Demaret 145 Initial Color Mangrum 204 Initial Color Mangrum 204 Initial Color Mangrum 204 Initial Color Mangrum 205 Initial Color Mangrum 206 Initial Color Mangrum 206 </td
PHOENIX OPEN Year Winner Score 1935 Ky Laffoon 281 1936- 1938 No Tournaments 1939 Byron Nelson 198 1940- Ed Oliver 205 1941- 205 205 1941- 1943 No Tournament 1944 *H. McSpaden 273 1945 Byron Nelson 274 1946 *Ben Hogan 270 1948 Ben Hogan 270 1948 Bobby Locke 268 1949 *Jimmy Demaret 278 1950 Jimmy Demaret 269 1951 Lew Worsham 272 1952 Lloyd Mangrum 274 1953 Lloyd Mangrum 272 1954 *Ed Furgol 272 1955 Gene Littler 275	1930 Densmo 1931 Ed Dudl 1932 Mac Sm 1933 Craig W 1934 Mac Sm 1935 Yic Ghe: 1936 Jimmy F 1937 Harry Ci 1938 Jimmy I 1940 Lawson 1941 No Tour 1944 H. McSr 1945 Sam Sn 1946 Byron N 1947 Ben Hor 1948 Ben Hor 1948 Ben Hor 1949 Lloyd M 1950 *Sam Sn 1951 Lloyd M 1952 Tommy 1953 Lloyd M	ith 285 re Shute 296 re Shute 296 rey 285 1938 ood 281 1938 ood 281 1939 ith 280 1940 zzi 285 1941 dines 280 1942 oopper 274 homson 273 1943 Demaret 274 1946 Little 282 1947 Bulla 281 gan 282 1948 nament 288 nament 288 nament 298 oead 288 oead 284 oead 284 oead 280 oean 275 angrum 284 1952 oead 280 oean 280 oea	Winner Score Sam Snead 68 Sam Snead 139 Dutch Harrison 138 Ed Oliver 135 Sam Snead 136 Tie-Lloyd Mangrum Leland Gibson 133 Initial State Furgol George Fazio 213 Initial State Furgol 208 208 Ben Hogan 208 208 Tie-Sam Snead Jack Burke, Jr. Smiley Quick Dave Douglas 214 Byron Nelson 209 Jimmy Demaret 145 Lloyd Mangrum 204 Inloyd Mangrum 204 Inloyd Mangrum 204 Dutch Harrison 210 C. Middlecoff 209 C. Middlecoff 209
PHOENIX OPEN Year Winner Score 1935 Ky Laffoon 281 1936- 1938 No Tournaments 1939 Byron Nelson 198 1940 Ed Oliver 205 1941- 1943 No Tournament 1944 *H. McSpaden 273 1945 Byron Nelson 274 1946 *Ben Hogan 273 1947 Ben Hogan 273 1948 Bobby Locke 268 1949 *Jimmy Demaret 278 1950 Jimmy Demaret 269 1951 Lew Worsham 272 1952 Lloyd Mangrum 274 1953 Lloyd Mangrum 272 1954 *Ed Furgol 272 1955 Gene Littler 275 1956 C. Middlecoff 276	1930 Densmo 1931 Ed Dudl 1932 Mac Sm 1933 Craig W 1934 Mac Sm 1935 Yic Ghe: 1936 Jimmy F 1937 Harry Ci 1938 Jimmy I 1940 Lawson 1941 No Tour 1944 H. McSr 1945 Sam Sn 1946 Byron N 1947 Ben Hor 1948 Ben Hor 1948 Ben Hor 1949 Lloyd M 1950 *Sam Sn 1951 Lloyd M 1952 Tommy 1953 Lloyd M	ith 285 re Shute 296 re Shute 296 rey 285 1938 ood 281 1938 ood 281 1939 ith 280 1940 zzi 285 1941 dines 280 1942 oopper 274 homson 273 1943 Demaret 274 1946 Little 282 1947 Bulla 281 gan 282 1948 nament 288 nament 288 nament 298 oead 288 oead 284 oead 284 oead 280 oean 275 angrum 284 1952 oead 280 oean 280 oea	Winner Score Sam Snead .68 Sam Snead .139 Dutch Harrison .138 Ed Oliver .135 Sam Snead .136 Tie-Lloyd Mangrum Leland Gibson .133 In No Tournaments Tie-Ed Furgol .213 George Fazio .213 .208 Il Lloyd Mangrum .208 .208 Tie-Sam Snead .Jack Burke, Jr. .Smiley Quick Dave Douglas .214 .214 Byron Nelson .209 .209 Jimmy Demaret .145 .145 Lloyd Mangrum .204 .204 Dutch Harrison .210 .20 C Middlecoff .209 G C, Middlecoff .209 Jay Hebert .213
PHOENIX OPEN Year Winner Score 1935 Ky Laffoon 281 1936- 1938 No Tournaments 1938 Byron Nelson 198 1940 Ed Oliver 205 1941- 1943 No Tournament 1944 *H. McSpaden 273 1945 Byron Nelson 274 1946 *Ben Hogan 270 1948 Bobby Locke 268 1949 *Jimmy Demaret 278 1950 Jimmy Demaret 279 1951 Lew Worsham 272 1952 Lloyd Mangrum 274 1953 Lloyd Mangrum 272 1954 *Ed Furgol 272 1955 Gene Littler 275 1957 Billy Casper 271	1930 Densmo 1931 Ed Dudl 1932 Mac Sm 1933 Craig W 1934 Mac Sm 1935 Vic Ghe: 1936 Jimmy F 1937 Harry Ci 1938 Jimmy T 1939 Jimmy E 1940 Lawson 1941 Johnny 1942 *Ben Hog 1943 No Tour 1944 H. McSr 1945 Sam Sn 1946 Byron N 1947 Ben Hog 1948 Ben Hog 1949 Lloyd M 1950 *Sam Sn 1951 Lloyd M 1952 Tommy 1953 Lloyd M 1954 Fred W 1955 Gene Li	ith 285 re Shute 296 rey 285 1938 ood 281 1939 ith 280 1940 ozzi 285 1941 dines 280 1942 opoper 274 homson 273 1943 Demaret 274 1946 Little 282 1947 Bulla 281 gan 282 1948 adden 278 1950 ead 284 gan 280	Winner Score Sam Snead .68 Sam Snead .139 Dutch Harrison .138 Ed Oliver .135 Sam Snead .136 Tie-Lloyd Mangrum Leland Gibson .133 No Tournaments Tie-Ed Furgol .203 George Fazio .213 .209 Lloyd Mangrum .205 .208 Tie-Sam Snead .3ack Burke, Jr. .5miley Quick Dave Douglas .214 .214 Byron Nelson .209 .209 Jimmy Demaret .145 Lloyd Mangrum .204 Dutch Harrison .210 C. Middlecoff .209 Jay Hebert .213 Billy Casper .277
PHOENIX OPEN Year Winner Score 1935 Ky Laffoon 281 1936- 1938 No Tournaments 1939 Byron Nelson 198 1940- Ed Oliver 205 1941- 1943 No Tournament 1944 *H. McSpaden 273 1945 Byron Nelson 274 1946 *Ben Hogan 273 1947 Ben Hogan 270 1948 Bobby Locke 268 1949 *Jimmy Demaret 278 1950 Jimmy Demaret 269 1951 Lew Worsham 272 1952 Lloyd Mangrum 274 1953 Lloyd Mangrum 272 1954 *Ed Furgol 272 1955 Gene Littler 275 1956 C. Middlecoff 276 1957 Billy Casper 271 1958 Ken Venturi 274 1959 Gene Littler 268	1930 Densmo 1931 Ed Dudl 1932 Mac Sm 1933 Craig W 1934 Mac Sm 1935 Vic Ghe: 1936 Jimmy F 1937 Harry Ci 1938 Jimmy T 1939 Jimmy E 1940 Lawson 1941 Johnny 1942 *Ben Hog 1943 No Tour 1944 H. McSr 1945 Sam Sn 1946 Byron N 1947 Ben Hog 1948 Ben Hog 1949 Lloyd M 1950 *Sam Sn 1951 Lloyd M 1952 Tommy 1953 Lloyd M 1954 Fred W 1955 Gene Li	ith 285 re Shute 296 rey 285 1938 ood 281 1939 ith 280 1940 ozzi 285 1941 dines 280 1942 opoper 274 homson 273 1943 Demaret 274 1946 Little 282 1947 Bulla 281 gan 282 1948 adden 278 1950 ead 284 gan 280	Winner Score Sam Snead 68 Sam Snead 139 Dutch Harrison 138 Ed Oliver 135 Sam Snead 136 Tie-Lloyd Mangrum Leland Gibson 133 In No Tournaments Tie-Ed Furgol 205 George Fazio 213 205 Il Lloyd Mangrum 205 208 Tie-Sam Snead Jack Burke, Jr. Smiley Quick Dave Douglas 214 213 Byron Nelson 209 21 Il Lloyd Mangrum 204 201 Il Lloyd Mangrum 204 204 Il Lloyd Mangrum 204 204 Il Lloyd Mangrum 204 204 Il Lloyd Mangrum 204 <
PHOENIX OPEN Year Winner Score 1935 Ky Laffoon 281 1936- 1938 No Tournaments 1939 Byron Nelson 198 1940- Ed Oliver 205 1941- 205 205 1941- 1943 No Tournament 1944 *H. McSpaden 273 1945 Byron Nelson 274 1946 *Ben Hogan 270 1948 Ben Hogan 270 1948 Bobby Locke 268 1949 *Jimmy Demaret 278 1950 Jimmy Demaret 269 1951 Lew Worsham 272 1952 Lloyd Mangrum 274 1953 Leyd Mangrum 272 1954 *Ed Furgol 272 1955 Gene Littler 275 1956 C. Middlecoff 276 1957 Billy Casper 271 1958 Ken Venturi	1930 Densmo 1931 Ed Dudl 1932 Mac Sm 1933 Craig W 1934 Mac Sm 1935 *Vic Ghe. 1936 Jimmy I 1937 Harry C 1938 Jimmy I 1939 Jimmy I 1940 Lawson 1941 Johnny 1942 *Ben Hot 1944 H. McSt 1945 Sam Sn 1946 Byron N 1947 Ben Hot 1948 Ben Hot 1949 Lloyd M 1950 *Sam Sn 1951 Lloyd M 1952 Tommy 1953 Lloyd M 1954 Fred Wa 1955 Gene Li 1956 Lloyd M	ith 285 re Shute 296 rey 285 1938 ood 281 1939 ith 280 1940 ozzi 285 1941 dines 280 1942 opoper 274 homson 273 1943 Demaret 274 1946 Little 282 1947 Bulla 281 gan 282 1948 oaden 278 1950 ead 288 rament 289 ogan 280 ogan	Winner Score Sam Snead .68 Sam Snead .139 Dutch Harrison .138 Ed Oliver .135 Sam Snead .136 Tie-Lloyd Mangrum Leland Gibson .133 No Tournaments Tie-Ed Furgol .203 George Fazio .213 .209 Lloyd Mangrum .208 .208 Tie-Sam Snead Jack Burke, Jr. .5miley Quick Dave Douglas .214 Byron Nelson .209 2 Jimmy Demaret .145 Lloyd Mangrum .204 Dutch Harrison .210 G. Middlecoff .209 C. Middlecoff .200 Jay Hebert .213 B Billy Casper .277 Art Wall .279
PHOENIX OPEN Year Winner Score 1935 Ky Laffoon 281 1936- 1938 No Tournaments 1939 Byron Nelson 198 1940- Ed Oliver 205 1941- 1943 No Tournament 1944 *H. McSpaden 273 1945 Byron Nelson 274 1946 *Ben Hogan 270 1948 Bobby Locke 268 1949 *Jimmy Demaret 278 1950 Jimmy Demaret 269 1951 Lew Worsham 272 1952 Lloyd Mangrum 274 1953 Lloyd Mangrum 272 1954 *Ed Furgol 272 1955 Gene Littler 275 1956 C. Middlecoff 276 1957 Billy Casper 271 1958 Ken Venturi 274 1959 Gene Littler 268 1960 *Jack Fleck <t< td=""><td>1930 Densmo 1931 Ed Dudl 1932 Mac Sm 1933 Craig W 1934 Mac Sm 1935 *Vic Ghe: 1936 Jimmy I 1937 Harry Ci 1938 Jimmy I 1939 Jimmy I 1940 Lawson 1941 Johnny 1942 *Ben Ho; 1943 No Tour 1944 H. McSr 1945 Sam Sn; 1946 Byron N 1947 Ben Ho; 1948 Ben Ho; 1949 Sam Sn; 1951 Lloyd M 1950 Tommy 1953 Lloyd M 1951 Tommy 1953 Lloyd M 1954 Fred Wa 1955 Gene Li 1956 Lloyd M 1957 Doug Fe</td><td>ith 285 re Shute 296 re Shute 296 rey 285 1937 rith 281 1938 rith 280 1940 rith 280 1940 rith 280 1940 rith 280 1942 rith 280 1942 rithes 280 1942 rithes 280 1942 rithes 281 1947 rithes 282 1947 rithes 282 1947 rithes 282 1947 rithes 282 1948 rithes 281 1948 rithes 283 rithes 284 rithes 284 rithes 284 rithes 285 rithes 286 rithe</td><td>Winner Score Sam Snead 68 Sam Snead 139 Dutch Harrison 138 Ed Oliver 135 Sam Snead 136 Tie-Lloyd Mangrum Leland Gibson 133 In No Tournaments 132 Tie-Ed Furgol 205 213 Ben Hogan 205 208 Tie-Sam Snead Jack Burke, Jr. Smilley Quick Dave Douglas 214 Byron Nelson 209 Jimmy Demaret 145 B Lloyd Mangrum 204 Dutch Harrison 210 C Middlecoff 209 Jay Hebert 213 B Billy Casper 277 Art Wall 279 Ken Venturi 286</td></t<>	1930 Densmo 1931 Ed Dudl 1932 Mac Sm 1933 Craig W 1934 Mac Sm 1935 *Vic Ghe: 1936 Jimmy I 1937 Harry Ci 1938 Jimmy I 1939 Jimmy I 1940 Lawson 1941 Johnny 1942 *Ben Ho; 1943 No Tour 1944 H. McSr 1945 Sam Sn; 1946 Byron N 1947 Ben Ho; 1948 Ben Ho; 1949 Sam Sn; 1951 Lloyd M 1950 Tommy 1953 Lloyd M 1951 Tommy 1953 Lloyd M 1954 Fred Wa 1955 Gene Li 1956 Lloyd M 1957 Doug Fe	ith 285 re Shute 296 re Shute 296 rey 285 1937 rith 281 1938 rith 280 1940 rith 280 1940 rith 280 1940 rith 280 1942 rith 280 1942 rithes 280 1942 rithes 280 1942 rithes 281 1947 rithes 282 1947 rithes 282 1947 rithes 282 1947 rithes 282 1948 rithes 281 1948 rithes 283 rithes 284 rithes 284 rithes 284 rithes 285 rithes 286 rithe	Winner Score Sam Snead 68 Sam Snead 139 Dutch Harrison 138 Ed Oliver 135 Sam Snead 136 Tie-Lloyd Mangrum Leland Gibson 133 In No Tournaments 132 Tie-Ed Furgol 205 213 Ben Hogan 205 208 Tie-Sam Snead Jack Burke, Jr. Smilley Quick Dave Douglas 214 Byron Nelson 209 Jimmy Demaret 145 B Lloyd Mangrum 204 Dutch Harrison 210 C Middlecoff 209 Jay Hebert 213 B Billy Casper 277 Art Wall 279 Ken Venturi 286
PHOENIX OPEN Year Winner Score 1935 Ky Laffoon 281 1936- 1938 No Tournaments 1939 Byron Nelson 198 1940- Ed Oliver 205 1941- 205 205 1941- 1943 No Tournament 1944 *H. McSpaden 273 1945 Byron Nelson 274 1946 *Ben Hogan 270 1948 Ben Hogan 270 1948 Bobby Locke 268 1949 *Jimmy Demaret 278 1950 Jimmy Demaret 269 1951 Lew Worsham 272 1952 Lloyd Mangrum 274 1953 Leyd Mangrum 272 1954 *Ed Furgol 272 1955 Gene Littler 275 1956 C. Middlecoff 276 1957 Billy Casper 271 1958 Ken Venturi	1930 Densmo 1931 Ed Dudl 1932 Mac Sm 1933 Craig W 1934 Mac Sm 1935 *Vic Ghe: 1936 Jimmy F 1937 Harry Cr 1938 Jimmy F 1940 Lawson 1941 Johnny 1942 *Ben Ho; 1943 No Tour 1944 H. McSr 1945 Sam Sn 1946 Byron N 1947 Ben Ho; 1948 Ben Ho; 1949 Lloyd M 1950 *Sam Sn 1951 Lloyd M 1952 Tommy 1953 Lloyd M 1954 Fred Wa 1955 Gene Li 1956 Lloyd M 1957 Doug Fr 1958 F. Stran	ith 285 re Shute 296 vey 285 re Shute 296 vey 285 sood 281 sith 280 sith 280 sith 280 sooper 274 chomson 273 chomson 274 chomson 275 chomson 284 chomson 286 choms	Winner Score Sam Snead 68 Sam Snead 139 Dutch Harrison 138 Ed Oliver 135 Sam Snead 136 Tie-Lloyd Mangrum Leland Gibson 133 In No Tournaments 132 Tie-Ed Furgol George Fazio 213 Lloyd Mangrum 205 Ben Hogan 208 Tie-Sam Snead Jack Burke, Jr. Smiley Quick Dave Douglas 214 Byron Nelson 209 Jimmy Demaret 145 Elloyd Mangrum 204 Dutch Harrison 210 Elloyd Mangrum 204 Dutch Harrison 210 C. Middlecoff 209 Jay Hebert 213 Billy Casper 277 Art Wall 279 Ken Venturi 286

Past Winners of PGA TOUR Events (cont'd.)

1963 Billy Casper 285	1959 Marty Furgol274	1974 Leonard Thompson .278
[] () [[[[[[[[[[[[[[[[[[1960 Mike Souchak 269	1975 Bob Murphy 273
1965 Bruce Crampton 284	1961 *Arnold Palmer271	1976 Hosted TPC
1966 D. Massengale 283	1962 *Tommy Jacobs 277	1977 Jack Nicklaus 275
1967 Jack Nicklaus 284	1963 Gary Player 270	1978 Jack Nicklaus 276
1968 *Johnny Pott 285		
이 그렇게 뭐지는 하지 않아야 돼요? 나는 가게 되었다면서 되어 하고 있다.	1964 Art Wall 274	1979 Larry Nelson 274
1969 George Archer 283	1965 *Wes Ellis267	1980 Johnny Miller 274
1970 Bert Yancey 278	1966 Billy Casper 268	1981 Tom Kite274
1971 Tom Shaw 278	1967 Bob Goalby 269	1982 Hale Irwin 269
1972 *Jack Nicklaus 284	1968 Tom Weiskopf 273	
		1983 Johnny Miller 278
1973 *Jack Nicklaus 282	1969 Jack Nicklaus284	1984 *Bruce Lietzke 280
1974 Johnny Miller 208	1970 Pete Brown 275	1985 *Curtis Strange 275
1975 Gene Littler 280	1971 George Archer 272	
1976 Ben Crenshaw 281	1972 Paul Harney 275	HERTZ BAY HILL
	1973 Bob Dickson278	CLASSIC
1978 *Tom Watson 280	1974 Bobby Nichols 275	V W
1979 Lon Hinkle 284	1975 *J. C. Snead 279	Year Winner Score
1980 George Burns 280	1976 J. C. Snead 272	1966 Lionel Hebert 279
		1967 Julius Boros 274
	1977 Tom Watson 269	
1982 Jim Simons274	1978 Jay Haas 278	1968 Dan Sikes
1983 Tom Kite	1979 Fuzzy Zoeller 282	1969 Ken Still
1984 *Hale Irwin 278	1980 *Tom Watson 275	1970 Bob Lunn 271
		1971 Arnold Palmer 270
1985 Mark O'Meara 283	1981 *Bruce Lietzke 278	
HAWAHAN OPEN	1982 Johnny Miller 270	1972 Jerry Heard 276
HAWAIIAN OPEN	1983 Gary Hallberg 271	1973 Brian Allin 265
Year Winner Score	1984 *Gary Koch272	1974 Jerry Heard 273
7411 171111101		1975 Lee Trevino 276
1965 *Gay Brewer 281	1985 *Woody Blackburn 269	
1966 Ted Makalena 271	DODAL FACTERN	1976 *Hale Irwin 270
1967 *Dudley Wysong 284	DORAL-EASTERN	1977 Gary Koch 274
	OPEN	1978 Mac McLendon 271
1968 Lee Trevino 272		
1968 Lee Trevino 272	Year Winner Score	1979 *Bob Byman 278
1968 Lee Trevino 272 1969 Bruce Crampton 274	Year Winner Score	1979 *Bob Byman 278 1980 Dave Eichelberger 279
1968 Lee Trevino	Year Winner Score 1962 Billy Casper	1979 *Bob Byman
1968 Lee Trevino 272 1969 Bruce Crampton 274 1970 No Tournament 1971 Tom Shaw 273	Year Winner Score 1962 Billy Casper 283 1963 Dan Sikes 283	1979 *Bob Byman 278 1980 Dave Eichelberger 279 1981 Andy Bean 266 1982 *Tom Kite 278
1968 Lee Trevino 272 1969 Bruce Crampton 274 1970 No Tournament 1971 Tom Shaw 273 1972 *Grier Jones 274	Year Winner Score 1962 Billy Casper .283 1963 Dan Sikes .283 1964 Billy Casper .277	1979 *Bob Byman 278 1980 Dave Eichelberger 279 1981 Andy Bean 266 1982 *Tom Kite 278
1968 Lee Trevino 272 1969 Bruce Crampton 274 1970 No Tournament 1971 Tom Shaw 273 1972 *Grier Jones 274	Year Winner Score 1962 Billy Casper .283 1963 Dan Sikes .283 1964 Billy Casper .277	1979 *Bob Byman
1968 Lee Trevino 272 1969 Bruce Crampton 274 1970 No Tournament 1971 Tom Shaw 273 1972 Grier Jones 274 1973 John Schlee 273	Year Winner Score 1962 Billy Casper 283 1963 Dan Sikes 283 1964 Billy Casper 277 1965 Doug Sanders 274	1979 *Bob Byman
1968 Lee Trevino 272 1969 Bruce Crampton 274 1970 No Tournament 273 1971 Tom Shaw 273 1972 Grier Jones 274 1973 John Schlee 273 1974 Jack Nicklaus 271	Year Winner Score 1962 Billy Casper .283 1963 Dan Sikes .283 1964 Billy Casper .277 1965 Doug Sanders .274 1966 Phil Rodgers .278	1979 *Bob Byman
1968 Lee Trevino 272 1969 Bruce Crampton 274 1970 No Tournament 273 1971 Tom Shaw 273 1972 *Grier Jones 274 1973 John Schlee 273 1974 Jack Nicklaus 271 1975 Gary Groh 274	Year Winner Score 1962 Billy Casper 283 1963 Dan Sikes 283 1964 Billy Casper 277 1965 Doug Sanders 274 1966 Phil Rodgers 278 1967 Doug Sanders 275	1979 *Bob Byman 278 1980 Dave Eichelberger 279 1981 Andy Bean 266 1982 *Tom Kite 278 1983 *Mike Nicolette 283 1984 *Gary Koch 272 1985 Fuzzy Zoeller 275
1968 Lee Trevino 272 1969 Bruce Crampton 274 1970 No Tournament 273 1971 Tom Shaw 273 1972 *Grier Jones 274 1973 John Schlee 273 1974 Jack Nicklaus 271 1975 Gary Groh 274 1976 Ben Crenshaw 270	Year Winner Score 1962 Billy Casper .283 1963 Dan Sikes .283 1964 Billy Casper .277 1965 Doug Sanders .274 1966 Phil Rodgers .278 1967 Doug Sanders .275 1968 G. Dickinson .275	1979 *Bob Byman
1968 Lee Trevino 272 1969 Bruce Crampton 274 1970 No Tournament 273 1971 Tom Shaw 273 1972 Grier Jones 274 1973 John Schlee 273 1974 Jack Nicklaus 271 1975 Gary Groh 274 1976 Ben Crenshaw 270 1977 Bruce Lietzke 273	Year Winner Score 1962 Billy Casper 283 1963 Dan Sikes 283 1964 Billy Casper 277 1965 Doug Sanders 274 1966 Phil Rodgers 278 1967 Doug Sanders 275 1968 G. Dickinson 275 1969 Tom SHaw 276	1979 *Bob Byman 278 1980 Dave Eichelberger 279 1981 Andy Bean 266 1982 *Tom Kite 278 1983 *Mike Nicolette 283 1984 *Gary Koch 272 1985 Fuzzy Zoeller 275 USF&G CLASSIC
1968 Lee Trevino 272 1969 Bruce Crampton 274 1970 No Tournament 273 1971 Tom Shaw 273 1972 *Grier Jones 274 1973 John Schlee 273 1974 Jack Nicklaus 271 1975 Gary Groh 274 1976 Ben Crenshaw 270	Year Winner Score 1962 Billy Casper 283 1963 Dan Sikes 283 1964 Billy Casper 277 1965 Doug Sanders 274 1966 Phil Rodgers 278 1967 Doug Sanders 275 1968 G. Dickinson 275 1969 Tom Shaw 276 1970 Mike Hill 279	1979 *Bob Byman 278 1980 Dave Eichelberger 279 1981 Andy Bean 266 1982 *Tom Kite 278 1983 *Mike Nicolette 283 1984 *Gary Koch 272 1985 Fuzzy Zoeller 275
1968 Lee Trevino 272 1969 Bruce Crampton 274 1970 No Tournament 273 1971 Tom Shaw 273 1972 Grier Jones 274 1973 John Schlee 273 1974 Jack Nicklaus 271 1975 Gary Groh 274 1976 Ben Crenshaw 270 1977 Bruce Lietzke 273 1978 *Hubert Green 274	Year Winner Score 1962 Billy Casper 283 1963 Dan Sikes 283 1964 Billy Casper 277 1965 Doug Sanders 274 1966 Phil Rodgers 278 1967 Doug Sanders 275 1968 G. Dickinson 275 1969 Tom SHaw 276 1970 Mike Hill 279	1979 *Bob Byman 278 1980 Dave Eichelberger 279 1981 Andy Bean 266 1982 *Tom Kite 278 1983 *Mike Nicolette 283 1984 *Gary Koch 272 1985 Fuzzy Zoeller 275 USF&G CLASSIC Year Winner Score
1968 Lee Trevino 272 1969 Bruce Crampton 274 1970 No Tournament 273 1971 Tom Shaw 273 1972 Grier Jones 274 1973 John Schlee 273 1974 Jack Nicklaus 271 1975 Gary Groh 274 1976 Ben Crenshaw 270 1977 Bruce Lietzke 273 1978 Hubert Green 274 1979 Hubert Green 267	Year Winner Score 1962 Billy Casper 283 1963 Dan Sikes 283 1964 Billy Casper 277 1965 Doug Sanders 274 1966 Phil Rodgers 278 1967 Doug Sanders 275 1968 G. Dickinson 275 1969 Tom SHaw 276 1970 Mike Hill 279 1971 J. C. Snead 275	1979 *Bob Byman 278 1980 Dave Eichelberger 279 1981 Andy Bean 266 1982 *Tom Kite 278 1983 *Mike Nicolette 283 1984 *Gary Koch 272 1985 Fuzzy Zoeller 275 USF&G CLASSIC Year Winner Score 1938 Harry Cooper 285
1968 Lee Trevino 272 1969 Bruce Crampton 274 1970 No Tournament 273 1971 Tom Shaw 273 1972 *Grier Jones 274 1973 John Schlee 273 1974 Jack Nicklaus 271 1975 Gary Groh 274 1976 Ben Crenshaw 270 1977 Bruce Lietzke 273 1978 *Hubert Green 267 1980 Andy Bean 266	Year Winner Score 1962 Billy Casper .283 1963 Dan Sikes .283 1964 Billy Casper .277 1965 Doug Sanders .274 1966 Phil Rodgers .278 1967 Doug Sanders .275 1968 G. Dickinson .275 1969 Tom SHaw .276 1970 Mike Hill .279 1971 J. C. Snead .275 1972 Jack Nicklaus .276	1979 *Bob Byman 278 1980 Dave Eichelberger 279 1981 Andy Bean 266 1982 *Tom Kite 278 1983 *Mike Nicolette 283 1984 *Gary Koch 272 1985 Fuzzy Zoeller 275 USF&G CLASSIC Year Winner Score 1938 Harry Cooper 285 1939 Henry Picard 284
1968 Lee Trevino 272 1969 Bruce Crampton 274 1970 No Tournament 273 1971 Tom Shaw 273 1972 *Grier Jones 274 1973 John Schlee 273 1974 Jack Nicklaus 271 1975 Gary Groh 274 1976 Ben Crenshaw 270 1977 Bruce Lietzke 273 1978 *Hubert Green 264 1980 Andy Bean 266 1981 Hale Irwin 265	Year Winner Score 1962 Billy Casper .283 1963 Dan Sikes .283 1964 Billy Casper .277 1965 Doug Sanders .274 1966 Phil Rodgers .275 1968 G. Dickinson .275 1969 Tom SHaw .276 1970 Mike Hill .279 1971 J. C. Snead .275 1972 Jack Nicklaus .276 1973 Lee Trevino .276	1979 *Bob Byman 278 1980 Dave Eichelberger 279 1981 Andy Bean 266 1982 *Tom Kite 278 1983 *Mike Nicolette 283 1984 *Gary Koch 272 1985 Fuzzy Zoeller 275 USF&G CLASSIC Year Winner Score 1938 Harry Cooper 285 1939 Henry Picard 284 1940 Jimmy Demaret 286
1968 Lee Trevino 272 1969 Bruce Crampton 274 1970 No Tournament 273 1971 Tom Shaw 273 1972 *Grier Jones 274 1973 John Schlee 273 1974 Jack Nicklaus 271 1975 Gary Groh 274 1976 Ben Crenshaw 270 1977 Bruce Lietzke 273 1978 *Hubert Green 267 1980 Andy Bean 266	Year Winner Score 1962 Billy Casper 283 1963 Dan Sikes 283 1964 Billy Casper 277 1965 Doug Sanders 274 1966 Phil Rodgers 278 1967 Doug Sanders 275 1968 G. Dickinson 275 1969 Tom SHaw 276 1970 Mike Hill 279 1971 J. C. Snead 275 1972 Jack Nicklaus 276 1973 Lee Trevino 276 1974 Brian Allin 272	1979 *Bob Byman 278 1980 Dave Eichelberger 279 1981 Andy Bean 266 1982 *Tom Kite 278 1983 *Mike Nicolette 283 1984 *Gary Koch 272 1985 Fuzzy Zoeller 275 USF&G CLASSIC Year Winner Score 1938 Harry Cooper 285 1939 Henry Picard 284 1940 Jimmy Demaret 286
1968 Lee Trevino 272 1969 Bruce Crampton 274 1970 No Tournament 273 1971 Tom Shaw 273 1972 *Grier Jones 274 1973 John Schlee 273 1974 Jack Nicklaus 271 1975 Gary Groh 274 1976 Ben Crenshaw 270 1977 Bruce Lietzke 273 1978 *Hubert Green 274 1979 Hubert Green 266 1981 Hale Irwin 265 1982 Wayne Levi 277	Year Winner Score 1962 Billy Casper 283 1963 Dan Sikes 283 1964 Billy Casper 277 1965 Doug Sanders 274 1966 Phil Rodgers 278 1967 Doug Sanders 275 1968 G. Dickinson 275 1969 Tom SHaw 276 1970 Mike Hill 279 1971 J. C. Snead 275 1972 Jack Nicklaus 276 1973 Lee Trevino 276 1974 Brian Allin 272 1975 Jack Nicklaus 276	1979 *Bob Byman 278 1980 Dave Eichelberger 279 1981 Andy Bean 266 1982 *Tom Kite 278 1983 *Mike Nicolette 283 1984 *Gary Koch 272 1985 Fuzzy Zoeller 275 USF&G CLASSIC Year Winner Score 1938 Harry Cooper 285 1939 Henry Picard 284 1940 Jimmy Demaret 286 1941 Henry Picard 276
1968 Lee Trevino 272 1969 Bruce Crampton 274 1970 No Tournament 273 1971 Tom Shaw 273 1972 Grier Jones 274 1973 John Schlee 273 1974 Jack Nicklaus 271 1975 Gary Groh 274 1976 Ben Crenshaw 270 1977 Bruce Lietzke 273 1978 *Hubert Green 274 1979 Hubert Green 267 1980 Andy Bean 266 1981 Hale Irwin 265 1982 Wayne Levi 277 1983 Isao Aoki 268	Year Winner Score 1962 Billy Casper 283 1963 Dan Sikes 283 1964 Billy Casper 277 1965 Doug Sanders 274 1966 Phil Rodgers 278 1967 Doug Sanders 275 1968 G. Dickinson 275 1969 Tom SHaw 276 1970 Mike Hill 279 1971 J. C. Snead 275 1972 Jack Nicklaus 276 1973 Lee Trevino 276 1974 Brian Allin 272 1975 Jack Nicklaus 276	1979 *Bob Byman 278 1980 Dave Eichelberger 279 1981 Andy Bean 266 1982 *Tom Kite 278 1983 *Mike Nicolette 283 1984 *Gary Koch 272 1985 Fuzzy Zoeller 275 USF&G CLASSIC Year Winner Score 1938 Harry Cooper 285 1939 Henry Picard 284 1940 Jimmy Demaret 286 1941 Henry Picard 276 1942 Lloyd Mangrum 281
1968 Lee Trevino 272 1969 Bruce Crampton 274 1970 No Tournament 273 1971 Tom Shaw 273 1972 Grier Jones 274 1973 John Schlee 273 1974 Jack Nicklaus 271 1975 Gary Groh 274 1976 Ben Crenshaw 270 1977 Bruce Lietzke 273 1978 *Hubert Green 274 1979 Hubert Green 267 1980 Andy Bean 266 1981 Hale Irwin 265 1982 Wayne Levi 277 1983 Isao Aoki 268 1984 *Jack Renner 271	Year Winner Score 1962 Billy Casper 283 1963 Dan Sikes 283 1964 Billy Casper 277 1965 Doug Sanders 274 1966 Phil Rodgers 278 1967 Doug Sanders 275 1968 G. Dickinson 275 1969 Tom SHaw 276 1970 Mike Hill 279 1971 J. C. Snead 275 1972 Jack Nicklaus 276 1973 Lee Trevino 276 1975 Jack Nicklaus 276 1975 Jack Nicklaus 276 1976 Hubert Green 270	1979 *Bob Byman 278 1980 Dave Eichelberger 279 1981 Andy Bean 266 1982 *Tom Kite 278 1983 *Mike Nicolette 283 1984 *Gary Koch 272 1985 Fuzzy Zoeller 275 USF&G CLASSIC Year Winner Score 1938 Harry Cooper 285 1939 Henry Picard 284 1940 Jimmy Demaret 286 1941 Henry Picard 276 1942 Lloyd Mangrum 281 1943 No Tournament
1968 Lee Trevino 272 1969 Bruce Crampton 274 1970 No Tournament 273 1971 Tom Shaw 273 1972 Grier Jones 274 1973 John Schlee 273 1974 Jack Nicklaus 271 1975 Gary Groh 274 1976 Ben Crenshaw 270 1977 Bruce Lietzke 273 1978 *Hubert Green 274 1979 Hubert Green 267 1980 Andy Bean 266 1981 Hale Irwin 265 1982 Wayne Levi 277 1983 Isao Aoki 268	Year Winner Score 1962 Billy Casper 283 1963 Dan Sikes 283 1964 Billy Casper 277 1965 Doug Sanders 274 1966 Phil Rodgers 278 1967 Doug Sanders 275 1968 G. Dickinson 275 1969 Tom SHaw 276 1970 Mike Hill 279 1971 J. C. Snead 275 1972 Jack Nicklaus 276 1973 Lee Trevino 276 1974 Brian Allin 272 1975 Jack Nicklaus 276 1976 Hubert Green 270 1977 Andy Bean 277	1979 *Bob Byman 278 1980 Dave Eichelberger 279 1981 Andy Bean 266 1982 *Tom Kite 278 1983 *Mike Nicolette 283 1984 *Gary Koch 272 1985 Fuzzy Zoeller 275 USF&G CLASSIC Year Winner Score 1938 Harry Cooper 285 1939 Henry Picard 284 1940 Jimmy Demaret 286 1941 Henry Picard 276 1942 Lloyd Mangrum 281 1943 No Tournament 1944 Sammy Byrd 285
1968 Lee Trevino 272 1969 Bruce Crampton 274 1970 No Tournament 273 1971 Tom Shaw 273 1972 *Grier Jones 274 1973 John Schlee 273 1974 Jack Nicklaus 271 1975 Gary Groh 274 1976 Ben Crenshaw 270 1977 Bruce Lietzke 273 1978 *Hubert Green 264 1979 Hubert Green 267 1980 Andy Bean 266 1981 Hale Irwin 265 1982 Wayne Levi 277 1983 Isao Aoki 268 1984 *Jack Renner 271 1985 Mark O'Meara 267	Year Winner Score 1962 Billy Casper 283 1963 Dan Sikes 283 1964 Billy Casper 277 1965 Doug Sanders 274 1966 Phil Rodgers 278 1967 Doug Sanders 275 1968 G. Dickinson 275 1969 Tom SHaw 276 1970 Mike Hill 279 1971 J. C. Snead 275 1972 Jack Nicklaus 276 1973 Lee Trevino 276 1974 Brian Allin 272 1975 Jack Nicklaus 276 1976 Hubert Green 270 1977 Andy Bean 277 1978 Tom Weiskopf 272	1979 *Bob Byman 278 1980 Dave Eichelberger 279 1981 Andy Bean 266 1982 *Tom Kite 278 1983 *Mike Nicolette 283 1984 *Gary Koch 275 1985 Fuzzy Zoeller 275 USF&G CLASSIC Year Winner Score 1938 Harry Cooper 285 1939 Henry Picard 284 1940 Jimmy Demaret 286 1941 Henry Picard 276 1942 Lloyd Mangrum 281 1943 No Tournament 1944 Sammy Byrd 285 1945 *Byron Nelson 284
1968 Lee Trevino 272 1969 Bruce Crampton 274 1970 No Tournament 273 1971 Tom Shaw 273 1972 Grier Jones 274 1973 John Schlee 273 1974 Jack Nicklaus 271 1975 Gary Groh 274 1976 Ben Crenshaw 270 1977 Bruce Lietzke 273 1978 *Hubert Green 274 1979 Hubert Green 267 1980 Andy Bean 266 1981 Hale Irwin 265 1982 Wayne Levi 277 1983 Isao Aoki 268 1984 *Jack Renner 271	Year Winner Score 1962 Billy Casper 283 1963 Dan Sikes 283 1964 Billy Casper 277 1965 Doug Sanders 274 1966 Phil Rodgers 278 1967 Doug Sanders 275 1968 G. Dickinson 275 1969 Tom SHaw 276 1970 Mike Hill 279 1971 J. C. Snead 275 1972 Jack Nicklaus 276 1973 Lee Trevino 276 1974 Brian Allin 272 1975 Jack Nicklaus 276 1976 Hubert Green 270 1977 Andy Bean 277 1978 Tom Weiskopf 272 1979 Mark McCumber 279	1979 *Bob Byman 278 1980 Dave Eichelberger 279 1981 Andy Bean 266 1982 *Tom Kite 278 1983 *Mike Nicolette 283 1984 *Gary Koch 272 1985 Fuzzy Zoeller 275 USF&G CLASSIC Year Winner Score 1938 Harry Cooper 285 1939 Henry Picard 284 1940 Jimmy Demaret 286 1941 Henry Picard 276 1942 Lloyd Mangrum 281 1943 No Tournament 1944 Sammy Byrd 285
1968 Lee Trevino 272 1969 Bruce Crampton 274 1970 No Tournament 273 1971 Tom Shaw 273 1972 *Grier Jones 274 1973 John Schlee 273 1974 Jack Nicklaus 271 1975 Gary Groh 274 1976 Ben Crenshaw 270 1977 Bruce Lietzke 273 1978 *Hubert Green 264 1979 Hubert Green 267 1980 Andy Bean 266 1981 Hale Irwin 265 1982 Wayne Levi 277 1983 Isao Aoki 268 1984 *Jack Renner 271 1985 Mark O'Meara 267	Year Winner Score 1962 Billy Casper 283 1963 Dan Sikes 283 1964 Billy Casper 277 1965 Doug Sanders 274 1966 Phil Rodgers 278 1967 Doug Sanders 275 1968 G. Dickinson 275 1969 Tom SHaw 276 1970 Mike Hill 279 1971 J. C. Snead 275 1972 Jack Nicklaus 276 1973 Lee Trevino 276 1974 Brian Allin 272 1975 Jack Nicklaus 276 1976 Hubert Green 270 1977 Andy Bean 277 1978 Tom Weiskopf 272 1979 Mark McCumber 279 1980 *Ray Floyd 279	1979 *Bob Byman 278 1980 Dave Eichelberger 279 1981 Andy Bean 266 1982 *Tom Kite 278 1983 *Mike Nicolette 283 1984 *Gary Koch 275 1985 Fuzzy Zoeller 275 USF&G CLASSIC Year Winner Score 1938 Harry Cooper 285 1939 Henry Picard 284 1940 Jimmy Demaret 286 1941 Henry Picard 276 1942 Lloyd Mangrum 281 1943 No Tournament 1944 Sammy Byrd 285 1945 *Byron Nelson 284
1968 Lee Trevino 272 1969 Bruce Crampton 274 1970 No Tournament 273 1971 Tom Shaw 273 1972 *Grier Jones 274 1973 John Schlee 273 1974 Jack Nicklaus 271 1975 Gary Groh 274 1976 Ben Crenshaw 270 1977 Bruce Lietzke 273 1978 *Hubert Green 264 1979 Hubert Green 267 1980 Andy Bean 266 1981 Hale Irwin 265 1982 Wayne Levi 277 1983 Isao Aoki 268 1984 *Jack Renner 271 1985 Mark O'Meara 267 SHEARSON LEHMAN BROTHERS ANDY	Year Winner Score 1962 Billy Casper 283 1963 Dan Sikes 283 1964 Billy Casper 277 1965 Doug Sanders 274 1966 Phil Rodgers 278 1967 Doug Sanders 275 1968 G. Dickinson 275 1969 Tom SHaw 276 1970 Mike Hill 279 1971 J. C. Snead 275 1972 Jack Nicklaus 276 1973 Lee Trevino 276 1974 Brian Allin 272 1975 Jack Nicklaus 276 1976 Hubert Green 270 1977 Andy Bean 277 1978 Tom Weiskopf 272 1979 Mark McCumber 279 1980 *Ray Floyd 279 1981 Ray Floyd 273	1979 *Bob Byman 278 1980 Dave Eichelberger 279 1981 Andy Bean 266 1982 *Tom Kite 278 1983 *Mike Nicolette 283 1984 *Gary Koch 272 1985 Fuzzy Zoeller 275 USF&G CLASSIC Year Winner Score 1938 Harry Cooper 285 1939 Henry Picard 284 1940 Jimmy Demaret 286 1941 Henry Picard 276 1942 Lloyd Mangrum 281 1943 No Tournament 1944 Sammy Byrd 285 1945 *Byron Nelson 284 1946 Byron Nelson 277 1947 No Tournament
1968 Lee Trevino 272 1969 Bruce Crampton 274 1970 No Tournament 273 1971 Tom Shaw 273 1972 *Grier Jones 274 1973 John Schlee 273 1974 Jack Nicklaus 271 1975 Gary Groh 274 1976 Ben Crenshaw 270 1977 Bruce Lietzke 273 1978 *Hubert Green 264 1980 Andy Bean 266 1981 Hale Irwin 265 1982 Wayne Levi 277 1983 Isao Aoki 268 1984 *Jack Renner 271 1985 Mark O'Meara 267 SHEARSON LEHMAN	Year Winner Score 1962 Billy Casper 283 1963 Dan Sikes 283 1964 Billy Casper 277 1965 Doug Sanders 274 1966 Phil Rodgers 278 1967 Doug Sanders 275 1968 G. Dickinson 275 1969 Tom SHaw 276 1970 Mike Hill 279 1971 J. C. Snead 275 1972 Jack Nicklaus 276 1973 Lee Trevino 276 1974 Brian Allin 272 1975 Jack Nicklaus 276 1976 Hubert Green 270 1977 Andy Bean 277 1978 Tom Weiskopf 272 1979 Mark McCumber 279 1980 *Ray Floyd 279	1979 *Bob Byman 278 1980 Dave Eichelberger 279 1981 Andy Bean 266 1982 *Tom Kite 278 1983 *Mike Nicolette 283 1984 *Gary Koch 272 1985 Fuzzy Zoeller 275 USF&G CLASSIC Year Winner Score 1938 Harry Cooper 285 1939 Henry Picard 284 1940 Jimmy Demaret 286 1941 Henry Picard 276 1942 Lloyd Mangrum 281 1943 No Tournament 1944 Sammy Byrd 285 1945 *Byron Nelson 284 1946 Byron Nelson 277 1947 No Tournament 1948 Bob Hamilton 280
1968 Lee Trevino 272 1969 Bruce Crampton 274 1970 No Tournament 1971 Tom Shaw 273 1972 *Grier Jones 274 1973 John Schlee 273 1974 Jack Nicklaus 271 1975 Gary Groh 274 1976 Ben Crenshaw 270 1977 Bruce Lietzke 273 1978 *Hubert Green 267 1980 Andy Bean 266 1981 Hale Irwin 265 1982 Wayne Levi 277 1983 Isao Aoki 268 1984 *Jack Renner 271 1985 Mark O'Meara 267 SHEARSON LEHMAN BROTHERS ANDY WILLIAMS OPEN	Year Winner Score 1962 Billy Casper 283 1963 Dan Sikes 283 1964 Billy Casper 277 1965 Doug Sanders 274 1966 Phil Rodgers 278 1967 Doug Sanders 275 1968 G. Dickinson 275 1969 Tom SHaw 276 1970 Mike Hill 279 1971 J. C. Snead 275 1972 Jack Nicklaus 276 1973 Lee Trevino 276 1974 Brian Allin 272 1975 Jack Nicklaus 276 1976 Hubert Green 270 1977 Andy Bean 277 1978 Tom Weiskopf 272 1979 Mark McCumber 279 1980 *Ray Floyd 273 1982 Andy Bean 278	1979 *Bob Byman 278 1980 Dave Eichelberger 279 1981 Andy Bean 266 1982 *Tom Kite 278 1983 *Mike Nicolette 283 1984 *Gary Koch 272 1985 Fuzzy Zoeller 275 USF&G CLASSIC Year Winner Score 1938 Harry Cooper 285 1939 Henry Picard 284 1940 Jimmy Demaret 286 1941 Henry Picard 276 1942 Lloyd Mangrum 281 1943 No Tournament 1944 Sammy Byrd 285 1945 *Byron Nelson 284 1946 Byron Nelson 277 1947 No Tournament 1948 Bob Hamilton 280 1949-
1968 Lee Trevino 272 1969 Bruce Crampton 274 1970 No Tournament 273 1971 Tom Shaw 273 1972 Grier Jones 274 1973 John Schlee 273 1974 Jack Nicklaus 271 1975 Gary Groh 274 1976 Ben Crenshaw 270 1977 Bruce Lietzke 273 1978 *Hubert Green 267 1980 Andy Bean 266 1981 Hale Irwin 265 1982 Wayne Levi 277 1983 Isao Aoki 268 1984 Jack Renner 271 1985 Mark O'Meara 267 SHEARSON LEHMAN BROTHERS ANDY WILLIAMS OPEN Year Winner Score	Year Winner Score 1962 Billy Casper 283 1963 Dan Sikes 283 1964 Billy Casper 277 1965 Doug Sanders 274 1966 Phil Rodgers 278 1967 Doug Sanders 275 1968 G. Dickinson 275 1969 Tom SHaw 276 1970 Mike Hill 279 1971 J. C. Snead 275 1972 Jack Nicklaus 276 1973 Lee Trevino 276 1974 Brian Allin 272 1975 Jack Nicklaus 276 1976 Hubert Green 270 1977 Andy Bean 277 1978 Tom Weiskopf 272 1979 Mark McCumber 279 1980 *Ray Floyd 273 1982 Andy Bean 278 1983 Gary Koch 271	1979 *Bob Byman 278 1980 Dave Eichelberger 279 1981 Andy Bean 266 1982 *Tom Kite 278 1983 *Mike Nicolette 283 1984 *Gary Koch 272 1985 Fuzzy Zoeller 275 USF&G CLASSIC Year Winner Score 1938 Harry Cooper 285 1939 Henry Picard 284 1940 Jimmy Demaret 286 1941 Henry Picard 276 1942 Lloyd Mangrum 281 1943 No Tournament 1944 Sammy Byrd 285 1945 *Byron Nelson 284 1946 Byron Nelson 277 1947 No Tournament 1948 Bob Hamilton 280 1949- 1957 No Tournaments
1968 Lee Trevino 272 1969 Bruce Crampton 274 1970 No Tournament 273 1971 Tom Shaw 273 1972 Grier Jones 274 1973 John Schlee 273 1974 Jack Nicklaus 271 1975 Gary Groh 274 1976 Ben Crenshaw 270 1977 Bruce Lietzke 273 1978 *Hubert Green 267 1980 Andy Bean 266 1981 Hale Irwin 265 1982 Wayne Levi 277 1983 Isao Aoki 268 1984 *Jack Renner 271 1985 Mark O'Meara 267 SHEARSON LEHMAN BROTHERS ANDY WILLIAMS OPEN Year Winner Score 1952 Ted Kroll 276	Year Winner Score 1962 Billy Casper 283 1963 Dan Sikes 283 1964 Billy Casper 277 1965 Doug Sanders 274 1966 Phil Rodgers 278 1967 Doug Sanders 275 1968 G. Dickinson 275 1969 Tom SHaw 276 1970 Mike Hill 279 1971 J. C. Snead 275 1972 Jack Nicklaus 276 1973 Lee Trevino 276 1974 Brian Allin 272 1975 Jack Nicklaus 276 1976 Hubert Green 270 1977 Andy Bean 277 1978 Tom Weiskopf 272 1979 Mark McCumber 279 1980 *Ray Floyd 273 1982 Andy Bean 278 1983 Gary Koch 271 1984 To	1979 *Bob Byman 278 1980 Dave Eichelberger 279 1981 Andy Bean 266 1982 *Tom Kite 278 1983 *Mike Nicolette 283 1984 *Gary Koch 272 1985 Fuzzy Zoeller 275 USF&G CLASSIC Year Winner Score 1938 Harry Cooper 285 1939 Henry Picard 284 1940 Jimmy Demaret 286 1941 Henry Picard 276 1942 Lloyd Mangrum 281 1943 No Tournament 1944 Sammy Byrd 285 1945 *Byron Nelson 284 1946 Byron Nelson 277 1947 No Tournament 1948 Bob Hamilton 280 1949-
1968 Lee Trevino 272 1969 Bruce Crampton 274 1970 No Tournament 273 1971 Tom Shaw 273 1972 Grier Jones 274 1973 John Schlee 273 1974 Jack Nicklaus 271 1975 Gary Groh 274 1976 Ben Crenshaw 270 1977 Bruce Lietzke 273 1978 *Hubert Green 267 1980 Andy Bean 266 1981 Hale Irwin 265 1982 Wayne Levi 277 1983 Isao Aoki 268 1984 Jack Renner 271 1985 Mark O'Meara 267 SHEARSON LEHMAN BROTHERS ANDY WILLIAMS OPEN Year Winner Score	Year Winner Score 1962 Billy Casper 283 1963 Dan Sikes 283 1964 Billy Casper 277 1965 Doug Sanders 274 1966 Phil Rodgers 278 1967 Doug Sanders 275 1968 G. Dickinson 275 1969 Tom SHaw 276 1970 Mike Hill 279 1971 J. C. Snead 275 1972 Jack Nicklaus 276 1973 Lee Trevino 276 1974 Brian Allin 272 1975 Jack Nicklaus 276 1976 Hubert Green 270 1977 Andy Bean 277 1978 Tom Weiskopf 272 1979 Mark McCumber 279 1980 *Ray Floyd 273 1982 Andy Bean 278 1983 Gary Koch 271	1979 *Bob Byman 278 1980 Dave Eichelberger 279 1981 Andy Bean 266 1982 *Tom Kite 278 1983 *Mike Nicolette 283 1984 *Gary Koch 272 1985 Fuzzy Zoeller 275 USF&G CLASSIC Year Winner Score 1938 Harry Cooper 285 1939 Henry Picard 284 1940 Jimmy Demaret 286 1941 Henry Picard 276 1942 Lloyd Mangrum 281 1943 No Tournament 1944 Sammy Byrd 285 1945 *Byron Nelson 284 1946 Byron Nelson 277 1947 No Tournament 1948 Bob Hamilton 280 1949- 1957 No Tournaments
1968 Lee Trevino 272 1969 Bruce Crampton 274 1970 No Tournament 1971 Tom Shaw 273 1972 'Grier Jones 274 1973 John Schlee 273 1974 Jack Nicklaus 271 1975 Gary Groh 274 1976 Ben Crenshaw 270 1977 Bruce Lietzke 273 1978 'Hubert Green 267 1980 Andy Bean 266 1981 Hale Irwin 265 1982 Wayne Levi 277 1983 Isao Aoki 268 1984 'Jack Renner 271 1985 Mark O'Meara 267 SHEARSON LEHMAN BROTHERS ANDY WILLIAMS OPEN Year Winner Score 1952 Ted Kroll 276 1953 Tommy Bolt 274	Year Winner Score 1962 Billy Casper 283 1963 Dan Sikes 283 1964 Billy Casper 277 1965 Doug Sanders 274 1966 Phil Rodgers 275 1968 G. Dickinson 275 1969 Tom SHaw 276 1970 Mike Hill 279 1971 J. C. Snead 275 1972 Jack Nicklaus 276 1973 Lee Trevino 276 1974 Brian Allin 272 1975 Jack Nicklaus 276 1976 Hubert Green 270 1977 Andy Bean 277 1978 Tom Weiskopf 272 1979 Mark McCumber 279 1980 Ray Floyd 279 1981 Ray Floyd 273 1982 Andy Bean 278 1983 Gary Koch 271 1984 Tom Ki	1979 *Bob Byman 278 1980 Dave Eichelberger 279 1981 Andy Bean 266 1982 *Tom Kite 278 1983 *Mike Nicolette 283 1984 *Gary Koch 272 1985 Fuzzy Zoeller 275 USF&G CLASSIC Year Winner Score 1938 Harry Cooper 285 1939 Henry Picard 284 1940 Jimmy Demaret 286 1941 Henry Picard 276 1942 Lloyd Mangrum 281 1943 No Tournament 1944 Sammy Byrd 285 1945 *Byron Nelson 284 1946 Byron Nelson 277 1947 No Tournament 1948 Bob Hamilton 280 1949- 1957 No Tournament 1948 Bob Hamilton 280 1949- 1957 No Tournament 1958 *Billy Casper 278 1959 Bill Collins 280
1968 Lee Trevino 272 1969 Bruce Crampton 274 1970 No Tournament 1971 Tom Shaw 273 1972 'Grier Jones 274 1973 John Schlee 273 1974 Jack Nicklaus 271 1975 Gary Groh 274 1976 Ben Crenshaw 270 1977 Bruce Lietzke 273 1978 'Hubert Green 274 1979 Hubert Green 267 1980 Andy Bean 266 1981 Hale Irwin 265 1982 Wayne Levi 277 1983 Isao Aoki 268 1984 'Jack Renner 271 1985 Mark O'Meara 267 SHEARSON LEHMAN BROTHERS ANDY WILLIAMS OPEN Year Winner Score 1952 Ted Kroll 276 1953 Tommy Bolt 274 1954 #Gene Littler 274	Year Winner Score 1962 Billy Casper 283 1963 Dan Sikes 283 1964 Billy Casper 277 1965 Doug Sanders 274 1966 Phil Rodgers 278 1967 Doug Sanders 275 1968 G. Dickinson 275 1969 Tom SHaw 276 1970 Mike Hill 279 1971 J. C. Snead 275 1972 Jack Nicklaus 276 1973 Lee Trevino 276 1974 Brian Allin 272 1975 Jack Nicklaus 276 1976 Hubert Green 270 1977 Andy Bean 277 1978 Tom Weiskopf 272 1979 Mark McCumber 279 1980 *Ray Floyd 273 1982 Andy Bean 278 1983 Gary Koch 271 1984 To	1979 *Bob Byman 278 1980 Dave Eichelberger 279 1981 Andy Bean 266 1982 *Tom Kite 278 1983 *Mike Nicolette 283 1984 *Gary Koch 272 1985 Fuzzy Zoeller 275 USF&G CLASSIC Year Winner Score 1938 Harry Cooper 285 1939 Henry Picard 286 1940 Jimmy Demaret 286 1941 Henry Picard 276 1942 Lloyd Mangrum 281 1943 No Tournament 1944 Sammy Byrd 285 1945 *Byron Nelson 284 1946 Byron Nelson 277 1947 No Tournament 1948 Bob Hamilton 280 1949- 1957 No Tournaments 1958 *Billy Casper 278 1959 Bill Collins 280 1960 D. Finsterwald 270
1968 Lee Trevino 272 1969 Bruce Crampton 274 1970 No Tournament 1971 Tom Shaw 273 1972 'Grier Jones 274 1973 John Schlee 273 1974 Jack Nicklaus 271 1975 Gary Groh 274 1976 Ben Crenshaw 270 1977 Bruce Lietzke 273 1978 'Hubert Green 267 1980 Andy Bean 266 1981 Hale Irwin 265 1982 Wayne Levi 277 1983 Isao Aoki 268 1984 'Jack Renner 271 1985 Mark O'Meara 267 SHEARSON LEHMAN BROTHERS ANDY WILLIAMS OPEN Year Winner Score 1952 Ted Kroll 276 1953 Tommy Bolt 274 1955 Tommy Bolt 274	Year Winner Score 1962 Billy Casper 283 1963 Dan Sikes 283 1964 Billy Casper 277 1965 Doug Sanders 274 1966 Phil Rodgers 278 1967 Doug Sanders 275 1968 G. Dickinson 275 1969 Tom SHaw 276 1970 Mike Hill 279 1971 J. C. Snead 275 1972 Jack Nicklaus 276 1973 Lee Trevino 276 1974 Brian Allin 272 1975 Jack Nicklaus 276 1976 Hubert Green 270 1977 Andy Bean 277 1978 Tom Weiskopf 272 1979 Mark McCumber 279 1981 Ray Floyd 273 1982 Andy Bean 278 1983 Gary Koch 271 1984 Tom	1979 *Bob Byman 278 1980 Dave Eichelberger 279 1981 Andy Bean 266 1982 *Tom Kite 278 1983 *Mike Nicolette 283 1984 *Gary Koch 272 1985 Fuzzy Zoeller 275 USF&G CLASSIC Year Winner Score 1938 Harry Cooper 285 1939 Henry Picard 284 1940 Jimmy Demaret 286 1941 Henry Picard 276 1942 Lloyd Mangrum 281 1943 No Tournament 1944 Sammy Byrd 285 1945 *Byron Nelson 284 1946 Byron Nelson 277 1947 No Tournament 1948 Bob Hamilton 280 1949- 1957 No Tournament 1948 Bob Hamilton 280 1949- 1957 No Tournament 1958 *Billy Casper 278 1959 Bill Collins 280 1960 D. Finsterwald 270 1961 Doug Sanders 272
1968 Lee Trevino 272 1969 Bruce Crampton 274 1970 No Tournament 1971 Tom Shaw 273 1972 'Grier Jones 274 1973 John Schlee 273 1974 Jack Nicklaus 271 1975 Gary Groh 274 1976 Ben Crenshaw 270 1977 Bruce Lietzke 273 1978 'Hubert Green 267 1980 Andy Bean 266 1981 Hale Irwin 265 1982 Wayne Levi 277 1983 Isao Aoki 268 1984 'Jack Renner 277 1983 Isao Aoki 268 1984 'Jack Renner 277 1985 Mark O'Meara 267 SHEARSON LEHMAN BROTHERS ANDY WILLIAMS OPEN Year Winner Score 1952 Ted Kroll 276 1953 Tommy Bolt 274 1956 Bob Rosburg 270	Year Winner Score 1962 Billy Casper 283 1963 Dan Sikes 283 1964 Billy Casper 277 1965 Doug Sanders 274 1966 Phil Rodgers 278 1967 Doug Sanders 275 1968 G. Dickinson 275 1969 Tom SHaw 276 1970 Mike Hill 279 1971 J. C. Snead 275 1972 Jack Nicklaus 276 1973 Lee Trevino 276 1974 Brian Allin 272 1975 Jack Nicklaus 276 1976 Hubert Green 270 1977 Andy Bean 277 1978 Tom Weiskopf 272 1979 Mark McCumber 279 1981 Ray Floyd 273 1982 Andy Bean 278 1983 Gary Koch 271 1984 Tom	1979 *Bob Byman 278 1980 Dave Eichelberger 279 1981 Andy Bean 266 1982 *Tom Kite 278 1983 *Mike Nicolette 283 1984 *Gary Koch 272 1985 Fuzzy Zoeller 275 USF&G CLASSIC Year Winner Score 1938 Harry Cooper 285 1939 Henry Picard 284 1940 Jimmy Demaret 286 1941 Henry Picard 276 1942 Lloyd Mangrum 281 1943 No Tournament 1944 Sammy Byrd 285 1945 *Byron Nelson 284 1946 Byron Nelson 277 1947 No Tournament 1948 Bob Hamilton 280 1949- 1957 No Tournaments 1958 *Billy Casper 278 1959 Bill Collins 280 1960 D. Finsterwald 270 1961 Doug Sanders 272 1962 Bo Wininger 281
1968 Lee Trevino 272 1969 Bruce Crampton 274 1970 No Tournament 1971 Tom Shaw 273 1972 'Grier Jones 274 1973 John Schlee 273 1974 Jack Nicklaus 271 1975 Gary Groh 274 1976 Ben Crenshaw 270 1977 Bruce Lietzke 273 1978 'Hubert Green 267 1980 Andy Bean 266 1981 Hale Irwin 265 1982 Wayne Levi 277 1983 Isao Aoki 268 1984 'Jack Renner 271 1985 Mark O'Meara 267 SHEARSON LEHMAN BROTHERS ANDY WILLIAMS OPEN Year Winner Score 1952 Ted Kroll 276 1953 Tommy Bolt 274 1955 Tommy Bolt 274 1955 Tommy Bolt 274 1955 Tommy Bolt 274 1956 Bob Rosburg 270 1957 Arnold Palmer 271	Year Winner Score 1962 Billy Casper 283 1963 Dan Sikes 283 1964 Billy Casper 277 1965 Doug Sanders 274 1966 Phil Rodgers 278 1967 Doug Sanders 275 1968 G. Dickinson 275 1969 Tom SHaw 276 1970 Mike Hill 279 1971 J. C. Snead 275 1972 Jack Nicklaus 276 1973 Lee Trevino 276 1974 Brian Allin 272 1975 Jack Nicklaus 276 1976 Hubert Green 270 1976 Hubert Green 270 1977 Andy Bean 277 1978 Tom Weiskopf 272 1980 Ray Floyd 279 1981 Ray Floyd 279 1983 Gary Koch 271 1984 Tom	1979 *Bob Byman 278 1980 Dave Eichelberger 279 1981 Andy Bean 266 1982 *Tom Kite 278 1983 *Mike Nicolette 283 1984 *Gary Koch 272 1985 Fuzzy Zoeller 275 USF&G CLASSIC Year Winner Score 1938 Harry Cooper 285 1939 Henry Picard 284 1940 Jimmy Demaret 286 1941 Henry Picard 276 1942 Lloyd Mangrum 281 1943 No Tournament 1944 Sammy Byrd 285 1945 *Byron Nelson 284 1946 Byron Nelson 277 1947 No Tournament 1948 Bob Hamilton 280 1949- 1957 No Tournaments 1958 *Billy Casper 278 1959 Bill Collins 280 1960 D. Finsterwald 270 1961 Doug Sanders 272 1962 Bo Wininger 281
1968 Lee Trevino 272 1969 Bruce Crampton 274 1970 No Tournament 1971 Tom Shaw 273 1972 'Grier Jones 274 1973 John Schlee 273 1974 Jack Nicklaus 271 1975 Gary Groh 274 1976 Ben Crenshaw 270 1977 Bruce Lietzke 273 1978 'Hubert Green 267 1980 Andy Bean 266 1981 Hale Irwin 265 1982 Wayne Levi 277 1983 Isao Aoki 268 1984 'Jack Renner 277 1983 Isao Aoki 268 1984 'Jack Renner 277 1985 Mark O'Meara 267 SHEARSON LEHMAN BROTHERS ANDY WILLIAMS OPEN Year Winner Score 1952 Ted Kroll 276 1953 Tommy Bolt 274 1956 Bob Rosburg 270	Year Winner Score 1962 Billy Casper 283 1963 Dan Sikes 283 1964 Billy Casper 277 1965 Doug Sanders 274 1966 Phil Rodgers 278 1967 Doug Sanders 275 1968 G. Dickinson 275 1969 Tom SHaw 276 1970 Mike Hill 279 1971 J. C. Snead 275 1972 Jack Nicklaus 276 1973 Lee Trevino 276 1974 Brian Allin 272 1975 Jack Nicklaus 276 1976 Hubert Green 270 1977 Andy Bean 277 1978 Tom Weiskopf 272 1979 Mark McCumber 279 1981 Ray Floyd 273 1982 Andy Bean 278 1983 Gary Koch 271 1984 Tom	1979 *Bob Byman 278 1980 Dave Eichelberger 279 1981 Andy Bean 266 1982 *Tom Kite 278 1983 *Mike Nicolette 283 1984 *Gary Koch 272 1985 Fuzzy Zoeller 275 USF&G CLASSIC Year Winner Score 1938 Harry Cooper 285 1939 Henry Picard 284 1940 Jimmy Demaret 286 1941 Henry Picard 276 1942 Lloyd Mangrum 281 1943 No Tournament 1944 Sammy Byrd 285 1945 *Byron Nelson 284 1946 Byron Nelson 277 1947 No Tournament 1948 Bob Hamilton 280 1949- 1957 No Tournaments 1958 *Billy Casper 278 1959 Bill Collins 280 1960 D. Finsterwald 270 1961 Doug Sanders 272 1962 Bo Wininger 281

Past Winners of PGA TOUR Events (cont'd.)

1965	Dick Mayer	273 1966	*Doug Sanders276	1962 *Bobby Nichols 278
	Frank Beard		George Archer 267	1963 Bob Charles 268
1966				1964 Mike Souchak 278
1967	George Knudson		Billy Casper 267	
1968	George Archer		*Gene Littler274	1965 Bobby Nichols 273
1969	*Larry Hinson		Gary Player271	1966 Arnold Palmer 275
1970	*Miller Barber		*Bud Allin 275	1967 Frank Beard 274
1971	Frank Beard	276 1972	*George Archer 272	1968 R. De Vicenzo 274
1972	Gary Player		Juan Rodriquez 267	1969 No Tournament
	*Jack Nicklaus		Bob Charles 270	1970 *Gibby Gilbert 282
1974	Lee Trevino		Tom Weiskopf 275	1971 *Hubert Green 280
1975	Billy Casper	271 1976	Al Geiberger268	1972 Bruce Devlin 278
	billy Casper	274 1977	Danny Edwards 276	1973 Bruce Crampton 277
1976	Larry Ziegler			1974 Dave Hill 276
1977	Jim Simons		Seve Ballesteros 282	1974 Dave Mill
1978	Lon Hinkle		Ray Floyd 282	1975 Bruce Crampton 273
1979	Hubert Green		Craig Stadler 275	1976 Lee Elder 278
1980	Tom Watson	273 1981	*Larry Nelson281	1977 Gene Littler 276
1981	Tom Watson		Danny Edwards 285	1978 Gary Player 270
1982	‡Scott Hoch	206 1983	Lanny Wadkins 275	1979 Wayne Levi 268
1983	Bill Rogers	274 1984	Andy Bean280	1980 *Curtis Strange 266
1984	Bob Eastwood		Joey Sindelar 285	1981 ‡Ron Streck 198
			body diridolar	1982 *Ed Sneed 275
1985	‡Seve Ballesteros	QEA	PINES HERITAGE	1983 David Graham 275
DANI	ACONIC	SEA	PINES HENITAGE	
	ASONIC	Year	Winner Score	1984 Corey Pavin
LAS	VEGAS	1969	Arnold Palmer 283	1985 Ray Floyd 277
Year	Winner So	ore 1970	Bob Goalby 280	
and the same of			Hale Irwin 279	MONY T OF C
1983	Fuzzy Zoeller		Johnny Millor 291	
1984	Denis Watson		Johnny Miller 281	Year Winner Score
1985	Curtis Strange		Hale Irwin	1953 Al Besselink 280
		1974	Johnny Miller 276	1954 Art Wall 278
GRE	ENSBORO OPEN		Jack Nicklaus 271	1955 Gene Littler 280
Year	Winner Se	core 1976	Hubert Green 274	1956 Gene Littler 281
		19//	Graham Marsh 273	1957 Gene Littler 285
1938	Sam Snead		Hubert Green 277	1958 Stan Leonard 275
1939	Ralph Guldahl		Tom Watson 270	1959 Mike Souchak281
1940	Ben Hogan		*Doug Tewell 280	1960 Jerry Barber 268
1941	Byron Nelson	276 1981	Bill Rogers 278	1961 Sam Snead
1942				
1010	Sam Byrd	2/9 1982	*Tom Watson 280	
1943-		1002	*Tom Watson 280	1962 Arnold Palmer276
		1983	Fuzzy Zoeller 275	1962 Arnold Palmer 276 1963 Jack Nicklaus 273
1944	No Tournaments	1983 1984	Fuzzy Zoeller 275 Nick Faldo 270	1962 Arnold Palmer
1944 1945	No Tournaments Byron Nelson	1983 1984 1985	Fuzzy Zoeller 275	1962 Arnold Palmer
1944 1945 1946	No Tournaments Byron Nelson Sam Snead	1983 1984 271 270 1985	Fuzzy Zoeller 275 Nick Faldo 270 Bernhard Langer 273	1962 Arnold Palmer
1944 1945 1946 1947	No Tournaments Byron Nelson Sam Snead Vic Ghezzi	1983 1984 271 270 286 HOL	Fuzzy Zoeller 275 Nick Faldo 270	1962 Arnold Palmer 276 1963 Jack Nicklaus 273 1964 Jack Nicklaus 279 1965 Arnold Palmer 287 1966 *Arnold Palmer 283 1967 Frank Beard 278
1944 1945 1946 1947 1948	No Tournaments Byron Nelson Sam Snead Vic Ghezzi Lloyd Mangrum	1983 1984 271 270 286 278 HOL	Fuzzy Zoeller	1962 Arnold Palmer 276 1963 Jack Nicklaus 273 1964 Jack Nicklaus 279 1965 Arnold Palmer 277 1966 *Arnold Palmer 283 1967 Frank Beard 278 1968 Don January 276
1944 1945 1946 1947 1948 1949	No Tournaments Byron Nelson Sam Snead Vic Ghezzi Lloyd Mangrum	1983 1984 271 270 286 278 276 HOL Year	Fuzzy Zoeller	1962 Arnold Palmer 276 1963 Jack Nicklaus 273 1964 Jack Nicklaus 279 1965 Arnold Palmer 277 1966 *Arnold Palmer 283 1967 Frank Beard 278 1968 Don January 276 1969 Gary Player 284
1944 1945 1946 1947 1948 1949 1950	No Tournaments Byron Nelson Sam Snead Vic Ghezzi Lloyd Mangrum *Sam Snead Sam Snead	1983 1984 271 1985 270 286 HOL 278 Year 269 1946	Fuzzy Zoeller	1962 Arnold Palmer 276 1963 Jack Nicklaus 273 1964 Jack Nicklaus 279 1965 Arnold Palmer 277 1966 *Arnold Palmer 283 1967 Frank Beard 278 1968 Don January 276 1969 Gary Player 284 1970 Frank Beard 273
1944 1945 1946 1947 1948 1949 1950 1951	No Tournaments Byron Nelson Sam Snead Vic Ghezzi Lloyd Mangrum *Sam Snead Sam Snead Art Doering	1983 1984 1984 1985 270 286 HOL 278 Year 269 1946 279 1947	Fuzzy Zoeller .275 Nick Faldo .270 Bernhard Langer .273 JSTON OPEN Winner Score Byron Nelson .274 Bobby Locke .277	1962 Arnold Palmer 276 1963 Jack Nicklaus 273 1964 Jack Nicklaus 279 1965 Arnold Palmer 283 1967 Frank Beard 278 1968 Don January 276 1969 Gary Player 284 1970 Frank Beard 273 1971 Jack Nicklaus 279
1944 1945 1946 1947 1948 1949 1950 1951 1952	No Tournaments Byron Nelson Sam Snead Vic Ghezzi Lloyd Mangrum *Sam Snead Sam Snead Art Doering Dave Douglas	1983 1984 271 1985 270 286 HOL 278 Year 269 1946 279 1947 277 1948	Fuzzy Zoeller	1962 Arnold Palmer 276 1963 Jack Nicklaus 273 1964 Jack Nicklaus 279 1965 Arnold Palmer 283 1967 Frank Beard 278 1968 Don January 276 1969 Gary Player 284 1970 Frank Beard 273 1971 Jack Nicklaus 279 1972 *Bobby Mitchell 280
1944 1945 1946 1947 1948 1949 1950 1951 1952 1953	No Tournaments Byron Nelson Sam Snead Vic Ghezzi Lloyd Mangrum *Sam Snead Sam Snead Art Doering Dave Douglas *Earl Stewart	1983 271 270 286 278 276 287 279 269 279 277 1948 275 1949	Fuzzy Zoeller	1962 Arnold Palmer 276 1963 Jack Nicklaus 273 1964 Jack Nicklaus 279 1965 Arnold Palmer 277 1966 *Arnold Palmer 283 1967 Frank Beard 278 1968 Don January 276 1969 Gary Player 284 1970 Frank Beard 273 1971 Jack Nicklaus 279 1972 *Bobby Mitchell 280 1973 Jack Nicklaus 276
1944 1945 1946 1947 1948 1949 1950 1951 1952 1953	No Tournaments Byron Nelson Sam Snead Vic Ghezzi Lloyd Mangrum *Sam Snead Sam Snead Art Doering Dave Douglas *Earl Stewart *Doug Ford	1983 1984 1985 270 286 278 276 276 276 269 1946 279 1947 277 1948 275 1949 283	Fuzzy Zoeller	1962 Arnold Palmer 276 1963 Jack Nicklaus 273 1964 Jack Nicklaus 279 1965 Arnold Palmer 283 1967 Frank Beard 278 1968 Don January 276 1969 Gary Player 284 1970 Frank Beard 273 1971 Jack Nicklaus 279 1972 *Bobby Mitchell 280
1944 1945 1946 1947 1948 1949 1950 1951 1952 1953	No Tournaments Byron Nelson Sam Snead Vic Ghezzi Lloyd Mangrum *Sam Snead Sam Snead Art Doering Dave Douglas *Earl Stewart *Doug Ford	1983 1984 1985 270 286 278 276 276 276 269 1946 279 1947 277 1948 275 1949 283	Fuzzy Zoeller	1962 Arnold Palmer 276 1963 Jack Nicklaus 273 1964 Jack Nicklaus 279 1965 Arnold Palmer 277 1966 *Arnold Palmer 283 1967 Frank Beard 278 1968 Don January 276 1969 Gary Player 284 1970 Frank Beard 273 1971 Jack Nicklaus 279 1972 *Bobby Mitchell 280 1973 Jack Nicklaus 276
1944 1945 1946 1947 1948 1949 1950 1951 1952 1953 1954	No Tournaments Byron Nelson Sam Snead Vic Ghezzi Lloyd Mangrum *Sam Snead Sam Snead Art Doering Dave Douglas *Earl Stewart *Doug Ford Sam Snead *Sam Snead *Sam Snead *Sam Snead	1983 1984 1985 270 286 278 276 279 269 279 1947 277 1948 275 1949 283 1950 273 1951 279 1952	Fuzzy Zoeller	1962 Arnold Palmer 276 1963 Jack Nicklaus 273 1964 Jack Nicklaus 279 1965 Arnold Palmer 277 1966 *Arnold Palmer 283 1967 Frank Beard 278 1968 Don January 276 1969 Gary Player 284 1970 Frank Beard 273 1971 Jack Nicklaus 279 1972 *Bobby Mitchell 280 1973 Jack Nicklaus 276 1974 Johnny Miller 280
1944 1945 1946 1947 1948 1950 1951 1952 1953 1954 1955	No Tournaments Byron Nelson Sam Snead Vic Ghezzi Lloyd Mangrum *Sam Snead Sam Snead Art Doering Dave Douglas *Earl Stewart *Doug Ford Sam Snead *Sam Snead *Sam Snead *Sam Snead	1983 1984 1985 270 286 278 276 279 269 279 1947 277 1948 275 1949 283 1950 273 1951 279 1952	Fuzzy Zoeller	1962 Arnold Palmer 276 1963 Jack Nicklaus 273 1964 Jack Nicklaus 279 1965 Arnold Palmer 287 1966 *Arnold Palmer 283 1967 Frank Beard 278 1968 Don January 276 1969 Gary Player 284 1970 Frank Beard 273 1971 Jack Nicklaus 279 1972 *Bobby Mitchell 280 1973 Jack Nicklaus 276 1974 Johnny Miller 280 1975 *Al Geiberger 277 1976 Don January 277
1944 1945 1946 1947 1948 1950 1951 1952 1953 1954 1955 1956 1957	No Tournaments Byron Nelson Sam Snead Vic Ghezzi Lloyd Mangrum *Sam Snead Sam Snead Art Doering Dave Douglas *Earl Stewart *Doug Ford Sam Snead *Sam Snead Sam Snead Stan Leonard	1983 1984 1985 270 286 278 276 279 269 279 1947 277 1948 275 1949 275 1950 273 1951 279 1952 276 1953	Fuzzy Zoeller	1962 Arnold Palmer 276 1963 Jack Nicklaus 273 1964 Jack Nicklaus 279 1965 Arnold Palmer 283 1967 Frank Beard 278 1968 Don January 276 1969 Gary Player 284 1970 Frank Beard 273 1971 Jack Nicklaus 279 1972 *Bobby Mitchell 280 1973 Jack Nicklaus 276 1974 Johnny Miller 280 1975 *Al Geiberger 277 1976 Don January 277 1977 *Jack Nicklaus 281
1944 1945 1946 1947 1948 1950 1951 1952 1953 1954 1955 1956 1957 1958	No Tournaments Byron Nelson Sam Snead Vic Ghezzi Lloyd Mangrum *Sam Snead Sam Snead Art Doering Dave Douglas *Earl Stewart *Doug Ford Sam Snead Sam Snead Stan Leonard Bob Goalby	1983 271 270 286 278 276 269 279 277 277 1948 275 1949 283 1950 273 1951 279 1952 279 1952 275 1953 275 1953 275 1954 275 1955 275 1955 275 1955 275 1955 275 1955 275 1955 275 1955 275 1955 275 1955 275 1955 275 1955 275 1955 275 1955 275 1955 275 275 275 275 275 275 275 2	Fuzzy Zoeller	1962 Arnold Palmer 276 1963 Jack Nicklaus 273 1964 Jack Nicklaus 279 1965 Arnold Palmer 277 1966 Arnold Palmer 283 1967 Frank Beard 278 1968 Don January 276 1969 Gary Player 284 1970 Frank Beard 273 1971 Jack Nicklaus 279 1972 Bobby Mitchell 280 1973 Jack Nicklaus 276 1974 Johnny Miller 280 1975 Al Geiberger 277 1976 Don January 277 1977 Jack Nicklaus 281 1978 Gary Player 281
1944 1945 1946 1947 1948 1949 1950 1951 1952 1953 1954 1955 1956 1957 1958	No Tournaments Byron Nelson Sam Snead Vic Ghezzi Lloyd Mangrum *Sam Snead Sam Snead Art Doering Dave Douglas *Earl Stewart *Doug Ford Sam Snead *Sam Snead *Sam Snead Stan Leonard Bob Goalby D. Finsterwald	1983 271 270 286 278 276 276 269 1946 279 1947 277 1948 275 1949 283 1950 273 1951 279 1952 276 1953 275 1954 275 1955 277 277 277 277 277 277 277 2	Fuzzy Zoeller	1962 Arnold Palmer 276 1963 Jack Nicklaus 273 1964 Jack Nicklaus 279 1965 Arnold Palmer 277 1966 *Arnold Palmer 283 1967 Frank Beard 278 1968 Don January 276 1969 Gary Player 284 1970 Frank Beard 273 1971 Jack Nicklaus 279 1972 *Bobby Mitchell 280 1973 Jack Nicklaus 276 1974 Johnny Miller 280 1975 *Al Geiberger 277 1976 Don January 277 1977 *Jack Nicklaus 281 1978 Gary Player 281 1979 Tom Watson 275
1944 1945 1946 1947 1948 1949 1950 1951 1953 1954 1955 1956 1957 1958 1959 1960	No Tournaments Byron Nelson Sam Snead Vic Ghezzi Lloyd Mangrum *Sam Snead Sam Snead Art Doering Dave Douglas *Earl Stewart *Doug Ford Sam Snead *Sam Snead *Sam Snead Stan Leonard Bob Goalby D. Finsterwald Sam Snead	1983 1984 1985 270 286 278 276 269 1946 279 1947 277 1948 275 1951 273 1951 279 1952 276 1953 275 1954 275 1955 276 1955 277 1955 277 1955 277 1955	Fuzzy Zoeller	1962 Arnold Palmer 276 1963 Jack Nicklaus 273 1964 Jack Nicklaus 279 1965 Arnold Palmer 277 1966 *Arnold Palmer 283 1967 Frank Beard 278 1968 Don January 276 1969 Gary Player 284 1970 Frank Beard 273 1971 Jack Nicklaus 279 1972 *Bobby Mitchell 280 1973 Jack Nicklaus 276 1974 Johnny Miller 280 1975 *Al Geiberger 277 1976 Don January 277 1977 *Jack Nicklaus 281 1978 Gary Player 281 1979 Tom Watson 275 1980 Tom Watson 276
1944 1945 1946 1947 1949 1950 1951 1952 1953 1954 1955 1956 1957 1959 1960 1961	No Tournaments Byron Nelson Sam Snead Vic Ghezzi Lloyd Mangrum *Sam Snead Sam Snead Art Doering Dave Douglas *Earl Stewart *Doug Ford Sam Snead *Sam Snead *Sam Snead Stan Leonard Bob Goalby D. Finsterwald Sam Snead Mike Souchak	1983 1984 1985 270 286 278 276 276 279 1947 277 1948 275 1949 283 1950 273 1951 279 1952 276 1953 275 1955 275 1955 275 1955 277 1956 277 1957 277 1956 277	Fuzzy Zoeller	1962 Arnold Palmer 276 1963 Jack Nicklaus 273 1964 Jack Nicklaus 279 1965 Arnold Palmer 287 1966 *Arnold Palmer 283 1967 Frank Beard 278 1968 Don January 276 1969 Gary Player 284 1970 Frank Beard 273 1971 Jack Nicklaus 279 1972 *Bobby Mitchell 280 1973 Jack Nicklaus 276 1974 Johnny Miller 280 1975 *Al Geiberger 277 1976 Don January 277 1977 *Jack Nicklaus 281 1978 Gary Player 281 1979 Tom Watson 275 1980 Tom Watson 276 1981 Lee Trevino 273
1944 1945 1946 1947 1949 1950 1951 1952 1953 1954 1955 1958 1959 1960 1961 1962	No Tournaments Byron Nelson Sam Snead Vic Ghezzi Lloyd Mangrum *Sam Snead Sam Snead Art Doering Dave Douglas *Earl Stewart *Doug Ford Sam Snead *Sam Snead Stan Leonard Bob Goalby D. Finsterwald Sam Snead Mike Souchak Billy Casper	1983 1984 1985 270 286 278 276 279 1947 277 1948 275 1949 283 1950 273 1951 279 1952 276 1953 275 1954 278 1954 279 1952 276 1954 277 1958 275 1954 276 1954 277 1956	Fuzzy Zoeller	1962 Arnold Palmer 276 1963 Jack Nicklaus 273 1964 Jack Nicklaus 279 1965 Arnold Palmer 277 1966 *Arnold Palmer 283 1967 Frank Beard 278 1968 Don January 276 1969 Gary Player 284 1970 Frank Beard 273 1971 Jack Nicklaus 279 1972 *Bobby Mitchell 280 1973 Jack Nicklaus 276 1974 Johnny Miller 280 1975 *Al Geiberger 277 1976 Don January 277 1977 *Jack Nicklaus 281 1978 Gary Player 281 1979 Tom Watson 275 1980 Tom Watson 276 1981 Lee Trevino 273 1982 Lanny Wadkins 280
1944 1945 1946 1947 1948 1949 1950 1951 1952 1953 1954 1955 1956 1957 1968 1969 1961 1962 1963	No Tournaments Byron Nelson Sam Snead Vic Ghezzi Lloyd Mangrum *Sam Snead Sam Snead Art Doering Dave Douglas *Earl Stewart *Doug Ford Sam Snead Stan Leonard Bob Goalby D. Finsterwald Sam Snead Mike Souchak Billy Casper Doug Sanders	1983 271 270 286 278 276 269 279 277 277 1948 275 1949 275 1949 283 1950 273 1951 279 1952 276 1953 275 1954 279 1955 276 1955 276 1957 277 1958 278 1958 279 1958 270 1958 270 1958 270 1958 270 1958 270 1958	Fuzzy Zoeller	1962 Arnold Palmer 276 1963 Jack Nicklaus 273 1964 Jack Nicklaus 279 1965 Arnold Palmer 283 1967 Frank Beard 278 1968 Don January 276 1969 Gary Player 284 1970 Frank Beard 273 1971 Jack Nicklaus 279 1972 *Bobby Mitchell 280 1973 Jack Nicklaus 276 1974 Johnny Miller 280 1975 *Al Geiberger 277 1976 Don January 277 1977 *Jack Nicklaus 281 1978 Gary Player 281 1979 Tom Watson 275 1980 Tom Watson 276 1981 Lee Trevino 273 1982 Lanny Wadkins 280 1983 Lanny Wadkins 280
1944 1945 1946 1947 1948 1949 1950 1951 1952 1953 1954 1955 1956 1957 1968 1969 1961 1962 1963	No Tournaments Byron Nelson Sam Snead Vic Ghezzi Lloyd Mangrum *Sam Snead Sam Snead Art Doering Dave Douglas *Earl Stewart *Doug Ford Sam Snead Stan Leonard Bob Goalby D. Finsterwald Sam Snead Mike Souchak Billy Casper Doug Sanders *Julius Boros	1983 271 270 286 278 276 269 279 277 277 1948 277 1949 283 1950 273 1951 279 1952 276 1953 275 1954 278 1955 276 1956 276 1956 277 1956 277 1956 277 1958 277 1958 277 1959 277 1960	Fuzzy Zoeller	1962 Arnold Palmer 276 1963 Jack Nicklaus 273 1964 Jack Nicklaus 279 1965 Arnold Palmer 277 1966 *Arnold Palmer 283 1967 Frank Beard 278 1968 Don January 276 1969 Gary Player 284 1970 Frank Beard 273 1971 Jack Nicklaus 279 1972 *Bobby Mitchell 280 1973 Jack Nicklaus 276 1974 Johnny Miller 280 1975 *Al Geiberger 277 1976 Don January 277 1977 *Jack Nicklaus 281 1978 Gary Player 281 1979 Tom Watson 275 1980 Tom Watson 276 1981 Lee Trevino 273 1982 Lanny Wadkins 280

BYRON NELSON	1964 Billy Casper 279	MFRS. HANOVER
Year Winner Score	1965 B. Crampton 276 1966 Bruce Devlin 280	WESTCHESTER
1944 Byron Nelson 276	1967 Dave Stockton	Year Winner Score
1945 Sam Snead276	1968 Billy Casper 275	1967 Jack Nicklaus 272
1946 Ben Hogan 284	1969 G. Dickinson 278	1968 Julius Boros 272
1947-	1970 H. Blancas	1969 Frank Beard 275
1955 No Tournaments	1971 Gene Littler 283	1970 B. Crampton 273
1956 Don January 268	1972 Jerry Heard275	1971 Arnold Palmer 270
1956A*Peter Thomson 267	1973 Tom Weiskopf 276	1972 Jack Nicklaus 270
1957 Sam Snead264	1974 Rod Curl	1973 *Bobby Nichols 272
1958 *Sam Snead 272	1975 Hosted TPC	1974 Johnny Miller 269
1959 Julius Boros 274	1976 Lee Trevino	1975 *Gene Littler 271
1960 *Johnny Pott 275	1977 Ben Crenshaw 272	1976 David Graham 272
1961 Earl Stewart, Jr 278	1978 Lee Trevino	1977 Andy North 272
1962 Billy Maxwell277	1979 Al Geiberger 274	1978 Lee Elder
1963 No Tournament	1980 Bruce Lietzke 271	1979 Jack Renner 277
1964 Charles Coody 271	1981 Fuzzy Zoeller 274	1980 Curtis Strange 273
1965 No Tournament	1982 Jack Nicklaus 273	1981 Ray Floyd
1966 R. De Vicenzo 276	1983 *Jim Colbert	1982 Bob Gilder
1967 Bert Yancey 274	1984 *Peter Jacobsen 270	1983 Seve Ballesteros 276
1968 Miller Barber 270	1985 Corey Pavin 266	1984 Scott Simpson 269
1969 Bruce Devlin 277	1905 Coley Favill200	1985 *Roger Maltbie 275
1970 *Jack Nicklaus274		Today Managar
1971 Jack Nicklaus 274	MEMORIAL	GEORGIA-PACIFIC
1972 Juan Rodriquez 273		ATLANTA CLASSIC
1973 *Lanny Wadkins 277	Year Winner Score	
1974 Brian Allin	1976 *Roger Maltbie 288	Year Winner Score
1975 Tom Watson 269	1977 Jack Nicklaus 281	1967 Bob Charles 284
1976 Mark Hayes 273	1978 Jim Simons 284	1968 Bob Lunn
1977 Ray Floyd 276	1979 Tom Watson 285	1969 *Bert Jancey 277
1978 Tom Watson 272	1980 David Graham 280	1970 Tommy Aaron 275
1979 Tom Watson 275	1981 Keith Fergus 284	1971 *G. Dickinson 275
1980 Tom Watson 274	1982 Raymond Floyd 281	1972 Bob Lunn 275
1981 *Bruce Lietzke 281	1983 Hale Irwin	1973 Jack Nicklaus 272
1982 Bob Gilder 266	1984 *Jack Nicklaus 270	1974 Host TPC
1983 Ben Crenshaw 273	1985 Hale Irwin	1975 Hale Irwin 271
1984 Craig Stadler276		1976 Host U.S. Open
1985 *Bob Eastwood 272		1977 Hale Irwin 273
001 01111 111	KEMPER OPEN	1978 Jerry Heard269
COLONIAL NIT	Year Winner Score	1979 Andy Bean 265
Year Winner Score		1980 Larry Nelson 270
		1981 *Tom Watson 277
1946 Ben Hogan279 1947 Ben Hogan279		1982 *Keith Fergus 273
1948 C. Heafner		1983 ‡Calvin Peete 206
1949 No Tournament		1984 Tom Kite
1950 Sam Snead 277		1985 *Wayne Levi273
1951 C. Middlecoff 282		
1952 Ben Hogan 279	1974 *Bob Menne 270 1975 Ray Floyd 278	ST. JUDE CLASSIC
		Year Winner Score
	1977 Tom Weiskopf 277	1958 Billy Maxwell 267
	1978 Andy Bean 273	1959 *Don Whitt
	1979 Jerry McGee 272	1960 *Tommy Bolt 273
	1980 John Mahaffey 275	1961 C. Middlecoff 266
	1981 Craig Stadler 270	1962 *Lionel Hebert 267
1959 *Ben Hogan 285 1960 Julius Boros 280	1982 Craig Stadler 275	1963 *Tony Lema 270
	1983 *Fred Couples 287	1964 Mike Souchak 270
1961 Doug Sanders 281 1962 *Arnold Palmer 281	1984 Greg Norman 280 1985 Bill Glasson 278	1965 *Jack Nicklaus 271
1963 Julius Boros	1985 Bill Glasson 278	1966 Bert Yancey 265
1303 Julius Burus 2/9		1967 Dave Hill272

196 197 197 197 197 197 197 197	9 Dave Hill 265 70 Dave Hill 267 71 Lee Trevino 268 72 Lee Trevino 281 73 Dave Hill 283 74 Gary Player 273 75 Gene Littler 270 76 Gibby Gilbert 273	1943- 1944 No Tournaments 1945 Byron Nelson 280 1946 *George Fazio 278 1947 Bobby Locke 268 1948 C. W. Congdon 280 1949 Dutch Harrison 271 1950 Jim Ferrier 271 1951 Jim Ferrier 273 1952 John Palmer 263 1953 Dave Douglas 273 1954 Pat Fletcher 280	1983 1984 1985 HAR	Ben Crenshaw 272 John Mahaffey 276 A-Two Tournaments (Moved from Napa, Ca. to Kingsmill, VA., in 1981) ‡Calvin Peete 203 Calvin Peete 276 Ronnie Black 267 *Mark Wiebe 273 RDEE'S GOLF SSIC
		1955 Arnold Palmer 265		Winner Score
198		1956 #Doug Sanders 273	Year	
198		1957 George Bayer271	1972	Deane Beman 279
19		1958 Wesley Ellis, Jr 267	1973	Sam Adams
19		1959 Doug Ford 276	1974	Dave Stockton 271
	85 *Hal Sutton	1960 Art Wall, Jr 269	1975	Roger Maltbie 275
19	85 Hai Sulloit	1961 Jacky Cupit 270	1976	John Lister
		1962 Ted Kroll 278	1977	Mike Morley
0	ANADIAN OPEN	1963 Doug Ford 280	1978	Victor Regalado 269 D. A. Weibring 266
C		1964 Nel Nagle	1979	Scott Hoch266
Ye		1965 Gene Littler 273	1980	*Dave Barr270
19	04 J. H. Oke 156	1966 D. Massengale 280		Payne Stewart 268
19	05 George Cumming 148	1967 *Billy Casper 279	1002	*Danny Edwards 266
19	06 Charles Murray170	1968 Bob Charles 274	1984	
	07 Percy Barrett 306	1969 *Tommy Aaron 275	1985	0.07
	08 Albert Murray 300	1970 Kermit Zarley 279		
	09 Karl Keffer	1971 *Lee Trevino	CAN	NON SDJ
	10 Daniel Kenny 303	1972 Gay Brewer 275	HAF	RTFORD OPEN
	Charles Murray314 12 George Sargent299	1973 Tom Weiskopf 278 1974 Bobby Nichols 270	Year	Winner Score
	112 George Sargent 299 113 Albert Murray 295	그 사이 [] : [그리고 (그리고) 하고 있다. 그리고 있는 사이지의 그리고 그 그 그 그 그 그 그 그 그리고 있다.		
	114 Karl Keffer	1975 *Tom Weiskopf 274 1976 Jerry Pate	1952	0.00
	915-	1977 Lee Trevino	1953	*Tommy Bolt
	18 No Tournaments	1978 Bruce Lietzke	1954	
	19 J. Douglas Edgar 278	1979 Lee Trevino 281		*Arnold Palmer274
	20 *J. Douglas Edgar 298	1980 Bob Gilder	1957	
	921 W. H. Trovinger 293	1981 Peter Oosterhuis 280	1958	
	322 Al Watrous 303	1982 Bruce Lietzke 277	1959	
15	923 C. W. Hackney 295	1983 *John Cook 277	1960	Arnold Palmer 270
19	924 Leo Diegel 285	1984 Greg Norman 278	1961	*Billy Maxwell 271
15	925 Leo Diegel 295	1985 Curtis Strange 279	1962	Bob Goalby271
	926 Mac Smith 283		1963	Billy Casper271
	927 T. D. Armour 288	ANHEUSER-BUSCH	1964	
	928 Leo Diegel282		1965	5 *Billy Casper 274
	929 Leo Diegel 274	Year Winner Score	1966	6 Art Wall
13	930 *T. D. Armour	1968 Kermit Zarley 273	1967	7 Chas, Sifford272
	931 *Walter Hagen 292 932 Harry Cooper 290	1969 Miller Barber 135	1968	Billy Casper 266 9 *Bob Lunn
	932 Harry Cooper 290 933 Joe Kirkwood 282	1969A*Jack Nicklaus 273		
	934 T. D. Armour 287	1970 *Ken Still 278	1970	1 *George Archer 266
	935 Gene Kunes 280	1971 Billy Casper 269	107	2 *Lee Trevino269
	936 Lawson Little 271	1972 George Knudson 271	197	
	937 Harry Cooper 285	1973 *Ed Sneed	197	
	938 *Sam Snead 277	070	197	5 *Don Bies
	939 H. McSpaden 282	1975 Johnny Miller	197	
	940 *Sam Snead281	1976 J. C. Shead	197	
	941 Sam Snead 274	1977 Miller Barber	197	8 Rod Funseth 264
	942 Craig Wood 275	1979 John Fought	197	
	The state of the s	1979 UUIII T OUGIT ETT		


1980 *Howard Twitty 266	1952 Lloyd Mangrum 274	B. C. OPEN
1981 Hubert Green 264	1953 Dutch Harrison 278	Year Winner Score
1982 Tim Norris	1954 *Lloyd Mangrum 277	1973 Hubert Green 266
1983 Curtis Strange268	1955 C. Middlecoff 272	1974 *Richie Karl
1984 Peter Jacobsen 269	1956 *Mike Fetchick 284	1975 Don Iverson
1985 *Phil Blackmar 271	1957 *Doug Ford 279	1976 Bob Wynn
	1958 Doug Sanders 275	
WESTERN OPEN	1959 Mike Souchak 272	
Year Winner Score	1960 *Stan Leonard 278 1961 Arnold Palmer 271	
1899 *Willie Smith		- BE
1900 No Tournament	1962 Jacky Cupit 281 1963 *Arnold Palmer 280	
1901 L. Auchterlonie 160	1964 J. Rodriguez 268	
1902 Willie Anderson 299	1965 Billy Casper270	
1903 Alex Smith	1966 Billy Casper 283	1983 Pat Lindsey
1904 Willie Anderson304	1967 Jack Nicklaus 274	
1905 Arthur Smith	1968 Jack Nicklaus 273	1985 Joey Sindelar 274
1906 Alex Smith	1969 Billy Casper 276	DANK OF BOSTON
1907 Robt. Simpson 307	1970 Hugh Royer 273	BANK OF BOSTON
1908 Willie Anderson 299	1971 B. Crampton 279	Year Winner Score
1909 Willie Anderson 288	1972 Jim Jamieson 271	1965 Tony Lema279
1910 #Chas. Evans, Jr 6&5	1973 Billy Casper 272	1968 Arnold Palmer 276
1911 Robt. Simpson 2&1	1974 Tom Watson 287	1969 Tom SHaw 280
1912 Mac Smith 299	1975 Hale Irwin	1970 Billy Casper 277
1913 J. J. McDermott 295	1976 Al Geiberger 288	
1914 Jim Barnes 293	1977 Tom Watson 283	
1915 Tom McNamara 304	1978 *Andy Bean 282	
1916 Walter Hagen 286	1979 *Larry Nelson 286	
1917 Jim Barnes 283	1980 Scott Simpson 281	
1918 No Tournament	1981 Ed Fiori	
1919 Jim Barnes 283	1982 Tom Weiskopf 276	
1920 Jock Hutchison 296	1983 Mark McCumber 284	
1921 Walter Hagen 287	1984 *Tom Watson 280	
1922 Mike Brady 291	1985*#Scott Verplank279	
1923 Jock Hutchinson 281		
1924 W. Mehlhorn 293	BUICK ODEN	1981 Jack Renner 273 1982 Bob Gilder 271
1925 Mac Smith 281	BUICK OPEN	
1926 Walter Hagen 279	Year Winner Score	
1927 Walter Hagen 281	1958 Billy Casper 285	
1928 Abe Espinosa 291	1959 Art Wall	1985 George Burns 267
1929 Tommy Armour 273	1960 Mike Souchak 282	MILWALKEE OPEN
1930 Gene Sarazen 278	1961 Jack Burke, Jr 284	MILWAUKEE OPEN
1931 Ed Dudley 280	1962 Bill Collins 284	Year Winner Score
1932 Walter Hagen 287	1963 Julius Boros 274	1968 Dave Stockton 275
1933 Mac Smith 282	1964 Tony Lema 277	1969 Ken Still 277
1934 *Harry Cooper 274 1935 John Revolta 290	1965 Tony Lema 280	1970 Deane Beman 276
	1966 Phil Rodgers 284	1971 D. Eichelberger 270
	1967 Julius Boros 283	1972 Jim Colbert271
	1968 Tom Weiskopf 280	1973 Dave Stockton 276
	1969 Dave Hill 277	1974 Ed Sneed
1939 Byron Nelson 281 1940 *Jimmy Demaret 293	1975 (2T) Spike Kelley 208	1975 Art Wall
1941 Ed Oliver275	1976 (2T) Ed Sabo 279	1976 Dave Hill270
1942 Herman Barron 276	1977 Bobby Cole 271	1977 D. Eichelberger 278
1943-	1978 *Jack Newton 280	1978 *Lee Elder
1945 No Tournaments	1979 *John Fought 280	1979 Calvin Peete 269
1946 Ben Hogan271	1980 Peter Jacobsen 276	1980 Bill Kratzert
1947 Johnny Palmer 270	1981 *Hale Irwin	1981 Jay Haas 274
1948 *Ben Hogan281	1982 Lanny Wadkins 273	1982 Calvin Peete
1949 Sam Snead 268	1983 Wayne Levi 272	1983 *Morris Hatalsky 275
1950 Sam Snead 282	1984 Denis Watson 271	1984 Mark O'Meara 272
1951 Marty Furgol 270	1985 Ken Green 268	1985 Jim Thorpe 274
		viii i oipo

SOUTHWEST CLASSIC	1973 Ben Crenshaw 270	Oklahoma City,
Year Winner Score	1974 Terry Diehl 269	Oklahoma)
1981 Tom Weiskopf 278	1975 *Don January 275	1969 No Tournament
1982 Wayne Levi	1976 *Butch Baird	1970 Arnold Palmer
1983 Rex Caldwell 282	1977 Hale Irwin	Jack Nicklaus 259
1984 Curtis Strange 273	1978 Ron Streck	(Lauren Valley G.C.,
1985 *Hal Sutton	1979 Lou Graham 268	Ligonier, Pa.)
1305 Hai Guttori	1980 Lee Trevino 265	1971 Arnold Palmer
TEXAS OPEN	1981 *Bill Rogers 266	Jack Nicklaus 257
	1982 Jay Haas	(Laurel Valley)
Year Winner Score	1983 Jim Colbert	1972 Babe Hiskey
1922 Bob MacDonald 281	1984 Calvin Peete 266	Kermit Zarley 262
1923 Walter Hagen 279	1985 *John Mahaffey 268	(Laurel Valley)
1924 Joe Kirkwood 279	SOUTHERN OPEN	1973 No Tournament
1925 Joe Turnesa 284		1974 Hubert Green
1926 Mac Smith 288	Year Winner Score	Mac McLendon 255
1927 B. Cruikshank 272	1970 Mason Rudolph 274	(Walt Disney World
1928 Bill Mehlhorn 297	1971 Johnny Miller 267	Lake Buena Vista, Fla)
1929 Bill Mehlhorn 277	1972 *DeWitt Weaver 276	1975 Jim Colbert
1930 Denny Shute 277	1973 Gary Player 270	Dean Refram 252
1931 Abe Espinosa281	1974 Forrest Fezler 271	1976 *Woody Blackburn Bill Kratzert
1932 Clarence Clark 287	1975 Hubert Green 264	1977 Grier Jones
1933 No Tournament	1976 Mac McLendon 274	Gibby Gilbert 253
1934 Wiffy Cox 283	1977 Jerry Pate 266	1978 Wayne Levi
1935-	1978 Jerry Pate 269	Bob Mann 254
1938 No Tournaments	1979 *Ed Fiori 274	1979 George Burns
1939 Dutch Harrison 271	1980 Mike Sullivan 269	Ben Srenshaw 255
1940 Byron Nelson 271	1981 *J. C. Snead 271	1980 Danny Edwards
1941 Lason Little 273	1982 Bobby Clampett 266	
		David Edwards253
1942 *Chick Harbert 272	1983 *Ronnie Black 271	David Edwards 253 1981 Vance Heafner
1942 *Chick Harbert 272 1943 No Tournament	1983 *Ronnie Black 271 1984 Hubert Green 265	David Edwards 253 1981 Vance Heafner Mike Holland 246
1942 *Chick Harbert 272 1943 No Tournament 1944 Johnny Revolta 273	1983 *Ronnie Black 271	1981 Vance Heafner
1942 *Chick Harbert 272 1943 No Tournament 273 1944 Johnny Revolta 273 1945 Sam Byrd 268	1983 *Ronnie Black 271 1984 Hubert Green 265 1985 Tim Simpson 264	1981 Vance Heafner Mike Holland 246
1942 *Chick Harbert 272 1943 No Tournament 273 1944 Johnny Revolta 273 1945 Sam Byrd 268 1946 Ben Hogan 264	1983 *Ronnie Black	1981 Vance Heafner
1942 *Chick Harbert	1983 *Ronnie Black	1981 Vance Heafner Mike Holland 246
1942 *Chick Harbert .272 1943 No Tournament .273 1944 Johnny Revolta .273 1945 Sam Byrd .268 1946 Ben Hogan .264 1947 Porky Oliver .265 1948 San Snead .264	1983 *Ronnie Black	1981 Vance Heafner Mike Holland246 PENSACOLA OPEN
1942 *Chick Harbert 272 1943 No Tournament 273 1944 Johnny Revolta 273 1945 Sam Byrd 268 1946 Ben Hogan 264 1947 Porky Oliver 265 1948 San Snead 264 1949 Dave Douglas 268	1983 *Ronnie Black 271 1984 Hubert Green 265 1985 Tim Simpson 264 WALT DISNEY WORLD/OLDSMOBILE CLASSIC Year Winner Score	1981 Vance Heafner Mike Holland246 PENSACOLA OPEN Year Winner Score
1942 *Chick Harbert 272 1943 No Tournament 273 1944 Johnny Revolta 273 1945 Sam Byrd 268 1946 Ben Hogan 264 1947 Porky Oliver 265 1948 San Snead 264 1949 Dave Douglas 268 1950 Sam Snead 265	1983 *Ronnie Black	PENSACOLA OPEN Year Winner Score 1929 Horton Smith
1942 *Chick Harbert 272 1943 No Tournament 273 1944 Johnny Revolta 273 1945 Sam Byrd 268 1946 Ben Hogan 264 1947 Porky Oliver 265 1948 San Snead 264 1949 Dave Douglas 268 1950 Sam Snead 265 1951 *Dutch Harrison 265	1983 *Ronnie Black	PENSACOLA OPEN Year Winner Score 1929 Horton Smith 274 1930 John Farrell 287
1942 *Chick Harbert 272 1943 No Tournament 273 1944 Johnny Revolta 273 1945 Sam Byrd 268 1946 Ben Hogan 264 1947 Porky Oliver 265 1948 San Snead 264 1949 Dave Douglas 268 1950 Sam Snead 265 1951 *Dutch Harrison 265 1952 Jack Burke 260	1983 *Ronnie Black .271 1984 Hubert Green .265 1985 Tim Simpson .264 WALT DISNEY WORLD/OLDSMOBILE CLASSIC Year Winner Score 1971 Jack Nicklaus .273 1972 Jack Nicklaus .267 1973 Jack Nicklaus .275	Vance Heafner Mike Holland 246
1942 *Chick Harbert 272 1943 No Tournament 273 1944 Johnny Revolta 273 1945 Sam Byrd 268 1946 Ben Hogan 264 1947 Porky Oliver 265 1948 San Snead 264 1949 Dave Douglas 268 1950 Sam Snead 265 1951 *Dutch Harrison 265 1952 Jack Burke 260 1953 Tony Holguin 264	1983 *Ronnie Black .271 1984 Hubert Green .265 1985 Tim Simpson .264 WALT DISNEY WORLD/OLDSMOBILE CLASSIC Year Winner Score 1971 Jack Nicklaus .273 1972 Jack Nicklaus .267 1973 Jack Nicklaus .275 1982 *Hal Sutton .269	1981 Vance Heafner Mike Holland .246 PENSACOLA OPEN Year Winner Score 1929 Horton Smith .274 1930 John Farrell .287 1931 John Farrell .286 1932 .286
1942 *Chick Harbert 272 1943 No Tournament 273 1944 Johnny Revolta 273 1945 Sam Byrd 268 1946 Ben Hogan 264 1947 Porky Oliver 265 1948 San Snead 264 1949 Dave Douglas 268 1950 Sam Snead 265 1951 *Dutch Harrison 265 1952 Jack Burke 260 1953 Tony Holguin 264 1954 Chandler Harper 259	1983 *Ronnie Black 271 1984 Hubert Green 265 1985 Tim Simpson 264 WALT DISNEY WORLD/OLDSMOBILE CLASSIC Year Winner Score 1971 Jack Nicklaus 273 1972 Jack Nicklaus 267 1973 Jack Nicklaus 275 1982 *Hal Sutton 269 1983 Payne Stewart 269	Vance Heafner Mike Holland 246
1942 *Chick Harbert 272 1943 No Tournament 273 1944 Johnny Revolta 273 1945 Sam Byrd 268 1946 Ben Hogan 264 1947 Porky Oliver 265 1948 San Snead 264 1949 Dave Douglas 268 1950 Sam Snead 265 1951 *Dutch Harrison 265 1952 Jack Burke 260 1953 Tony Holguin 264 1954 Chandler Harper 259 1955 Mike Souchak 257	1983 *Ronnie Black 271 1984 Hubert Green 265 1985 Tim Simpson 264 WALT DISNEY WORLD/OLDSMOBILE CLASSIC Score 1971 Jack Nicklaus 273 1972 Jack Nicklaus 267 1973 Jack Nicklaus 275 1982 *Hal Sutton 269 1983 Payne Stewart 269 1984 Larry Nelson 266	Vance Heafner Mike Holland 246
1942 *Chick Harbert 272 1943 No Tournament 273 1944 Johnny Revolta 273 1945 Sam Byrd 268 1946 Ben Hogan 264 1947 Porky Oliver 265 1948 San Snead 264 1949 Dave Douglas 268 1950 Sam Snead 265 1951 *Dutch Harrison 265 1952 Jack Burke 260 1953 Tony Holguin 264 1954 Chandler Harper 259 1955 Mike Souchak 257 1956 Gene Littler 276	1983 *Ronnie Black 271 1984 Hubert Green 265 1985 Tim Simpson 264 WALT DISNEY WORLD/OLDSMOBILE CLASSIC Year Winner Score 1971 Jack Nicklaus 273 1972 Jack Nicklaus 267 1973 Jack Nicklaus 275 1982 *Hal Sutton 269 1983 Payne Stewart 269	PENSACOLA OPEN Year Winner Score 1929 Horton Smith .274 1930 John Farrell .287 1931 John Farrell .286 1932- 1944 No Tournaments 1945 Sam Snead .267 1946 *Ray Mangrum .277 1947- 1955 No Tournaments
1942 *Chick Harbert 272 1943 No Tournament 273 1944 Johnny Revolta 273 1945 Sam Byrd 268 1946 Ben Hogan 264 1947 Porky Oliver 265 1948 San Snead 264 1949 Dave Douglas 268 1950 Sam Snead 265 1951 *Dutch Harrison 265 1952 Jack Burke 260 1953 Tony Holguin 264 1954 Chandler Harper 259 1955 Mike Souchak 257 1956 Gene Littler 276	1983 *Ronnie Black .271 1984 Hubert Green .265 1985 Tim Simpson .264 WALT DISNEY WORLD/OLDSMOBILE CLASSIC Year Winner Score 1971 Jack Nicklaus .273 1972 Jack Nicklaus .267 1973 Jack Nicklaus .275 1982 *Hal Sutton .269 1983 Payne Stewart .269 1984 Larry Nelson .266 1985 Lanny Wadkins .267	Vance Heafner Mike Holland .246
1942 *Chick Harbert 272 1943 No Tournament 273 1944 Johnny Revolta 273 1945 Sam Byrd 268 1946 Ben Hogan 264 1947 Porky Oliver 265 1948 San Snead 264 1949 Dave Douglas 268 1950 Sam Snead 265 1951 *Dutch Harrison 265 1952 Jack Burke 260 1953 Tony Holguin 264 1954 Chandler Harper 259 1955 Mike Souchak 257 1956 Gene Littler 276 1957 Jay Hebert 271	1983 *Ronnie Black 271 1984 Hubert Green 265 1985 Tim Simpson 264 WALT DISNEY WORLD/OLDSMOBILE CLASSIC Year Winner Score 1971 Jack Nicklaus 273 1972 Jack Nicklaus 267 1973 Jack Nicklaus 275 1982 *Hal Sutton 269 1983 Payne Stewart 269 1984 Larry Nelson 266 1985 Lanny Wadkins 267 WALT DISNEY TEAM	Vance Heafner Mike Holland .246
1942 *Chick Harbert 272 1943 No Tournament 273 1944 Johnny Revolta 273 1945 Sam Byrd 268 1946 Ben Hogan 264 1947 Porky Oliver 265 1948 San Snead 264 1949 Dave Douglas 268 1950 Sam Snead 265 1951 *Dutch Harrison 265 1952 Jack Burke 260 1953 Tony Holguin 264 1954 Chandler Harper 259 1955 Mike Souchak 257 1956 Gene Littler 276 1957 Jay Hebert 271 1958 Bill Johnston 274	1983 *Ronnie Black .271 1984 Hubert Green .265 1985 Tim Simpson .264 WALT DISNEY WORLD/OLDSMOBILE CLASSIC Year Winner Score 1971 Jack Nicklaus .273 1972 Jack Nicklaus .267 1973 Jack Nicklaus .275 1982 *Hal Sutton .269 1983 Payne Stewart .269 1984 Larry Nelson .266 1985 Lanny Wadkins .267	Vance Heafner Mike Holland .246
1942 *Chick Harbert 272 1943 No Tournament 273 1945 Sam Byrd 268 1946 Ben Hogan 264 1947 Porky Oliver 265 1948 San Snead 264 1949 Dave Douglas 268 1950 Sam Snead 265 1951 *Dutch Harrison 265 1952 Jack Burke 260 1953 Tony Holguin 264 1954 Chandler Harper 259 1955 Mike Souchak 257 1956 Gene Littler 276 1957 Jay Hebert 271 1958 Bill Johnston 274 1959 Wes Ellis 276	1983 *Ronnie Black	Vance Heafner Mike Holland .246
1942 *Chick Harbert 272 1943 No Tournament 273 1944 Johnny Revolta 273 1945 Sam Byrd 268 1946 Ben Hogan 264 1947 Porky Oliver 265 1948 San Snead 264 1949 Dave Douglas 268 1950 Sam Snead 265 1951 *Dutch Harrison 265 1952 Jack Burke 260 1953 Tony Holguin 264 1954 Chandler Harper 259 1955 Mike Souchak 257 1956 Gene Littler 276 1957 Jay Hebert 271 1958 Bill Johnston 274 1959 Wes Ellis 276 1960 Arnold Palmer 276 1961 Arnold Palmer 270 1962 Arnold Palmer 273	1983 *Ronnie Black	Vance Heafner Mike Holland .246
1942 *Chick Harbert 272 1943 No Tournament 273 1945 Sam Byrd 268 1946 Ben Hogan 264 1947 Porky Oliver 265 1948 San Snead 264 1949 Dave Douglas 268 1950 Sam Snead 265 1951 *Dutch Harrison 265 1952 Jack Burke 260 1953 Tony Holguin 264 1954 Chandler Harper 259 1955 Mike Souchak 257 1956 Gene Littler 276 1957 Jay Hebert 271 1958 Bill Johnston 274 1959 Wes Ellis 276 1960 Arnold Palmer 276 1961 Arnold Palmer 276 1962 Arnold Palmer 273 1963 Phil Rodgers 268	1983 *Ronnie Black 271 1984 Hubert Green 265 1985 Tim Simpson 264 WALT DISNEY WORLD/OLDSMOBILE CLASSIC Year Winner Score 1971 Jack Nicklaus 267 1972 Jack Nicklaus 267 1973 Jack Nicklaus 275 1982 *Hal Sutton 269 1983 Payne Stewart 269 1984 Larry Nelson 266 1985 Lanny Wadkins 267 WALT DISNEY TEAM Year Winner Score 1965 Gay Brewer Butch Baird 259 (PGA National G.C. 259	Vance Heafner Mike Holland .246
1942 *Chick Harbert 272 1943 No Tournament 273 1945 Sam Byrd 268 1946 Ben Hogan 264 1947 Porky Oliver 265 1948 San Snead 264 1949 Dave Douglas 268 1950 Sam Snead 265 1951 *Dutch Harrison 265 1952 Jack Burke 260 1953 Tony Holguin 264 1954 Chandler Harper 259 1955 Mike Souchak 257 1956 Gene Littler 276 1957 Jay Hebert 271 1958 Bill Johnston 274 1959 Wes Ellis 276 1960 Arnold Palmer 276 1961 Arnold Palmer 270 1962 Arnold Palmer 273 1963 Phil Rodgers 268 1964 Bruce Crampton 273	1983 *Ronnie Black 271 1984 Hubert Green 265 1985 Tim Simpson 264 WALT DISNEY WORLD/OLDSMOBILE CLASSIC Year Winner Score 1971 Jack Nicklaus 273 1972 Jack Nicklaus 267 1973 Jack Nicklaus 275 1982 *Hal Sutton 269 1983 Payne Stewart 269 1984 Larry Nelson 266 1985 Lanny Wadkins 267 WALT DISNEY TEAM Year Winner Score 1965 Gay Brewer Butch Baird 259 (PGA National G.C. Palm Beach Gardens, Fla.)	Vance Heafner Mike Holland .246
1942 *Chick Harbert 272 1943 No Tournament 273 1945 Sam Byrd 268 1946 Ben Hogan 264 1947 Porky Oliver 265 1948 San Snead 264 1949 Dave Douglas 268 1950 Sam Snead 265 1951 *Dutch Harrison 265 1952 Jack Burke 260 1953 Tony Holguin 264 1954 Chandler Harper 259 1955 Mike Souchak 257 1956 Gene Littler 276 1957 Jay Hebert 271 1958 Bill Johnston 274 1959 Wes Ellis 276 1960 Arnold Palmer 276 1961 Arnold Palmer 270 1962 Arnold Palmer 273 1963 Phil Rodgers 268 1964 Bruce Crampton 273 1965 Frank Beard 270	1983 *Ronnie Black	Vance Heafner Mike Holland .246
1942 *Chick Harbert 272 1943 No Tournament 273 1945 Sam Byrd 268 1946 Ben Hogan 264 1947 Porky Oliver 265 1948 San Snead 264 1949 Dave Douglas 268 1950 Sam Snead 265 1951 *Dutch Harrison 265 1952 Jack Burke 260 1953 Tony Holguin 264 1954 Chandler Harper 259 1955 Mike Souchak 257 1956 Gene Littler 276 1957 Jay Hebert 271 1958 Bill Johnston 274 1959 Wes Ellis 276 1960 Arnold Palmer 276 1961 Arnold Palmer 270 1962 Arnold Palmer 273 1963 Phil Rodgers 268 1964 Bruce Crampton 273 1965 Frank Beard 270 1966 Harold Henning 272	1983 *Ronnie Black	Vance Heafner Mike Holland .246
1942 *Chick Harbert 272 1943 No Tournament 273 1945 Sam Byrd 268 1946 Ben Hogan 264 1947 Porky Oliver 265 1948 San Snead 264 1949 Dave Douglas 268 1950 Sam Snead 265 1951 *Dutch Harrison 265 1952 Jack Burke 260 1953 Tony Holguin 264 1954 Chandler Harper 259 1955 Mike Souchak 257 1956 Gene Littler 276 1957 Jay Hebert 271 1958 Bill Johnston 274 1958 Bill Johnston 276 1960 Arnold Palmer 276 1961 Arnold Palmer 270 1962 Arnold Palmer 273 1963 Phil Rodgers 268 1964 Bruce Crampton 273 1965 Frank Beard 270 1966 Harold Henning 272 1967 Juan Rodriquez 277	1983 *Ronnie Black 271 1984 Hubert Green 265 1985 Tim Simpson 264 WALT DISNEY WORLD/OLDSMOBILE CLASSIC Year Winner Score 1971 Jack Nicklaus 273 1972 Jack Nicklaus 267 1973 Jack Nicklaus 275 1982 *Hal Sutton 269 1983 Payne Stewart 269 1984 Larry Nelson 266 1985 Lanny Wadkins 267 WALT DISNEY TEAM Year Winner Score 1965 Gay Brewer Butch Baird 259 (PGA National G.C. Palm Beach Gardens, Fla.) 1966 Arnold Palmer Jack Nicklaus 256 (PGA National) 256	Vance Heafner Mike Holland
1942 *Chick Harbert	1983 *Ronnie Black 271 1984 Hubert Green 265 1985 Tim Simpson 264 WALT DISNEY WORLD/OLDSMOBILE CLASSIC Year Winner Score 1971 Jack Nicklaus 267 1972 Jack Nicklaus 267 1973 Jack Nicklaus 275 1982 *Hal Sutton 269 1983 Payne Stewart 269 1984 Larry Nelson 266 1985 Lanny Wadkins 267 WALT DISNEY TEAM Year Winner Score 1965 Gay Brewer Butch Baird 259 (PGA National G.C. Palm Beach Gardens, Fla.) 1966 Arnold Palmer Jack Nicklaus 256 (PGA National) 1967 No Tournament	PENSACOLA OPEN Year Winner Score 1929 Horton Smith 274 1930 John Farrell 286 1932 1944 No Tournaments 1945 Sam Snead 267 1947 1955 No Tournaments 1956 Don Fairfield 275 1957 Art Wall 273 1958 Doug Ford 278 1959 Paul Harney 269 1960 Arnold Palmer 273 1961 Tommy Bolt 275 1962 Doug Sanders 270 1963 Arnold Palmer 273 1964 Gary Player 274 1965 Doug Sanders 277 1966 Gay Brewer 272 272 275 276 Gay Brewer 272 274 275 Doug Sanders 277 1966 Gay Brewer 272 274 275 Doug Sanders 277 1966 Gay Brewer 272 274 275 Doug Sanders 277 276 Gay Brewer 272 274 275 Doug Sanders 277 276 Gay Brewer 272 274 275 2
1942 *Chick Harbert	1983 *Ronnie Black 271 1984 Hubert Green 265 1985 Tim Simpson 264 WALT DISNEY WORLD/OLDSMOBILE CLASSIC Year Winner Score 1971 Jack Nicklaus 273 1972 Jack Nicklaus 267 1973 Jack Nicklaus 275 1982 *Hal Sutton 269 1983 Payne Stewart 269 1984 Larry Nelson 266 1985 Lanny Wadkins 267 WALT DISNEY TEAM Year Winner Score 1965 Gay Brewer Butch Baird 259 (PGA National G.C. Palm Beach Gardens, Fla.) 1966 Arnold Palmer Jack Nicklaus 256 (PGA National) 1967 No Tournament 1968 Bobby Nichols Bobby Nichols	PENSACOLA OPEN Year Winner Score 1929 Horton Smith 274 1930 John Farrell 286 1932 1944 No Tournaments 1945 Sam Snead 267 1947 1955 No Tournaments 1956 Don Fairfield 275 1957 Art Wall 273 1958 Doug Ford 278 1959 Paul Harney 269 1960 Arnold Palmer 273 1961 Tommy Bolt 275 1962 Doug Sanders 270 1964 Gary Player 274 1965 Doug Sanders 277 1966 Gay Brewer 272 1967 Gay Brewer 272 1967 Gay Brewer 269 276 Gay Brewer 272 1967 Gay Brewer 272 1967 Gay Brewer 272 275 Gay Brewer 269 276 Cay Brewer 272 275 275 Cay Brewer 272 275 27
1942 *Chick Harbert	1983 *Ronnie Black 271 1984 Hubert Green 265 1985 Tim Simpson 264 WALT DISNEY WORLD/OLDSMOBILE CLASSIC Year Winner Score 1971 Jack Nicklaus 273 1972 Jack Nicklaus 267 1973 Jack Nicklaus 275 1982 *Hal Sutton 269 1983 Payne Stewart 269 1984 Larry Nelson 266 1985 Lanny Wadkins 267 WALT DISNEY TEAM Year Winner Score 1965 Gay Brewer Butch Baird 259 (PGA National G.C. Palm Beach Gardens, Fla.) 1966 Arnold Palmer Jack Nicklaus 256 (PGA National) No Tournament 1968 Bobby Nichols George Archer 265	PENSACOLA OPEN Year Winner Score 1929 Horton Smith 274 1930 John Farrell 286 1932 284 285 286 28
1942 *Chick Harbert	1983 *Ronnie Black 271 1984 Hubert Green 265 1985 Tim Simpson 264 WALT DISNEY WORLD/OLDSMOBILE CLASSIC Year Winner Score 1971 Jack Nicklaus 273 1972 Jack Nicklaus 267 1973 Jack Nicklaus 275 1982 *Hal Sutton 269 1983 Payne Stewart 269 1984 Larry Nelson 266 1985 Lanny Wadkins 267 WALT DISNEY TEAM Year Winner Score 1965 Gay Brewer Butch Baird 259 (PGA National G.C. Palm Beach Gardens, Fla.) 1966 Arnold Palmer Jack Nicklaus 256 (PGA National) 1967 No Tournament 1968 Bobby Nichols Bobby Nichols	PENSACOLA OPEN Year Winner Score 1929 Horton Smith 274 1930 John Farrell 286 1932 1944 No Tournaments 1945 Sam Snead 267 1947 1955 No Tournaments 1956 Don Fairfield 275 1957 Art Wall 273 1958 Doug Ford 278 1959 Paul Harney 269 1960 Arnold Palmer 273 1961 Tommy Bolt 275 1962 Doug Sanders 270 1964 Gary Player 274 1965 Doug Sanders 277 1966 Gay Brewer 272 1967 Gay Brewer 272 1967 Gay Brewer 269 276 Gay Brewer 272 1967 Gay Brewer 272 1967 Gay Brewer 272 275 Gay Brewer 269 276 Cay Brewer 272 275 275 Cay Brewer 272 275 27

1971 Gene Littler 276 1972 Dave Hill 271	NISSAN CUP Year Winner Score	CHRYSLER TEAM INVITATIONAL
1973 Homero Blancas 277 1974 *Lee Elder	1985 U.S. PGA TOUR 10-2	Year Winner Score
1975 Jerry McGee 274	Ind. Sandy Lyle 267	1983 Jack Nicklaus
1976 Mark Hayes 275	• •	Johnny Miller 191
1977 Leonard Thompson .268	KAPALUA	1984 Phil Hancock
1978 *Mac McLendon 272 1979 Curtis Strange 271	INTERNATIONAL	Ron Streck 255
1980 Dan Halldorson 265		1985 N/A at Press Time
1981 Jerry Pate271	Year Winner Score	TALLAUACCEE ODEN
1982 Calvin Peete	1983 Greg Norman 268	TALLAHASSEE OPEN
1983 Mark McCumber 266 1984 Bill Kratzert 270	1984 Sandy Lyle 266 1985 Mark O'Meara 275	Year Winner Score
1985 Danny Edwards 269	1909 IMAIN O'MICATA270	1969 Chuck Courtney 282
•	SKINS GAME	1970 Harold Henning 277
TUCSON OPEN	SKINS GAME	1971 Lee Trevino
Year Winner Score	Year Winner Score	1972 Bob Shaw
1945 Ray Mangrum 268	1983 Gary Player \$170,000	1973 Hubert Green 277
1946 Jimmy Demaret 268	1984 Jack Nicklaus . \$240,000	1974 Allen Miller274 1975 Rik Massengale274
1947 Jimmy Demaret 264	1985 Fuzzy Zoeller \$255,000	1976 Gary Koch
1948 Skip Álexander264		1977 *Ed Sneed
1949 Lloyd Mangrum 263	JC PENNEY CLASSIC	1978 *Barry Jaeckel 273
1950 Chandler Harper 267	Year Winner Score	1979 Juan Rodriguez 269
1951 Lloyd Mangrum 269 1952 Henry Williams 274	1960 *Jim Turnesa	1980 Mark Pfeil277
1953 Tommy Bolt 265	Gloria Armstrong . +139	1981 *Dave Eichelberger 271
1954 No Tournament	1961 Dave Ragan	1982 Bob Shearer
1955 Tommy Bolt 265	Mickey Wright 272	1983 *Bob Charles
1956 Ted Kroll	1962 Mason Rudolph	1984 *Kermit Zarley 271
1957 D. Finsterwald 269 1958 Lionel Hebert 265	Kathy Whitworth 272 1963 Dave Ragan	1985 Jeff Sluman
1959 Gene Littler 266	Mickey Wright 273	140te, 1965-65 TF3 EVERT
		DEPOSIT GUARANTY
1960 Don January 271	1964 Sam Snead	DEPUSII GUANANII
1960 Don January 271 1961 *Dave Hill 269	Shirley Englehorn 272	
1961 *Dave Hill	Shirley Englehorn 272 1965 Gardner Dickinson	Year Winner Score
1961 *Dave Hill	Shirley Englehorn 272 1965 Gardner Dickinson Ruth Jessen	Year Winner Score 1968 *B. R. McLendon 269
1961 *Dave Hill 269 1962 Phil Rodgers 263 1963 Don January 266 1964 Jacky Cupit 274	Shirley Englehorn 272 1965 Gardner Dickinson Ruth Jessen 281 1966 Jack Rule	Year Winner Score 1968 *B. R. McLendon 269 1969 Larry Mowry 272
1961 *Dave Hill 269 1962 Phil Rodgers 263 1963 Don January 266 1964 Jacky Cupit 274 1965 Bob Charles 271	Shirley Englehorn 272 1965 Gardner Dickinson Ruth Jessen 281 1966 Jack Rule Sandra Spuzich 276	Year Winner Score 1968 *B. R. McLendon 269 1969 Larry Mowry 272 1970 Chris Blocker 271
1961 *Dave Hill 269 1962 Phil Rodgers 263 1963 Don January 266 1964 Jacky Cupit 274 1965 *Bob Charles 271 1966 *Joe Campbell 278	Shirley Englehorn 272 1965 Gardner Dickinson Ruth Jessen 281 1966 Jack Rule	Year Winner Score 1968 *B. R. McLendon
1961 *Dave Hill 269 1962 Phil Rodgers 263 1963 Don January 266 1964 Jacky Cupit 274 1965 Bob Charles 271 1966 *Joe Campbell 278 1967 Arnold Palmer 273 1968 George Knudson 273	Shirley Englehorn	Year Winner Score 1968 *B. R. McLendon
1961 *Dave Hill 269 1962 Phil Rodgers 263 1963 Don January 266 1964 Jacky Cupit 274 1965 Bob Charles 271 1966 *Joe Campbell 278 1967 Arnold Palmer 273 1968 George Knudson 273 1969 Lee Trevino 271	Shirley Englehorn	Year Winner Score 1968 *B. R. McLendon . 269 1969 Larry Mowry . 272 1970 Chris Blocker . 271 1971 Roy Pace . 270 1972 Mike Morley . 269 1973 Dwight Nevil . 268 1974 Dwight Nevil . 133
1961 *Dave Hill 269 1962 Phil Rodgers 263 1963 Don January 266 1964 Jacky Cupit 274 1965 Bob Charles 271 1966 *Joe Campbell 278 1967 Arnold Palmer 273 1968 George Knudson 273 1969 Lee Trevino 271 1970 *Lee Trevino 275	Shirley Englehorn	Year Winner Score 1968 *B. R. McLendon .269 1969 Larry Mowry .272 1970 Chris Blocker .271 1971 Roy Pace .270 1972 Mike Morley .269 1973 Dwight Nevil .268 1974 Dwight Nevil .133 1975 Bob Wynn .270
1961 *Dave Hill 269 1962 Phil Rodgers 263 1963 Don January 266 1964 Jacky Cupit 274 1965 Bob Charles 271 1966 *Joe Campbell 278 1967 Arnold Palmer 273 1968 George Knudson 273 1969 Lee Trevino 271 1970 *Lee Trevino 275 1971 J. C. Snead 273	Shirley Englehorn	Year Winner Score 1968 *B. R. McLendon 269 1969 Larry Mowry 272 1970 Chris Blocker 271 1971 Roy Pace 270 1972 Mike Morley 269 1973 Dwight Nevil 268 1974 Dwight Nevil 133 1975 Bob Wynn 270 1976 Dennis Meyer 271
1961 *Dave Hill 269 1962 Phil Rodgers 263 1963 Don January 266 1964 Jacky Cupit 274 1965 Bob Charles 271 1966 *Joe Campbell 278 1967 Arnold Palmer 273 1968 George Knudson 273 1969 Lee Trevino 271 1970 *Lee Trevino 275 1971 J. C. Snead 273 1972 Miller Barber 273	Shirley Englehorn	Year Winner Score 1968 *B. R. McLendon 269 1969 Larry Mowry 272 1970 Chris Blocker 271 1971 Roy Pace 270 1972 Mike Morley 269 1973 Dwight Nevil 268 1974 Dwight Nevil 133 1975 Bob Wynn 270 1976 Dennis Meyer 271 1977 Mike McCullough 269
1961 *Dave Hill 269 1962 Phil Rodgers 263 1963 Don January 266 1964 Jacky Cupit 274 1965 Bob Charles 271 1966 *Joe Campbell 278 1967 Arnold Palmer 273 1968 George Knudson 273 1969 Lee Trevino 271 1970 *Lee Trevino 275 1971 J. C. Snead 273 1972 Miller Barber 273	Shirley Englehorn	Year Winner Score 1968 *B. R. McLendon 269 1969 Larry Mowry 272 1970 Chris Blocker 271 1971 Roy Pace 270 1972 Mike Morley 269 1973 Dwight Nevil 133 1974 Dwight Nevil 133 1975 Bob Wynn 270 1976 Dennis Meyer 271 1977 Mike McCullough 269 1978 Craig Stadler 268
1961 * Dave Hill 269 1962 Phill Rodgers 263 1963 Don January 266 1964 Jacky Cupit 274 1965 Bob Charles 271 1966 * Joe Campbell 278 1967 Arnold Palmer 273 1968 George Knudson 273 1969 Lee Trevino 271 1970 * Lee Trevino 275 1971 J. C. Snead 273 1972 Miller Barber 273 1973 Bruce Crampton 277 1974 Johnny Miller 272 1975 Johnny Miller 263	Shirley Englehorn	Year Winner Score 1968 *B. R. McLendon 269 1969 Larry Mowry 272 1970 Chris Blocker 271 1971 Roy Pace 270 1972 Mike Morley 269 1973 Dwight Nevil 133 1974 Dwight Nevil 133 1975 Bob Wynn 270 1976 Dennis Meyer 271 1977 Mike McCullough 269 1978 Craig Stadler 268 1979 Bobby Walzel 272
1961 *Dave Hill 269 1962 Phil Rodgers 263 1963 Don January 266 1964 Jacky Cupit 274 1965 Bob Charles 271 1966 *Joe Campbell 278 1967 Arnold Palmer 273 1968 George Knudson 273 1969 Lee Trevino 271 1970 *Lee Trevino 275 1971 J. C. Snead 273 1972 Miller Barber 273 1973 Bruce Crampton 277 1974 Johnny Miller 272 1975 Johnny Miller 263 1976 Johnny Miller 274	Shirley Englehorn 272 1965 Gardner Dickinson Ruth Jessen 281 1966 Jack Rule Sandra Spuzich 276 1976 Chi Chi Rodriquez JoAnn Washam 275 1977 Jerry Pate Hollis Stacy 270 1978 *Lon Hinkle Pat Bradley 267 1979 Dave Eichelberger Murle Breer 268 1980 Curtis Strange Nancy Lopez 268 1981 Tom Kite	Year Winner Score 1968 *B. R. McLendon .269 1969 Larry Mowry .272 1970 Chris Blocker .271 1971 Roy Pace .270 1972 Mike Morley .269 1973 Dwight Nevil .133 1974 Dwight Nevil .133 1975 Bob Wynn .270 1976 Dennis Meyer .271 1977 Mike McCullough .269 1978 Craig Stadler .268 1979 Bobby Walzel .272 1980 ‡Roger Maltbie .65
1961 *Dave Hill 269 1962 Phil Rodgers 263 1963 Don January 266 1964 Jacky Cupit 274 1965 Bob Charles 271 1966 *Joe Campbell 278 1967 Arnold Palmer 273 1968 George Knudson 273 1969 Lee Trevino 271 1970 *Lee Trevino 275 1971 J. C. Snead 273 1972 Miller Barber 273 1973 Bruce Crampton 277 1974 Johnny Miller 263 1975 Johnny Miller 263 1976 Johnny Miller 274 1977 *Bruce Lietzke 275	Shirley Englehorn 272 1965 Gardner Dickinson Ruth Jessen 281 1966 Sandra Spuzich 276 1976 Chi Chi Rodriquez JoAnn Washam 275 1977 Jerry Pate Hollis Stacy 270 1978 *Lon Hinkle Pat Bradley 267 1979 Dave Eichelberger Murle Breer 268 1980 Curtis Strange Nancy Lopez 268 1981 Tom Kite Beth Daniel 270	Year Winner Score 1968 *B. R. McLendon 269 1969 Larry Mowry 272 1970 Chris Blocker 271 1971 Roy Pace 270 1972 Mike Morley 269 1973 Dwight Nevil 133 1974 Dwight Nevil 133 1975 Bob Wynn 270 1976 Dennis Meyer 271 1977 Mike McCullough 269 1978 Craig Stadler 268 1979 Bobby Walzel 272
1961 *Dave Hill 269 1962 Phil Rodgers 263 1963 Don January 266 1964 Jacky Cupit 274 1965 Bob Charles 271 1966 *Joe Campbell 278 1967 Arnold Palmer 273 1968 George Knudson 273 1969 Lee Trevino 271 1970 *Lee Trevino 275 1971 J. C. Snead 273 1972 Miller Barber 273 1973 Bruce Crampton 277 1974 Johnny Miller 272 1975 Johnny Miller 263 1976 Johnny Miller 274 1977 *Bruce Lietzke 275 1978 Tom Watson 276	Shirley Englehorn 272 1965 Gardner Dickinson Ruth Jessen 281 1966 Jack Rule Sandra Spuzich 276 1976 Chi Chi Rodriquez JoAnn Washam 275 1977 Jerry Pate Hollis Stacy 270 1978 *Lon Hinkle Pat Bradley 267 1979 Dave Eichelberger Murle Breer 268 1980 Curtis Strange Nancy Lopez 268 1981 Tom Kite	Year Winner Score 1968 *B. R. McLendon 269 1969 Larry Mowry 272 1970 Chris Blocker 271 1971 Roy Pace 270 1972 Mike Morley 269 1973 Dwight Nevil 268 1974 Dwight Nevil 133 1975 Bob Wynn 270 1976 Dennis Meyer 271 1977 Mike McCullough 269 1978 Craig Stadler 268 1979 Bobby Walzel 272 1980 ‡Roger Maitbie 65 1981 *Tom Jones 268
1961 *Dave Hill 269 1962 Phil Rodgers 263 1963 Don January 266 1964 Jacky Cupit 274 1965 Bob Charles 271 1966 *Joe Campbell 278 1967 Arnold Palmer 273 1968 George Knudson 273 1969 Lee Trevino 271 1970 *Lee Trevino 275 1971 J. C. Snead 273 1972 Miller Barber 273 1973 Bruce Crampton 277 1974 Johnny Miller 263 1975 Johnny Miller 263 1976 Johnny Miller 274 1977 *Bruce Lietzke 275	Shirley Englehorn 272 1965 Gardner Dickinson Ruth Jessen 281 1966 Jack Rule Sandra Spuzich 276 1976 Chi Chi Rodriquez JoAnn Washam 275 1977 Jerry Pate Hollis Stacy 270 1978 *Lon Hinkle Pat Bradley 267 1979 Dave Eichelberger Murle Breer 268 1980 Curtis Strange Nancy Lopez 268 1981 Tom Kite Beth Daniel 270 1982 John Mahaffey	Year Winner Score 1968 *B. R. McLendon 269 1969 Larry Mowry 272 1970 Chris Blocker 271 1971 Roy Pace 270 1972 Mike Morley 269 1973 Dwight Nevil 133 1975 Bob Wynn 270 1976 Dennis Meyer 271 1977 Mike McCullough 269 1978 Craig Stadler 268 1979 Bobby Walzel 272 1980 ‡Roger Maltbie 65 1981 *Tom Jones 268 1982 Payne Stewart 270 1983 Russ Cochran 203 1984 *Lance Ten Broeck 201
1961 *Dave Hill 269 1962 Phil Rodgers 263 1963 Don January 266 1964 Jacky Cupit 274 1965 Bob Charles 271 1966 *Joe Campbell 278 1967 Arnold Palmer 273 1968 George Knudson 273 1969 Lee Trevino 271 1970 *Lee Trevino 275 1971 J. C. Snead 273 1972 Miller Barber 273 1973 Bruce Crampton 277 1974 Johnny Miller 272 1975 Johnny Miller 263 1976 Johnny Miller 274 1977 *Bruce Lietzke 275 1978 Tom Watson 276 1980 Jim Colbert 270 1981 Johnny Miller 265	Shirley Englehorn 272 1965 Gardner Dickinson Ruth Jessen 281 1966 Jack Rule Sandra Spuzich 276 1976 Chi Chi Rodriquez JoAnn Washam 275 1977 Jerry Pate Hollis Stacy 270 1978 *Lon Hinkle Pat Bradley 267 1979 Dave Eichelberger Murle Breer 268 1980 Curtis Strange Nancy Lopez 268 1981 Tom Kite Beth Daniel 270 1982 John Mahaffey JoAnne Carner 268 1983 Fred Couples Jan Stephenson 264	Year Winner Score 1968 *B. R. McLendon 269 1969 Larry Mowry 272 1970 Chris Blocker 271 1971 Roy Pace 270 1972 Mike Morley 269 1973 Dwight Nevil 133 1974 Dwight Nevil 270 1975 Bob Wynn 270 1976 Dennis Meyer 269 1977 Mike McCullough 269 1978 Craig Stadler 268 1979 Bobby Walzel 272 1980 ‡Roger Maltbie 65 1981 *Tom Jones 268 1982 Payne Stewart 270 1983 Russ Cochran 203 1984 *Lance Ten Broeck 201 1985 *Jim Gallagher, Jr. 131
1961 * Dave Hill 269 1962 Phil Rodgers 263 1963 Don January 266 1964 Jacky Cupit 274 1965 Bob Charles 271 1966 * Joe Campbell 278 1967 Arnold Palmer 273 1968 George Knudson 273 1969 Lee Trevino 275 1971 J. C. Snead 273 1972 Miller Barber 273 1973 Bruce Crampton 277 1974 Johnny Miller 272 1975 Johnny Miller 263 1976 Johnny Miller 274 1977 *Bruce Lietzke 275 1978 Tom Watson 276 1979 Bruce Lietzke 265 1980 Jim Colbert 270 1981 Johnny Miller 265 1982 Craig Stadler 266	Shirley Englehorn. 272 1965 Gardner Dickinson Ruth Jessen. 281 1966 Jack Rule Sandra Spuzich. 276 1976 Chi Chi Rodriquez JoAnn Washam. 275 1977 Jerry Pate Hollis Stacy. 270 1978 *Lon Hinkle Pat Bradley. 267 1979 Dave Eichelberger Murle Breer. 268 1980 Curtis Strange Nancy Lopez. 268 1981 Tom Kite Beth Daniel. 270 1982 John Mahaffey JoAnne Carner. 268 1983 Fred Couples Jan Stephenson. 264 1984 Mike Donald	Year Winner Score 1968 *B. R. McLendon 269 1969 Larry Mowry 272 1970 Chris Blocker 271 1971 Roy Pace 270 1972 Mike Morley 269 1973 Dwight Nevil 133 1974 Dwight Nevil 270 1975 Bob Wynn 270 1976 Dennis Meyer 269 1977 Mike McCullough 269 1978 Craig Stadler 268 1979 Bobby Walzel 272 1980 ‡Roger Maltbie 65 1981 *Tom Jones 268 1982 Payne Stewart 270 1983 Russ Cochran 203 1984 *Lance Ten Broeck 201 1985 *Jim Gallagher, Jr. 131
1961 *Dave Hill 269 1962 Phil Rodgers 263 1963 Don January 266 1964 Jacky Cupit 274 1965 Bob Charles 271 1966 *Joe Campbell 278 1967 Arnold Palmer 273 1968 George Knudson 273 1969 Lee Trevino 271 1970 *Lee Trevino 275 1971 J. C. Snead 273 1972 Miller Barber 273 1973 Bruce Crampton 277 1974 Johnny Miller 272 1975 Johnny Miller 263 1976 Johnny Miller 274 1977 *Bruce Lietzke 275 1978 Tom Watson 276 1980 Jim Colbert 270 1981 Johnny Miller 265	Shirley Englehorn. 272 1965 Gardner Dickinson Ruth Jessen . 281 1966 Jack Rule Sandra Spuzich . 276 1976 Chi Chi Rodriquez JoAnn Washam . 275 1977 Jerry Pate Hollis Stacy . 270 1978 *Lon Hinkle Pat Bradley . 267 1979 Dave Eichelberger Murle Breer . 268 1980 Curtis Strange Nancy Lopez . 268 1981 Tom Kite Beth Daniel . 270 1982 John Mahaffey JoAnne Carner . 268 1983 Fred Couples Jan Stephenson . 264 1984 Mike Donald Vicki Alvarez . 270	Year Winner Score 1968 *B. R. McLendon 269 1969 Larry Mowry 272 1970 Chris Blocker 271 1971 Roy Pace 270 1972 Mike Morley 269 1973 Dwight Nevil 268 1974 Dwight Nevil 133 1975 Bob Wynn 270 1976 Dennis Meyer 271 1977 Mike McCullough 269 1978 Craig Stadler 268 1979 Bobby Walzel 272 1980 ‡Roger Maltbie 65 1981 *Tom Jones 268 1982 Payne Stewart 270 1983 Russ Cochran 203 1984 *Lance Ten Broeck 201 1985 *Jim Gallagher, Jr. 131 Note: 1983-85 TPS Event
1961 *Dave Hill 269 1962 Phill Rodgers 263 1963 Don January 266 1964 Jacky Cupit 274 1965 Bob Charles 271 1966 *Joe Campbell 278 1967 Arnold Palmer 273 1968 George Knudson 273 1970 *Lee Trevino 275 1971 J. C. Snead 273 1972 Miller Barber 273 1973 Bruce Crampton 277 1974 Johnny Miller 263 1975 Johnny Miller 263 1976 Johnny Miller 274 1977 *Bruce Lietzke 275 1978 Tom Watson 276 1979 Bruce Lietzke 265 1980 Jim Colbert 270 1981 Johnny Miller 265 1982 Craig Stadler 266 1983 *Gil Morgan 271	Shirley Englehorn 272 1965 Gardner Dickinson Ruth Jessen 281 1966 Jack Rule Sandra Spuzich 276 1976 Chi Chi Rodriquez JoAnn Washam 275 1977 Jerry Pate Hollis Stacy 270 1978 *Lon Hinkle Pat Bradley 267 1979 Dave Eichelberger Murle Breer 268 1980 Curtis Strange Nancy Lopez 268 1981 Tom Kite Beth Daniel 270 1982 John Mahaffey JoAnne Carner 268 1983 Fred Couples Jan Stephenson 264 1984 Mike Donald Vicki Alvarez 270 1985 N/A at Press Time	Year Winner Score 1968 *B. R. McLendon 269 1969 Larry Mowry 272 1970 Chris Blocker 271 1971 Roy Pace 270 1972 Mike Morley 269 1973 Dwight Nevil 268 1974 Dwight Nevil 133 1975 Bob Wynn 270 1976 Dennis Meyer 271 1977 Mike McCullough 269 1978 Craig Stadler 268 1979 Bobby Walzel 272 1980 ‡Roger Maltbie 65 1981 *Tom Jones 268 1982 Payne Stewart 270 1983 Russ Cochran 203 1984 *Lance Ten Broeck 201 1985 *Jim Gallagher, Jr. 131 Note: 1983-85 TPS Event
1961 *Dave Hill	Shirley Englehorn 272 1965 Gardner Dickinson Ruth Jessen 281 1966 Jack Rule Sandra Spuzich 276 1976 Chi Chi Rodriquez JoAnn Washam 275 1977 Jerry Pate Hollis Stacy 270 1978 *Lon Hinkle Pat Bradley 267 1979 Dave Eichelberger Murle Breer 268 1980 Curtis Strange Nancy Lopez 268 1981 Tom Kite Beth Daniel 270 1982 John Mahaffey JoAnne Carner 268 1983 Fred Couples Jan Stephenson 264 1984 Mike Donald Vicki Alvarez 270 1985 N/A at Press Time Note: From 1960-66, event was known as Haig & Haig	Year Winner Score 1968 *B. R. McLendon 269 1969 Larry Mowry 272 1970 Chris Blocker 271 1971 Roy Pace 270 1972 Mike Morley 269 1973 Dwight Nevil 268 1974 Dwight Nevil 23 1975 Bob Wynn 270 1976 Dennis Meyer 271 1977 Mike McCullough 269 1978 Craig Stadler 268 1979 Bobby Walzel 272 1980 ‡Roger Maltbie 65 1981 *Tom Jones 268 1982 Payne Stewart 270 1983 Russ Cochran 203 1984 *Lance Ten Broeck 201 1985 *Jim Gallagher, Jr. 131 Note: 1983-85 TPS Event PROVIDENT CLASSIC Year Winner Score
1961 *Dave Hill 269 1962 Phil Rodgers 263 1963 Don January 266 1964 Jacky Cupit 274 1965 Bob Charles 271 1966 *Joe Campbell 278 1967 Arnold Palmer 273 1968 George Knudson 273 1969 Lee Trevino 275 1971 J. C. Snead 273 1972 Miller Barber 273 1973 Bruce Crampton 277 1974 Johnny Miller 263 1975 Johnny Miller 274 1977 *Bruce Lietzke 275 1978 Tom Watson 276 1979 Bruce Lietzke 265 1980 Jim Colbert 270 1981 Johnny Miller 266 1983 *Gil Morgan 271 SEIKO-TUCSON MATCH PLAY	Shirley Englehorn 272 1965 Gardner Dickinson Ruth Jessen 281 1966 Jack Rule Sandra Spuzich 276 1976 Chi Chi Rodriquez JoAnn Washam 275 1977 Jerry Pate Hollis Stacy 270 1978 *Lon Hinkle Pat Bradley 267 1979 Dave Eichelberger Murle Breer 268 1980 Curtis Strange Nancy Lopez 268 1981 Tom Kite Beth Daniel 270 1982 John Mahaffey JoAnne Carner 268 1983 Fred Couples Jan Stephenson 264 1984 Mike Donald Vicki Alvarez 270 1985 N/A at Press Time Note: From 1960-66, event was known as Haig & Haig Scotch Foursome.	Year Winner Score 1968 *B. R. McLendon 269 1969 Larry Mowry 272 1970 Chris Blocker 271 1971 Roy Pace 270 1972 Mike Morley 269 1973 Dwight Nevil 268 1974 Dwight Nevil 133 1975 Bob Wynn 270 1976 Dennis Meyer 271 1977 Mike McCullough 269 1978 Craig Stadler 268 1979 Bobby Walzel 272 1980 ‡Roger Maltbie 65 1981 *Tom Jones 268 1982 Payne Stewart 270 1983 Russ Cochran 203 1984 *Lance Ten Broeck 201 1985 *Jim Gallagher, Jr. 131 Note: 1983-85 TPS Event PROVIDENT CLASSIC Year Winner Score 1983 Jim Dent 276
1961 *Dave Hill 269 1962 Phill Rodgers 263 1963 Don January 266 1964 Jacky Cupit 274 1965 Bob Charles 271 1966 *Joe Campbell 278 1967 Arnold Palmer 273 1968 George Knudson 273 1969 Lee Trevino 275 1971 J. C. Snead 273 1972 Miller Barber 273 1973 Bruce Crampton 277 1974 Johnny Miller 263 1975 Johnny Miller 263 1976 Johnny Miller 274 1977 *Bruce Lietzke 275 1978 Tom Watson 276 1979 Bruce Lietzke 265 1980 Jim Colbert 270 1981 Johnny Miller 265 1982 Craig Stadler 266 1983 *Gil Morgan 271	Shirley Englehorn 272 1965 Gardner Dickinson Ruth Jessen 281 1966 Jack Rule Sandra Spuzich 276 1976 Chi Chi Rodriquez JoAnn Washam 275 1977 Jerry Pate Hollis Stacy 270 1978 *Lon Hinkle Pat Bradley 267 1979 Dave Eichelberger Murle Breer 268 1980 Curtis Strange Nancy Lopez 268 1981 Tom Kite Beth Daniel 270 1982 John Mahaffey JoAnne Carner 268 1983 Fred Couples Jan Stephenson 264 1984 Mike Donald Vicki Alvarez 270 1985 N/A at Press Time Note: From 1960-66, event was known as Haig & Haig Scotch Foursome. 1976-77 it was Pepsi-Cola	Year Winner Score 1968 *B. R. McLendon 269 1969 Larry Mowry 272 1970 Chris Blocker 271 1971 Roy Pace 270 1972 Mike Morley 269 1973 Dwight Nevil 268 1974 Dwight Nevil 133 1975 Bob Wynn 270 1976 Dennis Meyer 271 1977 Mike McCullough 269 1978 Craig Stadler 268 1979 Bobby Walzel 272 1980 ‡Roger Maltbie 65 1981 *Tom Jones 268 1982 Payne Stewart 270 1983 Russ Cochran 203 1984 *Lance Ten Broeck 201 1985 ‡Jim Gallagher, Jr. 131 Note: 1983-85 TPS Event PROVIDENT CLASSIC Year Winner Score 1983 Jim Dent 276
1961 *Dave Hill 269 1962 Phil Rodgers 263 1963 Don January 266 1964 Jacky Cupit 274 1965 Bob Charles 271 1966 *Joe Campbell 278 1967 Arnold Palmer 273 1968 George Knudson 273 1969 Lee Trevino 275 1971 J. C. Snead 273 1972 Miller Barber 273 1973 Bruce Crampton 277 1974 Johnny Miller 263 1975 Johnny Miller 274 1977 *Bruce Lietzke 275 1978 Tom Watson 276 1979 Bruce Lietzke 265 1980 Jim Colbert 270 1981 Johnny Miller 266 1983 *Gil Morgan 271 SEIKO-TUCSON MATCH PLAY	Shirley Englehorn 272 1965 Gardner Dickinson Ruth Jessen 281 1966 Jack Rule Sandra Spuzich 276 1976 Chi Chi Rodriquez JoAnn Washam 275 1977 Jerry Pate Hollis Stacy 270 1978 *Lon Hinkle Pat Bradley 267 1979 Dave Eichelberger Murle Breer 268 1980 Curtis Strange Nancy Lopez 268 1981 Tom Kite Beth Daniel 270 1982 John Mahaffey JoAnne Carner 268 1983 Fred Couples Jan Stephenson 264 1984 Mike Donald Vicki Alvarez 270 1985 N/A at Press Time Note: From 1960-66, event was known as Haig & Haig Scotch Foursome.	Year Winner Score 1968 *B. R. McLendon 269 1969 Larry Mowry 272 1970 Chris Blocker 271 1971 Roy Pace 270 1972 Mike Morley 269 1973 Dwight Nevil 268 1974 Dwight Nevil 133 1975 Bob Wynn 270 1976 Dennis Meyer 271 1977 Mike McCullough 269 1978 Craig Stadler 268 1979 Bobby Walzel 272 1980 ‡Roger Maltbie 65 1981 *Tom Jones 268 1982 Payne Stewart 270 1983 Russ Cochran 203 1984 *Lance Ten Broeck 201 1985 *Jim Gallagher, Jr. 131 Note: 1983-85 TPS Event PROVIDENT CLASSIC Year Winner Score 1983 Jim Dent 276

TOURNAMENT PLAYERS CHAMPIONSHIP

Tournament Players Club at Sawgrass Ponte Vedra, FL



YEAR	WINNER	SCORE	RUNNERUP	PLAYED AT
1974	Jack Nicklaus	272	J. C. Snead	Atlanta C.C., Atlanta, Ga.
1975	Al Geiberger	270	Dave Stockton	Colonial C.C., Fort Worth, Tex.
1976	Jack Nicklaus	269	J. C. Snead	Inverrary G.&C.C., Lauderhill, FL
1977	Mark Hayes	289	Mike McCullough	Sawgrass, Ponte Vedra, FL
1978	Jack Nicklaus	289	Lou Graham	Sawgrass, Ponte Vedra, FL
1979	Lanny Wadkins	283	Tom Watson	Sawgrass, Ponte Vedra, FL
1980	Lee Trevino	278	Ben Crenshaw	Sawgrass, Ponte Vedra, FL
1981	Ray Floyd*	285	Barry Jaeckel Curtis Strange	Sawgrass, Ponte Vedra, FL
*	(Won playoff with pa	r on 1st ex	tra hole)	
1982	Jerry Pate	280	Scott Simpson Brad Bryant	TPC at Sawgrass, Ponte Vedra, FL
1983	Hal Sutton	283	Bob Eastwood	TPC at Sawgrass, Ponte Vedra, FL
1984	Fred Couples	277	Lee Trevino	TPC at Sawgrass, Ponte Vedra, FL
1985	Calvin Peete	274	D. A. Weibring	TPC at Sawgrass, Ponte Vedra, FL

Eligibility Requirements for the 1986 TPC

The starting field for the 1986 Tournament Players Championship shall consist of the following players:

- 1) Top 125 players, if PGA TOUR members, from Final 1985 Official Money List.
- 2) Designated players.
- 3) Any foreign player meeting the requirements of a designated player, whether or not he is a PGA TOUR member.
- 4) Winners in the last 10 calendar years of the TPC, PGA Championship, U.S. Open, Masters and World Series of Golf.
- 5) The leader in Senior PGA TOUR official earnings of 1985.
- 6) The three players, not otherwise eligible, designated by the TPC Committee as "special selections."
- To complete a field of 144 players, those players in order, not otherwise eligible, from the 1986 Official Money List, as of the completion of the Hertz Bay Hill Classic, March 16, 1986.

NEC WORLD SERIES OF GOLF

Firestone Country Club, South Course Akron, Ohio

YEAR	WINNER	SCORE	RUNNERUP
1976	Jack Nicklaus	275	Hale Irwin
1977	Lanny Wadkins	267	Hale Irwin,
			Tom Weiskopf
1978	Gil Morgan	278	Hubert Green
	(Won playoff with p		
1979	Lon Hinkle	272	Bill Rogers
			Larry Nelson
			Lee Trevino
1980	Tom Watson	270	Raymond Floyd
1981	Bill Rogers	275	Tom Kite
1982	Craig Stadler	278	Raymond Floyd
	(Won playoff with p		
1983	Nick Price	270	Jack Nicklaus
1984	Denis Watson	271	Bruce Lietzke
1985	Roger Maltbie	268	Denis Watson



From 1962 through 1975, the World Series of Golf was played as a four-man, 36-hole exhibition, All monies won in the tournament were unofficial. The winners in those years (with winning totals in parentheses):

1962-Jack Nicklaus (135); 1963-Jack Nicklaus (140); 1964-Tony Lema (138);

1965 - Gary Player (139); 1966 - Gene Littler (143); 1967 - Jack Nicklaus (144);

1968 - Gary Player (143); 1969 - Orville Moody (141); 1970 - Jack Nicklaus (136); 1971 - Charles Coody (141); 1972 - Gary Player (142); 1973 - Tom Weiskopf (137);

1974 - Lee Trevino (139); 1975 - Tom Watson (140).

Eligibility Requirements for the 1986 NEC World Series of Golf

- The defending champion, Roger Maltbie
 Winner, 1986 Tournament Players Championship
- 3) Winner, 1986 Masters Tournament
- 4) Winner, 1986 United States Open
- 5) Winner, 1986 British Open
- 6) Winner, 1986 PGA Championship
- 7) Winner, 1985 U.S. Amateur (Sam Randolph provided still an amateur)
- 8) Winner, 1986 British Amateur (provided still an amateur)
- 9) Winner, 1985 PGA National Club Pro Championship (Ed Dougherty)
- 10) All winners of PGA TOUR co-sponsored events since the preceding year's WSOG.
- 11) Winners of the following overseas events:

PGA European Tour:

- a. European Open
- b. British PGA
- c. Irish Open
- d. Ebel-European Masters
- e. Scandinavian Open
- f. Suntory World Match Play

Australian PGA:

- a. Australian PGA
- b. Australian Open

Japan PGA:

- a. Japan Open
- b. JPGA Championship
- c. Dunlop Phoenix
- d. Chunichi Crowns
- e. Casio World Open
- South African PGA:
- a. South African PGA
- b. South African Open
- Asia Golf Circuit:
 - a. Hong Kong Open
- 12) Up to three "special invitations" to foreign players who have won recognized championships in the preceding 12 months, at the discretion of the NEC WSOG Operating Committee, in consultation with Akron Golf Charities.

THE MASTERS TOURNAMENT

Augusta National Golf Club Augusta, Georgia

YEAR	WINNER	SCORE	RUNNERUP
1934	Horton Smith	284	Craig Wood
1935	*Gene Sarazen (144)	282	Craig Wood (149)
1936	Horton Smith	285	Harry Cooper
1937	Byron Nelson	283	Ralph Guldahl
1938	Henry Picard	285	Ralph Guldahl, Harry Cooper
1939	Ralph Guldahl	279	Sam Snead
1940	Jimmy Demaret	280	Lloyd Mangrum
1941	Craig Wood	280	Byron Nelson
1942	*Byron Nelson (69)	280	Ben Hogan (70)
1943	No Tournament - World War I		Bert Flogali (70)
1944	No Tournament - World War		
1945	No Tournament - World War I		
1946	Herman Keiser	282	Ben Hogan
1947	Jimmy Demaret	281	
1948	Claude Harmon	279	Byron Nelson, Frank Stranahan
1949	Sam Snead	282	Cary Middlecoff
1950	Jimmy Demaret	283	Johnny Bulla, Lloyd Mangrum Jim Ferrier
1951	Ben Hogan		
1952	Sam Snead	280	Skee Riegel
1953	Ben Hogan	286	Jack Burke, Jr.
1954	*Sam Snead (70)	274 289	Ed Oliver, Jr.
1955	Cary Middlecoff	279	Ben Hogan (71)
1956	Jack Burke, Jr.	289	Ben Hogan Ken Venturi
1957			
1957	Doug Ford	282	Sam Snead
1959	Arnold Palmer	284	Doug Ford, Fred Hawkins
1960	Art Wall, Jr. Arnold Palmer	284	Cary Middlecoff
		282	Ken Venturi
1961 1962	Gary Player	280	Charles R. Coe, Arnold Palmer
1963	*Arnold Palmer (68)	280	Gary Player (71), Dow Finsterwald (77)
1964	Jack Nicklaus Arnold Palmer	286 276	Tony Lema
1965			Dave Marr, Jack Nicklaus
	Jack Nicklaus (70)	271	Arnold Palmer, Gary Player
	*Jack Nicklaus (70)	288	Tommy Jacobs (72), Gay Brewer, Jr. (78)
1967	Gay Brewer, Jr.	280	Bobby Nichols
1968	Bob Goalby	277	Roberto DeVicenzo
1969	George Archer	281	Billy Casper, George Knudson, Tom Weiskopt
1970	*Billy Casper (69)	279	Gene Littler (74)
1971	Charles Coody	279	Johnny Miller, Jack Nicklaus
1972	Jack Nicklaus	286	Bruce Crampton, Bobby Mitchell, Tom Weiskopf
1973	Tommy Aaron	283	J. C. Snead
1974	Gary Player	278	Tom Weiskopf, Dave Stockton
1975	Jack Nicklaus	276	Johnny Miller, Tim Weiskopf
1976	Ray Floyd	271	Ben Crenshaw
1977	Tom Watson	276	Jack Nicklaus
1978	Gary Player	277	Hubert Green, Rod Funseth, Tom Watson
1979	*Fuzzy Zoeller	280	Ed Sneed, Tom Watson
1980	Seve Ballesteros	275	Gibby Gilbert, Jack Newton
1981	Tom Watson	280	Johnny Miller, Jack Nicklaus
1982	*Craig Stadler	284	Dan Pohl
1983	Seve Ballesteros	280	Ben Crenshaw, Tom Kite
1984	Ben Crenshaw	277	Tom Watson
1985	Bernhard Langer	282	Curtis Strange, Seve Ballesteros, Ray Floyd

^{*}WINNER IN PLAYOFF, FIGURES IN PARENTHESES INDICATE SCORES.

UNITED STATES OPEN CHAMPIONSHIP

1897 Joe Lloyd 162-36 Holes Willie Anderson Fred Herd 328-72 Holes Alex Smith Myopia Hunt Club, Hamilton, Mass. Baltimore C.C., Baltimore, Md. Val Fitzjohn W. H. Way Val Fitzjohn W. Walter Hagen Val Fitzjohn Val Fitzjohn W. Way Way Val Fitzjohn W. Way Val Fitzjohn W. Way	YEAR	WINNER	SCORE	RUNNERUP	PLAYED AT
1898					Shinnecock Hills G.C., Shinnecock Hills,
W. H. Way J. H. Taylor Willie Anderson (85) 331 J. H. Taylor Willie Anderson (85) 331 Alex Smith (86) Alex Carden Stewart Gardner Stewart Garden Stewart Garden N.Y. Stewart Garden N.Y. Stewart Garden N.Y. Stewart Garden N.Y. N.Y. Stewart Garden N	1898	Fred Herd	328-72 Holes	Alex Smith George Low	Chicago G.C., Wheaton, III. Myopia Hunt Club, Hamilton, Mass.
1902 *Willie Anderson (85) 331 Alex Smith (86) Stewart Gardner Stewart G				THE SECTION AND ADMINISTRATION OF THE PERSON AND ADMINISTRATION OF	
1902 Laurie Auchterlonie 307 Stewart Gardner Garden City, G.C., Garden City, L.I., N.Y.	1900	Harry Vardon	313	J. H. Taylor	
1903 *Willie Anderson (82) 307 David Brown (84) Gale Niew Club, Golf, Ill. 1905 Willie Anderson 314 Alex Smith Myopia Hunt Club, Hamilton, Mass. 1906 Alex Smith 295 Willie Smith Onventsia Club, Lake Forest, Ill. 1907 Alex Ross 302 Gil Nicholls Paladelphia Cricket Club, Chestnut For Paladel					Garden City G.C., Garden City, L.I.,
1905 Willie Anderson 314 Alex Smith 295 Willie Smith 295 Willie Smith 295 Willie Smith 295 Charles Evans, Jr. 296 Joch Hutchison 297 James M. Barnes 298 Walter Hagen 295 Johan K. Bardy (78) Edward Ray 295 Johen K. Bardy (78) Edward Ray 295 Johen T. Jones, Jr. 296 Jock Hutchison 297 R. T. Jones, Jr. 298 John McDarmott (75) Macdonald Smith 770 Mike Brady (82) George Simpson (85) C.C. of Buffalo, Buffalo, N.Y. Pa. Myopia Hunt Club, Hamilton, Mass. Onwentsia Club, Lake Forest. Ill. Pa. Myopia Hunt Club, Hamilton, Mass. Onwentsia Club, Lake Forest. Ill. Pa. Myopia Hunt Club, Hamilton, Mass. Onwentsia Club, Lake Forest. Ill. Pa. Myopia Hunt Club, Hamilton, Mass. Onwentsia Club, Lake Forest. Ill. Pa. Myopia Hunt Club, Hamilton, Mass. Onwentsia Club, Lake Forest. Ill. Pa. Myopia Hunt Club, Hamilton, Mass. Onwentsia Club, Lake Forest. Ill. Pa. Myopia Hunt Club, Hamilton, Mass. Onwentsia Club, Lake Forest. Ill. Pa. Myopia Hunt Club, Hamilton, Mass. Onwentsia Club, Lake Forest. Ill. Pa. Myopia Hunt Club, Hamilton, Mass. Onwentsia Club, Lake Forest. Ill. Pa. Myopia Hunt Club, Hamilton, Mass. Onwentsia Club, Lake Forest. Ill. Pa. Myopia Hunt Club, Hamilton, Mass. Columbia Cricket Club, Chestnut Pa. Myopia Hunt Club, Myopia Hunt Club, Hamilton, Mass. Columbia Cricket Club, Columbia C.C. Columbia, Mill. C.C. Columbia, Mill. C.C. Colu	1903	*Willie Anderson (8)	2) 307	David Brown (84)	
1906 Alex Smith Alex Ross 302 Gil Nicholls Philadelphia Cricket Club, Chestnut Fa. Pa.	1904			Gil Nicholls	Glen View Club, Golf, III.
1907 Alex Ross 302 Gil Nicholls Philadelphia Cricket Club, Chestnut Fig.	1905	Willie Anderson	314	Alex Smith	Myopia Hunt Club, Hamilton, Mass.
Pax	1906	Alex Smith	295	Willie Smith	Onwentsia Club, Lake Forest, III.
1908	1907	Alex Ross	302	Gil Nicholls	Philadelphia Cricket Club, Chestnut Hill,
1910 *Alex Smith (71) 298	1908	*Fred McLeod (77)	322	Willie Smith (83)	
Macdonald Smith (77)	1909	George Sargent	290	Tom McNamara	Englewood G.C., Englewood, N.J.
1911	1910	*Alex Smith (71)	298		Philadelphia Cricket Club, Chestnut Hill, Pa.
1912	1911	*John McDermott (80) 307	Mike Brady (82)	
1913 *Francis Oulmet (72) 304 Harry Vardon (77) Edward Ray (78) Charles Evans, Jr. 290 Charles Evans, Jr. 391 Midlothian C.C., Blue Island, Ill. 391 Saltusrol G.C., Short Hills, N.J. Minikahda Club, Minneapolis, Minn. 391 Mike Brady (78) Brae Burn C.C., West Newton, Mass. Inverness C.C., Toledo, Ohio 301 Mike Brady (78) Brae Burn C.C., West Newton, Mass. Inverness C.C., Toledo, Ohio 301 Mike Brady 302 Mike Brady 303 Mike Brady 304 Mike Brady 304 Mike Brady 305 Mike Brady 306 Mike Brady 306 Mike Brady 307 Mike Brady 307 Mike Brady (78) Brae Burn C.C., West Newton, Mass. Inverness C.C., Toledo, Ohio 306 Mike Brady 306 Mike Brady 307 Mike Brady 307 Mike Brady 308 Minikahda Club, Minneapolis, Minn. 309 Minikahda Club, Minneapolis, Minn. 308 Minikahda Club, Minneapoli	1912	John McDermott	294		C.C. of Buffalo, Buffalo, N.Y.
1914 Walter Hagen 290				Harry Vardon (77)	
1915	1914	Walter Hagen	290		Midlothian C.C. Blue Island, III.
1916 Charles Evans, Jr. 286 Jock Hutchison 1917—1918 No Championships Played—World War I 1919 *Walter Hagen (77) 301 Mike Brady (78) Brae Burn C.C., West Newton, Mass Inverness C.C., Toledo, Ohio Jack Burke Leo Diegel Jock Hutchison Pred McLeod John L. Black Robert T. Jones, Jr. 1923 *R. T. Jones, Jr. (76) 296 Bobby Cruickshank (78) Inwood C.C., Inwood, L.I., N.Y. 1924 Cyril Walker 297 Robert T. Jones, Jr. (148) Graer T. Jones, Jr. 1925 *W. MacFarlane (147) 291 R. T. Jones, Jr. (148) Hornour (76) 301 Harry Cooper (79) Tommy Armour (76) 301 Harry Cooper (79) Alexandra (143) 294 R. T. Jones, Jr. (144) 1929 *R.T. Jones, Jr. (144) 1929 *R.T. Jones, Jr. (144) 1930 Robert T. Jones, Jr. 287 Macdonald Smith Robert T. Jones, Jr. 287 Macdonald Smith Billy Burke (149-148) 292 George Von Elm (149-149) Toledo Ohio (
1917 - 1918 No Championships Played - World War I 1919 *Walter Hagen (77) 301 Mike Brady (78) Brae Burn C.C., West Newton, Mass. Inverness C.C., Toledo, Ohio Jack Burke Leo Diegel Jock Hutchison 1921 James M. Barnes 289 Walter Hagen Fred McLeod John L. Black Robert T. Jones, Jr. 1923 *R. T. Jones, Jr. (76) 296 Bobby Cruickshank (78) Inwood C.C., Inwood, L.I., N.Y. 1924 Cyril Walker 297 Robert T. Jones, Jr. 1925 *W. MacFarlane (147) 291 R. T. Jones, Jr. (148) 1926 Robert T. Jones, Jr. 293 Johnny Farrell (143) 294 R. T. Jones, Jr. (144) 1929 *R.T. Jones, Jr. (144) 1929 *R.T. Jones, Jr. (144) 1930 Robert T. Jones, Jr. (287 Macdonald Smith 1931 *Billy Burke (149-148) 292 George Von Elm (149-149) 1932 Gene Sarazen 286 Phil Perkins Bobby Cruickshank 1933 Johnny Goodman 287 Ralph Guidahl North Shore C.C., Glenview, Ill. 1934 Olin Dutra 293 Gene Sarazen Merion Cricket Club, Ardmore, Pa.					
1919 *Walter Hagen (77) 301 Mike Brady (78) Brae Burn C.C., West Newton, Mass Inverness C.C., Toledo, Ohio					mindled order mineapone, min
Harry Vardon Jack Burke Leo Diegel Jock Hutchison 1921 James M. Barnes 289 Walter Hagen Fred McLeod John L. Black Robert T. Jones, Jr. 1923 *R. T. Jones, Jr. (76) 296 Bobby Cruickshank (78) 1924 Cyril Walker 1925 *W. MacFarlane (147) 1926 Robert T. Jones, Jr. 1927 *Tommy Armour (76) 1928 *Johnny Farrell (143) 1929 *R.T. Jones, Jr. (144) 1929 *R.T. Jones, Jr. (141) 1929 *R.T. Jones, Jr. (144) 1930 Robert T. Jones, Jr. 1931 *Billy Burke (149-148) 1932 Gene Sarazen 286 Phil Perkins Bobby Cruickshank (78) Harry Vardon Jok Burke Leo Diegel Jock Hutchison Valter Hagen Fred McLeod Skokie C.C., Clevy Chase, Md. Fred McLeod Skokie C.C., Glencoe, II. Inwood C.C., Inwood, L.I., N.Y. Oakland Hills C.C., Birmingham, Mic Vorcester C.C., Worcester, Mass. Scioto C.C., Columbus, Ohio Oakmont, C.C., Oakmont, Pa. Olympia Fields C.C., Matteson, III. Winged Foot G.C., Matteson, III. Winged Foot G.C., Hopkins, Minn. Inverness Club, Toledo Ohio (149-149) Prish Meadows C.C., Flushing, N.Y. Bobby Cruickshank Phil Perkins Bobby Cruickshank Pred McLeod Skokie C.C., Clencoe, II. Inwood C.C., Inwood, L.I., N.Y. Oakland Hills C.C., Birmingham, Mic Oakmont, Pa. Olympia Fields C.C., Warmaroneck, N. Interlachen C.C., Hopkins, Minn. Inverness Club, Toledo Ohio (149-149) Prish Meadows C.C., Flushing, N.Y. Bobby Cruickshank Pred McLeod Pred					Brae Burn C.C., West Newton, Mass.
1921 James M. Barnes 289 Walter Hagen Fred McLeod Columbia C.C., Chevy Chase, Md. 1922 Gene Sarazen 288 John L. Black Robert T. Jones, Jr. Skokie C.C., Glencoe, II. 1923 *R. T. Jones, Jr. (76) 296 Bobby Cruickshank (78) Inwood C.C., Inwood, L.I., N.Y. 1924 Cyril Walker 297 Robert T. Jones, Jr. (748) Oakland Hills C.C., Birmingham, Mic 1925 *W. MacFarlane (147) 291 R. T. Jones, Jr. (148) Worcester C.C., Worcester, Mass. 1926 Robert T. Jones, Jr. 293 Joe Turnesa Scioto C.C., Columbus, Ohio 1927 *Tommy Armour (76) 301 Harry Cooper (79) Oakmont C.C., Oakmont, Pa. 1928 *Johnny Farrell (143) 294 R. T. Jones, Jr. (144) Olympia Fields C.C., Matteson, III. 1929 *R.T. Jones, Jr. (141) 294 Al Espinosa (164) Winged Foot G.C., Marmaroneck, N. 1931 *Billy Burke (149-148) 292 George Von Elm (149-149) Inverness Club, Toledo Ohio 1932 Gene Sarazen 286 Phil Perkins Fresh Meadows C.C., Flushing, N.Y. 1		The state of the s		Harry Vardon Jack Burke Leo Diegel	
1922 Gene Sarazen 288	1921	James M. Barnes	289	Walter Hagen	Columbia C.C., Chevy Chase, Md.
1923 *R. T. Jones, Jr. (76) 296 Bobby Cruickshank (78) Inwood C.C., Inwood, L.I., N.Y. 1924 Cyril Walker 297 Robert T. Jones, Jr. Oakland Hills C.C., Birmingham, Mic 1925 *W. MacFarlane (147) 291 R. T. Jones, Jr. (148) Worcester C.C., Worcester, Mass. 1926 Robert T. Jones, Jr. 293 Joe Turnesa Scioto C.C., Columbus, Ohio 1927 *Tommy Armour (76) 301 Harry Cooper (79) Oakmont C.C., Oakmont, Pa. 1928 *Johnny Farrell (143) 294 R. T. Jones, Jr. (144) Olympia Fields C.C., Matteson, Ill. 1929 *R.T. Jones, Jr. (141) 294 Al Espinosa (164) Winged Foot G.C., Marmaroneck, N. 1931 *Billy Burke (149-148) 292 George Von Elm (149-149) Inverness Club, Toledo Ohio 1932 Gene Sarazen 286 Phil Perkins Bobby Cruickshank Fresh Meadows C.C., Flushing, N.Y. 1933 Johnny Goodman 287 Ralph Guidahl North Shore C.C., Glenview, Ill. 1934 Olin Dutra 293 Gene Sarazen Merion Cricket Club, Ardmore, Pa.	1922	Gene Sarazen	288	John L. Black	Skokie C.C., Glencoe, II.
1924 Cyril Walker 297 Robert T. Jones, Jr. Oakland Hills C.C., Birmingham, Mic Worcester C.C., Worcester, Mass. 1926 Robert T. Jones, Jr. 293 Joe Turnesa Scioto C.C., Columbus, Ohio Oakmont C.C., Oakmont, Pa. 1928 Johnny Farrell (143) 294 R. T. Jones, Jr. (144) Olympia Fields C.C., Matteson, Ill. 1929 R. T. Jones, Jr. (141) 294 Al Espinosa (164) Winged Foot G.C., Marmaroneck, N. 1931 Billy Burke (149-148) 292 Gene Sarazen 286 Phil Perkins Bobby Cruickshank 1933 Johnny Goodman 287 Ralph Guidahl North Shore C.C., Glenview, Ill. 1934 Olin Dutra 293 Gene Sarazen Merion Cricket Club, Ardmore, Pa.	1923	*R. T. Jones, Jr. (7	(6) 296	Bobby Cruickshank	Inward C.C. Inward I.I. N.V
1925 *W. MacFarlane (147) 291 R. T. Jones, Jr. (148) Worcester C.C., Worcester, Mass. 1926 Robert T. Jones, Jr. 293 Joe Turnesa Scioto C.C., Columbus, Ohio 1927 *Tommy Armour (76) 301 Harry Cooper (79) Oakmont C.C., Oakmont, Pa. 1928 *Johnny Farrell (143) 294 R. T. Jones, Jr. (144) Olympia Fields C.C., Matteson, Ill. 1929 *R.T. Jones, Jr. (141) 294 Al Espinosa (164) Winged Foot G.C., Marmaroneck, N. 1930 Robert T. Jones, Jr. 287 Macdonald Smith Interlachen C.C., Hopkins, Minn. 1931 *Billy Burke (149-148) 292 George Von Elm (149-149) 1932 Gene Sarazen 286 Phil Perkins Bobby Cruickshank 1933 Johnny Goodman 287 Ralph Guidahl North Shore C.C., Glenview, Ill. 1934 Olin Dutra 293 Gene Sarazen Merion Cricket Club, Ardmore, Pa.	1024	Cyril Walker	207	COMPANY AND RESIDENCE OF THE PARTY OF THE PA	
1926 Robert T. Jones, Jr. 293 Joe Turnesa Scioto C.C., Columbus, Ohio 1927 *Tommy Armour (76) 301 Harry Cooper (79) Oakmont C.C., Oakmont, Pa. 1928 *Johnny Farrell (143) 294 R. T. Jones, Jr. (144) Olympia Fields C.C., Matteson, Ill. 1929 *R.T. Jones, Jr. (141) 294 Al Espinosa (164) Winged Foot G.C., Marmaroneck, N. 1930 Robert T. Jones, Jr. 287 Macdonald Smith Interlachen C.C., Hopkins, Minn. 1931 *Billy Burke (149-148) 292 Gene Sarazen 286 Phil Perkins Bobby Cruickshank 1933 Johnny Goodman 287 Ralph Guidahl North Shore C.C., Glenview, Ill. 1934 Olin Dutra 293 Gene Sarazen Merion Cricket Club, Ardmore, Pa.					
*Tommy Armour (76) 301 Harry Cooper (79) Oakmont C.C., Oakmont, Pa. 1928 *Johnny Farrell (143) 294 R. T. Jones, Jr. (144) Olympia Fields C.C., Matteson, Ill. 1929 *R.T. Jones, Jr. (141) 294 Al Espinosa (164) Winged Foot G.C., Marmaroneck, N. 1930 Robert T. Jones, Jr. 287 Macdonald Smith Interlachen C.C., Hopkins, Minn. 1931 *Billy Burke (149-148) 292 George Von Elm (149-149) 1932 Gene Sarazen 286 Phil Perkins Bobby Cruickshank 1933 Johnny Goodman 287 Ralph Guidahl North Shore C.C., Glenview, Ill. 1934 Olin Dutra 293 Gene Sarazen Merion Cricket Club, Ardmore, Pa.		The state of the s			
*Johnny Farrell (143) 294 R. T. Jones, Jr. (144) Olympia Fields C.C., Mattleson, Ill. 1929 *R.T. Jones, Jr. (141) 294 Al Espinosa (164) Winged Foot G.C., Marmaroneck, N. 1930 Robert T. Jones, Jr. 287 Macdonald Smith Interlachen C.C., Hopkins, Minn. 1931 *Billy Burke (149-148) 292 George Von Elm (149-149) 1932 Gene Sarazen 286 Phil Perkins Bobby Cruickshank 1933 Johnny Goodman 287 Ralph Guidahl North Shore C.C., Glenview, Ill. 1934 Olin Dutra 293 Gene Sarazen Merion Cricket Club, Ardmore, Pa.					
1929 *R.T. Jones, Jr. (141) 294 Al Espinosa (164) Winged Foot G.C., Marmaroneck, N. 1930 Robert T. Jones, Jr. 287 Macdonald Smith Interlachen C.C., Hopkins, Minn. Inverness Club, Toledo Ohio (149-149) 1932 Gene Sarazen 286 Phil Perkins Bobby Cruickshank 1933 Johnny Goodman 287 Ralph Guidahl North Shore C.C., Glenview, Ill. 1934 Olin Dutra 293 Gene Sarazen Merion Cricket Club, Ardmore, Pa.			-5		
1930 Robert T. Jones, Jr. 287 Macdonald Smith Interlachen C.C., Hopkins, Minn. Inverness Club, Toledo Ohio 1931 *Billy Burke (149-148) 292 George Von Elm (149-149) 1932 Gene Sarazen 286 Phil Perkins Bobby Cruickshank 1933 Johnny Goodman 287 Ralph Guidahl North Shore C.C., Glenview, Ill. 1934 Olin Dutra 293 Gene Sarazen Merion Cricket Club, Ardmore, Pa.					
1931 *Billy Burke (149-148) 292 George Von Elm (149-149) 1932 Gene Sarazen 286 Phil Perkins Bobby Cruickshank 1933 Johnny Goodman 287 Ralph Guidahl North Shore C.C., Glenview, Ill. 1934 Olin Dutra 293 Gene Sarazen Merion Cricket Club, Ardmore, Pa.					
1932 Gene Sarazen 286 Phil Perkins Fresh Meadows C.C., Flushing, N.Y. 1933 Johnny Goodman 287 Ralph Guidahl North Shore C.C., Glenview, Ill. 1934 Olin Dutra 293 Gene Sarazen Merion Cricket Club, Ardmore, Pa.				George Von Elm	
1933 Johnny Goodman 287 Ralph Guidahl North Shore C.C., Glenview, III. 1934 Olin Dutra 293 Gene Sarazen Merion Cricket Club, Ardmore, Pa.	1932	Gene Sarazen	286	Phil Perkins	Fresh Meadows C.C., Flushing, N.Y.
1934 Olin Dutra 293 Gene Sarazen Merion Cricket Club, Ardmore, Pa.	1022	Johnny Goodman	297		North Shore C.C. Glenview III
DMAN CHARLEST PARTICULAR CONTROL OF THE CONTROL OF	1935	Sam Parks, Jr.	299	Jimmy Thompson	Oakmont C.C., Oakmont, Pa.
1936 Tony Manero 282 Harry Cooper Baltusrol G.C., Springfield, N.J.					

United States Open Championship (cont'd.)

YEAR	WINNER	SCORE	RUNNERUP	PLAYED AT
1937	Ralph Guldahl	281	Sam Snead	Oakland Hills C.C., Birmingham, Mich.
1938	Ralph Guldahl	284	Dick Metz	Cherry Hills C.C., Denver, Colo.
1939	*Byron Nelson (68-70)	284	Craig Wood (68-73) Denny Shute (76)	Philadelphia C.C., Philadelphia, Pa.
1940	*Lawson Little (70)	287	Gene Sarazen (73)	Canterbury G.C., Cleveland, Ohio
1941	Craig Wood	284	Denny Shute	Colonial Club, Fort Worth, Texas
	1945 No Championships			Colonial Clab, 1 of Worth, 10xac
1946	*Lloyd Mangrum (72-72)		Vic Ghezzi (72-73) Byron Nelson (72-73)	Canterbury G.C., Cleveland, Ohio
1947	*Lew Worsham (69)	282	Sam Snead (70)	St. Louis C.C., Clayton, Mo.
1948	Ben Hogan	276	Jimmy Demaret	Riviera C.C., Los Angeles, Calif.
1949	Cary Middlecoff	286	Sam Snead Clayton Heafner	Medinah C.C., Medinah, III
1950	*Ben Hogan (69)	287	Lloyd Mangrum (73) George Fazio (75)	Merion Golf Club, Ardmore, Pa.
1951	Ben Hogan	287	Clayton Heafner	Oakland Hills C.C., Birmingham, Mich.
1952	Julius Boros	281	Ed Oliver	Northwood C.C., Dallas, Texas
1953	Ben Hogan	283	Sam Snead	Oakmont C.C., Oakmont, Pa.
1954	Ed Furgol	284	Gene Littler	Baltusrol G.C., Springfield, N.J.
1955	*Jack Fleck (69)	287	Ben Hogan (72)	Olympic Club, San Francisco, Calif.
1956	Cary Middlecoff	281	Ben Hogan,	Oak Hill C.C., Rochester, N.Y.
1000	Cary imagicoon		Julius Boros	
1957	*Dick Mayer (72)	282	Cary Middlecoff (79)	Inverness Club, Toledo, Ohio
1958	Tommy Bolt	283	Gary Player	Southern Hills C.C., Tulsa, Okla.
1959	Billy Casper	282	Bob Rosburg	Winged Foot G.C., Mamaroneck, N.Y.
1960	Arnold Palmer	280	Jack Nicklaus	Cherry Hills C.C., Denver, Colo.
1961	Gene Littler	281	Bob Goalby Doug Sanders	Oakland Hills C.C., Birmingham, Mich.
1962	*Jack Nicklaus (71)	283	Arnold Palmer (74)	Oakmont C.C., Oakmont, Pa.
1963	*Julius Boros (70)	293	Jacky Cupit (73) Arnold Palmer (76)	The Country Club, Brookline, Mass.
1964	Ken Venturi	278	Tommy Jacobs	Congressional C.C., Washington, D.C.
1965	*Gary Player (71)	282	Kel Nagle (74)	Bellerive C.C., St. Louis, Mo.
1966	*Billy Casper (69)	278	Arnold Palmer (73)	Olympic Club, San Francisco, Calif.
1967	Jack Nicklaus	275	Arnold Palmer	Baltusrol G.C., Springfield, N.J.
1968	Lee Trevino	275	Jack Nicklaus	Oak Hill C.C., Rochester, N.Y.
1969	Orville Moody	281	Deane Beman Al Geiberger Bob Rosburg	Champions G.C., Houston, Texas
1970	Tony Josephia	281	Dave Hill	Hazeltine G.C., Chaska, Minn.
1971	Tony Jacklin *Lee Trevino (68)	280	Jack Nicklaus (71)	Merion Golf Club, Ardmore, Pa.
1972	Jack Nicklaus	290	Bruce Crampton	Pebble Beach G.L., Pebble Beach, CA
1973		279	John Schlee	Oakmont C.C., Oakmont, Pa.
1974	Johnny Miller Hale Irwin	287	Forrest Fezler	Winged Foot G.C., Mamaroneck, N.Y.
1975	*Lou Graham (71)	287	John Mahaffey (73)	Medinah C.C., Medinah, III.
1976	Jerry Pate	277	Tom Weiskopf Al Geiberger	Atlanta Athletic Club, Duluth, Georgia
1977	Hubert Green	278	Lou Graham	Southern Hills C.C., Tulsa, Okla.
1978	Andy North	285	Dave Stockton J. C. Snead	Cherry Hills C.C., Denver, Colo.
1979	Hale Irwin	284	Gary Player Jerry Pate	Inverness Club, Toledo, Ohio
1980	Jack Nicklaus	272	Isao Aoki	Baltusrol G.C., Springfield, N.J.
1981	David Graham	273	George Burns, Bill Rogers	Merion G.C., Ardmore, PA
1982	Tom Watson	282	Jack Nicklaus	Pebble Beach G.L., Pebble Beach, CA
1983	Larry Nelson	280	Tom Watson	Oakmont C.C., Oakmont, PA
1984	*Fuzzy Zoeller (67)	276	Greg Norman (75)	Winged Foot GC., Mamaroneck, NY
1985	Andy North	279	Dave Barr T.C. Chen Denis Watson	Oakland Hills C.C., Birmingham, MI

^{*}WINNER IN PLAYOFF, FIGURES IN PARENTHESES INDICATE SCORES

THE BRITISH OPEN

(The First Event Was Open Only To Professional Golfe 1861 Tom Morris, Sr. 163 Willie Park Prestw (The Second Annual Open Was Open To Amateurs Al 1862 Tom Morris, Sr. 163 Willie Park Prestw 1863 Willie Park 168 Tom Morris, Sr. Prestw 1864 Tom Morris, Sr. 160 Andrew Strath Prestw 1865 Andrew Strath 162 Willie Park Prestw 1866 Willie Park 169 David Park Prestw 1867 Tom Morris, Sr. 170 Willie Park Prestw 1868 Tom Morris, Jr. 154 Tom Morris, Sr. Prestw	ick, Scotland so) ick, Scotland
Tom Morris, Sr 163 Willie Park Prestw (The Second Annual Open Was Open To Amateurs Al 1862 Tom Morris, Sr. 163 Willie Park Prestw 1863 Willie Park 168 Tom Morris, Sr. Prestw 1864 Tom Morris, Sr. 160 Andrew Strath Prestw 1865 Andrew Strath 162 Willie Park Prestw 1866 Willie Park 169 David Park Prestw 1867 Tom Morris, Sr. 170 Willie Park Prestw 1868 Tom Morris, Jr. 154 Tom Morris, Sr. Prestw	ick, Scotland so) ick, Scotland
(The Second Annual Open Was Open To Amateurs Al 1862 Tom Morris, Sr. 163 Willie Park Prestw 1863 Willie Park 168 Tom Morris, Sr. Prestw 1864 Tom Morris, Sr. 160 Andrew Strath Prestw 1865 Andrew Strath 162 Willie Park Prestw 1866 Willie Park 169 David Park Prestw 1867 Tom Morris, Sr. 170 Willie Park Prestw 1868 Tom Morris, Jr. 154 Tom Morris, Sr. Prestw	so) ick, Scotland
1862 Tom Morris, Sr. 163 Willie Park Prestw 1863 Willie Park 168 Tom Morris, Sr. Prestw 1864 Tom Morris, Sr. 160 Andrew Strath Prestw 1865 Andrew Strath 162 Willie Park Prestw 1866 Willie Park 169 David Park Prestw 1867 Tom Morris, Sr. 170 Willie Park Prestw 1868 Tom Morris, Jr. 154 Tom Morris, Sr. Prestw	ick, Scotland
1863 Willie Park 168 Tom Morris, Sr. Prestw 1864 Tom Morris, Sr. 160 Andrew Strath Prestw 1865 Andrew Strath 162 Willie Park Prestw 1866 Willie Park 169 David Park Prestw 1867 Tom Morris, Sr. 170 Willie Park Prestw 1868 Tom Morris, Jr. 154 Tom Morris, Sr. Prestw	ick, Scotland ick, Scotland ick, Scotland ick, Scotland ick, Scotland ick, Scotland ick, Scotland
1864 Tom Morris, Sr. 160 Andrew Strath 1865 Andrew Strath 162 Willie Park Prestw 1866 Willie Park 169 David Park Prestw 1867 Tom Morris, Sr. 170 Willie Park Prestw 1868 Tom Morris, Jr. 154 Tom Morris, Sr. Prestw	ick, Scotland ick, Scotland ick, Scotland ick, Scotland ick, Scotland ick, Scotland
1865 Andrew Strath 162 Willie Park Prestw 1866 Willie Park 169 David Park Prestw 1867 Tom Morris, Sr. 170 Willie Park Prestw 1868 Tom Morris, Jr. 154 Tom Morris, Sr. Prestw	ick, Scotland ick, Scotland ick, Scotland ick, Scotland ick, Scotland
1866Willie Park169David ParkPrestw1867Tom Morris, Sr.170Willie ParkPrestw1868Tom Morris, Jr.154Tom Morris, Sr.Prestw	ick, Scotland ick, Scotland ick, Scotland ick, Scotland
1867 Tom Morris, Sr. 170 Willie Park Prestw 1868 Tom Morris, Jr. 154 Tom Morris, Sr. Prestw	ick, Scotland ick, Scotland ick, Scotland
1868 Tom Morris, Jr. 154 Tom Morris, Sr. Prestw	ick, Scotland
그 사용하게 그는 경험에는 가장하시다면 함께 가입니다. 그는 그는 일반에게 보다는 그는 그 그래에 있었다. 그는 그는 그는 그는 그는 그는 그는 그는 그는 그를 다 했다.	
1869 Tom Morris, Jr. 157 Tom Morris, Sr. Prestw	ial Cantland
	ick, Scotland
Bob Kirk	
1871 No Championship Played	:-!
1072 7011 110110, 011	ick, Scotland
1010 1011 11100	drews, Scotland
1874 Mungo Park 159 No Record Musse	lburgh, Scotland rick, Scotland
	drews, Scotland
1876 Robert Martin 176 David Strath St. And (Tied, But Refused Playoff)	diews, ocolland
	burgh, Scotland
	rick, Scotland
	derws, Scotland
J. Allan	
1880 Robert Ferguson 162 No Record Musse	lburgh, Scotland
1001 1100011 0190001	vick, Scotland
TOOL TOOLS OF THE PARTY OF THE	drews, Scotland
	lburgh, Scotland
	rick, Scotland
Willie Fernie	drews, Scotland
	lburgh, Scotland
	rick, Scotland
	drews, Scotland
D. Anderson	3137101 2331313
	elburgh, Scotland
	vick, Scotland
1001 (109111111013)	drews, Scotland
Willie Fernie	
(Championship Extended From 36 to 72 Holes)	old Cootland
1892 Harold H. Hilton 305 John Ball Muirfie H. Kirkaldy	eld, Scotland
1893 William Auchterlonie 322 John E. Laidlay Prestv	vick, Scotland
	St. George's, England
1895 John H. Taylor 322 Alexander Herd St. An	drews, Scotland
	eld, Scotland
	ke, England
1898 Harry Vardon 307 Willie Park, Jr. Prestv	vick, Scotland
	St. George's, England
	drews, Scotland
	eld, Scotland
	ke, England
	vick, Scotland
	St. George's, England drews, Scotland
1905 James Braid 318 John H. Taylor St. Ar Rolland Jones	urews, Scottanu
	eld, Scotland
	ke, England
1908 James Braid 291 Tom Ball Presty	vick, Scotland
	England
Tom Ball	
1910 James Braid 299 Alexander Herd St. Ar	ndrews, Scotland

The British Open (cont'd.)

YEAR	R WINNER	SCORE	RUNNERUP	PLAYED AT
1911	Harry Vardon	303	Arnaud Massy	Royal St. George's, England
1912	Edward (Ted) Ray	295	Harry Vardon	Muirfield, Scotland
1913	John H. Taylor	304	Edward Ray	Hoylake, England
1914	Harry Vardon	306	John H. Taylor	Prestwick, Scotland
1915	- 1919 No Championsl		Taylor .	Colwick, Goodand
1920	George Duncan	303	Alexander Herd	Deal, England
1921	*Jock Hutchison	296 (150)	Roger Wethered (159)	St. Andrews, Scotland
1922	Walter Hagen	300	George Duncan	Royal St. George's, England
	The state of the s	000	James M. Barnes	noyar St. Georges, England
1923	Arthur G. Havers	295	Walter Hagen	Troon, Scotland
1924	Walter Hagen	301	Ernest Whitcombe	
1925	James M. Barnes	300	Archie Compston	Hoylake, England Prestwick, Scotland
	odines in Danies	000	Ted Ray	Frestwick, Scotland
1926	Robert T. Jones, Jr.	291	Al Watrous	Bought Lithers Factored
1927	Robert T. Jones, Jr.		Aubrey Boomer	Royal Lytham, England
1928	Walter Hagen	292		St. Andrews, Scotland
1929	Walter Hagen	292	Gene Sarazen	Royal St. George's, England
1930	Robert T. Jones, Jr.		Johnny Farrell	Muirfield, Scotland
1330	Hobert 1, Johnes, Jr.	291	Macdonald Smith Leo Diegel	Hoylake, England
1931	Tommy D. Armour	296	J. Jurado	Corporatio Castland
1932	Gene Sarazen	283	Macdonald Smith	Carnoustie, Scotland
1933	*Denny Shute (149)	292		Prince's, England
1934	Henry Cotton	283	Craig Wood (154)	St. Andrews, Scotland
1935	Alfred Perry		S. F. Brews	Royal St. George's, England
1936	Alfred Padgham	283 287	Alfred Padgham	Muirfield, Scotland
1937	Henry Cotton		J. Adams R. A. Whitcombe	Hoylake, England
1938	R. A. Whitcombe	290		Carnoustie, Scotland
1939	Richard Burton	295	James Adams	Royal St. George's, England
	- 1945 No Championsh	290	Johnny Bulla	St. Andrews, Scotland
1946	Sam Snead		Bobby Looks	St. A - d
		290	Bobby Locke Johnny Bulla	St. Andrews, Scotland
1947	Fred Daly	293	R. W. Horne Frank Stranahan	Hoylake, England
1948	Henry Cotton	294	Fred Daly	Muirfield, Scotland
1949	*Bobby Locke	283 (135)	Harry Bradshaw (147)	Royal St. George's, England
1950	Bobby Locke	279	Roberto DeVicenzo	Troon, Scotland
1951	Max Faulkner	285	A. Cerda	Portrush, Ireland
1952	Bobby Locke	287	Peter Thomson	Royal Lytham, England
1953	Ben Hogan	282	Frank Stranahan	Carnoustie, Scotland
			D. J. Rees	
			Peter Thomson	
			A. Cerda	
1954	Peter Thomson	283	S. S. Scott	Royal Birkdale, England
			Dai Rees	
			Bobby Locke	
1955	Peter Thomson	281	John Fallon	St. Andrews, Scotland
1956	Peter Thomson	286	Flory Van Donck	Hoylake, England
1957	Bobby Locke	279	Peter Thomson	St. Andrews, Scotland
1958	*Peter Thomson	278 (139)	Dave Thomas (143)	Royal Lytham, England
1959	Gary Player	284	Fred Bullock Flory Van Donck	Muirfield, Scotland
1960	Kel Nagle	278	Arnold Palmer	St. Andrews, Scotland
1961	Arnold Palmer	284	Dai Rees	Royal Birkdale, England
1962	Arnold Palmer	276	Kel Nagle	Troon, Scotland
1963	*Bob Charles	277 (140)	Phil Rodgers (148)	Royal Lytham, England
1964	Tony Lema	279	Jack Nicklaus	St. Andrews, Scotland
1965	Peter Thomson	285	Brian Huggett	
, 500	, otor mornson	200	Christy O'Connor	Southport, England
1966	Jack Nicklaus	282	Doug Sanders	Muirfield, Scotland
	- aut i i i i i i i i i i i i i i i i i i i	to Who	Dave Thomas	munificia, occitand

^{*}WINNER IN PLAYOFF. FIGURES IN PARENTHESES INDICATE SCORES

The British Open (cont'd.)

YEAR	WINNER	SCORE	RUNNERUP	PLAYED AT
1967 1968	Roberto DeVicenzo Gary Player	278 289	Jack Nicklaus Jack Nicklaus Bob Charles	Hoylake, England Carnoustie, Scot and
1969 1970 1971	Tony Jacklin *Jack Nicklaus Lee Trevino	280 283 (72) 278	Bob Charles Doug Sanders (73) Lu Liang Huan	Royal Lytham, England St. Andrews, Scotland Royal Birkdale, England
1972	Lee Trevino Tom Weiskopf	278 276	Jack Nicklaus Johnny Miller	Muirfield, Scotland Troon, Scotland
1974 1975 1976	Gary Player *Tom Watson Johnny Miller	282 279 (71) 279	Peter Oosterhuis Jack Newton (72) Jack Nicklaus S. Ballesteros	Royal Lytham, England Carnoustie, Scot and Royal Birkdale, England
1977	Tom Watson	268	Jack Nicklaus	Turnberry, Scotland
1978	Jack Nicklaus	281	Ben Crenshaw Tom Kite Ray Floyd Simon Owen	St. Andrews, Scotland
1979	Seve Ballesteros	283	Ben Crenshaw Jack Nicklaus	Royal Lytham, England
1980	Tom Watson	271	Lee Trevino	Muirfield, Scotland
1981	Bill Rogers	276	Bernhard Langer	Royal St. George's, England
1982	Tom Watson	284	Nick Price Peter Oosterhuis	Royal Troon, Scotland
1983	Tom Watson	275	Andy Bean Hale Irwin	Royal Birkdale, England
1984	Seve Ballesteros	276	Tom Watson Bernhard Langer	St. Andrews, Scotland
1985	Sandy Lyle	282	Payne Stewart	Royal St. George's, England

PGA CHAMPIONSHIP

YEAR	WINNER	SCORE	RUNNERUP	PLAYED AT
1916	James M. Barnes 1918 No Champions	1 up	Jock Hutchison	Siwanoy C.C., Bronxvile, N.Y.
1919	James M. Barnes	6 & 5	Fred McLeod	Engineers C.C., Roslýn, L.I., N.Y.
1920	Jock Hutchison	1 up	J. Douglas Edgar	Flossmoor C.C., Flossmoor, III.
1921	Walter Hagen	3 & 2	James M. Barnes	Inwood C.C., Far Rockaway, N.Y.
1922	Gene Sarazen	4 & 3	Emmet French	Oakmont C.C., Oakmont, Pa.
1923	Gene Sarazen	1 up (38)	Walter Hagen	Pelham C.C., Pelham, N.Y.
1924	Walter Hagen	2 up	James M. Barnes	French Lick C.C., French Lick, Ind.
1925	Walter Hagen	6 & 5	William Mehlhorn	Olympia Fields, Olympia Fields, III.
1926	Walter Hagen	5 & 3	Leo Diegel	Salisbury G.C., Westbury, L.I., N.Y.
1927	Walter Hagen	1 up	Joe Turnesa	Cedar Crest C.C., Dallas, Texas
1928	Leo Diegel	6 & 5 6 & 4	Al Espinosa	Five Farms C.C., Baltimore, Md.
1929 1930	Leo Diegel	1 up	Johnny Farrell Gene Sarazen	Hillcrest C.C., Los Angeles, Calif. Fresh Meadow C.C., Flushing, N.Y.
1930	Tommy Armour Tom Creavy	2 & 1	Denny Shute	Wannamoisett C.C., Rumford, R.I.
1932	Olin Dutra	4 & 3	Frank Walsh	Keller G.C., St. Paul, Minn.
1933	Gene Sarazen	5 & 4	Willie Goggin	Blue Mound C.C., Milwaukee, Wisc.
1934	Paul Runyan	1 up (38)	Craig Wood	Park C.C., Williamsville, N.Y.
1935	Johnny Revolta	5 & 4	Tommy Armour	Twin Hills C.C., Oklahoma City, Okla.
1936	Denny Shute	3 & 2	Jimmy Thomson	Pinehurst C.C., Pinehurst, N.C.
1937	Denny Shute	1 up (37)	Harold McSpaden	Pittsburgh F.C., Aspinwall, Pa.
1938	Paul Runyan	8 & 7	Sam Snead	Shawnee C.C., Shawnee-on-Delaware, Pa.
1939	Henry Picard	1 up (37)	Byron Nelson	Pomonok C.C., Flushing, L.I., N.Y.
1940	Byron Nelson	1 up	Sam Snead	Hershey C.C., Hershey, Pa.
1941	Vic Ghezzi		Byron Nelson	Cherry Hills C.C., Denver, Colo.
1942	Sam Snead	2 & 1	Jim Turnesa	Seaview C.C., Atlantic City, N.J.
	No Championship P			Marita C & C C Santana Week
1944	Bob Hamilton	1 up	Byron Nelson	Manito G. & C.C., Spokane, Wash.
1945	Byron Nelson	4 & 3	Sam Byrd	Morraine C.C., Dayton, Ohio

^{*}WINNER IN PLAYOFF. FIGURES IN PARENTHESES INDICATE SCORES

PGA Championship (cont'd.)

YEA	R WINNER	SCORE	RUNNERUP	PLAYED AT
1946	Ben Hogan	6 & 4	Ed Oliver	Portland G.C., Portland, Ore.
1947		2 & 1	Chick Harbert	
1948		7 & 6	Mike Turnesa	Plum Hollow C.C., Detroit, Mich.
1949		3 & 2		Norwood Hills C.C., St. Louis, Mo.
1950			Johnny Palmer	Hermitage C.C., Richmond, Va.
		4 & 3	Henry Williams, Jr.	Scioto C.C., Columbus, Ohio
1951		7 & 6	Walter Burkemo	Oakmont C.C., Oakmont, Pa.
1952	- I will work	1 up	Chick Harbert	Big Spring C.C., Louisville, Kv.
1953		2 & 1	Felice Torza	Birmingham C.C., Birmingham, Mich.
1954	Chick Harbert	4 & 3	Walter Burkemo	Keller G.C., St. Paul, Minn.
1955	Doug Ford	4 & 3	Cary Middlecoff	Meadowbrook C.C., Detroit, Mich.
1956		3 & 2	Ted Kroll	Blue Hill C.C. Bester, Mars
1957		2 & 1	Dow Finsterwald	Blue Hill C.C., Boston, Mass.
1958	Dow Finsterwald	276		Miami Valley C.C., Dayton, Ohio
1959			Billy Casper	Llanerch C.C., Havertown, Pa.
1909	Bob Rosburg	277	Jerry Barber	Minneapolis G.C., St. Louis Park, Minn.
	The second of the second		Doug Sanders	
1960	Jay Hebert	281	Jim Ferrier	Firestone C.C., Akron, Ohio
1961	*Jerry Barber (67)	277	Don January (68)	Olympia Fields C.C., Olympia Fields, III.
1962	Gary Player	278	Bob Goalby	Aronomink G.C., Newtown Square, Pa.
1963	Jack Nicklaus	279	Dave Ragan, Jr.	Dallas Athletic Club, Dallas, Tex.
1964	Bobby Nichols	271	Jack Nicklaus	Columbus C.C., Columbus, Ohio
			Arnold Palmer	Columbus, Cilio
1965	Dave Marr	280	Billy Casper	Loured Velley C.C. Linning B
	Dave man	200	Jack Nicklaus	Laurel Valley C.C., Ligonier, Pa.
1966	Al Geiberger	280		F
1967			Dudley Wysong	Firestone C.C., Akron, Ohio
1968	*Don January (69)	281	Don Massengale (71)	Columbine C.C., Littleton, Colo.
1908	Julius Boros	281	Bob Charles	Pecan Valley C.C., San Antonio, Texas
1000	6 -		Arnold Palmer	
1969	Ray Floyd	276	Gary Player	NCR C.C., Dayton, Ohio
1970	Dave Stockton	279	Arnold Palmer	Southern Hills C.C., Tulsa, Okla.
			Bob Murphy	A STATE OF THE STA
1971	Jack Nicklaus	281	Billy Casper	PGA National G.C., Palm Beach
				Gardens, Fla.
1972	Gary Player	281	Tommy Aaron	Oakland Hills C.C., Birmingham, Mich.
			Jim Jamieson	Cakiana miis C.C., Birmingham, Mich.
1973	Jack Nicklaus	277	Bruce Crampton	Contach and C.C. Classical Co.
1974	Lee Trevino	276		Canterbury G.C., Cleveland, Ohio
1975	Jack Nicklaus		Jack Nicklaus	Tanglewood G.C., Winston-Salem, N.C.
1976	Dave Stockton	276	Bruce Crampton	Firestone C.C., Akron, Ohio
1570	Dave Stockton	281	Ray Floyd	Congressional C.C., Bethesda, Md.
1077	*1 14/		Don January	
1977	*Lanny Wadkins	282	Gene Littler	Pebble Beach G.L., Pebble Beach, Calif.
	(Won playoff on third			
1978	*John Mahaffey	276	Jerry Pate	Oakmont C.C., Oakmont, Pa.
				Tom Watson
	(Won playoff on secon	nd extra ho	ole)	
1979	*David Graham	272	Ben Crenshaw	Oakland Hills C.C., Birmingham, Mich.
	(Won playoff on third	extra hole)		Sanara Timo O.O., Diffingham, Mich.
1980	Jack Nicklaus		Andy Bean	Oak Hill C.C., Rochester, N.Y.
1981	Larry Nelson	273	Fuzzy Zoeller	Atlanta Athletic Club Dutate CA
1982	Raymond Floyd	272		Atlanta Athletic Club, Duluth, GA.
1983	Hal Sutton		Lanny Wadkins	Southern Hills CC, Tulsa, OK
1984			Jack Nicklaus	Riviera C.C., Pacific Palisades, CA
1904	Lee Trevino		Gary Player	Shoal Creek, Birmingham, AL
1005	II had Garage		Lanny Wadkins	
1985	Hubert Green	278	Lee Trevino	Cherry Hills C.C., Denver, CO

^{*}WINNER IN PLAYOFF. FIGURES IN PARENTHESES INDICATE SCORES

THE WORLD CUP



Winning Teams

1953	ARGENTINA
1954	AUSTRALIA
1955	UNITED STATES
1956	UNITED STATES
1957	JAPAN
1958	IRELAND
1959	AUSTRALIA
1960	UNITED STATES
1961	UNITED STATES
1962	UNITED STATES
1963	UNITED STATES
1964	UNITED STATES
1965	SOUTH AFRICA
1966	UNITED STATES
1967	UNITED STATES
1968	CANADA
1969	UNITED STATES
1970	AUSTRALIA
1971	UNITED STATES
1972	REP. CHINA
1973	UNITED STATES
1974	SOUTH AFRICA
1975	UNITED STATES
1976	SPAIN
1977	SPAIN
1978	UNITED STATES
1979	UNITED STATES
1980	CANADA
1981	No Tournament
1982	SPAIN
1983	UNITED STATES
1984	SPAIN
1985	CANADA

10E2 ADCENTINA

R. De Vicenzo, Antonio Cerda Peter Thomson, Kel Nagle Ed Furgol, Chick Harbert Ben Hogan, Sam Snead T. Nakamura, Koichi Ono Harry Bradshaw, C. O'Connor Peter Thomson, Kel Nagle Arnold Palmer, Sam Snead Sam Snead, Jimmy Demaret Arnold Palmer, Sam Snead Jack Nicklaus, Arnold Palmer Jack Nicklaus, Arnold Palmer Gary Player, Harold Henning Jack Nicklaus, Arnold Palmer Jack Nicklaus, Arnold Palmer Al Balding, George Knudson Lee Trevino, Orville Moody David Graham, Bruce Devlin Jack Nicklaus, Lee Trevino Hsieh Min-Nan, Lu Liang-Huan Johrny Miller, Jack Nicklaus Bobby Cole, Dale Hayes Johnny Miller, Lou Graham Manuel Pinero, S. Ballesteros Antonio Garrido, S. Ballesteros John Mahaffey, Andy North John Mahaffey, Hale Irwin Dan Halldorson, Jim Nelford

Manuel Pinero, Jose Canizares Rex Caldwell, John Cook Jose-Maria Canizares, Jose Rivero Dave Barr, Dan Halldorson

Winning Individuals

Antonio Cerda, Argentina Stan Leonard, Canada Ed Furgol, U.S. Ben Hogan, U.S. T. Nakamura, Japan Angel Miguel, Spain Stan Leonard, Canada Flory Van Donck, Belgium Sam Snead U.S. R. De Vicenzo, Argentina Jack Nicklaus, U.S. Jack Nicklaus, U.S. Gary Player, South Africa George Knudson, Canada Arnold Palmer, U.S. Al Balding, Canada Lee Trevina, U.S. R. De Vicenzo Argentina Jack Nicklaus, U.S. Hsieh Min-Nan, Rep. China Johnny Miller, U.S. Bobby Cole South Africa Johnny Miller, U.S. Ernesto Acosta, Mexico Gary Player, South Africa John Mahaffey, U.S. Hale Irwin, U.S. Sandy Lyle, Scotland

Manuel Pinero, Spain Dave Barr, Canada Jose-Maria Canizares, Spain Howard Clark, Great Britain

RYDER CUP MATCHES

The Ryder Cup Matches developed from a match played between representatives of the American and British Professional Golfers' Association in England in 1926. That unofficial match, incidentally, was won by the British 131/2 to 11/2.

Following this highly successful exhibition, Samuel A. Ryder, a wealthy British seed merchant, offered to donate a solid gold trophy bearing his name to be competed for in a series of matches between professionals of the two nations.

From the start of the series through the 1959 Ryder Cup matches, the competition was comprised of four foursome matches one day and eight singles matches the other day, each at 36 holes.

In 1961, the format was changed to provide for four 18-hole foursomes the morning of the first day and four more that afternoon, then for eight 18-hole singles the morning of the second day and eight more that afternoon. As in the past, one point was at stake in each match, so the total number of points was doubled.

In 1963, for the first time, a day of four-ball matches augmented the program to add new interest to the overall competition. This brought the total number of points to 32.

In 1977, the format was altered once again. This time there were five foursomes on the opening day, five four-ball matches on the second day, and ten singles matches on the final day. This reduced the total number of points to 20.

For 1979, eligibility for the Great Britain-Ireland side was expanded to include all British PGA/European TDP members who are residents of European nations.

The 1987 Ryder Cup Matches will be played September 25-27 at Muirfield Village GC, Dublin, Ohio.

Year	Played at	Date	Result			
1927	Worcester Country Club, Worcester, Mass.	June 3-4	U.S.	91/2	Britain	21/2
1929	Moortown, England	April 27-28	Britain	7	U.S.	5
1931	Scioto Country Club, Columbus, Ohio	June 26-27	U.S.	9	Britain	3
1933	Southport & Ainsdale Courses, England	June 26-27	Britain	61/2	U.S.	51/2
1935	Ridgewood Country Club, Ridgewood, N.J.	Sept. 28-29	U.S.	9	Britain	3
1937	Southport & Ainsdale Courses, England	June 29-30	U.S.	8	Britain	4
	Ryder Cup Matches not hel	d during World W	ar II years.			
1947	Portland Golf Club, Portland, Oregon	Nov. 1-2	U.S.	11	Britain	1
1949	Ganton Golf Course, Scarborough, England	Sept. 16-17	U.S.	7	Britain	5
1951	Pinehurst Country Club, Pinehurst, N.C.	Nov. 2-4	U.S.	91/2	Britain	21/2-
1953	Wentworth, England	Oct. 2-3	U.S.	61/2	Britain	51/2
1955	Thunderbird Ranch and Country Club, Palm Sprir	ngs,				
	Calif.	Nov. 5-6	U.S.	8	Britain	4
1957	Lindrick Golf Club, Yorkshire, England	Oct. 4-5	Britain	71/2	U.S.	41/2
1959	Eldorado Country Club, Palm Desert, Calif.	Nov. 6-7	U.S.	81/2	Britain	31/2
1961	Royal Lytham and St. Anne's Golf Club,					
	St. Anne's-On-The-Sea, England	Oct. 13-14	U.S.	141/2	Britain	91/2
1963	East Lake Country Club, Atlanta, georgia	Oct. 11-13	U.S.	23	Britain	9
1965	Royal Birkdale Golf Club, Southport, England	Oct. 7-9	U.S.	191/2	Britain	121/2
1967	Champions Golf Club, Houston	Oct. 20-22	U.S.	231/2	Britain	81/2
1969	royal Birkdale Golf Club, Southport, England	Sept. 18-20	U.S.	16-Tie	Britain	16
1971	Old Warson Country Club, St. Louis, Mo.	Sept. 16-18	U.S.	181/2	Britain	131/2
1973	Muirfield, Scotland	Sept. 20-22	U.S.	19	Britain	13
1975	Laurel Valley Golf Club, Ligonier, Pa.	Sept. 19-21	U.S.	21	Britain	11
1977	Royal Lytham and St. Anne's Golf Club, St. Anne's	S-				
	On-The-Sea, England	Sept. 15-17	U.S.	121/2	Britain	71/2
1979	Greenbrier, White Sulphur Springs, W. Va.	Sept. 13-15	U.S.	17	Europe	11
1981	Walton Heath Golf Club, Surrey, Eng.	Sept. 18-20	U.S.	181/2	Europe	91/2
1983	PGA National GC, Palm Beach Gardens, FL	Oct. 14-16	U.S.	141/2	Europe	131/2
1985	The Belfry Golf Club, Sutton, Coldfield, England	Sept. 13-15	Europe	161/2	U.S.	111/2
	RECAPITULATION: 26 Events-U.S.	21 wins-Great Br	ritain 4 wins	-Ties 1.		

THE RYDER CUP

The USA squad is selected based upon an accumulation of Ryder Cup points from the beginning of the calendar year through the PGA Championship. Points are awarded to the first 10 positions in each PGA TOUR event on the following basis:

PGA Championship, U. S. Open and Tournament Players Championship: 1st-115; 2nd-70; 3rd-45; 4th-35; 5th-30; 6th-25; 7th-20; 8th-15; 9th-10; 10th-10. All other events: 1st-70; 2nd-42; 3rd-28; 4th-21; 5th-18; 6th-14; 7th-11; 8th-10; 9th-8; 10th-6.

If a player who is ineligible finishes in one of those positions, no points are awarded for that position. In order to be eligible, a player must be a U.S. citizen and a member or apprentice of the PGA of America. The PGA Champion and the U.S. Cpen Champion automatically make the team, provided they are U.S. citizens.

1985 Match Results

FIRST DAY

Foursomes

Ballesteros/Pinero (Europe) df Strange/O'Meara (USA), 2 and 1. Peete/Kite (USA) df Langer/Faldo (Europe), 3 and 2. Wadkins/Floyd (USA) df Lyle/Brown (Europe), 4 and 3. Stadler/Sutton (USA) df Clark/Torrance (Europe), 3 and 2.

Four-Ball

Way/Woosnam (Europe) df Zoeller/Green (USA), 1 up. Ballesteros/Pinero (Europe) df North/Jacobsen (USA), 2 and 1. Langer/Canizares (Europe) halved with Stadler/Sutton (USA). Floyd/Wadkins (USA) df Torrance/Clark (Europe), 1 up.

SECOND DAY Four Ball

Torrance/Clark (Europe) df Kite/North (USA), 2 and 1. Way/Woosnam (Europe) df Green/Zoeller (USA), 4 and 3. Wadkins/O'Meara (USA) df Ballesteros/Pinero (Europe), 3 and 2. Langer/Lyle (Europe) halved with Stadler/Strange (USA).

Foresomes

Canizares/Rivero (Europe) df Kite/Peete (USA), 7 and 5. Ballesteros/Pinero (Europe) df Stadler/Sutton (USA), 5 and 4. Strange/Jacobsen (USA) df Way/Woosnam (Europe), 4 and 2. Langer/Brown (Europe) df Floyd/Wadkins (USA), 3 and 2.

THIRD DAY Singles

Pinero (Europe) df Wadkins (USA), 3 and 1. Stadler (USA) df Woosnam (Europe), 2 and 1. Way (Europe) df Floyd (USA), 2 up. Kite (USA) halved with Ballesteros (Europe). Lyle (Europe) df Jacobsen (USA), 3 and 2. Langer (Europe) df Sutton (USA), 5 and 4. Torrance (Europe) df North (USA), 1 up. Clark (Europe) df O'Meara (USA), 1 up. Green (USA) df Faldo (Europe), 3 and 1. Peete (USA) df Rivero (Europe), 1 up. Canizares (Europe) df Zoeller (USA), 2 up. Strange (USA) df Brown (Europe), 4 and 2.

Total Points: Europe 161/2; USA 111/2

THE VARDON TROPHY

The Vardon Trophy, a bronze colored plaque measuring 39"x 27" is awarded each year to the member of the PGA of America maintaining the finest playing average in PGA TOUR co-sponsored or approved events over the previous calendar year. A minimum of 80 rounds in tournament play is considered official by the PGA.

THE VARDON TROPHY WINNERS

Year	Winner	Average	Year	Winner	Average
1937	Harry Cooper	*500	1963	Billy Casper	70.58
1938	Sam Snead	520	1964	Arnold Palmer	70.01
1939	Byron Nelson	473	1965	Billy Casper	70.85
1940	Ben Hogan	423	1966	Billy Casper	70.27
1941	Ben Hogan	494	1967	Arnold Palmer	70.18
1942-	Berriogan	434	1968	Billy Casper	69.82
1946	No Award—World War II		1969	Dave Hill	70.34
1947	Jimmy Demaret	69.90	1970	Lee Trevino	70.64
1948			1971	Lee Trevino	70.27
	Ben Hogan	69.30			
1949	Sam Snead	69.37	1972	Lee Trevino	70.89
1950	Sam Snead	69.23	1973	Bruce Crampton	70.57
1951	Lloyd Mangrum	70.05	1974	Lee Trevino	70.53
1952	Jack Burke	70.54	1975	Bruce Crampton	70.51
1953	Lloyd Mangrum	70.22	1976	Don January	70.56
1954	E. J. Harrison	70.41	1977	Tom Watson	70.32
1955	Sam Snead	69.86	1978	Tom Watson	70.16
1956	Cary Middlecoff	70.35	1979	Tom Watson	70.27
1957	Dow Finsterwald	70.30	1980	Lee Trevino	69.73
1958	Bob Rosburg	70.11	1981	Tom Kite	69.80
1959	Art Wall	70.35	1982	Tom Kite	70.21
1960	Billy Casper	69.95	1983	Raymond Floyd	70.61
1961	Arnold Palmer	69.85	1984	Calvin Peete	70.56
1962	Arnold Palmer	70.27	1985	Don Pooley	70.36
				Charles and the second	

*Point system used, 1937—'41. 1985 LEADERS FOR VARDON TROPHY

Pos.	Player	Rounds	Average	Pos.	Player	Rounds	Average
1.	Don Pooley	97	70.36	6.	Larry Mize	104	70.59
T2.	Lanny Wadkins	88	70.44	7.	Payne Stewart	96	70.82
	John Mahaffey	107	70.44	8.	Roger Maltbie	105	70.84
4.	Corey Pavin	97	70.49	9.	Craig Stadler	86	70.93
5.	Ray Floyd	86	70.53	10.	Dan Pohl	95	70.94

PGA PLAYER-OF-THE YEAR AWARD

1948-Ben Hogan	1961—Jerry Barber	1974—Johnny Miller
1949—Sam Snead	1962—Arnold Palmer	1975—Jack Nicklaus
1950—Ben Hogan	1963—Julius Boros	1976—Jack Nicklaus
1951—Ben Hogan	1964—Ken Venturi	1977—Tom Watson
1952—Julius Boros	1965—Dave Marr	1978—Tom Watson
1953—Ben Hogan	1966—Billy Casper	1979—Tom Watson
1954—Ed Furgol	1967—Jack Nicklaus	1980—Tom Watson
1955—Doug Ford	1968-Not Awarded	1981—Bill Rogers
1956—Jack Burke	1969—Orville Moody	1982—Tom Watson
1957—Dick Mayer	1970—Billy Casper	1983—Hal Sutton
1958—Dow Finsterwald	1971—Lee Trevino	1984—Tom Watson
1959—Art Wall	1972—Jack Nicklaus	1985-Lanny Wadkins
1960—Arnold Palmer	1973—Jack Nicklaus	

Each year the PGA of America honors the TOUR's leading player by presenting him with the PGA Player of the Year Award.

The award now is made on the basis of playing record for the year. Points are awarded on the following basis: 30 points to winner of Masters, U. S. Open, British Open, PGA Championship. 20 points to winner of TPC, World Series of Golf. 10 points to winners of all other co-sponsored or approved events. Points also awarded to top 10 on the year's money list and top 10 on year's scoring average list (20 for first, 18 for second, 16 for third, etc. down to 2 for 10th).

PGA HALL OF FAME

Lake Park, Florida

- 1940 Willie Anderson, Tommy Armour, Jim Barnes, Chick Evans, Walter Hager, Bobby Jones, John McDermott, Francis Ouimet, Gene Sarazen, Alex Smith, Jerry Travers, Walter Travis.
- 1953 Ben Hogan, Byron Nelson, Sam Snead.
- 1954 Macdonald Smith
- 1955 Leo Diegel
- 1956 Craig Wood
- 1957 Denny Shute
- 1958 Horton Smith
- 1959 Harry Cooper, Jock Hutchison, Sr., Paul Runyan
- 1960 Mike Brady, Jimmy Demaret, Fred McLeod
- 1961 Johnny Farrell, Lawson Little, Henry Picard
- 1962 Dutch Harrison, Olin Dutra
- 1963 Ralph Guldahl, Johnny Revolta
- 1964 Lloyd Mangrum, Ed Dudley
- 1965 Vic Ghezzi
- 1966 Billy Burke
- 1967 Bobby Cruickshank
- 1968 Chick Harbert
- 1969 Chandler Harper
- 1974 Julius Boros, Cary Middlecoff
- 1975 Jack Burke, Jr., Doug Ford
- 1976 Babe Zaharias
- 1978 Patty Berg
- 1979 Roberto DeVicenzo
- 1980 Arnold Palmer
- 1982 Gene Littler, Billy Casper

WORLD GOLF HALL OF FAME

Pinehurst, North Carolina

- 1974 Patty Berg, Walter Hagen, Ben Hogan, Bobby Jones, Byron Nelson, Jack N cklaus, Francis Ouimet, Arnold Palmer, Gary Player, Gene Sarazen, Sam Snead, Harry Vardon, Babe
- 1975 Willie Anderson, Fred Corcoran, Joseph C. Dey, Chick Evans, Tom Morris, Jr., John H. Taylor, Glenna C. Vare, Joyce Wethered
- 1976 Tommy Armour, James Braid, Tom Morris, Sr., Jerry Travers, Mickey Wright
- 1977 Bobby Locke, John Ball, Herb Graffis, Donald Ross
- 1978 Billy Casper, Harold Hilton, Dorothy Campbell Hurd Howe, Bing Crosby, Clifford Roberts
- 1979 Louise Suggs, Walter Travis
- 1980 Lawson Little, Henry Cotton
- 1981 Lee Trevino, Ralph Guldahl
- 1982 Julius Boros, Kathy Whitworth
- 1983 Bob Hope, Jimmy Demaret
- 1985 JoAnne Carner

WINNERS OF MAJOR U.S. AMATEUR EVENTS

NCAA	Champions
(Since	

Year	Winner
1949	Harvie Ward, North Carolina
1950	Fred Wampler, Purdue
1951	Tom Nieporte, Ohio State
1952	Jim Vickers, Oklahoma
	Earl Moeller, Oklahoma State
1954	Hillman Robbins, Memphis State
	Joe Campbell, Purdue
1956	Rick Jones, Ohio State
	Rex Baxter, Jr., Houston
	Phil Rodgers, Houston
1959	Dick Crawford, Houston
1960	Dick Crawford, Houston
1961	Jack Nicklaus, Ohio State
1962	Kermit Zarley, Houston
1963	R. H. Sikes, Arkansas
1964	Terry Small, San Jose State
	Marty Fleckman, Houston
1966	Bob Murphy, Florida
	Hale Irwin, Colorado
1968	Grier Jones, Oklahoma State
1969	Bob Clark, Los Angeles State
1970	John Mahaffey, Houston
1971	Ben Crenshaw, Texas
1972	Ben Crenshaw, Texas
	Tom Kite, Texas
1973	Ben Crenshaw, Texas
1974	Curtis Strange, Wake Forest
	Jay Haas, Wake Forest
	Scott Simpson, S. California
	Scott Simpson, S. California
	David Edwards, Oklahoma State
	Gary Hallberg, Wake Forest
	Jay Don Blake, Utah State
	Ron Commans, USC
1982	Billy Ray Brown, Houston
	Jim Carter, Arizona State
	John Inman, U. of North Carolin
1985	Clark Burroughs, Ohio State

U.S. Amateur Champions (Since 1949)

Year Match Play 1949 Charles R. Coe 1950 Sam Urzetta 1951 Billy Maxwell 1952 Jack Westland 1953 Gene A. Littler

1954	Arnold Palmer	
1955	E. Harvie Ward, Jr.	
	E. Harvie Ward, Jr.	
	Hillman Robbins, J	
	Charles R. Coe	1
	Jack W. Nicklaus	
	Deane R. Beman	
	Jack W. Nicklaus	
	Labron E. Harris, J	۲.
	Deane R. Beman	
1964	William C. Campbe	H.
Strok	e Play	
1965	Robert J. Murphy	291
1966	Gary Cowan	285
	Robert B. Dickson	285
	Bruce Fleisher	284
	Steven N. Melnyk	286
	Lanny Wadkins	*279
	Gary Cowan	280
	Vinny Giles	285
1016	VIIIIy Ciles	200

Match Play 1973 Craig Stadler 1974 Jerry Pate 1975 Fred Ridley 1976 Bill Sander 1977 John Fought 1978 John Cook 1979 Mark O'Meara 1980 Hal Sutton 1981 Nathaniel Crosby 1982 Jay Sigel 1983 Jay Sigel 1984 Scott Verplank 1985 Sam Randolph

U.S. Public Links Champions (Since 1949)

	Match Play
	Kenneth J. Towns
1950	Stanley Bielat
1951	Dave Stanley
1952	Omer L. Bogan
1953	Ted Richards, Jr.
1954	Gene Andrews
1955	Sam D. Kocsis
1956	James H. Buxbaum
1957	Don Essig, III
1958	Daniel D. Sikes, Jr.
1959	William A. Wright
1960	Verne Callison
1961	Richard H. Sikes
1962	Richard H. Sikes
1963	Robert Lunn
1964	William McDonald
1965	Arne Dokka
1966	Lamont Kaser

Strok	e Play	
1967	Verne Callison	287
1968	Gene Towry	292
1969	J. M. Jackson	292
1970	Robert Risch	293
1971	Fred Haney	290
1972	Bob Allard	285
1973	Stan Stopa	294
1974	Chas. Barenaba	290

	Orido. Darondoa	
Matcl	h Play	
1975	Randy Barenaba	
1976	Eddie Mudd	
197.7	Jerry Vidovic	
1978	Dean Prince	
1979	Dennis Walsh	
1980	Jodie Mudd	
1981	Jodie Mudd	
1982	Billy Tuten	
1983	Billy Tuten	
1984	Bill Malley	
1985	Jim Sorenson	

NCAA Tournament began in 1897. Individual championship determined at match play prior to 1965 when 72-hole stroke-play format was adopted.
*Record score for stroke play.

1985 NATIONAL LONG DRIVING CHAMPIONSHIP

Firestone CC (South Course), Akron, OH

The 1985 National Long Driving Championship was jointly sponsored by the PGA TOUR, the PGA of America and Golf Digest. The 1985 leaders were:

*1.	Dennis Paulson, Costa Mesa, CA	\$7,500
2.	Phil Blackmar, Corpus Christi, TX	3,500
3.	Wedgy Winchester, Phoenix, AZ	2,500
4.	Andy Franks, Grenelefe, FL	1,500
5.	Scott DeCandia, Bedford Hills, NY	750
6.	Bobby Wilson, Sherwood, AR	500

^{*}Competed as amateur. Money donated to PGA Junior Golf Foundation.

PRIZE MONEY DISTRIBUTION CHARTS

\$3	00,000	\$3	50,000	\$	400,000	\$4	50,000
POSITIO		POSITIO		POSIT		POSITI	
1	\$54,000	1	- \$63,000	1	- \$72,000	1	\$81,000
2	— 32,400	2	— 37,800	2	— 43,200	2	— 48,600
3	— 20,400	3	- 23,800	3	— 27,200	3	— 30,600
4	- 14,400	4	— 16,800	4	- 19,200	4	- 21,600
5	— 12,000 — 10,800	5	- 14,000 - 12,600	5	- 16,000 - 14,400	5	- 18,000 - 16,200
7	- 10,800 - 10,050	7	— 11,725	7	— 13,400 — 13,400	7	— 15,200 — 15,075
8	9,300	8	- 10,850	8	- 12,400	8	- 13,950
9	- 8,700	9	- 10,150	9	- 11,600	9	- 13,050
10	- 8,100	10	- 9,450	10	- 10,800	10	— 12,150
11	- 7,500	11	- 8,750	11	- 10,000	11	- 11,250
12	- 6,900	12	- 8,050	12	- 9,200	12	- 10,350
13	- 6,300	13	— 7,350	13	- 8,400	13	- 9,450
14 15	- 5,700 - 5,400	14 15	- 6,650 - 6,300	14 15	- 7,600 - 7,200	14 15	- 8,550 - 8,100
16	- 5,100	16	- 5,950	16	- 6,800	16	- 7,650
17	- 4,800	17	- 5,600	17	- 6,400	17	- 7,200
18	- 4,500	18	- 5,250	18	- 6,000	18	- 6,750
19	- 4,200	19	- 4,900	19	- 5,600	19	- 6,300
20	- 3,900	20	— 4,550	20	- 5,200	20	- 5,850
21	- 3,600	21	- 4,200	21	- 4,800	21	- 5,400
22	- 3,360 - 3,120	22 23	- 3,920 - 3,640	22 23	- 4,480 - 4,160	22 23	- 5,040 - 4,680
24		24	- 3,360 - 3,360	24	- 3,840	24	- 4,320
25	- 2,640	25	- 3,080	25	- 3,520	25	- 3,960
26	- 2,400	26	- 2,800	26	- 3,200	26	- 3,600
27	- 2,310	27	- 2,695	27	- 3,080	27	- 3,465
28	- 2,220	28	- 2,590	28	- 2,960	28	- 3,330
29	- 2,130	29	- 2,485	29	- 2,840	29	- 3,195
30 31	2,040 1,950	30 31	- 2,380 - 2,275	30 31	- 2,720 - 2,600	30 31	- 3,060 - 2,925
32		32	- 2,170	32	- 2,480	32	- 2,925 - 2,790
33	- 1,770	33	- 2,065	33	- 2,360	33	- 2,655
34	- 1,695	34	- 1,978	34	- 2,260	34	- 2,543
35	- 1,620	35	- 1,890	35	- 2,160	35	- 2,430
36	— 1,545	36	- 1,802	36	- 2,060	36	- 2,317
37	- 1,470	37	- 1,715	37	- 1,960	37	- 2,205
38 39	- 1,410 - 1,350	38 39	- 1,645 - 1,575	38 39	- 1,880 - 1,800	38 39	- 2,115 - 2,025
40	1,330 1,290	40	- 1,505	40	- 1,720	40	- 1,935
41	- 1,230	41	- 1,435	41	- 1,640	41	- 1,845
42	- 1,170	42	- 1,365	42	- 1,560	42	- 1,755
43	- 1,110	43	- 1,295	43	- 1,480	43	- 1,665
44	- 1,050	44	- 1,225	44	- 1,400	44	— 1,575
45 46	- 990 - 930	45 46	- 1,155	45	- 1,320	45	- 1,485
47	_ 930 _ 870	47	- 1,085 - 1,015	46 47	- 1,240 - 1,160	46 47	- 1,395 - 1,305
48	- 822	48	- 959	48	- 1,096	48	— 1,303 — 1,233
49	— 780	49	- 910	49	- 1,040	49	- 1,170
50	— 756	50	- 882	50	- 1,008	50	- 1,134
51	- 738	51	— 861	51	- 984	51	- 1,107
52	720	52	- 840	52	— 960	52	- 1,080
53	— 708 — 696	53	- 826	53	- 944	53	- 1,062
54 55	- 696 - 690	54 55	- 812 - 805	54 55	- 928 - 920	54 55	- 1,044 - 1,035
56	684	56	_ 798	56	— 912 — 912	56	— 1,035 — 1,026
57	- 678	57	- 791	57	- 904	57	- 1,017
58	— 672	58	— 784	58	- 896	58	- 1,008
59	— 666	59	— 777	59	- 888	59	- 999
60	660	60	— 770	60	— 880	60	- 990
61	— 654	61	— 763	61	— 872	61	— 981
62	- 648 643	62	- 756 740	62	- 864 956	62	- 972 063
63 64	- 642 - 636	63 64	- 749 - 742	63 64	- 856 - 848	63 64	- 963 - 954
65	- 630	65		65	— 840 — 840	65	- 934 - 945
66	— 624	66	— 728	66	- 832	66	- 936
67	— 618	67	— 721	67	- 824	67	
68	— 612	68	- 714	68	- 816	68	- 927 - 918
69 70	- 606 600	69 70	- 707 700	69	- 808	69	- 909
7.0	— 600	70	— 700	70	— 800	70	— 900

Prize Money Distribution Charts (cont'd.)

1 1120 1110	noy biotinous		(00111 01.)
\$500,000	\$600,000	\$900,000	\$1,000,000
POSITION PRIZE	POSITION PRIZE	POSITION PRIZE	POSITION PRIZE
1 — \$90,000	1- \$108,000	1 - \$162,000	1 -\$180,000
2 — 54,000	2 — 64,800	2 — 97,200	2 — 108,000
3 - 34,000	3 — 40,800	3 — 61,200	3 — 68,000
			4 — 48,000
		101000	
5 — 20,000	5 — 24,000	5 — 36,000	5 — 40,000
6 - 18,000	6 — 21,600	6 — 32,400	6 — 36,000
			7 — 33,500
7 — 16,750			
8 — 15,500	8 — 18,600	8 — 27,900	8 — 31,000
9 - 14,500	9 — 17,400	9 — 26,100	9 — 29,000
	10 — 16,200	10 — 24,300	10 — 27,000
10,000			
11 — 12,500	11 — 15,000	11 — 22,500	11 — 25,000
12 - 11,500	12 — 13,800	12 — 20,700	12 — 23,000
		13 — 18,900	13 — 21,000
13 — 10,500			
14 — 9,500	14 — 11,400	14 — 17,100	14 — 19,000
15 — 9,000	15 — 10,800	15 — 16,200	15 — 18,000
	16 — 10,200	16 — 15,300	16 — 17,000
			17 — 16,000
17 — 8,000	17 — 9,600	17 — 14,400	
18 — 7,500	18 — 9,000	18 — 13,500	18 — 15,000
19 — 7,000	19 — 8,400	19 — 12,600	19 — 14,000
			20 — 13,000
20 — 6,500	20 — 7,800	20 — 11,700	
21 — 6,000	21 — 7,200	21 — 10,800	21 — 12,000
22 — 5,600	22 — 6.720	22 — 10,080	22 — 11,200
			23 — 10,400
23 — 5,200	23 — 6,240	23 — 9,360	
24 — 4,800	24 — 5,760	24 — 8,640	
25 — 4,400	25 — 5,280	25 — 7,920	25 — 8,800
			26 — 8,000
26 — 4,000	26 — 4,800	26 — 7,200	27 — 7,700
27 — 3,850	27 — 4,620	27 — 6,930	
28 — 3,700	28 — 4,440	28 — 6,660	28 — 7,400
29 — 3,550	29 — 4,260	29 — 6,390	29 — 7,100
		2000 E C C C C C C C C C C C C C C C C C	30 — 6,800
30 — 3,400	30 — 4,080	30 — 6,120	31 — 6,500
31 — 3,250	31 — 3,900	31 — 5,850	
32 - 3,100	32 — 3,720	32 — 5,580	32 — 6,200
			33 — 5,900
33 — 2,950	33 — 3,540	33 — 5,310	34 — 5,652
34 — 2,826	34 — 3,390	34 — 5,086	34 — 5,652 35 — 5,400
35 — 2,700	35 — 3,240	35 — 4,860	
	36 — 3.090	36 — 4,634	36 — 5,148
			37 — 4,900
37 — 2,450	37 — 2,940	37 — 4,410	38 — 4,700
38 — 2,350	38 — 2,820	38 — 4,230	39 — 4,500
39 — 2,250	39 — 2,700	39 — 4,050	
		40 — 3,870	40 — 4,300
40 — 2,150	40 — 2,580		41 — 4,100
41 — 2,050	41 — 2,460	41 — 3,690	42 — 3,900
42 — 1,950	42 — 2,340	42 — 3,510	
43 — 1,850	43 — 2,220	43 — 3,330	
			44 — 3,500
44 — 1,750	44 — 2,010	44 — 3,150	45 — 3,300
45 — 1,650	45 — 1,980	45 — 2,970	46 — 3,100
46 — 1,550	46 — 1,860	46 — 2,790	
47 — 1,450	47 — 1,740	47 — 2,610	
			48 — 2,640
48 — 1,370	48 — 1,644	48 — 2,466	49 — 2,600
49 — 1,300	49 — 1,560	49 — 2,340	50 — 2,520
50 — 1,260	50 — 1,512	50 — 2,268	51 — 2,460
	51 — 1,476	51 — 2,214	
51 — 1,230			52 — 2,400
52 — 1,200	52 — 1,420	52 — 2,160	53 — 2,360
53 — 1,180	53 — 1,416	53 — 2,124	54 — 2,320
54 — 1,160	54 — 1,392	54 — 2,088	EE 2,020
			55 — 2,300
55 — 1,150	55 — 1,380		56 — 2,280
56 — 1,140	56 — 1,368	56 — 2,052	57 — 2,260
57 — 1,130	57 — 1,356	57 — 2,034	
	58 — 1,344	58 — 2,016	58 — 2,240
58 — 1,120			59 — 2,220
59 — 1,110	59 — 1,332	59 — 1,998	60 — 2,200
60 1,100	60 — 1,320	60 — 1,980	
	61 — 1,308	61 — 1,962	61 — 2,180
		00 1,002	62 — 2,160
62 — 1,080	62 — 1,296	62 — 1,944	63 — 2,140
63 — 1,070	63 — 1,284	63 — 1,926	0.0
	64 — 1,272	64 — 1,908	64 — 2,120
			65 — 2,100
65 — 1,050	65 — 1,260	65 — 1,890	66 — 2,080
66 — 1,040	66 — 1,248	66 — 1,872	
67 — 1,030	67 — 1,236	67 — 1,854	67 — 2,060
	68 — 1,224	68 — 1,836	68 — 2,040
69 — 1,010	69 — 1,212	69 — 1,818 70 — 1,800	
70 — 1,000	70 — 1,200	70 — 1,800	70 — 2,000

PRO-AM CHARTS

_			
	\$7,	500	
- 1	ndiv		
	& T		
POS	ITION	I	PRIZE
1		\$	750
2	_	-	600
3	_		525
4	_		450
5	_		375
6	_		300
7			225
8	_		200
9	_		175
10			150
10	\$10	nnı	
- 1	ndiv		
	& T		
pns	ITION	1 1	PRIZE
1			,000
2		Ψ	800
3			700
4			600
5			500
6			400
7			310
8			260
9			230
10			200
10	\$12	EO	
	ndiv	,ou	0
1	& T		
pns			PRIZE
1	illion		.250
2			,000
3	_		875
4	_		
4			750
5	-		625
6	-		500
7	_		400
8	-		325
9	_		275
10	-		250

MEDIA REGULATIONS

The General Regulations

The following regulations are to be followed by all members of the Media:

- Remain close up against gallery ropes in such a way as to appear to be a part of the gallery at all times. An ARM BAND is necessary.
- Players are not to be distracted during play. DO NOT interview players or ask them to pose for photographs during their round.
- 3. DO NOT interview players or ask them to pose for photographs during their practice sessions prior to their round except by prior arrangement with the player.
- Do not disturb players at their 18th green and/or scoring tent until after they have checked, signed and returned their scorecards.

Working Press Regulations

To avoid embarrassment to you and distraction to the contestants:

- 1. Do not walk or stand in playing areas.
- 2. Follow directions of marshals and other officials.
- Do not interview during play. The leading players each day—and others requested—will be interviewed following their rounds in the Press Room interview area.

Tape Recorder Regulations

- 1. All tape recorder work should be done in the proximity of the Press Room and/or Clubhouse.
- 2. Tape recorders are NOT permitted in the locker room.
- 3. Tape recorders are NOT permitted within the playing area of the golf course.
- 4. If an interview is to be taped in the practice areas, either the range or the putting green, it must be done by prior arrangement with the player and up against the ropes and NOT in the middle of the areas where it could be distracting to other players.

PHOTOGRAPHY REGULATIONS

This Tournament is essentially for the players and spectators. Fair play requires that there be no noise or other distractions. The interests of all others must be subordinated to the players interests. The result of any one shot could decide the Tournament.

Only accredited photographers for RECOGNIZED NEWS MEDIA will be permitted to take pictures during the Tournament. Photography will be restricted to news use. Commercial and personal photography is prohibited (except that spectators may take pictures on practice days and during a Pro-Am).

The following regulations apply to accredited news and television photographers and videotape cameramen as a condition of the privilege of taking pictures:

General - All Photographers

A photographer must not ask a player to pose or in any way verbally distract a player during a round.

If a player or an official requests that no photographs be taken in a certain situation, the request must be honored immediately, without discussion.

A camera must not be pointed at a player about to make a stroke in any manner which might tend to disturb him or distract his attention.

At the 9th and the 18th greens, photographers must not approach, delay or distract a player until he has checked, signed and returned his scorecard to the proper official. Under the Rules of Golf, a player turning in an incorrect scorecard in stroke play may be disqualified.

Cameras are not permitted in the locker room.

Use of golf carts or other means of transportation on the course during tournament play is prohibited.

Photography Regulations (cont'd)

Still Photographers

Only still photographers to whom armbands have been issued will be permitted inside gallery ropes. They must station themselves immediately inside such ropes, and not more than an ARM'S LENGTH FROM THE ROPES, so as to blend into the gallery and appear to be part of the gallery. They must not take conspicuous positions in the open. Any photographer who violates this regulation will forfeit the right to working inside the ropes and possibly to work at the tournament.

Close-up action shots are prohibited.

All pictures must be taken at appreciable distances, as far from the players as possible and from angles which are not acute to the line of play.

When working at a green, photographers must not position themselves directly in a player's putting line.

Pictures, even from a distance, may not be made until the player has completed his stroke. The photographer must not release his camera shutter until the shot is made.

Television/Videotape Cameramen

Television and videotape filming may be done from inside the gallery ropes, or from areas approved by the PGA TOUR. All camera personnel who have been issued PHOTO armbands will be permitted inside the gallery lines but this does not include other members of the crew. Camera personnel must station themselves immediately inside the gallery lines, not more than an arm's length from those lines, so as to blend into the gallery. They must not take conspicuous positions in the open.

Fillming may be done from such locations during a player's stroke, provided modern equipment that produces a minimum of noise is used.

Post-round interviews must be filmed far enough away from the arena of play to eliminate the possibility of distraction to those competing.

Difficulties will be avoided if photographers are fair and will treat players as they themselves would wish to be treated in similar circumstances.

The cooperation of all photographers will be appreciated.

FREQUENTLY USED TELEPHONE NUMBERS

NOTES:	

NOTES:	

Introducing in 1986



