



A Message to the Media

n behalf of the players and staff of the Nationwide Tour, let me welcome you to the 2006 season. This year promises to be the strongest and most exciting year in the 17-year history of the Nationwide Tour, and we are grateful for your support in telling that story. With the continued support of Nationwide Insurance and Financial Services as the umbrella sponsor of the Tour, this circuit has grown in stature and significance and is recognized as one of the strongest Tours in the world.

This year, the Nationwide Tour will visit Panama, Australia and New Zealand, as well as 21 states. The 31 tournaments will play for nearly \$17 million in prize money, and once again, the top 20 players on the money list at season's end will graduate to the PGA TOUR for the 2007 season.

An important component of the Nationwide Tour is our ability to leave significant sums of money to support charities in local markets. The Nationwide Tour played a role in the PGA TOUR's Drive to a Billion, a landmark in charitable contributions we reached last fall.

Alumni of the Tour continue to enjoy success on the PGA TOUR. As we begin the 2006 season, former players have won 175 PGA TOUR titles, including 16 last year.

We look forward to watching the 2005 graduating class begin their PGA TOUR journey, and we are anxious to see who will follow in their footsteps in 2006.

Thank you for your coverage of the Nationwide Tour. We appreciate your hard work and interest in the Tour. Please don't hesitate to call on our staff, which stands ready to assist you in your coverage plans.

Sincerely,

Commissioner, PGA TOUR

Senior Vice President and Chief of Operations Nationwide Tour

in Calfee

PGA TOUR • 112 PGA TOUR BLVD. • PONTE VEDRA BEACH, FL 32082 • 904-285-3700

We Are The PGA TOUR

The name of our organization is the PGA TOUR, a tax-exempt membership group of professional golfers that plays more than 100 official money tournaments on three Tours - the PGA TOUR, Champions Tour and Nationwide Tour. Our headquarters are located in Ponte Vedra Beach, FL, southeast of Jacksonville.

We should never be referred to as the PGA as we are a different organization than the PGA (of America). We are the PGA TOUR. On second reference, you can call us the TOUR.

The PGA is the Professional Golfers' Association of America, a membership organization for the nation's club professionals. The PGA runs the PGA Championship, Senior PGA Championship and Ryder Cup Matches, among other championships. The PGA headquarters are located in Palm Beach Gardens, FL.

The PGA TOUR and PGA of America were affiliated until 1968, when the tournament players, a small subset of the total PGA membership, broke away to form the Tournament Players Division and gain more control of their finances and tournament schedule. The Tournament Players Division was renamed the PGA TOUR in 1975.

Two other American golf organizations are involved in men's professional tournament play, independent of the PGA TOUR but with their marquee events included on the PGA TOUR schedule as non-PGA TOUR cosponsored tournaments. The United States Golf Association, with headquarters in Far Hills, NJ, oversees the national championships (U.S. Open, U.S. Senior Open, U.S. Amateur, U.S. Women's Amateur, etc.) and administers the Rules of Golf, among other duties. The Augusta (GA) National Golf Club plays host to the Masters Tournament. The Royal and Ancient Golf Club of St. Andrews, Scotland oversees the British Open and administers the world's golf rules jointly with the USGA.



The PGA TOUR is the world's foremost golf Tour, with 48 official money events from January through November. The membership includes 19 of the top 25 in the Official World Golf Ranking entering 2006, including Nos. 1-5 Tiger Woods, Vijay Singh, Phil Mickelson, Retief Goosen and Ernie Els.

Events: 48 (Official Money) Prize Money: More than \$255 million

Membership: 75 international players, 24 countries, led by Australia with 23

Tournament Sites: 24 states. 3 countries

TV: ABC, CBS, NBC, USA, ESPN, The Golf Channel, TNT

Competition Awards: Jack Nicklaus Trophy (Player of the Year), Arnold Palmer Award (Leading money-winner), Byron Nelson Trophy (Scoring average), Rookie of the Year, Comeback Player of the Year



The Champions Tour celebrated its silver anniversary in 2005 and continues to combine extremely competitive golf for champions of the game age 50 and above, with a fan-friendly environment that allows players to be the most approachable and accessible in all of sports.

Events: 29 (Official Money) Prize Money: More than

Membership: 24 international players, 12 countries

Tournament Sites: 17 states. 3 countries

TV: The Golf Channel, NBC, ABC, CBS, USA, ESPN

Competition Awards:

Charles Schwab Cup (Season-long points competition), Jack Nicklaus Trophy (Player of the Year), Arnold Palmer Award (Leading money-winner), Byron Nelson Trophy (Scoring average), Rookie of the Year, Comeback Player of the

Nationwide[®] Tour

The Nationwide Tour grows as a virtual extension of the PGA TOUR. Through 2005, 175 PGA TOUR tournaments have been won by former Nationwide Tour players. The top 20 players on the money list qualify for the PGA TOUR the following season.

Events: 31 (Official Money) Prize Money: More than

\$16.8 million

Membership: 48 international players, 17 countries

Tournament Sites: 21 states, 4 countries

TV: The Golf Channel

Competition Awards: Jack Nicklaus Trophy

(Player of the Year), Top 20 money-winners earn PGA TOUR cards for the following season

Table of Contents

SECTION 1: INTRODUCTION	
Message to the Media	1-2
We Are the PGA TOUR	
2006 Nationwide Tour Tournament Schedule	
Year-by-Year Tournament Prize Money	
Nationwide Company Profile	
History of the Nationwide Tour	
2005 Nationwide Tour Graduating Class	
Board of Directors	
About the Commissioner	
	1 12
SECTION 2: PLAYER BIOGRAPHIES	
Nationwide Tour Eligibility Requirements	
Biographies of Fully Exempt Members	
Biographies of Nonexempt Members	
Nationwide Tour International Players	2-118
SECTION 3: TOURNAMENT SUMMARIES	
Tournament Summaries	3-2/32
Qualifying Tournament	3-33/34
Results of Tournaments No Longer on Schedule	3-35/38
SECTION 4: 2005 NATIONWIDE TOUR RECORDS	
2005 Nationwide Tour Money List	
2000 I tation wido Tour Worldy List	
2005 Nationwide Tour Tournaments Summary	
2005 Nationwide Tour Tournaments Summary	4-4/5
2005 Nationwide Tour Facts and Figures	4-4/5 4-5/7
2005 Nationwide Tour Facts and Figures	4-4/5 4-5/7 4-7
2005 Nationwide Tour Facts and Figures Glossary of Statistics 2005 Nationwide Tour Statistical Leaders	4-4/5 4-5/7 4-7 4-8
2005 Nationwide Tour Facts and Figures Glossary of Statistics	4-4/5 4-5/7 4-7 4-8 4-9
2005 Nationwide Tour Facts and Figures Glossary of Statistics 2005 Nationwide Tour Statistical Leaders 2005 Nationwide Tour Scoring Average by Event Toughest Holes on the 2005 Nationwide Tour	4-4/5 4-5/7 4-7 4-8 4-9 4-10
2005 Nationwide Tour Facts and Figures Glossary of Statistics 2005 Nationwide Tour Statistical Leaders 2005 Nationwide Tour Scoring Average by Event Toughest Holes on the 2005 Nationwide Tour Toughest Courses on the 2005 Nationwide Tour	
2005 Nationwide Tour Facts and Figures Glossary of Statistics 2005 Nationwide Tour Statistical Leaders 2005 Nationwide Tour Scoring Average by Event Toughest Holes on the 2005 Nationwide Tour Toughest Courses on the 2005 Nationwide Tour SECTION 5: ALL-TIME NATIONWIDE TOUR RECORDS	
2005 Nationwide Tour Facts and Figures Glossary of Statistics 2005 Nationwide Tour Statistical Leaders 2005 Nationwide Tour Scoring Average by Event Toughest Holes on the 2005 Nationwide Tour Toughest Courses on the 2005 Nationwide Tour SECTION 5: ALL-TIME NATIONWIDE TOUR RECORDS All-Time Records	
2005 Nationwide Tour Facts and Figures Glossary of Statistics 2005 Nationwide Tour Statistical Leaders 2005 Nationwide Tour Scoring Average by Event Toughest Holes on the 2005 Nationwide Tour Toughest Courses on the 2005 Nationwide Tour SECTION 5: ALL-TIME NATIONWIDE TOUR RECORDS All-Time Records The Last Time	
2005 Nationwide Tour Facts and Figures Glossary of Statistics 2005 Nationwide Tour Statistical Leaders 2005 Nationwide Tour Scoring Average by Event Toughest Holes on the 2005 Nationwide Tour Toughest Courses on the 2005 Nationwide Tour SECTION 5: ALL-TIME NATIONWIDE TOUR RECORDS All-Time Records The Last Time Past Players Gaining Exempt PGA TOUR Status	
2005 Nationwide Tour Facts and Figures Glossary of Statistics 2005 Nationwide Tour Statistical Leaders 2005 Nationwide Tour Scoring Average by Event Toughest Holes on the 2005 Nationwide Tour Toughest Courses on the 2005 Nationwide Tour SECTION 5: ALL-TIME NATIONWIDE TOUR RECORDS All-Time Records The Last Time Past Players Gaining Exempt PGA TOUR Status Individual Playoff Records	
2005 Nationwide Tour Facts and Figures Glossary of Statistics 2005 Nationwide Tour Statistical Leaders 2005 Nationwide Tour Scoring Average by Event Toughest Holes on the 2005 Nationwide Tour Toughest Courses on the 2005 Nationwide Tour SECTION 5: ALL-TIME NATIONWIDE TOUR RECORDS All-Time Records The Last Time Past Players Gaining Exempt PGA TOUR Status Individual Playoff Records Current Tournament Playoff Records	
2005 Nationwide Tour Facts and Figures Glossary of Statistics 2005 Nationwide Tour Statistical Leaders 2005 Nationwide Tour Scoring Average by Event Toughest Holes on the 2005 Nationwide Tour Toughest Courses on the 2005 Nationwide Tour SECTION 5: ALL-TIME NATIONWIDE TOUR RECORDS All-Time Records The Last Time Past Players Gaining Exempt PGA TOUR Status Individual Playoff Records Current Tournament Playoff Records All-Time Facts and Figures (1990-2005)	
2005 Nationwide Tour Facts and Figures Glossary of Statistics 2005 Nationwide Tour Statistical Leaders 2005 Nationwide Tour Scoring Average by Event Toughest Holes on the 2005 Nationwide Tour Toughest Courses on the 2005 Nationwide Tour SECTION 5: ALL-TIME NATIONWIDE TOUR RECORDS All-Time Records The Last Time Past Players Gaining Exempt PGA TOUR Status Individual Playoff Records Current Tournament Playoff Records All-Time Facts and Figures (1990-2005) All-Time Nationwide Tour Winners	
2005 Nationwide Tour Facts and Figures Glossary of Statistics 2005 Nationwide Tour Statistical Leaders 2005 Nationwide Tour Scoring Average by Event Toughest Holes on the 2005 Nationwide Tour Toughest Courses on the 2005 Nationwide Tour SECTION 5: ALL-TIME NATIONWIDE TOUR RECORDS All-Time Records The Last Time Past Players Gaining Exempt PGA TOUR Status Individual Playoff Records Current Tournament Playoff Records All-Time Facts and Figures (1990-2005) All-Time Nationwide Tour Winners All-Time Statistical Records	
2005 Nationwide Tour Facts and Figures Glossary of Statistics 2005 Nationwide Tour Statistical Leaders 2005 Nationwide Tour Scoring Average by Event Toughest Holes on the 2005 Nationwide Tour Toughest Courses on the 2005 Nationwide Tour SECTION 5: ALL-TIME NATIONWIDE TOUR RECORDS All-Time Records The Last Time Past Players Gaining Exempt PGA TOUR Status Individual Playoff Records Current Tournament Playoff Records All-Time Facts and Figures (1990-2005) All-Time Nationwide Tour Winners All-Time Statistical Records PGA TOUR/Champions Tour Victories by Former Nationwide Tour Player	
2005 Nationwide Tour Facts and Figures Glossary of Statistics 2005 Nationwide Tour Statistical Leaders 2005 Nationwide Tour Scoring Average by Event Toughest Holes on the 2005 Nationwide Tour Toughest Courses on the 2005 Nationwide Tour SECTION 5: ALL-TIME NATIONWIDE TOUR RECORDS All-Time Records The Last Time Past Players Gaining Exempt PGA TOUR Status Individual Playoff Records Current Tournament Playoff Records All-Time Facts and Figures (1990-2005) All-Time Nationwide Tour Winners All-Time Statistical Records PGA TOUR/Champions Tour Victories by Former Nationwide Tour Player Most Career Wins/PGA TOUR Awards Won by Former Nationwide Tour	
2005 Nationwide Tour Facts and Figures Glossary of Statistics 2005 Nationwide Tour Statistical Leaders 2005 Nationwide Tour Scoring Average by Event Toughest Holes on the 2005 Nationwide Tour Toughest Courses on the 2005 Nationwide Tour SECTION 5: ALL-TIME NATIONWIDE TOUR RECORDS All-Time Records The Last Time Past Players Gaining Exempt PGA TOUR Status Individual Playoff Records Current Tournament Playoff Records All-Time Facts and Figures (1990-2005) All-Time Nationwide Tour Winners All-Time Statistical Records PGA TOUR/Champions Tour Victories by Former Nationwide Tour Player	

2005 Nationwide Tour Player of the Year	5-3
All-Time Nationwide Tour Roster	5-35/3
Nationwide Tour Tournament Chronology	5-39/4
SECTION 6: ADDITIONAL INFORMATION	
Charity: Giving Back	6-
Nationwide Tour Volunteer and Charity of the Year	6-
The First Tee	6-
GOLF 20/20	6-
PGA TOUR Links	6-
PGATOURIMAGES.COM	6-
PGA TOUR Productions	6-
Nationwide Tour Prize Money Distribution Charts	6-
Media Regulations	6-7/
Tournament Players Clubs	6-10/1
ShotLink	6-1
Tour Wives Association	6-1
Weather Guidelines	6-1
World Golf Foundation	6-1
World Golf Hall of Fame	6-1
World Golf Hall of Fame Supporting Organizations	6-1
World Golf Hall of Fame Members	6-15/2
World Golf Village	6-2
SECTION 7: PGA TOUR/NATIONWIDE TOUR STAFF	
Office of the Commissioner	
Senior Vice President and Chief Operating Officer/Nationwide Tour	7-
Communications	7-
Tournament Players Clubs	
Tournament Business Affairs	7-
Finance and Administration	7-
Brand Development	7-
Player Relations	
Corporate Marketing/Business Development/Retail Licensing	
Competitions and Rules	7-
Tournament Operations	7-
Agronomy	
${\hbox{TV/Broadcasting/New Media/PGA TOUR Productions/PGATOUR.COM} \ \dots$	7-
Three TOUR Schedules	7-
Alphabetical Index	7-6/
Frequently Used Telephone Numbers	7/

2006 Nationwide Tour Tournament Schedule

Date	Tournament Dir/Media Contact	Location/Par/Yardage/Architects	Prize Money/First Place	TV	2005 Winner
Jan 23-29	Movistar Panama Championship Roberto Duran, Jr. 011-507-270-4111 rduran@consultenos.net	Panama Golf Club (70/6,937) Club de Golf de Panama Apartado 911, Zona 9A-R.P. Zona 7, Panama, Republica De Panama	\$550,000/\$99,000		Vance Veazey
Feb 13-19	Jacob's Creek Open Championship Bob Tuohy 011-61-8-8373-2021 bobtuoy@tagolf.com.au	Royal Adelaide Golf Club (73/7,196) Tapleys Hill Road Seaton, South Australia 5023 Australia Herbert Lockett Rymill/1924	\$1,000,000/\$180,000 (Australian)	TGC	Steven Bowditch
Feb 20-26	ING New Zealand PGA Championship Malcolm Todd 011-61-4-1612-2993	Clearwater Golf Club (72/7,137) Clearwater Resort Clearwater Avenue (off Johns Road) Harewood, Christchurch, New Zealand Bob Charles/2001	\$600,000/\$108,000	TGC	Peter O'Malley
Mar 20-26	Chitimacha Louisiana Open Presented by Dynamic Industries Danny Jones 337-593-8000 djones@laopen.com	Le Triomphe Country Club (72/7,004) 100 Club Boulevard Broussard, LA 70518 Robert Trent Jones, Jr./1985	\$500,000/\$90,000		Ryan Hietala
Mar 27 Apr 2	- Livermore Valley Wine Country Championship Chris Conway 925-447-2200 cc@lvwcc.net	The Course at Wente Vineyards (72/6,934) 5050 Arroyo Road Livermore, CA 94550 Greg Norman/1998	\$600,000/\$108,000		New Event
Apr 17-23	Athens Regional Foundation Classic John M. Kee 706-354-8278 j.kee@charter.net	Jennings Mill Country Club (72/6,934) 1101 Mill Pond Court Bogart, GA 30622 Bob Cupp/1986	\$500,000/\$90,000		New Event
Apr 24-30	BMW Charity Pro-Am at The Cliffs Darin MacDonald 864-297-1831 dmacdonald@sccharities.org	The Cliffs Valley (Host Course) (72/7,023) Ben Wright/1994 Cliffs at Keowee Vineyards (71/7,006) Tom Fazio and Jay Haas/1999 Cliffs at Walnut Cove (71/7000) Jack Nicklaus/2005 Valley Clubhouse, 250 Knightsridge Road Travelers Rest, SC 29690	\$625,000/\$112,500	TGC	Shane Bertsch
May 1-7	Virginia Beach Open Troy Clifton 757-321-1750 troy.clifton@acssystem.com	TPC of Virginia Beach (72/7,432) 2500 Tournament Drive Virginia Beach, VA 23456 Pete Dye and Curtis Strange/1998	\$450,000/\$81,000		Troy Matteson
May 8-14	Rheem Classic Presented by Times Record Lisa Baker 479-782-3410 lbaker@rheemclassic.com	Hardscrabble Country Club (70/6,619) 5211 South Cliff Drive P.O. Box 2708 Fort Smith, AR 72903 Perry Maxwell/1927	\$500,000/\$90,000	TGC	Chris Couch
May 15-21	Henrico County Open Presented by Saxon Capital, Inc. Dave Maraghy 804-874-0835 dmaraghy@aol.com	The Dominion Club (72/7,089) 6000 Dominion Club Drive Glen Allen, VA 23059 Curtis Strange/1992	\$450,000/\$81,000	TGC	Chad Collins
	P- The Rex Hospital Open Jeff Kleiber 919-531-4653 jeff.kleiber@octagon.com	TPC at Wakefield Plantation (71/7,257) 2201 Wakefield Plantation Drive Raleigh, NC 27614 Hale Irwin/2000	\$450,000/\$81,000		Eric Axley
June 5-11	LaSalle Bank Open Scott Cassin 312-904-9815 scott.cassin@abnamro.com	The Glen Club (72/7,217) 2901 West Lake Avenue Glenview, IL 60025 Tom Fazio/2001	\$750,000/\$135,000	TGC	Chris Couch

2006 Nationwide Tour Tournament Schedule (cont.)

Date	Tournament Dir/Media Contact	Location/Par/Yardage/Architects	Prize Money/First Place	TV	2005 Winner
June 12-18	Knoxville Open Presented by Food City Sandy Hull 865-523-8687 shull@bgctnv.org	Fox Den Country Club (72/7,142) 12284 North Fox Den Drive Knoxville, TN 37922 William Byrd/1969	\$475,000/\$85,500		Kim Felton
June 19-25	Chattanooga Classic Sam Woolwine 423-266-7210 samwoolwine@yahoo.com	Black Creek Club (72/7,044) 4700 Cummings Cove Drive Chattanooga, TN 37419 Brian Silva/2000	\$475,000/\$85,500		Jason Schultz
	6-Lake Erie Charity Classic at Peek'n Peak Resort Linda Warnshuis 716-355-4141 lindaw@pknpk.com	Peek'n Peak Resort & Conference Center Upper Course (72/6,888) 1405 Olde Road, P.O. Box 360 Findley Lake, NY 14736-0360 Ferdinand Garbin/1973	\$475,000/\$85,500	TGC	Esteban Toledo
July 10-16	Scholarship America Showdown Gordy Hanson 763-287-0101	Somerby Golf Club (71/7,003) 975 Somerby Parkway NE Bryon, MN 55920 John Fought and Tom Lehman/2004	\$550,000/\$99,000	TGC	Jason Gore
July 17-23	Price Cutter Charity Championship Jerald Andrews 417-887-3400 jerald@mosportshalloffame.com	Highland Springs Country Club (72/7,060 5400 Highland Springs Blvd. Springfield, MO 65809 Robert Trent Jones, Jr./1987	\$556,000/\$100,080		Roger Tambellini
July 24-30	Preferred Health Systems Wichita Open Roy Turner 316-219-9046 golf@wichitaopen.kscoxmail.com	Crestview Country Club (72/6,913) 1000 North 127th Street East Wichita, KS 67206 Robert Trent Jones, Sr. and Robert Trent Jones, Jr./1969	\$500,000/\$90,000		Joe Daley
July 31 Aug 6	Cox Classic Presented by Chevrolet Jamie Alt 402-399-1800 jalt@coxclassic.com	Champions Run (72/7,099) 13800 Eagle Run Drive Omaha, NE 68164 Jeffrey Brauer/1992	\$650,000/\$117,000	TGC	Jason Gore
Aug 7-13	Xerox Classic Donald Jeffries 585-325-7760 djeffries@rbtl.org	Irondequoit Country Club (72/6,602) 4045 East Avenue Rochester, NY 14618 Donald Ross/1919	\$575,000/\$103,500	TGC	Rick Price
Aug 14-20	Northeast Pennsylvania Classic Paul Taramelli 570-348-2900 golfcanes@aol.com	Glenmaura National Golf Club (70/6,933) 100 Glenmaura National Boulevard Moosic, PA 18507 Michael Hurdzen/1992	\$475,000/\$85,500		Greg Kraft
Aug 21-27	National Mining Association Pete Dye Classic Tim McNeely 304-848-2027 tmcneely@petedye.com	Pete Dye Golf Club (72/7,166) 801 Aaron Smith Drive Bridgeport, WV 26330 Pete Dye/1995	\$600,000/\$108,000	TGC	Jason Gore
Aug 28 Sep 3	- The Legend Group Golf Classic Paul Kahalley 216-328-1000 paulkahalley@aol.com	The StoneWater Golf Club (71/7,045) One Club Drive Highland Heights, OH 44143 Dana Fry	\$500,000/\$90,000	TGC	Andrew Johnson
Sep 4-10	Envirocare Utah Classic Evan Byers 801-495-4653 evan@utahclassic.com	Willow Creek Country Club (72/7,104) 8505 Willow Creek Drive Sandy, UT 84093 William Howard Neff/1981	\$475,000/\$85,500		Garrett Willis
Sep 11-17	Hillcrest Country Club (71/6,698) resented by First Health strick Siver Boise, ID 83705 A. Vernon Macan/1940 Redesign: Robert Muir Graves/1968		\$650,000/\$117,000	TGC	Greg Chalmers

2006 Nationwide Tour Tournament Schedule (cont.)

Date	Tournament Dir/Media Contact	Location/Par/Yardage/Architects	Prize Money/First Place	TV	2005 Winner
Sep 18-24	Oregon Classic Presented by Kendall Automotive Group TBD	Shadow Hills Country Club (72/7,007) 92512 River Road Junction City, OR 97448 Alex Kindsvater/1961 Redesign: Bill Robinson/1992-94	\$450,000/\$81,000		Jeff Gove
Oct 2-8	Mark Christopher Charity Classic Stephen Wagner 909-948-5565 mccclassic@aol.com	Empire Lakes Golf Club (71/7,107) 11015 Sixth Street Rancho Cucamonga, CA 91730 Arnold Palmer/1996	\$500,000/\$90,000	TGC	Troy Matteson
Oct 9-15	Permian Basin Charity Golf Classic Scotty Niemann 432-620-0149 swn49@sbcglobal.net	Midland Country Club (72/7,354) 6101 North Highway 349 Midland, TX 79705 Ralph Plummer/1954			Kris Cox
Oct 16-22	PalmettoPride Classic TBD	Daniel Island Club-Ralston Creek Course 600 Island Park Drive Charleston, SC 29492 Rees Jones/2006	\$500,000/90,000		New Event
Oct 23-29	Miccosukee Championship Emma Piper 305-477-4653 epiper@southfloridagolf.info	Miccosukee Golf & Country Club (71/7,200) 6401 Kendale Lakes Drive Miami, FL 33183 Mark Mahannah/1969	\$500,000/\$90,000	TGC	Canceled due to Hurricane Wilma
Nov 6-12	Nationwide Tour Championship at The Houstonian Steve Timms 281-454-7000 stimms@hga.org	Houstonian Golf & Country Club (72/7,100) 12600 Houstonian Drive Richmond, TX 77469 Rees Jones/1999	\$700,000/\$126,000	TGC	David Branshaw

Events / Prize Money

Year	Total Events	Official Prize Money	Average Purse
1990	30	\$3,050,000	\$101,667
1991	30	3,450,000	115,000
1992	30	4,300,000	143,333
1993	30	4,975,000	165,833
1994	28	5,300,000	189,286
1995	30	6,125,000	204,167
1996	29	6,025,000	207,759
1997	29	6,225,000	214,655
1998	30	7,175,000	239,167

Year	Total Events	Official Prize Money	Average Purse
1999	30	\$7,625,000	\$254,167
2000	31	13,180,000	425,161
2001	28	12,556,000	448,429
2002	28	12,775,000	456,250
2003	30	14,700,000	490,000
2004	31	15,976,792	515,380
2005	30	15,713,918	523,797
Total		\$154,251,710	

Nationwide Company Profile



W. G. Jurgensen Chief Executive Officer Nationwide

As we begin our fourth year as title sponsor of the Nationwide Tour, we're excited about another great schedule of tournaments. I'm sure the talent and skills of Nationwide Tour players will continue to prove that it is home to some of the best golf in the world.

I'm proud that many Nationwide Tour graduates continue to lead successful PGA TOUR careers. To date, 175 PGA TOUR titles have been won by former Nationwide Tour players, including 16 in 2005.

Perhaps the most dramatic story of 2005 was that of Jason Gore, who earned a battlefield promotion to the PGA TOUR by winning three Nationwide Tour events. Jason turned heads with his outstanding play at the U.S. Open, and he went on to win the PGA TOUR's 84 LUMBER Classic.

I'm also proud to note that Troy Matteson, the Nationwide Tour's 2005 money leader, passed Zach Johnson to become the Nationwide Tour's all-time, single-season money leader.

I expect big things from Jason, Troy and the rest of the 2005 Nationwide Tour graduates this year.

At Nationwide, we identify with young players striving to take their game to the next level. Every day we try to improve the level of *On Your Side* service we provide to our customers.

We're also proud to be part of the PGA TOUR's "Drive to a Billion" campaign, as we celebrate \$1 billion in charitable contributions generated by the PGA TOUR, the Champion's Tour and the Nationwide Tour. The ability to give back to the communities that host Nationwide Tour events is perhaps the most significant part of our sponsorship because it aligns so closely with the values of our company, our associates and our customers.

I expect more great golf at Nationwide Tour events in 2006. I'm excited to watch interest in the Nationwide Tour grow, as golf fans everywhere begin to appreciate the opportunity to see the next generation of professional golf superstars.

I wish the best of luck to all the players throughout their 2006 campaign.

Jerry Jurgensen

Nationwide, the proud sponsor of the Nationwide Tour, is one of the largest diversified insurance and financial services organizations in the world, with more than \$157 billion in assets. Nationwide ranks 99th on the Fortune 500 list.

We offer a full range of insurance and financial services, including auto, homeowners, life, health and commercial insurance, administrative services, annuities, pensions and long-term savings plan.



History of the Nationwide Tour

Even the most optimistic person couldn't have foreseen the success of the Nationwide Tour when it kicked off its inaugural season on Thursday, Feb. 2, 1990 at 7:30 a.m. PST at Bakersfield Country Club in Bakersfield, CA.

The Nationwide Tour began under corporate sponsorship of the Ben Hogan

Company as the Ben Hogan Tour. The of former PGA Commissioner Deane R. Beman, the Nationwide Tour was designed as a proving ground for upand-coming golfers, as well as a place for PGA TOUR veterans to hone their skills as they prepared for the Champions Tour. It has become so much more than that.

For the first two years of the Tour, the top five money winners were awarded PGA TOUR membership. Beginning in 1992, the PGA **TOUR Tournament Policy Board voted** that, due to the success graduating players had on the PGA TOUR, that number would be increased to 10; and in 1997 the number was increased to 15. In 2003, 20 players earned their 2004 TOUR cards.

That first event in 1990 was won by Mike Springer, who went on to win two more times that year and It's been 16 years since Mike Springer won the Bakersfield Open, the first

Nationwide Tour event.

finish fourth on the money list. He was joined in the first graduating class by Jim McGovern, Dick Mast, Ed Humenik and Jeff Maggert, who was leading moneywinner and Player of the Year.

However, the player who made the biggest impact on the PGA TOUR from the 1990 Tour was John Daly, winner of the only Ben Hogan Tour Qualifying Tournament. Daly won the PGA Championship as a rookie and went on to finish 17th on the 1991 PGA TOUR money list. Since then, he has added four more victories, including another major championship, the 1995 British Open.

Tom Lehman first established himself as a top-flight player on the 1991 Tour. After two nondescript years on the PGA TOUR in the early 1980s, Lehman won a tournament on the 1990 Tour. But 1991 was the breakthrough season in his comeback. He won three times that year and was the circuit's leading money-winner.

Californian John Flannery was the dominant player on the 1992 Tour, winning three times and leading the Tour in earnings with \$164,114. His successful campaign made him the Tour's third Player of the Year.

On August 26, 1992 Nike Inc., took over sponsorship of the Tour beginning with the 1993 season. Sean Murphy was the star of the 1993 Tour. He set records for wins in a season with four, career victories with five, and single-season earnings with \$166,293. He added a sixth title in 1995.

While Murphy was busy setting records, his fellow Tour alumni were busy making names for themselves on the PGA TOUR. Daly had already collected his second career win in the 1992 B.C. Open, and others were beginning to earn their own hardware. McGovern, Mike Standly and Maggert all collected PGA TOUR titles in 1993, while Springer and Greg Kraft grabbed a pair of unofficial wins.

The Tour Championship also was established in 1993 as a climax to the season. Rookie David Duval won the first Tour Championship, which featured only the top 50 money-winners during the year.

On the 1994 Tour, Chris Perry showed that consistency has its own rewards. Although six players collected multiple victories that year, Perry's lone title in the Utah Classic and his consistent strong play over the course of the season earned him Tour Player of the Year honors. He set a single-season earnings record with \$167,148 and collected 10 top-10 finishes. He made every cut that season.

The 1994 Tour season saw a number of firsts. In June, Tommy Armour III became the first player to win back-to-back tournaments—the Miami Valley Open and Cleveland Open. During the second round of the 1994 Shreveport Open, Omar Uresti set a record with nine consecutive birdies. That not only stands as the Nationwide Tour standard, it surpassed the records on the PGA TOUR, Champions Tour or European Tour.

In May, Vic Wilk became the first left-hander to win an event, the Knoxville Open. Jerry Kelly continued the trend of the leading money-winner setting an earnings record in 1995, when he earned \$188,878 to better Perry's year-old record. Besides winning twice, Kelly posted 15 top-10 finishes.

Stewart Cink was the top story of the 1996 Tour season. The 1995 college Player of the Year became the first player in Nationwide Tour history to earn more than \$200,000 in a single season with \$251,699. He won three times, including the season-ending Tour Championship, and collected 14 top-10 finishes in only 21 events

The 1997 season began with the announcement that the PGA TOUR Policy Board had increased the number of TOUR exemptions onto the PGA TOUR from 10 to 15, further enhancing the Tour's reputation as a proving ground for the next generation of PGA TOUR champions.

The 1997 season also marked the first year of the three-win promotion, which grants immediate access to the PGA TOUR for any player who wins three Nationwide Tour events in a season. Chris Smith was the first player to earn this promotion. On the Nationwide Tour, Smith had a record-breaking season. He won at the Upstate Classic, and captured the Dakota Dunes Open and Omaha Classic in back-to-back weeks. With the wins at Dakota Dunes and Omaha, he joined Armour and Jerry Haas as the only players to win consecutive tournaments. He also became the first player to win the same tournament twice, having won the Dakota Dunes Open in 1995.

In October, Steve Flesch joined Wilk as the only left-handed champions. Flesch won the season-ending Tour Championship. That victory vaulted him from 24th on the money list to fourth, earning him 1998 PGA TOUR membership.

The 1998 season saw more of the kind of action for which the Nationwide Tour has become known. During a three-week period late in the spring, Notah Begay III and Doug Dunakey caught the attention of the golf world when each recorded a 59 in competition. Begay's 13-under-par 59 came in the second round of the Dominion Open. Amazingly, Dunakey could have had the record on his own, with only a three-putt bogey on his final hole keeping him from posting an incredible 58.

Bob Burns was named 1998 Player of the Year after leading in earnings with \$178,664 and winning at the Dominion Open and Tour Championship.



The 1999 season saw Carl Paulson establish a new record for consecutive starts with 83. The 83rd start was a significant one as Paulson recorded his first-ever Nationwide Tour victory at the Utah Classic. That win, and another two weeks later at the Boise Open, vaulted Paulson to the top of the money list. His efforts were rewarded when his peers selected him as the Player of the Year. Seven players won twice on the Tour in 1999, and a record 22 players earned more than \$100,000.

season-ending Championship was a thrilling affair played at the Robert Trent Jones Trail Highland Oaks Golf Club in Dothan, AL. Bob Heintz won his second event of the season in a playoff with Dawson to take home the largest first-place prize in Tour history—\$72,000.

In late October, internet superstore Buy.com was announced as the new umbrella sponsor of the Tour. With Buy.com's financial contribution, purses rose to a record \$13.1 million in 2000, with the minimum weekly purses jumping from \$225,000 to \$400,000. On the course, the 2000 season saw Spike McRoy earn Player of the Year honors after winning twice and earning a record \$300,638. He was one of 53 players to earn \$100,000 or more.

Along the way, Tim Clark made a little history of his own when he collected the first \$100,000 payday on the Tour by winning the Boise Open. The 2000 season was also notable for the emergence of international players who captured nine titles and claimed four of the top 15 spots on the money list.

The 2001 season was an historic one for the Tour. For only the second time,

History of the Nationwide Tour (cont.)

a player earned a promotion to the PGA TOUR by winning three times in one season. Heath Slocum's third win made him the first player since Smith (1997) to earn an automatic promotion to the TOUR

Once the field was shown the way, others followed. First, Chad Campbell earned his third win and moved on, and then Pat Bates won back-to-back tournaments to end the year and became the third player in 2001 to jump to the PGA TOUR. Slocum set a Tour record by going 106 consecutive holes without making a bogey, while Todd Barranger tied the scoring mark by winning the Dayton Open with a 26-under-par effort. Along the way, Campbell set a single-season earnings record with \$394,552 to earn Player of the Year honors. He also finished second at the PGA TOUR's season-ending Southern Farm Bureau Classic.

The 2001 season also saw the Tour move to Canada for the first time with the Samsung Canadian PGA Championship in suburban Toronto.

In 2002, the Tour added tournaments in Australia and New Zealand for the first time. In addition, tournaments were allowed to sell individual title sponsorships for the first time.

Patrick Moore won three times and earned Player of the Year honors. A record 12 players earned \$200,000 or more. Alums continued to excel winning a one-season record 21 times in 2002.

The season ended on a high note with the announcement of a new umbrella sponsor, Nationwide. The five-year agreement started with the 2003 season, and the Tour not only sported a new name and logo but it awarded 20 PGA TOUR cards to its graduates.

The 2003 season featured 30 events, with purses in excess of \$14.7 million. New events were staged in Canada (Calgary), Chattanooga, TN, and Miami, FL., with Panama joining in 2004.

Tom Carter became only the sixth player to earn a three-win promotion to the PGA TOUR, but to show the strength of the Tour he wasn't even the Player of the Year. Zach Johnson won that honor after setting a new Tour record for earnings, with \$494,882. He had two wins and nine top-three finishes in his 20 starts while setting a new Tour scoring record, as well. He finished with a 68.97 average.

Jimmy Walker was the 2004 Player of the Year and leading money winner, as well as one of five multiple winners during the season. Alums continued to excel, winning a record 22 PGA TOUR titles, while the Class of 2003 made history with five members winning on TOUR, seven earning at least \$1 million and eight finishing in the top 125 on the money list.

Daniel Chopra set a Tour record with his 30-under performance at the Henrico County Open, while Tyler Williamson and Chris Nallen each fired 60s and narrowly missed joining the slim ranks of players to fire competitive 59s.

Jason Gore was the story of the 2005 season as he captured the hearts of golf fans everywhere with his U.S. Open performance. He followed that with a record-setting three consecutive victories on the Nationwide Tour and fired a 59 in winning the final one. He completed his season with a victory on the PGA TOUR and earned Nationwide Tour Player of the Year honors.

In any other season, Troy Matteson probably would have walked off with that honor. He won twice, finished in the top 10 a dozen times and set a new single-season earnings record of \$495,009.

New events in Rochester, NY, and Cleveland, OH, debuted, and the Tour enjoyed perhaps its finest season to date.

This year will see three more new events join the slate and purses are expected to reach nearly \$17 million as the Tour begins its 17th season and fourth under the sponsorship of Nationwide.

Nationwide Tour Graduates



For the first time in history, all 21 players graduating to the PGA TOUR from the Nationwide Tour earned at least \$200,000 in prize money. Troy Matteson led the way, winning a Tour record \$495,009. But Jason Gore earned Player of the Year honors with three victories in only 12 tournaments (\$29,714 per start).

Gore moved on to the PGA TOUR midway through the year and won the 84 LUMBER Classic, becoming the first player in history to earn an in-season promotion and later win on the PGA TOUR.

The Class of 2005										
1. Troy Matteson*	\$495,009	7. David Branshaw	\$266,724	13. Camilo Villegas*	\$233,218	19. Charley Hoffman*	\$212,322			
2. Jason Gore	356,579	8. Shane Bertsch	263,373	14. Greg Chalmers	233,063	20. Jeff Gove	210,674			
3. Chris Couch	337,205	9. Mathew Goggin	260,090	15. Jason Schultz*	230,407	21. Bubba Watson*	202,437			
4. Steven Bowditch*	333,329	10. Kris Cox	257,352	16. Eric Axley*	227,997					
5. Jon Mills*	325,806	11. David McKenzie*	253,174	17. Vance Veazey	227,635	* Indicates PGA TOUR ro	okie in 2006			
6. Jerry Smith	267,757	12. Roger Tambellini	248,975	18. Nathan Green*	217,272					

Board of Directors

INDEPENDENT DIRECTORS - PGA TOUR POLICY BOARD, CHAMPIONS TOUR DIVISION BOARD



Richard J. Ferris Chairman Northbrook, IL



Victor F. Ganzi New York, NY



Charles F. Knight St, Louis, MO



John B. McCoy Columbus, OH

PLAYER DIRECTORS - PGA TOUR POLICY BOARD



Joe Durant Molino, FL



Davis Love III St. Simons Island, GA



Jim Colbert Las Vegas, NV



Tom Purtzer Scottsdale, AZ



Scott McCarron Reno, NV



Joe Ogilvie Austin, TX



Leonard ThompsonPonte Vedra Beach, FL



Ben Crenshaw Austin, TX

PGA OF AMERICA DIRECTOR - PGA TOUR POLICY BOARD



Roger Warren Kiawah Island, SC

PGA OF AMERICA DIRECTOR - CHAMPIONS TOUR DIVISION BOARD

PLAYER DIRECTORS - CHAMPIONS TOUR DIVISION BOARD



MG Orender Jacksonville Beach, FL

GOLF COURSE PROPERTIES ADVISORY BOARD



Wayne S. Doran Chairman Dearborn, MI



Edward J. Brown III Charlotte, NC



A. James Clark Bethesda, MD



James W. McGlothlin Bristol, VA



Carl Ware Atlanta, GA



H. Wayne Huizenga Fort Lauderdale, FL

About the Commissioner



Timothy W. Finchem Commissioner

Timothy W. Finchem, 58, is the third Commissioner of the PGA TOUR. Finchem succeeded Deane R. Beman as Commissioner on June 1, 1994. Beman had served for 20 years, replacing the late Joseph C. Dey, who had been the TOUR's Commissioner in its first five years, 1969-74.

Finchem, Deputy Commissioner and Chief Operating Officer of the TOUR under Beman since 1989, joined the TOUR staff as Vice President of Business Affairs in 1987.

As Commissioner, Finchem has greatly expanded the earnings opportunities for PGA TOUR players domestically and internationally. He also has taken leadership roles in the formation of the International Federation of PGA Tours and the World Golf Foundation, Inc.


His personal dedication to the success of the World Golf Foundation's First Tee initiative has helped that program achieve its initial objectives in developing facilities that will have an impact on the game for years to come.

"Our primary purpose as a membership organization is to create outstanding playing and earnings opportunities for our players," Finchem says, "and we are proud of what our tournaments do for charity (more than \$1 billion raised") and the active role we have been able to take as an organization in growing the game for future generations."

Born in Ottawa, IL, on April 19, 1947, Finchem graduated from Princess Anne High School in Virginia Beach, VA. He attended the University of Richmond on a debate scholarship, receiving his Bachelor of Arts degree in 1969. He graduated from the University of Virginia Law School in 1973. After practicing law in Virginia Beach for three years, Finchem served in the White House as Deputy Advisor to the President in the Office of Economic Affairs in 1978 and 1979. In the early 1980s, Finchem co-founded the National Marketing and Strategies Group in Washington, D.C.

Finchem is the recipient of the Golf Course Superintendents Association of America's Old Tom Morris Award for 2001 and the PGA of America's Distinguished Service Award for 2002. He was awarded the Dick Shaap Lifetime Achievement in Sports in 2005.

Married to the former Holly Bachand, Finchem is a father of four. The Finchems live in Ponte Vedra Beach, FL.



2006 Nationwide Tour Eligibility Requirements

1. Tournament Winners

Winners of Nationwide Tour cosponsored events in the last calendar year or during the current year:

Eric Axley Shane Bertsch Steven Bowditch David Branshaw **Greg Chalmers** Chad Collins Chris Couch

Kris Cox Joe Daley Kim Felton Jason Gore Jeff Gove Ryan Hietala Andrew Johnson Greg Kraft Troy Matteson David McKenzie Jon Mills Peter O'Malley Rick Price Jason Schultz

Roger Tambellini Esteban Toledo Peter Tomasulo Vance Veazey Garrett Willis

2. Past Champion of Current Week's Event

3. Top Finishers from Previous Year

If not otherwise exempt, players finishing 22nd to 61st on the final official Nationwide Tour money list from the previous year:

Tom Scherrer Bill Haas Danny Ellis Chris Tidland Ryan Armour Johnson Wagner Bubba Dickerson Scott Weatherly Kevin Durkin Matt Weibring Jim McGovern Tim O'Neal Brandt Snedeker Aaron Barber Ken Duke

Steve LeBrun Tim Wilkinson Deane Pappas Brendon de Jonge Cliff Kresge Doug LaBelle II David Morland IV Kevin Gessino-Kraft

David Peoples Keoke Cotner Jason Dufner Scott Petersen Brian Henninger

4. Number of Finishers Nearest 50 from PGA TOUR National Qualifying Tournament

The next number of finishers, nearest 50, in order of finish from the immediately previous PGA TOUR National Qualifying Tournament

Briny Baird Jeff Burns Dan Forsman **Bob Heintz** Richard Johnson Tom Johnson Parker McLachlin Andrew McLardy Grant Waite Andrew Buckle Scott Hend

Matt Hendrix Brendan Jones Steve Stricker Tommy Tolles Omar Üresti **Brad Adamonis** Ryan Howison **Bradley Hughes** Joseph Alfieri S.K. Ho Michael Long

John Merrick Fran Quinn Brett Bingham Jay Don Blake D.J. Brigman Josh Broadaway Roberto Coceres Tripp Isenhour Kevin Johnson Jeff Klauk Dan Olsen

Roland Thatcher Blaine McCallister Jim Rutledge Cameron Beckman Jason Buha Patrick Damron Scott Ford David Mathis Kevin Stadler

Skip Kendall

5. Former Fully-Exempt PGA TOUR Members

Notah Begay III Glen Day Matt Gogel **Bob Burns** Joel Edwards Glen Hnatiuk

6. PGA TOUR Members 48-49 Years Old

7. PGA TOUR National Qualifying Tournament Category

8. Open-Qualifying

Fourteen (14) low scorers at open-qualifying

9. Host PGA Selections

Three (3) members of the PGA section in which the event is held, selected on a competitive basis by such host PGA section.

10. Sponsor Exemptions

On invitation of the tournament sponsor, a maximum of four (4) players, including amateurs with USGA handicaps of 2 or less.

11. Top 25 from Previous Event

If not otherwise exempt, the top-25 finishing professionals and those tied for 25th place in the immediately preceding Nationwide Tour event (on a space-available basis)

12. Special Members/Medical

Russ Cochran Kyle Gallo Brad Ott David Sutherland

13. PGA TOUR Member Not Exempt for Current TOUR Event

If needed to fill the field, PGA TOUR members who are not eligible for the PGA TOUR event occurring simultaneously with the Nationwide Tour event.

14. PGA TOUR Extended Money List (151-200)

Duffy Waldorf Chris Smith Tom Gillis Phillip Price Steve Allan Matt Kuchar

Franklin Langham Hunter Haas Paul Gow Brenden Pappas Chris Anderson Jose Coceres

Paul Claxton Charlie Wi Dennis Paulson Jay Delsing Len Mattiace Justin Bolli

Larry Mize Craig Bowden David Hearn Paul Casey Mario Tiziani

15. PGA TOUR Past Champions, Team Winners, Veteran Members (beyond No. 150 on the money list)

16. Nationwide Tour Past Champions (years 2-4)

Tom Carter Ben Bates Chris Nallen Scott Dunlan Jeff Quinney Euan Walters James Oh Andy Miller Tyler Williamson Zoran Zorkic Steven Alker

17. Additional Finishers from PGA TOUR National Qualifying Tournament

Nate Lashley Craig Lile Nick Flanagan Jason Enloe Craig Kanada Michael Putnam Gary Christian Jason Allred Boo Weekley Steve Collins

Nick Malinowski David Roesch Paul Wackerly Travis Perkins Chez Reavie Jeremy Anderson Jeff Hárt Ron Harvey, Jr. Scott Parel Steve Wheatcroft Hiroshi Matsuo Gene Jones Perry Moss Elliott Gealy

Barry Cheesman Andrew Dahl Dan Buchner Per-Ulrik Johansson Bobby Gage Steve Schneiter Joel Hendry Chip Deason Wen-Tang Lin Brad Klapprott Brad Lardon Nathan Celusta

Jin Park Mike Perez Ryan Lavoie Brian McCann Andrew Getson Jeremy Pope Stiles Mitchell Jeff Martin Will Dottley Pat Bates

18. Nonexempt Special Members/Medical

19. PGA TOUR Past Champions

20. PGA TOUR Temporary Members

21. PGA TOUR Team Championship Winners

22. PGA TOUR Veteran Members

23. Special Temporary Members 24. Extended Money List (62-101)

Jeff Freeman Jamie Broce Dave Christensen John Mallinger Brent Schwarzrock

Scott Gardiner Erik Compton Cameron Percy Kyle Thompson Andrew Pratt

Ricky Barnes Richard S. Johnson Chris Wollman Craig Carmichael Steve Larick Rich Barcelo

Chad Wilfong Matthew Jones Bryce Molder Jason Caron

25. Nationwide Tour Past Champions (years 5-10)

John Maginnes Brad Elder John Wilson Emlyn Aubrey

Todd Gleaton John Elliott Todd Barranger Andy Morse

Steve Runge Anthony Painter Chris Starkjohann Casev Martin

Mark Wurtz lain Steel Ahmad Bateman

26. Veteran Members (PGA TOUR and Nationwide Tour Career Cuts)

Pete Jordan Sonny Skinner Danny Briggs Sean Murphy P.H. Horgan III Lee Rinker

Dave Stockton, Jr.



Brad Adamonis (AD-uh-mon-us)

EXEMPT STATUS: 19th Nationwide Tour Qualifier at the

2005 PGA TOUR Qualifying Tournament FULL NAME: Bradfred John Adamonis

HEIGHT: 6-2 WEIGHT: 215

BIRTHDATE: January 16, 1973 BIRTHPLACE: Providence, RI

RESIDENCE: Hallandale, FL; plays out of Sherbrooke CC

(Lake Worth, FL); International Links of Miami

FAMILY: Wife, Stacey; Grace Olivia (9/9/05)

EDUCATION: Miami (Ohio) University (1996, Sports

Management)

SPECIAL INTERESTS: Spending time with family, all sports,

TURNED PROFESSIONAL: 1996

BEST NATIONWIDE TOUR CAREER FINISH: T4—2004 Mark Christopher Charity

BEST 2005 NATIONWIDE TOUR FINISH: T26—Knoxville Open. BEST PGA TOUR CAREER FINISH: T76—2004 Buick Classic.

PROFESSIONAL CAREER:

Member of the Nationwide Tour in 2002-04. Finished T26 at the Knoxville Open in his only start on the 2005 Nationwide Tour. Finished the 2004 season No. 113 on the money list. Most of his earnings came with a career-best T4 at the Mark Christopher Charity Classic (\$15,717). Made the cut in seven of nine tournaments on Tour in 2003. Finished T24 at the Henrico County Open, marking his only top-25 finish of the season. Had a hole-in-one at No. 16 during the second round of the Dayton Open. Made the cut in 11 of 26 events in 2002. Posted four top-25 finishes, including a career-best T11 at the Permian Basin Open. Only made cut in five career PGA TOUR appearances was a T76 at the 2004 Buick Classic. Has also played on the Hooters Tour.

AMATEUR CAREER:

First-team All-Mid-American Conference his senior year. Finished seventh individually at the 1996 MAC Championship. Helped the Red Hawks to the 1996 team title. Reached the semifinals of the 1993 Rhode Island Amateur Championship. Won the 1994 New England Invitational.

PERSONAL:

Biggest thrill in golf was making it through the second stage of the 2001 PGA TOUR National Qualifying Tournament. Grandfather and father introduced him to golf. Father, Dave, is the golf coach at Johnson and Wales University in North Miami, FL, leading the team to the 2005 NAIA national championship. Brother, Dave, oversees the United States Challenge Cup of the Junior Golf Organization. Lists his parents as his heroes.

NAT	NATIONWIDE TOUR CAREER SUMMARY					P	LAYOFF	RECORD:	0-0
Year	Events Played	Cuts Made	1st	2nd	3rd	Top 10	Top 25	Earnings	Rank
1999	5								
2002	26	11					4	\$33,181	107
2003	9	7					1	14,286	173
2004	28	11				1	1	34,097	113
2005	1	1						3,531	252
Total	69	30				1	6	\$85,096	

PGA TOUR CAREER SUMMARY						PLAYOFF RECORD: 0-0			
Year	Events Played	Cuts Made	1st	2nd	3rd	Top 10	Top 25	Earnings	Rank
2002	1								
2003	1								
2004	1	1						\$9,713	
2005	2								
Total	5	1						\$9,713	
COMBINED ALL-TIME MONEY (3 TOURS): \$94,800								\$94,809	

CAREER STATISTICS

2005 NATIONWIDE TOUR STATISTICS	
Scoring Average71.50	(N
Driving Distance287.3	(N
Driving Accuracy Percentage66.1%	(N
Greens in Regulation Pct 59.7%	(N
Putting Average	(N
-	

MISC. NATIONWIDE TOUR STATISTICS 2005 Low Round/Round: 70-Knoxville Open

County Open/4

Career Largest Paycheck/Finish: J/A) \$15,718-2004 Mark Christopher Charity

N/A) Classic/T4

MISC.PGA TOUR STATISTICS (A/I 2005 Low Round/Round: 72-Booz Allen Classic/2

Career Low Round/Round: 66-2003 HP Classic of New Orleans/1

Career Largest Paycheck/Finish: Career Low Round/Round: 63-2003 Henrico \$9.713-2004 Buick Classic/T76



Joseph Alfieri (AL-fee-air-ee)

EXEMPT STATUS: 24th Nationwide Tour Qualifier at the

2005 PGA TOUR Qualifying Tournament

FULL NAME: Joseph Alfieri II

HEIGHT: 5-6 **WEIGHT: 165**

BIRTHDATE: July 20, 1969 BIRTHPLACE: Tampa, FL

RESIDENCE: Odessa, FL; plays out of Cheval G&CC (Lutz, FL) **FAMILY:** Wife, Laura; Kierstan (2/27/98), Cade (12/14/99)

EDUCATION: University of South Florida

SPECIAL INTERESTS: Spending time with family, watching

TURNED PROFESSIONAL: 2001

BEST NATIONWIDE TOUR CAREER FINISH: T13—2005 Cox Classic.

BEST 2005 NATIONWIDE TOUR FINISHES: T13—Cox Classic: T14—BMW Charity Pro-Am at The Cliffs; T18—Chattanooga Classic, Alberta Classic.

PROFESSIONAL CAREER:

Played his rookie season on the 2005 Nationwide Tour, finishing 110th on the final money list. Among his four top-25 finishes was a career-best T13 at the Cox Classic. Had made one cut in just three career appearances on Tour prior to 2005, finishing T53 at the 2004 Pete Dye West Virginia Classic. Has never played in a PGA TOUR event. Member of the Hooters Tour from 2002-04. Made the cut in all 19 starts on the 2003 Hooters Tour, finishing No. 8 on the final money list and winning the Stables Casino Classic.

Joseph Alfieri (Continued)

AMATEUR CAREER:

Enjoyed an outstanding amateur career, winning Player of the Year honors in the State of Florida in 1999 and 2001. Winner of the 2003 Florida Open, holding off a late charge from Gary Nicklaus. Other amateur championships included three consecutive Four-Ball Championships, two Mid-Amateur Four-Ball South titles and the 1999 and the 2001 Match Play Championship.

PERSONAL:

Cites playing a golf tournament in front of his family as his biggest thrill in golf. Non-related golf jobs include serving as a business manager for a food brokerage company. Got his start in golf from his dad. Lists Jack Nicklaus and Ben Hogan as his heroes.

NATIONWIDE TOUR CAREER SUMMARY						P	LAYOFF	RECORD:	0-0
Year	Events Played	Cuts Made	1st	2nd	3rd	Top 10	Top 25	Earnings	Rank
2002	1								
2003	1								
2004	1	1						\$1,980	297
2005	20	8					4	38,283	110
Total	23	9					4	40,263	
COMB	INED ALL-TIME MO				\$40,263				

CAREER STATISTICS

2005 NATIONWIDE TOUR STATISTICS		MISC. NATIONWIL
Scoring Average71.81	(111)	2005 Low Round/
Driving Distance	(66)	Career Low Roun
Driving Accuracy Percentage65.3%	(59)	Classic/2
	(00)	

DE TOUR STATISTICS //Round: 63—Xerox Classic/2 nd/Round: 63-2005 Xerox



Ryan Armour

EXEMPT STATUS: 30th on the 2005 Nationwide Tour money

FULL NAME: Ryan Patrick Armour

HEIGHT: 5-9 WEIGHT: 160

BIRTHDATE: February 27, 1976 BIRTHPLACE: Akron, OH

RESIDENCE: Jupiter, FL; plays out of Firestone CC (Akron,

OH)

FAMILY: Wife, Erin

EDUCATION: Ohio State University (1999, Communications)

SPECIAL INTERESTS: All sports **TURNED PROFESSIONAL: 1999**

BEST NATIONWIDE TOUR CAREER FINISH: T2—2005 Jacob's Creek Open Championship.

BEST 2005 NATIONWIDE TOUR FINISHES: T2—Jacob's Creek Open Championship; The Rex Hospital Open; T7—Nationwide Tour Championship; T8—Northeast Pennsylvania Classic.

PROFESSIONAL CAREER:

Member of the Nationwide Tour from 2004-05. Made the cut in 12 of 24 starts a year ago, with four top-10 finishes. Finished the season No. 30 on the money list, with \$161,268. Posted a 3-under 69 in the final round of the Jacob's Creek Open Championship to post a T2 and a paycheck of \$66,808, both career-bests. Tallied rounds of 68-68-70-67 to post his second top-10 of the season with a solo-third place finish at The Rex Hospital Open. Other top finishes included a T8 at the Northeast Pennsylvania Classic and T7 at the season-ending Nationwide Tour Championship. Made the cut in 14 of 29 tournament appearances on the 2004 Nationwide Tour, finishing inside the top 25 nine times. Ended the year No. 38 on the money list, with \$140,418. Began the season with a third-place finish at the BellSouth Panama Championship, good for \$34,000. Was one of just three players to finish the tournament under par (1-under), but six shots behind champion Jimmy Walker. Other top-10 finishes came at the Mark Christopher Charity Classic (T4), Miccosukee Championship (T5), Islaes Carrier at the Mark Christopher Charity Classic (14), Miccosukee Charippiniship (15), Price Cutter Charity Championship (17) and the LaSalle Bank Open (18). Had missed the cut in all three career appearances prior to his rookie season in 2004, including his first as an amateur in the 1994 Cleveland Open. Medalist at the second stage of the 2003 PGA TOUR National Qualifying Tournament, held at Black Horse GC. Shot an 8-under-par 64 in the final round to finish on top. Played on the Hooters Tour in 2002-03 and also the Golden Bear Tour in 2003. Member of the Developmental Players Tour in 2001-02. Has had three competitive holes-in-one

AMATEUR CAREER:

Individual medalist at the 1998 Big Ten Championship. Also earned third-team All-American honors that year. Selected to the All-Big Ten squad in 1995 and 1998.

Making it to the 1993 U.S. Junior finals was his biggest thrill in golf. Cites his parents as his heroes. Got his start in golf from his dad.

NATI	ONWIDE TO	UR CAREEI	R SUI	MMA	ARY	P	LAYOFF	RECORD	0-0
Year	Events Played	Cuts Made	1st	2nd	3rd	Top 10	Top 25	Earnings	Rank
1994A	1								
2000	2								
2004	29	14			1	5	9	\$140,418	38
2005	24	12		1	1	4	7	161,268	30
Total	56	26		1	2	9	16	301,685	
COMBI	NED ALL-TIME MO	ONEY (3 TOURS):						\$301,685	

CAREER STATISTICS

2005 NATIONWIDE TOUR STATISTICS		MISC. NATIONWIDE TOUR STATISTICS
Scoring Average71.29	(72)	2005 Low Round/Round: 64–BMW Charity
Driving Distance294.3	(73)	Pro-Am at The Cliffs/1
Driving Accuracy Percentage69.0%	(24)	Career Low Round/Round: 64–3 times,
Greens in Regulation Pct 67.9%	(44)	most recent 2005 BMW Charity Pro-Am at The
Putting Average 1.778	(40)	Cliffs/1
, , , , , , , , , , , , , , , , , , ,		Career Largest Paycheck/Finish:
		\$66,808 –2005 Jacob's Creek Open
		Championship/T2



Briny Baird

EXEMPT STATUS: 5th Nationwide Tour Qualifier at the 2005

PGA TOUR Qualifying Tournament FULL NAME: Michael Jancev Baird

HEIGHT: 5-11 **WEIGHT: 170**

BIRTHDATE: May 11, 1972 BIRTHPLACE: Miami Beach, FL **RESIDENCE:** Jupiter, FL

FAMILY: Wife, Laura: Madison Kave (3/10/03), Taylor Rae

EDUCATION: Valdosta State University (1995,

Communications)

SPECIAL INTERESTS: Fishing **TURNED PROFESSIONAL: 1995**

NATIONWIDE TOUR VICTORIES (1): 2000 Monterrey Open.

BEST PGA TOUR CAREER FINISHES: 2—2001 John Deere Classic, T2—2003 Buick Open, 2004 FUNAI Classic at Walt Disney World Resort.

BEST 2005 PGA TOUR FINISHES: T8—Bay Hill Invitational, Michelin Championship at Las Vegas.

IONWIDE TO	UR CAREEF	r sui	MMA	RY	Pl	LAYOFF	RECORD:	0-0
Events Played	Cuts Made	1st	2nd	3rd	Top 10	Top 25	Earnings	Rank
22	8					2	\$11,369	115
23	11				2	7	33,433	58
26	19	1	1		9	14	271,897	4
71	38	1	1		11	23	\$316,699	
	Events Played 22 23	Events Played Cuts Made 22 8 23 11 26 19	Events Played Cuts Made 1st 22 8 23 11 26 19 1	Events Played Cuts Made 1st 2nd 22 8 23 11 26 19 1 1	22 8 23 11 26 19 1 1	Events Played Cuts Made 1st 2nd 3rd Top 10 22 8 23 11 2 2 26 19 1 1 9	Events Played Cuts Made 1st 2nd 3rd Top 10 Top 25 22 8 2 2 2 2 2 7 2 7 26 19 1 1 9 14 1	Events Played Cuts Made 1st 2nd 3rd Top 10 Top 25 Earnings 22 8 2 \$11,369 23 11 2 7 33,433 26 19 1 1 9 14 271,897

PROFESSIONAL CAREER:

Member of the Nationwide Tour in 1996-97 and 2000. Member of the PGA TOUR in 1999 and 2001-05. Ended the 2005 season 126th on the PGA TOUR's final money list, \$2,545 short of Nick Price who was 125th on the final list. Also had a near miss at the final stage of the National Qualifying Tournament, missing recapturing his TOUR card by a single stroke. In his eighth start of the season, posted his first top-10, a T8, at the Bay Hill Invitational. Held the 18- and 36-hole leads at the Michelin Championship at Las Vegas after opening 62-66. Fell from contention after a 6-over-par 78 in the third round, but rebounded with a final-round 65 to finish T8. Finished in the top 100 on the 2004 final money list for the fourth consecutive season. Posted three top-10s in 30 TOUR starts, including a T2. Posted a T5 in first full-field event of the season at the Sony Open in Hawaii. Was one back of the lead through 36 holes at the 2004 Nissan Open after firing a 9-underpar 62 in the second round and finished T10. Made his first start in a World Golf Championships event at the Accenture Match Play Championship. Lost to Davis Love III in the first round, 1-up. Made a hole-in-one on the third hole during the first round of the 2004 Buick Open with a 4-iron from 197 yards. His father, Butch, made the first hole-in-one at the Buick Open in 1962 on the same hole. Held the lead through 36 and 54 holes at the 2004 bulkt Open In 1962 of the Same Hole. Held the lead though 36 and 34 holes at the 2004 FUNAL Classic at Walt Disney World Resort. Finished T2 after Ryan Palmer came from five strokes back with a 62. It was his third runner-up finish of his career. Collected a career-best \$369,600, which pushed him over the \$1-million mark for the second straight season. Finished a career-best 22nd on the 2003 final money list with a personal-high seven top-10s. Posted a top-10 in his first start of the season at the Sony Open in Hawaii, with T7. Finished T4 at Buick Invitational, six strokes behind champion Tiger Wood. Posted back-toback top-10s for the first time in his career at the 2003 HP Classic of New Orleans (T8) and 2003 EDS Byron Nelson Championship (T9). Aided by rounds of 65-66 on the weekend, finished T2 at 2003 Buick Open. Tied a PGA TOUR birdie-eagle streak record during the second round of the FUNAI Classic at the Walt Disney World Resort. Began streak with an eagle on the 15th hole and then birdied the next seven holes for a total of 9-under over eight holes. In 2002, recorded two top-10s and earned \$817,514. Best finish of the year was a T3 at the Bob Hope Chrysler Classic at 28-under-par 332. Made most of return to PGA TOUR in 2001 by finishing 63rd on the final season money list. Runner-up at 2001 John Deere Classic, where he finished one stroke behind first-time winner David Gossett. Second-place check worth \$302,400 or \$27,306 less than father Butch Baird won in 20-plus years on PGA TOUR. Graduated to the PGA TOUR in 2000 with a career-best fourth-place finish on the Nationwide Tour money list, with \$271,897, thanks in large part to nine top-10 finishes. Won the 2000 Monterey Open with tournament-record 20-under par. Finished second at the season-ending Nationwide Tour Championship. In 1999, finished 186th on the money list as a PGA TOUR rookie. Finished 12th at 1998 PGA TOUR National Qualifying Tournament to earn his first TOUR card, in 1999.

AMATEUR CAREER:

The 1994 and 1995 Division II champion and Player of the Year at Valdosta (GA) State. Winner of Press Thornton Future Masters in 1989.

PERSONAL:

Beginning in 2003, in cooperation with Canon, U.S.A., Inc., and the National Center for Missing & Exploited Children (NCMEC), placed a photo of a local missing child on his golf bag at every PGA TOUR event to raise awareness of missing children in the United States. As an additional component of Canon4Kids, for each birdie registered by Baird, Canon donates \$100 to NCMEC, with additional donations for eagles and aces. Was MVP of high school soccer team. Father, Butch Baird, is a former Champions Tour player.

PGA	TOUR CARE	ER SUMMA	RY			Pl	LAYOFF	RECORD:	0-0
Year	Events Played	Cuts Made	1st	2nd	3rd	Top 10	Top 25	Earnings	Rank
1999	28	12						\$115,357	186
2001	31	22		1		2	6	812,001	63
2002	33	22			1	2	6	817,514	82
2003	33	24		1	1	7	16	2,202,519	22
2004	30	21		1		3	9	1,156,517	69
2005	33	18				2	5	624,191	126
Total	188	119		3	2	16	42	5,728,098	
COMB	INED ALL-TIME MO	NEY (3 TOURS):						\$6,044,797	

PGA TOUR TOP TOU	RNAMI	ENT	SU	ΜN	IARY
Year	01	02	03	04	05
Masters				CUT	
U.S. Open	T40			CUT	
PGA	T22	T43	T39	T37	
THE PLAYERS		T49	T11	T33	T56
TOUR Championship			T13		
WGC-Accenture Match Play				T33	

CAREER STATISTICS

MISC. NATIONWIDE TOUR STATISTICS Career Low Round/Round: 64-2000 Dakota

Dunes Open/1 Career Largest Paycheck/Finish: **\$81,000**–2000 Monterrey Open/1

MISC. PGA TOUR STATISTICS 2005 Low Round/Round: 62-Michelin Championship at Las Vegas/1

Career Low Round/Round: 62-3 times, most recent 2005 Michelin Championship at Las Vegas/1

Career Largest Paycheck/Finish: \$369,600-2004 FUNAI Classic at Walt Disney World Resort/T2



Aaron Barber

EXEMPT STATUS: 46th on the 2005 Nationwide Tour money

FULL NAME: Aaron James Barber

HEIGHT: 6-0 **WEIGHT: 165**

BIRTHDATE: November 15, 1972 **BIRTHPLACE:** Willmar, MN

RESIDENCE: Maple Grove, MN (plays out of Little Crow CC)

FAMILY: Wife, Leah; Nicholas James (5/14/03) **EDUCATION:** University of Minnesota (1996, Business-

SPECIAL INTERESTS: Stock Market, fishing, hanging out

with friends

TURNED PROFESSIONAL: 1996

BEST NATIONWIDE TOUR CAREER FINISH: 2—2005 Alberta Classic.

BEST 2005 NATIONWIDE TOUR FINISHES: 2—Alberta Classic; T3—Rheem Classic.

BEST PGA TOUR CAREER FINISH: T4—2003 Chrysler Classic of Tucson.

PROFESSIONAL CAREER:

Member of the PGA TOUR from 2003-04 and the Nationwide Tour in 2005. Made the cut in 14 of 23 starts on the 2005 Nationwide Tour, with two top-10 finishes. Concluded the season No. 46 on the money list, with \$113,332 in earnings. Made his way into the top 10 for the first time during his brief Nationwide Tour career with a T3 at the Rheem Classic. Posted a career-best runner-up finish at the Alberta Classic. Rounds of 72-70-64-71 led to a 7-under-par 277, just two strokes behind tournament champion Peter Tomasulo. Collected \$48,600 for his efforts. Only PGA TOUR start in 2005 was a missed cut at the U.S. Open. Collected his first check of the 2004 PGA TOUR season at the Booz Allen Classic, with a T9 finish after missing the cut in his first five starts of the season. The performance marked his only top-10 showing of the season and just the second of his career. Ended the year No. 185 on the money list, with \$229,915. Rookie on the PGA TOUR in 2003, earning his first paycheck at the Chrysler Classic of Tucson. Recorded a pair of 65s on the weekend to finish T4, earning \$132,000. Posted a career-best, 9-under-par 63 in the first round of the Las Vegas Invitational at Southern Highlands. Was paired with Annika Sorenstam and Dean Wilson for the first two rounds of the Bank of America Colonial. Joined Sorenstam in missing the cut. Finished T8 at the 2002 PGA TOUR Qualifying Tournament to earn his card for the first time. Played the Canadian Tour from 1998-2002 and the Hooters Tour in 1997. Finished sixth on the 2002 Canadian Tour Order of Merit, an award he won in 2001. Had seven top-10s in 2002 and set a course record with a 63 at the TELUS Edmonton Open. Won twice in 2001, at the TELUS Edmonton Open and Barefoot Classic.

AMATEUR CAREER:

Winner of the 1996 Michigan State Invitational and the Reliastar Invitational. Named to the All-Big Ten Conference team in 1995-96.

NATIONWIDE TOUR CAREER SUMMARY							LAYOFF	RECORD:	0-0
Year	Events Played	Cuts Made	1st	2nd	3rd	Top 10	Top 25	Earnings	Rank
1996	2	2						\$1,115	221
1997	2								
2004	7	3					2	21,405	146
2005	22	13		1	1	2	6	113,332	46
Total	33	18		1	1	2	8	\$135,852	

PGA	TOUR CARE	ER SUMMA	RY			P	LAYOFF	RECORD	0-0
Year	Events Played	Cuts Made	1st	2nd	3rd	Top 10	Top 25	Earnings	Rank
2001	2								
2003	32	13				1	4	\$425,277	140
2004	17	7				1	2	229,915	185
2005	1								
Total	52	20				2	6	655,192	
СОМВ	INED ALL-TIME MO	NEY (3 TOURS):						\$791,044	

PGA TOUR TOP TOURNAMENT SUMMARY

Year	05
U.S. Open	CU

CAREER STATISTICS

2005 NATIONWIDE TOUR STATISTICS Scoring Average71.17 Driving Distance

Driving Accuracy Percentage ...67.9%

MISC.NATIONWIDE TOUR STATISTICS 2005 Low Round/Round: 64-3 times, most recent Alberta Classic/3

Career Low Round/Round: 64-3 times. most recent 2005 Alberta Classic/3

Career Largest Paycheck/Finish: (65) \$48,600-2005 Alberta Classic/2

(128)

(33)MISC. PGA TOUR STATISTICS

(96) 2005 Low Round/Round: 74-U.S. Open Championship/1

Career Low Round/Round: 63-2 times, most recent 2004 Valero Texas Open/2 Career Largest Paycheck/Finish: \$134,400-2004 Booz Allen Classic/T9



Cameron Beckman

EXEMPT STATUS: 41st Nationwide Tour Qualifier at the

2005 PGA TOUR Qualifying Tournament FULL NAME: Cameron Reid Beckman

HEIGHT: 6-2 **WEIGHT: 215**

BIRTHDATE: February 15, 1970 BIRTHPLACE: Minneapolis, MN RESIDENCE: San Antonio, TX

FAMILY: Wife, Jennifer; Hannah Reid (10/16/02), Luke

Michael (10/20/05)

EDUCATION: Texas Lutheran University (1993, Art) **SPECIAL INTERESTS:** Art, movies, time with friends

TURNED PROFESSIONAL: 1993

BEST NATIONWIDE TOUR CAREER FINISH: T8—1997 Greater Austin Open.

PGA TOUR VICTORIES (1): 2001 Southern Farm Bureau Classic. BEST 2005 PGA TOUR FINISH: T5-84 LUMBER Classic.

PROFESSIONAL CAREER:

Member of Nationwide Tour in 1997 and PGA TOUR member since 1999. Only top-10 of the 2005 season, a T5, at the 84 LUMBER Classic, following a T5 there in 2003 and T13 in 2004. Finished in the top 125 for the third consecutive season in 2004. Ended the year on a high

Cameron Beckman (Continued)

mark, making five cuts in last six starts, including T4 in the 2004 FUNAI Classic at Walt Disney World Resort. First of only two top-10s of the season came in June, T9 at the 2004 Buick Classic. Was one back of the lead through 54 holes but a closing 75 at Westchester CC dropped him to T9. Enjoyed a strong end of the season, starting with a T13 at the 84 LUMBER Classic. In mid-October finished T16 at the 2004 Chrysler Championship of Greensboro. The next week headed into the 2004 FUNAI Classic at Walt Disney World Resort ranked 103rd on the season money list. Sat two strokes back through 54 holes and closed with 69 to finish T4, his best performance since finishing T3 at the 2002 Bob Hope Chrysler Classic. Collected a season-best \$184,800 at the FUNAL Classic to secure his card for the 2005 season. In 2003, shared second-round lead with Robert Damron at the 84 Lumber Classic of Pennsylvania and held two-stroke advantage through 54 holes prior to picking up his only top-10 of the season, a T5. Entered the week No. 117 on money list. Earnings of \$146,000 moved him to 95th on the money list, thus securing his card for another season. Had a bulging disc late in the 2003 season that kept him from competition. Doctors recommended he should spend the end of the season doing extensive workout program so he could be healthy for the 2004 season. His last event of the year was the Valero Texas Open in late September. Finished comfortably inside the top 100 in earnings in 2002, placing 72nd. Logged best finish of season with T3 at the 2002 Bob Hope Chrysler Classic at 28-under-par 332, two strokes behind the playoff of Phil Mickelson and David Berganio, Jr. Ended the year strong in 2001 by earning first TOUR victory to finish a career-high 50th on money list. Despite nearly withdrawing from the 2001 Southern Farm Bureau Classic, the last full-field official money event of the year, because of a stiff neck, fired consecutive 67s to edge Chad Campbell by one stroke. Down the stretch, birdied three of the final five holes to make up a three-stroke deficit. In 2000, finished in the top-25 six times, including back-to-back T14s at the Westin Texas Open and Buick Challenge. Shared the first-round lead at Michelob Championship at Kingsmill after an opening 66. Was two back after 54 holes. Closing 73 produced T15. Posted three top-25s in 28 PGA TOUR events in 1999. Posted four consecutive rounds at or below par at the Buick Challenge on the way to a season-best finish of T13. Made the cut in eight of 23 starts in 1997 during his only full season on the Nationwide Tour. Lone top-10 finish was T8 at the Greater Austin Open. 1994 Lone Star Tour Player of the Year.

AMATEUR CAREER:

1991 NAIA individual medalist at Texas Lutheran.

NAT	IONWIDE TO	UR CAREEF	SUI	MMA	IRY	PI	LAYOFF	RECORD:	0-0
Year	Events Played	Cuts Made	1st	2nd	3rd	Top 10	Top 25	Earnings	Rank
1995	3	2					1	\$2,416	198
1997	23	8				1	2	11,089	117
1998	3								
1999	1								
2000	4	3						6,948	190
Total	34	13				1	3	\$20,454	

PGA	TOUR CARE	ER SUMMA	RY			Pl	LAYOFF	RECORD:	0-0
Year	Events Played	Cuts Made	1st	2nd	3rd	Top 10	Top 25	Earnings	Rank
1993	1								
1997	1	1						\$5,185	305
1998	1								
1999	28	12					3	147,036	172
2000	26	14					6	291,515	139
2001	29	23	1			4	7	1,071,343	50
2002	26	18			1	3	9	907,740	72
2003	26	18				1	6	608,981	106
2004	30	20				2	4	779,189	107
2005	31	16				1	4	474,107	152
Total	199	122	1		1	11	39	4,285,096	
COMB	INED ALL-TIME MO	NEY (3 TOURS):						\$4,305,550	

PGA TOUR TOP TOUR	NAM	ENT	SU	MN	IAR'	Y
Year	00	01	02	03	04	05
U.S. Open	CUT					
British Open					CUT	
PGA			T53			
THE PLAYERS			CUT	CUT	T26	T73

CAREER STATISTICS

MISC. NATIONWIDE TOUR STATISTICS Career Low Round/Round: 63-1997 Puget Sound Open/1

Career Largest Paycheck/Finish: \$4,800-1997 Greater Austin Open/T8

MISC. PGA TOUR STATISTICS 2005 Low Round/Round: 64-FUNAI Classic at Walt Disney World Resort, Career Low Round/Round: 63-2 times, most recent 2003 Valero Texas Open/1 Career Largest Paycheck/Finish: \$432,000-2001 Southern Farm Bureau



Notah Begay III

EXEMPT STATUS: Former Fully-Exempt PGA TOUR Member

FULL NAME: Notah Ryan Begay III

HEIGHT: 5-11 **WEIGHT: 195**

BIRTHDATE: September 14, 1972 BIRTHPLACE: Albuquerque, NM

RESIDENCE: Albuguerque, NM; plays out of Las Campanas

(Santa Fe, NM) **FAMILY:** Wife, Apryl

EDUCATION: Stanford University (1995, Economics) **SPECIAL INTERESTS:** Community outreach

TURNED PROFESSIONAL: 1995

BEST NATIONWIDE TOUR CAREER FINISHES: 2—1998 Lehigh Valley Open, St. Louis Golf Classic, T2—Boise Open, Oregon Classic

PGA TOUR VICTORIES (4): 1999 Reno-Tahoe Open, Michelob Championship at Kingsmill. 2000 FedEx St. Jude Classic, Canon Greater Hartford Open.

PROFESSIONAL CAREER:

Made 11 starts on the PGA TOUR and four starts on the Nationwide Tour in 2005, but failed to post top-25 finishes on either Tour. After finishing No. 129 on the money list in 2004, received a Major Medical Extension for 2005 due to chronic back problems. Did not play after Reno-Tahoe Open in late August. Finished T5 at the 2004 Wachovia Championship, his

NATIONWIDE TOUR CAREER SUMMARY						PLAYOFF RECORD: 0-1				
Year	Events Played	Cuts Made	1st	2nd	3rd	Top 10	Top 25	Earnings	Rank	
1994A	1									
1995	3	1					1	\$2,400	199	
1996	5	1						570	261	
1997	2									
1998	22	15		4		6	11	136,289	10	
2005	4	1						2,423	274	
Total	37	18		4		6	12	141,681		

Notah Begay III (Continued)

best finish since a T5 at the 2003 Honda Classic. One shot back of the lead heading into the final round of the 2004 B.C. Open after opening the tournament with 1-over 73. Fired a final round 69 to finish T3. In 2003, made 30 starts on the PGA TOUR, the most in a season in his career. First top-10 finish came in early March, the T5 at The Honda Classic. Needing to secure TOUR card for 2004 with top-125 finish on money list, jumped from 117th to 103rd with \$105,000 paycheck in Moline, IL. Continued comeback from annular tears of L-4 and L-5 discs in lower back that limited him to 12 events in 2001. Improved from 197th in 2001 to 108th on the TOUR money list in 2002. Made only four cuts in 12 starts in 2001. Attributed lower-back injury to over-exuberance in off-season conditioning, with a two-month rest being the only cure. In 2000, eclipsed first-year earnings, with \$1,819,323, 20th on PGA TOUR official money list. Became the first player to win in backto-back weeks since former Stanford teammate Tiger Woods in 1999. Rebounded from five missed cuts in 10 starts with third career victory, one-stroke win at the FedEx St. Jude Classic. Followed with second consecutive victory and fourth of career, by one stroke over Mark Calcavecchia at Canon Greater Hartford Open. That victory marked his fourth in 12 months. By finishing eighth at PGA Championship, lifted him to eighth place in U.S. team eligibility and into the 2000 Presidents Cup where he compiled a 3-2 record, playing in team matches with Woods. Joined Carlos Franco as rookies with two victories and was nominated for Rookie of the Year honors. First victory and first top 10 on TOUR came at Reno-Tahoe Open, the 23rd start of his career. Became the first Native American to win TOUR event since Rod Curl at 1974 Colonial. Second TOUR victory came at 1999 Michelob Championship at Kingsmill. Birdied final two holes in regulation to force playoff with Tom Byrum. Defeated Byrum with par on second extra hole. In 1998, became first Nationwide Bytuin. Defeated Bytuin with part off second extra fible. In 1996, became first NationWide Tour player to record a 59 in tournament play. The 13-under-par round included a 27 (9-under) on the second nine of his second round at the Dominion Open. Recorded nine birdies and two eagles (one of which was a hole-in-one). Placed 10th on 1998 Nationwide Tour money list and earned exempt status on 1999 PGA TOUR. The 1996 medalist at Canadian Tour Qualifying Tournament. Member of 1995 U.S. Walker Cup team. Member of Stanford's 1994 NCAA Championship team, along with Casey Martin, where he was an All-America selection for third time. Holder of record for lowest 18-hole score in NCAA Championship history with 62 in the second round of the 1994 tournament. Winner of 15 major junior and amateur titles.

Began playing golf at age 6. Father played in a business league while working for the Bureau of Indian Affairs. Would tag along for the twilight, nine-hole competition. In summer would save spare change for bucket of range balls and then asked head pro at Ladera GC near his home if he could work at course for playing privileges. Most successful Native American golfer, with four TOUR victories. Half Navajo, one-quarter San Felipe and onequarter Isleta.

PGA	TOUR CARE	ER SUMMA		PLAYOFF RECORD: 1-0					
Year	Events Played	Cuts Made	1st	2nd	3rd	Top 10	Top 25	Earnings	Rank
1996	1								
1999	29	22	2			2	5	\$1,255,314	31
2000	24	17	2			4	10	1,819,323	20
2001	12	4						100,538	197
2002	26	11			1	3	5	624,026	108
2003	30	15				2	6	565,572	119
2004	23	12			1	2	4	583,537	129
2005	11	4						34,545	236
Total	156	85	4		2	13	30	4,982,854	
COMB	INED ALL-TIME MO	NEY (3 TOURS):						\$5,124,535	

PGA TOUR TOP TOU	RNAMI	ENT	SU	ΜN	IAR	Y
Year	99	00	01	02	03	04
Masters		T37	CUT			
U.S. Open	CUT	22	CUT			
British Open		T20				
PGA		8	CUT			
THE PLAYERS		CUT	CUT	CUT	T56	CUT
TOUR Championship	T15	29				
WGC-NEC Invitational		T17	T31	T52		
WGC-American Express Champ	T46					

CAREER STATISTICS

MISC. NATIONWIDE TOUR STATISTICS Career Low Round/Round: 59-1998

Dominion Open/2 Largest Career Paycheck/Finish: \$29,400-1998 Boise Open/T2

MISC. PGA TOUR STATISTICS Career Low Round/Round: 62-2004 B.C. Largest Career Paycheck/Finish: \$540,000-2000 FedEx St. Jude Classic/1



Brett Bingham

EXEMPT STATUS: 30th Nationwide Tour Qualifier at the

2005 PGA TOUR Qualifying Tournament FULL NAME: Brett Douglas Bingham

HEIGHT: 5-9 WEIGHT: 165

BIRTHDATE: March 10, 1975

BIRTHPLACE: Red Deer, Alberta, Canada

RESIDENCE: Wildomar, CA; plays out of Bear Creek GC

(Murrietta, CA) FAMILY: Wife, Jaimie

EDUCATION: University of Nevada (1998) SPECIAL INTERESTS: Music, hockey **TURNED PROFESSIONAL: 1998**

PROFESSIONAL CAREER:

Will be playing his rookie season on the 2006 Nationwide Tour. Has missed the cut in his only two previous appearances on Tour. Has played on the Canadian Tour the past seven seasons. Earned the Most Improved Player Award on that Tour in 2000. Has also played on the Asian Tour, Australian Tour and the South American Tour.

Lists Wayne Gretzky and Ben Hogan as his heroes. Lists making it to the final stage of the 2005 PGA TOUR National Qualifying Tournament as his biggest thrill in golf. Got his start in golf from his dad. Fantasy is to play in a National Hockey League game.

NAT	IONWIDE TO	UR CAREEF	R SUI	MMA	NRY	P	LAYOFF	RECORD	: 0-0
Year	Events Played	Cuts Made	1st	2nd	3rd	Top 10	Top 25	Earnings	Rank
2001	1								
2003	1								
Total	2								

CAREER STATISTICS

MISC. NATIONWIDE TOUR STATISTICS Career Low Round/Round: 71-2003 Samsung Canadian PGA Championship/1



Jay Don Blake

EXEMPT STATUS: 32nd Nationwide Tour Qualifier at the

2005 PGA TOUR Qualifying Tournament

FULL NAME: Jay Don Blake

HEIGHT: 6-2 **WEIGHT: 180**

BIRTHDATE: October 28, 1958 BIRTHPLACE: St. George, UT

RESIDENCE: St. George, UT

FAMILY: Wife, Marci; Jamie Dawn (10/1/79), Bridgette

(4/11/83), Patrick (9/11/86), Miranda (6/23/98)

EDUCATION: Utah State University

SPECIAL INTERESTS: Drag racing, all sports, hunting, fishing

TURNED PROFESSIONAL: 1981

BEST NATIONWIDE TOUR CAREER FINISH: T18—2005 Preferred Health Systems

BEST 2005 NATIONWIDE TOUR FINISH: T18—Preferred Health Systems Wichita

PGA TOUR VICTORIES (1): 1991 Shearson Lehman Brothers Open.

PROFESSIONAL CAREER:

Spent most of the 2005 season playing on the Nationwide Tour. Made 11 starts and one appearance on the PGA TOUR. Best effort was T18 at the Preferred Health Systems Wichita Open. Finished out of the top 150 (No. 234) and did not post a top-10 for the second straight season on TOUR in 2004. Opening 64 at the 2003 Greater Milwaukee Open was his best round on TOUR since a 64 during the first round of the 2001 Canon Greater Hartford Open. Earned highest finish since a second at the 1998 BellSouth Classic with a third-place finish at the 2002 Sony Open in Hawaii. In 2001, earned a spot in the top 125 for the 15th conact the 2002 Sonly open in Hawaii. In 2001, earned a spick Invited top 125 for the 10th Consecutive year. Only top-10 in 2001 was a T7 in the Buick Invitational. Made the cut in the last five consecutive events to keep his card for 2002. Had four runner-up finishes between 1992 and 1996. Best year of his career came in 1991 when he earned his sole tournament title at Shearson Lehman Brothers Open. Closed with rounds of 67-67 to defeat Bill Sander by two strokes. Had five other top-10s that season and earned \$563,854, 21st on the TOUR money list. Made his only appearance in THE TOUR Championship that year, where he T13. Winner of 1988 Utah State Open.

AMATEUR CAREER:

Named Collegiate Player of the Year in 1981. In 1980, won NCAA Championship as a junior at Utah State and was runner-up the following year.

A drag-racing aficionado, attended National Hot Rod Association driving school in December 1995. A regular competitor, won hot-rod sprint in fall of 1996. Professional drag racer Bob Vandergriff, Jr. has caddied for him. Knew by age 12 he wanted to be a profes-

NAT	NATIONWIDE TOUR CAREER SUMMARY Vear Events Played Cuts Made 1st 2nd 3rd						PLAYOFF RECORD: 0-0					
Year	Events Played	Cuts Made	1st	2nd	3rd	Top 10	Top 25	Earnings	Rank			
2005	11	4					1	\$13,282	171			
Total	11	4					1	\$13,282				

PGA	TOUR CARE	ER SUMMA	\RY			P	LAYOFF	RECORD	0-0
Year	Events Played	Cuts Made	1st	2nd	3rd	Top 10	Top 25	Earnings	Rank
1982	1								
1984	2								
1985	2								
1987	31	19				1	9	\$87,634	106
1988	31	24				2	8	131,937	90
1989	27	16			1	3	9	200,499	71
1990	30	16					8	148,384	106
1991	27	23	1			6	14	563,854	21
1992	24	15		1		4	8	299,298	51
1993	26	15				3	6	202,482	86
1994	25	20		1		2	9	309,351	55
1995	26	17		1		3	9	333,551	54
1996	26	20		1		1	6	347,328	57
1997	28	18				3	10	378,484	65
1998	25	17		1		1	6	405,305	72
1999	29	18				2	6	389,765	102
2000	29	18				3	8	590,109	82
2001	31	20				1	4	436,576	118
2002	34	19			1	1	2	495,066	128
2003	27	10					1	194,293	177
2004	14	4						41,555	234
2005	1								
Total	496	309	1	5	2	36	123	5,555,470	
сомв	INED ALL-TIME MO	NEY (3 TOURS):						\$5,568,752	

PGA TOUR TOP TOURN	AM	ENT	SU	ΜN	IAR	Y							
Year	82	83	84	85	86	87	88	89	90	91	92	93	94
Masters										T27	CUT	T45	
U.S. Open	CUT					T24		T18	CUT		T6	T62	CUT
British Open										T64			
PGA							T25	CUT	WD	T13	T76		T66
THE PLAYERS						CUT	T34	CUT	CUT	T27	T40	WD	T35
TOUR Championship										T13			
Year	95	96	97	98	99	00	01	02	03				
U.S. Open			CUT				CUT	CUT	T64				
PGA	CUT	CUT	CUT	T56		CUT							
THE PLAYERS	CUT	T33	T62	WD	T58	CUT	T50	CUT					

CAREER STATISTICS

2005 NATIONWIDE TOUR STATISTICS
Scoring Average71.90
Driving Distance
Driving Accuracy Percentage62.9%
Greens in Regulation Pct
Putting Average 1.798

MISC. PGA TOUR STATISTICS (N/A) 2005 Low Round/Round: 69-B.C. Open/1 (N/A) Career Low Round/Round: 63-1994 Bell (N/A) Canadian Open/2 (N/A) Career Largest Paycheck/Finish:

(N/A) \$272,000-2002 Sony Open in Hawaii/3

MISC. NATIONWIDE TOUR STATISTICS 2005 Low Round/Round: 66-Lake Erie Charity Classic at Peek 'n Peak Resort/3 Career Low Round/Round: 66-2005 Lake Erie Charity Classic at Peek 'n Peak Resort/3 Career Largest Paycheck/Finish: \$6,413-2005 Preferred Health Systems

Wichita Open/T18



D.J. Brigman

EXEMPT STATUS: 34th Nationwide Tour Qualifier at the

2005 PGA TOUR Qualifying Tournament FULL NAME: David Franklin Brigman, Jr.

HEIGHT: 6-4 **WEIGHT: 190**

BIRTHDATE: May 3, 1976 **BIRTHPLACE:** Clovis, NM

RESIDENCE: Albuquerque, NM; plays out of the University

of New Mexico GC

FAMILY: Wife: Marisa; Delaney Angelina (11/16/01), Sasha

Darlington (9/27/04)

EDUCATION: University of New Mexico (1999, Human

SPECIAL INTERESTS: Skydiving, fishing, cooking, hanging

out with family

TURNED PROFESSIONAL: 1999

NATIONWIDE TOUR VICTORIES (1): 2003 Permian Basin Charity Golf Classic.

BEST PGA TOUR CAREER FINISHES: T11—2004 Shell Houston Open, Bell Canadian

BEST 2005 PGA TOUR FINISHES: T12—FedEx St. Jude Classic; T18—Reno-Tahoe Open; T23—The INTERNATIONAL

PROFESSIONAL CAREER:

Member of the Nationwide Tour from 2002-03. Member of the PGA TOUR 2004-05. Finished No. 177 on the TOUR money list during his sophomore season. T12 at the FedEx St. Jude Classic was his best of three top-25 finishes. Regained TOUR card via T13 finish at 2004 PGA TOUR National Qualifying Tournament. Finished 160th on money list in rookie season in 2004. Had three top-25s in 27 starts, including career-best T11 at both the Shell Houston Open and Bell Canadian Open. Jumped from 32nd to 16th on the 2003 Nationwide Tour by open and ben Carladian Open. Some and in Salt to Total of the 2003 Nation whe four by finishing second at the season-ending Nationwide Tour Championship. Made 15-foot putt on final hole to earn his first PGA TOUR card. A miss would have left him outside the top 20 on the final money list. Collected his first Nationwide Tour win at the 2003 Permian Basin Charity Golf Classic two weeks earlier, which helped him earn spot in season-ending event. Shot a bogey-free, 6-under 66 in the final round to wipe out a three-stroke deficit to Mark Hensby. Won the 2001 Chester's San Antonio Classic on the Hooters Tour by two strokes over current Nationwide Tour member Zoran Zorkic at Olympia Hills.

AMATEUR CAREER:

Winner of the 2000 New Mexico Open and the 1996 and 1998 New Mexico State Amateur titles. Twice named first-team All-Western Athletic Conference. Won the 1998 U.S. Collegiate Golf Championship, thanks to final-round 68 to beat Charles Howell III by one

PERSONAL:

Lists Oprah Winfrey as his hero. Wife is a television news anchor in Albuquerque. Says he washed dishes at local restaurants to pay for his wife's wedding ring. Credits his dad for giving him his start in golf when he would take his children to the golf course to give their mother some free time.

NAT	IONWIDE TO	UR CAREE	PLAYOFF RECORD: 0-0						
Year	Events Played	Cuts Made	1st	2nd	3rd	Top 10	Top 25	Earnings	Rank
1999	1								
2002	19	10				1	3	\$47,098	83
2003	23	9	1	1		3	6	195,941	16
Total	43	19	1	1		4	9	\$243,039	

PGA	PGA TOUR CAREER SUMMARY					PLAYOFF RECORD: 0-0					
Year	Events Played	Cuts Made	1st	2nd	3rd	Top 10	Top 25	Earnings	Rank		
2004	27	12					3	\$356,943	160		
2005	26	12					3	294,849	177		
Total	53	24					6	651,792			
сомв	INED ALL-TIME MO	ONEY (3 TOURS):						\$894,831			

PGA TOUR TOP TOURNAMENT SUMMARY Year U.S. Open

CAREER STATISTICS

MISC. NATIONWIDE TOUR STATISTICS Career Low Round/Round: 65-2 times, most recent 2003 Dayton Open/2 Career Largest Paycheck/Finish: \$81,000-2003 Permian Basin Charity Golf MISC. PGA TOUR STATISTICS 2005 Low Round/Round: 65-Reno-Tahoe Career Low Round/Round: 65-2 times,

most recent 2005 Reno-Tahoe Open/4 Career Largest Paycheck/Finish: \$103,500-2004 Bell Canadian Open/T11



Josh Broadaway

EXEMPT STATUS: 26th Nationwide Tour Qualifier at the

2005 PGA TOUR Qualifying Tournament FULL NAME: Josh Tanner Broadaway

HEIGHT: 6-1 **WEIGHT: 175**

BIRTHDATE: July 14, 1978 BIRTHPLACE: Albany, GA

RESIDENCE: Albany, GA; plays out of Stonebridge G&CC

FAMILY: Wife, Tina; Alexander Thomas

EDUCATION: Troy State University (2000, Marketing)

SPECIAL INTERESTS: Hunting, fishing **TURNED PROFESSIONAL: 2001**

BEST NATIONWIDE TOUR CAREER FINISH: T15—2003 Rheem Classic.

PROFESSIONAL CAREER:

Most recently finished No. 2 on the 2005 Hooters Tour money list, with \$73,379. Among his five top-five finishes was a victory at the Dothan Classic. Played his rookie season on the Nationwide Tour in 2003. Ended the season having made seven cuts in 20 starts, with three top-25 finishes. Concluded the season No. 132 on the money list, with a career-best T15 at

the Rheem Classic coming in his first career start on Tour. Has also played on the Hooters Tour and the DP Tour. Fired a final-round 65 to win the 2002 NGA Arlington Classic. Collected a first-place check worth \$20,000. Finished that year making 13 of 18 cuts and collecting \$48,557. For his efforts, was named Most Improved Player on Tour.

AMATEUR CAREER:

Two-time medalist during college at the Trans-America Athletic Conference Championship.

Josh Broadaway (Continued)

PERSONAL:

Cut the grass at his home course during high school to make extra money. Credits his grand-father for giving him his start in golf. Lists Fred Couples as his hero. Named Albany's Athlete of the Year in 1995 and 1996 for baseball, basketball and golf. Is perhaps best known for playing golf cross-handed and putting left-handed. Began using the unorthodox style of play when he was five years old and says it is a product of playing youth baseball and batting left-handed. Career goal is to become the first cross-handed golfer to win a major championship.

NAT	IONWIDE TO	UR CAREER	SUI	MMA	NRY	P	LAYOFF	RECORD	0-0
Year	Events Played	Cuts Made	1st	2nd	3rd	Top 10	Top 25	Earnings	Rank
2003	20	7					3	\$23,729	132
Total	20	7					3	23,729	
COMB	INED ALL-TIME MO	ONEY (3 TOURS):						\$23,729	

CAREER STATISTICS

MISC. NATIONWIDE TOUR STATISTICS

Career Low Round/Round: 65-2003 Preferred Health Systems Wichita Open/3 Career Largest Paycheck/Finish: \$7,838-2003 Rheem Classic/T15



Andrew Buckle

EXEMPT STATUS: 14th Nationwide Tour Qualifier at the

2005 PGA TOUR Qualifying Tournament FULL NAME: Andrew Nicholas Buckle

HEIGHT: 5-9 **WEIGHT: 180**

BIRTHDATE: September 24, 1982

BIRTHPLACE: Brisbane, Queensland, Australia

RESIDENCE: Brisbane, Queensland, Australia

FAMILY: Single

SPECIAL INTERESTS: Movies **TURNED PROFESSIONAL: 2002**

BEST NATIONWIDE TOUR CAREER FINISH: T30—2003 Jacob's Creek Open.

PROFESSIONAL CAREER:

Will be playing his rookie season on the Nationwide Tour in 2006. All six starts on Tour have come Down Under, with a T30 at the 2003 Jacob's Creek Open his career-best outing. Missed the cut at the 2004 British Open, his only career start on the PGA TOUR. Winner of the 2005 SK Telecom Open on the Asian Tour.

AMATEUR CAREER:

Winner of the 2001 Australian Amateur Championship and the 2002 Queensland Amateur.

Lists Greg Norman as his hero. Using a cut-down putter, got his start in golf by following his older brother to golf clinics.

NATIONWIDE TOUR CAREER SUMMARY							PLAYOFF RECORD: 0-0					
Year	Events Played	Cuts Made	1st	2nd	3rd	Top 10	Top 25	Earnings	Rank			
2003	2	1						\$4,000	249			
2004	2	1						1,618	328			
2005	2											
Total	6	2						\$5,618				

PGA TOUR CAREER SUMMARY							PLAYOFF RECORD: 0-0				
Year	Events Played	Cuts Made	1st	2nd	3rd	Top 10	Top 25	Earnings	Rank		
2004	1										
Total	1										
COMB	INED ALL-TIME MO			\$5,618							

Year	04		
British Open	CUT		
CAREER STA	TISTICS		
2005 NATIONWIDE TO Scoring Average		(N/A)	Career Largest Paycheck/Finish: \$4,000–2003 Jacob's Creek Open/T30
MISC. NATIONWIDE			MISC. PGA TOUR STATISTICS
2005 Low Round/Ro Zealand PGA Champid			Career Low Round/Round: 76–2004 Britis Open/1



Jason Buha (BUE-ha)

EXEMPT STATUS: 39th Nationwide Tour Qualifier at the

2005 PGA TOUR Qualifying Tournament

FULL NAME: Jason Paul Buha

HEIGHT: 6-0 **WEIGHT: 170**

BIRTHDATE: February 6, 1975 BIRTHPLACE: Dearborn, MI

RESIDENCE: Birmingham, AL.; plays out of Shoal Creek GC FAMILY: Wife, Ashley; Claire Elizabeth (2/12/03), Laura Burr (12/8/05)

EDUCATION: Duke University (1997, Economics) SPECIAL INTERESTS: Fishing, hunting, skiing, reading

TURNED PROFESSIONAL: 1997

NATIONWIDE TOUR VICTORIES (1): 2002 Dayton Open. BEST 2005 NATIONWIDE TOUR FINISH: T15—Canadian PGA Championship BEST PGA TOUR CAREER FINISH: T18—2000 Canon Greater Hartford Open.

PROFESSIONAL CAREER:

Member of the Nationwide Tour in 2001-02 and 2004-05. Member of the PGA TOUR in 2000 and 2003. Made the cut in nine of 28 starts on Tour in 2005, with a T15 at the Canadian PGA Championship his only top-25 finish. Made the cut in 19 of 30 events on Tour in 2004, finishing inside the top 25 in nine of those starts. Ranked No. 33 on the final money list, with \$162,115. Had two runner-up finishes among his five top-10 finishes. Was a member of a four-man playoff eventually won by Chris Anderson on the eighth extra hole at the SAS Carolina Classic. Was also T2 at the Virginia Beach Open, four strokes behind champion James Driscoll. Made the cut in seven of 25 events on the 2003 PGA TOUR, with a T27 at the Reno-Tahoe Open his best result. Earned return trip to the PGA TOUR in 2003 via his 11th-place finish on the 2002 Nationwide Tour money list. Picked up first career win at the Dayton Open. Finished 23-under for a three-stroke victory. Shot a course-record, 10-under 62 in the first round of the Arkansas Classic, tying the mark for the best opening round on the 2002 Nationwide Tour. Hit just 13 greens in regulation but one-putted 12 holes in a row. Made the cut in 16 of 25 events, with four top-10s and nine top-25s during his rookie season in 2001. Had his best finish at the Siouxland Open, where he T4, three strokes back of winner Pat Bates. Member of PGA TOUR in 2000. Recorded four rounds in the 60s at the Canon Greater Hartford Open for a T18 finish, his best of the season. Other two top-25s came in the last two weeks of the season—T24 at the National Car Rental Golf Classic at Walt Disney World Resort and T20 at the Southern Farm Bureau Classic. Finished T16 at the 2000 Richmond Open in his only appearance on the Nationwide Tour. Earned his first TOUR card by virtue of his T34 finish at the 1999 PGA TOUR National Qualifying Tournament. Played on the Hooters Tour in 1999, winning the Hooters Classic.

AMATEUR CAREER:

Earned Second Team All-American honors in 1996-97 at Duke University.

Began interest in golf at age 6 when he would hit balls at the driving range with his father.

NAT	IONWIDE TO	UR CAREEF	PLAYOFF RECORD: 0-1						
Year	Events Played	Cuts Made	1st	2nd	3rd	Top 10	Top 25	Earnings	Rank
2000	1	1					1	\$6,200	192
2001	25	16				4	9	115,527	39
2002	26	17	1		1	7	9	204,938	11
2003	3	1							
2004	30	19		2		5	9	162,115	33
2005	28	9					1	28,283	128
Total	113	63	1	2	1	16	29	\$517,063	

PGA TOUR CAREER SUMMARY							PLAYOFF RECORD: 0-0				
Year	Events Played	Cuts Made	1st	2nd	3rd	Top 10	Top 25	Earnings	Rank		
2000	29	12					3	\$153,862	175		
2003	25	7						72,833	218		
Total	54	19					3	226,696			
СОМВ	COMBINED ALL-TIME MONEY (3 TOURS):							\$743,759			

PGA TOUR T	OP TOURNAMENT SUMMARY	
Vear	M	

Year	00	
Year U.S. Open	CUT	

CAREER STATISTICS

2005 NATIONWIDE TOUR STATISTICS Scoring Average

Driving Distance Driving Accuracy Percentage ...63.1% (85) (103)

MISC. NATIONWIDE TOUR STATISTICS

2005 Low Round/Round: 65—Canadian PGA Championship/1 Career Low Round/Round: 62-2002

Arkansas Classic/1

Career Largest Paycheck/Finish: \$76,500-2002 Dayton Open/1

MISC. PGA TOUR STATISTICS

Career Low Round/Round: 65-2000 Air Canada Championship/1

Career Largest Paycheck/Finish: \$34,080-2000 Canon Greater Hartford

Open/T18



Bob Burns

EXEMPT STATUS: Former Fully-Exempt PGA TOUR Member

FULL NAME: Robert Donald Burns

HEIGHT: 5-8 WEIGHT: 165

BIRTHDATE: April 5, 1968 BIRTHPLACE: Mission Hills, CA RESIDENCE: Valencia, CA

FAMILY: Wife, Jayme Lynn; Charles James (6/28/03),

Madelyn Rae (4/14/05)

EDUCATION: California State University-Northridge **SPECIAL INTERESTS:** Beer brewing, architecture, outdoors.

NHRA, classic cars and engines

NATIONWIDE TOUR VICTORIES (2): 1998 Dominion Open, TOUR Championship. PGA TOUR VICTORIES (1): 2002 Disney Golf Classic.

PROFESSIONAL CAREER:

Most recently made the cut in five of 15 starts on the 2005 PGA TOUR, with a T46 at the Chrysler Classic of Tucson his best outing. Made only 13 cuts in 30 PGA TOUR starts in 2004. Earned T10 at 2004 PLAYERS Championship, first top-10 since capturing the 2003 Disney Golf Classic. Improved his position on the season money list with his T11 finish at the 2004 84 LUMBER Classic in late September. Moved from No. 127 to No. 112. Missed the cut in three of his last four starts and dropped to No. 130 on the final money list. Had a sub-par year in 2003, slipping from 51st on the money list to 158th. Made 28 starts, with best effort of the season coming at the John Deere Classic in September, a T21. Recorded the first hole-in-one of the 2003 PGA TOUR season, acing the 176-yard fourth hole with a 6-iron at the TPC of Scottsdale. It was the third of his TOUR career. Won for the first time and earned over \$1 million in a single season in 2002. Became the 14th first-time winner of the Disney Golf Classic, where he held off 54-hole leader Chris DiMarco by one stroke and Tiger Woods by two. Entered the week of Disney in a precarious position on the TOUR official money list at No. 118. Held a share of the lead with Hidemichi Tanaka and Jeff Sluman after opening with a 9-under-par 63. Entered final round two strokes off the lead, but fired a bogey-free 65. With a career-best paycheck of \$666,000, moved from No. 118 to No. 49 on the money list, with \$1,199,802, more than he has earned in his five previous years on the PGA TOUR (\$1,119,649). Also jumped from 240th to 98th in the Official World Golf Ranking. Was T3 at the 2002 Kemper Insurance Open. Finished T2 at 2001 PGA TOUR National Qualifying Tournament to improve his position for the 2002 season. One of only two players to card six consecutive rounds in the 60s. In 2000, earned \$391,075, 125th on the money list, with two top-10s and four top-25s. Had two top-25s and failed to regain exempt status in 1999, finishing 177th on the PGA TOUR money list. Earned exempt status for 2000 by virtue of 26th-place finish at 1999 PGA TOUR National Qualifying Tournament. Led Nationwide Tour in earnings, with \$178,664 in 1998. Captured two events, the 1998 Dominion Open and 1998 Tour Championship on his way to earning Nationwide Tour Player of the Year honors. In 1997, did not compete on either Tour. Member of the Nationwide Tour in 1996, finishing No. 63 on the money list. One of eight players to miss 1996 PGA TOUR card by single stroke at 1995 National Qualifying Tournament. First qualified for the PGA TOUR by T11 in 1993 National Qualifying Tournament, after having finished 31st on the Nationwide Tour money list in 1992 and 1993.

AMATEUR CAREER:

Winner of 1990 NCAA Division II championship and was an All-American selection that

PERSONAL:

First year on PGA TOUR got off to rocky start when his home in Northridge, CA, was near the epicenter of massive earthquake in January 1994.

NAT	IONWIDE TO	UR CAREEF	PLAYOFF RECORD: 0-0						
Year	Events Played	Cuts Made	1st	2nd	3rd	Top 10	Top 25	Earnings	Rank
1991	2	1					1	\$893	240
1992	25	16		1	1	3	10	44,919	31
1993	28	19		1	1	4	9	51,029	31
1994	1	1				1	1	3,971	149
1996	23	16				3	5	31,353	63
1998	23	20	2	1	1	4	15	178,664	1
Total	102	73	2	3	3	15	41	310,829	

PGA	TOUR CARE	ER SUMMA	PLAYOFF RECORD: 0-0						
Year	Events Played	Cuts Made	1st	2nd	3rd	Top 10	Top 25	Earnings	Rank
1992	1								
1994	24	12				3	6	\$178,168	101
1995	31	11					1	59,243	191
1999	31	14					2	138,118	177
2000	29	16				2	4	391,075	125
2001	29	16				1	5	353,046	135
2002	30	19	1		1	2	5	1,199,802	51
2003	28	15					1	293,974	158
2004	30	13				1	4	581,421	130
2005	15	5						44,407	231
Total	248	121	1		1	9	28	3,239,253	
COMBINED ALL-TIME MONEY (3 TOURS):								\$3,550,082	

PGA TOUR TOP TOURNAMENT SUMMARY													
Year	92	93	94	95	96	97	98	99	00	01	02	03	04
U.S. Open	CUT			T51				T66				CUT	
PGA												67	
THE PLAYERS				CUT						CUT		T66	T10
WGC-NEC Invitational												T77	

CAREER STATISTICS

MISC. NATIONWIDE TOUR STATISTICS Career Low Round/Round: 64-3 times, most recent 1998 Hershey Open/3
Largest Career Paycheck/Finish: \$63,000-1998 TOUR Championship/1

MISC. PGA TOUR STATISTICS Career Low Round/Round: 63-2 times, most recent 2004 Bob Hope Chrysler Classic/3 Largest Career Paycheck/Finish: \$666,000-2002 Disney Golf Classic/1



EXEMPT STATUS: 7th Nationwide Tour Qualifier at the 2005

PGA TOUR Qualifying Tournament **FULL NAME:** Jeffrey Jacob Burns

HEIGHT: 6-5 **WEIGHT:** 218

BIRTHDATE: September 9, 1974 **BIRTHPLACE:** Dallas, TX

RESIDENCE: San Antonio, TX; plays out of Oak Hills CC

FAMILY: Single

EDUCATION: University of Houston (1998,

Finance/Marketing)

SPECIAL INTERESTS: Hunting, fishing TURNED PROFESSIONAL: 1998

BEST NATIONWIDE TOUR CAREER FINISH: T17—2005 Northeast Pennsylvania Classic

BEST 2005 NATIONWIDE TOUR FINISHES: T17—Northeast Pennsylvania Classic; T19—Cleveland Open.

PROFESSIONAL CAREER:

Member of Nationwide Tour in 2005, where he finished 145th on money list. Career-best T17 was posted at the Northeast Pennsylvania Classic. Missed the cut at the 2003 Omaha Classic in his only previous start on the Nationwide Tour. Only PGA TOUR start resulted in a missed cut at the 2001 Shell Houston Open. Has seen action on tours all around the world, including Hooters Tour, Golden Bear Tour, Asian PGA Tour, Tight Lies Tour, South American Tour and the European Challenge Tour. Won a tournament on the Golden Bear Tour in 1999. Played on the Asian PGA Tour from 2000-02. Won an 11-man playoff for the final spot at the 2000 Asian PGA Tour Qualifying Tournament.

PFRSONAL:

Lists caddying as a college student for Butch Harmon at the Claude Harmon Invitational, an event which also featured Davis Love III and former President George Bush, as one of his biggest thrills in golf. Lists his parents as his heroes. Got his start in golf at the age of 16 when he decided to use a set of clubs his brother-in-law had stored in the closet. Enjoys king and red fishing in Alaska.

NATIONWIDE TOUR CAREER SUMMARY							PLAYOFF RECORD: 0-0				
Year	Events Played	Cuts Made	1st	2nd	3rd	Top 10	Top 25	Earnings	Rank		
2003	1										
2005	15	7					2	\$21,521	145		
Total	16	7					2	\$21,521			

PGA TOUR CAREER SUMMARY							PLAYOFF RECORD: 0-0				
Year	Events Played	Cuts Made	1st	2nd	3rd	Top 10	Top 25	Earnings	Rank		
2001	1										
Total	1										
COMBINED ALL-TIME MONEY (3 TOURS):								\$21,521			

CAREER STATISTICS

2005 NATIONWIDE TOUR STATISTICS	
Scoring Average71.70	(103
Driving Distance	(2
Driving Accuracy Percentage66.4%	(5
Greens in Regulation Pct 67.8%	(5)
Putting Average	(13

MISC. NATIONWIDE TOUR STATISTICS 2005 Low Round/Round: 67–2 times, most recent Cleveland Open/2

Career Low Round/Round: 67–2 times, 33) most recent 2005 Cleveland Open/2 21) Career Largest Paycheck/Finish: 51) \$5,889–2005 Northeast Pennsylvania

0) Classic/T17

MISC. PGA TOUR STATISTICS
Career Low Round/Round: 76–2001 Shell
Houston Open/2



Roberto Coceres (coh-SEAR-us)

EXEMPT STATUS: 27th Nationwide Tour Qualifier at the 2005 PGA TOUR Qualifying Tournament

FULL NAME: Roberto Coceres

HEIGHT: 6-2 WEIGHT: 210

BIRTHDATE: June 7, 1966

BIRTHPLACE: Resistencia, Chaco, Argentina

RESIDENCE: Buenos Aires, Argentina **FAMILY**: Children, Matias, Renzo

SPECIAL INTERESTS: Fishing, listening to Latin music

TURNED PROFESSIONAL: 1988

PROFESSIONAL CAREER:

Will be playing his rookie season on the 2006 Nationwide Tour. Has played previously on the Tour of the Americas. Had his best season on that Tour in 2001 when he finished No. 9 on the Order of Merit. Among his three top-10 finishes was his first career win at the TLA Players Championship. Also played on the PGA Argentina Tour.

PERSONAL

Says winning gives him the biggest thrill in golf. Got his start in golf caddying. Brother of PGA TOUR member Jose Coceres.

PGA	TOUR CARE		PLAYOFF RECORD: 0-0						
Year	Events Played	Cuts Made	1st	2nd	3rd	Top 10	Top 25	Earnings	Rank
2005	1								
Total	1								

CAREER STATISTICS

MISC. PGA TOUR STATISTICS
Career Low Round/Round: 71–2005 FedEx 2005 Low Round/Round: 71–FedEx St. Jude Classic/2
Classic/2



Russ Cochran

EXEMPT STATUS: Special Members/Medical

FULL NAME: Russell Earl Cochran

HEIGHT: 6-0 **WEIGHT: 190**

BIRTHDATE: October 31, 1958 BIRTHPLACE: Paducah, KY RESIDENCE: Paducah, KY

FAMILY: Wife, Jackie; Ryan (9/4/83), Reed (9/29/85), Case

(4/5/89), Kelly Marie (2/21/92) **EDUCATION:** University of Kentucky **SPECIAL INTERESTS:** Basketball **TURNED PROFESSIONAL: 1979**

BEST NATIONWIDE TOUR CAREER FINISH: T3—2003 Chitimacha Louisiana Open. PGA TOUR VICTORIES (1): 1991 Centel Western Open.

PROFESSIONAL CAREER:

Finished outside the top 150 (No. 194) on the 2004 PGA TOUR money list for the third consecutive season. Best finishes were T24s at the Nissan Open and Ford Championship at Doral. Earned his PGA TOUR card for the third time via Q-school with a T16 finish at the 2003 tournament. Also qualified in 2001 and 1982. Made the cut in 11 of 16 events on the 2003 Nationwide Tour. Finished the season No. 69 on the money list, with \$72,505. Posted five top-25 finishes, including two trips inside the top-10—T3 at the Chitimacha Louisiana Open and solo eighth at the Virginia Beach Open. Made the cut in two of four events on the 2003 PGA TOUR, with a T10 at the Southern Farm Bureau Classic his best showing. Finished outside the top 125 for consecutive seasons for the first time in his 20-year career, placing No. 179 on the 2002 PGA TOUR money list, with \$176,111. Made the cut in exactblacking No. 17 of the 24 tournaments he played in, including one top-25 finish at the Touchstone Energy Tucson Open (T6). T10 at 2001 Qualifying School, aided by final-round 64, to keep TOUR card for 2002. Lone top-10 in 2001 came at the Buick Classic at Westchester CC, a T8. In 1999, rallied to keep his exempt status with three top-10 finishes in last nine starts and closed the deal with a T9 at Southern Farm Bureau Classic. After finishing outside top 125 for first time in career in 1995, returned to form in 1996. Held two-stroke lead over Mark Brooks and Vijay Singh through 54 holes at 1996 PGA Championship. Home-state vic-Mark Brooks and Vijay Singh through 54 holes at 1996 PGA Championship. Home-state victory eluded him as he shot final-round 77 to finish T17, five strokes out of Brooks-Kenny Perry playoff. Runner-up at CVS Charity Classic that year, three strokes behind John Cook. Won two Tournament Players Series events in 1983—Magnolia Classic and Greater Baltimore Open—and was TPS leading money winner that year, which earned him TOUR exemption in 1984. After losing playoff at unofficial Deposit Guaranty Golf Classic in 1991, earned first PGA TOUR victory at 1991 Centel Western Open. Trailed Greg Norman by five strokes with eight holes to play. Was 2-under par down the stretch, while Norman played final nine in 40, and earned two-stroke victory to join Bob Charles, Sam Adams, Ernie Gonzalez, Mike Weir, Phil Mickelson and Steve Flesch as left-handed TOUR winners. Entered final round of 1991 TOUR Championship tied with Craig Stadler and remained tied after each shot 71. Stadler won playoff with birdie on second extra hole at Pinehurst No. 2. The \$216,000 runner-up check was largest of his career.

PERSONAL:

Avid University of Kentucky basketball fan. Started playing with ladies' clubs because he couldn't find any other left-handed clubs. Son, Ryan, scored hole-in-one at age 6, one of youngest ever to record ace. Ryan shot 67 in Monday qualifier for 1998 FedEx St. Jude Classic, missing playoff for final tournament spot by one stroke. Also a left-hander, Ryan is on a golf scholarship at the University of Florida.

NAT	ONWIDE TO	UR CAREEF	R SUI	MMA	NRY	PI	LAYOFF	RECORD:	0-0
Year	Events Played	Cuts Made	1st	2nd	3rd	Top 10	Top 25	Earnings	Rank
2003	16	11			1	2	5	\$72,505	69
Total	16	11			1	2	5	\$72,505	

Year	Events Played	Cuts Made	1st	2nd	3rd	Top 10	Top 25	Earnings	Rank
1981	3	1					1	\$1,307	254
1983	18	6						7,968	188
1984	30	24		1		4	12	133,342	51
1985	27	14			1	3	5	87,331	87
1986	33	20		1		2	10	89,817	92
1987	33	22		1		3	7	148,110	74
1988	33	20				4	9	148,960	80
1989	29	16				2	6	132,678	107
1990	31	17			1	2	8	230,278	65
1991	30	21	1	2	1	6	12	684,851	10
1992	29	21			1	5	11	326,290	46
1993	27	19		1		2	9	293,868	59
1994	28	20				4	6	239,827	77
1995	26	16				1	4	145,663	131
1996	28	14		1		2	10	330,183	62
1997	30	23		1		5	8	470,929	46
1998	27	18				3	8	332,889	91
1999	30	14				3	5	314,423	129
2000	25	11				4	8	583,605	83
2001	24	16				1	4	362,556	134
2002	24	12				1	1	176,111	179
2003	4	2				1	1	103,400	207
2004	25	8					2	185,108	194
Total	594	355	1	8	4	58	147	5,529,494	

PGA TOUR TOP TOURNAMENT SUMMARY													
Year	84	85	86	87	88	89	90	91	92	93	94	95	96
Masters									CUT	T21	T33		
U.S. Open				T66			CUT		T33	CUT			
British Open									T28				
PGA	T10	CUT		T28	CUT	CUT	CUT	CUT	T7	T44	CUT		T17
THE PLAYERS	T44	CUT	CUT	60	CUT	CUT	CUT	WD	T49	27	T69	CUT	
TOUR Championship								2					
Year	97	98	99	00	01								
U.S. Open	CUT												
PGA	T61	T34		CUT									
THE PLAYERS	T10	CUT	T71	T61	CUT								

CAREER STATISTICS

MISC. NATIONWIDE TOUR STATISTICS Career Low Round/Round: 66-2 times, most recent 2003 Miccosukee Championship/1 Career Largest Paycheck/Finish: \$27,550-2003 Chitimacha Louisiana Open/T3

MISC. PGA TOUR STATISTICS 2004 Low Round/Round: 66-2 times, most recent Ford Championship at Doral/3 Career Low Round/Round: 63-1991 Deposit Guaranty Golf Classic/4 Career Largest Paycheck/Finish: \$216,000—1991 THE TOUR Championship/2





Chad Collins

EXEMPT STATUS: 2005 Tournament Winner

FULL NAME: Chad Steven Collins

HEIGHT: 5-8 WEIGHT: 160

BIRTHDATE: September 20, 1978 BIRTHPLACE: Indianapolis, IN

RESIDENCE: Cloverdale, IN; plays out of Clover Meadows

FAMILY: Single

EDUCATION: Methodist College (2001, Business

Administration)

SPECIAL INTERESTS: Fishing, hunting, working out

TURNED PROFESSIONAL: 2001

NATIONWIDE TOUR VICTORIES (1): 2005 Henrico County Open.

BEST 2005 NATIONWIDE TOUR FINISHES: 1—Henrico County Open; T6—Virginia Beach Open; T10—Nationwide Tour Championship.

PROFESSIONAL CAREER:

Played his rookie season on the 2005 Nationwide Tour. Made the cut in 15 of 25 starts, with three top-10 finishes. After missing his first two cuts of the season, came back strong with a streak of five made cuts that included a then-career-best T6 finish at the Virginia Beach Open. After missing the cut the following week at the Rheem Classic, claimed his first Tour win at the Henrico County Open. Fired all four rounds in the 60s (65-69-66-67) to finish 21under and two strokes clear of Tom Scherrer. Began the final round in a three-way tie with Scherrer and Camilo Villegas but made birdies in five of his first six holes to take control of the tournament. Collected a career-best \$81,000. Six straight birdies on Nos. 5-10 during the first round of the Cox Classic was the Tour's second-best birdie streak of the season. Last of three top-10s came in the season-ending Nationwide Tour Championship (T10). Had seen limited Tour action prior to 2005, making the cut in five of seven career starts. Made the cut in four of five starts in 2004, earning \$31,150 and the No. 119 spot on the final partial parti money list. Posted a career-best T10 at the Cox Classic in his first start of the season. Came back the next week with a T11 at the Price Cutter Charity Championship. Member of the Hooters Tour from 2002-04. Finished No. 7 on the 2002 money list to earn Rookie of the Year honors. Notched his first victory at the First City Championship in Savannah, GA. Finished a career-best third on the 2003 money list, with a repeat win at the First City Championship.

AMATEUR CAREER:

Three-time NCAA Division III individual champion at Methodist College. Winner of the 2000 Indiana State Amateur Championship.

PERSONAL:

Lists making it to the final stage of the 2004 PGA TOUR Qualifying Tournament and winning his first professional tournament as his biggest thrills in golf. Lists his parents and Ben Hogan as his heroes. Got his start in golf from his dad at the age of 1.

NAT	IONWIDE TO	UR CAREEF	Pl	LAYOFF	RECORD	: 0-0			
Year	Events Played	Cuts Made	1st	2nd	3rd	Top 10	Top 25	Earnings	Rank
2001	1	1						\$2,841	230
2002	1								
2004	5	4				1	2	31,150	119
2005	25	15	1			3	5	152,795	31
Total	32	20	1			4	7	186,786	
COMB	INED ALL-TIME MO	NEY (3 TOURS):			\$186,786				

CAREER STATISTICS

2005 NATIONWIDE TOUR STATISTICS
Scoring Average70.90
Driving Distance283.9
Driving Accuracy Percentage63.8%
Greens in Regulation Pct 64.5%
Putting Average 1.760

MISC. NATIONWIDE TOUR STATISTICS

- (40) 2005 Low Round/Round: 63-Cox Classic/1 (123) Career Low Round/Round: 63-2005 Cox
- (77) Classic/1
- (117) Career Largest Paycheck/Finish: (17) \$81,000-2005 Henrico County Open/1

Keoke Cotner (key-OH-key)

EXEMPT STATUS: 57th on the 2005 Nationwide Tour money

FULL NAME: Keoke Cotner

HEIGHT: 5-10 **WEIGHT: 185**

BIRTHDATE: July 11, 1971 BIRTHPLACE: Cordoba, Mexico RESIDENCE: Bedford, TX; plays out of the Diamond Oaks CC

(Fort Worth, TX); Lake Park GC (Lewisville, TX)

FAMILY: Wife, Tisha; Kassidy (3/5/01), Kelson (5/5/04) **EDUCATION:** University of North Texas (1994, Business) **SPECIAL INTERESTS:** Playing with his daughter, traveling,

fishing, sailing

TURNED PROFESSIONAL: 1994

NATIONWIDE TOUR VICTORIES (1): 2000 Oregon Classic.

BEST 2005 NATIONWIDE TOUR FINISHES: 2—Cleveland Open; T6—Permian Basin Charity Golf Classic

BEST PGA TOUR CAREER FINISH: T21—1998 United Airlines Hawaiian Open.

PROFESSIONAL CAREER:

Member of the Nationwide Tour in 2000-05. Made the cut in 13 of 29 starts during the 2005 Nationwide Tour season, with two top-10 finishes. Ended the year No. 57 on the money list, with \$99,198. Made the cut in just six of his first 20 starts of the year, with T28 finishes at

the Jacob's Creek Open Championship and the Northeast Pennsylvania Classic his best outings. Cracked the top 10 for the first time with a runner-up finish at the Cleveland Open. After opening the tournament with an even-par 71, bounced back in impressive fashion with rounds of 69-68-65 to finish three shots behind tournament winner Andrew Johnson. Final top-10 came in the final full-field event of the year, finishing T6 at the Permian Basin Charity Golf Classic. Made the cut in 13 of 24 starts on the 2004 Nationwide Tour, including four top-25 finishes. Concluded the season ranked No. 64 on the money list, with \$89,496. Only top-10 finish came at the Rheem Classic. Rounds of 65-65-70-67 led to a 13-under-par 267 and a solo-second-place finish, two strokes behind winner Franklin Langham. Made the cut in 15 of 28 events on the 2003 Nationwide Tour. Finished the season No. 68 on the final money list, with \$72,611. Was inside the top 25 five times, with a T4 at the Price Cutter Charity

Keoke Cotner (Continued)

Championship his only top-10 of the season. Shot rounds of 67-70-66-66 to finish at 19under-par 269, two shots behind Tom Carter's winning score. Played in 27 of the 28 events on the 2002 Nationwide Tour. Placed 25th on the final money list, with \$144,816. Notched 10 top-25 finishes and made the cut in 15 of 27 events. Four top-10 finishes included season-best T2 at the Preferred Health Systems Wichita Open. Missed the cut in his only appearance on the PGA TOUR in 2002 at the Sony Open in Hawaii. Made the cut in 14 of 26 events in 2001, with three top-10s. Was runner-up at the Monterrey Open to begin the season. Was T2 at the Knoxville Open, closing with weekend rounds of 66-65. Won the 2000 Oregon Classic during his rookie season on Tour. Tied for 14th after an opening-round 69 at Shadow Hills CC. Was five strokes back of Todd Barranger after 36 holes. Took the lead for good with a third-round 65 and held on for a two-stroke victory over Jody Bellflower. Jumped from 43rd to T21 after shooting a 66 in the last round of the 1998 United Airlines Hawaiian Open on PGA TOUR, his only made cut in two career PGA TOUR appearances.

His father, who is Scottish-Irish and worked as a sugarcane factory engineer, served in the Korean War. His mother, who is Hawaiian-Chinese, is a former winner of the Miss Kauai contest. Brother, Kawika, played on the PGA TOUR in 1995 and the Nationwide Tour in 1996. Cites Tom Watson as his hero.

NAT	IONWIDE TO	UR CAREEF	NRY	PLAYOFF RECORD: 0-0					
Year	Events Played	Cuts Made	1st	2nd	3rd	Top 10	Top 25	Earnings	Rank
1996	3	1						\$560	265
1998	2	1					1	2,025	201
2000	20	10	1			3	4	117,643	42
2001	26	14		2		3	8	143,317	27
2002	27	15		1		4	10	144,816	25
2003	28	15				1	5	72,611	68
2004	24	13		1		1	4	89,496	64
2005	29	13		1		2	3	99,198	57
Total	159	82	1	5		14	35	\$669,667	

PGA	TOUR CARE	ER SUMMA	PLAYOFF RECORD: 0-0						
Year	Events Played	Cuts Made	1st	2nd	3rd	Top 10	Top 25	Earnings	Rank
1998	1	1					1	\$18,000	250
2002	1								
Total	2	1					1	\$18,000	
СОМВ	INED ALL-TIME MO	ONEY (3 TOURS):						\$687,667	

CAREER STATISTICS

2005 NATIONWIDE TOUR STATISTICS
Scoring Average71.62
Driving Distance
Driving Accuracy Percentage64.7%
Greens in Regulation Pct
Putting Average 1.793

MISC. NATIONWIDE TOUR STATISTICS 2005 Low Round/Round: 64-Northeast Pennsylvania Classic/3

Career Low Round/Round: 64-5 times, most recent 2005 Northeast Pennsylvania Classic/3

Career Largest Paycheck/Finish: (97) \$72,000-2000 Oregon Classic/1

(115)

(67) MISC. PGA TOUR STATISTICS (132) Career Low Round/Round: 67–1998 United Airlines Hawaiian Open/3

Career Largest Paycheck/Finish: \$18,000-1998 United Airlines Hawaiian Open/T21



Joe Daley

EXEMPT STATUS: 2005 Tournament Winner

FULL NAME: Joe Dalev

HEIGHT: 6-3 **WEIGHT: 159**

BIRTHDATE: October 30, 1960 BIRTHPLACE: Chestnut Hill, PA RESIDENCE: Scottsdale, AZ

FAMILY: Wife, Carol

EDUCATION: Old Dominion University (1983, Finance) SPECIAL INTERESTS: History, fly fishing, hunting

TURNED PROFESSIONAL: 1991

NATIONWIDE TOUR VICTORIES (2): 1997 Louisiana Open. 2005 Preferred Health Systems Wichita Open.

BEST 2005 NATIONWIDE TOUR FINISHES: 1—Preferred Health Systems Wichita Open; T2—Chattanooga Classic; T4—Northeast Pennsylvania Classic; T10—Permian Basin Charity Golf Classic

BEST PGA TOUR CAREER FINISH: T6—1996 B.C. Open.

PROFESSIONAL CAREER:

Member of the PGA TOUR in 1996 and 1998 and the Nationwide Tour in 1997, 1999-2002 and 2004-05. Made the cut in 14 of 20 events on the 2005 Nationwide Tour, with four top-10 and eight top-25 finishes. Finished the season No. 24 on the money list, with \$188,073. Claimed second career title with a win at the Preferred Health Systems Wichita Open. Finished the tournament in a tie with Shane Bertsch at 16-under-par 268 and then defeated his good friend with a birdie-4 on the first extra hole. Collected a career-best \$85,500 with the victory to move to the No. 10 spot on the money list at the time. Rounds of 68-68-64-66 led to a 22-under-par 266 finish at the Chattanooga Classic, placing him in a four-man playoff with Jason Schultz, Scott Weatherly and Jerry Smith. With the latter two players eliminated, made it all the way to the sixth extra hole before falling to Schultz. Collected \$33,600 for the runner-up finish. Returned to the Nationwide Tour in 2004 after sitting out the 2003 season with a neck injury. Made the cut in seven of 16 starts on Tour that year, with a best finish of T14 at the Preferred Health Systems Wichita Open, one of two top-25 finishes. Finished No. 64 on the 2002 Nationwide Tour, with \$71,792. Made the cut in 14 of 26 tournaments, with a T4 at the Permian Basin Open his top finish. Made the cut in 14 of

24 events in 2001, with three top-10s. Finished a season-best T2 at the Knoxville Open. Made 18 of 22 cuts in 2000, including his last nine. Used back-to-back 69s in the final rounds of the Hershey Open to move from T22 to T3. Monday-qualified at Shreveport Open and jumped from 20th to fourth with a final-round 65. Recorded a hole-in-one on hole No. 17 during the fourth round of the Monterey Peninsula Classic. Had three top-10s in 1999, including a season-best T4 at the Mississippi Gulf Coast Open. Wire-to-wire winner at rainshortened 1997 Louisiana Open. Opened with a 10-under-par 62 to tie Le Triomphe CC course record and lead by two. That 62 was the low start by a winner on the 1997 Tour. Was the first wire-to-wire winner of a 54-hole Tour event since Keith Fergus at the 1994 Panama City Beach Classic. Posted three other top-10 finishes to place 11th on the 1997 Tour money list. Fired a 9-under-par 62 in the third and final round to T6 in the 1996 B.C. Open, his career-best PGA TOUR finish.

PFRSONAL:

Self-taught and says his biggest thrill in golf is helping others become better players. Wife, Carol, has caddied for him at times on the Nationwide Tour. Quit job as a credit manager in 1992 at age 32 to pursue a career as a professional golfer.

Joe Daley (Continued)

NAT	IONWIDE TO	UR CAREE	PLAYOFF RECORD: 1-1						
Year	Events Played	Cuts Made	1st	2nd	3rd	Top 10	Top 25	Earnings	Rank
1996	1	1						\$530	269
1997	25	14	1	1	1	4	7	105,297	11
1998	4	2				1	1	5,590	150
1999	27	17				3	7	46,720	59
2000	22	18			1	5	12	151,233	23
2001	24	14		1		3	4	83,108	55
2002	26	14				3	6	71,791	64
2004	16	7					2	25,414	132
2005	20	14	1	1		4	8	188,073	24
Total	165	101	2	3	2	23	47	\$677,757	

PGA	TOUR CARE	ER SUMM <i>e</i>	PLAYOFF RECORD: 0-0						
Year	Events Played	Cuts Made	1st	2nd	3rd	Top 10	Top 25	Earnings	Rank
1994	1	1						\$6,239	270
1995	1								
1996	27	13				1	2	96,287	167
1998	27	8						42,092	211
2000	1								
Total	57	22				1	2	144,617	
COMB	INED ALL-TIME MO	NEY (3 TOURS):				\$822,374			

PGA TOUR TOP TOURNAMENT SUMMARY									
Year U.S. Open	00 CUT								
CAREER ST	ATISTICS								
2005 NATIONWIDE Scoring Average .	TOUR STATISTICS	Career Largest Paycheck/Finish: (6) \$85,500–2005 Preferred Health Systems							

.284.0

.70.9%

MISC. NATIONWIDE TOUR STATISTICS 2005 Low Round/Round: 64-Chattanooga

Driving Accuracy Percentage ...73.9% Greens in Regulation Pct.

Classic/3

Career Low Round/Round: 62-1997

Louisiana Open/1

Driving Distance

(6) **\$85,500**–2005 Preferred Health Systems (122) Wichita Open/1 MISC. PGA TOUR STATISTICS Career Low Round/Round: 62-1996 B.C. Career Largest Paycheck/Finish:

\$33.500-1996 B.C. Open/T6



Patrick Damron

EXEMPT STATUS: 38th Nationwide Tour Qualifier at the

2005 PGA TOUR Qualifying Tournament FULL NAME: Patrick Wayne Damron

HEIGHT: 6-0 **WEIGHT: 210**

BIRTHDATE: August 3, 1978 BIRTHPLACE: Pikeville, KY

RESIDENCE: Orlando, FL; plays out of Bay Hill Club

FAMILY: Single

EDUCATION: Wake Forest University **TURNED PROFESSIONAL: 2001**

BEST NATIONWIDE TOUR CAREER FINISH: T6—2004 Cox Classic.

BEST 2005 NATIONWIDE TOUR FINISH: T37—Canadian PGA Championship.

PROFESSIONAL CAREER:

Member of the Nationwide Tour 2004-05. Made the cut in two of 10 tournaments last season, with his best showing a T37 at the Canadian PGA Championship. Made the cut in 11 of 26 starts during his rookie season on Tour in 2004. Cracked the top 25 five times, with a T6 at the Cox Classic his best finish. Fired rounds of 68-72-66-66 to finish 16-under 272, collecting a season-best \$19,425 for his efforts. Finished the season No. 86 on the money list, with \$54,962. Finished T16 at the 2003 Alberta Calgary Classic, his only career start on the Nationwide Tour at that point. Has missed the cut in his five career PGA TOUR starts, most recently at the 2005 U.S. Open. Won first professional event at the 2003 Victoria Open on the Canadian Tour. Opening-round 63 in Victoria led to the Canadian Tour's only wire-to-wire win of the season. The victory, one of two top-10 finishes, helped him place ninth on the Canadian Tour Order of Merit. Best finish was T31 at the President Casino Broadwater Classic, one of just two appearances on the 2003 Hooters Tour.

PERSONAL:

Younger brother of PGA TOUR winner Robert Damron. Cites winning a two-man event with his brother his biggest thrill in golf. Lists Arnold Palmer as his hero. His father was a coal miner in Kentucky before moving to Bay Hill at the time of Patrick's birth. Lists playing in the 2005 U.S. Open and the last two Bay Hill Invitationals among his biggest thrills in golf.

NAT	NATIONWIDE TOUR CAREER SUMMARY							RECORD	: 0-0
Year	Events Played	Cuts Made	1st	2nd	3rd	Top 10	Top 25	Earnings	Rank
2003	1	1					1	\$4,950	236
2004	27	11				1	5	54,962	86
2005	10	2						3,795	244
Total	38	14				1	6	\$63,707	

PGA	TOUR CARE	ER SUMM <i>a</i>	PLAYOFF RECORD: 0-0						
Year	Events Played	Cuts Made	1st	2nd	3rd	Top 10	Top 25	Earnings	Rank
2003	2								
2004	1								
2005	2								
Total	5								
COMB	INED ALL-TIME MO	ONEY (3 TOURS):						\$63,707	

PGA TOUR TOP TOURNAMENT SUMMARY

CAREER STATISTICS

Scoring Average	2005 NATIONWIDE TOUR STATISTICS		Career Low Round/Round: 6
Driving Distance		(N/A)	
Greens in Regulation Pct 60.9% (N/A) Putting Average (N/A) MISC. PGA TOUR STA			
Putting Average	Driving Accuracy Percentage57.6%	(N/A)	\$19,425-2004 Cox Classic/T6
	Greens in Regulation Pct 60.9%	(N/A)	
2005 Low Round/Rou	Putting Average	(N/A)	MISC. PGA TOUR STATISTICS
			2005 Low Round/Round: 73-

MISC. NATIONWIDE TOUR STATISTICS 2005 Low Round/Round: 67-2 times, most recent Xerox Classic/2

Career Low Round/Round: 63-2004 Pete I/A) Dve West Virginia Classic/3 N/A) Career Largest Paycheck/Finish:

MISC. PGA TOUR STATISTICS 2005 Low Round/Round: 73-U.S. Open/2 Career Low Round/Round: 70-2003 100th Western Open/1



Glen Day

EXEMPT STATUS: Former Fully-Exempt PGA TOUR member

FULL NAME: Glen Edward Dav

HEIGHT: 5-10 WEIGHT: 170

BIRTHDATE: November 16, 1965 BIRTHPLACE: Mobile, AL

RESIDENCE: Alotian, AR; plays out of The Alotian Club

FAMILY: Wife, Jennifer Ralston-Day; Whitney Elizabeth

(7/26/94), Christina Francis (1/26/96) **EDUCATION:** University of Oklahoma

SPECIAL INTERESTS: Taking his girls to school every day

when at home, hunting, tennis **TURNED PROFESSIONAL: 1988**

BEST NATIONWIDE TOUR CAREER FINISH: T17—1993 Panama City Beach Classic.

BEST 2005 NATIONWIDE TOUR FINISH: T39—Chitimacha Louisiana Open.

PGA TOUR VICTORIES (1): 1999 MCI Classic.

BEST 2005 PGA TOUR FINISH: T9—U.S. Bank Championship in Milwaukee.

PROFESSIONAL CAREER:

Has two top-25 finishes in six career starts on Tour, including T17 at the 1993 Panama City Beach Classic and T23 at the 1992 Gulf Coast Classic. Made the cut in 13 of 27 PGA TOUR events in 2005, with four top-25 finishes. A T9 at the U.S. Bank Championship in Milwaukee was his best outing. Wrapped up the season No. 167 on the money list. Fell out of the top-125 in 2004 for the first time since joining the PGA TOUR in 1994. Played in a career-high 33 events, making 17 cuts. Secured first top-10 in a year with his T3 at the 2004 Southern Farm Bureau Classic, where he finished T7 the prior season. Shared first-round lead with Harrison Frazar and John Senden. Finish jumped him from No. 146 on PGA TOUR money list to No. 130 with four events to go and ensured at least conditional TOUR status in 2005. In 2003, earned \$379,153 of his \$788,557 season total in the final seven tournaments, which included five top-25s. Earned runner-up finish at 2002 Tampa Bay Classic, seven strokes behind K.J. Choi. In 2001, finished 71st in earnings, with \$715,780. Posted best finish since winning the 1999 MCI Classic with a solo fourth at the 2001 MasterCard Colonial. Was the first of nine first-time winners during 1999 season, with playoff victory at the MCI Classic. Sank 35-foot birdie putt on first extra hole to defeat Payne Stewart and Jeff Sluman. Shot 70-68-70 and was five strokes back of the lead heading into Sunday. Final-round 66 produced a tie with Stewart and Sluman. Made impressive jump as a legitimate contender in 1998. Led after 18 holes at THE PLAYERS Championship and was second through 54 holes before recording first career runner-up finish. A week later, T3 at 1998 Freeport-McDermott Classic and in next start was second at MCl Classic. In 1995, recorded a career-low round of 62 in first round of FedEx St. Jude Classic before finishing 21st. Finished third in rookie earnings in 1994 behind Ernie Els and Mike Heinen. Opened with season-low 64 on way to runner-up finish at 1994 Anheuser-Busch Classic, finishing three strokes behind winner Mark McCumber. T9 at 1994 Canon Greater Hartford Open same year, tournament in which he scored two holes-in-one. First earned membership on PGA TOUR by finishing 11th at 1993 National Qualifying Tournament.

PERSONAL:

Made first foray into golf-course design business with Salem Glen, near Winston-Salem, NC. Formed Glen Day-Alan Blalock Golf Course Design in 1999. Current projects include a course re-design at Oak Mountain State Park in Shelby County, AL, and the Auburn Golf Building for Auburn University; also did course re-design at Vestavia CC, in Vestavia Hills, AL, and is working on re-design of the entrance at Vestavia CC. Credits grandfather with encouraging his pursuit of golf career. Grandfather co-signed loan so he could play in Asia and Europe. Father-in-law, Bob Ralston, has played on the Champions Tour and was a Nationwide Tour member in 1997. Has pictures of his daughters on buttons he wears on his cap while playing. Serves as host for annual Day For Charity Pro-Am in Little Rock, AR, in support of charities throughout central Arkansas

NAT	IONWIDE TO	UR CAREEF	R SUI	MMA	NRY	P	LAYOFF	RECORD:	0-0
Year	Events Played	Cuts Made	1st	2nd	3rd	Top 10	Top 25	Earnings	Rank
1990	1								
1992	1	1					1	\$1,116	220
1993	3	2					1	2,816	168
2005	1	1						2,207	284
Total	6	4					2	\$6,139	

PGA	TOUR CARE	ER SUMMA	PLAYOFF RECORD: 1-0						
Year	Events Played	Cuts Made	1st	2nd	3rd	Top 10	Top 25	Earnings	Rank
1994	30	18		1		4	10	\$357,236	45
1995	32	15				1	8	201,809	91
1996	27	19				2	9	298,131	73
1997	29	14				4	6	248,323	98
1998	26	21		2	2	6	13	1,283,416	15
1999	29	20	1		1	7	10	1,109,513	34
2000	28	19				2	9	617,242	75
2001	28	17				2	7	715,780	71
2002	31	22		1	1	2	7	859,930	77
2003	31	19				3	8	788,557	81
2004	33	17			1	1	5	519,935	138
2005	27	13				1	4	370,221	167
Total	351	214	1	4	5	35	96	7,370,094	
сомв	INED ALL-TIME MO	NEY (3 TOURS):						\$7,376,233	

PGA TOUR TOP TOURNAMENT SUMMARY												
Year	93	94	95	96	97	98	99	00	01	02	03	04
Masters							CUT	T19				
U.S. Open		CUT	CUT			T23	CUT	CUT	CUT			
British Open	CUT				CUT	CUT	CUT					CUT
PGA		T15	CUT	T41	CUT	T29	CUT	T51	CUT			
THE PLAYERS			CUT	CUT	61	T2	CUT	CUT	CUT	T36	T27	T22
TOUR Championship						T18						
WGC-Accenture Match Play							T33	T33	T17			
WGC-American Express Champ							DQ					

CAREER STATISTICS

2005 NATIONWIDE TOUR STATISTICS	
Scoring Average71.25	(
Driving Distance286.6	(
Driving Accuracy Percentage63.5%	(
Greens in Regulation Pct 62.5%	(
Putting Average 1.822	(

MISC. NATIONWIDE TOUR STATISTICS 2005 Low Round/Round: 70-Chitimacha Louisiana Open/4

Career Low Round/Round: 67-1993 Permian Basin Open/1

Career Largest Paycheck/Finish:

(N/A) \$2,207-2005 Chitimacha Louisiana Open/T39 (N/A)

(N/A) MISC. PGA TOUR STATISTICS (N/A) 2005 Low Round/Round: 63–B.C. Open/1 (N/A) Career Low Round/Round: 62-2 times, most recent 2004 Booz Allen Classic/2

Career Largest Paycheck/Finish: \$450,000-1999 MCI Classic/1



Brendon de Jonge (dee-YONG)

EXEMPT STATUS: 51st on the 2005 Nationwide Tour money

FULL NAME: Brendon Russell de Jonge

HEIGHT: 6-0 **WEIGHT: 220**

BIRTHDATE: July 18, 1980 BIRTHPLACE: Harare, Zimbabwe **RESIDENCE:** Forest, VA **FAMILY:** Single

EDUCATION: Virginia Tech (2003, Consumer Studies)

SPECIAL INTERESTS: Fishing **TURNED PROFESSIONAL: 2003**

BEST NATIONWIDE TOUR CAREER FINISH: T5—2005 Envirocare Utah Classic. BEST 2005 NATIONWIDE TOUR FINISHES: T5—Envirocare Utah Classic; T9— LaSalle Bank Open.

PROFESSIONAL CAREER:

Member of the Nationwide Tour in 2004-05. Made the cut in 19 of 25 starts in 2005, with two top-10 finishes. Earned \$108,553 to finish No. 51 on the final money list. Slipped into the top 10 in his eighth start of the season, finishing T9 at the LaSalle Bank Open with an 8-under-par 276. Next top-10 finish came with a T5 effort at the Envirocare Utah Classic, finishing four shots behind winner Garrett Willis. Made the cut in 14 of 22 starts during his rookie season on the 2004 Nationwide Tour, including three top-25 finishes. Collected \$43,792 on the season to stake claim to the No. 97 spot on the final money list with a season-best T10 at the Miccosukee Championship.

AMATEUR CAREER:

Was the top-ranked amateur in Zimbabwe in 1999 and as a result was named a member of the 2000 World Amateur team. Winner of the 1999 Zimbabwe Amateur by a record 14 shots, besting the previous record held by Nick Price. Winner of the 1998 David Leadbetter Junior Invitational. Earned second-team All-American honors at Virginia Tech in 2002 and 2003. Played through a broken rib to finish ninth at the 2002 NCAA Čentral Regional. 2003 Big East Conference champion. Winner of multiple collegiate tournaments and became the school's first player to win twice in one season (2000).

PERSONAL:

Has had three career holes-in-one in competitive rounds. Lists Nick Price as his hero. Biggest thrill in golf was breaking Price's largest-victory-margin record in the Zimbabwe Amateur. Got his start in golf from his father and brother.

NAT	IONWIDE TO	UR CAREER	PLAYOFF RECORD: 0-0						
Year	Events Played	Cuts Made	1st	2nd	3rd	Top 10	Top 25	Earnings	Rank
2004	22	14				1	3	\$43,792	97
2005	25	19				2	9	108,553	51
Total	47	33				3	12	\$152,345	
сомв	INED ALL-TIME MO	NEY (3 TOURS):			\$152.345				

CAREER STATISTICS

2005 NATIONWIDE TOUR STATISTICS	
Scoring Average70.45	
Driving Distance	
Driving Accuracy Percentage63.4%	
Greens in Regulation Pct 69.3%	
Putting Average	

MISC. NATIONWIDE TOUR STATISTICS

- (18) 2005 Low Round/Round: 64-Scholarship
- (24) America Showdown/1
- (79) Career Low Round/Round: 64-3 times,
- (22) most recent 2005 Scholarship America
- (58) Showdown/1

Career Largest Paycheck/Finish: \$19,500-2005 LaSalle Bank Open/T9



Jason Dufner

EXEMPT STATUS: 59th on the 2005 Nationwide Tour money

FULL NAME: Jason Christopher Dufner

HEIGHT: 5-10 WEIGHT: 170

BIRTHDATE: March 24, 1977 BIRTHPLACE: Cleveland, OH RESIDENCE: Auburn, AL

FAMILY: Single

EDUCATION: Auburn University (2000, Economics) SPECIAL INTERESTS: Reading, video games, sleeping,

sports, darts, bowling, bubble hockey **TURNED PROFESSIONAL: 2000**

NATIONWIDE TOUR VICTORIES (1): 2001 Wichita Open.

BEST 2005 NATIONWIDE TOUR FINISHES: T3—Scholarship America Showdown; T6—Price Cutter Charity Championship.

BEST PGA TOUR CAREER FINISH: T8—2004 Chrysler Classic of Greensboro.

PROFESSIONAL CAREER:

Made the cut in 13 of 28 starts on the 2005 Nationwide Tour, with two top-10 finishes. Ended the season No. 59 on the money list, with \$97,435. Struggled during the first half of the 2005 Nationwide Tour season, missing the cut in 10 of his first 15 starts. In his 16th start of the season, cracked the top 10 for the first time with a T3 showing at the Scholarship America Showdown. Ended the tournament at 6-under-par 274, eights shots behind winner Jason Gore. Collected \$27,300 in the process. Next top-10 finish came at the Price Cutter Charity Championship, where 19-under-par 269 led to a T6 finish, two shy of winner Roger Tambellini

Rookie on the 2004 PGA TOUR after spending the previous three seasons on the Nationwide Tour. Posted a career-best T8 finish at the Chrysler Classic of Greensboro. Led after the first round with a 7-under-par 65. Ended the year No. 164 on the money list. Earned initial TOUR card via 10th-place finish on 2003 Nationwide Tour money list, with \$237,636. After missing the cut in his first four appearances in 2003, reeled off 20 made cuts in his final 22 events, including 10 top-10s (second-best on Tour). Put together streaks of three consecutive top-fives twice during the season. Had 10 top-10 showings during the year, with a T2 at the Permian Basin Charity Golf Classic his best outing. Fired a course record, 10-under-par 62 in the second round of the Miccosukee Championship. Placed No. 77 on the Nationwide Tour money list in 2002, with \$51,832. Had no status on Nationwide Tour to begin the 2001 season. Monday-qualified his way into the Hershey Open, where he finished T12. Finish at Hershey earned him a spot in the field at the Wichita Open. Posted four rounds in the 60s to finish at 22 under not set and the first place to the finished that the season is the first place that t 22-under par and earn his first career title by three shots over three others. Made the cut in 11 of 13 events in 2001 and finished 21st on money list. Qualified for the 2001 U.S. Open at Southern Hills, his biggest thrill in golf. Played the Golden Bear Tour in 2000.

Jason Dufner (Continued)

AMATEUR CAREER:

Honorable Mention All-America in 1997. All-Southeastern Conference selection in 1997-98 and 2000. Redshirted after his junior year at Auburn. Three-time winner during college. Lost in the 1998 U.S. Amateur Public Links Championship at Torrey Pines GC in La Jolla, CA, to Trevor Immelman, 3 and 2

PERSONAL:

Lists Ben Hogan as his hero. Did not start playing golf until he was 15.

NAT	IONWIDE TO	UR CAREE	P	LAYOFF	RECORD:	0-0			
Year	Events Played	Cuts Made	1st	2nd	3rd	Top 10	Top 25	Earnings	Rank
2001	13	11	1			3	7	\$151,394	21
2002	25	12				2	4	51,832	77
2003	26	20		1		10	14	237,637	10
2004	2	2						5,545	232
2005	28	13			1	2	6	97,435	59
Total	94	58	1	1	1	17	31	\$543,843	

PGA	TOUR CARE	ER SUMMA	PLAYOFF RECORD: 0-0						
Year	Events Played	Cuts Made	1st	2nd	3rd	Top 10	Top 25	Earnings	Rank
2001	1								
2004	28	11				1	2	\$317,770	164
Total	29	11				1	2	317,770	
СОМВ	INED ALL-TIME MO	NEY (3 TOURS):				\$861,613			

PGA TOUR TOP TOURNAMENT SUMMARY										
Year U.S. Open	01 CUT									

CAREER STATISTICS

2005 NATIONWIDE TOUR STATISTICS
Scoring Average71.40
Driving Distance298.0
Driving Accuracy Percentage62.3%
Greens in Regulation Pct
Putting Average

MISC. NATIONWIDE TOUR STATISTICS 2005 Low Round/Round: 64-2 times, most recent Mark Christopher Charity Classic/2 Career Low Round/Round: 62-2003 Miccosukee Championship/2

Career Largest Paycheck/Finish: \$76,500-2001 Wichita Open/1

(93)MISC. PGA TOUR STATISTICS Career Low Round/Round: 65-4 times, (113) most recent 2004 Chrysler Classic of Greensboro/1

Career Largest Paycheck/Finish: \$110,975-2004 Chrysler Classic of Greensboro/T8



Ken Duke

EXEMPT STATUS: 47th on the 2005 Nationwide Tour money

FULL NAME: Kenneth Wootson Duke

HEIGHT: 6-1 **WEIGHT: 205**

BIRTHDATE: January 29, 1969 BIRTHPLACE: Hope, AR

RESIDENCE: Boca Raton, FL; plays out of Boca Raton Resort

and Quail Ridge GC

FAMILY: Wife, Michelle; Ashleigh Ann (4/23/03), Lauren

Fave (7/7/05)

EDUCATION: Henderson State University (1992, Sports

Management)

SPECIAL INTERESTS: Fishing **TURNED PROFESSIONAL: 1994**

BEST NATIONWIDE TOUR CAREER FINISHES: 2—2003 Chitimacha Louisiana Open, 2005 Canadian PGA Championship

BEST 2005 NATIONWIDE TOUR FINISHES: 2—Canadian PGA Championship; T3— Henrico County Open; 6—Chitimacha Louisiana Open.

BEST PGA TOUR CAREER FINISH: T9-2004 Reno-Tahoe Open.

PROFESSIONAL CAREER:

Member of the Nationwide Tour in 1995, 2003 and 2005. Made the cut in 10 of 23 starts on the 2005 Nationwide Tour, with three top-10 finishes. Ended the year No. 47 on the money list, with \$113,102. A final-round, 5-under 67 led to a solo-sixth place finish at the Chitimacha Louisiana Open. Birdied Nos. 1-6 in the first round of the ING New Zealand PGA Championship, representing the Tour's second-best birdie streak of the season. After missing four consecutive cuts following his play in Louisiana, came back with a T3 finish at the Henrico County Open, finishing three strokes behind champion Chad Collins. Equaled his best career finish on Tour with a runner-up showing at the Canadian PGA Championship. At 16-under-par 272, including four rounds in the 60s, finished three shots behind tournament winner Jon Mills. Collected \$48,600 for his efforts. Member of the PGA TOUR in 2004. First career top-10 came in his 29th career start on the 2004 PGA TOUR. Finished T9 at the Reno-Tahoe Open, thanks to 8-under 64 in the second round. Joined the PGA TOUR for the first time after a T12 finish at 2003 PGA TOUR National Qualifying Tournament. Had played in eight PGA TOUR events prior to his rookie season, making three cuts with one top-25 finish, a T23 at the 1996 Greater Vancouver Open. Made the cut in 19 of 26 events on the 2003 Nationwide Tour. Wrapped up the season No. 33 on the money list, with \$133,167. Finished runner-up to Brett Wetterich at the Chitimacha Louisiana Open. Earned a career-best \$51,300 for his efforts. He and Wetterich both shot opening-round 10-under-par 62s, the low first 18 on Tour all season. Ended the season with a strong showing at the Nationwide

Tour Championship, finishing fourth, five shots behind Chris Couch. Also played the Nationwide Tour in 1995. Made the cut in five of 22 tournaments that year, finishing No. 179 on the money list with his best finish a T24 at the Knoxville Open. Finished first on the 1999 Canadian Tour Order of Merit with \$122,187. Won the 1999 Shell Payless Open and Bayer Championship on Canadian Tour. Played in the 1997 British Open. In addition to Nationwide Tour and Canadian Tour, has also played on the Asian Tour and the South American Tour.

AMATEUR CAREER:

Was named all-conference and all-district all four years in college. Competed in 1993 and 1994 U.S. Amateurs.

Inducted into the Henderson State University Hall of Fame. Has had six holes-in-one during his career. Biggest thrill in golf was playing a practice round with Jack Nicklaus at the 1997 British Open. Lists Larry Bird as his hero. Credits his dad for giving him his start in golf. Avid fisherman.

NAT	IONWIDE TO	UR CAREEF	PLAYOFF RECORD: 0-0						
Year	Events Played	Cuts Made	1st	2nd	3rd	Top 10	Top 25	Earnings	Rank
1995	22	5					1	\$3,028	179
2000	2								
2002	1								
2003	26	19		1		3	6	133,167	33
2004	2	2					1	10,765	190
2005	23	10		1	1	3	5	113,102	47
Total	76	36		2	1	6	13	\$260,062	

Ken Duke (Continued)

PGA	TOUR CARE	ER SUMMA	P	PLAYOFF RECORD: 0-0					
Year	Events Played	Cuts Made	1st	2nd	3rd	Top 10	Top 25	Earnings	Rank
1996	1	1					1	\$8,900	281
1997	1								
1999	2								
2002	4	2						23,163	
2004	30	14				1	2	301,309	166
Total	38	17				1	3	333,371	
COMB	INED ALL-TIME MO	ONEY (3 TOURS):			\$593,433				

PGA TOUR TOP TOURNAMENT SUMMARY											
Year	97	98	99	00	01	02					
U.S. Open						CUT					
British Open	CUT										

CAREER STATISTICS

2005 NATIONWIDE TOUR STATISTICS
Scoring Average71.36
Driving Distance293.2
Driving Accuracy Percentage58.1%
Greens in Regulation Pct 64.6%
Putting Average

MISC.NATIONWIDE TOUR STATISTICS 2005 Low Round/Round: 65—Henrico County

Career Low Round/Round: 62-2003 Chitimacha Louisiana Open/1

Career Largest Paycheck/Finish:

\$51,300-2003 Chitimacha Louisiana Open/2 (80)

MISC. PGA TOUR STATISTICS

(115) Career Low Round/Round: 64-2 times, (47)most recent 2004 FUNAI Classic at the WALT DISNEY WORLD Resort/2

Career Largest Paycheck/Finish: \$107,100-2004 HP Classic of New Orleans/T12



Kevin Durkin

EXEMPT STATUS: 41st on the 2005 Nationwide Tour money

FULL NAME: Kevin Christopher Durkin

HEIGHT: 6-1 **WEIGHT: 195**

BIRTHDATE: November 12, 1973 BIRTHPLACE: Boynton Beach, FL RESIDENCE: Alpharetta, GA; plays out of Atlanta National

FAMILY: Wife, Missy

EDUCATION: Florida State University; Valdosta State

University (1999, Marketing) **SPECIAL INTERESTS:** Fishing **TURNED PROFESSIONAL: 1999**

BEST NATIONWIDE TOUR CAREER FINISH: T2—2005 LaSalle Bank Open.

BEST 2005 NATIONWIDE TOUR FINISHES: T2—LaSalle Bank Open; T8—Virginia Beach Open.

BEST PGA TOUR CAREER FINISH: T56—2004 BellSouth Classic.

PROFESSIONAL CAREER:

Member of the Nationwide Tour in 2002-05. Made the cut in 17 of 27 events in 2005, with two top-10 finishes. Earned \$125,316 to finish No. 41 on the final money list. After missing his first two cuts of the season, came back by playing on the weekend in 13 of his next 15 starts, through the Preferred Health Systems Wichita Open. Top finishes included a T8 at the Virginia Beach Open and a T2 at the LaSalle Bank Open. Rounds of 70-69-67-67 led to a 11-under-par 273, good for a three-way tie for the runner-up spot at the Tour's richest domestic tournament. Collected \$56,000 with the finish. Made the cut in nine of 14 starts in 2004, with a T4 at the Mark Christopher Charity Classic, his best of three top-25 finishes. Made the cut in seven of 18 appearances on the 2003 Nationwide Tour. Finished the year No. 98 on the money list, with \$41,236. Notched three top-25 finishes, including a season-best T8 at the Oregon Classic, Finished No. 144 during his rookie season on the 2002 Nationwide Tour money list, with \$17,831. Made the cut in nine of 22 tournaments. Failed to crack the top 25 during the season. Best tournament was a T29 at the Lake Erie Charity Classic at Peek'n Peak Resort. Has made two cuts in three career starts on the PGA TOUR, with a T56 at the 2004 BellSouth Classic

Lists his mom and dad as his heroes.

NATIONWIDE TOUR CAREER SUMMARY							PLAYOFF RECORD: 0-0				
Year	Events Played	Cuts Made	1st	2nd	3rd	Top 10	Top 25	Earnings	Rank		
2001	1	1						\$1,424	275		
2002	22	9						17,831	144		
2003	18	7				1	3	41,236	98		
2004	14	9				1	3	39,224	107		
2005	27	17		1		2	7	125,316	41		
Total	82	43		1		4	13	\$225,031			

PGA	TOUR CARE	ER SUMMA	PLAYOFF RECORD: 0-0						
Year	Events Played	Cuts Made	1st	2nd	3rd	Top 10	Top 25	Earnings	Rank
2002	1								
2004	2	2						\$21,197	
Total	3	2						21,197	
COMB	INED ALL-TIME MO			\$246,228					

CAREER STATISTICS

2005 NATIONWIDE TOUR STATISTICS	
Scoring Average	
Driving Distance301.5	
Driving Accuracy Percentage60.7%	
Greens in Regulation Pct 69.9%	
Putting Average	
ŭ ŭ	

MISC. NATIONWIDE TOUR STATISTICS 2005 Low Round/Round: 64-2 times, most recent Henrico County Open/ Career Low Round/Round: 64-2 times, most recent 2005 Henrico County Open/1

Career Largest Paycheck/Finish: \$56,000-2005 LaSalle Bank Open/T2

(110) MISC. PGA TOUR STATISTICS Career Low Round/Round: 66-2004 EDS Byron Nelson Championship/1

Career Largest Paycheck/Finish: \$11,252-2004 EDS Byron Nelson Championship/T72



Joel Edwards

EXEMPT STATUS: Former Fully-Exempt PGA TOUR member

FULL NAME: Joel Ashlev Edwards

HEIGHT: 6-0 **WEIGHT: 190**

BIRTHDATE: November 22, 1961 BIRTHPLACE: Dallas, TX RESIDENCE: Coppell, TX

FAMILY: Wife, Rhonda; Tanner Grant (4/23/97) **EDUCATION: North Texas State University** SPECIAL INTERESTS: Music, movies, flying

TURNED PROFESSIONAL: 1984

NATIONWIDE TOUR VICTORIES (1): 1999 Mississippi Gulf Coast Open. BEST 2005 NATIONWIDE TOUR FINISH: T43—The Rex Hospital Open.

PGA TOUR VICTORIES (1): 2001 Air Canada Championship.

PROFESSIONAL CAREER:

Spent most of the 2005 season competing on the Nationwide Tour, with only one start on the PGA TOUR. Made four cuts in 14 starts on the Nationwide Tour. Did not earn enough in his six starts from the Major Medical Extension category in 2004 to retain his PGA TOUR card for the season. Played in 11 events, finishing 219th on the money list, the lowest in his 14-year TOUR career. Double-bogeyed the final hole at 2004 TOUR National Qualifying Tournament to miss his 2005 card by two strokes. Largely due to a torn tendon in elbow that required surgery, suffered through sub-par 2003 season, with only seven made cuts in 23 starts. Received a Major Medical Extension for 2004. Coupled with \$143,382 earned in 23 events in 2003, had the opportunity to play in six events to earn \$344,113. Best finish was T18 at the 2003 B.C. Open. Battled with a bout of double pneumonia for two months at end of 2002 season and still felt effects at Sony Open in Hawaii in early 2003. Surpassed the \$1-million mark in earnings for the second straight season in 2002, thanks to careerhigh four top-10s. Finished the 2001 season by making 10 of last 11 cuts and made \$862,802 of his career-best \$1,193,528. Earned first TOUR title in 316th career start at 2001 in 1999. Air Canada Championship. Shared first- and second-round leads with Greg Kraft before taking three-stroke lead into final round. Led TOUR event after 54 holes for first time in career. Rounds of 65-67-68-65—265 produced share of tournament record. Earned \$638,422 and was 73rd on the 2000 TOUR money list. In 1999, earned his 2000 TOUR card with a secondplace finish on the Nationwide Tour money list. Brought home his first career victory with a come-from-behind win at the Mississippi Gulf Coast Open in February. Named Player of the Month for February. Had six top-10s in his last seven events. In 1996, broke into the Top 100 on the money list for the first time in career (No. 90, \$248,450). Recorded a T2 at the 1992 B.C. Open to finish six strokes behind winner John Daly. Winner of 1988 North Dakota

AMATEUR CAREER:

Named to the All-Southland Conference team at North Texas State. American Junior Golf Association All-American.

PERSONAL:

Had back surgery in January 1998, which kept him off the TOUR for most of the year. Played in only six events from May to August. Still dreams of playing third base for the New York Yankees. Met hero, Joe Torre, manager of the Yankees, at the 2002 Mercedes

NAT	IONWIDE TO	UR CAREEF	PLAYOFF RECORD: 0-0						
Year	Events Played	Cuts Made	1st	2nd	3rd	Top 10	Top 25	Earnings	Rank
1992	12	8				2	4	\$18,266	70
1998	4	2					1	3,161	180
1999	26	21	1	3	1	9	18	213,937	2
2004	2								
2005	14	4						7,112	198
Total	58	35	1	3	1	11	23	\$242,477	

PGA	TOUR CARE	ER SUMMA	RY			PLAYOFF RECORD: 0-0					
Year	Events Played	Cuts Made	1st	2nd	3rd	Top 10	Top 25	Earnings	Rank		
1984	1										
1985	2										
1987	2										
1988	1										
1989	27	10					3	\$46,851	167		
1990	32	11				2	4	109,809	132		
1991	30	13				1	5	106,820	131		
1992	19	8		1		2	3	107,264	126		
1993	30	15					5	150,623	106		
1994	28	13				2	3	139,141	127		
1995	31	16				1	2	114,285	149		
1996	27	20				2	6	248,450	90		
1997	31	14					3	114,856	158		
1998	2										
2000	29	19			1	2	9	638,422	73		
2001	30	19	1			3	8	1,193,528	46		
2002	28	22				4	10	1,077,651	61		
2003	23	7					2	143,382	189		
2004	11	5						83,572	219		
2005	1										
Total	385	192	1	1	1	19	63	4,274,655			
COMBINED ALL-TIME MONEY (3 TOURS): \$4,517,132											

PGA TOUR TOP TOURNAMENT SUMMARY													
Year	84	85	86	87	88	89	90	91	92	93	94	95	96
U.S. Open	CUT			CUT						T62			
PGA										CUT			77
THE PLAYERS							60			T11	T62	CUT	T19
Year	97	98	99	00	01	02	03						
PGA						T39							
THE PLAYERS	CUT				DQ	T60	CUT						
WGC-NEC Invitational						T47							
VVGO IVEO IIIVILALIOIIAI						17/							

CAREER STATISTICS

2005 NATIONWIDE TOUR STATISTICS	
Scoring Average72.80	(
Driving Distance290.0	
Driving Accuracy Percentage59.1%	
Greens in Regulation Pct 62.8%	
Putting Average	(

MISC. NATIONWIDE TOUR STATISTICS 2005 Low Round/Round: 67-Cox Classic/2 Career Low Round/Round: 62-2 times, most recent 1999 Boise Open/3

Career Largest Paycheck/Finish: (139) \$45,000-1999 Mississippi Gulf Coast Open/1

MISC. PGA TOUR STATISTICS (124)(131) **2005 Low Round/Round: 71**–B.C. Open/2 (122) Career Low Round/Round: 62-2 times, most recent 2002 Invensys Classic at Las

Career Largest Paycheck/Finish: \$612,000-2001 Air Canada Championship/1



Kim Felton

EXEMPT STATUS: 2005 Tournament Winner

FULL NAME: Kim Felton

HEIGHT: 6-2 **WEIGHT:** 195

BIRTHDATE: March 27, 1975 **BIRTHPLACE**: Perth, Australia

RESIDENCE: Scottsdale, AZ; plays out of The Cut at Port

Bouvard (Perth, Australia)

FAMILY: Single

SPECIAL INTERESTS: Baseball, Australian Rules Football,

movies

TURNED PROFESSIONAL: 1999

NATIONWIDE TOUR VICTORIES (1): 2005 Knoxville Open.

BEST 2005 NATIONWIDE TOUR FINISHES: 1—Knoxville Open; T7—Xerox Classic; T8—ING New Zealand PGA Championship.

BEST PGA TOUR CAREER FINISH: T36—2004 British Open.

PROFESSIONAL CAREER:

Member of the Nationwide Tour in 2005. Made the cut in 13 of 20 starts on the 2005 Nationwide Tour, with three top-10 finishes. Wrapped up the year No. 25 on the money list, with \$178,472. After missing the cut in the Jacob's Creek Open Championship, came back the following week with a T8 at the ING New Zealand PGA Championship. His next top-10 finish was a victory at the Knoxville Open presented by Food City. Fired rounds of 71-70-67-69 to end the event at 11-under-par 277, one stroke in front of PGA TOUR veteran David Peoples. Sank a 10-foot birdie putt on the final hole to lay claim to the \$85,500 first-place prize. Tallied his third top-10 finish of the season at the inaugural Xerox Classic. A 7-underpar 273 total was good for a T7 showing, four shots behind champion Rick Price. Led the Tour with a 1.737 putting average. Had made the cut in four of six career starts heading into the 2005 Nationwide Tour season, with his best finish a T16 at the 2003 Jacob's Creek Open. Finished T36 at the 2004 British Open, his first-ever major championship and PGA TOUR appearance. Winner of the 2004 Queensland Masters and the Cairns Classic. Also won three West Australian PGA Championship titles on the Von Nida Tour event, a Tour cosponsored by the Australasian PGA Tour and PGA Australia. The three victories helped him claim the 2004 Order of Merit title. Teamed with Adam Scott to win the 1998 Los Lagartos Country Club 3rd International Teams Championship for their native Australia.

AMATEUR CAREER:

Winner of the 1997 Australian Amateur Championship.

PFRSONAL:

Lists Greg Norman among his heroes. Actually preferred baseball to golf growing up, dreaming as a kid of growing up to play for the St. Louis Cardinals.

NATIONWIDE TOUR CAREER SUMMARY						PLAYOFF RECORD: 0-0				
Year	Events Played	Cuts Made	1st	2nd	3rd	Top 10	Top 25	Earnings	Rank	
2002	2	1						\$1,068	323	
2003	2	2					1	9,650	196	
2004	2	1						3,326	262	
2005	20	13	1			3	9	178,472	25	
Total	26	17	1			3	10	\$192,516		

PGA TOUR CAREER SUMMARY						PLAYOFF RECORD: 0-0				
Year	Events Played	Cuts Made	1st	2nd	3rd	Top 10	Top 25	Earnings	Rank	
2004	1	1						\$35,111		
Total	1	1						35,111		
COMBINED ALL-TIME MONEY (3 TOURS):								\$227,627		

PGA TOUR TOP TOURNAMENT SUMMARY

CAREER STATISTICS

2005 NATIONWIDE TOUR STATISTICS

Scoring Average	
Driving Distance281.7	
Driving Accuracy Percentage71.0%	
Greens in Regulation Pct	
Putting Average	
-	

MISC. NATIONWIDE TOUR STATISTICS
2005 Low Round/Round: 65–3 times, most recent Xerox Classic/1

Career Low Round/Round: 65–3 times, (20) most recent 2005 Xerox Classic/1

(130) **Career Largest Paycheck/Finish:**(12) **\$85,500**–2005 Knoxville Open/1
(34)

MISC. PGA TOUR STATISTICS
Career Low Round/Round: 67–2004 British

Open/2 Career Largest Paycheck/Finish: \$35,111–2004 British Open/T36



Scott Ford

EXEMPT STATUS: 40th Nationwide Tour Qualifier at the

2005 PGA TOUR Qualifying Tournament **FULL NAME:** Douglas Scott Ford

HEIGHT: 5-11 **WEIGHT:** 175

BIRTHDATE: August 19, 1969 **BIRTHPLACE:** Norbrooke, Germany

RESIDENCE: Palm Beach Gardens, FL

FAMILY: Single

EDUCATION: Rollins College (1991, History)

SPECIAL INTERESTS: Baseball TURNED PROFESSIONAL: 1992

BEST NATIONWIDE TOUR CAREER FINISH: T13—1996 Mississippi Gulf Coast Classic

BEST PGA TOUR CAREER FINISH: T52—1995 Buick Challenge.

PROFESSIONAL CAREER:

Played on both the Nationwide Tour and PGA TOUR in 1995. Made the cut in seven of 14 tournaments that season on the Nationwide Tour. Finished a season-best T16 in his first

start of the year at the Inland Empire Open. Made the cut in three of 19 starts that year on the PGA TOUR, with a T52 at the Buick Challenge his career-best. Made only five starts on the Nationwide Tour in 1996, but one of those was a career-best T13 at the Mississippi Gulf Coast Classic. Winner of the CanAm Days Championship in 2001 on the Canadian Tour. Has also played on the Cleveland Golf Tour, South American Tour, Hooters Tour and the North Florida Tour.

Scott Ford (Continued)

AMATEUR CAREER:

Was the 1990 Florida State Amateur champion.

His grandfather, dad and uncle have all played on the PGA TOUR. Lists former New York Yankee Don Mattingly as his hero. Biggest thrill in golf was caddying for his grandfather, Doug, at the Masters Tournament at the age of 17.

NATIONWIDE TOUR CAREER SUMMARY						PLAYOFF RECORD: 0-0				
Year	Events Played	Cuts Made	1st	2nd	3rd	Top 10	Top 25	Earnings	Rank	
1993	1									
1995	14	7					1	\$6,576	146	
1996	5	3					2	6,408	142	
1997	2									
1998	1	1						968	241	
1999	1									
2001	2	2					1	10,075	172	
2003	1	1						2,070	294	
Total	27	14					4	\$26,096		

PGA TOUR CAREER SUMMARY						PLAYOFF RECORD: 0-0				
Year	Events Played	Cuts Made	1st	2nd	3rd	Top 10	Top 25	Earnings	Rank	
1994	1									
1995	19	3						\$7,608	275	
Total	20	3						7,608		
COMB	INED ALL-TIME MO	NEY (3 TOURS):						\$33,704		

CAREER STATISTICS

MISC. NATIONWIDE TOUR STATISTICS Career Low Round/Round: 65-2001 Charity Pro-Am at The Cliffs/1

Career Largest Paycheck/Finish: Career Largest Paycheck/Finish: \$8,250–2001 Charity Pro–Am at The Cliffs/T15 \$2,899–1995 BellSouth Classic/T58

MISC. PGA TOUR STATISTICS Career Low Round/Round: 66-1995 Ideon Classic at Pleasant Valley/2 Career Largest Paycheck/Finish:



Dan Forsman

EXEMPT STATUS: 1st Nationwide Tour Qualifier at the 2005

PGA TOUR Qualifying Tournament FULL NAME: Daniel Bruce Forsman

HEIGHT: 6-4 WEIGHT: 210

BIRTHDATE: July 15, 1958 BIRTHPLACE: Rhinelander, WI

RESIDENCE: Provo, UT; plays out of Glenwild GC (Park City, UT)

FAMILY: Wife, Trudy; Ricky (1/18/85), Thomas (12/15/89)

EDUCATION: Arizona State University

SPECIAL INTERESTS: All sports, the arts, church activities,

TURNED PROFESSIONAL: 1982

PGA TOUR VICTORIES (5): 1985 Lite Quad Cities Open. 1986 Hertz Bay Hill Classic. 1990 Shearson Lehman Hutton Open. 1992 Buick Open. 2002 SEI Pennsylvania Classic.

BEST 2005 PGA TOUR FINISHES: T20—Chrysler Championship; T22—BellSouth Classic

PROFESSIONAL CAREER:

Playing out of the Past Champion category, made nine cuts in 17 starts during the 2005 PGA TOUR season. Posted top-25 finishes at the BellSouth Classic (T22) and Chrysler Championship (T22). Second consecutive season outside the top 150 on the TOUR money list. The 2004 season marked the first time without a top-10 finish since 1996, leading to a return trip to Q-School for the first time since 1982. Earned more than \$1 million for the second straight season in 2003 on the strength of four top-10s. Carded 9-under-par 62 at the TPC at Canyons during the first round of the 2003 Las Vegas Invitational to tie his career low, posted in the second round of the 1988 Bob Hope Chrysler Classic. Recorded an ace in the final round at TPC at Summerlin on the par-3 fifth hole en route to a T43 finish. With win at 2002 SEI Pennsylvania Classic, earned first TOUR victory since 1992 Buick Open and more than doubled previous best year on TOUR in earnings, with \$1,318,570. Span of events between wins was 246 tournaments, or 10 years, 1 month and 6 days. Eagled the 72nd hole to win. Opened with a 73 but secured win by shooting 16-under the rest of the way. A 68 in the second round and a course-record-tying 64 in third round put him in position. Final-round 65 was good enough to finish one stroke ahead of Robert Allenby and Billy Andrade. Previous best season came in 1992, when he won the Buick Open and finished second three times on way to 10th-place finish on money list. Was T7 at PGA Championship and THE TOUR Championship that year, as well. Third victory came at 1990 Shearson Lehman Hutton Open, by two over Tommy Armour III. Winner of the 1987 MCI Long Distance Driving Competition. Won rain-shortened 1986 Bay Hill Classic with rounds of 68-67-67—202. First TOUR victory came at 1985 Lite Quad Cities Open.

AMATEUR CAREER:

Two-time All-America at Arizona State.

Grew up in San Francisco Bay area. Learned game at Los Altos G&CC. Took six weeks off during 1995 season to coach son's Little League team.

Year	Events Played	Cuts Made	1st	2nd	3rd	Top 10	Top 25	Earnings	Rank
1982	1								
1983	30	14				1	5	\$37,859	118
1984	32	16				2	6	52,152	105
1985	26	16	1			4	8	150,334	53
1986	27	16	1			2	6	169,445	54
1987	33	29		1		1	7	157,728	63
1988	35	26		1	2	4	10	269,440	40
1989	30	15				4	5	141,174	99
1990	26	19	1			4	7	319,160	43
1991	26	19			1	2	7	214,175	78
1992	29	28	1	3		8	14	763,190	10
1993	25	19		1		6	11	410,150	36
1994	23	13					6	160,805	112
1995	23	18				2	6	194,539	93
1996	22	12					6	170,198	123
1997	27	16		1	1	4	6	443,034	56
1998	22	18				3	8	312,058	99
1999	27	20				3	8	439,571	88
2000	27	17			1	2	4	379,349	128
2001	25	16				3	5	456,194	114
2002	25	17	1			4	7	1,305,790	44
2003	27	21				4	10	1,140,209	63
2004	28	10					4	315,540	165
2005	17	9					2	214,135	190
Total	613	404	5	7	5	63	158	8,216,229	

Dan Forsman (Continued)

PGA TOUR TOP TOURNAMENT SUMMARY 82 83 84 85 86 87 Masters U.S. Open T33 CUT T19 British Open CUT CUT CUT CUT CUT T32 T7 T44 CUT T13 CUT T61 CUT CUT T36 75 THE PLAYERS TOUR Championship 96 97 02 03 04 Masters U.S. Open T13 CUT T48 T61 CUT THE PLAYERS CUT CUT CUT WD T52 T73 CUT CUT WGC-NEC Invitational

CAREER STATISTICS

MISC. PGA TOUR STATISTICS 2005 Low Round/Round: 66-2 times, most recent Valero Texas Open/2 Career Low Round/Round: 62-2 times,

most recent 2003 Las Vegas Invitational/1

Career Largest Paycheck/Finish: \$594,000-2002 SEI Pennsylvania Classic/1



Kyle Gallo

EXEMPT STATUS: Special Members/Medical

FULL NAME: Kyle Paul Gallo

HEIGHT: 6-0 **WEIGHT: 168**

BIRTHDATE: March 24, 1975 BIRTHPLACE: Kensington, CT

RESIDENCE: Kensington, CT; plays out of Timberlin GC

(Berlin, CT)

FAMILY: Single

EDUCATION: Central Connecticut State University (1998,

SPECIAL INTERESTS: Fishing, skiing **TURNED PROFESSIONAL: 1998**

BEST NATIONWIDE TOUR CAREER FINISH: T30—2004 The Reese's Cup Classic. BEST 2005 NATIONWIDE TOUR FINISH: T51—BellSouth Panama Championship.

PROFESSIONAL CAREER:

Made the cut in three of seven starts on the 2005 Nationwide Tour. A T51 at the BellSouth Panama Championship in his first start was his season-best. Finished T30 at the 2004 Reese's Cup Classic, his only made cut in two career starts at that time on the Nationwide Tour. Missed the cut at the 2003 B.C. Open, his only start on the PGA TOUR. Member of the Cleveland Pro Golf Tour from 2000-04. Winner of the 1998, 2000 and 2004 Connecticut Open Championship. Winner of the 1999 Maine Open Championship.

AMATEUR CAREER:

As an amateur, captured his first of three career titles at the 1998 Connecticut Open.

Cites making it to the final stage of the 2004 PGA TOUR National Qualifying Tournament as his biggest thrill in golf.

NATIONWIDE TOUR CAREER SUMMARY					PLAYUFF RECURD: U-U				
Year	Events Played	Cuts Made	1st	2nd	3rd	Top 10	Top 25	Earnings	Rank
2003	1								
2004	1	1						\$2,745	277
2005	7	3						4,697	225
Total	9	4						\$7,442	

PGA TOUR CAREER SUMMARY					PLAYOFF RECORD: 0-0				
Year	Events Played	Cuts Made	1st	2nd	3rd	Top 10	Top 25	Earnings	Rank
2003	1								
Total	1								
COMB	INED ALL-TIME MO	NEY (3 TOURS):						\$7,442	

CAREER STATISTICS

Pro-Am at The Cliffs/2

2005 NATIONWIDE TOUR STATISTICS		Career Low Round/Round: 68–2005 BMW
Scoring Average73.33	(N/A)	Charity Pro-Am at The Cliffs/2
Driving Distance300.1	(N/A)	Career Largest Paycheck/Finish:
Driving Accuracy Percentage65.4%	(N/A)	\$2,745 –2004 The Reese's Cup Classic/T30
Greens in Regulation Pct 60.8%	(N/A)	
Putting Average 1.882		MISC. PGA TOUR STATISTICS
5 5		Career Low Round/Round: 73-2003 B.C.
MISC. NATIONWIDE TOUR STATISTICS		Open/2
2005 Low Round/Round: 68-BMW Cha	arity	



Kevin Gessino-Kraft

EXEMPT STATUS: 55th on the 2005 Nationwide Tour money

FULL NAME: Kevin Lee Gessino-Kraft

HEIGHT: 5-10 **WEIGHT: 180**

BIRTHDATE: February 20, 1971 BIRTHPLACE: Granville, OH

RESIDENCE: Lakewood, OH; plays out of Pine Hills GC

(Hinckley, OH)

FAMILY: Wife, Heather

EDUCATION: Kent State University (1994, English)

SPECIAL INTERESTS: Music, reading **TURNED PROFESSIONAL: 1995**

BEST NATIONWIDE TOUR CAREER FINISHES: 5—2005 Mark Christopher Charity Classic, T5—National Mining Association Pete Dye Classic.

BEST 2005 NATIONWIDE TOUR FINISHES: 5—Mark Christopher Charity Classic, National Mining Association Pete Dye Classic.

PROFESSIONAL CAREER:

Made the cut in 14 of 24 starts during his rookie season on the 2005 Nationwide Tour, with two top-10 finishes. Earned \$100,955 to finish the season No. 55 on the money list. Finished four strokes behind winner Jason Gore at the National Mining Association Pete Dye Classic, representing his first career top-10 on the Nationwide Tour. Collected a careerbest \$21,075 for his efforts. His next top-10 came with a solo fifth-place finish at the Mark Christopher Charity Classic. Missed the cut at the 1999 Dominion Open, his only previous start on the Nationwide Tour. Member of the Hooters Tour from 1995-2003 and the Gateway Tour from 2003-04. Was the leading money-winner the past two seasons on the Gateway Tour's Beach Series. Earned \$128,687 in 2004, thanks in large part to five victories and four runner-up finishes in 14 starts.

AMATEUR CAREER:

Earned All-American honors for Kent State in 1994.

PERSONAL:

Cites leading the money list for two seasons on the Hooters Winter Tour and the Gateway Beach Series as his biggest thrills in golf. Currently has a CD collection of over 1,600.

NATIONWIDE TOUR CAREER SUMMARY						PLAYOFF RECORD: 0-0			
Year	Events Played	Cuts Made	1st	2nd	3rd	Top 10	Top 25	Earnings	Rank
1999	1								
2005	24	14				2	8	\$100,955	55
Total	25	14				2	8	100,955	
COMB	INED ALL-TIME MO	NEY (3 TOURS):						\$100,955	

CAREER STATISTICS

2005 NATIONWIDE TOUR STATISTICS
Scoring Average
Driving Distance289.8
Driving Accuracy Percentage 67.49
Greens in Regulation Pct 67.99
Putting Average

MISC. NATIONWIDE TOUR STATISTICS

- (44) 2005 Low Round/Round: 65-Mark
- (98) Christopher Charity Classic/4
- Career Low Round/Round: 65–2005 Mark
- (44) Christopher Charity Classic/4
- Career Largest Paycheck/Finish: \$21,075-2005 National Mining Association Pete Dye Classic/T5



Matt Gogel

EXEMPT STATUS: Former Fully-Exempt PGA TOUR member

FULL NAME: Matthew John Gogel

HEIGHT: 5-10 WEIGHT: 175

BIRTHDATE: February 9, 1971 BIRTHPLACE: Denver. CO **RESIDENCE:** Mission Hills, KS FAMILY: Wife, Blair; Kimball Ann (8/14/01), Thomas

Matthew (7/8/04)

EDUCATION: University of Kansas (1994, Communications) **SPECIAL INTERESTS:** Thoroughbred racing, fly fishing,

sking

TURNED PROFESSIONAL: 1994

NATIONWIDE TOUR VICTORIES (6): 1996 Boise Open. 1997 Laurel Creek Classic. 1998 Omaha Classic, Tri-Cities Open. 1999 Louisiana Open, Cleveland Open.

PGA TOUR VICTORIES (1): 2002 AT&T Pebble Beach National Pro-Am.

BEST 2005 PGA TOUR FINISH: T7—Booz Allen Classic.

PROFESSIONAL CAREER:

Member of the Nationwide Tour from 1996-99 and the PGA TOUR from 2000-05. Former champion of the AT&T Pebble Beach National Pro-Am finished outside the top 100 on the 2005 money list for first time in six-year PGA TOUR career, with just 10 made cuts in 28 starts. Lone top-10 was T7 at the Booz Allen Classic. Posted Congressional CC course statis. Lottle Up-10 was 17 at the Bodz Allen Classic, rosted Collises record at Booz Allen Classic, opening with an 8-under-par 63 to lead Kevin Stadler by two strokes after 18 holes. Two top-10s in 2004 and finished 98th on money list. Only player to post four rounds in the 60s en route to first top-10 of season, a T6 at the Buick Championship. One stroke off the lead entering the final round of the Chrysler Classic of Greensboro in mid-October. Final-round, even-par 72 dropped finish to T8. In 2003, posted best finish on TOUR since his victory at 2002 Pebble Beach National Pro-Am with a third at

the Chrysler Classic of Greensboro. In 2002, captured his first PGA TOUR victory at the AT&T Pebble Beach National Pro-Am two years after finishing T2 and being overtaken by Tiger Woods on the back nine. This time he came from four back after 54 holes to overtake Pat Perez. Nailed a 35-foot putt for birdie on the 18th hole at Pebble Beach GL to tie Perez for the lead and won the event moments later after Perez triple-bogeyed the hole. Earned full exempt status in 2001 on the strength of four top-10s and seven top-25s. Made nine cuts out of his last 12 starts. Finished 70th on the final PGA TOUR money list. Made an impressive and successful transition in 2000 from Nationwide Tour to rookie season on PGA TOUR. Rounds of 69-68-67 gained share of third-round lead with Mark Brooks at AT&T Pebble Beach National Pro-Am. Due to weather, final round played Monday and Gogel opened with three straight birdies, but a back-nine 40 and Tiger Woods' eagle-birdie-parbirdie finish earned Woods the victory and Gogel a T2 one stroke back. Finished seventh on the 1999 Nationwide Tour money list to earn PGA TOUR card after consecutive near-misses the past two seasons. Recorded \$180,173 in earnings thanks to wins at the Louisiana Open and Cleveland Open, the fifth and sixth wins of Nationwide Tour career. First player in Nationwide Tour history to win in four consecutive years (1996-99). Defeated Casey Martin in Cleveland with a birdie on the second extra hole, running his career playoff record to 3-0, also a Nationwide Tour record. Member of the Nationwide Tour team at the unoffi-

Matt Gogel (Continued)

cial Ganter Cup Challenge. Won the individual stroke play with a 7-under-par 65 and defeated Craig Stadler in the match-play portion of the event. Finished 16th on the 1998 Nationwide Tour money list on the strength of two victories, at the Omaha Classic and Tri-Cities Open. Finished 19th on the 1997 Nationwide Tour money list. Winner of the Laurel Creek Classic in Moorestown, NJ. Collected his first Nationwide Tour title at the 1996 Boise Open. Winner of the 1995 Kansas Open. Has also played on the Asian Tour. Best finishes were fourth place at the China Open and Korea Shinhan Open.

AMATEUR CAREER:

NCAA All-American at Kansas in 1994.

While playing the 1996 Indian Open in Calcutta, met Mother Teresa. Dad purchased tickets for Matt and his brother to attend the 1982 PGA Championship at Southern Hills CC in Tulsa where he watched Tom Watson and became hooked on golf. Honorary coach of the Kansas delegation to the 2003 Special Olympics in Dublin, Ireland. Is involved in many Kansas City community activities, including Turning Point—an outreach and counseling program for people whose relatives have been stricken with cancer. Has become an avid fan of thoroughbred horse racing.

Events Played			NATIONWIDE TOUR CAREER SUMMARY							
Lventa i layeu	Cuts Made	1st	2nd	3rd	Top 10	Top 25	Earnings	Rank		
1										
1										
12	5	1			2	2	\$53,840	35		
24	16	1	1		5	8	91,429	19		
26	13	2			4	7	119,899	16		
26	17	2	1		7	12	180,173	7		
90	51	6	2		18	29	\$445,342			
	24 26 26	24 16 26 13 26 17	24 16 1 26 13 2 26 17 2	24 16 1 1 26 13 2 26 17 2 1	24 16 1 1 26 13 2 26 17 2 1	24 16 1 1 5 26 13 2 4 26 17 2 1 7	24 16 1 1 5 8 26 13 2 4 7 26 17 2 1 7 12	24 16 1 1 5 8 91,429 26 13 2 4 7 119,899 26 17 2 1 7 12 180,173		

PGA	TOUR CARE	ER SUMMA	PLAYOFF RECORD: 0-0						
Year	Events Played	Cuts Made	1st	2nd	3rd	Top 10	Top 25	Earnings	Rank
1992A	1								
1995	1	1						\$5,843	296
1997	1								
2000	30	12		1		2	4	604,199	80
2001	26	14				4	7	729,783	70
2002	25	14	1			3	4	1,089,482	57
2003	25	13			1	3	6	897,410	78
2004	25	16				2	7	817,117	98
2005	28	10				1	3	344,151	172
Total	162	80	1	1	1	15	31	4,487,986	
COMBINED ALL-TIME MONEY (3 TOURS): \$4,933,328									

PGA TOUR TOP TOUR	NAM	NT	SU	MM	IAR	Y							
Year	92	93	94	95	96	97	98	99	00	01	02	03	04
U.S. Open	CUT			T51		CUT			CUT	T12	CUT		CUT
British Open										T47			
PGA											T64		T17
THE PLAYERS									CUT	CUT	CUT	T66	T53
WGC-Accenture Match Play											T9		
WGC-NEC Invitational											T9		
Year	05												
THE PLAYERS	CUT												

CAREER STATISTICS

MISC. NATIONWIDE TOUR STATISTICS Career Low Round/Round: 62-1998 Carolina Classic/1

Career Largest Paycheck/Finish: \$54,000-1999 Louisiana Open/1

MISC. PGA TOUR STATISTICS 2005 Low Round/Round: 63-Booz Allen Classic/1

Career Low Round/Round: 62-2001 AT&T Pebble Beach National Pro-Am/2 Career Largest Paycheck/Finish: \$720,000-2002 AT&T Pebble Beach National Pro-Am/1



Bob Heintz

EXEMPT STATUS: 6th Nationwide Tour Qualifier at the 2005

PGA TOUR Qualifying Tournament FULL NAME: Robert Edward Heintz

HEIGHT: 6-0 **WEIGHT: 210**

BIRTHDATE: May 1, 1970 BIRTHPLACE: Syosset, NY

RESIDENCE: Dunedin, FL; plays out of Countryside CC

(Clearwater, FL)

FAMILY: Wife, Nancy; Eryn (5/20/96), Phillip John (6/8/99),

Daniel Robert (3/28/02)

EDUCATION: Yale University (1992, Economics)

SPECIAL INTERESTS: Family, reading, travel, collecting

TURNED PROFESSIONAL: 1992

NATIONWIDE TOUR VICTORIES (2): 1999 Shreveport Open, TOUR Championship.

BEST 2005 NATIONWIDE TOUR FINISH: T49—The Rex Hospital Open. BEST PGA TOUR CAREER FINISH: T5—2005 Valero Texas Open.

BEST 2005 PGA TOUR FINISH: T5—Valero Texas Open.

PROFESSIONAL CAREER:

Member of Nationwide Tour in 1994, 1999, 2001 and 2003-04. Member of PGA TOUR in 2000, 2002 and 2005. Rejoined the PGA TOUR in 2005 after a T21 finish at PGA TOUR National Qualifying Tournament. Finished the season No. 171 on the money list, with his lone top-10 at the Valero Texas Open (T5). Finished 77th on the Nationwide Tour money list in 2004, with top-10s at the Lake Erie Charity Classic (T7) and the Pete Dye West Virginia Classic (T8). Made the cut in 17 of 25 Nationwide Tour events in 2003, with two top-10 and seven top-25 finishes. His efforts landed him No. 44 on the final money list, with \$104,903. Best tournament showing was a T2 at the Lake Erie Charity Classic, where a 12-under-par 276 total left him one shot behind tournament winner Guy Boros. Led the Tour in Putts Per

Round with a 27.67 average. Finished No. 192 on the 2002 PGA TOUR final money list, with \$127,346. Made the cut in six of 28 tournaments. Snapped a streak of 17 missed cuts with a season-best T14 finish at the season-ending Southern Farm Bureau Classic. Led PGA TOUR in Putting in 2002, with a record 1.682 mark. Recorded one top-10 during his rookie campaign on the 2000 PGA TOUR, a T10 at the B.C. Open. His best round of the year, a 65, came in the second round of that event. A two-time winner on the 1999 Nationwide Tour, playing his best on difficult golf courses. Earned his first win at the Shreveport Open, winning by one over Joel Edwards and Craig Bowden. Earned \$40,500 for his win at Shreveport to jump from No. 105 to No. 7 on the money list. Shared the second- and third-round leads the following week at the South Carolina Classic. Fired a final-round 72 in Florence to finish second. Named Player of the Month for April. Shared the lead every day at the Tour Championship. Canned a 12-foot birdie putt on the 72nd hole to force a playoff with Marco Dawson. Used a birdie on the same hole to defeat Dawson on the first extra hole and collect a record \$72,000, moving him from No. 16 to No. 6 on the final money list. His victory propelled him to October Player of the Month honors. Medalist at the 1999 U.S. Open sectional qualifier in Atlanta. Fired rounds of 73-77 at Pinehurst and missed the cut by three strokes. Made one cut in 13 events, the Wichita Open, during his first season on the Nationwide Tour. Rookie of the Year on the 1998 Hooters Tour, finishing No. 2 on that Tour's

Bob Heintz (Continued)

money list, with \$101,221. Won the 1998 Decatur Championship on the first playoff hole by making a 60-foot birdie putt.

AMATEUR CAREER:

Three-time lvy League champion at Yale. 1992 Academic All-America. Recruited to play basketball at Yale.

PERSONAL:

From January 1996 through March 1997, gave up on golf to pursue career as a financial analyst. List heroes as Jack Nicklaus in golf and former President George Bush in politics. Dad brought him to local muni at age 6 to learn golf.

NAT	NATIONWIDE TOUR CAREER SUMMARY						PLAYOFF RECORD: 1-0					
Year	Events Played	Cuts Made	1st	2nd	3rd	Top 10	Top 25	Earnings	Rank			
1992	1											
1993	1											
1994	10	1					1	\$1,750	195			
1995	1											
1997	1											
1999	23	18	2	1		4	12	180,222	6			
2001	25	16				1	5	60,272	69			
2002	1	1						1,586	284			
2003	25	17		1		2	7	104,903	44			
2004	26	13				2	5	67,181	77			
2005	2	2						3,071	261			
Total	116	68	2	2		9	30	\$418,985				

PGA	TOUR CARE	ER SUMM <i>A</i>	PLAYOFF RECORD: 0-0						
Year	Events Played	Cuts Made	1st	2nd	3rd	Top 10	Top 25	Earnings	Rank
1999	1								
2000	34	9				1	2	\$127,412	184
2002	28	6					2	127,346	192
2004	1								
2005	24	9				1	3	355,488	171
Total	88	24				2	7	610,247	
COMB	INED ALL-TIME MO	ONEY (3 TOURS):						\$1,029,232	

PGA TOUR TOP	TOURNAMENT SUMM	IARY
Year	99	
U.S. Open	CUT	

CAREER STATISTICS

2005 NATIONWIDE TOUR STATISTICS	
Scoring Average71.00	(N/A
Oriving Distance	(N/A
Oriving Accuracy Percentage65.2%	(N/A
Greens in Regulation Pct	(N/A
Putting Average	(N/A

MISC. NATIONWIDE TOUR STATISTICS 2005 Low Round/Round: 65-Henrico County

Career Low Round/Round: 64-2003 SAS Carolina Classic/1

Career Largest Paycheck/Finish: **\$72,000**–1999 TOUR Championship/1

MISC. PGA TOUR STATISTICS 2005 Low Round/Round: 65-2 times, most recent Valero Texas Open/2 Career Low Round/Round: 65-5 times, most recent 2005 Valero Texas Open/2

Career Largest Paycheck/Finish: \$133,000-2005 Valero Texas Open/T5



Scott Hend

EXEMPT STATUS: 16th Nationwide Tour Qualifier at the

2005 PGA TOUR Qualifying Tournament

FULL NAME: Scott Robert Hend

HEIGHT: 6-0 **WEIGHT: 180**

BIRTHPLACE: Townsville, Queensland, Australia

RESIDENCE: Brisbane, Queensland, Australia

FAMILY: Wife, Leanne

SPECIAL INTERESTS: Go-kart racing, Australian Rules foot-

TURNED PROFESSIONAL: 1998

BEST NATIONWIDE TOUR CAREER FINISH: T12—2003 Alberta Calgary Classic.

BEST PGA TOUR CAREER FINISH: 3—2004 BellSouth Classic. BEST 2005 PGA TOUR FINISH: T6—Bank of America Colonial.

PROFESSIONAL CAREER:

Notched first top-10 performance of 2005, with a T5 at the Bank of America Colonial. En route to posting four rounds in the 60s, led the field in Driving Distance, averaging 347.3 yards. Led TOUR in Driving Distance in 2005, with 318.9 yard average. Only other top-10 on the PGA TOUR in 40 career starts was third at the 2004 BellSouth Classic. After finishing 136th on 2004 TOUR money list in rookie season, improved status for 2005 with T26 finish at TOUR's National Qualifying Tournament. Finished second in Driving Distance behind Hank Kuehne, with a 312.6-yard average in 2004. Made the most of first made cut of career in sixth TOUR start, finishing solo third to earn \$306,000 at the 2004 BellSouth Classic, two strokes behind champion Zach Johnson. Fired a career-best 64 in the first round of the 2004 FUNAI Classic at Walt Disney World Resort. Earned inaugural TOUR card after finishing T21 at 2003 National Qualifying Tournament. Captured the 2003 Order of Merit on the Von Nida Tour, Australia's secondary tour, thanks, in part, to a victory at the Queensland Open. Finished 21st on the 2002-03 PGA Tour of Australasia's Order of Merit, where he has been a member since 1998. Played in five 2003 Nationwide Tour events, posting two top-20s, including a career-best T12 at the Alberta Calgary Classic. Won the 2002 Victoria Open and finished 10th on the Canadian Tour Order of Merit that season.

Was a state representative at indoor cricket in his native Australia. Won tournament in Canada four days after being married, with wife, Leanne, serving as his caddie.

		NATIONWIDE TOUR CAREER SUMMARY						PLAYOFF RECORD: 0-0				
vents Played	Cuts Made	1st	2nd	3rd	Top 10	Top 25	Earnings	Rank				
2												
5	3					2	\$18,707	157				
1												
8	3					2	\$18,707					
	2	2	2	2	2	2	2	2 5 3 2 \$18,707				

PGA	TOUR CARE	ER SUMMA	PLAYOFF RECORD: 0-0						
Year	Events Played	Cuts Made	1st	2nd	3rd	Top 10	Top 25	Earnings	Rank
2004	29	11			1	1	3	\$531,263	136
2005	28	9				1	3	356,247	170
Total	57	20			1	2	6	887,510	
COMB	INED ALL-TIME MO	NEY (3 TOURS):			\$906,217				

Scott Hend (Continued)

PGA TOUR TOP TOURNAMENT SUMMARY

CAREER STATISTICS

MISC. NATIONWIDE TOUR STATISTICS Career Low Round/Round: 65–2003 Envirocare Utah Classic/2 Career Largest Paycheck/Finish: \$9,113-2003 Alberta Calgary Classic/T12 MISC. PGA TOUR STATISTICS 2005 Low Round/Round: 64-Buick Invitational/2 Career Low Round/Round: 64-2 times, most recent 2005 Buick Invitational/2

Career Largest Paycheck/Finish: \$306,000-2004 BellSouth Classic/3



Matt Hendrix

EXEMPT STATUS: 11th Nationwide Tour Qualifier at the

2005 PGA TOUR Qualifying Tournament FULL NAME: James Matthew Hendrix

HEIGHT: 6-0 **WEIGHT: 200**

BIRTHDATE: January 22, 1981

BIRTHPLACE: Aiken, SC

RESIDENCE: Aiken, SC; plays out of Thornblade CC

(Greenville, SC) **FAMILY:** Wife. Melanie

EDUCATION: Clemson University (2004, Economics)

TURNED PROFESSIONAL: 2004

BEST NATIONWIDE TOUR CAREER FINISH: T9—2005 Albertsons Boise Open.

BEST 2005 NATIONWIDE TOUR FINISH: T9—Albertsons Boise Open.

BEST PGA TOUR CAREER FINISH: T13—2005 B.C. Open.

BEST 2005 PGA TOUR FINISH: T13-B.C. Open.

PROFESSIONAL CAREER:

Will be playing his rookie season on the 2006 Nationwide Tour. Has made the cut in four of seven career starts on Tour, including a career-best T9 at the 2005 Albertsons Boise Open. In his only start on the 2005 PGA TOUR, shot a 9-under 63 in the first round to tie Glen Day for the first-round lead at the 2005 B.C. Open. Finished T13. Three TOUR starts in 2004, with a T56 at the B.C. Open his best outing.

AMATEUR CAREER:

Earned All-American honors during his junior season at Clemson University. Instrumental in leading the Tigers to the 2003 NCAA Championship. Also earned Academic All-American accolades. Member of the 2003 Walker Cup team. Winner of the 2003 Sunnehanna Amateur. Won the 4A State Championship, as well as the State Junior and the Carolinas Junior during his prep career.

PERSONAL:

Cites helping lead Clemson University to the 2003 NCAA Division I Golf Championship as his biggest thrill in golf. Third-generation Clemson student, as his grandfather and both parents are Clemson graduates. Lists his parents as his heroes. Got his start in golf at the age of seven when his dad would take him to play nine holes after he got off work.

NAT	NATIONWIDE TOUR CAREER SUMMARY							PLAYOFF RECORD: 0-0				
Year	Events Played	Cuts Made	1st	2nd	3rd	Top 10	Top 25	Earnings	Rank			
2004	3	2					1	\$5,965	225			
2005	4	2				1	1	20,450	149			
Total	7	4				1	2	\$26,415				

PGA TOUR CAREER SUMMARY							PLAYOFF RECORD: 0-0					
Year	Events Played	Cuts Made	1st	2nd	3rd	Top 10	Top 25	Earnings	Rank			
2004	3	1						\$6,750				
2005	1	1					1	51,429				
Total	4	2			1	58,179						
COMB	INED ALL-TIME MO	NEY (3 TOURS):			\$84,594							

CAREER STATISTICS

2005 NATIONWIDE TOUR STATISTICS

Scoring Average70.08	(N/A)
Driving Distance	(N/A)
Driving Accuracy Percentage70.2%	(N/A)
Greens in Regulation Pct 69.4%	(N/A)
Putting Average	(N/A)

MISC. NATIONWIDE TOUR STATISTICS 2005 Low Round/Round: 67—Albertsons Boise Open/1

Career Low Round/Round: 67–2005 Albertsons Boise Open/1

Career Largest Paycheck/Finish:

(N/A)\$18,200-2005 Albertsons Boise Open/T9 (N/A) MISC. PGA TOUR STATISTICS

2005 Low Round/Round: 63-B.C. Open/1 (N/A)Career Low Round/Round: 63-2005 B.C. (N/A)Open/1

> Career Largest Paycheck/Finish: \$51,429-2005 B.C. Open/T13



Brian Henninger (hen-un-JUR)

EXEMPT STATUS: 61st on the 2005 Nationwide Tour money

FULL NAME: Brian Hatfield Henninger

HEIGHT: 5-8 WEIGHT: 150

BIRTHDATE: October 19, 1962 BIRTHPLACE: Sacramento, CA **RESIDENCE:** Wilsonville, OR; plays out of Bandon Dunes

Resort (Bandon, OR); Oregon GC (West Linn, OR)

FAMILY: Wife, Catherine: Carlin (6/10/93), Hunter (11/18/95).

Mia (10/29/04)

EDUCATION: University of Southern California (1987,

Psychology)

TURNED PROFESSIONAL: 1987

NATIONWIDE TOUR VICTORIES (3): 1992 South Texas Open, Macon Open, Knoxville

BEST 2005 NATIONWIDE TOUR FINISHES: T2—Envirocare Utah Classic; T5— Albertsons Boise Open.

PGA TOUR VICTORIES (2): 1994 Deposit Guaranty Golf Classic. 1999 Southern Farm Bureau Classic

BEST 2005 PGA TOUR FINISH: T50—Southern Farm Bureau Classic.

PROFESSIONAL CAREER:

Member of the PGA TOUR from 1993-2003. Member of the Nationwide Tour 1991-92 and 2004-05. Made the cut in 12 of 20 starts on the 2005 Nationwide Tour, with two top-10 finishes. Wrapped up the season No. 61 on the money list, with \$87,952. Cracked the top 10 for the first time that season in his 15th start, finishing T2 at the Envirocare Utah Classic. At 12-under-par 276, finished just one shot behind tournament winner Garrett Willis. Came back two weeks later with a solid T5 at the Albertsons Boise Open to move to No. 60 on the official money list. Made the cut in three of nine starts on the 2004 Nationwide Tour, with a T5t at the Virginia Board Open his best above the properties. with a T35 at the Virginia Beach Open his best showing. A T65 at the Chrysler Classic of Tucson was his only made cut in nine starts on the 2004 PGA TOUR. Missed regaining his full PGA TOUR privileges for the first time since 2001 by one stroke at the 2003 Qualifying Tournament. Played in 17 PGA TOUR events in 2003, with two top-25s and a season best T18 at the B.C. Open. His T3 finish at the 2002 B.C. Open was first top-10 since T4 at the 2000 Reno-Tahoe Open and best finish since T3 finish at the 1999 John Deere Classic. Carded final-round 65 to jump from 20th into to p10, two strokes behind champion Spike McRoy. In 2001, failed to finish in the top 125 for first time since 1996 and didn't post a top-10 for the first time in his career. Best finish in 2000 came at the Reno-Tahoe Open, where a second-round, 9-under-par 63 tied the Montreux G&CC course record. Collected second career PGA TOUR victory and second victory at Annandale GC in his final official event of 1999. Three-stroke victory over Chris DiMarco at Southern Farm Bureau Classic marked second time in five years he has won in Mississippi. Each of his wins has been over less than 72 holes. The 1999 tournament was reduced to 54 holes because of the Payne Stewart memorial service and rain that a forced Monday finish. First TOUR victory came at rain-plagued 1994 Deposit Guaranty Golf Classic. After rain forced cancellation of Sunday's final round, birdied first playoff hole for victory. Playing in his first Masters in 1995, shared 54-hole lead with Ben Crenshaw before closing 76 left him T10. First joined PGA TOUR in 1993 after finishing second on 1992 Nationwide Tour money list, with victories at South Texas Open, Macon Open and Knoxville Open. Leading money-winner on 1989 Golden State Tour.

AMATEUR CAREER:

Made University of Southern California golf team as a walk-on.

Outstanding prep tennis player who switched to golf as high school junior. Twice reached semifinals of state high school tennis tournament.

NAT	IONWIDE TO	UR CAREE	PLAYOFF RECORD: 0-0						
Year	Events Played	Cuts Made	1st	2nd	3rd	Top 10	Top 25	Earnings	Rank
1990	2	2					1	\$2,325	158
1991	27	10					5	10,878	89
1992	28	15	3		1	7	11	128,301	2
1994	4	2		1		1	1	23,905	59
2002	1								
2003	2	2						5,252	226
2004	9	3						5,846	229
2005	20	12		1		2	3	87,952	61
Total	93	46	3	2	1	10	21	\$264,459	

PGA	TOUR CARE	ER SUMMA		P	LAYOFF	RECORD:	1-0				
Year	Events Played	Cuts Made	1st	2nd	3rd	Top 10	Top 25	Earnings	Rank		
1993	30	16				1	3	\$112,811	130		
1994	21	16	1	1		2	2	294,075	63		
1995	28	11				2	3	166,730	114		
1996	28	15				1	5	135,680	142		
1997	25	15		1		3	6	329,864	71		
1998	29	19				2	5	256,714	114		
1999	29	19	1		1	4	6	774,486	55		
2000	29	16				2	6	527,741	91		
2001	29	10					2	160,814	184		
2002	20	12			1	1	3	281,614	158		
2003	17	12					2	166,003	183		
2004	9	1						6,240	261		
2005	2	1						7,236	261		
Total	296	163	2	2	2	18	43	3,220,007			
COMBINED ALL-TIME MONEY (3 TOURS): \$3,484,466											

PGA TOUR TOP TOURNAMENT SUMMARY											
Year	94	95	96	97	98	99	00	01	02	03	
Masters		T10	CUT								
U.S. Open			CUT				CUT	CUT		T66	
PGA	T75	CUT		T49			T46				
THE PLAYERS		CUT	CUT	CUT	T66	CUT	CUT	CUT			

CAREER STATISTICS

2005 NATIONWIDE TOUR STATISTICS
Scoring Average71.05
Driving Distance288.2
Driving Accuracy Percentage67.8%
Greens in Regulation Pct
Putting Average 1.776

MISC. NATIONWIDE TOUR STATISTICS 2005 Low Round/Round: 65-3 times, most recent Albertsons Boise Open/1 Career Low Round/Round: 63-1992 Knoxville Open/3

(52) \$35,467-2005 Envirocare Utah Classic/T2 (105)MISC. PGA TOUR STATISTICS 2005 Low Round/Round: 67-Southern Farm

Career Largest Paycheck/Finish:

(39) Bureau Classic/1 Career Low Round/Round: 63-5 times, most recent 2000 Reno-Tahoe Open/2 Career Largest Paycheck/Finish: \$360,000-1999 Southern Farm Bureau



Glen Hnatiuk (NATCH-ik)

EXEMPT STATUS: Former Fully-Exempt PGA TOUR Member

FULL NAME: Glen Anthony Hnatiuk

HEIGHT: 6-2 **WEIGHT:** 185

BIRTHDATE: May 15, 1965

BIRTHPLACE: Selkirk, Manitoba, Canada

RESIDENCE: Homosassa, FL; plays out of World Woods GC

(Brooksville, FL)

FAMILY: Wife, Julia; Aileen Caitlin (2/6/96), Morgan Mary

(12/28/97)

EDUCATION: University of Southern Mississippi

SPECIAL INTERESTS: Family, sports **TURNED PROFESSIONAL:** 1990

NATIONWIDE TOUR VICTORIES (1): 2000 Monterrey Open.

BEST PGA TOUR CAREER FINISHES: 2—2001 John Deere Classic, T2—2003 Buick Open, 2004 FUNAl Classic at Walt Disney World Resort.

BEST 2005 PGA TOUR FINISHES: T8—Bay Hill Invitational, Michelin Championship at Las Vegas.

PROFESSIONAL CAREER:

Finished No. 199 on the 2005 PGA TOUR, placing outside the top 125 for the second straight season. In 2004, limited to nine events due to lateral epicondylitis, or "tennis elbow," in his left arm. Did not play after the MCI Heritage in April. Underwent surgery to correct problem in May. Top finish was T20 at the BellSouth Classic. Canadian secured status for 2004 in final full-field event of 2003 at the Chrysler Championship. Rebounded from first-round 74 to finish T49, jumping from 130th to 124th on the PGA TOUR money list, with a paycheck of \$11,976. Bumped Per-Ulrik Johansson to No. 126. Late in September recorded a T7 at the Valero Texas Open for his best finish on TOUR since T3 at the 2000 B.C. Open. Made 19 cuts in 28 starts in 2002, finishing 120th on the money list, with \$558,940. Shared the first-round lead at the FedEx St. Jude Classic after opening with 65. Was the outright leader through 36 and 54 holes at the TPC at Southwind, including a four-stroke lead heading into the final round. Shot a closing 77 for T14. Began the 2001 season on a positive note with a T15 at the Touchstone Energy Tucson Open. Entered final round tied for second, two strokes back of the lead. Best effort of the season (T9) came at the Marconi Pennsylvania Classic. T3 at the 2000 B.C. Open, career-best finish and T6 at The INTERNATIONAL earned his largest TOUR paycheck, \$121,625. Member of the Nationwide Tour in 1999. Made a 12foot birdie putt on 72nd hole for one-stroke win at the Tri-Cities, his first 72-hole victory. Victory assured a return to PGA TOUR in 2000 moving him to 11th on Nationwide Tour money list, where he eventually finished eighth. Joined Matt Gogel as one of two players to win Nationwide events in four separate years. Finished 165th on 1998 PGA TOUR money list and extremed to Nationwide events in four separate years. Finished 165th on 1998 PGA TOUR money list and returned to Nationwide Tour. Top finish was T14 at the Tucson Chrysler Classic. Eight top-10s helped him earn the 10th spot on the 1997 Nationwide Tour money list. Earned his third career title at the rain-shortened Carolina Classic in 1996, thanks to a finalround 8-under-par 64. Won the 1995 Utah Classic in a playoff over Franklin Langham and Harry Rudolph. First Nationwide Tour win came as a Monday qualifier at the 1992 Mississippi Gulf Coast Classic.

PERSONAL:

1988 All-Metro Conference selection at University of Southern Mississippi. Was a member of the Western Canadian Junior "B" championship hockey team prior to moving to the United States.

NAT	IONWIDE TO	UR CAREEF	PLAYOFF RECORD: 2-1						
Year	Events Played	Cuts Made	1st	2nd	3rd	Top 10	Top 25	Earnings	Rank
1992	19	6	1			1	2	\$30,234	52
1993	28	4					1	4,376	146
1994	26	13				1	4	18,526	76
1995	27	18	1	1		4	11	102,547	14
1996	23	16	1		1	4	6	79,700	23
1997	24	19		1	1	8	14	116,381	10
1999	25	20	1	3		9	14	176,085	8
Total	172	96	4	5	2	27	52	527,849	

PGA	TOUR CARE	ER SUMMA	PLAYOFF RECORD: 0-0						
Year	Events Played	Cuts Made	1st	2nd	3rd	Top 10	Top 25	Earnings	Rank
1997	2	2						\$8,625	281
1998	30	15					3	148,098	165
2000	30	16			1	2	5	482,744	101
2001	31	23				1	5	434,524	119
2002	28	19				1	8	558,940	120
2003	29	18				2	4	488,429	124
2004	9	4					1	103,500	215
2005	21	8					2	185,162	199
Total	180	105			1	6	28	2,410,023	
COMB	INED ALL-TIME MO	NEY (3 TOURS):			\$2,937,872				

Year 01 02 03 04 THE PLAYERS T58 CUT T39 CUT	PGA TOUR TOP TOURNAMENT SUMMARY											
THE PLAYERS T58 CUT T39 CUT	Year	01	02	03	04							
	THE PLAYERS	T58	CUT	T39	CUT							

CAREER STATISTICS

MISC. NATIONWIDE TOUR STATISTICS
Career Low Round/Round: 63–2 times,
most recent 1997 Dakota Dunes Open/3
Largest Career Paycheck/Finish:
\$40,500–1999 Tri-Cities Open/1

MISC. PGA TOUR STATISTICS
Career Low Round/Round: 64–5 times,
most recent 2003 Valero Texas Open/3
Largest Career Paycheck/Finish:
\$121.625–2000 The International/Tf6



S.K. Ho

EXEMPT STATUS: 21st Nationwide Tour Qualifier at the

2005 PGA TOUR Qualifying Tournament

FULL NAME: Suk Hu Ho

HEIGHT: 5-8 **WEIGHT:** 167

BIRTHDATE: August 20, 1973 **BIRTHPLACE:** Pusan, South Korea

RESIDENCE: Kyunggi-Do, South Korea

FAMILY: Wife, Hae Young

EDUCATION: Korea National Sports University (1996,

Physical Education)

SPECIAL INTERESTS: Music, movies TURNED PROFESSIONAL: 1995

BEST PGA TOUR CAREER FINISH: T27—2004 WGC-NEC Invitational. **BEST 2005 PGA TOUR FINISH:** T64—WGC-American Express Championship.

PROFESSIONAL CAREER:

Has played on the Japan Golf Tour from 2001-05 and the Korea PGA from 1995-2005. Winner of the Japan PGA Championship in 2004-05, earning five-year exemptions on the Tour in the process. Also claimed victories at the 2004 Japan Golf Tour Championship and the 2005 JCB Classion Sendai Championship. Finished third on the Japan Golf Tour's Order of Merit list in 2004. Has played in five major championships the past three years, with a T28 at the 2003 British Open his best outing. Career-best finish on the PGA TOUR was T27 at the 2004 World Golf Championships-NEC Invitational. Claimed his first title on the Asian PGA Tour by winning the Shinhan Donghae Open in South Korea in September 2002. Made a double eagle in the tournament and beat Simon Yates in a two-hole playoff. Also won his initial Japan Golf Tour event in July 2002, the first Korean winner in Japan since 1999. Played 2002 and 2003 WGC-World Cup for South Korea, partnering with K.J. Choi. In 2002 in Mexico, the duo finished T3. Posted three international victories in 2001 at the Gijimagoguan Cup, Iiyama Tour and the Pocari Sweat Open.

PERSONAL:

Lists Tom Watson as his hero. Got his start in golf from his dad at the age of 10.

PGA	TOUR CARE	ER SUMMA	PLAYOFF RECORD: 0-0						
Year	Events Played	Cuts Made	1st	2nd	3rd	Top 10	Top 25	Earnings	Rank
2003	1	1						\$41,330	
2004	4	3						13,200	
2005	3	2						15,419	
Total	8	6		69,949					
сомв	INED ALL-TIME MO	NEY (3 TOURS):			\$69,949				

PGA TOUR TOP TOUR	NAM	ENT	SU	MMARY
Year	03	04	05	
British Open	T28	CUT	T74	
PGA		T55	CUT	
WGC-NEC Invitational		T27		
WGC-American Express Champ		53	T64	

CAREER STATISTICS

MISC. PGA TOUR STATISTICS 2005 Low Round/Round: 71–2 times, most recent WGC-American Express Championship/3 Career Low Round/Round: 67–2004 WGC-NEC Invitational/2 Career Largest Paycheck/Finish: \$58,000–2004 WGC-NEC Invitational/T27



Ryan Howison

EXEMPT STATUS: 17th Nationwide Tour Qualifier at the

2005 PGA TOUR Qualifying Tournament **FULL NAME:** Ryan Eugene Howison

HEIGHT: 5-10 **WEIGHT:** 185

BIRTHDATE: December 26, 1966 **BIRTHPLACE:** Columbus, OH

RESIDENCE: Jupiter, FL; plays out of Abacoa GC

FAMILY: Single

EDUCATION: University of North Carolina (1989, Business

Administration)

SPECIAL INTERESTS: Baseball, church, labrador retriever

(Brandy)

TURNED PROFESSIONAL: 1990

NATIONWIDE TOUR VICTORIES (3): 1997 Lakeland Classic. 1999 Lakeland Classic, Ozarks Open.

BEST 2005 NATIONWIDE TOUR FINISH: T31—Scholarship America Showdown.

BEST PGA TOUR CAREER FINISH: T29—2000 Shell Houston Open.

PROFESSIONAL CAREER:

Member of Nationwide Tour from 1996-99 and 2001-04. Member of the PGA TOUR in 1995 and 2000. Among his six starts on the Nationwide Tour in 2005 was a season-best T31 at the Scholarship America Showdown. Made the cut in 12 of 20 starts on the 2004 Nationwide Tour. Concluded the season No. 87 on the money list, with \$54,560. Had his best showing of the season, a T13 at the Samsung Canadian PGA Championship, one of six top-25 finishes. Made the cut in 13 of 21 events on the 2003 Nationwide Tour, finishing the season No. 94 on the money list, with \$44,369. Cracked the top 25 on five occasions, including three times in his last five events of the year. T15 at the Mark Christopher Charity Classic was his top performance of the season. Finished No. 170 on the 2002 Nationwide Tour money list, with \$11,089. Made the cut in four of 11 tournaments. Tallied two top-25

finishes, including a season-best T22 at the LaSalle Bank Open. Made the cut in 13 of 23 Nationwide Tour events in 2001, with two top-25 finishes—T8 at the Omaha Classic and T14 at the Gila River Golf Classic, where he posted a season-best 15-under-par total. During the 2000 PGA TOUR season, recorded just one top-30 finish, a T29 at the Shell Houston Open to finish No. 193 on the final money list. Two-time winner on the Nationwide Tour in 1999. Finished 10th on the season money list to earn his spot on the 2000 PGA TOUR. Carded a final-round 68 to come from two strokes off the pace and win the Lakeland Classic by one over Glen Hnatiuk, Jim McGovern and Shaun Micheel. At that time joined Chris Smith (1995, 1997 Dakota Dunes Open) as the only players in Tour history to win the same event twice. Second victory came at the Ozarks Open in a playoff over Edward Fryatt. Finished 18-under at Ozarks and overcame a six-stroke deficit at the midway point to join Fryatt in the playoff. Had three runner-up finishes in 1998, including playoff losses at the Knoxville Open and the Dakota Dunes Open. Earned his first career Nationwide Tour victory at the 1997 season-opening Lakeland Classic by three strokes over Mark Carnevale. Earned card for 1995 PGA TOUR at 1994 National Qualifying Tournament, where he finished T37. Status allowed him only 19 PGA TOUR events, so he filled balance of 1995 with 11 Nationwide Tour events. Winner of the 1993 Bahamas Lucaya Pro-Am and 1994 Benson & Hedges Trinidad & Tobago Open.

Ryan Howison (Continued)

PERSONAL:

Was a third baseman on the 1989 North Carolina baseball team, which advanced to the College World Series in Omaha. Won College Scholar-Athlete Award in 1989 at UNC. Did not play college golf. Says he decided to pursue a golf career the day after the 1989 College World Series. Has twice undergone shoulder surgery due to baseball injury.

NAT	IONWIDE TO	UR CAREEF	PLAYOFF RECORD: 1-						
Year	Events Played	Cuts Made	1st	2nd	3rd	Top 10	Top 25	Earnings	Rank
1993	1								
1995	11	7				1	2	\$17,876	93
1996	25	11				2	2	14,148	102
1997	23	7	1			1	1	39,298	52
1998	27	15		3		4	6	100,477	22
1999	27	20	2	1		5	8	154,815	10
2000	2	1						1,290	272
2001	23	13				1	2	40,084	92
2002	11	4					2	11,089	170
2003	21	13					5	44,369	94
2004	20	12					6	54,559	87
2005	6	3						5,955	206
Total	197	106	3	4		14	34	\$483,959	

PGA	TOUR CARE	ER SUMMA	PLAYOFF RECORD: 0-0						
Year	Events Played	Cuts Made	1st	2nd	3rd	Top 10	Top 25	Earnings	Rank
1995	19	4						\$11,078	255
1998	1	1						3,996	325
2000	30	11						99,149	193
Total	50	16						114,222	
СОМВ	INED ALL-TIME MO	ONEY (3 TOURS):				\$598,181			

CAREER STATISTICS

2005 NATIONWIDE TOUR STATISTICS

Scoring Average71.94	(N/A)
Driving Distance281.3	(N/A)
Driving Accuracy Percentage72.2%	(N/A)
Greens in Regulation Pct 62.7%	(N/A)
Putting Average	(N/A)
0 0	

MISC. NATIONWIDE TOUR STATISTICS 2005 Low Round/Round: 67-Scholarship America Showdown/1

Career Low Round/Round: 63-1997 Puget Sound Open/2

Career Largest Paycheck/Finish: \$45,000-1999 Ozarks Open/1

MISC. PGA TOUR STATISTICS

N/A) Career Low Round/Round: 66-3 times. N/A) most recent 2000 Southern Farm Bureau Classic/4

Career Largest Paycheck/Finish: \$16,676-2000 Shell Houston Open/T29



Bradley Hughes

EXEMPT STATUS: 18th Nationwide Tour Qualifier at the

2005 PGA TOUR Qualifying Tournament **FULL NAME:** Bradley Stuart Hughes

HEIGHT: 5-9 **WEIGHT: 190**

BIRTHDATE: February 10, 1967 BIRTHPLACE: Melbourne, Australia RESIDENCE: Mauldin, SC

FAMILY: Madison (2/19/96), Evan (11/23/98), Nathan (10/8/01), Brennan (10/8/01), Georgia (7/7/03) **SPECIAL INTERESTS:** Music, computers, all sports

TURNED PROFESSIONAL: 1988

NATIONWIDE TOUR VICTORIES (1): 2004 Preferred Health Systems Wichita Open. BEST PGA TOUR CAREER FINISHES: T2—1998 CVS Charity Classic, 1999 Kemper Open.

BEST 2005 PGA TOUR FINISH: T29—U.S. Bank Championship in Milwaukee.

PROFESSIONAL CAREER:

Member of the Nationwide Tour in 2003-04 and the PGA TOUR from 1997-2002 and 2005. Made the cut in six of 20 starts on the 2005 PGA TOUR, with a T29 at the U.S. Bank Championship in Milwaukee his best outing. Made the cut in 18 of 26 appearances on the 2004 Nationwide Tour, including eight top-25 finishes. Finished the year No. 12 on the official money list, with \$233,968. Claimed his first Tour victory at the Preferred Health Systems Wichita Open. Shot rounds of 71-65-69-65 to finish at 14-under 270. Birdied the first playoff hole to hold off Erik Compton, Scott Harrington and Hunter Haas for the \$85,500 first-place prize. Other top-10 finishes came at the New Zealand PGA Championship (T2) and the Albertsons Boise Open (T4). Made the cut in five of 20 events on the 2003 Nationwide Tour. Posted three top-25s, with T15 at the Clearwater Classic his best showing. Finished No. 203 on the 2002 Nationwide Tour, with \$6,264. Only played in six tournaments, making the cut in four. Best performance was a T36 at the Louisiana Open.Minimal Nationwide Tour experience prior to 2002. Finished T22 at the 1998 Louisiana Open in his only made cut in two appearances. Was T31 at the Alabama Classic, his only made cut in four appearances on the 1995 Nationwide Tour. Missed full PGA TOUR privileges for 2002 by \$94, finishing No. 126 on the 2001 PGA TOUR money list. Earned \$406,258 in 33 events, the third consecutive year with PGA TOUR earnings in excess of \$400,000. Recorded two the till collective year With FaA ToON earlings in excess of \$400,000. Rectiled two top-10s in 2001, including T3 at the Kemper Insurance Open. Second-round 63 at Kemper tied career low on the PGA TOUR. Other top-10 came at the John Deere Classic, a T10. Two career runner-up finishes, at the 1999 Kemper Insurance Open and 1998 CVS Charity Classic. Won third tournament as a professional—the 1988 Western Australia Open. Shot 10-under-par 62 in his first round on European Tour (1989 Benson and Hedges International). Winner of 1987-88 Victoria Amateurs, 1988 New Zealand Amateur, 1990 South Australian PGA, 1993 Microsoft Australian Masters, 1996 Australian Players Championship. Australian Tour Rookie of the Year in 1988, when he finished 31st on money list. Member

of International Team in 1994 Presidents Cup competition, replacing an ill Greg Norman. Compiled a 1-3 overall record. Member of Australia's 1996-97 World Cup team.

AMATEUR CAREER:

Played in the 1982 Victorian Open as a 14-year old amateur.

Signed with Melbourne Football Club to play Australian Rules Football. Shares same birthday as Greg Norman but is 12 years younger. Worked as a clerk on the waterfront docks in Melbourne before turning pro.

NAT	IONWIDE TO	UR CAREEF	PLAYOFF RECORD: 1-0						
Year	Events Played	Cuts Made	1st	2nd	3rd	Top 10	Top 25	Earnings	Rank
1995	4	1						\$1,160	226
1998	2	1					1	2,700	191
2002	6	4						6,264	203
2003	20	5					3	21,722	139
2004	26	18	1	1		3	8	233,968	12
2005	4								
Total	62	29	1	1		3	12	\$265,814	

Bradley Hughes (Continued)

PGA	TOUR CARE	ER SUMMA	PLAYOFF RECORD: 0-0						
Year	Events Played	Cuts Made	1st	2nd	3rd	Top 10	Top 25	Earnings	Rank
1989	1								
1993	2	1					1	\$28,125	200
1994	7	5					1	29,891	212
1995	6	1						7,146	281
1996	5	3				2	2	74,420	182
1997	27	12				1	3	142,793	142
1998	23	10		1		3	4	370,767	80
1999	31	18		1		2	5	471,321	83
2000	33	13				3	5	469,590	103
2001	33	14			1	2	3	406,258	126
2002	22	8						85,450	205
2003	2								
2004	1								
2005	20	6						76,819	220
Total	213	91		2	1	13	24	2,162,580	
COMBINED ALL-TIME MONEY (3 TOURS): \$2,428,394									

PGA TOUR TOP TOURNAMENT SUMMARY										
Year 94 95 96 97 98 99 00 01										
Masters CUT										
U.S. Open T39 T45 T16 CUT										
British Open CUT T44 T49										
PGA CUT										
THE PLAYERS T62 CUT CU										

CAREER STATISTICS

2005 NATIONWIDE TOUR STATISTICS

JUSTIANION THE TOOM ON THE TOO	
Scoring Average73.38	
Oriving Distance	
Oriving Accuracy Percentage64.5%	
Greens in Regulation Pct66.0%	
Outting Average	

MISC. NATIONWIDE TOUR STATISTICS 2005 Low Round/Round: 67-Henrico County

Career Low Round/Round: 65-3 times, most recent 2004 Preferred Health Systems Wichita Open/4

Career Largest Paycheck/Finish:

(N/A) \$85,500-2004 Preferred Health Systems (N/A) Wichita Open/1 (N/A)

(N/A) MISC. PGA TOUR STATISTICS

(N/A) 2005 Low Round/Round: 67-4 times, most recent Buick Championship/2 Career Low Round/Round: 63-2 times, most recent 2001 Kemper Insurance Open/2 Career Largest Paycheck/Finish:

\$220,000–1999 Kemper Open/T2



Tripp Isenhour

EXEMPT STATUS: 31st Nationwide Tour Qualifier at the

2005 PGA TOUR Qualifying Tournament FULL NAME: John Henry Isenhour III

HEIGHT: 5-11 WEIGHT: 185

BIRTHDATE: April 6, 1968 BIRTHPLACE: Salisbury, NC **RESIDENCE:** Orlando, FL; plays out of Grand Cypress

FAMILY: Wife, Kelly Lynn; three children

EDUCATION: Georgia Tech (1990, Industrial Management)

SPECIAL INTERESTS: Gourmet cooking **TURNED PROFESSIONAL: 1990**

PGA TOUR event, the BellSouth Classic, tying for 59th. Did not play in another PGA TOUR

event until 2000. Winner of the 1998 Trinidad Open and Kansas Open.

NATIONWIDE TOUR VICTORIES (2): 2000 Mississippi Gulf Coast Open. 2003 BMW Charity Pro-Am at The Cliffs.

BEST 2005 NATIONWIDE TOUR FINISHES: T17—The Rex Hospital Open, LaSalle Bank Open; T21—Price Cutter Charity Championship.

BEST PGA TOUR CAREER FINISH: T5—2002 FedEx St. Jude Classic.

BEST 2005 PGA TOUR FINISH: T69—Valero Texas Open.

AMATEUR CAREER:

All-America selection in 1990 at Georgia Tech.

PERSONAL:

Noted for his cooking expertise at home.

NATIONWIDE TOUR CAREER SUMMARY							PLAYOFF RECORD: 0-0				
Year	Events Played	Cuts Made	1st	2nd	3rd	Top 10	Top 25	Earnings	Rank		
1992	2										
1993	1										
1994	2	2				1	1	\$7,440	119		
1996	18	4					1	4,253	166		
1997	5	4				1	2	8,445	133		
1998	8	4					4	7,923	138		
1999	27	17				3	9	65,324	41		
2000	23	17	1	2	1	6	9	219,630	8		
2002	3	1					1	4,530	228		
2003	21	17	1	1	1	5	10	262,646	8		
2004	1										
2005	17	6					3	28,904	127		
Total	128	72	2	3	2	16	40	\$609,095			

PROFESSIONAL CAREER:

Member of the PGA TOUR in 2001-02 and 2004. Member of the Nationwide Tour 1996, 1998-2000, 2003 and 2005. Made the cut in six of 17 starts on Tour in 2005, finishing No. 127 on the money list. T17 finishes at the LaSalle Bank Open and The Rex Hospital Open were his season-bests. Played in seven events on the 2005 PGA TOUR via a Major Medical Extension, but failed to earn enough money to keep his TOUR card. Best outing was T69 at the Valero Texas Open. Limited to 22 events on PGA TOUR in 2004 due to hand injury. Made eight cuts, with best finish T37 at the Buick Invitational. Returned to PGA TOUR in 2004 after earning TOUR card for second time in career after finishing eighth on the 2003 Nationwide Tour money list. Got off to a hot start in 2003, with nine top-25s in his first 11 events, including his second career win at the BMW Charity Pro-Am at The Cliffs. Collected \$103,500 paycheck and surpassed the million-dollar mark (\$1,055,469) in earnings on both tours. With three top-four finishes, was awarded Nationwide Tour Player of the Month honors in May. Closed out the Albertsons Boise Open in a rush, making nine birdies over his final 10 holes. His back-nine 28, the best nine-hole score of the season on Tour, boosted him to a final-round 64 and a share of second place, good for \$52,800. His runner-up finish was one of five top-10 showings in 2003. Had a hole-in-one during the first round of the Gila River Golf Classic. Finished No. 154 on the 2002 PGA TOUR money list, with \$319,210. Made the cut in 14 of 21 tournaments, with three top-25s. Best tournament was a T5 at the FedEx St. Jude Classic. In 2001, earned \$299,452 as a rookie to rank No. 146 on the TOUR money list. Posted career-low final-round 63 for T7 at Canon Greater Hartford Open, his best finish of season. Recorded Nationwide Tour victory at Mississippi Gulf Coast Open in 2000 and received Player of the Month honors for March. In 1994, made the cut in his first

Tripp Isenhour (Continued)

PGA	TOUR CARE	ER SUMM <i>A</i>	PLAYOFF RECORD: 0-0						
Year	Events Played	Cuts Made	1st	2nd	3rd	Top 10	Top 25	Earnings	Rank
1994	1	1						\$2,604	300
2001	31	16				1	4	299,452	146
2002	21	14				1	3	319,210	154
2004	22	8						90,699	218
2005	7	2						14,448	252
Total	82	41				2	7	726,413	
сомв	INED ALL-TIME MO	NEY (3 TOURS):			\$1,335,508				

PGA TOUR TOP	PGA TOUR TOP TOURNAMENT SUMMARY										
Year	01	02	03	04							
U.S. Open	CUT			CUT							

CAREER STATISTICS

2005 NATIONWIDE TOUR STATISTICS
Scoring Average71.74
Driving Distance290.4
Driving Accuracy Percentage 66.4%
Greens in Regulation Pct 65.8%
Putting Average 1.820

MISC. NATIONWIDE TOUR STATISTICS 2005 Low Round/Round: 64—LaSalle Bank

Career Low Round/Round: 63–2003 Henrico County Open/4

Career Largest Paycheck/Finish:

\$103,500-2003 BMW Charity Pro-Am at The Cliffs/1

MISC. PGA TOUR STATISTICS

(94)(107) **2005 Low Round/Round: 68**–3 times, most recent Valero Texas Open/2

Career Low Round/Round: 63-2001 Canon Greater Hartford Open/4

Career Largest Paycheck/Finish: \$133,475-2002 FedEx St. Jude Classic/T5



Andrew Johnson

EXEMPT STATUS: 2005 Tournament Winner

FULL NAME: Andrew Travis Johnson

HEIGHT: 5-11 **WEIGHT: 160**

BIRTHDATE: January 10, 1972 BIRTHPLACE: Columbus, IN

RESIDENCE: Orlando, FL; plays out of Isleworth CC

(Windermere, FL)

FAMILY: Single

EDUCATION: Ball State University (1994, Human Resource

Management)

SPECIAL INTERESTS: Movies, weight training

TURNED PROFESSIONAL: 1995

NATIONWIDE TOUR VICTORIES (1): 2005 Cleveland Open. BEST 2005 NATIONWIDE TOUR FINISH: 1—Cleveland Open.

PROFESSIONAL CAREER:

Made the cut in nine of 22 events during his rookie season on the 2005 Nationwide Tour, with one top-10 finish. Concluded the season No. 58 on the money list, with \$98,987. A T21 finish at the BMW Charity Pro-Am at The Cliffs represented his best finish among his first 15 starts of the season. Appeared to be headed for his 11th missed cut after opening with a 2-over-par 73 in the first round of the Cleveland Open. Made the cut by two strokes after a second-round, 3-under 68. Pulled into a tie for the lead after 54 holes with a courserecord, 9-under-par 62 in the third round. Ran away with his first career win by three strokes with a final-round, 4-under 67, collecting a career-best \$81,000 for his efforts. His 62-67 finish was the lowest final 36-hole score of the season. The win propelled him to the No. 41 spot on the money list at the time. Member of the Canadian Tour from 2000-04. Made the cut in five of seven starts on the Canadian Tour last year, with his best showing a T3 at the Barton Creek Challenge. Runner-up finish at the 2002 MTS Classic was his best finish on that Tour. Member of the European Challenge Tour in 2003 and the Hooters Tour in 2004.

Biggest thrill in golf was shooting a 60 at the age of 17. Lists his dad, who was a firefighter for 35 years, as his hero. His mother is a school teacher. Got his start in golf from his parents.

NATIONWIDE TOUR CAREER SUMMARY							PLAYOFF RECORD: 0-0			
Year	Events Played	Cuts Made	1st	2nd	3rd	Top 10	Top 25	Earnings	Rank	
1998	2	1						\$473	288	
2003A	1									
2005	22	9	1			1	2	98,987	58	
Total	25	10	1			1	2	99,459		
COMBI	COMBINED ALL-TIME MONEY (3 TOURS): \$99,459									

CAREER STATISTICS

_			
2005	NATIONWIDE TOUR STATISTICS		MISC. NATIONWIDE TOUR STATISTICS
Scorii	ng Average	(118)	2005 Low Round/Round: 62—Cleveland
Drivir	ng Distance	(51)	Open/3
	ng Accuracy Percentage63.4%	(79)	Career Low Round/Round: 62–2005
Green	ns in Regulation Pct66.2%	(85)	Cleveland Open/3
Puttir	ng Average	(129)	Career Largest Paycheck/Finish:
			\$81,000 –2005 Cleveland Open/1
			· ·



Kevin Johnson

EXEMPT STATUS: 29th Nationwide Tour Qualifier at the

2005 PGA TOUR Qualifying Tournament **FULL NAME:** Kevin James Johnson

HEIGHT: 6-0 **WEIGHT**: 190

BIRTHDATE: April 25, 1967 **BIRTHPLACE**: Plymouth, MA

RESIDENCE: Palm Beach Gardens, FL; plays out of Bear

Lakes CC (West Palm Beach, FL)

FAMILY: Wife, Christa; Jordan Paige (7/17/00), Jade

Alexandra (11/29/02)

EDUCATION: Clemson University (1989, Economics and

Marketing)

SPECIAL INTERESTS: Boating, fishing TURNED PROFESSIONAL: 1990

NATIONWIDE TOUR VICTORIES (3): 1997 Puget Sound Open. 1999 South Carolina Classic. 2000 Permian Basin Open.

BEST 2005 NATIONWIDE TOUR FINISHES: 5—Canadian PGA Championship; T8—Price Cutter Charity Championship.

BEST PGA TOUR CAREER FINISH: T11—2001 Bob Hope Chrysler Classic.

PROFESSIONAL CAREER:

Member of Nationwide Tour in 1990, 1996-2000 and 2002-05. Member of the PGA TOUR in 2001. Finished the 2005 Nationwide Tour season No. 86 on the money list, with \$56,589. Made the cut in eight of 17 tournaments, with two top-20 finishes. Missed the cut in three of his first five starts of the season before cracking the top 10 for the first time at the Canadian PGA Championship. Finished fifth at 12-under-par 276, seven shots behind tournament winner Jon Mills. Came back three weeks later with his second appearance inside the top 10, this time a T8 at the Price Cutter Charity Championship. His 18-under-par 270 tally left him three shots behind winner Roger Tambellini in Springfield. Made the cut in 10 of 24 starts on the 2004 Nationwide Tour, with five top-25 finishes. Wrapped up the season No. 79 on the money list, with \$64,222. Had a season-best T4 at the Lake Erie Charity Classic, two shots out of a playoff eventually won by Kevin Stadler. Last of his two top-10s came with a T5 at the Alberta Classic. Made the cut in 15 of 27 events on the 2003 Nationwide Tour. Earned \$97,295 to land in the No. 47 spot on the final money list. Cracked the top-10 twice—finishing third at the Clearwater Classic and T9 at the SAS Carolina Classic. Finished No. 87 on the 2002 Nationwide Tour money list, with \$43,370 tournaments, recording three top-25 finishes in the process. Best tournament was a T8 at the Price Cutter Charity Championship. Finished T13 at the B.C. Open in his only appearance on the 2002 PGA TOUR. Made the cut in 14 of 32 PGA TOUR events in 2001, with his only top-25 finish coming at the Bob Hope Chrysler Classic. Posted a 23-under-par total to T11 and collect \$69,500. His fourth-round 65 was his best score of the year. Earned his PGA TOUR card by virtue of his T5 finish at the 2000 PGA TOUR National Qualifying Tournament. Made the cut in 11 of 25 Nationwide Tour events in 2000, with four top-10 finishes. Opened the 2000 season with a third-place finish at the Florida Classic. Posted a pair of 64s to grab a four-stroke lead at the halfway point of the Permian Basin Open, establishing a 36-hole tournament record. Weekend scores of 70-70 gave him a three-stroke win and his third career title. Defeated Bob Heintz by one stroke to win the 1999 South Carolina Classic, his second career win. Had a one-stroke lead after 54 holes at the 1999 Mississippi Gulf Coast Open and finished third. Knocked in three eagles in the final round of the 1999 Omaha Classic. Earned his first career Nationwide Tour victory at the 1997 Puget Sound Open in a playoff over Michael Clark and Steve Jurgensen. Victory was one of three 1997 top-10 finishes. Set course record with 62 in opening round of 1997 Permian Basin Open. Caddied for Nationwide Tour member Geoffrey Sisk at 1997 Qualifying Tournament. Winner of 1992 ICL tournament on Southern Africa Tour. Following 1995 Qualifying Tournament, broke right shoulder blade when thrown from horse during quail hunting trip.

AMATEUR CAREER:

Member of 1989 U.S. Walker Cup team, which he says is his biggest thrill in golf. Winner of 1987 U.S. Amateur Public Links Championship. Member of 1988 U.S. World Amateur team. Three-time All-America selection at Clemson. Member of high school varsity basketball team.

PERSONAL:

Cites his father, Ken, as his hero. Credits his dad and brothers for giving him his start in golf.

NAT	IONWIDE TO	UR CAREE	PLAYOFF RECORD: 1-0						
Year	Events Played	Cuts Made	1st	2nd	3rd	Top 10	Top 25	Earnings	Rank
1990	9	5				2	4	\$7,172	100
1991	6	1				1	1	1,967	178
1994	3								
1996	24	11				2	5	24,754	74
1997	22	12	1			3	7	56,935	37
1998	27	13				2	7	36,881	62
1999	28	17	1		1	6	11	115,247	16
2000	25	11	1		1	4	7	158,219	19
2002	21	12				1	3	43,370	87
2003	27	15			1	2	4	97,295	47
2004	24	10				2	5	64,222	79
2005	17	8				2	4	56,589	86
Total	233	115	3		3	27	58	\$662,650	

PGA	TOUR CARE	ER SUMMA	PLAYOFF RECORD: 0-0						
Year	Events Played	Cuts Made	1st	2nd	3rd	Top 10	Top 25	Earnings	Rank
1989A	1								
1990	1								
1992	2	1						\$2,050	304
1993	1								
1996	1								
2000	1								
2001	32	14					1	205,242	171
2002	1	1					1	37,100	
2005	1	1						11,330	
Total	41	17					2	255,722	
сомві	NED ALL-TIME MO	NEY (3 TOURS):			\$918,372				

PGA TOUR TOP TOURNAMENT SUMMARY Year 00 01 U.S. Open CUT CUT

CAREER STATISTICS

2005 NATIONWIDE TOUR STATISTICS
Scoring Average71.30
Driving Distance290.1
Driving Accuracy Percentage62.0%
Greens in Regulation Pct 67.3%
Putting Average 1.804

MISC. NATIONWIDE TOUR STATISTICS 2005 Low Round/Round: 65–2 times, most

zous Low Round/Round: 65–2 times, mos recent Price Cutter Charity Championship/1 Career Low Round/Round: 62–1997 Permian Basin Onen/1 Career Largest Paycheck/Finish:

(73) \$72,000-2000 Permian Basin Open/1

7) MISC. PGA TOUR STATISTICS

(59) 2005 Low Round/Round: 69-The Honda

8) Classic/2

Career Low Round/Round: 65–2001 Bob Hope Chrysler Classic/4

Career Largest Paycheck/Finish:

\$69,500-2001 Bob Hope Chrysler Classic/T11



Richard Johnson

EXEMPT STATUS: 4th Nationwide Tour Qualifier at the 2005

PGA TOUR Qualifying Tournament **FULL NAME:** Richard Johnson

HEIGHT: 6-4 WEIGHT: 220

BIRTHDATE: February 2, 1972 **BIRTHPLACE:** Cardiff, Wales

RESIDENCE: Fort Smith, AR; plays out of Hardscrabble CC

FAMILY: Sydney (6/8/96), Kipp (1/17/98)

EDUCATION: Augusta State University (1995, Marketing)

SPECIAL INTERESTS: All sports **TURNED PROFESSIONAL:** 1995

NATIONWIDE TOUR VICTORIES (2): 1999 Florida Classic. 2000 Monterey Peninsula Classic

BEST PGA TOUR CAREER FINISH: T36—2001 AT&T Pebble Beach National Pro-Am.

PROFESSIONAL CAREER:

Member of Nationwide Tour in 1999-2004. Made the cut in just one of 13 starts in 2004, finishing T19 at the BMW Charity Pro-Am at The Cliffs. Struggled through the 2003 campaign, making the cut in just two of 17 tournaments. A T26 at the LaSalle Bank Open was his top performance. Finished the 2002 season No. 145 on the money list, with \$17,662. Made the cut in seven of 25 tournaments. Only top-25 performance was T19 at the Albertsons Boise Open. Made the cut in five of his first 11 events in 2001 before his season was cut short when he broke a bone in his wrist at the Dayton Open. Earned his second career win by taking the inaugural 2000 Monterey Peninsula Classic. Was tied for 61st after opening-round 75, eight strokes behind leader Conrad Ray. Second-round 71 moved him to a tie for 17th but still eight shots back of leader Pat Perez. Third-day 71 got him into a tie for eighth place, seven strokes back of Perez. Charged to his second win with a closing 68 to defeat Michael Allen by one shot. Comeback from seven shots was the largest on Tour in 2000. At the time it matched the third-best come-from-behind effort in Tour history. His winning score of 285 was the highest by a tournament winner in 2000. His opening 75 was also the highest start by a tournament winner that year. First top-10 finish came at the Wichita Open, where he T4 to earn \$17,600 and jump to No. 81 on the money list. Made the cut in eight of his last 13 events, earning nearly 94 percent of his season total in that span. One of three players (Jaxon Brigman, Rob Bradley) to play in 30 events that season. Held on to his third-round lead to win the 1999 Florida Classic by two strokes over Bobby Wadkins.

AMATEUR CAREER:

Member of the 1993 European Amateur team. T12 at the 1998 Peugeot Open De Espana. All-American in 1995 at Augusta State University. Member of the 1994 Great Britain/Ireland amateur team that competed against Europe.

PERSONAL:

Father, Peter Johnson, is the pro at Vale of Glamorgan in Cardiff, Wales, and is chairman of the PGA in Wales. Ran the Waffle House restaurant on Washington Road in Augusta, GA, during Masters week of 1997. Also sold cars early in his career.

NATIONWIDE TOUR CAREER SUMMARY							PLAYOFF RECORD: 0-0			
Year	Events Played	Cuts Made	1st	2nd	3rd	Top 10	Top 25	Earnings	Rank	
1999	28	17	1			2	9	\$81,822	28	
2000	30	13	1			3	5	148,285	25	
2001	12	5				1	2	21,741	132	
2002	25	7					1	17,662	145	
2003	17	2						4,745	240	
2004	13	1					1	6,771	217	
Total	125	45	2			6	18	\$281,026		

PGA	TOUR CARE	ER SUMMA	PLAYOFF RECORD: 0-0								
Year	Events Played	Cuts Made	1st	2nd	3rd	Top 10	Top 25	Earnings	Rank		
2001	1	1						\$18,029			
Total	1	1						18,029			
COMB	COMBINED ALL-TIME MONEY (3 TOURS): \$299,055										

CAREER STATISTICS

MISC. NATIONWIDE TOUR STATISTICS
Career Low Round/Round: 63–2000 Wichita
Open/3
Career Largest Paycheck/Finish:
\$81,000–2000 Monterey Peninsula Classic/1

MISC. PGA TOUR STATISTICS
Career Low Round/Round: 67–2001 AT&T
Pebble Beach National Pro-Am/1
Career Largest Paycheck/Finish:
\$18,029–2001 AT&T Pebble Beach National
Pro-Am/T36

EX PG FU HE WI

Tom Johnson

EXEMPT STATUS: 9th Nationwide Tour Qualifier at the 2005

PGA TOUR Qualifying Tournament **FULL NAME:** Thomas Francis Johnson

HEIGHT: 6-2 **WEIGHT:** 180

BIRTHDATE: August 19, 1981 **BIRTHPLACE**: Sacramento, CA

RESIDENCE: San Francisco, CA; plays out of Lake Merced

GC (Daly City, CA) **FAMILY:** Single

EDUCATION: Northwestern University (2004, Communication

Studies

SPECIAL INTERESTS: Outdoors, travel TURNED PROFESSIONAL: 2004

BEST NATIONWIDE TOUR CAREER FINISH: T9—2005 Mark Christopher Charity Classic

BEST 2005 NATIONWIDE TOUR FINISH: T9—Mark Christopher Charity Classic.

PROFESSIONAL CAREER:

Member of the Nationwide Tour in 2005, posting one top-10, a T9 finish at the Mark Christopher Charity Classic. Completed the season 105th on the money list. Had a hole-inone on No. 8 during the second round of the Preferred Health Systems Wichita Open. Has never played in a PGA TOUR event. Winner of the Canadian Tour Qualifying Tournament in 2004.

Tom Johnson (Continued)

AMATEUR CAREER:

Two-time All-American at Northwestern University. Was the Big Ten Freshman of the Year in 2000. California State Junior champion in 1998. Qualified for the 1998, 2002 and 2004 U.S. Amateurs.

Lists making a clutch putt as his biggest thrill in golf. Lists his dad and Byron Nelson as his heroes. Got his start in golf through the encouragement of his parents. Brother serves as his caddie.

NATIONWIDE TOUR CAREER SUMMARY							PLAYOFF RECORD: 0-0			
Year	Events Played	Cuts Made	1st	2nd	3rd	Top 10	Top 25	Earnings	Rank	
1990	1									
2004	1									
2005	16	7				1	4	\$41,502	105	
Total	18	7				1	4	41,502		
COMBINED ALL-TIME MONEY (3 TOURS): \$41,502										

CAREER STATISTICS

2005 NATIONWIDE TOUR STATISTICS

Scoring Average70.74
Driving Distance294.7
Driving Accuracy Percentage60.0%
Greens in Regulation Pct
Putting Average 1.771

MISC. NATIONWIDE TOUR STATISTICS

- (31) 2005 Low Round/Round: 65—Albertsons
- (69) Boise Open/1
- (116) Career Low Round/Round: 65-2005
- (77) Albertsons Boise Open /1
- (29) Career Largest Paycheck/Finish: \$10,993-2005 Mark Christopher Charity Classic/T9



Brendan Jones

EXEMPT STATUS: 15th Nationwide Tour Qualifier at the

2005 PGA TOUR Qualifying Tournament

FULL NAME: Brendan Jones

HEIGHT: 6-2 **WEIGHT: 200**

BIRTHDATE: March 3, 1975

BIRTHPLACE: West Wyalong, New South Wales, Australia

RESIDENCE: Canberra, Australia

FAMILY: Wife, Adele

SPECIAL INTERESTS: Sydney Swans Australian Rules

Football team

TURNED PROFESSIONAL: 1999

NATIONWIDE TOUR VICTORIES (1): 2004 LaSalle Bank Open.

BEST 2005 NATIONWIDE TOUR FINISH: T38—Gila River Golf Classic.

BEST PGA TOUR CAREER FINISH: T2—2005 B.C. Open.

BEST 2005 PGA TOUR FINISH: T2-B.C. Open.

PROFESSIONAL CAREER:

Played in 28 events in his rookie season on the 2005 PGA TOUR and made 14 cuts. Had played in only three PGA TOUR events without making a cut entering the 2005 season. Had three top-25 finishes, including one top-10. Finished T2 at the 2005 B.C. Open in his 20th target top-20 missles, initiality in the 54-hole lead, but a closing round of 4-under 68 wasn't enough to prevent him from dropping into T2. Aced the par-3 164-yard fourth hole during the first round of the 2005 Chrysler Classic of Tucson with an 8-iron. He finished T62. Bogeyed the final hole, a par 5, to miss receiving higher status at the 2005 National Qualifying Tournament. Placed sixth on the 2004 Nationwide Tour money list, averaging more than \$26,000 per start in his circle transparance. Made the cut existing and finished four times. \$36,000 per start in his eight appearances. Made the cut six times and finished four times in the top four. T2 at the Jacob's Creek Open in his native Australia, followed by another T2 at the New Zealand Open. Third runner-up came three months later at the SAS Carolina Classic, losing in an eight-hole playoff to Chris Anderson. After a T4 at the Knoxville Open, broke through for his first Tour win at the LaSalle Bank Open with a tournament-record 16under 268. Entered the event ranked No. 82 in the Official World Golf Ranking and became the second straight Australian to win the tournament, joining 2003 winner Andre Stolz. Missed cut at the U.S. Open before heading back to the Japan Golf Tour to post his fourth career title, and second of the season, at the 2004 Mizuno Open. A member of the Japan Golf Tour from 2001-04, where he also won the 2004 Tsuruya Open, 2003 Sun Chlorella Classic and the 2002 Philip Morris KK Championship. Finished eighth on Japan Golf Tour money list in 2002 and sixth in 2003.

AMATEUR CAREER:

1999 Australian Amateur champion.

NATIONWIDE TOUR CAREER SUMMARY						PLAYOFF RECORD: 0-1			
Year	Events Played	Cuts Made	1st	2nd	3rd	Top 10	Top 25	Earnings	Rank
2002	1								
2003	2	2					1	\$8,809	205
2004	8	6	1	3		5	5	292,715	6
2005	2	1						2,031	296
Total	13	9	1	3		5	6	\$303,554	

PGA	PGA TOUR CAREER SUMMARY PLAYOFF RECORD: 0-0										
Year	Events Played	Cuts Made	1st	2nd	3rd	Top 10	Top 25	Earnings	Rank		
2004	3										
2005	28	14		1		1	3	\$498,817	144		
Total	31	14		1		1	3	498,817			
COMBINED ALL-TIME MONEY (3 TOURS): \$802,371											

PGA TOUR TOP TOURNAMENT SUMMARY							
Year	04						
U.S. Open	CUT						
British Open	CUT						
PGA	CUT						

CAREER STATISTICS

2005 NATIONWIDE TOUR STATISTICS	
Scoring Average	
Driving Distance	
Driving Accuracy Percentage56.0%	
Greens in Regulation Pct	
Putting Average	

MISC. NATIONWIDE TOUR STATISTICS 2005 Low Round/Round: 68-Gila River Golf

Career Low Round/Round: 64-2004 LaSalle Bank Open/3

Career Largest Paycheck/Finish: (N/A) \$117,000-2004 LaSalle Bank Open/1

(N/A) (N/A) MISC. PGA TOUR STATISTICS (N/A) 2005 Low Round/Round: 64-B.C. Open/2 (N/A) Career Low Round/Round: 64-2005 B.C.

Open/2

Career Largest Paycheck/Finish: **\$198,000**–2005 B.C. Open/T2



Skip Kendall

EXEMPT STATUS: Former Fully-Exempt PGA TOUR member

FULL NAME: Jules I. Kendall

HEIGHT: 5-8 WEIGHT: 150

BIRTHDATE: September 9, 1964 BIRTHPLACE: Milwaukee, WI **RESIDENCE:** Windermere, FL

FAMILY: Wife, Traci; Noah Jules (6/4/98)

EDUCATION: University of Nevada-Las Vegas (1987,

Business Education)

SPECIAL INTERESTS: Reading, sports, Green Bay Packers,

gardening

TURNED PROFESSIONAL: 1987

NATIONWIDE TOUR VICTORIES (2): 1994 Inland Empire Open, Carolina Classic.

BEST PGA TOUR CAREER FINISHES: 2—1998 Buick Invitational, 1999 Canon Greater Hartford Open, 2000 Southern Farm Bureau Classic, 2004 Bob Hope Chrysler Classic.

BEST 2005 PGA TOUR FINISH: T14—EDS Byron Nelson Championship.

PROFESSIONAL CAREER:

Made only nine cuts in 32 starts on the PGA TOUR in 2005. Fell out of the top 125 for the first time since 1996. Best effort of the season was a T14 at the EDS Byron Nelson Championship. Finished inside the top 125 on the PGA TOUR money list for the eighth straight season in 2004. Earned fourth career runner-up finish in second start of season at the 2004 Bob Hope Chrysler Classic, falling to Phil Mickelson on the first playoff hole. Shared the 18-hole lead with Mark Hensby after a first-round 63 and earned a career-best paycheck of \$486,000. Held a one-stroke lead over Thomas Levet after 36 holes of the British Open in Scotland before finishing T11. In 2003, had only two top-10s but was able to parlay making 24 cuts in 30 starts into a very respectable year in which he earned over \$1 million for the first time in his career. Two days before the start of the 2003 Memorial Tournament, cut most of the top of his left index finger above the first knuckle off while cutting a bagel for breakfast. He put the finger tip on ice and rushed to a Columbus, OH, hospital and had a two-hour procedure to reattach the finger, complete with 16 stitches. Ten days later, was able to resume practice. Three weeks after the accident, returned to the TOUR with a reverse overlap grip at the 2003 Buick Open, was tied for the third-round lead and finished in a season-best T4. Managed to stay in the top 125 on the TOUR money list with two top-10s and eight top-25s in 2002. First top-10 of season did not come until June when he finished T7 at 2002 Canon Greater Hartford Open. Added T10 at the 2002 Greater Milwaukee Open. In 2001, made 23 cuts in a career-high 33 starts. Only top-10 was a T6 in the 2001 National Car Rental Golf Classic at Walt Disney World Resort. Recorded third consecutive top-50 finish on the official money list in 2000. Three top-10s included runner-up finish for third consecutive year, which came in season's final week at Southern Farm Bureau Classic. Started the final day four strokes behind leader Steve Lowery, then posted a 66 on Sunday to force a playoff. At 1999 Canon Greater Hartford Open, shared first-round lead after opening 63. Closed with 68-68-66 for second career runner-up finish. Set competitive course record at Medinah with 65 in second round of 1999 PGA Championship. Posted first career runner-up finish, losing playoff to Scott Simpson in 1998 Buick Invitational. Birdied final hole from nine feet to force playoff. In 1997, best finish, a thirdplace showing, came at Sprint International. Returned to Nationwide Tour in 1996 and finished ninth on money list, thanks to nine top-10s, including second at Tri-Cities Open. Finished fifth in earnings on the Nationwide Tour money list in 1994. Won 1994 Inland Empire Open and 1994 Carolina Classic. That same year became the first Nationwide Tour player to host "Inside PGA TOUR." First year on TOUR came in 1993 after earning comedalist honors at 1992 National Qualifying Tournament, despite opening-round 79. Best finish of year was eighth at 1992 Sprint International.

AMATEUR CAREER:

Winner of the 1988 and 1989 Wisconsin State Opens.

Serves as host for the Children's Hospital of Wisconsin/Skip Kendall Pro-Am for Kids, which began in 2000. Credited with showing the "claw" putting grip to Chris DiMarco in 1995. Putts with conventional grip.

NAT	IONWIDE TO	UR CAREEF	PLAYOFF RECORD: 0-0						
Year	Events Played	Cuts Made	1st	2nd	3rd	Top 10	Top 25	Earnings	Rank
1991	10	4			1	2	3	\$17,660	65
1992	22	17		1	1	4	10	54,178	23
1993	2	2			1	2	2	16,500	86
1994	26	20	2		2	5	13	131,067	5
1995	2	2				1	2	12,367	109
1996	26	20		1	1	9	16	107,396	9
Total	88	65	2	2	6	23	46	\$339,168	

PGA	TOUR CARE	ER SUMM <i>A</i>	P	PLAYOFF RECORD: 0-3								
Year	Events Played	Cuts Made	1st	2nd	3rd	Top 10	Top 25	Earnings	Rank			
1987	1											
1988	1											
1990	1	1						\$2,118	275			
1991	1											
1992	1											
1993	32	18				1	3	115,189	129			
1994	4	2						8,392	257			
1995	31	18				1	1	93,606	164			
1996	2	1						5,415	309			
1997	31	22			1	2	7	320,800	74			
1998	30	22		1		5	13	796,564	32			
1999	31	24		1		4	13	962,642	38			
2000	32	24		1	1	3	7	947,118	50			
2001	33	23				1	12	753,701	67			
2002	31	20				2	8	653,594	101			
2003	30	24				2	12	1,022,244	70			
2004	29	20		1		2	7	1,206,438	64			
2005	32	9					1	180,561	202			
Total	353	228		4	2	23	84	7,068,382				
COMB	COMBINED ALL-TIME MONEY (3 TOURS): \$7,407,550											

PGA TOUR TOP TOURNAMENT SUMMARY													
Year	92	93	94	95	96	97	98	99	00	01	02	03	04
Masters									56				
U.S. Open	CUT				T82					CUT			T17
British Open							CUT					T59	T11
PGA							T10	T21	T27	T63	CUT	CUT	73
THE PLAYERS							68	T10	CUT	T26	CUT	T32	CUT
WGC-Accenture Match Play										T33			
Year	05												
THE PLAYERS	CUT												

CAREER STATISTICS

MISC. NATIONWIDE TOUR STATISTICS Career Low Round/Round: 63-2 times. most recent 1996 Omaha Classic/4 Career Largest Paycheck/Finish: \$36,000-2 times, most recent 1994 Carolina Classic/1

MISC. PGA TOUR STATISTICS 2005 Low Round/Round: 66-2 times, most recent Southern Farm Bureau Classic/2 Career Low Round/Round: 63-6 times. most recent 2004 Bob Hope Chrysler Classic/1 Career Largest Paycheck/Finish: \$486,000-2004 Bob Hope Chrysler Classic/2



Jeff Klauk (CLOWK)

EXEMPT STATUS: 25th Nationwide Tour Qualifier at the

2005 PGA TOUR Qualifying Tournament FULL NAME: Jeffrey Michael Klauk

HEIGHT: 6-0 **WEIGHT: 185**

BIRTHDATE: November 28, 1977 BIRTHPLACE: Boynton Beach, FL RESIDENCE: St. Augustine, FL; plays out of Palencia Club FAMILY: Wife, Shanna; Jackson Matthew (5/18/05) **EDUCATION:** Florida Southern College (2000, Sports

Management)

SPECIAL INTERESTS: Fishing, football **TURNED PROFESSIONAL: 2000**

NATIONWIDE TOUR VICTORIES (1): 2003 Preferred Health Systems Wichita Open.

BEST 2005 NATIONWIDE TOUR FINISHES: 8—BMW Charity Pro-Am at The Cliffs; T9—Mark Christopher Charity Classic.

PROFESSIONAL CAREER:

Member of the Nationwide Tour 2002-05. Made the cut in seven of 24 starts on the 2005 Nationwide Tour, with two top-10 finishes. Finished the season No. 94 on the money list, with \$50,121. Struggled early in the season, with his only top-10 finish and made cut coming at the BMW Charity Pro-Am at The Cliffs. His solo eighth-place there was his best on Tour since a T8 at the BMW Charity Pro-Am in 2004. A T9 at the Mark Christopher Charity Classic rounded out his two top-10 finishes this season. Made the cut in 16 of 26 starts on the 2004 Nationwide Tour. Had nine top-25 finishes. Ranked No. 55 on the money list, with \$106,427. Finished T8 at the BMW Charity Pro-Am at The Cliffs for his best showing of the Season. Made the cut in 14 of 25 events on the 2003 Nationwide Tour. Finished the year No. 34 on the money list, with \$132,912. Had posted only one top-25 finish (T21 at the Knoxville Open) before grabbing his first career victory at the Preferred Health Systems Wichita Open, his 18th start of the year. Fired rounds of 66-69-64-66 to finish 19-under-par, one shot in front of Mark Hensby and Mike Brisky. Collected \$85,500 and moved from No. 118 to No. 26 (at the time) on the official money list. During his rookie season in 2002, accumulated \$146,316 in earnings, good enough for No. 22 on the final money list. Made the cut in 12 of 22 tournaments entered. Made the most of his 12 cuts made by finishing in the top 25 six times. Finished T2 at both the Preferred Health Systems Wichita Open and the season-ending Tour Championship. The latter T2 was good enough for a season-best \$44,800. Was just two strokes behind tournament winner Patrick Moore after 54 holes, but weather forced the consequence of the first learned Winner Patrick Moore after 54 holes, but weather forced the cancellation of the final round. His Valley Course record 10-under 62 in the second round of the BMW Charity Pro-Am at The Cliffs was the second-lowest 18-hole score of the season.

AMATEUR CAREER:

Member of three-time NCAA Division II national championship team at Florida Southern. Won the 2000 NCAA Division II individual title by seven strokes, earning the Arnold Palmer Award for medalist honors. Posted a 13-under-par score at Turlock (CA) CC to lead the Moccasins to the team title. Named the NCAA Division II National Player of the Year. Member of the 2000 United States Palmer Cup team that competed in England.

PERSONAL:

Credits his father for giving him his start in golf. Father, Fred, is the superintendent at the TPC at Sawgrass in Ponte Vedra Beach, FL, who was chosen as Golfweek Golf Father of the Year in 2000. Wife, Shanna (Nagy), won nine collegiate titles and was NCAA Division II Championship winner in 1996 and 1998 at Florida Southern. Brother, John, joined the 2004 Nationwide Tour after a successful college career at the University of Texas. Younger brother, Jason, was a distance runner for the University of Florida track team.

NATIONWIDE TOUR CAREER SUMMARY							LAYOFF	RECORD:	RD: 0-0			
Year	Events Played	Cuts Made	1st	2nd	3rd	Top 10	Top 25	Earnings	Rank			
2000A	1											
2001	1											
2002	22	12		2		5	6	\$146,316	22			
2003	25	14	1			1	5	132,912	34			
2004	26	16				4	9	106,427	55			
2005	24	7				2	4	50,121	94			
Total	99	49	1	2		12	24	\$435,775				

PGA	TOUR CARE	ER SUMMA	PLAYOFF RECORD: 0-0						
Year	Events Played	Cuts Made	1st	2nd	3rd	Top 10	Top 25	Earnings	Rank
2003	1								
Total	1								
COMBI	INED ALL-TIME MO	NEY (3 TOURS):			\$435,775				
CAR	REER STAT	ISTICS							

2000 INATIONVVIDE TOUR STATISTICS		Career Low noulin/noulin: 0
Scoring Average71.67	(102)	Charity Pro-Am at The Cliffs/2
Driving Distance289.4	(99)	Career Largest Paycheck/Fi
Driving Accuracy Percentage64.5%	(69)	\$85,500-2003 Preferred Health
Greens in Regulation Pct 64.7%	(111)	Wichita Open/1
Putting Average	(88)	
-		MAICC DCA TOUR CTATICTICS

(99) Career Largest Paycheck/Finish: (69) \$85,500-2003 Preferred Health Systems (111) Wichita Open/1 (88) MISC. PGA TOUR STATISTICS Career Low Round/Round: 74-2003 AT&T

Pebble Beach National Pro-Am/3

Career Low Round/Round: 62-2002 BMW

MISC. NATIONWIDE TOUR STATISTICS 2005 Low Round/Round: 64-Gila River Golf



Cliff Kresge

EXEMPT STATUS: 52nd on the 2005 Nationwide Tour

money list

FULL NAME: Clifford Terry Kresge

HEIGHT: 6-0 **WEIGHT: 195**

BIRTHDATE: October 3, 1968 BIRTHPLACE: Lakewood, NJ

RESIDENCE: Apopka, FL; plays out of Heathrow CC

(Heathrow, FL)

FAMILY: Mason McCoy (8/16/00)

EDUCATION: University of Central Florida (1991, Liberal

SPECIAL INTERESTS: Wind tunnel flying, music

TURNED PROFESSIONAL: 1991

NATIONWIDE TOUR VICTORIES (2): 2002 Virginia Beach Open, Hershey Open.

BEST 2005 NATIONWIDE TOUR FINISHES: T5—National Mining Association Pete Dye Classic; T7—Albertsons Boise Open; T8—The Rex Hospital Open; T10—Jacob's Creek Open Championship.

BEST PGA TOUR CAREER FINISH: T3-2002 B.C. Open.

PROFESSIONAL CAREER:

Member of the PGA TOUR in 2001 and 2003-04. Member of the Nationwide Tour in 1997-98, 2002 and 2005. Made the cut in 12 of 28 starts on the 2005 Nationwide Tour, with four top-10 finishes. Ended the year No. 52 on the money list, with \$107,523. Best performance came at the National Mining Association Pete Dye Classic, finishing T5. Posted additional top-10s at Albertsons Boise Open (T7), The Rex Hospital Open (T8) and the Jacob's Creek Open Championship (T10). Finished No. 175 on the 2004 PGA TOUR money list, with T14 at the Bell Canadian Open his best showing. Finished in the top 100 on the 2003 PGA TOUR for the first time in his career, making 18 cuts in 32 starts and earning \$734,667. Earned first top-10 of season and third of his career with a T8 at the Ford Championship at Doral. Qualified for his first major championship, finishing T10 at the U.S. Open at Olympia Fields CC. Returned to Chicago three weeks later for the 100th Western Open and collected a career-best \$156,375 payday that helped him secure his card for the 2004 season. Paired with Tiger Woods on the weekend, shot 69-71 to finish T6, eight shots back of Woods. Earned return to PGA TOUR by finishing fifth (\$245,265) on the 2002 Nationwide Tour money list. Notched playoff wins at the Virginia Beach Open and the Hershey Open, along with being named Player of the Month for May. Chipped in from 45 feet for eagle to defeat Arron Oberholser on the second extra hole at the Virginia Beach Open and dropped a four-foot height put to third extra hole to win a four player depend on the property of the Month of the Mon foot birdie putt on third extra hole to win a four-player playoff at the Hershey Open. Surpassed the \$200,000 mark in just 12 events, then tying the Tour record set by lan Leggatt in 2000. Played in just two PGA TOUR events and recorded tournament-low 10-under-par 62 on final day of B.C. Open to jump from T47 to T3, second top-10 of PGA TOUR career. Finished 17-under-par 271, two strokes behind champion Spike McRoy. Was a rookie on the 2001 PGA TOUR. T5 at the Touchstone Energy Tucson Open was the only top-10 of his first season. Gained his first PGA TOUR card by virtue of a T21 finish at the 2000 PGA TOUR Qualifying Tournament. Gained notoriety during Q-School's final round. Was lining up a long par putt at the water-guarded ninth green. Deep in concentration moved back, back, back and then over the embankment and into the water. Climbed out, missed the putt and made bogey. He managed to finish out the back nine holes in rain pants and a wet shirt to complete the grueling 108 holes of competition at 18-under par. Got off to a successful start in his rookie season on the 1997 Nationwide Tour, posting four top-10 finishes in his first five events. Best finishes were T3 in the Lakeland Classic and Greater Austin Open. Winner of several mini-tour events.

AMATEUR CAREER:

All-America selection in 1990, when he won two college events.

PERSONAL:

Greatest thrills in golf are meeting Arnold Palmer and sinking 25-foot putt to enable Central Florida team to advance in NCAA tournament. His golf swing is natural, has never used an instructor. Got started in golf at age 8 when parents moved to the 13th hole of Dubsdread GC.

NATIONWIDE TOUR CAREER SUMMARY							PLAYOFF RECORD: 2-0			
Year	Events Played	Cuts Made	1st	2nd	3rd	Top 10	Top 25	Earnings	Rank	
1994	4	2						\$1,803	192	
1995	5	2					1	2,535	193	
1996	3	1						490	276	
1997	29	21			2	5	11	64,711	34	
1998	16	7					2	8,653	131	
2000	3	1					1	3,600	214	
2002	22	16	2			4	9	245,265	5	
2005	28	12				4	8	107,523	52	
Total	110	62	2		2	13	32	\$434,579		

PGA	TOUR CARE	ER SUMMA	PLAYOFF RECORD: 0-0						
Year	Events Played	Cuts Made	1st	2nd	3rd	Top 10	Top 25	Earnings	Rank
1994	1								
1995	3								
1996	1								
1998	1								
1999	2	1						\$4,876	328
2000	1								
2001	31	12				1	2	220,649	163
2002	2	2			1	1	1	101,370	
2003	32	18				3	5	734,667	87
2004	33	10					2	258,062	175
Total	107	43			1	5	10	1,319,625	
COMB	INED ALL-TIME MO	NEY (3 TOURS):			\$1,754,204				

PGA TOUR TOP T	OURNAME	NT:	SUMMARY
Year	03	04	
U.S. Open	T10	T62	
British Open	CUT		
THE PLAYERS		CUT	

CAREER STATISTICS

2003 IVATIONVVIDE TOUR STATISTICS
Scoring Average71.56
Driving Distance292.8
Driving Accuracy Percentage63.7%
Greens in Regulation Pct

MISC. NATIONWIDE TOUR STATISTICS 2005 Low Round/Round: 65–National Mining Association Pete Dye Classic/2 Career Low Round/Round: 63-1997 St. Louis Golf Classic/2

Career Largest Paycheck/Finish: \$76,500-2 times, most recent 2002 Hershey

(83) Open/1 (78)(111)MISC. PGA TOUR STATISTICS

2005 Low Round/Round: 66-MCI Heritage/4 (67)Career Low Round/Round: 62-2002 B.C. Open/4

Career Largest Paycheck/Finish: **\$156,375**–2003 100th Western Open presented by Golf Digest/T6



Doug LaBelle II

EXEMPT STATUS: 53rd on the 2005 Nationwide Tour money

FULL NAME: Douglas Norman LaBelle II

HEIGHT: 5-10 WEIGHT: 165

BIRTHDATE: January 19, 1975 BIRTHPLACE: Lansing, MI

RESIDENCE: Mount Pleasant, MI; plays out of Whisper Rock

GC (Scottsdale, AZ) **FAMILY:** Single

EDUCATION: University of New Mexico (1998, Business)

SPECIAL INTERESTS: Working out **TURNED PROFESSIONAL: 1998**

BEST NATIONWIDE TOUR CAREER FINISHES: 2-2005 National Mining Association Pete Dye Classic, T2—2003 Price Cutter Charity Championship.

BEST 2005 NATIONWIDE TOUR FINISHES: 2—National Mining Association Pete Dye Classic; T6—Canadian PGA Championship.

PROFESSIONAL CAREER:

Member of the Nationwide Tour in 2003-05. Made the cut in 10 of 26 starts on the 2005 Nationwide Tour, with two top-10 finishes. Concluded the season No. 53 on the money list, with \$104,973. Entered the National Mining Assocation Pete Dye Classic having missed eight straight cuts. Through his first 12 starts, a T28 at the Jacob's Creek Open Championship represented his best finish of the season. In West Virginia, recorded a 16under-par 272 to finish just one shot behind tournament winner Jason Gore. Collected a career-best \$64,800 for his efforts. Second top-10 finish of the year came two weeks later with a T6 showing at the Canadian PGA Championship. Concluded the tournament at 11-under-par 277, eight shots behind champion Jon Mills. Made the cut in 12 of 28 tournament-par 277, eight shots behind champion Jon Mills. Made the cut in 12 of 28 tournament-par 277, eight shots behind champion Jon Mills. ments on the 2004 Nationwide Tour, including eight top-25 finishes. Ranked No. 44 on the final money list, with \$130,715. Had his best showing of the season with a solo-third-place performance at the Cox Classic. Finished the event 19-under-par 269, two shots behind champion Charles Warren. Collected \$40,800 for his efforts. Made the cut in 14 of 25 starts during his rookie season in 2003. Finished the year No. 41 on the money list, thanks to a pair of top-five showings. Solo third at the Knoxville Open where he was T2 after 54 holes and wound up two shots back of winner Vaughn Taylor. Best finish came at the Price Cutter Charity Championship, where he T2 with Roland Thatcher, one back of winner Tom Carter. Shared the 54-hole lead with Stephen Gangluff. Recorded a hole-in-one during the second round of the Chitimacha Louisiana Open. Made the cut in three of four appearances on the 2002 Nationwide Tour with a season-best T20 at the Jacob's Creek Open. Only appearance on the 2001 Nationwide Tour was a T32 at the BMW Charity Pro-Am at The Cliffs. Missed the cut in his only three career appearances on the PGA TOUR. Member of the Canadian Tour from 1999-2002. Most recently, finished No. 58 on the 2002 Canadian Tour Order of Merit. Made the cut in 10 of 13 events, with a T11 at the Bay Mills Open his best showing. Member of the Australasian Tour in 2000-02.

AMATEUR CAREER:

Two-time All-American at New Mexico and a three-time all-conference selection.

Biggest thrill in golf is being in the hunt to win and pulling it off. Cites his parents as giving him his start in golf.

NAT	IONWIDE TO	UR CAREEF	R SUI	MMA	NRY	P	LAYOFF	RECORD:	0-0
Year	Events Played	Cuts Made	1st	2nd	3rd	Top 10	Top 25	Earnings	Rank
2000	1								
2001	1	1						\$3,000	225
2002	4	3					1	10,231	174
2003	25	14		1	1	2	4	115,786	41
2004	28	12			1	2	8	130,715	44
2005	26	10		1		2	3	104,973	53
Total	85	40		2	2	6	16	\$364,705	

PGA	TOUR CARE	ER SUMMA	PLAYOFF RECORD: 0-0						
Year	Events Played	Cuts Made	1st	2nd	3rd	Top 10	Top 25	Earnings	Rank
1997	1								
1999	1								
2003	1								
Total	3								
СОМВІ	INED ALL-TIME MO	NEY (3 TOURS):			\$364,705				

PGA TOUR	TOP TOURNAMENT SUMMAF	Y
Year	03	
U.S. Open	CUT	

CAREER STATISTICS

S
6
.5
%
1%
13

MISC. NATIONWIDE TOUR STATISTICS 2005 Low Round/Round: 64-Gila River Golf Classic/2

Career Low Round/Round: 63-2004 Cox (109) Classic/4 Career Largest Paycheck/Finish:

(133)\$64,800-2005 National Mining Association Pete Dye Classic/2 (67)

MISC. PGA TOUR STATISTICS Career Low Round/Round: 72-2 times, most recent 2003 U.S. Open Championship/1



Steve LeBrun (luh-BRUNN)

EXEMPT STATUS: 48th on the 2005 Nationwide Tour money

FULL NAME: Steve Alan LeBrun

HEIGHT: 5-11 **WEIGHT: 175**

BIRTHDATE: May 15, 1978 BIRTHPLACE: Palm Beach, FL RESIDENCE: West Palm Beach, FL

FAMILY: Wife, Jen

EDUCATION: Florida Atlantic University (2000.

Communications)

SPECIAL INTERESTS: Movies, music **TURNED PROFESSIONAL: 2000**

BEST NATIONWIDE TOUR CAREER FINISHES: 6—2005 Cox Classic, T6— Scholarship America Showdown, Preferred Health Systems Wichita Open.

BEST 2005 NATIONWIDE TOUR FINISHES: 6—Cox Classic, Scholarship America Showdown, Preferred Health Systems Wichita Open; T7-LaSalle Bank Open; T10-Nationwide Tour Championship.

PROFESSIONAL CAREER:

Member of the Nationwide Tour in 2004-05. Made the cut in eight of 20 starts on the 2005 Nationwide Tour, with five top-10 finishes. Ended the year No. 48 on the money list, with \$112,268. After missing the cut in his first two starts of the year, equaled his career-best finish on Tour at the time with a T7 at the LaSalle Bank Open, pocketing a career-best \$24,188 for his efforts. His next top-10 finish represented his career-best finish on Tour, a T6 at the Scholarship America Showdown. Finished nine shots behind winner Jason Gore but made headlines with an amazing 65-61—126 start, equaling the second-lowest first 36 holes in Tour history. Only Gore's 125 (64-61) start at the 2002 Gila River Golf Classic was better. After a disappointing T74 finish at the Canadian PGA Championship, continued his sixth-place string with a T6 at the Preferred Health Systems Wichita Open and a sixth-place effort at the Cox Classic. Created quite a buzz in Omaha when he moved into contention during the third round in dramatic fashion, recording three eagles on his way to an 8-under 63. After three straight bogeys to start the round, he notched the first eagle at the par-4 fourth hole then finished with a flurry, stringing together consecutive eagles on the par-5 17th hole (holing out a 9-iron from 141 yards) and the par-4 18th (holing out a 6-iron from 159 yards). Back-to-back eagles to close a round had never occurred in the 16-year history of the Tour prior to his firsh, much less with two hole-outs from the fairway. Did not finish in the top 10 again until a T10 effort at the season-ending Nationwide Tour Championship. Made the cut in five of 10 starts during his rookie season on the Nationwide Tour in 2004. Best finish was a T7 at the Chitimacha Louisiana Open. Monday qualifier at the 2003 Miccosukee Championship, where he T34 in his first-ever Nationwide Tour start. Made it through the first and second stages of Q-School. First-stage medalist at Pensacola CC site. Won the 2002 Hooters Tour Championship.

AMATEUR CAREER:

2000 Atlantic Sun Conference Player of the Year. Winner of five tournaments during his collegiate career. Finished inside the top five 20 times.

PERSONAL:

Lists Roger Clemens among his heroes.

NATIONWIDE TOUR CAREER SUMMARY PLAYOFF RECORD: 0-0									0-0
Year	Events Played	Cuts Made	1st	2nd	3rd	Top 10	Top 25	Earnings	Rank
2003	1	1						\$2,900	270
2004	10	5				1	2	23,949	135
2005	20	8				5	6	112,268	48
Total	31	14				6	8	\$139,116	

PGA	TOUR CARE	ER SUMMA	PLAYOFF RECORD: 0-0						
Year	Events Played	Cuts Made	1st	2nd	3rd	Top 10	Top 25	Earnings	Rank
2005	1								
Total	1								
СОМВ	INED ALL-TIME MO	ONEY (3 TOURS):						\$139,116	

CAREER STATISTICS

2005 NATIONWIDE TOUR STATISTICS	
Scoring Average70.91	
Driving Distance	
Driving Accuracy Percentage58.5%	
Greens in Regulation Pct	

MISC. NATIONWIDE TOUR STATISTICS 2005 Low Round/Round: 61-Scholarship America Showdown/2

Career Low Round/Round: 61-2005 Scholarship America Showdown/2

Career Largest Paycheck/Finish: \$24,188–2005 LaSalle Bank Open/T7 (128)

MISC. PGA TOUR STATISTICS (28) 2005 Low Round/Round: 74-Ford Championship at Doral/1

Career Low Round/Round: 74-2005 Ford Championship at Doral/1



Michael Long

EXEMPT STATUS: 20th Nationwide Tour Qualifier at the

2005 PGA TOUR Qualifying Tournament FULL NAME: Michael Richard Long

HEIGHT: 6-2 **WEIGHT: 190**

BIRTHDATE: August 27, 1968

BIRTHPLACE: Cromwell, New Zealand

RESIDENCE: Perth, Australia

FAMILY: Single

EDUCATION: Waikato University (1990, Management

SPECIAL INTERESTS: Cooking, drawing, all sports, wine

TURNED PROFESSIONAL: 1990

NATIONWIDE TOUR VICTORIES (2): 2001 Boise Open. 2003 Virginia Beach Open.

BEST 2005 NATIONWIDE TOUR FINISH: T62—Chitimacha Louisiana Open. BEST PGA TOUR CAREER FINISH: T15—2002 SEI Pennsylvania Classic.

BEST 2005 PGA TOUR FINISH: T22—Barclays Classic.

PROFESSIONAL CAREER:

Member of the Nationwide Tour in 1996, 2000-01 and 2003-04 and the PGA TOUR in 2002 and 2005. Returned to the PGA TOUR after graduating from the Nationwide Tour for the second time in 2004. Ended the season No. 203 on the money list after making the cut in 11 of 26 starts. T22 at the Barclays Classic was his lone top-25 finish. Was 19th on the 2004 Nationwide Tour, with \$199,943. Posted two runner-up finishes, losing in a playoff to Kevin

Michael Long (Continued)

Stadler at the Lake Erie Charity Classic and finishing two strokes behind Scott Gump at the Albertsons Boise Open. Finished the 2003 season No. 35 on the Nationwide Tour money list. Recorded the second victory of his Nationwide Tour career at the rain-soaked Virginia Beach Open, his only top-10 of the season. In rainy conditions with wind chills in the 40s, finished his round with seven consecutive pars to hang on for two-stroke victory over Vaughn Taylor. Finished No. 183 on the 2002 PGA TOUR money list, with nine made cuts in of 27 starts. Cracked the top 25 on two occasions, a T15 at the SEI Pennsylvania Classic and T17 at the Disney Golf Classic. Earned first PGA TOUR card by finishing 15th on the 2001 Nationwide Tour money list. Four rounds in the 60s gave him a one-stroke victory over Tjaart van Der Walt at the Boise Open. Played on the PGA Tour of Australasia from 1996-99. Won the 1999 Greg Norman Holden Classic and 1996 AMP Air New Zealand Open. Played the European Tour from 1997-99. Has played in three British Opens (1997-99) and made the cut in 1998 (T66). Member of New Zealand's World Cup team in 1997, playing with Grant Waite.

AMATEUR CAREER:

Only player to win all of the New Zealand Golf Association titles, Under-19, Under-21, Amateur and Open.

PFRSONAL:

Played on New Zealand's Dunhill Cup team in 1997-99. Broke his neck in December 1999 boogie-boarding and says he is lucky to be walking, let alone playing golf.

NATIONWIDE TOUR CAREER SUMMARY						PLAYOFF RECORD: 0-1			
Year	Events Played	Cuts Made	1st	2nd	3rd	Top 10	Top 25	Earnings	Rank
1996	9	5				1	1	\$13,102	107
2000	25	14					3	39,778	99
2001	23	15	1			3	7	161,665	15
2003	26	17	1			1	4	131,644	35
2004	28	16		2		6	10	199,943	19
2005	4	1						1,425	334
Total	115	68	2	2		11	25	\$547,557	

PGA	TOUR CARE	ER SUMM <i>A</i>	PLAYOFF RECORD: 0-0						
Year	Events Played	Cuts Made	1st	2nd	3rd	Top 10	Top 25	Earnings	Rank
1997	1								
1998	1	1						\$9,541	277
1999	1								
2002	27	9					2	157,723	183
2005	26	11					1	180,418	203
Total	56	21					3	347,682	
СОМВ	INED ALL-TIME MO	ONEY (3 TOURS):						\$895,239	

(N/A)

PGA TOUR TOP TOURNAMENT SUMMARY

Year	97	98	99
British Open	CUT	T66	CU.

CAREER STATISTICS

2005 NATIONWIDE TOUR STATISTICS
Scoring Average72.80
Driving Distance293.5
Driving Accuracy Percentage52.9%
Greens in Regulation Pct 56.1%
Putting Average

MISC. NATIONWIDE TOUR STATISTICS 2005 Low Round/Round: 70-2 times, most recent The Rex Hospital Open/2 Career Low Round/Round: 63-2004 Chattanooga Classic/1

Career Largest Paycheck/Finish: (N/A) \$100,080-2001 Boise Open/1

(N/A) MISC. PGA TOUR STATISTICS (N/A) 2005 Low Round/Round: 66-2 times, most (N/A) recent U.S. Bank Championship in Milwaukee/1

> Career Low Round/Round: 65-2 times, most recent 2002 Buick Challenge/1 Career Largest Paycheck/Finish: \$54,450-2002 SEI Pennsylvania Classic/T15



David Mathis

EXEMPT STATUS: 42nd Nationwide Tour Qualifier at the

2005 PGA TOUR Qualifying Tournament FULL NAME: David Haynes Mathis

HEIGHT: 6-0 **WEIGHT: 168**

BIRTHDATE: February 22, 1974 BIRTHPLACE: Winston-Salem, NC RESIDENCE: Raleigh, NC

FAMILY: Single

EDUCATION: Campbell University (1997, Business)

SPECIAL INTERESTS: Stocks, investing **TURNED PROFESSIONAL: 1997**

PROFESSIONAL CAREER:

Will be playing his rookie season on the 2006 Nationwide Tour. Has missed the cut in all seven career starts on the Nationwide Tour, as well as all five starts on the PGA TOUR. Member of the Canadian Tour from 2001-05. Playing on what turned out to be a broken foot, notched his first career win on that Tour at the 2005 Michelin Morelia Classic. The victory helped him finish a career-best fourth on the Tour's final money list.

AMATEUR CAREER:

Earned All-Big South Conference honors in 1993 and 1994.

Cites winning on the Canadian Tour as his biggest thrill in golf. Got his start in golf from his

NATIONWIDE TOUR CAREER SUMMARY						PLAYOFF RECORD: 0-0			
Year	Events Played	Cuts Made	1st	2nd	3rd	Top 10	Top 25	Earnings	Rank
2000	1								
2001	1								
2002	1								
2003	2								
2005	2								
Total	7								

PGA TOUR CAREER SUMMARY							PLAYOFF RECORD: 0-0			
Year	Events Played	Cuts Made	1st	2nd	3rd	Top 10	Top 25	Earnings	Rank	
1997	1									
1998	1									
1999	1									
2004	1									
2005	1									
Total	5									

CAREER STATISTICS

2005 NATIONWIDE TOUR STATISTICS		Career Low Round/Round: 69-2001
Scoring Average74.25	(N/A)	Carolina Classic/2
Driving Distance287.9	(N/A)	
Driving Accuracy Percentage44.6%		
Greens in Regulation Pct 59.7%	6 (N/A)	2005 Low Round/Round: 74—Bell Canadian
Putting Average 1.791	(N/A)	Open/2
		Career Low Round/Round: 70–1999 Canon
MISC. NATIONWIDE TOUR STATISTICS	S	Greater Hartford Open/1
2005 Low Round/Round: 71-Canadia	n PGA	
Championship/2		



Blaine McCallister

EXEMPT STATUS: 36th Nationwide Tour Qualifier at the

2005 PGA TOUR Qualifying Tournament FULL NAME: Blaine McCallister

HEIGHT: 5-10 WEIGHT: 190

BIRTHDATE: October 17, 1958 BIRTHPLACE: Fort Stockton, TX RESIDENCE: Ponte Vedra Beach, FL FAMILY: Wife, Claudia: Kelly, Paul **EDUCATION:** University of Houston

SPECIAL INTERESTS: Hunting, fishing, tennis, baseball

TURNED PROFESSIONAL: 1981

NATIONWIDE TOUR VICTORIES (1): 2003 Northeast Pennsylvania Classic.

BEST 2005 NATIONWIDE TOUR FINISHES: T18—Henrico County Open, Alberta Classic; T24—Rheem Classic.

PGA TOUR VICTORIES (5): 1988 Hardee's Golf Classic. 1989 Honda Classic, Bank of Boston Classic. 1991 H.E.B. Texas Open. 1993 B.C. Open.

BEST 2005 PGA TOUR FINISH: T33—FedEx St. Jude Classic.

PROFESSIONAL CAREER:

Split 2005 season between Nationwide Tour (10 events) and PGA TOUR (nine), with three top-25s on the Nationwide Tour. Posted three top-25s on the 2004 PGA TOUR, while making just six cuts in 27 events. Posted an ace in the first round of the 2004 Buick Championship, on No. 8 at the TPC at River Highlands from 202 yards with a 5-iron. Spent a season on the Nationwide Tour in 2003 for the first time in his career. Finished 12th on the money list after posting seven top-10s in 18 starts, including his first victory on that Tour at the Northeast Pennsylvania Classic. The victory was his first on any Tour since winning the 1993 B.C. Open. Kept TOUR card for 2002 with T32 finish at 2001 National Qualifying Tournament. Dropped from 49th to 149th on the 2001 official money list from the previous year, with a best finish of T5 at Greater Milwaukee Open. In 1999, finished 134th on season money list, leaving him non-exempt for the 2000 season. Instead he went to 1999 Qualifying Tournament and finished first, securing full privileges for 2000, a season that earned him a career-high \$963,974, his most lucrative year in golf thanks to three top-10s, including a runner up and third-place finish. Lost playoff to Carlos Franco at Compaq Classic of New Orleans. Owns five victories on the PGA TOUR, including two in 1989 at The Honda Classic and Bank of Boston Classic. First TOUR win came at 1988 Hardee's Golf Classic. Middle rounds of 62-63 tied then-TOUR record for lowest consecutive rounds in TOUR history. Topped by Mark Calcavecchia (124) at the 2001 Phoenix Open. After 1983 season, spent a lot of time perfecting his left-handed putting style. First qualified to play on the TOUR in 1982.

PERSONAL:

Natural left-hander who plays the game right-handed but putts southpaw. Is involved with eyesight organizations as a result of his wife, Claudia, suffering from pseudoxanthoma elasticum (PXE), a rare eye disease. Roomed with Fred Couples for one year and with CBS Sports golf host Jim Nantz for three while attending the University of Houston. Joined Couples and Nantz in Three Amigos Celebrity Tournament, first held in October 1994. One of the beneficiaries of the event was PXE research.

NATIONWIDE TOUR CAREER SUMMARY						PLAYOFF RECORD: 0-0			
Year	Events Played	Cuts Made	1st	2nd	3rd	Top 10	Top 25	Earnings	Rank
2003	18	13	1		1	7	12	\$223,232	12
2005	10	5					3	18,852	154
Total	28	18	1		1	7	15	\$242,084	

PGA	TOUR CARE	ER SUMMA	\RY			P	LAYOFF	RECORD	1-2
Year	Events Played	Cuts Made	1st	2nd	3rd	Top 10	Top 25	Earnings	Rank
1982	23	7					1	\$7,894	186
1983	24	6						5,218	201
1984	1								
1986	35	17		1		1	3	88,732	94
1987	35	19				2	6	120,005	87
1988	34	23	1			3	11	225,660	49
1989	31	20	2			5	11	523,891	15
1990	30	18				2	5	152,048	103
1991	26	22	1		1	4	11	412,974	36
1992	28	19			2	4	7	261,187	59
1993	27	16	1		1	2	5	290,434	61
1994	27	20			1	7	11	351,554	47
1995	26	18				2	8	238,847	77
1996	28	18				2	4	179,427	117
1997	30	11				1	4	140,966	143
1998	30	22					2	228,304	125
1999	30	17				1	5	295,932	134
2000	30	21		1	1	3	7	963,974	49
2001	28	11				1	4	280,589	149
2002	27	9					2	123,349	194
2003	8	5						65,820	222
2004	27	6					3	162,700	198
2005	9	5						64,253	222
Total	594	330	5	2	6	40	110	5,183,758	
COMB	INED ALL-TIME MO	NEY (3 TOURS):						\$5,425,842	

PGA TOUR TOP TOURNAMENT SUMMARY													
Year	84	85	86	87	88	89	90	91	92	93	94	95	96
Masters						CUT	CUT		T48		CUT		
U.S. Open	CUT				CUT		T56	T46		T19		CUT	T97
British Open							T57						
PGA				CUT	T25	T17	T19	T57	T62		T36	CUT	CUT
THE PLAYERS				69	CUT	CUT		T23	T54	CUT	CUT	CUT	T41
TOUR Championship						T22							
Year	97	98	99	00	01	02							
U.S. Open						CUT							
PGA				T34									
THE PLAYERS	CUT		CUT		CUT								

(N/A)

CAREER STATISTICS

2005 NATIONWIDE TOUR STATISTICS
Scoring Average71.26
Driving Distance
Driving Accuracy Percentage73.6%

Greens in Regulation Pct. 69.9%

MISC. NATIONWIDE TOUR STATISTICS 2005 Low Round/Round: 66-Henrico County

Career Low Round/Round: 63-2003 Miccosukee Championship/2

Career Largest Paycheck/Finish:

\$81,000-2003 Northeast Pennsylvania (N/A)(N/A) Classic/1

(N/A)(N/A)

MISC. PGA TOUR STATISTICS

2005 Low Round/Round: 67-2 times, most recent B.C. Open/2

Career Low Round/Round: 62-1988 Hardee's Golf Classic/2

Career Largest Paycheck/Finish: \$367,200-2000 Compaq Classic of New Orleans/2



Jim McGovern

EXEMPT STATUS: 43rd on the 2005 Nationwide Tour money

FULL NAME: James David McGovern

HEIGHT: 6-1 WEIGHT: 200

BIRTHDATE: February 5, 1965 BIRTHPLACE: Teaneck, NJ

RESIDENCE: Oradell, NJ; plays out of Hackensack GC **FAMILY:** Wife, Lauren; Melanie (2/5/95), Emily (4/6/96),

Elizabeth Ann (2/24/99), Sean Harold (7/16/01)

EDUCATION: Old Dominion University **SPECIAL INTERESTS:** Family, all sports **TURNED PROFESSIONAL: 1988**

NATIONWIDE TOUR VICTORIES (3): 1990 Lake City Classic, New Haven Open,

BEST 2005 NATIONWIDE TOUR FINISHES: T2—BellSouth Panama Championship; T9—BMW Charity Pro-Am at The Cliffs.

PGA TOUR VICTORIES (1): 1993 Shell Houston Open.

BEST 2005 PGA TOUR FINISH: T47-B.C. Open.

PROFESSIONAL CAREER:

Made the cut in 16 of 27 starts on the 2005 Nationwide Tour, with two top-10 and nine top-25 finishes. Ended the season No. 43 on the money list, with \$122,788. Began the 2005 Nationwide Tour season with a T2 at BellSouth Panama Championship, his best finish on either the PGA TOUR or Nationwide Tour since a T2 at the 1999 Lakeland Classic. Birdied two of the final three holes to pull within one shot of the lead, but eventual champion Vance Veazey knocked in a five-foot par putt on the last hole for the victory. Collected \$34,650 for his efforts. Also finished inside the top 10 with a T9 finish at the BMW Charity Pro-Am at The Cliffs. Spent a couple seasons splitting time on both the PGA TOUR and Nationwide Tour. Made the cut in four of 11 starts on each during the 2004 season. Posted one top 25 on the PGA TOUR, a T20 at the John Deere Classic. Was T11 at the Northeast Pennsylvania Classic on the Nationwide Tour. Ended the 2003 season with T13 at the Southern Farm Bureau Classic, best finish since T7 at the 2001 Michelob Championship. Competed in 15 events on the Nationwide Tour, making eight cuts in '03. Played 16 events on the PGA TOUR and 13 on the Nationwide Tour in 2002. Best finish on TOUR was T25 at the Valero Texas Open. On the Nationwide Tour, 13 starts yielded top-10s at Virginia Beach Open and the SAS Carolina Classic. Finished 76th on the Nationwide Tour money list, with \$52,472. Enjoyed his best season on the PGA TOUR in 1993 when he captured his lone victory, defeating John Huston with birdie on second playoff hole to win the rain-shortened Shell Houston Open. Had two other top-10s that year and finished No. 27 on the money list, with \$587,495. PGA TOUR member from 1991-99, playing an average of 32 tournaments a year from 1991 to 1998. Winner of 1994 Diners Club Matches with Jeff Maggert. Won Lake City, Texarkana and New Haven Opens en route to second-place finish on the 1990 Nationwide Tour money list. Winner of the 1988 Metropolitan Open.

AMATEUR CAREER:

Winner of the 1987 Virginia State Intercollegiate and the 1987 Metropolitan Amateur Championship.

Brother Rob played linebacker in the NFL. His family was honored with the Metropolitan Golf Writers Family of the Year Award for 1996. First exposed to the game when parents bought house adjacent to Hackensack (NJ) GC.

NATIONWIDE TOUR CAREER SUMMARY							PLAYOFF RECORD: 0-0					
Year	Events Played	Cuts Made	1st	2nd	3rd	Top 10	Top 25	Earnings	Rank			
1990	29	23	3	2		7	14	\$99,841	2			
1999	26	18		1		6	13	97,138	25			
2000	15	10				1	5	51,991	84			
2001	9	8				2	5	45,308	89			
2002	13	8				2	5	52,472	76			
2003	15	8					2	22,118	138			
2004	11	4					1	14,420	165			
2005	27	16		1		2	9	122,788	43			
Total	145	95	3	4		20	54	\$506,075				
2003 2004 2005	15 11 27	8 4 16	3	1 4		2	2 1 9	22,118 14,420 122,788	138 165			

	TOOM OF MILE	ER SUMMA					J. 11 O 1 1	RECORD:	
Year	Events Played	Cuts Made	1st	2nd	3rd	Top 10	Top 25	Earnings	Rank
1989	2								
1991	34	14				1	4	\$88,869	141
1992	33	19				1	8	169,888	92
1993	34	27	1			3	14	587,495	27
1994	30	18				1	6	227,764	79
1995	31	19		2		3	8	402,587	44
1996	31	15					4	116,727	154
1997	32	13				1	4	140,756	144
1998	28	18					2	106,726	180
1999	6	1						7,940	301
2000	18	9				2	4	266,647	143
2001	21	13				2	2	271,494	153
2002	16	7					1	86,862	203
2003	11	4					2	115,148	201
2004	11	4					1	72,377	223
2005	2	1						7,932	259
Total	340	182	1	2		14	60	2,669,212	

PGA TOUR TOP TOURNAMENT SUMMARY													
Year	89	90	91	92	93	94	95	96	97	98	99	00	01
Masters						T5	CUT						
U.S. Open	CUT		CUT	CUT		T13	T45		CUT		CUT	CUT	78
British Open						CUT							
PGA					T22	CUT	CUT	CUT					
THE PLAYERS					CUT	T55	CUT	CUT					
TOUR Championship					T16								
Year	02												
U.S. Open	CUT												

CAREER STATISTICS

2005 NATIONWIDE TOUR STATISTICS Scoring Average		Career Largest Paycheck/Finish: \$34,650–2005 BellSouth Panama Championship/T2
Greens in Regulation Pct 66.6% Putting Average	(76)	MISC. PGA TOUR STATISTICS 2005 Low Round/Round: 64–B.C. Open/3 Career Low Round/Round: 62–1992 Federal
MISC. NATIONWIDE TOUR STATISTICS 2005 Low Round/Round: 64—BellSouth Panama Championship/3 Career Low Round/Round: 62—1990 Ft Wayne Open/1		Express St. Jude Classic/2 Career Largest Paycheck/Finish: \$234,000–1993 Shell Houston Open/1



Parker McLachlin (muh-GLOCK-lun)

EXEMPT STATUS: 3rd Nationwide Tour Qualifier at the 2005

PGA TOUR Qualifying Tournament

FULL NAME: Parker Nicholas McLachlin

HEIGHT: 6-1

WEIGHT: 165

BIRTHDATE: May 10, 1979 **BIRTHPLACE:** Honolulu, HI

RESIDENCE: Scottsdale, AZ; plays out of Treetops Resort

(Gaylord, MI) **FAMILY:** Wife, Kristy

EDUCATION: UCLA (2002, Sociology)

SPECIAL INTERESTS: Bodysurfing, cooking, reading

TURNED PROFESSIONAL: 2003

BEST NATIONWIDE TOUR CAREER FINISH: T43—2005 Preferred Health Systems Wighta Open

BEST 2005 NATIONWIDE TOUR FINISH: T43—Preferred Health Systems Wichita Open

PROFESSIONAL CAREER:

Will be playing his rookie season on the 2006 Nationwide Tour. In three career starts on Tour, a T43 at the 2005 Preferred Health Systems Wichita Open is his best finish and only made cut. Two missed cuts during his career on the PGA TOUR (2004 U.S. Open and the 2000 Sony Open in Hawaii). Has posted victories on the Hooters Tour, Tight Lies Tour, Gateway Tour and Spanos Tour.

AMATEUR CAREER:

Winner of the 1996 Junior America's Cup in Vancouver, British Columbia, Canada. 1996 Hawaii High School Athletic Association individual champion.

PERSONAL.

Cites playing in the 2004 U.S. Open as his biggest thrill in golf. Earned all-state honors in high school in volleyball. Lists Michael Jordan and Andre Agassi as his heroes. His dad played basketball and volleyball for Stanford University, while his mom was captain of the 1976 Olympic volleyball team and served as an alternate in 1968. Plays a lot of golf with Michelle Wie.

NAT	TONWIDE TO	UR CAREE	P	LAYOFF	RECORD	: 0-0			
Year	Events Played	Cuts Made	1st	2nd	3rd	Top 10	Top 25	Earnings	Rank
2003	2								
2005	1	1						\$1,888	301
Total	3	1						\$1,888	

PGA	TOUR CARE	ER SUMMA	PLAYOFF RECORD: 0-0						
Year	Events Played	Cuts Made	1st	2nd	3rd	Top 10	Top 25	Earnings	Rank
2000A	1								
2004	1								
Total	2								
сомві	NED ALL-TIME MO	NEY (3 TOURS):			\$1,888				

PGA TOUR TO	P TOURNAMENT SUMMAI	RY
Year	04	
U.S. Open	CUT	

CAREER STATISTICS

2005 NATIONWIDE TOUR STATISTICS		Career Low Round/Round: 69–2 times,
Scoring Average69.75	(N/A)	most recent 2005 Preferred Health Systems
Driving Distance291.1	(N/A)	Wichita Open/4
Driving Accuracy Percentage66.1%	(N/A)	Career Largest Paycheck/Finish:
Greens in Regulation Pct	(N/A)	\$1,888–2005 Preferred Health Systems
Putting Average	(N/A)	Wichita Open/T43

MISC. NATIONWIDE TOUR STATISTICS 2005 Low Round/Round: 69—Preferred Health Systems Wichita Open/4 MISC. PGA TOUR STATISTICS

Career Low Round/Round: 71–2000 Sony
Open in Hawaii/1



Andrew McLardy

EXEMPT STATUS: 2nd Nationwide Tour Qualifier at the

2005 PGA TOUR Qualifying Tournament **FULL NAME:** Andrew Ronald McLardy

HEIGHT: 6-0 **WEIGHT**: 174

BIRTHDATE: January 20, 1974

BIRTHPLACE: Triangle, Zimbabwe

RESIDENCE: Johannesburg, South Africa; plays out of

Randpark GC **FAMILY:** Wife, Toni

SPECIAL INTERESTS: Motor cars **TURNED PROFESSIONAL:** 1997

BEST NATIONWIDE TOUR CAREER FINISHES: T3—1998 Tri-Cities Open, 2002 Lake Erie Charity Classic at Peek 'n Peak Resort.

BEST PGA TOUR CAREER FINISH: T15—2001 John Deere Classic.

PROFESSIONAL CAREER:

Member of the PGA TOUR in 2001 and the Nationwide Tour in 2002-04. Made the cut in 16 of 25 events on the 2003 Nationwide Tour. Finished the year No. 59 on the money list, with \$82,342. Opened the season in impressive fashion, with two top-10s in his first three events—T6 at the season-opening Jacob's Creek Open and T8 at the Chitimacha Louisiana Open. Only other time he cracked the top 10 was a T6 at the Dayton Open. Finished the year with five top-25 appearances. Made the cut in 19 of 24 starts in 2002, with five top-10 finishes. Opened the year with solid start, posting a T5 at the Holden Clearwater Classic.

Finished T3 at the Lake Erie Charity Classic after posting four sub-par rounds to get to 7-under. His 7-under the following week at the Knoxville Open was good only for a T28 finish. Lowest scores of the year came at the Omaha Classic, where he was 16-under and T6. Ranked No. 5 in Scoring Average Before the Cut (70.23). Made the cut in two of the three tournaments he played on the Nationwide Tour in 2001. Finished T9 at the Richmond Open and T10 at the Cleveland Open. Played in three Nationwide tournaments in 1998 and finished T3 at the Tri-Cities Open. Rookie on the 2001 PGA TOUR. Made the cut in 10 of 26 tournaments entered. Best finish was a T15 at the John Deere Classic after rounds of 64-71-70-69. Collected a season-high \$38,136 for his efforts. Ended the season 193rd on the money list, with \$130,160. Had played in only one PGA TOUR-sanctioned event prior to that season. Qualified for, and made the cut in, the 1998 British Open Championship at Royal Birkdale, finishing 72nd. Played on the PGA European Tour in 1999-2000 and was also a member there in 2001. First earned card at 1998 European Tour Qualifying School with Sam

Andrew McLardy (Continued)

Frost-brother of top South African pro, David-caddying. Proved himself to be a competitor in his rookie season, finishing 84th on the 1999 Volvo Order of Merit and picking up three top-10 finishes. In 2000, finished 91st on the European Tour. Won on the South African Tour in 1997 at the Lombard Tyres Classic.

AMATEUR CAREER:

Former New Zealand Amateur champion. Twice an Eisenhower Trophy player as an ama-

PERSONAL:

Born in Zimbabwe but has lived in South Africa since 1979 and, as the name suggests, comes from strong Scottish stock. Parents, Ron (Scottish) and Mary (Canadian), are from Helensburgh in the West of Scotland.

NATIONWIDE TOUR CAREER SUMMARY							LAYOFF	RECORD:	0-0
Year	Events Played	Cuts Made	1st	2nd	3rd	Top 10	Top 25	Earnings	Rank
1998	3	1			1	1	1	\$14,813	106
2001	3	2				2	2	22,525	128
2002	24	19			1	5	7	119,996	35
2003	25	16				3	5	82,342	59
2004	7	4				1	2	26,398	127
Total	62	42			2	12	17	\$266,073	

PGA	TOUR CARE	ER SUMMA		P	LAYOFF	RECORD:	0-0		
Year	Events Played	Cuts Made	1st	2nd	3rd	Top 10	Top 25	Earnings	Rank
1998	1	1						\$9,048	284
2001	26	10					1	130,160	193
2004	3	3						11,526	
Total	30	14					1	150,733	
СОМВ	INED ALL-TIME MO	ONEY (3 TOURS):						\$416,806	

PGA TOUR TOP TOURNAMENT SUMMARY								
Year	98	99	00	01	02	03	04	
British Open	75							
WGC-NEC Invitational							71	
WGC-American Express Champ							T50	

CAREER STATISTICS

MISC. NATIONWIDE TOUR STATISTICS Career Low Round/Round: 64-2003 Chitimacha Louisiana Open/2

Career Largest Paycheck/Finish: \$19,168-2002 Lake Erie Charity Classic at Peek 'n Peak Resort/T3

MISC. PGA TOUR STATISTICS Career Low Round/Round: 64-2001 John

Deere Classic/1

Career Largest Paycheck/Finish: \$39,000-2004 WGC-American Express Championship/T50



John Merrick

EXEMPT STATUS: 23rd Nationwide Tour Qualifier at the

2005 PGA TOUR Qualifying Tournament **FULL NAME:** John Sampson Merrick

HEIGHT: 6-1 **WEIGHT: 170**

BIRTHDATE: March 20, 1982 BIRTHPLACE: Long Beach, CA RESIDENCE: Long Beach, CA; plays out of Virginia CC

FAMILY: Single

EDUCATION: UCLA (2004, Sociology)

SPECIAL INTERESTS: Movies, watching sports, Los

Angeles Lakers

TURNED PROFESSIONAL: 2004

BEST NATIONWIDE TOUR CAREER FINISH: T12—2004 Envirocare Utah Classic. BEST 2005 NATIONWIDE TOUR FINISH: T31—Scholarship America Showdown.

PROFESSIONAL CAREER:

Will be playing his rookie season on the 2006 Nationwide Tour. Most recently made the cut in four of six starts on the 2005 Nationwide Tour. T31 at the Scholarship America Showdown was his best effort. In his first career start on the Nationwide Tour, posted a career-best T12 at the 2004 Envirocare Utah Classic. Only career start on the PGA TOUR was a missed cut at the 2005 U.S. Open. Has also played on the Spanos Tour.

AMATEUR CAREER:

Earned All-Pac-10 honors after capturing individual medalist honors at the 2003 Pac-10 Championship. Switched to a cross-handed putting grip and in the same week won the 2001 Long Beach City Amateur. The next week he won Southern California Golf Association Amateur Championship, becoming, at the age of 19, the youngest person since Tiger Woods in 1994 to capture the nation's second-oldest, continuously contested amateur golf championship.

Lists his parents as his heroes. Got his start in golf from friends and his dad. Cites making it to the final stage of the 2005 PGA TOUR National Qualifying Tournament as his biggest thrill in golf.

NAT	IONWIDE TO	UR CAREEF	R SUI	MMA	RY	Pl	LAYOFF	RECORD:	: 0-0
Year	Events Played	Cuts Made	1st	2nd	3rd	Top 10	Top 25	Earnings	Rank
2004	4	2					1	\$12,090	178
2005	6	4						7,444	197
Total	10	6					1	\$19,534	

PGA TOUR CAREER SUMMARY						PLAYOFF RECORD: 0-0				
Year	Events Played	Cuts Made	1st	2nd	3rd	Top 10	Top 25	Earnings	Rank	
2005	1									
Total	1									
сомві	INED ALL-TIME MO	NEY (3 TOURS):						\$19,534		

PGA TOUR TOP TOURNAMENT SUMMARY CUT U.S. Open

(N/A)

CAREER STATISTICS

2005 NATIONWIDE TOUR STATISTICS	
Scoring Average71.74	
Driving Distance296.1	
Driving Accuracy Percentage68.7%	
Greens in Regulation Pct 69.6%	
Putting Average	

MISC. NATIONWIDE TOUR STATISTICS 2005 Low Round/Round: 66-Scholarship America Showdown/2

Career Low Round/Round: 65-2004 (N/A) Envirocare Utah Classic/2 (N/A) Career Largest Paycheck/Finish: (N/A) \$8,550-2004 Envirocare Utah Classic/T12

> MISC. PGA TOUR STATISTICS 2005 Low Round/Round: 73-U.S. Open/2 Career Low Round/Round: 73-2005 U.S. Open/2



David Morland IV

EXEMPT STATUS: 54th on the 2005 Nationwide Tour money

FULL NAME: David James Morland IV

HEIGHT: 5-7 **WEIGHT: 164**

BIRTHDATE: April 3, 1969

BIRTHPLACE: North Bay, Ontario, Canada

RESIDENCE: Windermere, FL

FAMILY: David James V (9/25/96), Laura Taylor (8/13/03)

EDUCATION: Kent State (1991, Marketing) **SPECIAL INTERESTS:** Movies, fishing, hockey

TURNED PROFESSIONAL: 1991

NATIONWIDE TOUR VICTORIES (2): 2002 Hibernia Southern Open. 2003 SAS Carolina Classic

BEST 2005 NATIONWIDE TOUR FINISHES: 5—Cleveland Open; T6—Oregon Classic; T7—Lake Erie Charity Classic at Peek 'n Peak Resort; T8—Chattanooga Classic.

BEST PGA TOUR CAREER FINISH: T5-2001 Bell Canadian Open.

PROFESSIONAL CAREER:

Made the cut in 18 of 27 starts on the 2005 Nationwide Tour, with four top-10 finishes. Ended the year No. 54 on the money list, with \$102,985. A T22 at the Henrico County Open was best finish in his first nine starts of the season. Finally cracked the top 10 with a T8 at the Chattanooga Classic. Finished the tournament with an 18-under-par 270 total, worth \$13,050. Second top-10 finish occurred at the Lake Erie Charity Classic at Peek'n Peak Resort, where an 8-under-par 280 led to a T7. Opened the Cleveland Open at 1-over-par after the first two rounds (71-72) but stormed back into contention with weekend rounds of 64-68 to finish the tournament at 9-under-par 275. Finished fifth, five strokes behind champion Andrew Johnson. Notched his final top-10 finish of the season at the Oregon Classic (T6). Had a hole-in-one on No. 15 during the second round of the Scholarship America Showdown. Made the cut in nine of 27 starts on the 2004 PGA TOUR. His T21 at the Booz Allen Classic marked best finish. Concluded the year No. 197 on the money list, with \$164,435. Regained PGA TOUR card by finishing 18th on the 2003 Nationwide Tour money list. Picked up win for second straight season on that Tour by posting four rounds in the 60s at the SAS Carolina Classic. After steady rains allowed only one hour of play on Thursday, Morland played 26 holes on Friday, 19 on Saturday and 27 more Sunday to secure the victory at the TPC at Wakefield Plantation. Split time on both Tours in 2002. Missed the cut in 10 of first 11 PGA TOUR starts, but bounced back making seven of last 10, including his only top-10, a T10 at the Michelob Championship at Kingsmill in early October. Two weeks later, posted a 19-under-par total to win the rain-shortened, 54-hole Hibernia Southern Open, the final full-field event on the Nationwide Tour. Victory moved him from No. 199 to No. 54 on the money list and earned him a spot in the season-ending Tour Championship. Finished No. 51 on the Nationwide Tour money list and No. 187 on the PGA TOUR list. Earned a careerbest \$279,877 in 2001, finishing 150th on the money list. Lone top-10, a career-best T5, came at the Bell Canadian Open. Second-round 63 was career low in official PGA TOUR event. Finished second at 2000 PGA TOUR National Qualifying Tournament to regain card for 2001. Made a breakthrough in Canada in 1999, winning the Canadian Tour's final event, the McDonald's PEI Challenge. Finished sixth on the Canadian Order of Merit. At end of 1999, finished 16th at the National Qualifying Tournament. Won Canadian Tour Rookie of the Year Award in 1992.

AMATEUR CAREER:

Two-time All-American at Kent State. 1991 Mid-American Conference champion. 1989 Member Pacific Amateur team. 1987 Western Junior medalist.

Changed into Austin Powers costume in 2003 and Elvis Presley costume in 2005 on Halloween, during last hole of play in the final round of the each year's Nationwide Tour Championship. Got his start in golf at age 4 from his dad.

NAT	IONWIDE TO	UR CAREE	R SUI	MMA	NRY	P	LAYOFF	RECORD	0-0
Year	Events Played	Cuts Made	1st	2nd	3rd	Top 10	Top 25	Earnings	Rank
1994	1								
1997	1								
2000	1								
2002	7	5	1			1	2	\$91,924	51
2003	22	15	1		1	3	8	190,284	18
2004	1								
2005	27	18				4	8	102,985	54
Total	60	38	2		1	8	18	\$385,193	

PGA	TOUR CARE	ER SUMMA	Pl	PLAYOFF RECORD: 0-0					
Year	Events Played	Cuts Made	1st	2nd	3rd	Top 10	Top 25	Earnings	Rank
1995	1								
1996	1	1						\$4,500	324
1997	1								
1998	2								
1999	4	1						10,750	283
2000	31	12				1	4	218,648	156
2001	29	15				1	1	279,877	150
2002	21	8				1	1	154,115	187
2003	1	1						8,022	
2004	27	9					1	164,435	197
2005	1								
Total	119	47				3	7	840,347	
COMB	INED ALL-TIME MO			\$1,225,540					

PGA TOUR TOP TOURNAMENT SUMMARY											
Year	95	96	97	98	99	00	01	02	03	04	
U.S. Open	CUT									CUT	

CAREER STATISTICS

2005 NATIONWIDE TOUR STATISTICS
Scoring Average71.10
Driving Distance
Driving Accuracy Percentage71.8%
Greens in Regulation Pct 67.6%
Putting Average

MISC. NATIONWIDE TOUR STATISTICS 2005 Low Round/Round: 64-Cleveland

Career Low Round/Round: 64-2 times, most recent 2005 Cleveland Open/3

Career Largest Paycheck/Finish:

\$90,000-2003 SAS Carolina Classic/1

(121)MISC. PGA TOUR STATISTICS (10)

2005 Low Round/Round: 76-Bell Canadian

(3)Open/1

Career Low Round/Round: 63-2001 Bell Canadian Open/2

Career Largest Paycheck/Finish: \$138,700-2001 Bell Canadian Open/T5



Dan Olsen

EXEMPT STATUS: 28th Nationwide Tour Qualifier at the

2005 PGA TOUR Qualifying Tournament FULL NAME: Daniel William Olsen

HEIGHT: 6-2 **WEIGHT: 205**

BIRTHDATE: January 1967 BIRTHPLACE: East Lansing, MI RESIDENCE: Ponte Vedra Beach, FL; plays out of CC of

Boyne (Boyne Falls, MI)

FAMILY: Wife, Margarita; Isabella (May '99), Christian (Sept.

EDUCATION: Indiana University (1990, Public Management)

TURNED PROFESSIONAL: 1990

BEST NATIONWIDE TOUR CAREER FINISH: T3—2005 Knoxville Open.

BEST 2005 NATIONWIDE TOUR FINISHES: T3—Knoxville Open; T9—National

Mining Association Pete Dye Classic.

BEST PGA TOUR CAREER FINISH: T12—2004 Chrysler Classic of Tucson.

PROFESSIONAL CAREER:

Finished his rookie season on the 2005 Nationwide Tour No. 62 on the money list, with \$84,915. Made the cut in 12 of 26 tournaments, with two top-10 finishes. Broke through for his first career top-10 showing in his 22nd career start on the Nationwide Tour at the Knoxville Open presented by Food City. After making the cut on the number at 2-over-par 146 after rounds of 72-74, stormed back on the weekend with rounds of 68-65 to finish T3, two strokes behind winner Kim Felton. The strong finish was worth \$27,550. Rounds of 66-69-67 (14-under) gave him a one-stroke lead heading into the final round of the National Mining Association Pete Dye Classic, but a final-round, 2-over-par 74 dropped him into a T9, worth \$16,200. Played his rookie season on the 2004 PGA TOUR, making the cut in eight of 31 events. Wrapped up the year No. 207 on the final money list, with \$135,731. His T12 at the Chrysler Classic of Tucson marked only top-25 finish. Collected a career-best \$63,000 for his efforts. Earned his ticket to the TOUR after being one of six players to successfully complete all three stages of 2003 PGA TOUR National Qualifying Tournament. Finished T12 after leading in early portion of sixth and final round. Played primarily on Hooters Tour in 2003, with 12 made cuts and four top-10s in 12 starts. Has played sparingly on the Nationwide Tour, making six of 11 cuts during his career. Only played in two events in 2004 but finished in the top 20 in both, including T16 at the Knoxville Open and T18 at the Miccosukee Championship. T17 at the 2000 Permian Basin Open his only other career top-25 showing.

PERSONAL:

Biggest thrill in golf was holing out a 5-iron for first career birdie at age 12. Got his start in golf by working at a nine-hole course across the street from home. In addition to playing numerous mini-tours, has also worked in road construction, home building and in Christmas

NAT	IONWIDE TO	PLAYOFF RECORD: 0-0							
Year	Events Played	Cuts Made	1st	2nd	3rd	Top 10	Top 25	Earnings	Rank
1999	1	1						\$770	238
2000	4	2					1	6,335	191
2001	3	1						1,573	265
2003	1								
2004	2	2					2	12,367	177
2005	26	12			1	2	6	84,915	62
Total	37	18			1	2	9	\$105,959	

PGA	TOUR CARE	ER SUMMA	PI	LAYOFF	RECORD:	CORD: 0-0			
Year	Events Played	Cuts Made	1st	2nd	3rd	Top 10	Top 25	Earnings	Rank
1989A	1								
1991	1								
1994	1	1						\$2,101	316
2004	31	8					1	135,731	207
Total	34	9					1	137,832	
COMBI	NED ALL-TIME MO	ONEY (3 TOURS):						\$243,791	

PGA TOUR TOP TOURNAMENT SUMMARY							
Year	04						
U.S. Open	CUT						

CAREER STATISTICS

2005 NATIONWIDE TOUR STATISTICS
Scoring Average71.44
Driving Distance300.5
Driving Accuracy Percentage59.1%
Greens in Regulation Pct
Putting Average

MISC. NATIONWIDE TOUR STATISTICS 2005 Low Round/Round: 65-Knoxville Open/4

Career Low Round/Round: 64-2000 (85) Permian Basin Open/ (40) Career Largest Paycheck/Finish: (124) \$27,550-2005 Knoxville Open/T3

(122) MISC. PGA TOUR STATISTICS Career Low Round/Round: 66-2004 Chrysler Classic of Tucson/3 Career Largest Paycheck/Finish: \$63,000-2004 Chrysler Classic of Tucson/T12



Peter O'Malley

EXEMPT STATUS: 2005 Tournament Winner FULL NAME: Peter Anthony O'Malley

HEIGHT: 5-9 WEIGHT: 190

BIRTHDATE: June 23, 1965 BIRTHPLACE: Bathurst, Australia **RESIDENCE:** Sydney, Australia

FAMILY: Wife, Jill; Thomas (1994), Jessica (1996)

SPECIAL INTERESTS: All sports, fishing **TURNED PROFESSIONAL: 1987**

NATIONWIDE TOUR VICTORIES (2): 2002 Holden Clearwater Classic. 2005 ING New Zealand PGA Championship

BEST 2005 NATIONWIDE TOUR FINISHES: 1—ING New Zealand PGA Championship; T10—Jacob's Creek Open Championship.

BEST PGA TOUR CAREER FINISH: T7—1997 British Open.

PROFESSIONAL CAREER:

Made the cut in both appearances on the 2005 Nationwide Tour. Despite limited starts, finished No. 39 on the money list, with \$128,594. Finished T10 in his first start of the year at the Jacob's Creek Open Championship. Earned his second career win at the ING New Zealand PGA Championship, beating Steven Bowditch in a playoff. Shared the 36- and 54hole leads at Christchurch. Fired a final-round 69 to finish at 14-under with Bowditch, winner of the previous week's Jacob Creek Open Championship. Held a one-shot lead on the final green but three-putted for bogey to fall into a tie and a playoff. Halved the first three holes with pars. Captured the title with a 15-foot birdie putt on the fourth extra hole, giving him the title for the second time in four years. Became only the fourth player in Nationwide Tour history to win the same event twice (2002, 2005), joining Chris Smith, Nationwide Tour history to win the same event twice (2002, 2005), joining Chris Smith, Nationwide Tour history to win the same event twice (2002, 2005), joining Chris Smith, Ryan Howison and Pat Bates on that list. Member of the European Tour since 1990 and the PGA Tour of Australasia since 1994. The three-time winner has never finished lower than No. 85 on the European Tour Order of Merit the past 16 seasons. Grabbed the third-round lead at the 2002 Holden Clearwater Classic in New Zealand. Final-round 68 put him at 17under, giving him his first Nationwide Tour victory by five strokes. Defeated Tiger Woods, 2 and 1, in the opening round of the 2002 WGC-Accenture Match Play Championship and then lost to Nick Price in the second round. Was ranked No. 66 in the world and made it into the field only after Jose Coceres and Thomas Bjorn withdrew because of injuries. At British Open, finished T8 after posting a final-round 65 at Muirfield. Finished second at the Heineken Classic and T9 at the Volvo PGA Championship on the 2002 European Tour. Three European Tour wins including the 2001 Compass Group English Open. Also won the 1998 Canon Challenge on the Australasian Tour and the 1995 New Zealand Open. Won the 1992 Scottish Open after playing the final seven holes in 5-under to edge Colin Montgomerie. Finished runner-up to Mark James in his first European Tour event, the 1989 Dubai Desert Classic. Has represented Australia in the Dunhill Cup.

AMATEUR CAREER:

Former Australian Junior champion.

Spent time as a greenskeeper at Bathurst GC. Learned to play golf from his father, a New South Wales champion.

NAT	IONWIDE TO	UR CAREEF	PLAYOFF RECORD: 1-0						
Year	Events Played	Cuts Made	1st	2nd	3rd	Top 10	Top 25	Earnings	Rank
2002	3	3	1			2	2	\$121,125	34
2003	2	2				2	2	38,893	101
2004	1								
2005	2	2	1			2	2	128,594	39
Total	8	7	2			6	6	\$288,612	

PGA	TOUR CARE	ER SUMMA		PLAYOFF RECORD: 0-0							
Year	Events Played	Cuts Made	1st	2nd	3rd	Top 10	Top 25	Earnings	Rank		
1988	2										
1992	1										
1993	3	2						\$9,220	241		
1995	1	1						9,411	260		
1996	5	4					1	33,552	214		
1997	1	1				1	1	68,137	187		
1998	5	4					1	39,094	216		
1999	2	1					1	23,903	251		
2000	1										
2001	1										
2002	6	4				1	2	128,766			
2003	3	2						11,050			
2004	1										
Total	32	19				2	6	323,132			
COMB	INED ALL-TIME MO	ONEY (3 TOURS):						\$611,744			

PGA TOUR TOP TOURNAMENT SUMMARY													
Year	91	92	93	94	95	96	97	98	99	00	01	02	03
U.S. Open						T67						CUT	
British Open	T38	T68			T55	CUT	T7	T24	T24		CUT	T8	CUT
PGA									CUT	CUT		CUT	
WGC-Accenture Match Play												T17	
WGC-American Express Champ												T57	T44
Year	04												
British Open	CUT												

CAREER STATISTICS

2005 NATIONWIDE TOUR STATISTICS

Scoring Average70.00

MISC. NATIONWIDE TOUR STATISTICS 2005 Low Round/Round: 66-ING New Zealand PGA Championship/1

Career Low Round/Round: 64-2003

Clearwater Classic/2

Career Largest Paycheck/Finish: \$113,684-2005 ING New Zealand PGA

Championship/1

MISC. PGA TOUR STATISTICS Career Low Round/Round: 65-2002 British

Open/4

Career Largest Paycheck/Finish: \$122,466-2002 British Open/T8

Tim O'Neal

EXEMPT STATUS: 44th on the 2005 Nationwide Tour money

FULL NAME: Tim Aundre O'Neal

HEIGHT: 6-0 **WEIGHT: 170**

BIRTHDATE: August 3, 1973 BIRTHPLACE: Savannah, GA RESIDENCE: Savannah, GA

FAMILY: Wife, Melody; Jordan (8/27/01) **EDUCATION:** Jackson State University (1997) **SPECIAL INTERESTS:** Video games, sports

TURNED PROFESSIONAL: 1997

BEST NATIONWIDE TOUR CAREER FINISH: 2—2005 Northeast Pennsylvania

BEST 2005 NATIONWIDE TOUR FINISHES: 2—Northeast Pennsylvania Classic; T5—BMW Charity Pro-Am at The Cliffs.

PROFESSIONAL CAREER:

Played on the Nationwide Tour in 2005 after just missing his PGA TOUR card by a single stroke at the 2004 PGA TOUR National Qualifying Tournament. Made the cut in 15 of 25 events in 2005, with two top-10 finishes. Wrapped up the campaign No. 44 on the money list, with \$120,722. After missing his first two cuts of the season, rallied by making five consecutive cuts, including a T5 at the BMW Charity Pro-Am at The Cliffs, collecting \$22,812 for his efforts. Rounds of 67-71-66-65 led to a 15-under-par 269 at the Northeast Pennsylvania Classic, leaving him with a career-best T2 finish, just two strokes behind winner Greg Kraft. Cashed a career-best paycheck of \$48,600 for his play. Made the cut in 17 of 23 events during his rookie season in 2001. Finshed the season No. 59 on the money list, with \$75,109. Played in six events in 2000, making the cut in three. Best finish was a T33 to the Cashing Classic Manager with 18 of the State of the State of Sta at the Carolina Classic. Monday qualifier at the Richmond Open, surviving a 15-hole playoff to gain the final spot in the tournament field. Posted rounds of 71-79 at Richmond and missed the cut. Has missed the cut in his three career starts on the PGA TOUR. Has also played on the Golden Bear Tour, Hooters Tour and the Maverick Tour. Co-winner of the 2003 John O. Classic on the Golden Bear Tour Summer Series.

Georgia State Amateur champion in 1997. Inducted into the Savannah Hall of Fame in 1997. Winner of 14 collegiate golf tournaments.

Has used Butch Harmon as a coach. Parents got him started in the game at the age of 5. Partnered with actor Will Smith in conducting a nationwide "Golf Clinic for Kids.

NAT	IONWIDE TO	UR CAREEF	NRY	PLAYOFF RECORD: 0-						
Year	Events Played	Cuts Made	1st	2nd	3rd	Top 10	Top 25	Earnings	Rank	
1998	4									
1999	2	1						\$518	266	
2000	6	3						5,610	198	
2001	23	17				2	8	75,109	59	
2002	3	2					1	5,701	213	
2005	25	15		1		2	5	120,722	44	
Total	63	38		1		4	14	\$207,660		

PGA	TOUR CARE	ER SUMMA		PLAYOFF RECORD: 0-0						
Year	Events Played	Cuts Made	1st	2nd	3rd	Top 10	Top 25	Earnings	Rank	
2002	1									
2005	2									
Total	3									
COMB	INED ALL-TIME MO	NEY (3 TOURS):		\$207,660						

CAREER STATISTICS

2005 NATIONWIDE TOUR STATISTICS Scoring Average71.11

Driving Distance .301.3 Driving Accuracy Percentage ...63.9% Greens in Regulation Pct.65.8% Putting Average1.753

MISC. NATIONWIDE TOUR STATISTICS 2005 Low Round/Round: 64-Price Cutter Charity Championship/2

Career Low Round/Round: 64-2 times,

- (59) most recent 2005 Price Cutter Charity
- (37) Championship/2
- (75) Career Largest Paycheck/Finish: (94) \$48,600-2005 Northeast Pennsylvania
- (8) Classic/2

MISC. PGA TOUR STATISTICS 2005 Low Round/Round: 73-MCI Heritage/2 Career Low Round/Round: 73-2005 MCI



Brad Ott

EXEMPT STATUS: Special Members/Medical

FULL NAME: Bradley Howell Ott

HEIGHT: 6-0 **WEIGHT: 175**

BIRTHDATE: December 29, 1969

BIRTHPLACE: Dallas, TX

RESIDENCE: Frisco, TX; plays out of Royal Oaks CC

(Dallas, TX)

FAMILY: Wife, Michelle; Haley (8/3/00), Madison (2/21/03)

EDUCATION: Texas Tech (1993, Economics)

SPECIAL INTERESTS: Fishing, playing pool, spending time

with wife and kids

TURNED PROFESSIONAL: 1993

NATIONWIDE TOUR VICTORIES (1): 2004 Price Cutter Charity Championship. BEST 2005 NATIONWIDE TOUR FINISH: T28—The Rex Hospital Open.

PROFESSIONAL CAREER:

Member of the Nationwide Tour in 1996 and 2002-05. A T28 at The Rex Hospital Open was his only made cut in eight appearances on Tour in 2005. Made the cut in 16 of 24 tournaments on the 2004 Nationwide Tour, including seven top-25 finishes. Ranked No. 36 on the final money list, with \$154,146. His only top-10 finish of the season came when he notched his first career Nationwide Tour win at the Price Cutter Charity Championship, worth

\$94.500. Fired rounds of 65-66-68-64 to finish at a tournament-record 25-under-par 263, one shot ahead of Brandt Snedeker. To put that score in perspective, was a combined 23-underpar in his first 14 starts of the season. Made the cut in 12 of 17 appearances on the 2003 Nationwide Tour. Finished the campaign No. 79 on the money list, with \$58,909. Out of his five top-25 finishes, only top-10 came at the Preferred Health Systems Wichita Open (T6). Four rounds in the 60s (69-67-65-67) left him at 16-under-par 268, three shots shy of Jeff Klauk's winning score. Finished the year No. 4 in Putting Average (1.725). Made the cut in eight of 23 starts in 2002, with his best finish a second place at the Holden Clearwater Classic in New Zealand. Last played full-time on Nationwide Tour in 1996 when he finished No. 62 on the final money list, with earnings of \$32,114 in 26 tournaments. Played Southern

Brad Ott (Continued)

Africa Tour in 1995 and early 1996 and won the 1995 Holland Insurance Royal Swazi Sun Classic. Finished T12 at 1996 Philips South African Open at Cape Town, an event won by Ernie Els. Won a tournament on the Golden Bear Tour in 2001. Also won Hooters Tour event

AMATEUR CAREER:

All-Southwest Conference selection in 1992 and was medalist at Sugar Tree Invitational as a sophomore in 1990. Transferred to Texas Tech following one year at Paris (Texas) Junior

PERSONAL:

Cites winning the 2004 Price Cutter Charity Championship as his biggest thrill in golf. Lists his daughters and wife as his heroes. Got his start in golf from his dad and brothers.

NAT	IONWIDE TO	UR CAREEF	NRY	PLAYOFF RECORD: 0-0						
Year	Events Played	Cuts Made	1st	2nd	3rd	Top 10	Top 25	Earnings	Rank	
1996	26	9		1		3	4	\$32,114	62	
1997	4	1						1,140	225	
1999	2	2						2,006	190	
2000	5	2				1	1	13,784	163	
2001	2	1					1	8,250	184	
2002	23	8		1		2	4	80,683	56	
2003	17	12				1	5	58,909	79	
2004	24	16	1			1	7	154,146	36	
2005	8	1						3,114	260	
Total	111	52	1	2		8	22	354,146		
СОМВ	INED ALL-TIME MO	ONEY (3 TOURS):						\$354,146		

CAREER STATISTICS

2005 NATIONWIDE TOUR STATISTICS		MISC. NATIONWIDE TOUR STATISTICS
Scoring Average	(N/A)	
Driving Distance274.6		
Driving Accuracy Percentage66.3%	(N/A)	Career Low Round/Round: 62-2004 Henrico
Greens in Regulation Pct 54.6%	(N/A)	County Open/2
Putting Average	(N/A)	Career Largest Paycheck/Finish:
		\$94,500 –2004 Price Cutter Charity
		Championship/1



Deane Pappas

EXEMPT STATUS: 50th on the 2005 Nationwide Tour money

FULL NAME: Deane Pappas

HEIGHT: 5-11 WEIGHT: 180

BIRTHDATE: December 12, 1967 BIRTHPLACE: Phalaborwa, South Africa **RESIDENCE:** Orlando, FL; plays out of West Orange CC **FAMILY:** Wife, Shona: Callen (10/23/98), Devvn (4/8/02)

EDUCATION: University of Arkansas (1992)

SPECIAL INTERESTS: Fishing **TURNED PROFESSIONAL: 1992**

NATIONWIDE TOUR VICTORIES (2): 2000 Cleveland Open. 2001 Monterrey Open.

BEST 2005 NATIONWIDE TOUR FINISHES: T7—Envirocare Utah Classic; 9— Knoxville Open, Preferred Health Systems Wichita Open.

BEST PGA TOUR CAREER FINISH: 2—2002 Southern Farm Bureau Classic.

PROFESSIONAL CAREER:

Member of Nationwide Tour 1996-98, 2000-01 and 2005, and PGA TOUR in 1999 and 2002-04. Made the cut in 17 of 25 starts on the 2005 Nationwide Tour, with three top-10 finishes. Ended the year No. 50 on the money list, with \$108,735. Finished ninth at the Knoxville Open presented by Food City. Was his third top-15 finish of the season, but his first inside the top 10. Rounds of 72-71-69-70 left him at 6-under 282, five strokes behind champion Kim Felton. Next trip inside the top 10 came at the Preferred Health Systems Wichita Open, where an 11-under-par 273 total left him just five shots behind winner Joe Daley in a T9. White an 11-under-par 273 total fert film just five shots belink within 30e baley in a 13. That finish was set up by a stellar course-record 9-under 62 in the opening round, the Tour's lowest first 18 of the season. That round also included the best birdie-eagle streak of the season—going 6-under on Nos. 14-18 (B-B-B-B-E). Rounded out his three top-10 showings with a T7 effort at the Envirocare Utah Classic. Two top-25 finishes in 22 starts on the 2004 PGA TOUR. Best showing was T11 at EDS Byron Nelson Championship. One top-25 in 24 starts, a T19 at the BellSouth Classic, resulted in 181st-place finish on the 2003 PGA TOUR money list. Regained TOUR status via a T28 finish at the 2003 Qualifying Tournament. Posted first top-10 of TOUR career with a T6 at the 2002 Bob Hope Chrysler Classic. Recorded first double eagle of the 2002 season on the 501-yard, par-5 18th hole at Indian Wells CC. In last event of the season, recorded a career-best finish with a solo second at rain-shortened Southern Farm Bureau Classic, one shot behind champion Luke Donald. Career-best paycheck of \$280,800 increased season earnings to \$494,404, moving from 170th to 129th on 2002 TOUR money list. Returned to PGA TOUR in 2002 for second time after finishing fifth on the 2001 Nationwide Tour money list. Along with brother Brenden, became first brother combination to earn PGA TOUR cards by graduating from Nationwide Tour via the top 15. Had eight top-10s in 2001, including his second career victory and two runner-up finishes. Won Nationwide Tour's Monterrey Open in Mexico. Finished second to Chad Campbell at Nationwide Tour's Monterey Peninsula Classic, when Campbell broke tie with birdie on 72nd hole. Won the 2001 South African PGA Championship. First Nationwide Tour victory came at 2000 Nationwide Greater Cleveland Open. Rookie on the PGA TOUR in 1999 after finishing T2 at the 1998 PGA TOUR Qualifying Tournament in Palm Springs, CA.

AMATEUR CAREER:

Three-time All-America selection at the University of Arkansas, where he was a teammate of John Dalv.

NAT	IONWIDE TO	UR CAREEF	NRY	PLAYOFF RECORD: 0-0						
Year	Events Played	Cuts Made	1st	2nd	3rd	Top 10	Top 25	Earnings	Rank	
1992	3	2					1	\$3,195	156	
1993	8	3				1	1	11,140	102	
1994	2	1						735	239	
1996	24	14			1	2	8	47,503	42	
1997	21	12				2	8	30,044	65	
1998	27	17			2	7	14	92,317	25	
2000	26	11	1			1	3	102,693	51	
2001	24	19	1	2		8	10	271,169	5	
2003	4	1					1	4,343	243	
2004	1									
2005	25	17				3	8	108,735	50	
Total	165	97	2	2	3	24	54	\$671,873		

Deane Pappas (Continued)

PGA	TOUR CARE	ER SUMMA		PLAYOFF RECORD: 0-0							
Year	Events Played	Cuts Made	1st	2nd	3rd	Top 10	Top 25	Earnings	Rank		
1992	2										
1993	3	1						\$4,537	274		
1994	1										
1999	29	11					2	113,380	189		
2002	34	11		1		2	2	494,404	129		
2003	24	13					1	189,955	180		
2004	22	14					2	346,633	161		
Total	115	50		1		2	7	1,148,909			
COMB	INED ALL-TIME MO	NEY (3 TOURS):				\$1,820,782					

CAREER STATISTICS

2005 NATIONWIDE TOUR STATISTICS Scoring Average Driving Distance 293 4 Driving Accuracy Percentage ...59.0% Greens in Regulation Pct.64.0% Putting Average1.762

MISC. NATIONWIDE TOUR STATISTICS 2005 Low Round/Round: 62-Preferred Health Systems Wichita Open/1

Career Low Round/Round: 62-2005 (53) Preferred Health Systems Wichita Open/1(79) Career Largest Paycheck/Finish: (126) **\$81,000**–2001 Monterrey Open/1

(121)(18) MISC. PGA TOUR STATISTICS Career Low Round/Round: 63-2 times,

most recent 2004 Michelin Championship at

Las Vegas/3 Career Largest Paycheck/Finish: \$280,800-2002 Southern Farm Bureau



David Peoples

EXEMPT STATUS: 56th on the 2005 Nationwide Tour money

FULL NAME: David Roy Peoples

HEIGHT: 5-9 **WEIGHT: 170**

BIRTHDATE: January 9, 1960 BIRTHPLACE: Augusta, ME

RESIDENCE: Orlando, FL

FAMILY: Wife, Melissa; Andrew (10/20/89), Benjamin

(6/4/92), Matthew (1/29/94) **EDUCATION:** University of Florida

SPECIAL INTERESTS: Family activities, beach activities,

sightseeing

TURNED PROFESSIONAL: 1981

BEST NATIONWIDE TOUR CAREER FINISHES: 2—2005 Knoxville Open, T2—Price **Cutter Charity Championship**

BEST 2005 NATIONWIDE TOUR FINISHES: 2—Knoxville Open, Price Cutter Charity Championship.

PGA TOUR VICTORIES (2): 1991 Buick Southern Open. 1992 Anheuser-Busch Golf

BEST 2005 PGA TOUR FINISHES: T21—Shell Houston Open; T23—Reno-Tahoe Open.

PROFESSIONAL CAREER:

Finished outside the top 150 on the 2005 PGA TOUR (No. 210) for the first time since 1999 and posted no top-10s for the second straight season. Made the cut in six of nine starts on the 2005 Nationwide Tour, with two top-10 finishes. Ended the year No. 56 on the money list, with \$100,361. Despite opening the Knoxville Open with a 4-over-par 76, roared back with rounds of 66-67-69 to finish one stroke back of champion Kim Felton. His 14-under total over the final three days was highlighted by a 10-foot birdie putt on the final hole to take the clubhouse lead at 10-under 278. Collected the runner-up check of \$51,300 after watching Felton sink a 10-footer of his own to claim the title. Matched his career-low round with a 62 in the final round of the Price Cutter Charity Championship. The 10-under final round moved him into a runner-up finish worth \$36,696, representing his second runner-up finish in his first seven starts of the year. His other 62s came at the 1990 Buick Southern Open (8-under par) and the 1993 New England Classic (9-under par). In 2004, missed entire month of June along with first-half of July due to hernia surgery and a rib injury. Received a Minor Medical Extension for 2005 after finishing No. 147 on money list. In 2003, finished in the top 100 for the third consecutive season. Co-leader through 36 holes after opening 65-65 at The 2003 Honda Classic, marking the first time he held a 36-hole lead/co-lead since September 30, 1990 at the Buick Southern Open. Finished T21. Earned career-best \$1,243,774 in 2002, \$531,117 more than previous best season on the PGA TOUR. Finished 48th on money list. Parlayed making 19 cuts, including two top-10s, in 31 starts into a 73rd position on the 2001 TOUR money list. Best finish of T3 came thanks to a final-round 66 in the National Car Rental Golf Classic at Walt Disney World Resort. The last time he had two top-10s in the same season was 1993. Earned playing privileges in 2000 with T2 finish at the 1999 PGA TOUR Qualifying Tournament. Rebounded from lean years in the mid- to late- 1995 on the strength of making 21 of 28 cuts. Had his best financial year on TOUR since 1992 with earnings of \$459,812. Played the 1999 Nationwide Tour and finished 75th in properties West 1992 Abstract Played Company 1992 Abstract File Power Park Company. earnings. Won 1992 Anheuser-Busch Golf Classic by a stroke over Bill Britton, Ed Dougherty and Jim Gallagher, Jr. Captured 1991 Buick Southern Open at Callaway Gardens by one stroke over Robert Gamez. Won 1990 Isuzu Kapalua International. Medalist at 1989 National Qualifying Tournament.

AMATEUR CAREER:

Winner of 1979 Florida State Amateur.

NAT	IONWIDE TO	UR CAREEF	PLAYOFF RECORD: 0-0						
Year	Events Played	Cuts Made	1st	2nd	3rd	Top 10	Top 25	Earnings	Rank
1995	5	3				1	2	\$7,252	139
1996	2								
1997	6	2						1,240	219
1998	6	3					1	4,721	157
1999	18	11				1	6	33,615	75
2005	9	6		2		2	3	100,361	56
Total	46	25		2		4	12	\$147,189	

Year	Events Played	Cuts Made	1st	2nd	3rd	Top 10	Top 25	Earnings	Rank
1983	32	13				1	2	\$28,446	137
1984	27	9				1	1	18.124	160
1986	32	15					5	37,668	154
1987	30	10					3	31.234	180
1988	36	16					7	65.537	139
1989	20	12			1	2	5	82,624	140
1990	32	26			1	4	10	259,367	57
1991	29	21	1	1		4	9	414.346	35
1992	28	21	1		1	5	10	539,531	25
1993	29	15				2	3	105,309	142
1994	30	17				1	4	126,918	133
1995	15	11				1	2	86,679	169
1996	22	7					1	32,385	215
1997	8	4						13,740	253
1998	9	3					1	24,994	236
1999	7	6					3	112,965	191
2000	28	21				1	6	459,812	110
2001	31	19			1	2	7	712,657	73
2002	30	22		2		4	9	1,243,774	48
2003	30	18				1	8	674,222	93
2004	26	15					3	479,464	147
2005	12	4					2	127,907	210
Total	543	305	2	3	4	29	101	5,677,702	

David Peoples (Continued)

PGA TOUR TOP TOURNAMENT SUMMARY													
Year	90	91	92	93	94	95	96	97	98	99	00	01	02
Masters			T54	T52									
U.S. Open				CUT								T66	
PGA	T57	T70	T69										CUT
THE PLAYERS	T68	72	CUT	CUT								CUT	CUT
TOUR Championship			T27										
Year	03	04											
THE PLAYERS	WD	T42											

CAREER STATISTICS

2005 NATIONWIDE TOUR STATISTICS

Scoring Average		70.41	(N/A)
Driving Distance		292.8	(N/A)
Driving Accuracy	Percentage	64.6%	(N/A)
Greens in Regula	ation Pct	69.5%	(N/A)
Putting Average		1.769	(N/A)

MISC. NATIONWIDE TOUR STATISTICS 2005 Low Round/Round: 62—Price Cutter Charity Championship/4

Career Low Round/Round: 62-2005 Price

Cutter Charity Championship/4 Career Largest Paycheck/Finish: \$51,300-2005 Knoxville Open/2

MISC. PGA TOUR STATISTICS

2005 Low Round/Round: 67-2 times, most recent Reno-Tahoe Open/4

Career Low Round/Round: 62-2 times, most recent 1993 New England Classic/3 Career Largest Paycheck/Finish: \$396,000-2002 Memorial Tournament/T2



Scott Petersen

EXEMPT STATUS: 60th on the 2005 Nationwide Tour money

FULL NAME: Scott Duane Petersen

HEIGHT: 6-3 **WEIGHT: 195**

BIRTHDATE: July 4, 1970 BIRTHPLACE: Williston, ND RESIDENCE: Parker, CO; plays out of Valley CC FAMILY: Wife, Heather; Blake Scott (12/16/04) **EDUCATION:** University of Colorado (1993)

SPECIAL INTERESTS: Fishing, movies, sports, Denver

TURNED PROFESSIONAL: 1993

NATIONWIDE TOUR VICTORIES (1): 2000 Inland Empire Open.

BEST 2005 NATIONWIDE TOUR FINISHES: T3—Cox Classic; T8—The Rex Hospital

PROFESSIONAL CAREER:

Member of the Nationwide Tour in 1996 and again from 2000-05. Made the cut in 17 of 26 starts on the 2005 Nationwide Tour, with two top-10 finishes. Ended the year No. 60 on the money list, with \$94,907. A T8 at the Rex Hospital Open marked his first venture inside the top 10 in 2005. Entered the final round of the Cox Classic presented by Chevrolet with a two-shot lead after a stellar 19-under-par 194 left him with the best 54-hole total of the season. A final-round, even-par 71 put him in a T3 and a payday of \$32,500. Made the cut in 22 of 27 starts on the 2004 Nationwide Tour, including eight top-25 finishes. Ranked No. 54 on the official money list, with \$112,862. Posted four top-10s on the season, including a season-best T6 at the Gila River Golf Classic. Made the cut in 11 of 25 appearances on the 2003 Nationwide Tour. Finished the season No. 73 on the final money list, with \$69,972. Managed five finishes inside the top 25 but only had one top-10 result—a T3 at the Rheem Classic, finishing just one shot shy of a Zach Johnson-Steve Haskins playoff. Made the cut in 11 of 16 events in 2002, with four top-25s. Best finish was a T8 at the Price Cutter Charity Championship. Missed the cut in 16 of 24 tournaments during the 2001 season, including 11 of the first 12 events. Notched two top-10 finishes, a T5 at the Omaha Classic and a T9 at the Wichita Open. Opened with three straight 67s at the Omaha Classic, closing with a 71 and a season-best paycheck of \$19,950. Made the cut in just three of 13 events in 2000 as a non-exempt member. At the Inland Empire Open, the final full-field event of the year, he carded a 7-under-par 65 in the opening round and was just one shot back of leader Sonny Skinner. In the final round, four birdies on the front nine gave him a four-stroke lead at the turn. Posted even-par score on the back nine, good for a four-stroke victory over six others. Played in 24 events during his rookie season in 1996, with a T2 at the South Carolina Classic, thanks to a final-round 65. Played on the Canadian Tour from 1997-99. Won the 1999 Samsung CPGA Championship and finished ninth on the McDonald's Order of Merit. Won the 1997 Infiniti Championship. Had four top-10 finishes on the 1995 Dakotas Tour.

Starred as a prep at Englewood's Cherry Creek High School. Attended the University of Tulsa his freshman and sophomore years before transferring to the University of Colorado. Led the Buffaloes in stroke average in his two years at CU, one of only eight players in school history to do so for multiple seasons. Set a mark for lowest career stroke average for 50 rounds or more (73.47 in 77 rounds), a mark that still stands. Won the John A. Burns Intercollegiate (Honolulu) and the Fresno State Lexus Classic as a senior. Posted eight topfive finishes in his two seasons at CU. Second-team All Big-8 Conference and honorable mention All-American.

NAT	IONWIDE TO	UR CAREEF	PLAYOFF RECORD: 0-0						
Year Events Played		Cuts Made	1st	2nd	3rd	Top 10	Top 25	Earnings	Rank
1991	1								
1994	1								
1996	24	5		1		1	1	\$19,603	87
2000	13	3	1			2	2	86,846	60
2001	24	8				2	3	46,756	86
2002	16	11				1	4	42,597	88
2003	25	11			1	1	5	69,972	73
2004	27	22				4	8	112,862	54
2005	26	17			1	2	6	94,907	60
Total	157	77	1	1	2	13	29	\$473,544	

PGA	TOUR CARE	ER SUMMA	PLAYOFF RECORD: 0-0									
Year	Events Played	Cuts Made	1st	2nd	3rd	Top 10	Top 25	Earnings	Rank			
1997	2											
1999	1											
Total	3											
COMB	COMBINED ALL-TIME MONEY (3 TOURS): \$473,544											

CAREER STATISTICS

2003 IVALIONVVIDE LOON STALISTICS	
Scoring Average70.9	1
Driving Distance	2
D.: A	n

Driving Accuracy Percentage ...66.3% Greens in Regulation Pct. 69.7% Putting Average .

MISC. NATIONWIDE TOUR STATISTICS 2005 Low Round/Round: 63—Cox Classic/3

Career Low Round/Round: 63-2005 Cox Classic/3

Career Largest Paycheck/Finish:

(80) \$72,000-2000 Inland Empire Open/1 (16)

MISC. PGA TOUR STATISTICS (83)Career Low Round/Round: 69-1997 Greater Vancouver Open/1



Rick Price

EXEMPT STATUS: 2005 Tournament Winner

FULL NAME: Richard N. Price III

HEIGHT: 6-0 **WEIGHT: 160**

BIRTHDATE: May 18, 1968 BIRTHPLACE: Reading, PA

RESIDENCE: Jupiter, FL; plays out of Jupiter Dunes CC

FAMILY: Wife, Melinda; Cody **EDUCATION:** Methodist College **SPECIAL INTERESTS: Sports TURNED PROFESSIONAL: 1987**

NATIONWIDE TOUR VICTORIES (1): 2005 Xerox Classic.

BEST 2005 NATIONWIDE TOUR FINISHES: 1—Xerox Classic; T6—Cleveland Open, Permian Basin Charity Golf Classic

PROFESSIONAL CAREER:

Member of the Nationwide Tour in 1999-2001 and 2003-05. Made the cut in 12 of 26 starts on the 2005 Nationwide Tour, with three top-10 finishes. Ranked No. 29 on the money list with \$162,102. Struggled early, missing the cut in 11 of first 13 starts. First top-10 finish of the season came in his 19th start. Got up and down on the 72nd hole to record a one-stroke victory over Andrew Pratt in the inaugural Xerox Classic for his first Tour win. Finished with a tournament-record 11-under-par 269 total at the Irondequoit CC and collected \$99,000. The first-place check helped him jump from No. 117 to No. 26 on the season money list at the time. Came back the following week with another strong showing, finishing T6 at the Cleveland Open. Final full-field event of the year resulted in his final top-10 showing—a T6 at the Permian Basin Charity Golf Classic. Made the cut in 13 of 28 starts on the 2004 Nationwide Tour, including three top-25 finishes. Ranked No. 57 on the final money list, with \$104,008. Had a solo second-place finish at the Chitimacha Louisiana Open, finishing just one short of Jimmy Walker's winning total. Collected \$51,300 for his play. Only other top 10 came at the BMW Charity Pro-Am at The Cliffs (T3). Made the cut in 13 of 23 events on the 2003 Nationwide Tour. Wrapped up the season with \$70,307 and the No. 71 spot on the final money list. Posted two top-10 finishes—Dayton Open (T6) and the Clearwater Classic (T9). Made the cut in 14 of 23 starts on the 2001 Nationwide Tour, with four top-25 finishes. Best showing was a third-place effort at the Fort Smith Classic. Made the cut in eight of 19 events in 2000, with two top-25 finishes, both T19 showings. Finished 14th on the 1999 TearDrop Tour money list. Won the 1999 New Bern Classic in North Carolina. Has 20 mini-tour wins to his credit. Qualified for the 1991 U.S. Open at Hazeltine in Minnesota. Posted rounds of 77-74 to miss the cut, one of just two career starts on the PGA TOUR.

PERSONAL:

Was an assistant golf professional before becoming a touring pro. Married to former LPGA player Melinda Daniels-Price.

NAT	IONWIDE TO	UR CAREEF	PLAYOFF RECORD: 0-0						
Year	Events Played	Cuts Made	1st	2nd	3rd	Top 10	Top 25	Earnings	Rank
1997	2	1					1	\$1,603	202
1998	1	1						360	300
1999	20	5					1	5,508	152
2000	19	8					2	21,696	137
2001	23	14			1	1	4	60,237	70
2002	1								
2003	23	13				2	6	70,307	71
2004	28	13		1	1	2	3	104,008	57
2005	26	12	1			3	5	162,102	29
Total	143	67	1	1	2	8	22	\$425,821	

PGA	TOUR CARE	ER SUMMA	PLAYOFF RECORD: 0-0									
Year	Events Played	Cuts Made	1st	2nd	3rd	Top 10	Top 25	Earnings	Rank			
1990	1											
1991	1											
Total	2											
COMBINED ALL-TIME MONEY (3 TOURS): \$425,821												

PGA TOUR TOP TOURNAMENT SUMMARY									
Year	91								
U.S. Open	CUT								

CAREER STATISTICS

2005 NATIONWIDE TOUR STATISTICS
Scoring Average71.42
Driving Distance278.2
Driving Accuracy Percentage75.2%
Greens in Regulation Pct 68.9%
Putting Average 1.778

Career Largest Paycheck/Finish: (83) \$99,000-2005 Xerox Classic/1 (138)(3) MISC. PGA TOUR STATISTICS

(26) Career Low Round/Round: 74-1991 U.S. (40) Open/2

MISC. NATIONWIDE TOUR STATISTICS 2005 Low Round/Round: 63-Xerox Classic/2 Career Low Round/Round: 63-2005 Xerox Classic/2



Dicky Pride

EXEMPT STATUS: 37th on the 2005 Nationwide Tour money

FULL NAME: Richard Fletcher Pride III

HEIGHT: 6-0 **WEIGHT: 175**

BIRTHDATE: July 15, 1969 BIRTHPLACE: Tuscaloosa, AL RESIDENCE: Orlando, FL

FAMILY: Wife, Kim; Isabelle (10/12/99), Fletcher (10/2/01)

EDUCATION: University of Alabama

SPECIAL INTERESTS: Basketball, reading, University of

Alabama football

TURNED PROFESSIONAL: 1992

BEST NATIONWIDE TOUR CAREER FINISHES: T3-2005 Henrico County Open, Cleveland Open

BEST 2005 NATIONWIDE TOUR FINISHES: T3—Henrico County Open, Cleveland Open; T7—LaSalle Bank Open; T9—Scholarship America Showdown.

PGA TOUR VICTORIES (1): 1994 Federal Express St. Jude Classic.

BEST 2005 PGA TOUR FINISH: T30—AT&T Pebble Beach National Pro-Am.

PROFESSIONAL CAREER:

Made the cut in 13 of 25 starts on the 2005 Nationwide Tour, with four top-10 finishes. Ended the year No. 37 on the money list, with \$131,757. Notched a career-best finish on the Nationwide Tour with a T3 at the Henrico County Open. Fired a final-round, 10-underpar 62 to finish three strokes behind winner Chad Collins. The score represented his careerlow round on either the Nationwide Tour or PGA TOUR. The finish was also his first top-10 on Tour in 25 starts. Didn't take long to crack the top 10 again, doing so with a 17 in his next start at the LaSalle Bank Open. Once again went low on Sunday, with a 5-under 66 to move to 9-under-par 275, six shots behind winner Chris Couch. Collected \$24,187 in the process. Tallied his third top-10 of the season with a T9 effort at the Scholarship America Showdown, finishing 10 shots behind winner Jason Gore. Equaled his career-low finish with a T3 at the Cleveland Open. At 10-under 274, finished four strokes behind champion Andrew Johnson. Finished 184th on 2004 PGA TOUR money list. Only top-10 of the season came in October, a T5 at the Michelin Championship at Las Vegas. Trailed Tom Lehman by one stroke after 54 holes and finished two strokes behind winner Andre Stolz after bogeying the 72nd hole. It was his best finish on TOUR since a fifth at the 1999 Motorola Western Open. In 2003, split time between the PGA TOUR and Nationwide Tour. Made 14 cuts on the PGA TOUR and finished in the top 20 six times. Earned a career-best \$483,923 in a single season. Missed four months of the 2002 season due to an attack of gallstones and pancreatitis. Had to be fed through a tube for 2 1/2 months and had his gall bladder removed. After T25 finish at the Touchstone Energy Tucson Open in late February, did not play again until late June at the Canon Greater Hartford Open. Played in 27 events in 2001 and posted one top-10 in the last full-field events of the season, a T6 at Southern Farm Bureau Classic. Won 1994 Federal Express St. Jude Classic in rookie season. A 20-foot putt on 72nd hole earned spot in playoff with Hal Sutton and Gene Sauers. Holed 25-foot birdie putt on first extra hole to win. First top-10 finish of PGA TOUR career came at 1994 Deposit Guaranty Golf Classic two weeks earlier, a T8. Early in 1994, rescheduled his wedding day so it wouldn't conflict with PGA TOUR National Qualifying Tournament. That year's victory at Federal Express St. Jude Classic made qualifying unnecessary. Later that season won a Buick for soon-to-be wife Kim with a hole-in-one at Buick Challenge.

Despite not playing golf as a freshman at Alabama, and not seeing any action as a sophomore walk-on, still was twice named All-Southeastern Conference at Alabama. Semifinalist in 1991 U.S. Amateur.

NAT	IONWIDE TO	UR CAREEF	PLAYOFF RECORD: 0-0						
Year Events Played Cuts Made		1st	1st 2nd 3rd Top 10		Top 10	Top 25	Earnings	Rank	
1993	1	1						\$960	212
1994	2	2					2	3,971	149
1996	1								
1998	3	2					1	2,333	196
2001	1	1						1,105	316
2002	1	1					1	9,350	180
2003	6	5					3	24,696	128
2004	3	3					2	11,695	183
2005	25	13			2	4	7	131,757	37
Total	43	28			2	4	16	\$185,866	

PGA	TOUR CARE	ER SUMMA	PLAYOFF RECORD: 1-0						
Year	Events Played	Cuts Made	1st	2nd	3rd	Top 10	Earnings	Rank	
1992	1								
1994	27	12	1			2	3	\$305,769	57
1995	31	12				1	4	97,712	161
1996	27	14			1	2	2	167,852	125
1997	32	7					2	45,830	207
1998	26	4						27,680	234
1999	29	14				2	5	381,040	109
2000	35	14				1	2	233,720	153
2001	27	12				1	2	206,022	170
2002	16	9					3	142,556	190
2003	23	14				1	6	483,923	127
2004	23	10				1	1	230,329	184
2005	5	2						36,931	234
Total	302	124	1		1	11	30	2,359,362	
COMB	INED ALL-TIME MO	NEY (3 TOURS):						\$2,545,228	

PGA TOUR TOP TOURNAMENT SUMMARY													
Year Masters	92	93	94	95 CUT	96	97	98	99	00	01	02	03	
U.S. Open	CUT			CUI						CUT		T28	
PGA THE PLAYERS			T73	T49		CUT			CUT				

CAREER STATISTICS

2005 NATIONWIDE TOUR STATISTICS	
Scoring Average	(41)
Driving Distance283.7	(124)
Driving Accuracy Percentage67.7%	(37)
Greens in Regulation Pct 67.9%	(44)
Putting Average 1.788	(63)

MISC. NATIONWIDE TOUR STATISTICS 2005 Low Round/Round: 62-Henrico County

Career Low Round/Round: 62-2005 Henrico

County Open/4

Career Largest Paycheck/Finish:

\$26,100–2005 Cleveland Open/T3

(37)MISC. PGA TOUR STATISTICS (44)**2005 Low Round/Round: 66**–AT&T Pebble

Beach National Pro-Am/1 Career Low Round/Round: 64-2 times, most recent 2001 Bell Canadian Open/2

Career Largest Paycheck/Finish: \$225,000-1994 Federal Express St. Jude



Fran Quinn

EXEMPT STATUS: 22nd Nationwide Tour Qualifier at the

2005 PGA TOUR Qualifying Tournament

FULL NAME: Fran Quinn

HEIGHT: 6-0 **WEIGHT: 175**

BIRTHDATE: March 11, 1965 BIRTHPLACE: Worcester, MA **RESIDENCE:** Holden, MA: plays out of TPC of Boston

(Norton, MA)

FAMILY: Wife, Lori; Owen (7/22/98), Katie (9/8/00), Sean

(4/30/02)

EDUCATION: Northwestern University (1987, Economics)

SPECIAL INTERESTS: Family, all sports **TURNED PROFESSIONAL: 1988**

NATIONWIDE TOUR VICTORIES (2): 1999 Dakota Dunes Open. 2000 Florida Classic.

BEST 2005 NATIONWIDE TOUR FINISHES: T8—Rheem Classic; T9—Henrico

BEST PGA TOUR CAREER FINISH: T9—1994 New England Classic.

PROFESSIONAL CAREER:

Nationwide Tour member in 1991 and 1998-2005. Member of the PGA TOUR in 1992. Collected \$65,455 to finish No. 77 on the 2005 money list. Made the cut in 13 of 22 tournaments, with two top-10 finishes. After missing the cut in two of his first three starts, came back with consecutive top-10s, finishing T8 at the Rheem Classic and T9 the following week at the Henrico County Open. Became one of just two players in 2005 to post three eagles in a round, doing so in the third round of the Cox Classic (Nos. 9, 10, 17). Made the cut in 15 of 25 appearances in 2004, including six top-25 finishes. Finished the season No. 69 on the official money list, with \$86,989. Finished T4 at the LaSalle Bank Open for his only top-10 showing. Made the cut in 15 of 25 appearances on the 2003 Nationwide Tour, including seven top-25 appearances. Wrapped up the season with \$82,327 and the No. 60 position on the final money list. Went 6-under-par in a five-hole stretch at the Henrico County Open (T8) to equal the best birdie-eagle streak of the season. Fired a career-best, 10-under 62 to vault into a share of the 54-hole lead at the Omaha Classic. Ranked No. 1 on Tour in Eagles (20). Made the cut in seven of 17 starts on the Nationwide Tour in 2002, with five top-25 finishes. Best finish was a T9 at the Oregon Classic, where he established the Shadow Hills CC course record with an 8-under-par 64 in the second round to move into contention. Made the cut in 12 of 23 tournaments on the Nationwide Tour in 2001. Managed only one top-10 finish, finishing 10th at the Shreveport Open. Set the course record with a 65 (6-under) at the Cliffs Keowee Vineyards course during the BMW Charity Pro-Am at The Cliffs. Made the cut in 15 of 25 events in 2000, with seven top-25 finishes. Earned his second career title at the season-opening Florida Classic. Trailed 54-hole leader Mark Hensby by three strokes at the start of Sunday's final round. Final-round 66 was good enough to overtake Hensby and win by three, earning him \$72,000 first-place check. Collected his first career title at the 1999 Dakota Dunes Open, defeating Ryan Howison and Craig Kanada in a playoff. Victory was worth \$63,000. Earned his 1992 PGA TOUR card after finishing T8 at the 1991 Qualifying Tournament. Finished the 1992 TOUR season No. 191 on the money list with T12 at the Canadian Open his best finish. T9 at the 1994 New England Classic marks his best career PGA TOUR showing. Won the 1999 Mittweide Thailand Open by one stroke over five players. A week later, fired a final-round 65 to finish 18-under par and win the Asian PGA Davidoff Tour season-ending \$500,000 Omega PGA Championship. Earned \$80,750 for the victory and became only the second player ever to win back-to-back events on the Asian Tour. Had a hole-in-one in the second round and won his weight in whiskey for the feat. Runner-up at the 1998 Korean Open and the 1997 Singapore Open. 1990 Massachusetts Open champion. 1997 New Hampshire Open champion. Played in the U.S. Open in 1990, 1992 and 1994.

PERSONAL:

Was a ski instructor during high school.

NATIONWIDE TOUR CAREER SUMMARY						PLAYOFF RECORD: 1-0				
Year	Events Played	Cuts Made	1st	2nd	3rd	Top 10	Top 25	Earnings	Rank	
1990	1									
1991	25	13		1		2	5	\$25,470	49	
1992	1	1						850	245	
1994	6	3					2	5,555	133	
1995	2	1						490	261	
1996	2	2					2	3,900	168	
1997	1	1						400	276	
1998	19	6					2	10,396	124	
1999	26	12	1			3	9	106,751	18	
2000	25	15	1			1	7	125,479	39	
2001	23	12				1	8	61,015	66	
2002	17	7				1	5	34,703	100	
2003	25	15				2	7	82,327	60	
2004	25	15				1	6	86,988	69	
2005	22	13				2	6	65,455	77	
Total	220	116	2	1		13	59	\$609,781		

PGA TOUR CAREER SUMMARY						PLAYOFF RECORD: 0-0			
Year	Events Played	Cuts Made	1st	2nd	3rd	Top 10	Top 25	Rank	
1988	2								
1989	1								
1990	2	2					1	\$16,824	216
1991	2	1						2,569	275
1992	25	6					1	36,155	191
1993	4								
1994	4	2				1	1	30,365	210
1996	3	1						2,616	353
1997	1								
1998	1	1						3,463	336
1999	1								
Total	46	13				1	3	91,992	
COMBINED ALL-TIME MONEY (3 TOURS):								\$701,773	

(50)

PGA TOUR TOP TOURNAMENT SUMMARY

Year	92	93	94	95	96
U.S. Open	CUT		43		CUT
British Open			CUT		

CAREER STATISTICS

2005 NATIONWIDE TOUR STATISTICS

Scoring Average70.83 Driving Distance .304.7 Driving Accuracy Percentage ...58.2% Greens in Regulation Pct.67.8%

MISC. NATIONWIDE TOUR STATISTICS 2005 Low Round/Round: 63-Rheem Classic/3

Career Low Round/Round: 62-2003 Omaha Classic/3

Career Largest Paycheck/Finish: (24) (134) \$72,000-2000 Florida Classic/1

MISC. PGA TOUR STATISTICS

Career Low Round/Round: 66-2 times, most recent 1994 New England Classic/3 Career Largest Paycheck/Finish: \$23,143-1994 New England Classic/T9



Jim Rutledge

EXEMPT STATUS: 35th Nationwide Tour Qualifier at the

2005 PGA TOUR Qualifying Tournament FULL NAME: James Edgar Rutledge

HEIGHT: 5-11 WEIGHT: 180

BIRTHDATE: August 26, 1959

BIRTHPLACE: Victoria, British Columbia, Canada

RESIDENCE: Victoria, British Columbia, Canada; plays out of

FAMILY: Wife, Jill; Ryan (5/11/89) **SPECIAL INTERESTS:** Family **TURNED PROFESSIONAL: 1978**

BEST NATIONWIDE TOUR CAREER FINISH: T5—2004 Alberta Classic.

BEST 2005 NATIONWIDE TOUR FINISHES: T13—LaSalle Bank Open; T16— BellSouth Panama Championship; T18—Alberta Classic; T24—Rheem Classic; T25— ING New Zealand PGA Championship.

BEST PGA TOUR CAREER FINISH: T26—1982 Canadian Open.

BEST 2005 PGA TOUR FINISH: T47—Bell Canadian Open.

PROFESSIONAL CAREER:

Member of the Nationwide Tour in 2001-05. Made the cut in 17 of 22 starts on Tour in 2005, with five top-25 finishes to his credit. Finished the year No. 75 on the money list, with \$66,463. A T13 at the LaSalle Bank Open—set up by a 9-under 62 in the final round—represented his best showing of the year. Made the cut in 17 of 26 starts. Six top-25 finishes left him No. 70 on the final money list, with \$82,412. Finished 9-under-par 279 for his only top-10 of the season at the Alberta Classic (T5). Made the cut in seven of 12 starts in 2003, with his best finish a T29 at the Samsung Canadian PGA Championship. Made the cut in 12 of 17 events in 2002, with a pair of top-25 finishes—T24 at the Richmond Open and T23 at the Hershey Open. Closed the year by making the cut in eight of his last nine starts, finishing the year No. 110 on the money list. Made the cut in seven of 12 tournaments as a rookie on the Nationwide Tour in 2001. Best tournament was a T17 at the Richmond Open. Member of the Canadian Tour for most of his professional career. Has six Canadian Tour victories, including the 1995 Montclair PEI Classic, 1994 Alberta Open, 1984 CPGA Championship and 1979, 1981 and 1999 British Columbia Opens. Has finished third on the Canadian Tour Order of Merit three times. Winner of the 1995 Indian Open. Member of the Canadian World Cup team in 1984 and 1995. Two-time Dunhill Cup member (1993, '96). Has played the Asian Tour and European Tour. Third on the 1994 Asian Tour Order of Merit. Has made the cut in eight of 30 career PGA TOUR starts, with his best finish coming in his first career start at the 1982 Canadian Open (T26).

AMATEUR CAREER:

1977 Canadian Junior Championship. 1975 Canadian Juvenile Championship winner.

NATIONWIDE TOUR CAREER SUMMARY						PLAYOFF RECORD: 0-0			
Year	Events Played	Cuts Made	1st	2nd	3rd	Top 10	Top 25	Earnings	Rank
2001	12	7					1	\$16,673	145
2002	17	12					2	32,772	110
2003	12	7						13,688	176
2004	26	17				1	6	82,412	70
2005	22	17					5	66,463	75
Total	89	60				1	14	\$212,008	

PGA	TOUR CARE	ER SUMMA	NRY			P	LAYOFF	RECORD	0-0
Year	Events Played	Cuts Made	1st	2nd	3rd	Top 10	Top 25	Earnings	Rank
1980	1								
1982	2	1						\$3,081	234
1983	1								
1984	3								
1985	6	3						3,913	211
1986	5	3						3,785	235
1987	2								
1989	1								
1993	1								
1994	1								
1996	1								
1997	1								
1998	1								
2002	1								
2003	1								
2004	1	1						11,898	
2005	1								
Total	30	8						22,677	
сомв	INED ALL-TIME MO	NEY (3 TOURS):						\$234,685	

PGA TOUR TOP TO	DURNAM	ENT S	UMMARY
Year	90	91	
British Open	T57	CUT	

CAREER STATISTICS

<u> </u>		
2005 NATIONWIDE TOUR STATISTICS		Career Largest Paycheck/Finish:
Scoring Average70.65	(28)	\$16.425-2004 Alberta Classic/T5
Driving Distance294.5	(71)	
Driving Accuracy Percentage67.1%	(46)	MISC. PGA TOUR STATISTICS
Greens in Regulation Pct 70.4%	(9)	2005 Low Round/Round: 71-Bell Canadian
Putting Average 1.827	(119)	Open/2
0 0		Career Low Round/Round: 67–2 times,
MISC. NATIONWIDE TOUR STATISTICS		most recent 1986 Buick Open/1
2005 Low Round/Round: 62-LaSalle Bar	nk	Career Largest Paycheck/Finish:
Open/4		\$11,898-2004 Bell Canadian Open/T47
Career Low Round/Round: 62-2005 Las	Salle	• •
Bank Open/4		



Tom Scherrer

EXEMPT STATUS: 22nd on the 2005 Nationwide Tour

FULL NAME: Thomas Cregg Scherrer

HEIGHT: 6-0 WEIGHT: 210

BIRTHDATE: July 20, 1970 BIRTHPLACE: Skaneateles, NY RESIDENCE: Raleigh, NC

FAMILY: Wife, Jennifer; three sons **EDUCATION:** University of North Carolina **SPECIAL INTERESTS:** Family, reading **TURNED PROFESSIONAL: 1992**

NATIONWIDE TOUR VICTORIES (2): 1995 Knoxville Open. 1998 Upstate Classic.

BEST 2005 NATIONWIDE TOUR FINISHES: 2—Henrico County Open; T3— Cleveland Open; T8—Canadian PGA Championship; T9—National Mining Association Pete Dye Classic, Preferred Health Systems Wichita Open, Mark Christopher Charity Classic, Oregon Classic

PGA TOUR VICTORIES (1): 2000 Kemper Insurance Open.

BEST 2005 PGA TOUR FINISH: T33—Chrysler Classic of Tucson.

PROFESSIONAL CAREER:

Member of the PGA TOUR in 1996 and 1999-2003 and the Nationwide Tour 1994-95, 1997-98 and 2004-05. Made the cut in 18 of 23 starts on the 2005 Nationwide Tour, with seven top-10 and 13 top-25 finishes. Finished the season No. 22 on the money list, with \$199,757. Broke through for his eighth career-runner up showing on the Nationwide Tour with a solo broke through for his eighth career-further by showing on the Nationwide four with a solid second-place finish at the Henrico County Open. Began the final round in a three-way tie for the lead before posting a 3-under 69 to finish two strokes behind champion Chad Collins. Collected \$48,600 for his efforts. Other top-10 finishes were at the Cleveland Open (T3) and the Canadian PGA Championship (T8), as well as T9 performed to the control of the control Mining Association Pete Dye Classic, Preferred Health Systems Wichita Open, Mark Christopher Charity Classic and the Oregon Classic. The latter top-10 finish represented his 40th top-10 showing during his Nationwide Tour career. Made the cut in 15 of 26 tournaments on the 2004 Nationwide Tour, including seven top-25 finishes. Ranked No. 43 on the final money list, with \$137,738. Opened the season with a season-best runner-up showing at the BellSouth Panama Championship. At 2-under-par 278, was one of just three players to finish the event below par. Finished a distant five strokes behind winner Jimmy Walker, but still collected \$54,000 for his efforts. Split time on both Tours in 2003, with a combined 26 starts and 14 cuts made. Best finish was a T10 at the Lake Erie Charity Classic in late June. Second-round 64 got him into a T6 at the halfway point of the 84 LUMBER Classic of Pennsylvania, where he T16. Made the cut in 15 of 34 PGA TOUR starts in 2002, with his only top-10 finish coming at the Air Canada Championship. Final-round 65 moved him up the leaderboard for a solo sixth finish, his best effort since he finished alone in fourth at the 1999 Michelob Championship at Kingsmill. Made Masters debut in 2001 after turning down invitation in 1993 as runner-up in 1992 U.S. Amateur. Turned professional then and joined the Nationwide Tour. Finished 25th at Augusta National. Earned his first PGA TOUR title at the 2000 Kemper Insurance Open, his 84th career start. At Kemper, defeated five players by two strokes. Only player to shoot sub-70 rounds each day and his 67-68-69-67-271 effort earned \$540,000. Became the ninth player to win first TOUR title at Kemper Insurance Open. Had a T23 at 1999 U.S. Open, which made him the low finisher among 46 first-time participants. Captured the 1998 Upstate Classic and finished 14th on Nationwide Tour money list to earn 1999 PGA TOUR card. Finished sixth on 1995 Nationwide Tour money list after setting Nationwide Tour record by appearing in playoffs in three consecutive weeks, with a victory coming at the Knoxville Open.

AMATEUR CAREER:

Winner of 1990 North and South Amateur Championship. Runner-up to Justin Leonard in 1992 U.S. Amateur. Member of 1991 U.S. Walker Cup team.

PERSONAL:

Captain of hockey team that won state high school championship in New York.

NATIONWIDE TOUR CAREER SUMMARY							PLAYOFF RECORD: 1-3			
Year	Events Played	Cuts Made	1st	2nd	3rd	Top 10	Top 25	Earnings	Rank	
1993	8	1						\$613	248	
1994	27	18		1	1	8	14	87,131	19	
1995	25	19	1	2		9	15	143,404	6	
1997	27	16		1		5	10	60,342	36	
1998	26	17	1	2		6	12	129,134	14	
2003	10	7				1	3	25,825	127	
2004	26	15		1		4	7	137,738	43	
2005	23	18		1	1	7	14	199,757	22	
Total	172	111	2	8	2	40	75	\$783,944		

PGA	TOUR CARE	ER SUMMA		PLAYOFF RECORD: 0-0					
Year	Events Played	Cuts Made	1st	2nd	3rd	Top 10	Top 25	Earnings	Rank
1992	1								
1996	34	12			1	1	1	\$136,323	141
1997	3	2						6,372	292
1999	29	20				2	8	427,849	92
2000	33	19	1	1		4	7	1,263,585	35
2001	28	9					2	212,091	167
2002	34	15				1	4	356,657	150
2003	16	7					2	122,431	197
2004	1								
2005	2	2						27,333	240
Total	181	86	1	1	1	8	24	2,552,640	
СОМВ	INED ALL-TIME MO	NEY (3 TOURS):						\$3,336,584	

PGA TOUR TOP TOURNAMENT SUMMARY								
Year	96	97	98	99	00	01	02	
Masters						25		
U.S. Open				T23				
British Open					CUT			
PGA					WD			
THE PLAYERS	CUT				CUT	CUT	CUT	
WGC-Accenture Match Play						T33		

CAREER STATISTICS

2005 NATIONWIDE TOUR STATISTICS

Scoring Average70.08
Driving Distance297.3
Driving Accuracy Percentage69.1%
Greens in Regulation Pct
Putting Average 1.791

MISC. NATIONWIDE TOUR STATISTICS 2005 Low Round/Round: 64-Preferred Health Systems Wichita Open/1

Career Low Round/Round: 64-4 times, most recent 2005 Preferred Health Systems Wichita Open/1

Career Largest Paycheck/Finish:

- \$54,000-2004 BellSouth Panama
- (56) Championship/2
- (23)
- (3) MISC. PGA TOUR STATISTICS (64) 2005 Low Round/Round: 67–2 times, most recent Chrysler Classic of Tucson/2

Career Low Round/Round: 63–1999 Canon Greater Hartford Open/1

Career Largest Paycheck/Finish: \$540,000-2000 Kemper Insurance Open/1



Brandt Snedeker

EXEMPT STATUS: 45th on the 2005 Nationwide Tour money

FULL NAME: Brandt Snedeker

HEIGHT: 6-1 **WEIGHT: 185**

BIRTHDATE: December 8, 1980 BIRTHPLACE: Nashville, TN

RESIDENCE: Nashville, TN

FAMILY: Single

EDUCATION: Vanderbilt University (2004, Communications)

SPECIAL INTERESTS: Hunting, fishing **TURNED PROFESSIONAL: 2004**

BEST NATIONWIDE TOUR CAREER FINISH: 2—2004 Price Cutter Charity Championship.

BEST 2005 NATIONWIDE TOUR FINISHES: T5—ING New Zealand PGA Championship; T6—Jacob's Creek Open Championship; T7—Chitimacha Louisiana Open; T8—Northeast Pennsylvania Classic.

BEST PGA TOUR CAREER FINISH: T27—2004 EDS Byron Nelson Championship.

BEST 2005 PGA TOUR FINISH: T47—MCI Heritage.

PROFESSIONAL CAREER:

Made the cut in 14 of 24 events on the 2005 Nationwide Tour, with four top-10 finishes. Earned \$119,288 to finish No. 45 on the money list. After opening the season with a T63 finish at the BellSouth Panama Championship, came back with three consecutive top-10 performances, including T5 at the Jacob's Creek Open Championship and T6 at the ING New Zealand PGA Championship. A T7 at the Chitimacha Louisiana Open vaulted him to No. 7 on the money after four starts. Next top-10 showing came eight starts later at the Northeast Pennsylvania Classic (T8). Finished T41 at the 2004 Masters Tournament. In remaining 10 starts on the PGA TOUR as a pro, made the cut in four with T27 at the EDS Byron Nelson Championship his best result. Made the cut in eight of 11 starts during his rookie season on the 2004 Nationwide Tour. Finished inside the top 25 in six events. Ranked No. 45 on the official money list, with \$129,358. After opening his season with a T43 at the Cox Classic, came back the next week with a solo second-place finish at the Price Cutter Charity Championship. Ended the tournament 24-under-par 264, one shot behind winner Brad Ott. Collected \$56,700 for his efforts. Wrapped up the season with an impressive T5 finish at the Tour Championship, five strokes behind champion Nick Watney. Added top-10 performances at the Mark Christopher Charity Classic (T4), Virginia Beach Open (eighth) and the Oregon Classic (T8)

AMATEUR CAREER:

Winner of the 2003 U.S. Amateur Public Links Championship. First-team All-American during his junior season at Vanderbilt University, becoming the first-ever Commodore to earn the honor. Spent time during his senior season as the nation's top-ranked golfer according to Golfstat and Golfweek. Recipient of the 2003 Southeastern Conference Male Golfer of the Year award. Three-time, first-team All-SEC selection. Became the first Vanderbilt men's golfer to qualify for NCAA Regional play during his sophomore season. Represented the United States in the 2002 USA vs. Japan Collegiate Golf Championship, going 3-0 to lead U.S. to a slim 31-29 victory. Two-time Tennessee high school state champion. Two-time Tennessee State Junior Player of the Year.

NATIONWIDE TOUR CAREER SUMMARY							PLAYOFF RECORD: 0-0				
Year	Events Played	Cuts Made	1st	2nd	3rd	Top 10	Top 25	Earnings	Rank		
2004	11	8		1		5	6	\$129,358	45		
2005	24	14				4	8	119,288	45		
Total	35	22		1		9	14	\$248,646			

PGA	TOUR CARE	PLAYOFF RECORD: 0-0							
Year	Events Played	Cuts Made	1st	2nd	3rd	Top 10	Top 25	Earnings	Rank
2004A	1	1							
2004	8	3						\$54,215	
2005	2	1						12,731	
Total	11	5						66,946	
COMBI	NED ALL-TIME MO	NEY (3 TOURS):						\$315,592	

PGA TOUR	TOP TOURNAMI	ENT	SUMMARY
Year	04	05	
Masters	T41		
U.S. Open		CUT	

CAREER STATISTICS

2005 NATIONWIDE TOUR STATISTICS

Scoring Average71.20
Driving Distance288.2
Driving Accuracy Percentage63.1%
Greens in Regulation Pct 66.1%
Putting Average 1.786

MISC. NATIONWIDE TOUR STATISTICS 2005 Low Round/Round: 63—Scholarship America Showdown/1

Career Low Round/Round: 63-2 times, most recent 2005 Scholarship America Showdown/1

Career Largest Paycheck/Finish:

\$56,700-2004 Price Cutter Charity (105)Championship/2 (85)

MISC. PGA TOUR STATISTICS (90)

2005 Low Round/Round: 70-MCI Heritage/3 Career Low Round/Round: 66-2004 EDS Byron Nelson Championship/ Career Largest Paycheck/Finish: \$39,440-2004 EDS Byron Nelson

Championship/T27

Kevin Stadler

EXEMPT STATUS: 37th Nationwide Tour Qualifier at the

2005 PGA TOUR Qualifying Tournament

FULL NAME: Kevin Stadler

HEIGHT: 5-10 **WEIGHT:** 250

BIRTHDATE: February 5, 1980 **BIRTHPLACE:** Reno, NV

RESIDENCE: Scottsdale, AZ

FAMILY: Single

EDUCATION: University of Southern California (2002) **SPECIAL INTERESTS:** Hockey, football, all sports, reading

TURNED PROFESSIONAL: 2002

NATIONWIDE TOUR VICTORIES (2): 2004 Lake Erie Charity Classic at Peek 'n Peak Resort, Scholarship America Showdown.

BEST PGA TOUR CAREER FINISH: T9—2005 Chrysler Classic of Tucson.

BEST 2005 PGA TOUR FINISHES: T9—Chrysler Classic of Tucson; T10—John Deere Classic

PROFESSIONAL CAREER:

Rookie on the 2005 PGA TOUR after finishing 13th during his first season on the Nationwide Tour in 2004. With four rounds in the 60s, posted first career top-10 in 13th professional start with a T9 at the Chrysler Classic of Tucson. Finished T10 at the John Deere Classic, posting three rounds in the 60s to finish five shots behind Sean O'Hair. Second-round, 8under-par 63 was career-low round on the PGA TOUR. Posted a hole-in-one on No. 14 with a 9-iron at the TPC of Summerlin in the first round of the Michelin Championship at Las Vegas. Tied for fifth, three off the lead entering the final round, but was disqualified (Rule 4-1/1) for having a non-conforming club (shaft in wedge was bent) in his bag. Made the cut in 11 of 13 tournament appearances on the 2004 Nationwide Tour, including six top-25 finishes. Won his first start of the season with a 9-under 279 at the Lake Erie Charity Classic, outlasting Bubba Watson and Michael Long in a four-hole playoff. His 2-over 74 was the highest final round by a winner all season. His father, Craig, won the Champions Tour's Bank of America Championship in Massachusetts just minutes earlier, making the father-son duo the first to accomplish such a feat since Bob Duval won the Emerald Coast Classic on March 28, 1999, the same day his son David won THE PLAYERS Championship. Became the first sponsor exemption to win on the Nationwide Tour since Chris Couch won the 2001 Florida Classic. Followed his victory in Lake Erie with another win two weeks later at the Scholarship America Showdown, with a tournament record 11-under-par 269. Second win also came in extra holes, this time a three-hole affair with Kyle Thompson, Chris Tidland and Mathew Goggin. The win came in just his fourth career start on the Nationwide Tour, giving him the honor as the fastest player to two wins in Tour history. Dick Mast held the previous-best mark, winning his second career title in his sixth start back in 1990. Made the cut in four of five appearances on the 2004 PGA TOUR, including his first career cut at the AT&T Pebble Beach National Pro-Am, finishing T61. Came back the next week and shot an opening-round 64 to take a one-shot lead at the Buick Invitational, finishing the event T59.

AMATEUR CAREER:

Was named Pac-10 Player of the Year as a senior at Southern California in 2002. Led the Trojans to their second consecutive Pac-10 championship and finished his senior year with

six top-five finishes in NCAA play, including four seconds. As a senior at Kent Denver School in Englewood, CO, won the Colorado high school state championship and was a second-team 1997 AJGA Rolex All-American. He also won the 1997 Junior World Championships (he and father Craig are the only father/son champions in the history of the event).

NAT	IONWIDE TO	UR CAREEF	R SUI	MMA	ARY	P	LAYOFF	RECORD	2-0
Year	Events Played	Cuts Made	1st	2nd	3rd	Top 10	Top 25	Earnings	Rank
2002	1	1					1	\$4,796	223
2004	13	11	2			4	6	228,001	13
Total	14	12	2			4	7	\$232,797	

PGA	RECORD:	0-0								
Year	Events Played	Cuts Made	1st	2nd	3rd	Top 10	Top 25	Earnings	Rank	
2002A	1									
2003	2									
2004	5	4						\$49,541		
2005	33	15				2	3	367,775	168	
Total 41 19 2 3 417,316										
COMBINED ALL-TIME MONEY (3 TOURS): \$650,113										

PGA TOUR TOP TOURNAMENT SUMMARY

Year	04	
Year U.S. Open	65	

CAREER STATISTICS

MISC. NATIONWIDE TOUR STATISTICS
Career Low Round/Round: 64–2004 Gila
River Classic at Wild Horse Pass Resort/2
Career Largest Paycheck/Finish:
\$85,500–2004 Scholarship America
Showdown/1

MISC. PGA TOUR STATISTICS 2005 Low Round/Round: 63—John Deere Classic/2 Career Low Round/Round: 63—2005 John

Deere Classic/2

Career Largest Paycheck/Finish: \$100,000—2005 John Deere Classic/T10



Steve Stricker

EXEMPT STATUS: 12th Nationwide Tour Qualifier at the

2005 PGA TOUR Qualifying Tournament **FULL NAME:** Steven Charles Stricker

HEIGHT: 6-0 **WEIGHT:** 185

BIRTHDATE: February 23, 1967 **BIRTHPLACE**: Edgerton, WI

RESIDENCE: Madison, WI

FAMILY: Wife, Nicki; Bobbi Maria (8/31/98)

EDUCATION: University of Illinois **SPECIAL INTERESTS:** Hunting **TURNED PROFESSIONAL:** 1990

BEST NATIONWIDE TOUR CAREER FINISH: T2—1990 Dakota Dunes Open.

PGA TOUR VICTORIES (3): 1996 Kemper Open, Motorola Western Open. **2001** WGC-Accenture Match Play Championship.

BEST 2005 PGA TOUR FINISH: 4—Chrysler Classic of Tucson.

PROFESSIONAL CAREER:

In 2005, finished outside the top 150 (No. 162) on the PGA TOUR money list for the third consecutive season. Lone top-10 was a fourth at the Chrysler Classic of Tucson. Lost his fully-exempt card for the first time since the 1997 season after finishing 151st on the 2004 PGA TOUR money list and seeing his three-year exemption for winning the 2001 WGC-

Steve Stricker (Continued)

Accenture Match Play Championship expire. With his wife, Nicki, on the bag, posted a T4 at the 2004 John Deere Classic. Finished 189th on the 2003 TOUR money list, his lowest finish since he joined the TOUR in 1994. Best finish was a T18 at the Phoenix Open, his first start of the season, where he tied career low with a 62 during the second round. Defeated Pierre Fulke, 2 and 1, in 36-hole final of 2001 WGC-Accenture Match Play Championship. Third career victory jumped him from 91st to No. 47 in Official World Golf Ranking. Had not made a cut in TOUR event since July 2000. That year, managed to finish among top-10 only once. Finished fifth at 1999 U.S. Open for second consecutive year on strength of thirdround 69, the only player under par that round. In 1998, recovered from off 1997 campaign with strong year. In a limited schedule of 21 events, made 20 cuts. Played only four times after Aug. 1, due to birth of first child, and finished in top 10 each time. Tied for third-round lead with Vijay Singh at 1998 PGA Championship and closing 70 left him two strokes shy of Singh. Impressive 1996 season included seven top-10s, all either firsts, seconds or thirds. Earned \$1,383,739 to finish fourth on money list. First TOUR victory came at 1996 Kemper Open, where he moved to within one stroke of Jay Williamson's lead with third-round 65 and closed with 68 for three-stroke victory. Won again that season at Motorola Western Open, with an eight-stroke victory. Had a 2-3 record in 1996 Presidents Cup. Was 5-0 on victorious 1996 Dunhill Cup team. In 1994, T2 in second event as a TOUR member at Northern Telecom Open. Finished 50th on the money list that year, fourth among rookies. Only season as a member of the Nationwide Tour came in 1991. Made the cut in seven of 12 starts and finished the year No. 85 on the money list. Posted his career-best showing on the Nationwide Tour the season before, finishing T2 at the Dakota Dunes Open.

AMATEUR CAREER:

All-American selection at University of Illinois in 1988-89.

PERSONAL:

Wife, Nicki, who had been his caddie throughout his professional career, gave up the bag in 1998 to deliver daughter Bobbi Maria. Returned to caddie in 1999 at Milwaukee. Fatherin-law Dennis Tiziani, golf coach at University of Wisconsin, is his teacher. Brother-in-law, Mario Tiziani, was a PGA TOUR member in 2005.

NAT	IONWIDE TO	P	LAYOFF	RECORD:	: 0-0				
Year	Events Played	Cuts Made	1st	2nd	3rd	Top 10	Top 25	Earnings	Rank
1990	2	2		1		1	1	\$10,080	86
1991	12	7				1	4	11,298	85
1992	1	1						1,065	227
1993	3	1						820	226
Total	18	11		1		2	5	\$23,263	

Year	Evente Blound	Cuts Made	1st	2nd	3rd	Ton 10	Ton 2E	Earnings	Rank
rear	Events Played	Cuts Made	ist	Zna	3ru	Top 10	Top 25	Earnings	Kank
1990	1	1						\$3,974	255
1991	1								
1992	2	1						5,550	261
1993	6	2				1	1	46,171	186
1994	26	22		1	1	4	6	334,409	50
1995	23	20				4	13	438,931	40
1996	22	19	2	1	4	7	10	1,383,739	4
1997	20	13				1	3	167,652	130
1998	21	20		2		10	12	1,313,948	13
1999	21	15				4	9	662,461	64
2000	21	11				1	5	418,780	113
2001	20	15	1			4	7	1,676,229	30
2002	22	13				1	9	789,713	88
2003	21	8					1	150,590	188
2004	27	13				1	3	440,906	151
2005	21	10				1	4	397,640	162
Total	275	183	3	4	5	39	83	8,230,692	

PGA TOUR TOP TOURNAMENT SUMMARY													
Year	93	94	95	96	97	98	99	00	01	02	03	04	
Masters				CUT	CUT		T38	T19	T10	CUT			
U.S. Open	83		T13	T60	T36	T5	5	T27	CUT	T16		CUT	
British Open				T22	T62	T52	CUT	CUT	T42	T59			
PGA			T23	T26	CUT	2	CUT	CUT	T66	CUT			
THE PLAYERS		T23	T11	CUT	CUT	T51	T6	CUT	CUT	T19	CUT	CUT	
TOUR Championship				3		T5			24				
WGC-Accenture Match Play							T33	T17	1	T33			
WGC-American Express Champ									CNL				

CAREER STATISTICS

MISC. NATIONWIDE TOUR STATISTICS
Career Low Round/Round: 64–1990 Dakota
Dunes Open/1

Career Largest Paycheck/Finish: \$9,750—1990 Dakota Dunes Open/T2

MISC. PGA TOUR STATISTICS 2005 Low Round/Round: 64—Chrysler Classic of Tucson/1

Career Low Round/Round: 62–2 times, most recent 2003 Phoenix Open/2 Career Largest Paycheck/Finish: \$1,000,000–2001 WGC–Accenture Match Play Championship/1



David Sutherland

EXEMPT STATUS: Special Members/Medical

FULL NAME: David Allan Sutherland

HEIGHT: 6-1 **WEIGHT:** 185

BIRTHDATE: February 20, 1966 **BIRTHPLACE:** Roseville, CA **RESIDENCE:** Sacramento, CA FAMILY: Wife, Molly; Allan Matthew (1/21/01), Andrew

Robert (8/14/02)

EDUCATION: Fresno State University (1989, History)

SPECIAL INTERESTS: Basketball, hiking **TURNED PROFESSIONAL:** 1989

NATIONWIDE TOUR VICTORIES (1): 2001 Utah Classic.

BEST 2005 NATIONWIDE TOUR FINISH: T29—BellSouth Panama Championship.

BEST PGA TOUR CAREER FINISH: T2—1997 Greater Milwaukee Open.

PROFESSIONAL CAREER:

Made the cut in three of four starts on the 2005 Nationwide Tour. A T29 at the season-opening BellSouth Panama Championship was his season-best. Had two top-25 finishes on the 2004 PGA TOUR on his way to the No. 187 spot on the final money list. Season-best T11 at the Bell Canadian Open and T15 at the HP Classic of New Orleans. Finished T13 at the 2003 Shell Houston Open in April for his best finish since the 2000 National Car Rental Walt Disney World Golf Classic, where he finished T7. Older brother, Kevin, finished T9 in Houston and it was the third time in their careers that both brothers finished in the top 20

in the Shell Houston Open (1997, 2000 and 2003). Only other top-10 in 2003 was solo ninth at the Reno-Tahoe Open, eight strokes behind champion Kirk Triplett, which lifted him over the mark (\$406,352) to remain in the Major Medical Extension category for the remainder of the 2003 season. Finished the year No. 136 on the money list, with \$451,442. Limited to 11 events due to fractured wrist in 2002. Did not play after Compaq Classic of New Orleans. Made six cuts in 11 events, with a best finish of T37 at The Honda Classic. Played in only one event in 2001, Touchstone Energy Tucson Open, before undergoing left-shoulder surgery on March 2. Granted a Major Medical Extension. Made the cut in late October at the Buick Challenge. Won Nationwide Tour Utah Classic in early September, first event back after surgery. Opened 63-64 and beat Danny Briggs by one. In 2000, had very busy season, playing in 32 events and making the cut in 22. Enjoyed best financial year of career with \$498,749 and second-best money list finish (96th). Pair of top-10s at Shell Houston Open and National Car Rental Golf Classic at Walt Disney World Resort matched a career best.

David Sutherland (Continued)

During opening round of The Honda Classic, posted double eagle on No. 14 that was the first of the season on TOUR and the first since Carlos Franco at the 1999 Memorial Tournament. Holed 3-wood from 274 yards. At 1999 Bell Canadian Open, recorded T3, matching second-best finish of career. Paired with his brother, Kevin, for the first two rounds of the Compaq Classic of New Orleans, the first time they had been paired together on the PGA TOUR in an official-money event (they had been paired together in the National Qualifying Tournament). Broke into money-list top 100 for first time in his career in 1997, including career-best T2 at Greater Milwaukee Open.

An amateur historian and huge Civil War buff. Brother, Kevin, is a member of the PGA TOUR and won the 2002 WGC-Accenture Match Play Championship, defeating Scott McCarron in

NAT	IONWIDE TO	UR CAREE	R SUI	MMA	ARY	PLAYOFF RECORD: 0-0					
Year	Events Played	Cuts Made	1st	2nd	3rd	Top 10	Top 25	Earnings	Rank		
1990	4	3				1	2	\$4,228	122		
1992	20	12				4	9	35,261	43		
1993	19	13				2	6	23,428	72		
1994	4	2				1	1	4,887	142		
1995	2										
1996	3	3			1	1	2	16,045	96		
1997	1										
2001	3	3	1			1	2	89,383	52		
2002	2										
2004	4	2						1,704	315		
2005	4	3						7,678	195		
Total	66	41	1		1	10	22	\$182,615			

PGA	TOUR CARE	ER SUMMA	\RY			PLAYOFF RECORD: 0-0					
Year	Events Played	Cuts Made	1st	2nd	3rd	Top 10	Top 25	Earnings	Rank		
1991	28	11			1	1	1	\$71,629	152		
1992	10	5					1	11,297	235		
1995	1										
1997	28	14		1		2	6	288,663	84		
1998	31	17					7	239,330	122		
1999	31	15			1	2	3	338,129	120		
2000	32	22				2	6	498,749	96		
2001	2	1						7,752	245		
2002	11	6						63,052	212		
2003	25	13				1	6	451,442	136		
2004	16	6					2	216,419	187		
Total	215	110		1	2	8	32	\$2,186,462			
COMBINED ALL-TIME MONEY (3 TOURS): \$2,369,077											

PGA TOUR TOP TOURN	PGA TOUR TOP TOURNAMENT SUMMARY										
Year	98	99	00								
British Open			CUT								
PGA	70										
THE PLAYERS	T16	CUT	T53								

CAREER STATISTICS

2005 NATIONWIDE TOUR STATISTICS	
Scoring Average72.57	1)
Driving Distance268.0	1)
Driving Accuracy Percentage76.9%	1)
Greens in Regulation Pct	1)
Putting Average	1)

MISC. NATIONWIDE TOUR STATISTICS 2005 Low Round/Round: 68-BellSouth Panama Championship/1

Career Low Round/Round: 63-2001 Utah N/A) Career Largest Paycheck/Finish: N/A) \$76,500-2001 Utah Classic/1

MISC. PGA TOUR STATISTICS Career Low Round/Round: 63-1991 United Hawaiian Open/2

Career Largest Paycheck/Finish: \$120,000-1999 Bell Canadian Open/T3



Roland Thatcher

EXEMPT STATUS: 33rd Nationwide Tour Qualifier at the

2005 PGA TOUR Qualifying Tournament FULL NAME: Roland Churchill Thatcher IV

HEIGHT: 5-9 **WEIGHT: 185**

BIRTHDATE: April 11, 1977 BIRTHPLACE: Hampton, VA **RESIDENCE:** The Woodlands, TX; plays out of The Club at

Carolton Woods FAMILY: Wife, Lindsey

EDUCATION: Auburn University (2000, Political Science,

Criminal Justice)

TURNED PROFESSIONAL: 2000

NATIONWIDE TOUR VICTORIES (1): 2002 Bank of America Monterey Peninsula

BEST PGA TOUR CAREER FINISH: T5-2004 Reno-Tahoe Open. BEST 2005 PGA TOUR FINISH: T8—FedEx St. Jude Classic.

PROFESSIONAL CAREER:

Member of the Nationwide Tour from 2002-03. Member of the PGA TOUR from 2004-05. Earned 2005 card via T9 finish at PGA TOUR National Qualifying Tournament. Ended the 2005 season, making 12 cuts in 26 starts, with a season-best T8 at the FedEx St. Jude Classic. Finished 177th on 2004 TOUR money list in rookie season. Recorded his first top-10 in his 17th career start, a career-best T5 at the 2004 Reno-Tahoe Open and collected a career-best payday of \$109,500. Closed with three birdies at Montreux G&CC in the third round to secure the 54-hole lead by one stroke over Vaughn Taylor. Missed a seven-foot birdie try on the last hole of regulation that would have put him in the playoff. Earned first PGA TOUR card by finishing T28 at the 2003 National Qualifying Tournament. Finished in the top 30 on the Nationwide Tour in 2002-03, including career-best 29th in 2003. Established a Kooyonga GC course record with a 6-under-par 65 in the opening round of the 2003 Jacob's Creek Open in Australia. Season's top finish was a T2 at the Price Cutter

Charity Championship. Other Top-10 finishes included T4 at the Lake Erie Charity Classic, T6 at the Omaha Classic and T7 at the Knoxville Open. Enjoyed standout rookie season on the 2002 Nationwide Tour, including his first victory at the Bank of America Monterey Peninsula Classic. Missed six straight cuts before a course-record 6-under 66 in the opening round of that tournament gave him a one-shot lead. Led by one after 36 holes and by five after 54 holes. Final-round 74 good enough to hold off Aaron Baddeley by two shots. One of two wire-to-wire winners on the 2002 Nationwide Tour. Finished T47 at the 2001 PGA TOUR Qualifying Tournament at Bear Lakes CC. Entered the final hole of Q-School needing a par to earn his PGA TOUR card, but his approach hit a cart path and bounced on the top of the Bear Lakes clubhouse. He dropped into an unplayable lie and finished with a triple-bogey-7, missing his PGA TOUR card by three strokes. Still shot final-round 69. Played the Golden Bear Tour in 2000-01.

AMATEUR CAREER:

2000 Southeastern Conference champion. Earned first-team All-SEC honors and secondteam All-American honors. 1998 and 2000 Scholastic All-American. Named four consecutive years (1997-2000) to the Scholastic All-SEC team.

One of his biggest thrills in golf was winning the second stage of the 2001 PGA TOUR National Qualifying Tournament. Has lived off of the fifth hole at TPC at The Woodlands

Roland Thatcher (Continued)

NAT	IONWIDE TO	PLAYOFF RECORD: 0-0							
Year	Events Played	Cuts Made	1st	2nd	3rd	Top 10	Top 25	Earnings	Rank
2002	27	11	1			3	4	\$127,768	30
2003	25	17		1		4	8	151,477	29
2004	3	3				1	1	19,265	154
2005	1								
Total	56	31	1	1		8	13	\$298,510	

PGA	TOUR CARE	ER SUMM <i>a</i>	RY		PLAYOFF RECORD: 0-					
Year	Events Played	Cuts Made	1st	2nd	3rd	Top 10	Top 25	Earnings	Rank	
2003	2									
2004	23	9				1	2	\$247,987	177	
2005	26	12				1	3	326,299	173	
Total	51	21				2	5	574,286		
COMB	INED ALL-TIME MO	ONEY (3 TOURS):					\$872,796			

PGA TOUR TO	P TOURNAMENT S	UMMARY
Year	03	
U.S. Open	CUT	

CAREER STATISTICS

2005 NATIONWIDE TOUR STATISTICS

Scoring Average		70.00	1)
Driving Distance		283.3	1)
Driving Accuracy	Percentage	75.0%	1)
Greens in Regula	ation Pct	83.3%	1)
Putting Average		1.800	1)

MISC. NATIONWIDE TOUR STATISTICS 2005 Low Round/Round: 68-Chattanooga Classic/2

Career Low Round/Round: 63-2002 Louisiana Open/1

Career Largest Paycheck/Finish: N/A) **\$81,000**-2002 Bank of America Monterey N/A) Peninsula Classic/1

MISC. PGA TOUR STATISTICS

N/A) 2005 Low Round/Round: 65–2 times, most recent U.S. Bank Championship in Milwaukee/3

Career Low Round/Round: 65-2 times, most recent 2005 U.S. Bank Championship in Milwaukee/3

Career Largest Paycheck/Finish: \$142,100-2005 FedEx St. Jude Classic/T8



Chris Tidland

EXEMPT STATUS: 28th on the 2005 Nationwide Tour money

FULL NAME: Christopher Lee Tidland

HEIGHT: 6-0 **WEIGHT: 165**

BIRTHDATE: September 28, 1972 BIRTHPLACE: Torrance, CA

RESIDENCE: Stillwater, OK; plays out of Karsten Creek FAMILY: Wife, Amy; Jackson Riley (10/7/99), Isabella Grace

EDUCATION: Oklahoma State University (1995, Marketing) SPECIAL INTERESTS: Reading, playing with his kids

TURNED PROFESSIONAL: 1995

BEST NATIONWIDE TOUR CAREER FINISHES: 2—2003 First Tee Arkansas Classic, T2—2004 Scholarship America Showdown, 2005 Permian Basin Charity Golf Classic.

BEST 2005 NATIONWIDE TOUR FINISHES: T2—Permian Basin Charity Golf Classic; T3—Virginia Beach Open; T6—Scholarship America Showdown; T7—BellSouth Panama Championship; T10—Jacob's Creek Open Championship.

BEST PGA TOUR CAREER FINISH: T23—2001 Southern Farm Bureau Classic.

AMATEUR CAREER:

Helped lead Oklahoma State to the 1995 NCAA Division I national championship. NCAA individual medalist runner-up in 1995. Two-time first-team All-American for OSU. Big 8 Conference Player of the Year in 1993.

PERSONAL:

Received his start in golf from his grandfather. Had to skip the 1999 PGA TOUR National Qualifying Tournament when his son, Jackson, was born 10 weeks early, weighing 2 pounds, 6 ounces. Lists his son as his hero. Says winning the 1995 NCAA Championship as his biggest thrill in golf. Has had five career holes-in-one during competitive rounds. He and his wife were next-door neighbors growing up.

NAT	IONWIDE TO	UR CAREEF	PLAYOFF RECORD: 0-2						
Year	Events Played	Cuts Made	1st	2nd	3rd	Top 10	Top 25	Earnings	Rank
1996	26	9				1	6	\$20,211	84
1997	1	1						980	235
1999	20	7					2	10,100	124
2000	1								
2002	23	10				3	5	73,170	59
2003	24	15		1		4	8	140,848	32
2004	25	19		1		7	13	196,251	21
2005	25	19		1	1	5	9	168,623	28
Total	145	80		3	1	20	43	\$610,183	

PGA	TOUR CARE	ER SUMMA	P	PLAYOFF RECORD: 0-0					
Year	Events Played	Cuts Made	1st	2nd	3rd	Top 10	Top 25	Earnings	Rank
1994A	1								
1995A	2								
1998	1								
1999	1	1						\$10,305	286
2000	3	1						14,438	
2001	29	14					1	191,738	176
2002	1								
2005	1								
Total	39	16					1	216,480	
COMBI	NED ALL-TIME MO	NEY (3 TOURS):						\$826,663	

PROFESSIONAL CAREER:

Member of the PGA TOUR in 2001 and the Nationwide Tour in 1996, 1999 and 2002-05. Made the cut in 19 of 25 starts on the 2005 Nationwide Tour, with five top-10 and nine top-25 finishes. Earned \$168,623 to finish No. 28 on the money list. Consistent throughtout the season, never falling below No. 34 on the money list. Opened the year with a T7 finish at the BellSouth Panama Championship and was the only player in the field to shoot all four rounds in the 60s. Quickly posted additional top-10s at the Jacob's Creek Open (T10) and the Virginia Beach Open (T3), bringing his streak to seven top-10 finishes in his last 10 starts. Finished the season strong with a T2 finish at the Permian Basin Charity Golf Classic after four rounds in the 60s (69-69-66-68). Made the cut in 19 of 25 appearances on the 2004 Nationwide Tour, including 13 top-25 finishes. Ranked No. 21 on the final money list, with \$196,251. Best tournament of the season was a playoff loss at the Scholarship America Showdown, falling to eventual winner Kevin Stadler. One of just two players to post back-to-back eagles, doing so on Nos. 2 and 3 during the second round of the Albertsons Boise Open. Made the cut in 15 of 24 starts in 2003 and ended the year No. 32 on the money list. Had four top-10 and eight top-25 finishes. Lost in a playoff to Zach Johnson at the First Tee Arkansas Classic. Made the cut in 10 of 23 events in 2002, with three top-10s. Finished fourth at the Omaha Classic, where he posted a season-best, 8-under-par 64 in the final round to wind up 18-under, three strokes back of winner Jay Delsing. Finished T37 at the 2001 PGA TOUR Qualifying Tournament, missing his PGA TOUR card by just one stroke. Rookie on the PGA TOUR in 2001. Made the cut in 14 of 29 tournaments entered. Earned \$191,738 on the season, finishing No. 176 on the final money list. Best finish was a T23 at the Southern Farm Bureau Classic. Prior to 2001 season, had played in a total of eight TOUR events in his career, making the cut twice. Qualified for the U.S. Open in 2000, his fourth career appearance in that tournament. Won 1998 Bayer Championship on Canadian Tour. Finished seventh on the Canadian Order of Merit in 1998. Lost in a five-man playoff at 1997 Telus Edmonton Open on Canadian Tour.

Chris Tidland (Continued)

PGA TOUR TOP TOURNAMENT SUMMARY

Year	95	96	97	98	99	00
U.S. Open	CUT			CUT	T51	CUT

CAREER STATISTICS

2005 NATIONWIDE TOUR STATISTICS

MISC. NATIONWIDE TOUR STATISTICS 2005 Low Round/Round: 66-3 times, most recent Permian Basin Charity Golf Classic/3 Career Low Round/Round: 64-7 times, most recent 2004 Miccosukee Championship/3

Career Largest Paycheck/Finish:

(14) \$51.300—2003 First Tee Arkansas Classic/2

(95) MISC. PGA TOUR STATISTICS 2005 Low Round/Round: 71-Sony Open in

(34) Hawaii/

Career Low Round/Round: 66-2001 Compaq Classic of New Orleans/1 Career Largest Paycheck/Finish: \$29,000-2001 Compaq Classic of New Orleans/T26



Esteban Toledo

EXEMPT STATUS: 2005 Tournament Winner

FULL NAME: Esteban Toledo

HEIGHT: 5-9 WEIGHT: 160

BIRTHDATE: September 10, 1962 BIRTHPLACE: Mexicali, Mexico RESIDENCE: Castle Rock, CO

FAMILY: Wife, Colleen; Nicholas (2/14/90); Eden Colleen

(3/16/99)

SPECIAL INTERESTS: Family **TURNED PROFESSIONAL: 1986**

NATIONWIDE TOUR VICTORIES (1): 2005 Lake Erie Charity Classic at Peek 'n Peak

BEST 2005 NATIONWIDE TOUR FINISHES: 1—Lake Erie Charity Classic at Peek 'n Peak Resort; T2—Oregon Classic.

BEST PGA TOUR CAREER FINISHES: 2—2000 B.C. Open, T2—2002 Buick Open.

BEST 2005 PGA TOUR FINISH: T13—John Deere Classic.

PROFESSIONAL CAREER:

Member of the Nationwide Tour from 1990-93, 1995, 1997 and 2005. Member of the PGA TOUR in 1994 and 1998-2004. Made the cut in 12 of 20 starts on the 2005 Nationwide Tour, with two top-10 finishes. Wrapped up the year No. 32 on the money list, with \$151,536. Career start number 458 on either the PGA TOUR or Nationwide Tour was the one he had been anticipating. The 42-year-old secured his first career title at the Lake Erie Charity Classic at Peek'n Peak Resort. Fired rounds of 71-67-65-71 to finish the tournament at 14-under-par 274, two shots clear of Jeff Gove. Collected \$81,000 for his efforts. Became the second native of Mexico to win on the Nationwide Tour, joining Keoke Cotner. Made the cut in eight of 36 starts on the 2004 PGA TOUR, marking the seventh consecutive season he has had at least 30 starts. Best finish was T21 at the B.C. Open. Played in 35 events on the 2003 PGA TOUR, tied with Neal Lancaster, Spike McRoy and Pat Bates for most starts. Finished No. 125 on the money list, with \$487,495 to retain full status for 2004. Four rounds in the 60s produced lone top-10 of the season, a T9 at the Bank of America Colonial. After slow start to the 2002 TOUR season, played best golf in second half of the season. After failing to record a top-25 finish in first 14 starts, totaled five top-25s over final 18 events. Paired with Tiger Woods in final group on Sunday at the Buick Open, finished T2 to receive a career-best paycheck of \$217,800. Enjoyed superior season in true ironman fashion with a career-high 36 starts in 2001, tying Pete Jordan and Neal Lancaster for most starts on TOUR. Extended his streak of top-125 finishes on the money list to four consecutive seasons by earning \$683,751 to place 78th in earnings. Recorded only top-10 in 33rd start of Solis by earning \$005,71 to place 70th in earnings. Necotied unly top-10 in 33t start of the season with a T3 in the Michelob Championship. Played in 35 tournaments in 2000. Hard work paid off with first career runner-up finish and to-date career highs in earnings (\$673,387) and money list ranking (69th). Posted the year's first hole-in-one at the Bob Hope Chrysler Classic. Tallied best career PGA TOUR finish with a solo second-place performance at the B.C. Open. Won Mexican Open in November, first win by native Mexican since 1976. Was able to retain fully-exempt status for second year with 107th-place finish on 1999 money list. Pair of top-10s included a seventh-place finish at Buick Open and T10 at Shell Houston Open. Enjoyed successful season with earnings of \$327,244 to finish 93rd on money list in 1998. Finish meant that, for the first time since 1986, he did not need to return to PGA TOUR Qualifying School. Earned best TOUR finish and biggest payday of his career at the time at BellSouth Classic where a T3 earned \$104,400. Finished three strokes behind

winner Tiger Woods. Qualified for 1998 PGA TOUR by finishing 24th at 1997 Qualifying Tournament. Achieved lifelong dream at 1993 PGA TOUR Qualifying Tournament, where he earned his 1994 TOUR card by finishing T26. Enjoyed his best season on the Nationwide Tour in 1997 when he finished No. 29 on the official money list.

Learned to play golf while working at a driving range in Mexico. Youngest of 11 children who grew up in a home with dirt floors and no plumbing. Was a professional boxer for four years, but appendicitis ended that career. Had 16-1 record. As youngster, fished balls out of pond at Mexicali CC and sold them back to golfers. A future dream is to build a church for impoverished children in the La Posalera section of Mexicali. Featured on HBO's "Real Sports with Bryant Gumbel" in 2002 and hosted "Inside The PGA TOUR" Feb. 22, 2004. Ambassador of "To Get a Grip" Foundation, which makes golf and education accessible to all children. Also hosts the Esteban Toledo PGA TOUR Pro-Am every February, benefitting the Foundation. Nominated by 2003 Hispanic Chamber of Commerce as top Hispanic sports figure of the year.

NAT	IONWIDE TO	UR CAREE	R SUI	MMA	NRY	P	LAYOFF	RECORD:	0-0
Year	Events Played	Cuts Made	1st	2nd	3rd	Top 10	Top 25	Earnings	Rank
1990	30	14				1	6	\$11,485	82
1991	28	19		1		4	13	34,339	31
1992	28	18			1	4	11	32,910	45
1993	28	19		1		2	11	48,479	36
1994	1	1					1	1,881	190
1995	26	18				1	9	32,635	59
1996	4	1					1	2,455	186
1997	29	18			1	6	14	71,424	29
1998	2	1				1	1	18,750	95
2005	20	12	1	1		2	6	151,536	32
Total	196	121	1	3	2	21	73	\$405,895	

Esteban Toledo (Continued)

PGA	TOUR CARE	ER SUMMA	RY			Pi	LAYOFF	RECORD	: 0-0
Year	Events Played	Cuts Made	1st	2nd	3rd	Top 10	Top 25	Earnings	Rank
1986	2								
1989	1								
1992	1								
1994	28	12					3	\$66,049	176
1995	1								
1998	30	18			1	2	6	327,244	93
1999	33	20				2	5	382,046	107
2000	35	20		1		2	8	673,387	69
2001	36	21			1	1	7	683,751	78
2002	32	21		1		3	5	766,463	91
2003	35	19				1	4	487,495	125
2004	36	8					1	115,185	211
2005	7	2					1	76,887	
Total	277	141		2	2	11	40	3,578,507	
COMB	INED ALL-TIME MO	NEY (3 TOURS):						\$3,984,402	

PGA TOUR TOP TOUF	Open T34					Y
Year	99	00	01	02	03	04
U.S. Open	T34		CUT			
British Open				T43		
THE PLAYERS	T23	T27	CUT	73	T56	CUT

(40)

(24)

CAREER STATISTICS

2005 NATIONWIDE TOUR STATISTICS

LUCCI III III CITTI II CITTI I	
Scoring Average70.77	
Driving Distance280.7	1
Driving Accuracy Percentage67.6%	
Greens in Regulation Pct 69.2%	
Putting Average	

MISC. NATIONWIDE TOUR STATISTICS

2005 Low Round/Round: 64-2 times, most recent Permian Basin Charity Golf Classic/4 Career Low Round/Round: 64-7 times, most recent 2005 Permian Basin Charity Golf

Career Largest Paycheck/Finish: (32) \$81,000–2005 Lake Erie Charity Classic at (135) Peek 'n Peak Resort/1

MISC. PGA TOUR STATISTICS

(40) 2005 Low Round/Round: 65-Chrysler Classic of Tucson/1

Career Low Round/Round: 63-2 times, most recent 2002 Invensys Classic at Las

Career Largest Paycheck/Finish: \$217,800-2002 Buick Open/T2



Tommy Tolles

EXEMPT STATUS: 13th Nationwide Tour Qualifier at the

2005 PGA TOUR Qualifying Tournament FULL NAME: Thomas Louis Tolles, Jr.

HEIGHT: 6-2 **WEIGHT: 185**

BIRTHDATE: October 21, 1966 BIRTHPLACE: Fort Myers, FL

RESIDENCE: Hendersonville, NC; plays out of Kenmure CC

(Flat Rock, NC)

FAMILY: Wife, Ilse; Wiekus (3/27/93), Hannah Leigh

(5/11/98)

EDUCATION: University of Georgia **SPECIAL INTERESTS:** Fishing, boating **TURNED PROFESSIONAL: 1988**

NATIONWIDE TOUR VICTORIES (2): 1993 Ozarks Open. 1994 Alabama Classic.

BEST 2005 NATIONWIDE TOUR FINISH: T65—Canadian PGA Championship.

BEST PGA TOUR CAREER FINISHES: T2—1996 THE PLAYERS Championship, 1999 Sony Open in Hawaii.

PROFESSIONAL CAREER:

Member of the Nationwide Tour from 1991-94 and 2003 and the PGA TOUR from 1995-2002 and 2004. Was one stroke off the lead through 54 holes at the 2004 B.C. Open, but a closing 72 dropped him into T13. Best effort since finishing T4 at the 2001 Texas Open at LaCantera. Ended the season No. 201 on the money list. Finished No. 20 on the 2003 Nationwide Tour money list, with nine top-25 finishes and two runner-up finishes at the LaSalle Bank Open and the Gila River Golf Classic. Finished T12 at the season-ending Nationwide Tour Championship, helping him jump to the No. 20 position on the final money list, with \$179,963 and assuring him the final 2004 PGA TOUR card. Made the cut in five of eight starts on the 2002 Nationwide Tour, with a T4 at the Arkansas Classic his best finish. Also made the cut in 12 of 20 starts on the PGA TOUR in 2002, with three top-25 finishes. Best showing was a T13 at the B.C. Open. Two-time winner in four-year (1991-94) Nationwide Tour stretch, at 1993 Ozarks Open and 1994 Alabama Classic. In 1996, led after 36 and 54 holes at THE PLAYERS Championship but finished T2. First earned TOUR membership with 24th-place finish at 1994 National Qualifying Tournament, finally getting card on seventh try. In first full year in 1995, earned more than \$160,000. Played on South African Tour in 1989-90.

PERSONAL:

Played first professional tournament in Durban, South Africa, in 1989, flying on ticket that had been purchased by Nolan Henke, a friend from junior golf. Henke had planned to play South African Tour, but made it through Q-School instead. Met wife, Ilse, while playing South African Tour. Son's name is pronounced VICK-us. Lists playing with Fuzzy Zoeller in the final round of the 1997 Masters Tournament as his biggest thrill in golf.

NAT	IONWIDE TO	UR CAREEI	r sui	MMA	IRY	P	LAYOFF	RECORD:	0-0
Year	Events Played	Cuts Made	1st	2nd	3rd	Top 10	Top 25	Earnings	Rank
1991	24	13				3	10	\$20,480	61
1992	24	15		1		3	9	43,062	33
1993	20	12	1	1		3	6	61,391	24
1994	26	18	1		1	7	13	98,618	16
2002	8	5				1	3	36,766	98
2003	29	20		2		4	9	179,963	20
2004	1								
2005	2	1						1,204	359
Total	134	84	2	4	1	21	50	\$441,483	

PGA	TOUR CARE	ER SUMM <i>A</i>	P	PLAYOFF RECORD: 0-0					
Year	Events Played	Cuts Made	1st	2nd	3rd	Top 10	Top 25	Earnings	Rank
1988	1								
1991	2								
1995	27	13			1	2	5	\$166,431	116
1996	25	21		1	2	6	10	871,589	16
1997	25	22			1	9	12	825,793	27
1998	29	13			1	2	6	255,053	115
1999	27	12		1		4	4	456,316	86
2000	20	9					2	142,248	180
2001	31	12				1	2	304,644	145
2002	20	12					3	213,740	173
2004	25	8					1	151,852	201
2005	1								
Total	233	122		2	5	24	45	3,387,665	
сомв	INED ALL-TIME MO	NEY (3 TOURS):						\$3,829,148	

Tommy Tolles (Continued)

PGA TOUR TOP TOURNAMENT SUMMARY 88 89 90 91 92 93 CUT U.S. Open T5 WD T32 T3 British Open 69 PGA T13 CUT CUT THE PLAYERS T7 CUT T46 CUT TOUR Championship

CAREER STATISTICS

2005 NATIONWIDE TOUR STATISTICS
Scoring Average71.33
Driving Distance307.5
Driving Accuracy Percentage51.2%
Greens in Regulation Pct 63.0%
Putting Average 1.691

MISC. NATIONWIDE TOUR STATISTICS 2005 Low Round/Round: 65-Canadian PGA Championship/2 Career Low Round/Round: 62-1992

Knoxville Open/2

Career Largest Paycheck/Finish: \$54,000-2003 LaSalle Bank Open/2

(N/A)

(N/A) MISC. PGA TOUR STATISTICS (N/A) 2005 Low Round/Round: 76-Zurich Classic

(N/A) of New Orleans/2 Career Low Round/Round: 63-3 times, most recent 1999 Sony Open in Hawaii/1 Career Largest Paycheck/Finish: \$308,000-1996 THE PLAYERS

Championship/T2



Peter Tomasulo

EXEMPT STATUS: 2005 Tournament Winner

FULL NAME: Peter Jeffrey Tomasulo

HEIGHT: 5-10 WEIGHT: 155

BIRTHDATE: October 22, 1981 BIRTHPLACE: Long Beach, CA RESIDENCE: Long Beach, CA; plays out of Virginia CC

FAMILY: Single

EDUCATION: University of California (2004, Legal Studies)

SPECIAL INTERESTS: All sports **TURNED PROFESSIONAL: 2004**

NATIONWIDE TOUR VICTORIES (1): 2005 Alberta Classic.

BEST 2005 NATIONWIDE TOUR FINISHES: 1—Alberta Classic; 4—Nationwide Tour Championship.

BEST PGA TOUR CAREER FINISH: T24—2005 Bell Canadian Open.

BEST 2005 PGA TOUR FINISH: T24—Bell Canadian Open.

PROFESSIONAL CAREER:

Made the cut in eight of nine starts during his rookie season on the 2005 Nationwide Tour, with two top-10 finishes. Despite limited starts, concluded the season No. 35 on the money list, with \$140,896. In just his second career start and his first of the season, finished T13 at the Scholarship America Showdown. After a T59 finish at the Canadian PGA Championship, notched his first career victory at the Alberta Classic, with a 9-under-par 275 finish. Set the victory up with a course-record 10-under 61 in the second round, including an 8-under 28 on the front nine (equaling the best nine-hole score of the season). Collected a career-best \$81,000 with the victory. Entered the Alberta Classic having risen all the way to No. 3 on the Canadian Tour Order of Merit, thanks to six top-10 finishes and five straight top-five finishes heading into the tournament. Final top-10 of the year came at the seasonending Nationwide Tour Championship. Finished five strokes behind champion David Branshaw, but collected \$31,200 for his solo-fourth place finish to move 10 spots up the money list to No. 35. Made the cut in both PGA TOUR starts in 2005, with a T24 at the Bell Canadian Open his best finish. Winner of the 2005 Montreal Open on the Canadian Tour. Other victories posted at the 2005 Long Beach Open.

AMATEUR CAREER:

In 2004, was named a first-team All-American and captained the University of California's NCAA championship team. Was selected as a semifinalist for the 2004 Ben Hogan Award, given annually to the nation's top collegiate golfer. As a junior, set the school's all-time single-season stroke average at 70.98. As a sophomore, became the youngest Cal player ever to be selected first team All-Pacific Region and All-Pac-10. Member of the 2003 U.S. Palmer Cup squad. Three-time U.S. Amateur Championship qualifier. Runner-up at the 2004 Nevada State Open to go along with a third-place finish at the Idaho State Open. Helped lead his high school soccer team to the state championship.

PERSONAL:

Lists helping team win the 2004 NCAA Championship as his biggest thrill in golf. Lists his dad, who gave him his start in golf, as his hero.

IONWIDE TO	UR CAREE	PLAYOFF RECORD: 0-0						
Events Played	Cuts Made	1st	2nd	3rd	Top 10	Top 25	Earnings	Rank
9	8	1			2	4	\$140,896	35
9	8	1			2	4	\$140,896	
	Events Played	Events Played Cuts Made	Events Played Cuts Made 1st 9 8 1	Events Played Cuts Made 1st 2nd 9 8 1	9 8 1	Events Played Cuts Made 1st 2nd 3rd Top 10 9 8 1 2	Events Played Cuts Made 1st 2nd 3rd Top 10 Top 25 9 8 1 2 4	Events Played Cuts Made 1st 2nd 3rd Top 10 Top 25 Earnings 9 8 1 2 4 \$140,896

PGA	TOUR CARE	ER SUMMA	PLAYOFF RECORD: 0-0						
Year	Events Played	Cuts Made	1st	2nd	3rd	Top 10	Top 25	Earnings	Rank
2005	2	2					1	\$55,027	
Total	2	2					1	55,027	
COMB	INED ALL-TIME MO	NEY (3 TOURS):			\$195,923				

CAREER STATISTICS

2005 NATIONWIDE TOUR STATISTICS	
Scoring Average70.12	(N/A)
Driving Distance	(N/A)
Driving Accuracy Percentage58.1%	(N/A)
Greens in Regulation Pct 66.5%	(N/A)
Putting Average	(N/A)

MISC. NATIONWIDE TOUR STATISTICS 2005 Low Round/Round: 61-Alberta

Career Low Round/Round: 61-2005 Alberta

Career Largest Paycheck/Finish: N/A) \$81,000-2005 Alberta Classic/1

MISC. PGA TOUR STATISTICS N/A) 2005 Low Round/Round: 68-AT&T Pebble

N/A) Beach National Pro-Am/3 Career Low Round/Round: 68-2005 AT&T Pebble Beach National Pro-Am/3 Career Largest Paycheck/Finish: \$42,625-2005 Bell Canadian Open/T24



Omar Uresti

EXEMPT STATUS: 10th Nationwide Tour Qualifier at the

2005 PGA TOUR Qualifying Tournament **FULL NAME:** Omar David Uresti

HEIGHT: 5-6 **WEIGHT:** 175

BIRTHDATE: August 3, 1968 **BIRTHPLACE**: Austin, TX

RESIDENCE: Austin, TX; plays out of Onion Creek Club

FAMILY: Wife, Anita; Omar David Jr. (8/18/04)

EDUCATION: University of Texas (1991, Organizational

Communication)

SPECIAL INTERESTS: Billiards, ping-pong, going to movies,

Stephen King novels

TURNED PROFESSIONAL: 1991

NATIONWIDE TOUR VICTORIES (1): 1994 Shreveport Open.

BEST PGA TOUR CAREER FINISH: T3—1997 Bay Hill Invitational.

BEST 2005 PGA TOUR FINISH: T6—EDS Byron Nelson Championship.

PROFESSIONAL CAREER:

Member of the PGA TOUR in 1995-2000 and 2004-05. Member of the Nationwide Tour in 1993-94 and 2001-03. Played in 27 PGA TOUR events in 2005 and recorded one top-10 and four top-25 finishes. Tenth top-10 of his career and first of the season was a T6 at the 2005 EDS Byron Nelson Championship, thanks to a final-round 66. It marked his best finish on the TOUR since a T4 at the 1999 Buick Invitational. Returned to Q-School after finishing 163rd on 2004 TOUR money list. Finished T21 to retain playing privileges for 2005. In first start of 2004, carded final-round 65 at the Sony Open in Hawaii to finish T10, his lone top-10 of season and best finish on the PGA TOUR since a T8 at the 2000 Greater Greensboro Chrysler Classic. Made the cut in 19 of 28 events on the 2003 Nationwide Tour, with nine top-25 finishes. Earned \$127,961 in 2003 to finish No. 36 on the final money list. T3s at the Virginia Beach Open and the Northeast Pennsylvania Classic were his best outings of the year. Finished T7 at 2003 PGA TOUR National Qualifying Tournament. Third-round 63 tied Brendan Pappas' Crooked Cat course record at Orange County National. Began final round out of the top 30 at T34, but rallied with a 64 to place safely in the top 30. Finished a career-best 17th on the 2002 Nationwide Tour money list, thanks to seven top-10 finishes and a season-best T3 at the Lake Eric Charity Classic. First earned PGA TOUR card by finishing 14th at 1994 PGA TOUR National Qualifying Tournament. Best PGA TOUR season came in 1999 when he made the cut in 20 of 31 events and earned \$405,201 to finish No. 99 on the money list. Best career PGA TOUR finish was T3 at the 1999 Bay Hill Invitational. Earned his only career Nationwide Tour title at the 1994 Shreveport Open, during which he posted nine consecutive birdies, a Nationwide Tour record that also bettered the all-time PGA TOUR mark by one. Finished that season No. 30 on the money list.

AMATEUR CAREER:

1985 Texas Junior champion.

PFRSONAL:

Named after actor Omar Sharif. Nickname is "0-man." Counts among biggest thrills in golf a hole-in-one at age 8.

NAT	IONWIDE TO	UR CAREEF	PLAYOFF RECORD: 0-0						
Year	Events Played	Cuts Made	1st	2nd	3rd	Top 10	Top 25	Earnings	Rank
1993	19	13			1	2	5	\$27,820	62
1994	26	16	1			1	7	53,987	30
1995	2	1					1	1,750	209
2001	24	16		1		2	6	110,969	42
2002	26	22			1	7	14	166,620	17
2003	28	19			2	4	9	127,961	36
Total	125	87	1	1	4	16	42	\$489,107	

PGA	TOUR CARE	ER SUMMA	PLAYOFF RECORD: 0-0								
Year	Events Played	Cuts Made	1st	2nd	3rd	Top 10	Top 25	Earnings	Rank		
1991	1										
1995	31	16					4	\$104,876	156		
1996	32	15				2	7	171,797	122		
1997	32	18			1	2	3	203,516	113		
1998	35	19				1	6	281,347	107		
1999	31	20				2	8	405,201	99		
2000	34	13				1	3	213,433	157		
2001	3	2					2	47,450			
2004	28	14				1	4	345,797	163		
2005	27	16				1	4	538,238	136		
Total	254	133			1	10	41	2,311,656			
COMB	COMBINED ALL-TIME MONEY (3 TOURS): \$2,800,763										

PGA TOUR TOP TOURNAMENT SUMMARY												
Year	95	96	97	98	99	00	01	02	03	04	05	
U.S. Open	T45	T101		CUT	CUT					CUT	T75	
THE PLAYERS		CUT	T48	T18	CUT	T38						

CAREER STATISTICS

MISC. NATIONWIDE TOUR STATISTICS
Career Low Round/Round: 63–2 times,
most recent 2003 Northeast Pennsylvania
Classic/2

Career Largest Paycheck/Finish: \$48,600–2001 Ozarks Open/2 MISC. PGA TOUR STATISTICS 2005 Low Round/Round: 64—John Deere Classic/4 Career Low Round/Round: 64—2 times, most recent 2005 John Deere Classic/4 Career Largest Paycheck/Finish:

\$200,725—2005 EDS Byron Nelson Championship/T6





Johnson Wagner

EXEMPT STATUS: 36th on the 2005 Nationwide Tour money

FULL NAME: Montford Johnson Wagner

HEIGHT: 6-3 WEIGHT: 230

BIRTHDATE: March 23, 1980 BIRTHPLACE: Amarillo, TX

RESIDENCE: Jupiter, FL; plays out of Hudson National GC

(Croton, NY) **FAMILY:** Single

EDUCATION: Virginia Tech **SPECIAL INTERESTS:** Hunting **TURNED PROFESSIONAL: 2002**

BEST NATIONWIDE TOUR CAREER FINISHES: T2-2004 Chattanooga Classic, 2005 Mark Christopher Charity Classic

BEST 2005 NATIONWIDE TOUR FINISHES: T2—Mark Christopher Charity Classic; T3—ING New Zealand PGA Championship; T8—Price Cutter Charity Championship.

PROFESSIONAL CAREER:

Member of the Nationwide Tour in 2003-05. Made the cut in 15 of 27 starts in 2005, with three top-10 finishes. Ended the year No. 36 on the money list, with \$138,353. Opened the season with a T16 showing at the BellSouth Panama Championship. Shared the 54-hole lead at the ING New Zealand PGA Championship and eventually finished T3 at the Clearwater Resort, collecting \$36,474 for his efforts. Next top-10 came in his 19th start of the season, finishing T8 at the Price Cutter Charity Championship, three shots behind champion Roger Tambellini. Tallied a career-best T2 at the Mark Christopher Charity Classic, finishing two shots behind Champion Troy Matteson. Made the cut in 19 of 28 events on the 2004 Nationwide Tour. Ranked No. 42 on the final money list, with \$138,148. Posted nine top-25 finishes with a T2 at the Chattanooga Classic his best showing of the season. Fired rounds of 68-66-68-66 to finish 20-under-par 268, one shot behind tournament winner Justin Bolli. Made the cut in nine of 22 starts during his rookie season in 2003. His only top-25 finish was a T11 at the Chattanooga Classic, where he posted weekend rounds of 66-65 to move up from a T46 at the halfway point. Had never played any PGA TOUR, Nationwide Tour or mini-tour events prior to his rookie season in 2003. Made his professional debut at the 2002 Metropolitan Open at Winged Foot. Posted rounds of 69-68-70 to win by five strokes and collect \$23,000 first-place check.

AMATEUR CAREER:Winner of the 2001 Metropolitan Open at Bethpage Black. Two-time All-Big East Conference selection. Medalist at the 2002 Big East Conference Championship, won by Virginia Tech. Was a 2002 third-team All-America selection by the Golf Coaches Association. Twice named all-state in high school.

Captained his high school hockey team as a junior and senior. Brother, T.J., played golf at Washington & Lee University. Father teaches computer sciences at the U.S. Military Academy in West Point, NY. Grandfather M.T. Johnson was a former treasurer of the USGA. Big fan of the NBA's Dallas Mavericks.

NAT	IONWIDE TO	UR CAREEF	P	LAYOFF	RECORD:	0-0			
Year	Events Played	Cuts Made	1st	2nd	3rd	Top 10	Top 25	Earnings	Rank
2003	22	9					1	\$27,737	120
2004	28	19		1		5	9	138,148	42
2005	27	15		1	1	3	7	138,353	36
Total	77	43		2	1	8	17	\$304,238	

PGA	PGA TOUR CAREER SUMMARY PLAYOFF RECORD: 0-0											
Year	Events Played	Cuts Made	1st	2nd	3rd	Top 10	Top 25	Earnings	Rank			
2004	1											
Total	1											
COMB	COMBINED ALL-TIME MONEY (3 TOURS): \$304,238											

PGA TOUR TOP TOURNAMENT SUMMARY									
Year	04								
U.S. Open	CUT								

CAREER STATISTICS

2005 NATIONWIDE TOUR STATISTICS
Scoring Average70.89
Driving Distance
Driving Accuracy Percentage64.1%
Greens in Regulation Pct 69.7%
Putting Average 1.803

MISC. NATIONWIDE TOUR STATISTICS 2005 Low Round/Round: 65-Price Cutter Charity Championship/4

Career Low Round/Round: 64-2003 Gila (38) River Classic at Wild Horse Pass Resort/1 (31) Career Largest Paycheck/Finish: (73) \$39,600-2004 Chattanooga Classic/T2

MISC. PGA TOUR STATISTICS Career Low Round/Round: 77-2004 U.S.



Grant Waite

EXEMPT STATUS: 8th Nationwide Tour Qualifier at the 2005

PGA TOUR Qualifying Tournament **FULL NAME:** Grant Osten Waite

HEIGHT: 6-1 **WEIGHT:** 185

BIRTHDATE: August 11, 1964

BIRTHPLACE: Palmerston North, New Zealand

RESIDENCE: Ocala, FL

FAMILY: Wife, Lea; Osten Holland (6/1/94), Tanner Brian

(6/2/95)

EDUCATION: University of Oklahoma (1987, Finance) SPECIAL INTERESTS: Wind surfing, reading, skiing, fitness

TURNED PROFESSIONAL: 1987

BEST NATIONWIDE TOUR CAREER FINISH: 7—2005 Chattanooga Classic.

BEST 2005 NATIONWIDE TOUR FINISHES: 7—Chattanooga Classic; T8—Virginia Beach Open.

PGA TOUR VICTORIES (1): 1993 Kemper Open. **BEST 2005 PGA TOUR FINISH:** T31—B.C. Open.

PROFESSIONAL CAREER:

Playing with Past Champion status in 2005, made three cuts in six starts on the PGA TOUR. Best finish was T31 at the B.C. Open. Made nine of 20 cuts during the 2005 Nationwide Tour, with two top-10 finishes. Ended the season No. 96 on the money list, with \$47,913. Missed the cut in four of his first six starts of the season. One made cut in that stretch was Nilssed the Cut in four of his first six starts of the season. One made cut in that stretch was a T8 at the Virginia Beach Open. Also posted a top-10 showing at the Chattanooga Classic (seventh). Posted two PGA TOUR top-25s in 2004, including a season-best T11 at the BellSouth Classic. Finished T9 at the 2003 Holden New Zealand Open on the PGA TOUR of Australaisa. Best effort in 2003 on the PGA TOUR was T12 at the Greater Milwaukee Open. In 2002 finished out of the top 150 (No. 152) for the first time since finishing No. 172 in 1994. Held first-round lead at 2002 Bell Canadian Open with a first-round 64. Closing 71. left him T6, his lone top-10 of the season. In 2001, made more than \$500,000 for just second time in career. Shared first-round lead in Bay Hill Invitational with a 66 and eventually finished third. His 6-under 64 gave him first-round lead at 2001 PGA Championship but finished T59. In 2000, earned more than \$1 million for the first time in his career on the strength of two runner-up finishes in Canada. Shared first-round lead and held 54-hole lead before finishing one stroke back of champion Rory Sabbatini at Air Canada Championship. Following week, lost to Tiger Woods by one stroke at Bell Canadian Open. Eagled the 18th hole for a 8-under-par 64 to claim sole possession of the 36-hole lead. Held share of 54hole lead with Woods, who closed with 65 compared to his 66. Two-week Canadian stay produced earnings of \$680,400. Had a T2 with Duffy Waldorf in 1997 Michelob Championship at Kingsmill The two lost a playoff to David Duval, who birdied the first extra hole. Posted an 11-under-par 60 in the final round of the 1996 Phoenix Open. Was 11-underpar after 15 holes at the TPC of Scottsdale and needed only one birdie in his final three holes for a 59, but recorded three closing pars. Earned career-high spot on money list, No. 35, and first TOUR victory at 1993 Kemper Open. Was the first- and second-round leader and just one stroke back of Tom Kite after 54 holes. Closing 70 gave him a one-stroke victory over Kite and the \$234,000 winner's check.

AMATEUR CAREER:

Three-time All-American at Oklahoma. Twice Australian Junior champion.

PERSONAL:

Missed defense of his 1993 Kemper Open title when his first child, Osten, was born on the eve of the 1994 event. Had registered at the tournament site, but left to be with his wife. Played on the New Zealand Junior soccer team.

NAT	IONWIDE TO	UR CAREEF	PLAYOFF RECORD: 0-0						
Year	Events Played	Cuts Made	1st	2nd	3rd	Top 10	Top 25	Earnings	Rank
1991	2	2						\$1,502	199
2000	5	2					1	7,147	189
2003	7	4					3	24,440	130
2005	20	9				2	4	47,913	96
Total	34	17				2	8	\$81,001	

PGA	TOUR CARE	ER SUMMA	PLAYOFF RECORD: 0-1							
Year	Events Played	Cuts Made	1st	2nd	3rd	Top 10	Top 25	Earnings	Rank	
1988	3	1						\$1,494	290	
1990	27	11				1	1	50,076	177	
1991	4	2				1	1	9,307	229	
1992	2									
1993	30	16	1			4	6	411,405	35	
1994	25	13					2	71,695	172	
1995	26	16		1		2	5	240,722	76	
1996	26	13		1		2	6	302,288	72	
1997	31	22		1		4	6	362,320	68	
1998	31	16					6	245,636	118	
1999	31	18				1	5	253,209	148	
2000	26	18		2		4	10	1,142,789	38	
2001	28	13			1	2	4	539,227	93	
2002	31	17				1	2	332,947	152	
2003	18	6					1	150,999	187	
2004	29	10					2	239,318	180	
2005	6	3						38,855	232	
Total	374	195	1	5	1	22	57	4,392,286		
COMB	COMBINED ALL-TIME MONEY (3 TOURS): \$4,473,287									

PGA TOUR TOP TOURNAMENT SUMMARY											
Year	93	94	95	96	97	98	99	00	01	02	03
Masters		CUT							CUT		
U.S. Open	T72			DQ	T36	CUT					CUT
PGA	CUT		CUT	CUT		CUT			T59		
THE PLAYERS		T51		T8	CUT	T63	CUT		CUT	CUT	

(139)

CAREER STATISTICS

2005 NATIONWIDE TOUR STATI	STICS
Scoring Average	.71.59
Driving Distance	.298.6
Driving Accuracy Percentage	.69.7%
Greens in Regulation Pct	.71.4%
Putting Average	.1.854

MISC. NATIONWIDE TOUR STATISTICS
2005 Low Round/Round: 66–2 times, most recent Chattanooga Classic/4

Career Low Round/Round: 64–2003 (94) Miccosukee Championship/1 (49) Career Largest Paycheck/Finish: (20) \$15,075–2005 Chattanooga Classic/7

MISC. PGA TOUR STATISTICS
2005 Low Round/Round: 65–B.C. Open/4
Career Low Round/Round: 60–1996 Phoenix
Open/4

Career Largest Paycheck/Finish: \$356,400–2000 Bell Canadian Open/2



Scott Weatherly

EXEMPT STATUS: 40th on the 2005 Nationwide Tour money

FULL NAME: Scott Paul Weatherly

HEIGHT: 6-0 **WEIGHT: 158**

BIRTHDATE: February 24, 1978 BIRTHPLACE: Mobile, AL

RESIDENCE: Fort Payne, AL; plays out of Terrapin Hills CC

FAMILY: Single

EDUCATION: Auburn University (2000, Business

Management)

TURNED PROFESSIONAL: 2000

BEST NATIONWIDE TOUR CAREER FINISH: T2—2005 Chattanooga Classic.

BEST 2005 NATIONWIDE TOUR FINISHES: T2—Chattanooga Classic; T6—Permian Basin Charity Golf Classic; T8—Price Cutter Charity Championship.

PROFESSIONAL CAREER:

Missed gaining his 2005 PGA TOUR card by just one stroke at the 2004 National Qualifying Tournament. Made the cut in 20 of 26 starts on the 2005 Nationwide Tour, with four top-10 and nine top-25 finishes. Ended the year No. 40 on the money list, with \$127,158. Finished a career-best T2 at the Chattanooga Classic, with rounds of 69-67-66-64. At 22-under 266, finished 72 holes in a four-way tie with eventual winner Jason Schultz, Joe Daley and Jerry Smith. Dropped out of the playoff on the first hole after Schultz and Daley posted birdies. Collected \$33,600 for his efforts. The top-10 finish was his first in 12 career starts on Tour. Posted the Tour's second-best birdie-eagle streak of the season with a 5-under stretch (E-B-B-B) on Nos. 4-7 during the final round of the Chattanooga Classic. Notched his second top-10 of the season with a T8 at the Price Cutter Charity Championship, finishing three shots shots behind Roger Tambellini's winning score of 21-under-par 267. Rounded out his three top-10s with a T6 at the Permian Basin Charity Golf Classic. Had played in just three Nationwide Tour events prior to 2005, all coming in 2004 and all resulting in top-30 finishes—First Tee Arkansas Classic (T28), Chattanooga Classic (T18) and the Henrico County Open (T26). Missed the cut at the 2004 U.S. Open , his only career start on the PGA TOUR. Played on the Golden Bear Tour (2001), the DP Tour (2002-03) and the Gateway Tour (2004).

Teammates at Auburn University with Nationwide Tour members Jason Dufner and Roland Thatcher. 2000 Scholastic All-American.

Cites playing in the 2004 U.S. Open as his biggest thrill in golf. Lists his grandfather as his hero. Got his start in golf by playing on the course built by his grandfather.

NA	TIONWIDE TO	UR CAREE	PLAYOFF RECORD: 0-1							
Year	Events Played	Cuts Made	1st	2nd	3rd	Top 10	Top 25	Earnings	Rank	
2004	3	3					1	\$12,985	171	
2005	26	20		1		3	9	127,158	40	
Total	29	23		1		3	10	\$140,143		

PGA	TOUR CARE	PLAYOFF RECORD: 0-0							
Year	Events Played	Cuts Made	1st	2nd	3rd	Top 10	Top 25	Earnings	Rank
2004	1								
Total	1								
сомв	INED ALL-TIME MO	NEY (3 TOURS):			\$140,143				

Year	04	
U.S. Open	CUT	

PGA TOUR TOP TOURNAMENT SUMMARY

Year	04
U.S. Open	CUT

CAREER STATISTICS

2005 NATIONVVIDE TOUR STATISTICS
Scoring Average70.40
Driving Distance
Driving Accuracy Percentage67.5%
Greens in Regulation Pct 69.2%
Putting Average

MISC. NATIONWIDE TOUR STATISTICS 2005 Low Round/Round: 64-4 times, most recent Price Cutter Charity Championship/1

Career Low Round/Round: 64-4 times, (14) most recent 2005 Price Cutter Charity (77) Championship/1

(42) Career Largest Paycheck/Finish: (24) **\$33,600**–2005 Chattanooga Classic/T2

Open Championship/2

MISC. PGA TOUR STATISTICS 2005 Low Round/Round: 74-U.S. Open Championship/2 Career Low Round/Round: 74-2004 U.S.



Matt Weibring (Y-bring)

EXEMPT STATUS: 42nd on the 2005 Nationwide Tour

money list

FULL NAME: Matthew Kirk Weibring

HEIGHT: 6-1 **WEIGHT: 165**

BIRTHDATE: December 4, 1979 BIRTHPLACE: Dallas, TX

RESIDENCE: Dallas, TX; plays out of Royal Oaks CC

FAMILY: Single

EDUCATION: Georgia Tech (2002, Management) **SPECIAL INTERESTS:** Fishing, hunting, music

TURNED PROFESSIONAL: 2002

BEST NATIONWIDE TOUR CAREER FINISH: 4—2005 The Rex Hospital Open.

BEST 2005 NATIONWIDE TOUR FINISHES: 4—The Rex Hospital Open; T7—Lake Erie Charity Classic at Peek 'n Peak Resort; 8—Henrico County Open; T9—BMW Charity Pro-Am at The Cliffs, Preferred Health Systems Wichita Open.

BEST PGA TOUR CAREER FINISH: T58—2004 Buick Championship.

PROFESSIONAL CAREER:

Member of the Nationwide Tour in 2003 and 2005. Made the cut in 15 of 24 starts on the 2005 Nationwide Tour, with five top-10 and nine top-25 finishes. Ended the year No. 42 on the money list, with \$123,825. Made the cut in his first four starts and improved his finish in each event. Began with a T29 at the BellSouth Panama Championship and followed it with a T13 at the Virginia Beach Open, a T9 at the BMW Charity Pro-Am at The Cliffs and a solo fourth at The Rex Hospital Open. Turned in his third straight top-10 finish with an eighth-place showing at the Henrico County Open, concluding the week five shots behind champion Chad Collins. Fourth and fifth career top-10 finishes came later in the season with a T7 at the Lake Erie Charity Classic at Peek'n Peak Resort and a T9 at the Preferred Health Systems Wichita Open. Made the cut in seven of 19 starts on Tour in 2003, finishing No. 149 on the money list. Career-best finish came at the Chattanooga Classic, a T12. Made seven of 11 cuts as a member of the Canadian Tour in 2004. Has played in only four PGA TOUR events in his brief career, with his best finish a T58 at the 2004 Buick Championship.

AMATEUR CAREER:

Third-team All-American as a senior at Georgia Tech. Named to the 2002 All-Atlantic Coast Conference first team and finished T2 at the ACC Championship that year. Top Yellow Jacket finisher at the 2000 NCAA Championship, a T6. Helped Georgia Tech to runner-up finish. Team lost playoff to Oklahoma State. College teammate of Nationwide Tour member Bryce Molder. Reached the semifinals of the 2001 Western Amateur after finishing third in stroke play. Four-year all-state selection at Bishop Lynch High in Dallas and two-time state medalist. First-team all-state basketball player.

Father, D.A., is a five-time winner on the PGA TOUR and a member of the Champions Tour. Lists his dad as his hero.

NATIONWIDE TOUR CAREER SUMMARY							LAYOFF	RECORD:	: 0-0			
Year	Events Played	Cuts Made	1st	2nd	3rd	Top 10	Top 25	Earnings	Rank			
2003	19	7					1	\$19,215	149			
2004	2											
2005	24	15				5	9	123,825	42			
Total	45	22				5	10	\$143,040				

PGA	TOUR CARE	ER SUMMA	P	LAYOFF	RECORD	: 0-0			
Year	Events Played	Cuts Made	1st	2nd	3rd	Top 10	Top 25	Earnings	Rank
2002	1								
2003	1								
2004	1	1						\$9,324	
2005	1								
Total	4	1						9,324	
COMB	INED ALL-TIME MO			\$152,364					

CAREER STATISTICS

2005 NATIONWIDE TOUR STATISTICS
Scoring Average70.58
Driving Distance290.0
Driving Accuracy Percentage69.6%
Greens in Regulation Pct 69.4%
Putting Average 1.800

MISC. NATIONWIDE TOUR STATISTICS 2005 Low Round/Round: 65-4 times, most recent Cleveland Open/3

Career Low Round/Round: 64-2003 (23) Chattanooga Classic/4

Career Largest Paycheck/Finish: \$21,600-2005 The Rex Hospital Open/4

MISC. PGA TOUR STATISTICS 2005 Low Round/Round: 71-EDS Byron Nelson Championship/2 Career Low Round/Round: 65-2004 Buick Championship/1

Career Largest Paycheck/Finish: \$9,324-2004 Buick Championship/T58



Tim Wilkinson

EXEMPT STATUS: 49th on the 2005 Nationwide Tour money

FULL NAME: Timothy David Wilkinson

HEIGHT: 5-7 WEIGHT: 160

BIRTHDATE: July 26, 1978

BIRTHPLACE: Palmerston North, New Zealand

RESIDENCE: Palmerston North, New Zealand

FAMILY: Single

TURNED PROFESSIONAL: 2003

BEST NATIONWIDE TOUR CAREER FINISH: T2—2005 Oregon Classic.

BEST 2005 NATIONWIDE TOUR FINISHES: T2—Oregon Classic; T7—Envirocare Utah Classic; T9—BMW Charity Pro-Am at The Cliffs, Preferred Health Systems Wichita

BEST PGA TOUR CAREER FINISH: T27—2004 Buick Championship.

PROFESSIONAL CAREER:

Played his rookie season on the 2005 Nationwide Tour, making the cut in 12 of 25 starts with four top-10 finishes. Wrapped up the season No. 49 on the money list, with \$109,275. First two top-10 showings of the season were both T9 outings at the BMW Charity Pro-Am at The Cliffs and the Preferred Health Systems Wichita Open. Also cracked the top 10 at the Envirocare Utah Classic (T7) and the weather-shortened Oregon Classic, with a seasonbest T2 outing. Would have entered the last round in Oregon three shots behind leader Jeff Gove before rain forced the shortening of the tournament. Made six starts during the 2004 season, making the cut in two of those. Made the most of his opportunities, finishing T5 at the Miccosukee Championship and T7 at the Knoxville Open. Made one start on the 2004 PGA TOUR, picking up \$29,820 with a T27 at the Buick Championship. Moved up 37 places on the final day on the strength of a 6-under-par 64. Also made the cut at the 2003 Deutsche Bank Championship, his only other PGA TOUR start. Played on the Australasian Tour in 2003 and 2004.

PERSONAL:

Got his start in golf from following in his brother's footsteps.

NAT	NATIONWIDE TOUR CAREER SUMMARY						PLAYOFF RECORD: 0-0			
Year	Events Played	Cuts Made	1st	2nd	3rd	Top 10	Top 25	Earnings	Rank	
2003	1	1						\$1,342	333	
2004	6	2				2	2	32,881	115	
2005	25	12		1		4	8	109,275	49	
Total	32	15		1		6	10	\$143,498		

PGA TOUR CAREER SUMMARY						P	LAYOFF	RECORD	: 0-0
Year	Events Played	Cuts Made	1st	2nd	3rd	Top 10	Top 25	Earnings	Rank
2003	1	1						\$9,900	
2004	1	1						29,820	
Total	2	2						39,720	
COMB	COMBINED ALL-TIME MONEY (3 TOURS):							\$183,218	

CAREER STATISTICS

2005 NATIONWIDE TOUR STATISTICS
Scoring Average70.96
Driving Distance289.9
Driving Accuracy Percentage63.1%
Greens in Regulation Pct 66.5%
Putting Average

MISC. NATIONWIDE TOUR STATISTICS 2005 Low Round/Round: 65-2 times, most recent Permian Basin Charity Golf Classic/3

Career Low Round/Round: 64-2004 (46) Miccosukee Championship/1

(96) Career Largest Paycheck/Finish: (85) \$29,700-2005 Oregon Classic/T2

(49) MISC. PGA TOUR STATISTICS Career Low Round/Round: 64-2004 Buick Championship/4 Career Largest Paycheck/Finish: \$29,820-2004 Buick Championship/T27



Garrett Willis

EXEMPT STATUS: 2005 Tournament Winner

FULL NAME: Garrett Michael Willis

HEIGHT: 6-1 **WEIGHT: 175**

BIRTHDATE: November 21, 1973 BIRTHPLACE: Charlotte, NC **RESIDENCE:** Knoxville, TN

FAMILY: Wife, Jennifer

EDUCATION: East Tennessee State University (1996.

Communications)

SPECIAL INTERESTS: Dining, TV, video games

TURNED PROFESSIONAL: 1996

NATIONWIDE TOUR VICTORIES (1): 2005 Envirocare Utah Classic.

BEST 2005 NATIONWIDE TOUR FINISH: 1—Envirocare Utah Classic.

PGA TOUR VICTORIES (1): 2001 Touchstone Energy Tucson Open.

BEST 2005 PGA TOUR FINISH: T20—John Deere Classic

PROFESSIONAL CAREER:

Member of the Nationwide Tour from 1997-2000 and 2005. Member of the PGA TOUR from 2001-04. Made the cut in 13 of 20 starts on the 2005 Nationwide Tour, with one top-10 and nine top-25 finishes. Finished the season No. 33 on the money list, with \$150,384. Moved into the winner's circle for the first time on the Nationwide Tour with his victory at the Envirocare Utah Classic. Rounds of 67-71-67-70 led to a 13-under 275 finish, one shot clear of Kris Cox, Brian Henninger and Mathew Goggin. Earned \$85,500 to move to No. 24 on the official money list. Posted just two top-25s in 2004, including season-best T12 at the Chrysler Classic of Tucson, the event he won in 2001. Made the first hole-in-one in Reno-Tahoe Open tournament history when he aced No. 16, using an 8-iron on the 156-yard hole. Best effort of the 2003 season was T11 at the Bell Canadian Open. Aced the par-3 11th hole with a 4-iron from 208 yards during the second round of the 2003 Deutsche Bank Championship. In 2002, fell out of the top 125 on the money list. Earned his only top-10 in his 26th start of the season in Valero Texas Open. Followed first-round 1-over-par 71 with a LaCantera course record 61. Rounds of 66-66 on the weekend earned \$261,333, secondlargest payday of TOUR career. Paycheck lifted him from 180th to 133rd on the TOUR money list. Needed only 96 putts on the week. Ended the 2002 season making eight consecutive cuts. In 2001 made first PGA TOUR start a winning one, defeating Kevin Sutherland by one stroke at Touchstone Energy Tucson Open. Victory made him the 44th TOUR rookie to win since 1970. Third-round 64, after opening 71-69, lifted him to within two strokes of lead. Closed with 69. Third TOUR player to win his first start as a member, joining Ben Crenshaw (1973) and Robert Gamez (1990). Finished 66th on the 2000 Nationwide Tour money list, with four top-25s. In 1999, made the cut in nine of 15 Nationwide Tour events with five top-25s. Monday qualifier who held the 36- and 54-hole leads at the 1999 Greensboro Open. Owned a three-stroke lead with three holes to play in the final round, but struggled down the stretch and finished second to winner Shaun Micheel. Qualified for the U.S. Open in 1998-99, missing the cut both times. Won the 1997 Panama Open in January, coming from seven strokes back on the final day. Won 1996 Hooters Tour event in Decatur, AL, in his first professional tournament.

AMATEUR CAREER:

First-team All-American at East Tennessee State

Planned to get married the week following his victory in Tucson, at the Sony Open in Hawaii, but wedding was delayed to the week of the AT&T Pebble Beach National Pro-Am.

NAT	IONWIDE TO	UR CAREEF	R SUI	MMA	RY	Pl	LAYOFF	RECORD	0-0
Year	Events Played	Cuts Made	1st	2nd	3rd	Top 10	Top 25	Earnings	Rank
1997	18	8					1	\$6,659	141
1998	11	8				2	6	24,130	82
1999	15	9		1	1	2	5	53,451	50
2000	27	11			1	2	4	73,248	68
2004	4	2						1,663	320
2005	19	12	1			1	9	150,384	33
Total	94	50	1	1	2	7	25	\$309,534	

PGA	TOUR CARE	ER SUMMA	Pl	LAYOFF	RECORD	0-0			
Year	Events Played	Cuts Made	1st	2nd	3rd	Top 10	Top 25	Earnings	Rank
1995A	1								
1998	1								
1999	1								
2001	33	12	1			1	3	\$684,038	77
2002	29	13		1		1	3	444,483	136
2003	32	16					5	467,213	134
2004	17	7					2	165,210	196
2005	7	3					1	52,251	228
Total	121	51	1	1		2	14	1,813,193	
сомв	COMBINED ALL-TIME MONEY (3 TOURS): \$2,122,727								

PGA TOUR TOP TOURNAMENT SUMMARY							
Year	98	99	00	01	02	03	
U.S. Open	CUT	CUT					
PGA				CUT			
THE PLAYERS				CUT	CUT	CUT	

CAREER STATISTICS

2005 NATIONWIDE TOUR STATISTICS

Scoring Average71.12	(60)
Driving Distance288.3	(103)
Driving Accuracy Percentage70.2%	(16)
Greens in Regulation Pct	(34)
Putting Average	(104)

MISC. NATIONWIDE TOUR STATISTICS 2005 Low Round/Round: 65—Cox Classic/3 Career Low Round/Round: 63-2000 Wichita

Career Largest Paycheck/Finish:

(60) \$85,500-2005 Envirocare Utah Classic/1

MISC. PGA TOUR STATISTICS (16)

2005 Low Round/Round: 66-John Deere (34)

Classic/1

Career Low Round/Round: 61–2002 Valero Texas Open/2

Career Largest Paycheck/Finish:

\$540,000-2001 Touchstone Energy Tucson

Α

ALKER, Steven

FULL NAME: Steven Craig Alker BIRTHDATE: July 28, 1971 BIRTH-PLACE: Hamilton, New Zealand RESIDENCE: Scottsdale, AZ; plays out of Clearwater Resort (New Zealand) HEIGHT: 5-11 WEIGHT: 145 FAMILY: Wife, Tanya; Ben (6/23/04) EDUCATION: New Zealand education, college, 7th form SPECIAL INTERESTS: Golf course architecture, movies, football OTHER INFORMATION: Member of the Nationwide Tour in 2002 and 2004-05. Member of the PGA TOUR in 2003. Made the cut in 16 of 22 starts on the 2005 Nationwide Tour,



with four top-25 finishes. Collected \$60,654 to finish No. 81 on the final money list. Recorded his only top-10 of the season with a T7 at the season-opening BellSouth Panama Championship, finishing four shots behind champion Vance Veazey. Made the cut in 19 of 23 starts on the 2004 Nationwide Tour, including seven top-25 finishes. Finished the season No. 60 on the official money list, with \$101,331. Finished the season strong, making the cut in his final 12 starts. Season-best T4 at the Permian Basin Charity Golf Classic. His 5-underpar 283 total left him one shot out of a playoff eventually won by Charley Hoffman. Also notched top-10s at the Gila River Golf Classic (T6) and the BMW Charity Pro-Am at The Cliffs (T10). Made the cut in 13 of 30 events on the PGA TOUR in 2003, finishing No. 163 on the money list. Notched his best finish of the season in just his fourth outing, a 17th-place showing at the Buick Invitational. Earned his first PGA TOUR card via his fourth-place finish (\$247,008) on the Nationwide Tour money list in 2002. Named April's Player of the Month, thanks to his victory at the Louisiana Open after surviving playoff with Mike Heinen. Forced a playoff after coming from four shots off the pace on the final day, including making birdie on four of the final seven holes. Recorded a tournament-record, 24-under 264, the most strokes under par by a winner on the Nationwide Tour in 2002 on way to his first career Tour win. Defeated Heinen on the second hole with a par after both players made double bogey on the first extra hole. It marked his first career title. Finished season with T2s at the Hibernia Southern Open and the TOUR Championship. Finished 15th on the 2001 Canadian Tour Order of Merit a year removed from winning the same title, with \$93,617 in earnings. Won the 2000 McDonald's PEI Challenge and the Bayer Championship in back-to-back events. Led Canadian Tour in stroke average in 2000 (69.14) and 2001 (69.56). Winner of the 1995 Fiji Open, 1996 Tahiti Open, 1996 Queensland Open and 1997 South Australian Open. Worked as a petroleum engineer. Plays with a condition called reactive arthritis. Lists Jack Nicklaus among his heroes. Father got him started in the game of golf.

NATIONWIDE TOUR SUMMARY:

NATIONWIDE TOUR VICTORIES (1): 2002 Louisiana Open.

MONEY & POSITION:

1996 — 0 2002 — 247,008 — 4 2005 — 60,654 — 81 2001 — 4,080 — 211 2004 — 101,331 — 60

BEST 2005 NATIONWIDE TOUR FINISH: T7—BellSouth Panama Championship.

NATIONWIDE TOUR CAREER LOW ROUND: 64–2 times, most recent 2002 Gila River Classic at Wild Horse Pass Resort/3

2005 NATIONWIDE TOUR SUMMARY: Tournaments Entered—22; in money—16; Top-10 finishes—1

NATIONWIDE TOUR CAREER SUMMARY: Tournaments Entered—72; in money—53; Top-10 finishes—9

NATIONWIDE TOUR CAREER EARNINGS: \$413,072

PGA TOUR SUMMARY:

BEST PGA TOUR CAREER FINISH: 17—2003 Buick Invitational.

MONEY & POSITION:

1998 — 0 2001 — 8,550 2005 — 0 2000 — 8,160 2003 — 261,359 — 163

 $\begin{array}{l} \textbf{PGA TOUR CAREER SUMMARY:} \ \text{Tournaments Entered} \\ --35; \ \text{in money} \\ --15; \ \text{Top-10 finishes} \\ --0 \end{array}$

PGA TOUR CAREER EARNINGS: \$278,069

ALLAN, Steve

FULL NAME: Stephen Douglas Allan BIRTHDATE: October 18, 1973 BIRTHPLACE: Melbourne, Australia RESIDENCE: Melbourne, Australia; Plays out of GC of Scottsdale (AZ) HEIGHT: 5-10 WEIGHT: 180 FAMILY: Wife, Bridget SPECIAL INTERESTS: Photography TURNED PROFESSIONAL: 1996 OTHER INFORMATION: Member of the PGA TOUR from 2001-05. All five career starts on the Nationwide Tour came in 2003, with his best showing at T3 in his first start at the Chitimacha Louisiana Open. Most recently finished No.



158 on the 2005 PGA TOUR money list, making the cut in 18 of 32 starts with his best finish a T9 at the Reno-Tahoe Open. Earned fully-exempt status for the second time in his four-year career in 2004. Made a career-high 33 starts and 18 made cuts. Had a two-stroke lead heading to the 72nd hole of regulation at the Reno-Tahoe Open. His third shot, from a green-side bunker, flew 10 yards over the green. He missed a four-foot putt for bogey and made

double bogey, dropping to 10-under and into a four-man playoff. Rookie Vaughn Taylor claimed his first PGA TOUR victory, rolling in an 11-foot birdie putt on the first extra hole. Allan's T2 matched his career-best finish on the PGA TOUR. Opened the year tying the Waialae CC's course record at the Sony Open in Hawaii with a second-round 8-under-par 62, eventually finishing T27. Ended the season on a high note by making the cut at the FUNAI Classic at Walt Disney World Resort, firing a final-round, 6-under 66 to move from T62 to T33. Collected \$21,263 for a \$648,480 total, pushing him over the \$623,262 needed to finish in the top 125 on the final season money list. Played in just 18 events on the 2003 PGA TOUR but managed to put together back-to-back top-10s for the first time in his career. Missed seven of first eight cuts before finishing one stroke behind winner Kenny Perry at the Greater Milwaukee Open. Finished the final round with a one-stroke advantage over Perry, but Perry birdied the final two holes to edge him by a stroke. Followed the next week with a T5 at the B.C. Open. Earned \$406,250 over those two weeks and was 28-under par. Won the 2002 Holden Australian Open Championship at the Victoria GC just five minutes from where he honed his golf game at the Woodlands Club. Shot a final-round 68 to beat Rich Beem, Aaron Baddeley and Craig Parry by one shot. He received a spot in the field only on an invitation from the Australian Golf Union. Finished T16 at the 2002 Genuity Championship for a career-best payday of \$63,803. Made nine cuts in his last 11 starts of the season, including four rounds in the 60s for his best finish of his PGA TOUR career, T14 at the 2002 Valero Texas Open. Retained TOUR exempt status for the 2002 season with a T19 at 2001 PGA TOUR Qualifying Tournament. In rookie season on the PGA TOUR, played in 31 events and made 12 cuts in 2001. Best finish was T19 at the 2001 Buick Classic. Struggled with a hip injury during the 2000 season, but enjoyed several high finishes on the European Tour before coming to the U.S. Won the 2000 Qualifying Tournament with a 32under-par 400 total. Member of the Australian Tour from 1996-2005. Member of the European PGA Tour from 1997-2000. Qualified for 1999 U.S. Open and British Open, finishing T42 and T49, respectively. His first victory came at the 1998 German Open at Sporting Club in Berlin. Victory assisted him in finishing 16th on the European Tour Order of Merit. Was 11th in the 1996 European Tour Qualifying School and went on to T4 in 1997 Portuguese Open in first season on that tour. Underlined his potential by just losing to José Maria Olazábal in the Dubai Desert Classic in 1997. Finished 82nd in 1997 Order of Merit. Enjoys a long-distance relationship with his coach, Dale Lynch, by e-mailing videos of his swing to Australia for assessment once a week. Parents emigrated from Edinburgh to Australia in 1970. Spent several summers visiting relatives in the UK and playing amateur tournaments as a voungster.

NATIONWIDE TOUR SUMMARY:

BEST NATIONWIDE TOUR CAREER FINISH: T3—2003 Chitimacha Louisiana Open. **MONEY & POSITION:**

2003 — 32,336 — 113

NATIONWIDE TOUR CAREER LOW ROUND: 63—2003 Chitimacha Louisiana Open/2
NATIONWIDE TOUR CAREER SUMMARY: Tournaments Entered—5; in money—3;
Top-10 finishes—1

NATIONWIDE TOUR CAREER EARNINGS: \$32,336

PGA TOUR SUMMARY:

BEST PGA TOUR CAREER FINISHES: T2—2003 Greater Milwaukee Open, 2004 Reno-Tahoe Open.

MONEY & POSITION:

1998 — 0 2002 — 359,655 — 149 2005 — 418,428 — 158 1999 — 26,343 — 247 2003 — 616,325 — 105 2001 — 156,686 — 185 2004 — 648,480 — 121

BEST 2005 PGA TOUR FINISH: T9—Reno-Tahoe Open.

2005 PGA TOUR SUMMARY: Tournaments Entered—32; in money—18; Top-10 finishes—1

PGA TOUR CAREER SUMMARY: Tournaments Entered—148; in money—74; Top-10 finishes—4

PGA TOUR CAREER EARNINGS: \$2,225,917

ALLRED, Jason

FULL NAME: Jason Lee Allred BIRTHDATE: April 6, 1980 BIRTH-PLACE: Ashland, OR RESIDENCE: Scottsdale, AZ; plays out of Silverleaf GC HEIGHT: 6-2 WEIGHT: 175 FAMILY: Wife, Kimberly EDUCATION: Pepperdine University (2002, Speech Communications) SPECIAL INTERESTS: Christian faith, rafting, fishing, backpacking spending time with family TURNED PROFESSIONAL: 2002 OTHER INFORMATION: Rookie on the 2005 PGA TOUR after making it through all three stages of the 2004 National Qualifying Tournament.



Made the cut in eight of 29 starts on TOUR in 2005, finishing the year No. 204 on the money list. Posted a career-best T17 at his season-opening Sony Open in Hawaii. Fired a 7-under 29 on the front nine a Bermuda Dunes during the first round of the Bob Hope Chrylser Classic. His 29 tied a season-low on the PGA TOUR. Shared the first-round lead with Billy Mayfair after an opening 4-under 68 at the BellSouth Classic. Finished T26 in the weather-shortened, 54-hole event. Posted an ace with a 5-iron from 208 yards on the par-3 third hole in the final round of the Shell Houston Open. Finished T62. Had played in two career PGA TOUR events

prior to 2005, 2003 Chrysler Classic of Tucson and BellSouth Classic, and missed cut in both. Minimal playing experience on the Nationwide Tour, making two cuts in five career starts. A T56 at 2004 Oregon Classic is his best outing. Played Canadian Tour in 2003-04 and Grey Goose Gateway Tour in 2002-03. Winner of 2002 Byron Nelson Award following senior season at Pepperdine, awarded for golf and academic career in college, as well as character and integrity. 2002 third-team All-America. Won the 1997 U.S. Junior Amateur. Four-time American Junior Golf Association All-American, including first-team honors in 1997.

NATIONWIDE TOUR SUMMARY:

BEST NATIONWIDE TOUR CAREER FINISH: T56—2004 Oregon Classic.

MONEY & POSITION:

2004 — 1,406 — 350 2005 — 1,104 — 365

BEST 2005 NATIONWIDE TOUR FINISH: T73—Knoxville Open.

NATIONWIDE TOUR CAREER LOW ROUND: 70-3 times, most recent 2005 Knoxville

2005 NATIONWIDE TOUR SUMMARY: Tournaments Entered—1; in money—1; Top-

NATIONWIDE TOUR CAREER SUMMARY: Tournaments Entered—5; in money—2; Top-10 finishes—0

NATIONWIDE TOUR CAREER EARNINGS: \$2,511

PGA TOUR SUMMARY:

BEST PGA TOUR CAREER FINISH: T17—2005 Sony Open in Hawaii.

MONEY & POSITION:

2005 — 176,436 — 204 BEST 2005 PGA TOUR FINISH: T17—Sony Open in Hawaii.

2005 PGA TOUR SUMMARY: Tournaments Entered—29; in money—8; Top-10 finish-

PGA TOUR CAREER SUMMARY: Tournaments Entered—31; in money—8; Top-10 finishes-0

PGA TOUR CAREER EARNINGS: \$176,436

ANDERSON, Chris

FULL NAME: Christopher Michael Anderson BIRTHDATE: December 11, 1970 BIRTHPLACE: West Covina, CA RESIDENCE: Windermere, FL; plays out of the Golden Bear Club **HEIGHT**: 5-9 **WEIGHT**: 165 **FAMILY**: Wife, Jennifer, Madeline Grace (9/22/99), Molly Christine (11/25/03), Jack Christopher (2/2/05) **EDUCATION**: Mount San Antonio College **SPECIAL INTERESTS**: Hockey, poker, fishing, reading, movies TURNED PROFESSIONAL: 1992 OTHER INFORMA-



TION: Member of the Nationwide Tour in 1998 and 2004. Member of the PGA TOUR in 2003 and 2005. Only top-10 of 2005 came in sixth start, a T9 at the Zurich Classic of New Orleans. Ended the season No. 181 on the money list, with \$270,347. Earned his way back to the PGA TOUR by finishing 18th on the 2004 Nationwide Tour money list. Had eight top-25 finishes and earned more than \$200,000. Notched his first career Tour victory at the SAS Carolina Classic with a 13-under-par 271, outlasting Brendan Jones, Jason Buha and Paul Gow in an eight-hole playoff, the second of the season and third in Nationwide Tour history. The win and a T2 at the Chattanooga Classic, earned him May Player of the Month honors. Finished in the top 10 in following statistical categories— Save Percentage (sixth), All-Around Ranking (seventh) and Putting Average (T9). Finished 152nd on the 2003 PGA TOUR money list in rookie season. Picked up his first career top-10 in his 28th start on TOUR with a T4 at the Southern Farm Bureau Classic. The \$124,000 pay-check nearly doubled his earnings for the season. Earned his first TOUR card via a T2 at the 2002 Qualifying Tournament. Member of the Nationwide Tour in 1998. Played the Canadian Tour from 1996-97 and 1999-2002 and also has spent time on the Hooters Tour. Won twice on the 1997 Golden State Tour. After two years of college, left school to work at familyowned Industry Lift, Inc., a forklift company his grandfather founded over 40 years ago. After working there for a year, realized heart was not in business and his father convinced him to pursue a career as a professional. He continued to work there in mornings and practice in afternoons when money was tight. Member of high school wrestling and football team.

NATIONWIDE TOUR SUMMARY:

NATIONWIDE TOUR VICTORIES (1): 2004 SAS Carolina Classic.

MONEY & POSITION:

1998 — 23,824 — 84 2003 — 1,473 — 320 2002 — 5,910 — 209 2004 — 203,794 — 18 5.825 - 209

BEST 2005 NATIONWIDE TOUR FINISH: T20—Chitimacha Louisiana Open.

NATIONWIDE TOUR CAREER LOW ROUND: 62-2004 Price Cutter Charity Championship/2

2005 NATIONWIDE TOUR SUMMARY: Tournaments Entered—1; in money—1; Top-

NATIONWIDE TOUR CAREER SUMMARY: Tournaments Entered—57; in money—34; Top-10 finishes—

NATIONWIDE TOUR CAREER EARNINGS: \$240,826

PGA TOUR SUMMARY:

BEST PGA TOUR CAREER FINISH: T4-2003 Southern Farm Bureau Classic.

MONEY & POSITION:

2003 — 342,028 — 152 2005 — 270,347 — 181

BEST 2005 PGA TOUR FINISH: T9—Zurich Classic of New Orleans.

2005 PGA TOUR SUMMARY: Tournaments Entered—25; in money—9; Top-10 finish-

PGA TOUR CAREER SUMMARY: Tournaments Entered—57; in money—25; Top-10 finishes-2

PGA TOUR CAREER EARNINGS: \$612.375

ANDERSON, Jeremy

FULL NAME: Jeremy Paul Anderson BIRTHDATE: May 11, 1978 BIRTHPLACE: Louisville, KY RESIDENCE: Las Vegas, NV; plays out of TPC at Summerlin HEIGHT: 5-10 WEIGHT: 185 FAMILY: Single EDUCATION: University of Nevada-Las Vegas (2000, Business Management) SPECIAL INTERESTS: Eating at In 'N' Out Burger, sleeping TURNED PROFESSIONAL: 2000 OTHER INFORMATION: Member of the Nationwide Tour in 2002 and 2005. Member of the PGA TOUR in 2001. Made the cut in 12 of 26 events during the 2005



season, with two top-10 finishes. Concluded the year No. 83 on the money list, with \$58,822. First career top-10 finish came at the Cox Classic presented by Chevrolet, his 17th start of the year and 31st overall on Tour. Finished the tournament T10 at 15-under-par 269. Also finished inside the top 10 with a T9 outing at the Oregon Classic. Made the cut in just two of 14 events during his rookie season in 2002, with a T62 at the Preferred Health Systems Wichita Open his best outing. Made the cut in eight of 28 events during his rookie season on the 2001 PGA TOUR, with one top-25 finish. Was T23 at the Michelob Championship at Kingsmill. Best rounds were 66s in the final round of the Canon Greater Hartford Open and the second round of the Buick Open. Turned professional in late summer of 2001 and had played in only one previous TOUR event in his career, the 2000 Invensys Classic at Las Vegas, where he missed the 54-hole cut. The only player from the college class of 2000 to gain his 2001 PGA TOUR card. Was named to the Ping/Golf Coaches Association of America All-America first team in 1999 and 2000. Became the first golfer in UNLV history to earn first-team honors more than once. Selected to the team a total of three times in his career, including a second-team choice as a sophomore in 1998. Concluded his career as a Rebel in May 2000 with a 10th-place overall finish at the NCAA Championship. Holds four UNLV school records: low 18 (63), low 54 (198), low season scoring average (70.85 in 2000) and low career scoring average (72.01). He was twice named the conference player of the year and is a two-time GTE/CoSIDA Academic All-American. Member of the UNLV national championship team in 1998. Two-time Palmer Cup team member. Lists Michael Jordan, Lance Armstrong and his parents as his heroes. His younger brother, Chris, played college golf at the University of Central Florida. Got started playing golf at age 5. No. 1 on his high school team in Lake Mary, FL, which included Matt Kuchar, winner of The Honda Classic in 2002

NATIONWIDE TOUR SUMMARY:

BEST NATIONWIDE TOUR CAREER FINISH: T9—2005 Oregon Classic.

MONEY & POSITION:

2002 — 2,157 — 264 2005 — 58,822 — 83

BEST 2005 NATIONWIDE TOUR FINISHES: T9—Oregon Classic; T10—Cox Classic. NATIONWIDE TOUR CAREER LOW ROUND: 65-2 times, most recent 2005 Oregon Classic /2

2005 NATIONWIDE TOUR SUMMARY: Tournaments Entered—26; in money—12; Top-10 finishes—2

NATIONWIDE TOUR CAREER SUMMARY: Tournaments Entered—40; in money—14; Top-10 finishes—2

NATIONWIDE TOUR CAREER EARNINGS: \$60,979

PGA TOUR SUMMARY:

BEST PGA TOUR CAREER FINISH: T23—2001 Michelob Championship at Kingsmill. **MONEY & POSITION:**

2002 -0 2001 — 99,464 — 199 2003 — N

2005 PGA TOUR SUMMARY: Tournaments entered—1; in money—0; Top-10 finishes—0 PGA TOUR CAREER SUMMARY: Tournaments Entered—31; in money—8; Top-10 fin-

PGA TOUR CAREER EARNINGS: \$99,464

AUBREY, Emlyn

FULL NAME: Emlyn Davis Aubrey BIRTHDATE: January 28, 1964 BIRTHPLACE: Reading, PA RESIDENCE: Bossier City, LA; plays out of GC at Stonebridge HEIGHT: 6-2 WEIGHT: 185 FAMILY: Wife, Cindy; Adelayde Louise (4/29/96), Duncan Davis (3/14/00) EDUCATION: Louisiana State University (1986) SPECIAL INTERESTS: Family, faith TURNED PROFESSIONAL: 1986 OTHER INFORMATION: Member of Nationwide Tour in 1993-94, 1998 and 2001-03. Member of PGA TOUR in 1990-92, 1995-97 and 1999-00. Only week-



end appearance in 2005 in seven Nationwide Tour starts was a 67th-place finish at the Alberta Classic. Missed the cut at that tournament in 2004 in his only start on Tour. Made the cut in 13 of 24 events on the 2003 Nationwide Tour, finishing the year No. 80 on the money list, with \$58,367. Cracked the top 25 three times, including two inside the top 10 in back-toback weeks. Finished a season-best T5 at the Rheem Classic, followed by a T8 at the BMW Charity Pro-Am at The Cliffs. Ranked fourth on Tour in Putts Per Round (28.35). Finished No. 31 on the 2002 Nationwide Tour final money list, with \$126,169. Made the cut in 16 of 21 tournaments, notching nine top-25 finishes. Best outing was T2 at the Albertsons Boise Open, where rounds of 69-69-68-69 left him just two strokes behind tournament winner Jason Gore. Made the cut in six of 23 events in 2001, with his best finish a T5 at the Arkansas Classic. Recorded two top-25 finishes on the 2000 PGA TOUR, including a season-best T18 at the SEI Pennsylvania Classic. Played in 18 events on the 1999 PGA TOUR, with a careerhigh three top-10 finishes. Won 1998 Wichita Open with a then-tournament record 23-under 265. Set the Willowbend CC course record of 11-under 61 in the second round. Final-round 5-under-par 67 led way to career-best PGA TOUR finish, a T2 in 1996 Greater Vancouver Open. Regained PGA TOUR card by earning \$113,919 for 10th-place finish on the 1994 Nationwide Tour money list. He had three runner-up showings. First Nationwide Tour victory came at the 1993 Miami Valley Open. Won 1989 Philippines Open and 1994 Indian Open on Asian Tour. Three-time winner (1982-84) of Pennsylvania State Public Links Championship. Winner of 1984 Southeastern Conference title while playing for Louisiana State.

NATIONWIDE TOUR SUMMARY:

NATIONWIDE TOUR VICTORIES (2): 1993 Miami Valley Open. 1998 Wichita Open.

MONEY & POSITION:

1990 —	2,334 — 157	1995 — 0	2002 — 126,169 — 31
1991 —	1,775 — 184	1996 — 4,545 — 16°	2003 — 58,367 — 80
1992 —	1,763 — 198	1998 — 129,967 — 13	3 2004 — 0
1993 —	72,944 — 14	2000 — 3,080 — 219	3 2005 — 1,193 — 360
1994 —	113,919 — 10	2001 — 28,761 — 114	1

BEST 2005 NATIONWIDE TOUR FINISH: 67—Alberta Classic.

NATIONWIDE TOUR CAREER LOW ROUND: 61-1998 Wichita Open/2

NATIONWIDE TOUR CAREER SUMMARY: Tournaments Entered—162; in money—98; Top-10 finishes—29

NATIONWIDE TOUR CAREER EARNINGS: \$544,817

PGA TOUR SUMMARY:

BEST PGA TOUR CAREER FINISH: T2—1996 Greater Vancouver Open.

MONEY & POSITION:

1988 —	0	1993 —	18,125 — 220	1999 —	290,806 — 136
1989 —	9,007 — 215	1994 —	3,802 — 289	2000 —	110,221 — 189
1990 —	122,329 — 126	1995 —	137,020 — 140	2001 —	0
1991 —	91,257 — 139	1996 —	296,005 — 74		
1992 —	58,087 — 167	1997 —	70,383 — 184		

PGA TOUR CAREER SUMMARY: Tournaments Entered—214; in money—107; Top-10 finishes—8

PGA TOUR CAREER EARNINGS: \$1,207,041

R

BARCELO, Rich (BAR-suh-lo)

FULL NAME: Richard Rene Barcelo BIRTHDATE: July 12, 1975 BIRTHPLACE: Long Beach, CA RESIDENCE: Reno, NV; plays out of Red Hawk GC HEIGHT: 6-3 WEIGHT: 180 FAMILY: Wife, Teresa EDUCATION: University of Nevada (1998, Speech Communications) SPECIAL INTERESTS: Movies, dining, playing with his dogs TURNED PROFESSIONAL: 1998 OTHER INFORMATION: Made the cut in eight of 19 starts on the 2005 Nationwide Tour, with two top-10 finishes. Finished the season No. 93 on the money list, with



\$50,468. Notched his first two top-10 finishes of the season in back-to-back weeks, finishing T10 at the Knoxville Open, followed by a solo-sixth-place showing at the Northeast Pennsylvania Classic. Recorded rounds of 66-67 during the weekend in Pennsylvania to catapult into seventh at 11-under-par 273, six shots behind winner Greg Kraft. Rookie on the 2004 PGA TOUR after finishing T21 at the 2003 PGA TOUR National Qualifying Tournament.

Made the cut in eight of 26 starts on TOUR last year, finishing No. 186 on the final money list, with \$223,597. Career-best T16 at the Booz Allen Classic was one of two top-25 finishes. Member of the Nationwide Tour in 1999 and 2002-03. Finished in the top 50 on the money list in 2002 and 2003. Made the cut in 16 of 27 events on the 2003 Nationwide Tour, finishing 45th. Posted three top-10s, including a career-best T2 at the Monterey Peninsula Classic. Finished No. 50 on the final money list in 2002, with a season's-best third at the Holden Clearwater Classic. Ranked No. 3 on the 2002 Nationwide Tour with a 308-yard driving average. Only previous PGA TOUR start came at the 2001 Reno-Tahoe Open, where he missed the cut. Winner of the 2000 California State Open. A T4 at the 1999 Dakota Dunes Open was his best finish during his rookie season on the Nationwide Tour. Had a hole-inone during the third round of the second stage of the 1998 PGA TOUR National Qualifying Tournament. Honorable mention All-American selection at University of Nevada in 1998. Named 1998 Big West Conference Player of the Year. Medalist at the 1998 Stanford U.S. Intercollegiate and the 1995 Colorado State Invitational. Was an all-city basketball player during high school. Played in the 1986 Little League World Series. Brother, Marc, played in junior college and College World Series before going on to a six-year professional career as a pitcher in the Minnesota Twins and Chicago Cubs organizations.

NATIONWIDE TOUR SUMMARY:

BEST NATIONWIDE TOUR CAREER FINISH: T2—2003 Monterey Peninsula Classic. **MONEY & POSITION:**

1999 — 37,126 — 74 2002 — 92,547 — 50 2004 — 1,980 — 297 2001 — 2,724 — 234 2003 — 98,146 — 45 2005 — 50,468 — 93

BEST 2005 NATIONWIDE TOUR FINISHES: 6—Northeast Pennsylvania Classic; T10—Knoxville Open.

NATIONWIDE TOUR CAREER LOW ROUND: 64–2003 Price Cutter Charity Championship/2

2005 NATIONWIDE TOUR SUMMARY: Tournaments Entered—19; in money—8; Top-10 finishes—2

NATIONWIDE TOUR CAREER SUMMARY: Tournaments Entered—101; in money—55; Top-10 finishes—8

NATIONWIDE TOUR CAREER EARNINGS: \$282,990

PGA TOUR SUMMARY:

BEST PGA TOUR CAREER FINISH: T16—2004 Booz Allen Classic.

MONEY & POSITION:

2001 — 0 2004 — 223,597 — 186 2005 — 6,945

BEST 2005 PGA TOUR FINISH: T53—Reno-Tahoe Open.

2005 PGA TOUR SUMMARY: Tournaments Entered—3; in money—1; Top-10 finishes—0 **PGA TOUR CAREER SUMMARY:** Tournaments Entered—30; in money—9; Top-10 finishes—0

PGA TOUR CAREER EARNINGS: \$230,542

BARNES, Ricky

FULL NAME: Ricky Barnes BIRTHDATE: February 6, 1981 BIRTH-PLACE: Stockton, California RESIDENCE: Scottsdale, AZ HEIGHT: 6-1 WEIGHT: 200 FAMILY: Single EDUCATION: University of Arizona (2003, Communications) TURNED PROFESSIONAL: 2003 OTHER INFORMATION: Member of the Nationwide Tour from 2004-05. Opened the 2005 season in impressive fashion, with a T7 at the BellSouth Panama Championship. Rounded out his top-10 outings with a T9 at the Henrico County Open. Finished the season No. 82 on the money



list, with \$60,014. Had two top-10 finishes in eights starts during his rookie season in 2004, finishing T10 at the LaSalle Bank Open and a career-best T4 at the Mark Christopher Charity Classic. Has made the cut in five of 20 career starts on the PGA TOUR, including a career-best T14 at the 2004 FBR Open. Was the low amateur at the 2003 Masters Tournament, finishing 21st after outscoring his playing partner Tiger Woods by seven shots in the opening round. Shared the 2003 Ben Hogan Award, given annually to the nation's top collegiate golfer, with Oklahoma State's Hunter Mahan. Captured one of golf's most prestigious events with his victory at the 2002 U.S. Amateur at historic Oakland Hills CC. Defeated Mahan, 2 and 1. Teamed with Mahan to lead the United States to victory at the 2002 World Amateur Golf Championship. Earned first-team All-American honors in 2003 and second-team honors in 2000-01. Was the 2000 Pac-10 Freshman of the Year. Came back the following season and was awarded Co-Player of the Year honors. His dad, Bruce, was a former kicker for the New England Patriots.

NATIONWIDE TOUR SUMMARY:

BEST NATIONWIDE TOUR CAREER FINISH: T4—2004 Mark Christopher Charity Classic.

MONEY & POSITION:

2003 — 0 2004 — 40,577 — 106 2005 — 60,014 — 82

BEST 2005 NATIONWIDE TOUR FINISHES: T7—BellSouth Panama Championship; T9—Henrico County Open.

NATIONWIDE TOUR CAREER LOW ROUND: 64—2004 Gila River Classic at Wild Horse Pass Resort/1

2005 NATIONWIDE TOUR SUMMARY: Tournaments Entered—15; in money—11; Top-10 finishes—2

NATIONWIDE TOUR CAREER SUMMARY: Tournaments Entered—24; in money—17; Top-10 finishes—4

NATIONWIDE TOUR CAREER EARNINGS: \$100,592

PGA TOUR SUMMARY:

BEST PGA TOUR CAREER FINISH: T14-2004 FBR Open.

MONEY & POSITION:

2005 — 2004 — 85.520

2005 PGA TOUR SUMMARY: Tournaments Entered—1; in money—0; Top-10 finishes—

PGA TOUR CAREER SUMMARY: Tournaments Entered—20; in money—5; Top-10 fin-

PGA TOUR CAREER EARNINGS: \$85,520

BARRANGER, Todd

FULL NAME: Todd David Barranger BIRTHDATE: October 19, 1968 BIRTHPLACE: Elmer, NJ RESIDENCE: Fort Smith, AK HEIGHT: 5-10 WEIGHT: 175 FAMILY: Todd Jr. EDUCATION: Scottsdale Community College SPECIAL INTERESTS: Horses, playing with son TURNED PROFESSIONAL: 1991 OTHER INFORMATION: Member of Nationwide Tour in 1997, 2000-02 and 2004-05. Struggled the past two seasons on the Nationwide Tour, with a T53 at the 2004 Price Cutter



Charity Championship his only made cut in 30 tournaments. Made the cut in eight of 31 events on the 2003 PGA TOUR, with T19 at the Buick Open his best result. Made return trip to the PGA TOUR for the first time since 1994 after finishing 15th on the 2002 Nationwide Tour money list. Finished T13 in the season-ending Tour Championship, good enough to remain in the 15th spot on the money list. Just one year earlier, he entered the tournament in the same spot, only to be denied a PGA TOUR card after being bumped to the 16th spot (with only 15 cards offered that year). Posted 12 top-25 finishes and seven top-10 performances during the season. Made the cut in the final seven tournaments, finishing out of the top 20 just one time during that stretch. Shot a course-record and career-best 11-under-par 61 in the third round of the BMW Charity Pro-Am at The Cliffs, tying three others for the low round of the year on the Nationwide Tour. Earned his first career win on the Nationwide Tour at the 2001 Dayton Open, where he shared the lead after each of the first three days. Posted a finalround, 7-under-par 65 to edge Bo Van Pelt by one stroke. His winning score of 26-under par tied the Nationwide Tour record held by Chris Smith (1997 Omaha Classic) for the most strokes. under par in a 72-hole event. Made the cut in 18 of 27 events in 2001. Monday-qualified for both Tours in 2000, ended up playing in a combined 13 events and making over \$100,000. Made three of five cuts on the PGA TOUR, including a T18 at the B.C. Open. Had two top-25s on the Nationwide Tour in 1997, but struggled making just eight cuts in 22 starts. Became ill later that year and tests found that his red blood cell count was high. Had been diagnosed with testicuyear and tests found that his feet blood centred to his golf career in March 1996. Won the Thailand Open later that year and earned spot in 1996 Sarazen World Open Championship, where he finished T9. Best finish in 1994 was a T13 at the B.C. Open. Led 1994 Buick Southern Open after first round but faltered and finished T60. Five-time winner on Tommy Armour Tour. NJCAA All-America selection in 1986 at Scottsdale Community College. Four-time Arizona state horse champion in showmanship from 1982-85. Lists fellow cancer survivors Lance Armstrong and Arnold Palmer among his heroes.

NATIONWIDE TOUR SUMMARY:

NATIONWIDE TOUR VICTORIES (1): 2001 Dayton Open.

MONEY & POSITION:

1994 —	648 — 248	2000 — 63,648 —	73	2004 —	1,544 — 335
1995 —	2,430 — 197	2001 — 159,392 —	16	2005 —	0
1996 —	2,360 — 189	2002 — 186,666 —	15		
1997 —	8 254 — 135	2003 — 0			

NATIONWIDE TOUR CAREER LOW ROUND: 61-2001 BMW Charity Pro-Am at The

2005 NATIONWIDE TOUR SUMMARY: Tournaments Entered—15; in money—0; Top-10 finishes—0

NATIONWIDE TOUR CAREER SUMMARY: Tournaments Entered—123; in money— 55; Top-10 finishes—13

NATIONWIDE TOUR CAREER EARNINGS: \$424,940

PGA TOUR SUMMARY:

BEST PGA TOUR CAREER FINISH: T13-1994 B.C. Open.

MONEY & POSITION:

INIOIALI	a i ooiiioit.			
1994 —	40,356 — 199	2002 — 43,200	2005 —	0
2000 —	43,767	2003 — 158,700 — 185		
2001	7 700	2004		

2005 PGA TOUR SUMMARY: Tournaments Entered—1; in money—0; Top-10 finishes—0 **PGA TOUR CAREER SUMMARY:** Tournaments Entered—66; in money—23; Top-10

PGA TOUR CAREER EARNINGS: \$293.723

BATEMAN, Ahmad

FULL NAME: Ahmad Daniel Bateman BIRTHDATE: August 6, 1961 BIRTHPLACE: Windsor, Ontario, Canada RESIDENCE: Orlando, FL; plays out of Stoneybrook GC (Estero, FL) HEIGHT: 6-0 WEIGHT: 160 FAMILY: Wife, Shinta; Aneesah (9/1/95), Adam (6/26/98) EDUCA-TION: University of Southern California SPECIAL INTERESTS: Family, faith, sports, Scrabble, Detroit Red Wings hockey TURNED PROFESSIONAL: 1982 OTHER INFORMATION: Member of Nationwide Tour from 1997-2005. Made four of 11 cuts in 2005.



Finished a season-best sixth place at the Xerox Classic for his only top-10 showing of the season. Rounds of 71-67-69-65 led to an 8-under-par 272 finish and a season-best \$19,800 paycheck. Finished three shots behind tournament champion Rick Price. Made the cut in 16 of 26 appearances on the 2004 Nationwide Tour, including five top-25 finishes. Earned \$66,195 to complete the season No. 78 on the official money list. Only top-10 came at the Sheem Classic, where rounds of 68-70-66-68 gave him a T5 showing. Made the cut in just one of eight appearances on Tour in 2003, finishing T60 at the Chattanooga Classic. Finished No. 119 on the 2002 Nationwide Tour money list. Made seven cuts in 20 tournaments, with his best finish two T12s at the season-opening Jacob's Creek Open and the Preferred Health Systems Wichita Open. Granted a medical extension after shoulder problems forced him to miss most of the 2001 season. Had surgery in July. Played in just three events early in the 2001 schedule, missing the cut in all three. After not making it past 36 holes in first three events, ran off seven consecutive cuts made. Included in that run were six top-17 finishes and 24 consecutive rounds at par or better, the best on Tour. Tied for firstround lead at the Omaha Classic before losing to David Berganio, Jr. in a two-hole playoff. Opening-round 64 tied his career-low round. Set new Tour record with 28 birdies during the four rounds in Omaha. Played the Asian PGA Tour prior to June and recorded three top-10s in four events. Best was a third-place finish at the Volvo China Open. Throughout his career, has played on the Asian PGA Tour in 1997 and 1999-2003. Appeared on CBS show "Winning Lines" in February 2000 and won \$90,000. Fired a final-round 64 to jump from 41st to eighth at the Wichita Open for his best finish of the 1999 season. Underwent arthroscopic back surgery the week following the 1997 PGA TOUR National Qualifying Tournament. Returned in early March for the 1998 Greater Austin Open. Winner of 1997 Carolina Classic. Made the only eagle of the final round, a holed sand shot on the 13th hole to win by one stroke over Dennis Paulson, Steve Flesch and Terry Price. Earned Player of the Month honors for May 1997. At the 1996 Utah Classic, set Tour record for best birdie-eagle streak when he played an eight-hole stretch in 9-under-par. Began streak with four birdies, added an eagle, then ran off three more birdies to better the record shared by Tom Lehman and Tommy Tolles. Winner of 10 professional events, including 1995 Southern California PGA Championship. Was T7 in 1995 PGA Club Professional Championship that earned him a spot in 1996 PGA Championship. Met wife, Shinta, while playing at the 1994 Indonesian Open on the Asian Tour. Calls it his biggest thrill in golf. Was the teaching professional at El Dorado Park GC in Long Beach, CA.

NATIONWIDE TOUR SUMMARY:

NATIONWIDE TOUR VICTORIES (1): 1997 Carolina Classic.

MONEY & POSITION:

1992 — 960 — 234	1998 —	7,941 — 136	2003 —	1,328 — 338
1993 — 0	1999 —	9,831 — 126	2004 —	66,195 — 78
1995 — 0	2000 —	98,857 — 55	2005 —	33,360 — 119
1996 — 1,815 — 196	2001 —	0		
1997 — 101,310 — 16	2002 —	28,921 — 119		

BEST 2005 NATIONWIDE TOUR FINISH: 6—Xerox Classic.

NATIONWIDE TOUR CAREER LOW ROUND: 64-4 times, most recent 2002 Gila River Classic at Wild Horse Pass Resort/2

2005 NATIONWIDE TOUR SUMMARY: Tournaments Entered—11; in money—4; Top-

NATIONWIDE TOUR CAREER SUMMARY: Tournaments Entered—161; in money— 65; Top-10 finishes-11

NATIONWIDE TOUR CAREER EARNINGS: \$350,518

PGA TOUR SUMMARY:

BEST PGA TOUR CAREER FINISH: T82—2005 Zurich Classic of New Orleans.

MONEY & POSITION:

1999 — 2005 —

BEST 2005 PGA TOUR FINISH: T82—Zurich Classic of New Orleans.

2005 PGA TOUR SUMMARY: Tournaments Entered—1: in money—1: Top-10 finishes—0 PGA TOUR CAREER SUMMARY: Tournaments Entered—6; in money—1; Top-10 fin-

PGA TOUR CAREER EARNINGS: \$9,625

BATES, Ben

FULL NAME: Benjamin Edwin Bates BIRTHDATE: June 12, 1961 BIRTHPLACE: Quincy, FL RESIDENCE: Havana, FL; plays out of Havana G&CC HEIGHT: 6-0 WEIGHT: 195 FAMILY: Wife, Melissa; Payton (9/10/93), Graeson (6/24/96), Benjamin Angus (8/13/01) EDUCATION: Troy State University SPECIAL INTERESTS: Football, fishing TURNED PROFESSIONAL: 1984 OTHER INFORMATION: Member of Nationwide Tour in 1990-97 and 2001-05. Member of PGA TOUR from 1998-2001. Made the cut in 13 of 27 starts on the 2005



Nationwide Tour. Finished the season No. 95 on the money list, with \$48,422. Rounds of 68-71-69-68 led to an 8-under-par 276 finish at the Cleveland Open. The T6 finish was his only top-10 showing of the season and his third top-25 effort. Made the cut in 20 of 27 appearances, including nine top-25 finishes on the 2004 Nationwide Tour. Finished the season No. 34 on the official money list, with \$162,095. Opened the season with seven consecutive made cuts, including a T8 at the First Tee Arkansas Classic. Notched his only other top-10 showing when he won a playoff over Paul Gow with a par on the eighth extra hole at the Reese's Cup Classic, his second career victory on the Nationwide Tour. Fired rounds of 70-69-66-73 to finish 6-under-par 278, collecting \$81,000 for his efforts. Had the second-best consecutive-birdies streak on Tour, tallying seven straight birdies on Nos. 14-2 in the final round of the Lake Erie Charity Classic. Finished No. 111 on the 2003 Nationwide Tour money list, making the cut in 11 of 21 tournaments. Finished T10 at the Permian Basin Open, his only top-10 of the season. Participated in 1999 PGA TOUR National Qualifying Tournament and finished T2 to maintain his playing privileges for third consecutive year. Posted a careerlow 62 in the opening round of the Greater Milwaukee Open on his way to a T10, his sole top-10 finish of the year and the second of his career. Best career finish is a T8 showing at the 1998 Buick Challenge. Winner of the 1997 Wichita Open in a four-man playoff involving Carl Paulson, Jeff Brehaut and Chris Smith. Member of NCAA Division II championship team at Troy State (AL). Winner of five collegiate tournaments.

NATIONWIDE TOUR SUMMARY:

NATIONWIDE TOUR VICTORIES (2): 1997 Wichita Open. 2004 The Reese's Cup Classic.

MONEY & POSITION:

1990 —	29,349 — 32	1995 —	52,263 — 41	2001 —	12,675 — 160
1991 —	15,480 — 69	1996 —	27,754 — 69	2002 —	71,804 — 63
1992 —	3,185 — 159	1997 —	105,089 — 12	2003 —	33,239 — 111
1993 —	46,943 — 40	1998 —	6,310 — 147	2004 —	162,095 — 34
1994 —	12,383 — 97	2000 —	8,800 — 182	2005 —	48,422 — 95

BEST 2005 NATIONWIDE TOUR FINISH: T6—Cleveland Open.

NATIONWIDE TOUR CAREER LOW ROUND: 64-7 times, most recent 2005 Rheem Classic/1

2005 NATIONWIDE TOUR SUMMARY: Tournaments Entered—27; in money—13; Top-10 finishes—1

NATIONWIDE TOUR CAREER SUMMARY: Tournaments Entered—305; in money—187; Top-10 finishes—30

NATIONWIDE TOUR CAREER EARNINGS: \$635,790

PGA TOUR SUMMARY:

BEST PGA TOUR CAREER FINISH: T8-1998 Buick Challenge.

MONEY & POSITION:

1985 —	0	1998 —	260,225 — 112	2000 —	248,087 — 149
1986 —	432 — 299	1999 —	176,919 — 165	2001 —	197,191 — 172

PGA TOUR CAREER SUMMARY: Tournaments Entered—121; in money—65; Top-10 finishes—3

PGA TOUR CAREER EARNINGS: \$882,854

BATES. Pat

FULL NAME: Patrick Alfred Bates BIRTHDATE: July 26, 1969 BIRTHPLACE: St. Louis, MO RESIDENCE: Oklahoma City, OK; plays out of Gaillardia CC HEIGHT: 6-3 WEIGHT: 195 FAMILY: Wife, Kristine; John Spencer (11/24/97), Kendall MacKenzie (3/11/99), Cooper Douglas (2/6/02) EDUCATION: University of Florida (1991, Communication Studies) SPECIAL INTERESTS: Bible study, fitness, sports TURNED PROFESSIONAL: 1991 OTHER INFORMATION: Member of the Nationwide Tour in 1994, 1996-2001 and 2005.



Member of the PGA TOUR in 1995 and 2002-04. Most recently finished No. 101 on the 2005 Nationwide Tour money list, making the cut in 12 of 24 starts. Cracked the top 10 for the only time of the season in his 18th start, finishing T8 at the Price Cutter Charrity Championship. Had a hole-in-one on No. 6 during the first round of the Xerox Classic. Finished the season No. 168 on the final money list after making the cut in 16 of 32 events. In 2003, finished 123rd for second consecutive season. Played in 35 tournaments, tying for the most starts that season. Posted four rounds in the 60s for the first time in his career on the PGA TOUR to produce his only top-10 of the season, a T5 at the Bank of America Colonial. Returned to PGA TOUR in 2002 for first time since 1995. Collected initial top-10 finish of PGA TOUR career in his 49th start, T10 at the Greater Greensboro Chrysler Classic.

Tied the course record at the TPC at Deere Run with a second-round 62 on his 33rd birthday. Record was broken later in the afternoon when eventual winner J.P. Hayes shot a 61. Recovered from a third-round 73, firing a 68 on Sunday to finish T6 at the Buick Open. His \$106,838 paycheck pushed him over the \$500,000 mark for the first time in his career. During 2001, became fourth three-time winner in Nationwide Tour history to earn in-season promotion to PGA TOUR (Chris Smith, Heath Slocum and Chad Campbell were first three). Finished second on money list, with \$352,261 and at that time became the new Nationwide Tour career money leader with \$844,499. Almost had to give up golf at beginning of season due to financial struggles and loss of sponsors but posted T17 in Florida Classic in Gainesville where he went to college to earn \$5,376 paycheck and stay afloat. Won the Siouxland Open for the second time in his career. Second victory came at Shreveport Open, where four rounds in the 60s set a tournament record (20-under 268). By winning the Tour Championship the following week gained a spot in final official-money event on PGA TOUR, Southern Farm Bureau Classic, but chose not to play. Became the fifth player in the 13-year history of the Nationwide Tour to win back-to-back tournaments. Granted special member/medical status for the 2000 season. Played in just five events in 1999 before having season-ending neck surgery in April. Had made first three cuts, including two top-15s. Fired rounds of 64-66 on the weekend to earn his second career Nationwide Tour title at the 1997 Colorado Classic. Finished third on the 1994 Nationwide Tour money list to earn 1995 PGA TOUR membership for the first time in his career. Won the Dakota Dunes Open. Member of Canadian Tour in 1992 and 1993. Three-time All-America and All-Southeastern Conference selection from 1989-91 at University of Florida. Very active in Fellowship of Christian Athletes. After taking two-stroke penalty for hitting wrong ball in 1993 Canadian Tour event, began writing a Bible verse on his ball for identification purposes. Wife, Kristine Tewell, is daughter of Champions Tour veteran Doug Tewell.

NATIONWIDE TOUR SUMMARY:

NATIONWIDE TOUR VICTORIES (5): 1994 Dakota Dunes Open. 1997 Colorado Classic. 2001 Siouxland Open, Shreveport Open, TOUR Championship.

MONEY & POSITION:

1991 — 671 — 278	1997 — 90,733 — 20	2001 — 352,261 — 2
1994 — 155,469 — 3	1998 — 85,990 — 28	2005 — 43,694 — 101
1995 — 0	1999 — 7,305 — 140	
1996 — 59,909 — 30	2000 — 92,161 — 57	

BEST 2005 NATIONWIDE TOUR FINISH: T8—Price Cutter Charity Championship.

NATIONWIDE TOUR CAREER LOW ROUND: 61-1997 Cleveland Open/1

2005 NATIONWIDE TOUR SUMMARY: Tournaments Entered—24; in money—12; Top-10 finishes—1

NATIONWIDE TOUR CAREER SUMMARY: Tournaments Entered—178; in money—111; Top-10 finishes—32

NATIONWIDE TOUR CAREER EARNINGS: \$888,193

PGA TOUR SUMMARY:

BEST PGA TOUR CAREER FINISH: T5—2003 Bank of America Colonial.

MONEY & POSITION:

1993 —	Ü	1996 —	5,/14 — 30/	2003 —	496,978 — 123
1994 —	0	1997 —	3,582 — 315	2004 —	299,384 — 168
1995 —	48,049 — 206	2002 —	537,284 — 123		·

PGA TOUR CAREER SUMMARY: Tournaments Entered—134; in money—63; Top-10 finishes—5

PGA TOUR CAREER EARNINGS: \$1,390,991

BOLLI, Justin (BO-lee)

FULL NAME: Justin Hans Bolli BIRTHDATE: March 18, 1976 BIRTH-PLACE: Portland, OR RESIDENCE: Duluth, GA; plays out of Atlanta Athletic Club HEIGHT: 6-2 WEIGHT: 200 FAMILY: Single EDUCATION: University of Georgia (1999, Economics) SPECIAL INTERESTS: Working out, running TURNED PROFESSIONAL: 1999 OTHER INFORMATION: Rookie on the PGA TOUR last year after finishing ninth during his rookie season on the 2004 Nationwide Tour money list. Ended the season making the cut in nine of 24 starts on



TOUR in 2005, finishing No. 192 on the money list. Tallied his career-best finish with a T15 at the BellSouth Classic. Made the cut in 19 of 26 appearances on the 2004 Nationwide Tour, including six top-10 and 11 top-25 finishes. Notched his first Tour win at the Chattanooga Classic with a 21-under 267 total, one stroke ahead of Chris Anderson and Johnson Wagner. His 128 total on the final 36 holes equaled the best final 36 holes of the season. Finished runner-up at the Knoxville Open, when he lost a playoff to Hunter Haas. Equaled the best birdie-eagle streak on Tour in 2004, with a 6-under run through Nos. 15-18 in the first round of the Albertsons Boise Open. Finished the round with a birdie-double eagle-birdie-birdie finish. Placed No. 1 in All-Around Ranking. One of three former University of Georgia Bulldogs to win on Tour in 2004, joining Ryuji Imada and Franklin Langham. Won three times on the Hooters Tour, where he was a member from 2000-03, including most recently at the 2003 President Casino Broadwater Classic. The win was one of six top-10 finishes in 2003. Had to walk on to his college golf team at the University of Georgia three different times. Parents started him in golf. His father also played professional soccer.

NATIONWIDE TOUR SUMMARY:

NATIONWIDE TOUR VICTORIES (1): 2004 Chattanooga Classic.

MONEY & POSITION:

1999 —	2,475 — 182	2002 —	0	2004 —	273,387 — 9
2000 —	0	2003 —	2,115 — 292	2005 —	2,119 — 294

BEST 2005 NATIONWIDE TOUR FINISH: T62—LaSalle Bank Open.

NATIONWIDE TOUR CAREER LOW ROUND: 63-2 times, most recent 2004 Albertsons Boise Open/1

2005 NATIONWIDE TOUR SUMMARY: Tournaments Entered—2; in money—1; Top-

NATIONWIDE TOUR CAREER SUMMARY: Tournaments Entered—34; in money—22; Top-10 finishes—8

NATIONWIDE TOUR CAREER EARNINGS: \$280,095

PGA TOUR SUMMARY:

BEST PGA TOUR CAREER FINISH: T15-2005 BellSouth Classic.

MONEY & POSITION:

2005 — 207,400 — 192

BEST 2005 PGA TOUR FINISHES: T15—BellSouth Classic; T17—Southern Farm Bureau Classic; T20—John Deere Classic.

2005 PGA TOUR SUMMARY: Tournaments Entered—24; in money—9; Top-10 finish-

PGA TOUR CAREER SUMMARY: Tournaments Entered—24; in money—9; Top-10 fin-

PGA TOUR CAREER EARNINGS: \$207,400

BOWDEN, Craig FULL NAME: Craig David Bowden **BIRTHDATE:** June 18, 1968 BIRTHPLACE: Bedford, IN RESIDENCE: Bloomington, IN; plays out of Bloomington CC HEIGHT: 5-9 WEIGHT: 170 FAMILY: Wife, Bobbi; Quinley (6/8/05) EDUCATION: University of Indianapolis SPECIAL INTERESTS: RVs, his dogs, fishing TURNED PROFESSIONAL: 1989 **OTHER INFORMATION:** Member of the Nationwide Tour in 1993, 1996, 1998-99, 2002-03 and 2005. Member of the PGA TOUR in 1997, 2000-01 and 2004. Finished the 2005 Nationwide Tour season



No. 65 on the money list, with \$82,013. Made seven of nine cuts, with three top-10 finishes. Collected first top-10 showing of the season at The Rex Hospital Open (T5). Held the first- and second-round leads after opening with rounds of 63-69. Struggled to a third-round 75 before closing with a 69 to finish six strokes behind winner Eric Axley. Finished T7 at the Gila River Golf Classic and a season-best T2 at the Permian Basin Charity Golf Classic. Had a hole-in-one on No. 17 during the final round of the Virginia Beach Open. Had a career year on the 2004 PGA TOUR in season earnings thanks to his first career top-10 finish. Opened the year on a high note with a T15 finish at the Sony Open in Hawaii. Best effort on the TOUR since finishing T23 at the 1997 Quad City Classic. Finished T13 at The Honda Classic. Was two strokes back of the lead through 36 holes at the BellSouth Classic, finished T14. Earned first career top-10 on the PGA TOUR, a T9 at the FedEx St. Jude Classic. \$122,200 paycheck was largest of TOUR career. Consistent performer all season on the 2003 Nationwide Tour, making the cut in 17 of 19 appearances. Finished No. 19 on the money list, with \$180,239. Claimed his second career Nationwide Tour victory at the Miccosukee Championship. Shot rounds of 69-65-65-71 to finish with a tournament-record 14-under-par 270, one shot ahead of Chris Couch. The victory was worth \$90,000. Had nine top-25 finishes in 2003, with a T4 at the Price Cutter Charity Championship his only additional finish inside the top 10. Finished No. 112 on the 2002 Nationwide Tour money list, with \$31,267. Made the cut in 11 of 25 tournaments. Best results were T16s at both the Knoxville Open and the State Farm Open. Played under Special Medical Exemption on 2001 PGA TOUR after incurring an elbow injury at the 2000 Air Canada Championship. Played in just four PGA TOUR events and made the cut at the Greater Milwaukee Open, where he T69. Made the cut in 10 of 22 Nationwide Tour events in 2001 with his best finish a T7 at the Inland Empire Open. After earning playing card with 33rd-place finish at 1999 National Qualifying Tournament, made four cuts in 25 starts on the 2000 PGA TOUR. Best finish was a T33 at the Buick Invitational. Posted three top-10s, including a pair of runner-up finishes, as a member of the Nationwide Tour in 1999. Finished fifth at the Lakeland Classic and T2 at both the Shreveport Open and Utah Classic. Member of the PGA TOUR in 1997, when he made eight cuts in 21 tournament starts and had his then career-best T23 finish at the Quad Cities Classic. Winner of the 1998 Miami Valley Open on the Nationwide Tour. Did not lead after any of the first three rounds but carded a 3-under 67 on the final day to overtake 54hole leader Doug Dunakey. Two-time Indiana Open champion. Three-time winner on the Hooters Tour. Puts Michael Jordan and Jack Nicklaus on his list of heroes. Has two dogs, one named Olivia Newton and the other Lambchop Gracie.

NATIONWIDE TOUR SUMMARY:

NATIONWIDE TOUR VICTORIES (2): 1998 Miami Valley Open. 2003 Miccosukee Championship.

MONEY & DOCITION:

1990 —	710 — 245	1996 —	46,288 — 44	2002 —	31,267 — 112
1991 —	0	1997 —	10,833 — 120	2003 —	180,238 — 19
1992 —	0	1998 —	86,954 — 27	2005 —	82,013 — 65
1993 —	4,223 — 148	1999 —	99,960 — 23		
1005	Λ	2001	26 100 100		

BEST 2005 NATIONWIDE TOUR FINISHES: T2—Permian Basin Charity Golf Classic; T5—The Rex Hospital Open; T7—Gila River Golf Classic.

NATIONWIDE TOUR CAREER LOW ROUND: 63-2005 The Rex Hospital Open/1

2005 NATIONWIDE TOUR SUMMARY: Tournaments Entered—9; in money—7; Top-10 finishes-3

NATIONWIDE TOUR CAREER SUMMARY: Tournaments Entered—177; in money— 106; Top-10 finishes—19

NATIONWIDE TOUR CAREER EARNINGS: \$578.676

PGA TOUR SUMMARY:

BEST PGA TOUR CAREER FINISH: T9-2004 FedEx St. Jude Classic.

MONEV & POSITION-

1997 —	40,118 — 218	2001 —	6,107	2004 —	494,568 — 143
1999 —	0	2002 —	16,294	2005 —	199,911 — 194
2000 —	34 280 — 221	2003 —	n		

BEST 2005 PGA TOUR FINISHES: T13—John Deere Classic: T20—Chrysler Classic of

2005 PGA TOUR SUMMARY: Tournaments Entered—15; in money—6; Top-10 finish-

PGA TOUR CAREER SUMMARY: Tournaments Entered—100; in money—32; Top-10 finishes—1

PGA TOUR CAREER EARNINGS: \$791,279

BRIGGS, Danny

FULL NAME: Daniel Brian Briggs BIRTHDATE: November 30, 1960 BIRTHPLACE: Abilene, TX RESIDENCE: Cave Creek, AZ HEIGHT: 5-9 WEIGHT: 175 FAMILY: Wife, Kim; Sierra (12/31/86), Bailey (3/10/89), twins Alexa and Emma (6/28/91), Dallas (9/25/95) EDUCATION: Texas A&M University (1984, Parks and Recreation) SPECIAL INTERESTS: Music, family TURNED PROFESSIONAL: 1985 OTHER INFORMATION: Member of the Nationwide Tour in 1991, 1993-96, 1998 and 2000-03. Member of the PGA TOUR in 1986, 1988,



1999-2000 and 2004-05. Made the cut in seven of 29 PGA TOUR starts in 2005, with his T9 at the Chrysler Classic of Tucson his only top-10 finish of the season. Made 15 cuts in 28 starts on the 2004 PGA TOUR. Was T7 at the U. S. Bank Championship in Milwaukee, his lone top-10 effort for the year. Made the cut in 11 of 16 appearances on the 2003 Nationwide Tour. Finished the season No. 66 on the final money list, with \$75,550. Posted five top-25 finishes, including two inside the top 10. Best showings came at the Mark Christopher Charity Classic, where four rounds in the 60s (69-67-68-67) left him at 13-under-par 271 and T4, three shots behind champion James Oh. Also finished inside the top 10 at the Knoxville Open (T7). Made the cut in 11 of 16 appearances on the 2003 Nationwide Tour. Finished the season No. 66 on the final money list with \$75,550. Also finished inside the top-10 at the Knoxville Open (T7). Finished No. 69 on the 2002 Nationwide Tour, with \$62,986. Made the cut in 14 of 21 tournaments, including six top-25 finishes. Fired rounds of 69-69-66-72 to finish a season-best sixth at the Arkansas Classic. Made the cut in 11 of 23 Nationwide Tour events in 2001, with a runner-up finish at the Utah Classic his best performance. Posted rounds of 67-66-67 to grab a share of the 54-hole lead with David Sutherland. Final-round 73 left him one back of Sutherland. Top PGA TOUR finish was a T3 at the 1986 Tallahassee Open. Winner of the 1995 Arizona State Open. Three-time All-American at Texas A&M University. Hosted golf tips segment on "Golf & Paradise" TV program.

NATIONWIDE TOUR SUMMARY:

BEST NATIONWIDE TOUR CAREER FINISHES: 2—1993 TOUR Championship, 2001 Utah Classic, T2—1994 Central Georgia Open,1995 Inland Empire Open.

MONEV & POSITION-

MIDIALI	X I UUIIIUIN.			
1991 —	11,630 — 81	1997 — 1,380 —215	2003 —	75,550 — 66
1993 —	72,437 — 15	1998 — 39,682 — 59	2004 —	2,600 —280
1994 —	44,145 — 39	2000 — 28,075 —115	2005 —	0
1995 —	64,703 — 29	2001 — 109,696 — 44		
1996 —	5 656 — 149	2002 — 62 986 — 69		

NATIONWIDE TOUR CAREER LOW ROUND: 63-2 times, most recent 1998 Carolina

2005 NATIONWIDE TOUR SUMMARY: Tournaments Entered—1; in money—0; Top-10 finishes—0

NATIONWIDE TOUR CAREER SUMMARY: Tournaments Entered—190; in money

113; Top-10 finishes-22

NATIONWIDE TOUR CAREER EARNINGS: \$518,540

PGA TOUR SUMMARY:

BEST PGA TOUR CAREER FINISH: T3—1986 Tallahassee Open.

MONEY & POSITION:

1985 —	0	1992 — 2,265 —293	2000 — 72,354 —205
1986 —	35,308 — 156	1995 — 46,415 —207	2001 — 0
1987 —	4,713 — 228	1996 — 3,720 —334	2003 — 11,712
1988 —	11,417 - 211	1997 — 0	2004 — 397,606 —157
1991 —	0	1999 — 182,245 —161	2005 — 148,836 —208

BEST 2005 PGA TOUR FINISH: T9—Chrysler Classic of Tucson.

2005 PGA TOUR SUMMARY: Tournaments Entered—29; in money—7; Top-10 finishes—1

PGA TOUR CAREER SUMMARY: Tournaments Entered—172; in money—72; Top-10 finishes—5

PGA TOUR CAREER EARNINGS: \$916,591

BROCE, Jamie (BROAS)

FULL NAME: Jamie Lee Broce BIRTHDATE: February 7, 1977 BIRTHPLACE: Napoleon, OH RESIDENCE: Indianapolis, IN HEIGHT: 6-1 WEIGHT: 200 FAMILY: Wife, Darci; Peyton, Preston EDUCATION: Ball State University (1999, Business/Finance) SPECIAL INTERESTS: Basketball, football, baseball, spending time with family TURNED PROFESSIONAL: 1999 OTHER INFORMATION: Made the cut in 11 of 22 starts during his rookie season on the 2005 Nationwide Tour, with two top-10 finishes. Collected \$83,272 to finish



No. 64 on the money list. Claimed his first career top-10 with a solo-third place showing at the Lake Erie Charity Classic at Peek'n Peak Resort. Recorded rounds of 68-70-70-69 to wind up 11-under 277, just three strokes behind tournament winner Esteban Toledo. Collected a career-best \$30,600 for his efforts. Next top-10 came at the weather-shortened Oregon Classic. Opened with rounds of 72-65-67 to move within three shots of tournament leader Jeff Gove. Inclement weather on Sunday forced tournament officials to shorten the event to 54 holes, resulting in a career-best runner-up finish. Collected \$29,700 for his efforts. Had missed the cut in all three career starts on the Nationwide Tour prior to his rookie season in 2005. Missed the cut at the 2000 Greater Milwaukee Open in his only start on the PGA TOUR. Played on the Hooters Tour from 2002-04. Was a third-team All-American in 1999 at Ball State University. Recipient of the 1998 Ben Hogan Award. Winner of the 2002 and 2003 Indiana State Open. Lists being in the hunt to win on Sunday as his biggest thrill in golf. Lists Jack Nicklaus, Ben Hogan and Bobby Jones as his heroes. Got his start in golf from his dad

NATIONWIDE TOUR SUMMARY:

BEST NATIONWIDE TOUR CAREER FINISH: T2—2005 Oregon Classic.

MONEY & POSITION:

2000 — 0 2001 — 0 2005 — 83,272 — 64

BEST 2005 NATIONWIDE TOUR FINISHES: T2—Oregon Classic; 3—Lake Erie Charity Classic at Peek 'n Peak Resort.

NATIONWIDE TOUR CAREER LOW ROUND: 65–2005 Oregon Classic/2

2005 NATIONWIDE TOUR SUMMARY: Tournaments Entered—22; in money—11; Top-10 finishes—2

NATIONWIDE TOUR CAREER SUMMARY: Tournaments Entered—25; in money—11; Top-10 finishes—2

NATIONWIDE TOUR CAREER EARNINGS: \$83,272

PGA TOUR SUMMARY:

MONEY & POSITION:

2000 — 0

PGA TOUR CAREER SUMMARY: Tournaments Entered—1; in money—0; Top-10 finishes—0

BUCHNER, Dan (BUCK-ner)

FULL NAME: Dan Frank Buchner BIRTHDATE: June 30, 1973 BIRTHPLACE: White Plains, NY RESIDENCE: Newport Beach, CA; plays out of Costa Mesa GC (Costa Mesa, CA) HEIGHT: 5-10 WEIGHT: 150 FAMILY: Single EDUCATION: University of California-Santa Barbara (1997, Philosophy) SPECIAL INTERESTS: Fishing TURNED PROFESSIONAL: 1999 OTHER INFORMATION: Played his rookie season on the 2004 Nationwide Tour. Made the cut in five of 15 starts, but finished outside of the top 200 on the money list. Best



finish was a T30 at the Samsung Canadian PGA Championship. Had played previously on the Golden State Tour and the Hooters Tour. Leading money-winner on the 2002 Golden State Tour. Has won 10 times on that Tour during his career. Earned All-Big West Conference honors for UC-Santa Barbara in 1996-97. Cites playing golf with his father and grandfather as his biggest thrill in golf. Lists his dad and late grandfather Ed as his heroes. Non-golf-related jobs held include valet parker and busboy. Has also been a notary public for a mortgage company. Credits his fiancée and personal trainer, Sandra Miguel, for getting him the strength and stamina to endure the rigors of professional golf.

NATIONWIDE TOUR SUMMARY:

BEST NATIONWIDE TOUR CAREER FINISH: T30—2004 Samsung Canadian PGA Championship.

MONEY & POSITION:

2004 — 8,724 — 201

NATIONWIDE TOUR CAREER LOW ROUND: 64–2004 Mark Christopher Charity Classic/2

NATIONWIDE TOUR CAREER SUMMARY: Tournaments Entered—15; in money—5; Top-10 finishes—0

NATIONWIDE TOUR CAREER EARNINGS: \$8,724

C

CARMICHAEL, Craig

FULL NAME: Craig Alan Carmichael BIRTHDATE: March 3, 1971 BIRTHPLACE: Singapore RESIDENCE: Canberra, Australia HEIGHT: 6-0 WEIGHT: 215 FAMILY: Wife, Jayne; Stacey (4/29/96) SPECIAL INTERESTS: Cars, computers TURNED PROFESSIONAL: 1995 OTHER INFORMATION: Made the cut in 11 of 21 starts during his rookie season on the 2005 Nationwide Tour, with two top-10 finishes. Ended the year No. 89 on the money list, with \$53,895. Finished 9-under-par 279 at the ING New Zealand PGA Championship for a T8,



representing his first career top-10 outing. Topped that finish with a T7 at the Gila River Golf Classic. Opened with identical 2-under 70s in the first three rounds, followed by a 7-under 65 in the final round. Finished T11 at the 2003 Jacob's Creek Open in one of his three made cuts (out of four career starts) on the Nationwide Tour prior to 2005. Member of the Australasian Tour from 1997-2004. Had wrist reconstruction following his victory at the 2002 Victorian PGA Championship on the Australasian Tour. Still lists coming back from that surgery to play again as his biggest thrill in golf. Other victory on the Australasian Tour came at the 2003 New South Wales Open. Lists Jack Nicklaus among his heroes. Non golf-related jobs held include bus driver and courier. Was 12 when he got his start in golf from his dad.

NATIONWIDE TOUR SUMMARY:

BEST NATIONWIDE TOUR CAREER FINISH: T7—2005 Gila River Golf Classic. **MONEY & POSITION:**

2003 — 15,235 — 169 2004 — 5,063 — 237 2005 — 53,895 — 89

BEST 2005 NATIONWIDE TOUR FINISHES: T7—Gila River Golf Classic; T8—ING New Zealand PGA Championship.

NATIONWIDE TOUR CAREER LOW ROUND: 64–2005 Xerox Classic/2

2005 NATIONWIDE TOUR SUMMARY: Tournaments Entered—21; in money—11; Top-10 finishes—2

NATIONWIDE TOUR CAREER SUMMARY: Tournaments Entered—25; in money—14; Top-10 finishes—2

NATIONWIDE TOUR CAREER EARNINGS: \$74,193

CARON, Jason (CARE-un)

FULL NAME: Jason Russell Caron BIRTHDATE: July 25, 1972 BIRTHPLACE: Hyannis, MA RESIDENCE: Jupiter, FL HEIGHT: 5-11 WEIGHT: 170 FAMILY: Single EDUCATION: Charleston Southern University (1994, Business Management) SPECIAL INTERESTS: Movies, fishing, hunting TURNED PROFESSIONAL: 1994 OTHER INFORMATION: Member of the Nationwide Tour in 2001-02 and 2004-05. Member of the PGA TOUR in 2000 and 2003. Made the cut in nine of 24 starts on the 2005 Nationwide Tour, with four top-25 fin-



ishes. Concluded the year No. 100 on the money list, with \$44,132. A T9 at the Mark Christopher Charity Classic was his only top-10 finish of the year. Made the cut in 18 of 27 appearances on the 2004 Nationwide Tour, including 12 top-25 finishes. Ended the year No. 28 on the official money list, with \$177,629. Started the season with a T4 at the inaugural BellSouth Panama Championship. Had season-best T3 finish at the Reese's Cup Classic, just two shots out of a playoff between Ben Bates and Paul Gow. Matched that T3 in the Nationwide Tour Championship, finishing four shots behind champion Nick Watney. Made the cut in nine of 29 events on the 2003 PGA TOUR. Only top-25 of the season was a T15 at the AT&T Pebble Beach National Pro-Am, his first event of the year. Finished No. 20 on the 2002 Nationwide Tour money list, with \$155,044. Consistent throughout the year, mak-

ing 17 of 22 cuts and finishing in the top 10 six times. Best showing was a runner-up finish to Monday qualifier Jace Bugg at the Arkansas Classic. Shot a final-round, bogey-free, 4under-par 68 to finish just one stroke behind Bugg. Qualified for the 2002 U.S. Open, finishing T30 after firing rounds of 75-72-72-73. Picked up a check for \$35,639 for his efforts. Rookie on the Nationwide Tour in 2001, making the cut in 17 of 26 events, with four top-10 finishes. Carded a final-round 64 to come from four strokes off the pace and post a 23-under par total at the Gila River Classic. Joined Ben Crane and Bo Van Pelt in a playoff for the title but was eliminated on the second extra hole of the playoff, which was won by Crane four holes later. Had 17 eagles during the 2001 season to rank No. 1 on the Nationwide Tour. Recorded one top-20 finish during his rookie season on the 2000 PGA TOUR, a T19 at the 2000 Honda Classic. Qualified by finishing T37 at the 1999 PGA TOUR National Qualifying Tournament. Won three events in seven weeks on the 1999 Hooters Tour to finish third on that Tour's money list. Began playing golf at age eight.

NATIONWIDE TOUR SUMMARY:

BEST NATIONWIDE TOUR CAREER FINISHES: 2—2002 Arkansas Classic, T2—2001 Gila River Classic at Wild Horse Pass Development.

MONEY & POSITION:

1999 —	0	2001 —	116,147 -	— 38	2004 —	177,629 — 28
2000 —	0	2002 —	155.044 -	— 20	2005 —	44,132 — 100

BEST 2005 NATIONWIDE TOUR FINISH: T9—Mark Christopher Charity Classic.

NATIONWIDE TOUR CAREER LOW ROUND: 64-4 times, most recent 2005 Permian Basin Charity Golf Classic/2

2005 NATIONWIDE TOUR SUMMARY: Tournaments Entered—24; in money—9; Top-10 finishes—1

NATIONWIDE TOUR CAREER SUMMARY: Tournaments Entered—102; in money-61; Top-10 finishes—16

NATIONWIDE TOUR CAREER EARNINGS: \$492,951

PGA TOUR SUMMARY:

BEST PGA TOUR CAREER FINISH: T15—2003 AT&T Pebble Beach National Pro-Am. **MONEY & POSITION:**

2000 — 87,110 — 200 2002 — 35,639 2003 — 172,292 — 182 2004 — 0

PGA TOUR CAREER SUMMARY: Tournaments Entered—60; in money—20; Top-10

PGA TOUR CAREER EARNINGS: \$295,040

CARTER, Tom

FULL NAME: Tom Charles Carter BIRTHDATE: January 20, 1968 BIRTHPLACE: Abington, PA RESIDENCE: Palm Beach Gardens, FL HEIGHT: 5-11 WEIGHT: 190 FAMILY: Single EDUCATION: Temple University (1992, Business Administration) SPECIAL INTERESTS: Sports, movies TURNED PROFESSIONAL: 1992 OTHER INFORMA-**TION:** Member of the Nationwide Tour in 2001-03 and 2005. Member of the PGA TOUR for part of 2003 season and all of 2004. Made the cut in nine of 24 starts last season. Claimed his first top-10 finish of the sea-



son with a T10 at the Alberta Classic. It was his first venture inside the top 10 since winning the final leg of the three-win promotion during the 2003 season, which, ironically, came at the Alberta Classic. Finished the 2004 PGA TOUR season, with a career-best T13 at the Chrysler Classic, one of three top-25 finishes. Concluded the season No. 158 on the money list. Sixth player in Nationwide Tour history to earn an immediate promotion to the PGA TOUR based on victories at the 2003 Samsung Canadian PGA Championship, Price Cutter Charity Championship and Alberta Calgary Classic. Finished third on the 2003 final Nationwide Tour money list, with \$360,990. Made cut in just four of first 12 events, then won three times in last 10 events. Broke through for first win on Tour at the Samsung Canadian PGA Championship. Finished regulation tied with Jason Bohn at 9-under-par 275 and then won on the first playoff hole with a par. Had missed the previous eight cuts heading into the tournament. Fired four rounds in the 60s on way to winning the Price Cutter Charity Championship. Finished at 21under-par 267, one shot ahead of Doug LaBelle II and Roland Thatcher. Four rounds in the 60s, including a third-round 62, at The Links of Glen Eagles gave him a five-stroke win over Nick Cassini in the inaugural Alberta Calgary Classic and a promotion to the TOUR. The win gave him a sweep of the two Tour events north of the border. Had similar start on PGA TOUR, missing first six cuts, but made last two, including a career-best T12 in the FUNAI Classic at the Walt Disney World Resort. Finished No. 43 on the 2002 Nationwide Tour money list, with \$104,997. Posted 10 top-25 finishes and four top-10s, while participating in all 28 tournaments. Made the cut in 16 of 25 events, with five top-10 finishes during his rookie season on the 2001 Nationwide Tour. Closed the season with a T2 at the Tour Championship, his previous-bestcareer finish. Finished the season No. 1 on Tour in Driving Distance (312.0). Driving Distance mark was then an all-time record for any of the three Tours. Finished first on the South Florida Tour money list in 2000 with four victories. Finished third on the Golden Bear Tour money list that year with two wins. Winner of nine collegiate tournaments. Garnered all-state honors for both tennis and basketball in high school. Grandfather taught him the game at age 10.

NATIONWIDE TOUR SUMMARY:

NATIONWIDE TOUR VICTORIES (3): 2003 Samsung Canadian PGA Championship, Price Cutter Charity Championship, Alberta Calgary Classic.

MONEY & POSITION:

```
2001 — 149,576 — 22 2003 — 360,990 — 3
2002 — 104,997 — 43 2005 — 40,571 — 107
1993 —
1996 —
                855 — 219
```

BEST 2005 NATIONWIDE TOUR FINISHES: T9—Mark Christopher Charity Classic; T10—Alberta Classic.

NATIONWIDE TOUR CAREER LOW ROUND: 62–2003 Alberta Calgary Classic/3

2005 NATIONWIDE TOUR SUMMARY: Tournaments Entered—24; in money—9; Top-

NATIONWIDE TOUR CAREER SUMMARY: Tournaments Entered—101; in money— 53; Top-10 finishes—18

NATIONWIDE TOUR CAREER EARNINGS: \$656,989

PGA TOUR SUMMARY:

BEST PGA TOUR CAREER FINISH: T12-2003 FUNAI Classic at Walt Disney World

MONEY & POSITION:

2003 — 105,143 — 206 2004 — 395,780 — 158 1993 — 1998 —

PGA TOUR CAREER SUMMARY: Tournaments Entered—45; in money—22; Top-10 finishes-0

PGA TOUR CAREER EARNINGS: \$500,923

CASEY, Paul

FULL NAME: Paul Alexander Casey BIRTHDATE: July 21, 1977 BIRTHPLACE: Cheltenham, England RESIDENCE: Scottsdale, AZ; Weybridge, England HEIGHT: 5-10 WEIGHT: 180 FAMILY: Single EDUCATION: Arizona State University SPECIAL INTERESTS: Good food, music TURNED PROFESSIONAL: 2000 OTHER INFORMA-**TION:** Won for the fourth time on the European Tour with March 2005 victory in China at the TCL Classic, where he beat Paul McGinley in a



playoff. Helped him finish 39th on The European Tour Order of Merit. As a member of the PGA TOUR, his best finish in 10 starts was a T16 at the Ford Championship at Doral. Won four points in the 2005 Seve Trophy after being picked by Colin Montgomerie and a captain's pick. Joined the PGA TOUR in late April 2004 as a Special Temporary Member and earned privileges for the 2005 season via making the 2004 European Ryder Cup team. In first start at THE PLAYERS Championship in 2004, finished T10 to lead the 17 first-time participants. Finished T6 at the 2004 Masters in first appearance. Entered final round one back of co-leaders Chris DiMarco and Phil Mickelson, but shot 74. Shared the first-round lead with Thomas Levet (5-under 66) at the British Open in Scotland before finishing T20. Went 1-1 in the Europeans' Ryder Cup victory. Teamed with Luke Donald to win the 2004 WGC-World Cup in Spain in mid-November. Began the 2003 season quickly with two victories, the first in the ANZ Championship at New South Wales GC in Sydney, where he carded a final-round 71 to finish with 45 points under the Modified Stableford system, the second in the final Benson and Hedges International Open at the De Vere Belfry where he won by four shots. Finishing 22nd on the Volvo Order of Merit helped him win the 2001 Sir Henry Cotton Rookie of the Year and followed that with a 46th-place finish in 2002. Coached by Peter Kostis, his amateur highlight came when he was one of the stalwarts of Great Britain and Ireland's Walker Cup victory at Narin in 1999, becoming one of only three players in 77 years to record four victories without a defeat. He won the English Amateur and the Pac-10 Championship while playing for Arizona State back to back in 1999-2000. Victory in the 2000 Pac-10 Championships broke the scoring record held by Tiger Woods (18-under par), with a 23-under-par 265. By winning he became the first player to win three successive Pac-10 Championships. Other records he has broken include the scoring average for the Arizona State, previously held by Phil Mickelson. Web site is paul-casey.com.

NATIONWIDE TOUR SUMMARY:

MONEY & POSITION:

NATIONWIDE TOUR CAREER LOW ROUND: 74-2001 Monterrey Open/1

NATIONWIDE TOUR CAREER SUMMARY: Tournaments Entered—1; in money—0; Top-10 finishes-0

PGA TOUR SUMMARY:

BEST PGA TOUR CAREER FINISH: T6-2004 Masters Tournament.

MONEY & POSITION:

2003 — 136,700 2004 — 517,939 2001 — 2002 — 2005 — 195,193 — 197 55,921

BEST 2005 PGA TOUR FINISHES: T16—Ford Championship at Doral; T19—WGC-NEC Invitational

2005 PGA TOUR SUMMARY: Tournaments Entered—10; in money—4; Top-10 finishes—0 **PGA TOUR CAREER SUMMARY:** Tournaments Entered—40; in money—21; Top-10 finishes—4

PGA TOUR CAREER EARNINGS: \$914,333

CASSINI, Nick

FULL NAME: Nicholas Cassini BIRTHDATE: September 29, 1978 BIRTHPLACE: Malaga, Spain RESIDENCE: Atlanta, GA; plays out of GC of Georgia (Alpharetta, GA) HEIGHT: 6-0 WEIGHT: 190 FAMILY: Wife, Beth EDUCATION: University of Georgia (2001, Consumer Economics) SPECIAL INTERESTS: Traveling, reading TURNED PROFESSIONAL: 2001 OTHER INFORMATION: Member of the Nationwide Tour the past three seasons. Wrapped up the 2005 Nationwide Tour campaign No. 68 on the money list, with \$76,968.



Made the cut in 14 of 26 starts, with his only top-10 of the season coming in his 15th start, finishing T3 at the Canadian PGA Championship. Completed the tournament at 14-under-par 274, five shots behind tournament winner Jon Mills. After opening with an even-par 72, came back strong with three rounds in the 60s (68-67-67). Made the cut in 13 of 24 starts on the 2004 Nationwide Tour, including four top-25 finishes. Finished the season No. 47 on the official money list, with \$123,953. Fired four rounds in the 60s (66-69-67-68) to finish 18-under-par 270 at the inaugural Pete Dye West Virginia Classic, five strokes behind winner D.A. Points. The solo-second-place finish was good for \$64,800. Other top-10 performances came at the Northeast Pennsylvania Classic (T7) and the Albertsons Boise Open (T10). Made the cut in eight of 10 starts on the 2003 Nationwide Tour. Finished the year No. 57 on the money list, with \$84,552 despite limited starts. Started the season with three top-10 finishes in his first four events. Best finish came at the Alberta Calgary Classic, where he shot 70-67-65-66 to finish 12-under-par 268, five shots behind tournament winner Tom Carter. Collected a career-best \$48,600. Has missed the cut in all five career PGA TOUR starts. Selected 2001 Southeastern Conference Player of the Year during his senior season at the University of Georgia. Winner of the 2001 Schenkel/EZ-Go Invitational. Earned first-team All-American honors in 2001 and second-team recognition in 2000. Two-time Palmer Cup member, representing the U.S. In 2000, posted a 2-1-1 record. Went 3-0-1 in 2001 to help the U.S. roll to an 18-6 victory over the Great Britain and Ireland team. Also played on the 2001 U.S. Walker Cup. Winner of the 2001 Porter Cup. Won the 1997 Western Junior. A member of the 1996 U.S. World Junior team. Four-year captain at Riverwood High School. 1995 AAA state champion. All-State selection in 1995 and 1996. Born in Malaga, Špain, and grew up in Florence, Italy. Father, Igor, was a tennis letterman at the University of Georgia and former pro who competed at Wimbledon, the U.S. Open, French Open and Davis Cup. Father became a front-page columnist for the Hearst newspaper chain and wrote under the name "Cholly Knickerbocker." Columns were syndicated in 150 papers in the United States, with an estimated worldwide readership of 20 million. Uncle is fashion designer Oleg Cassini. Cites playing in the 2001 Walker Cup with his family watching as his biggest thrill in golf. Names his dad as his hero.

NATIONWIDE TOUR SUMMARY:

BEST NATIONWIDE TOUR CAREER FINISHES: 2—2003 Alberta Calgary Classic, 2004 Pete Dye West Virginia Classic.

MONEY & POSITION:

2003 — 84,552 — 57 2004 — 123,953 — 47 2005 — 76,968 — 68

BEST 2005 NATIONWIDE TOUR FINISH: T3—2004 Canadian PGA Championship.

NATIONWIDE TOUR CAREER LOW ROUND: 64–2004 Henrico County Open/2

2005 NATIONWIDE TOUR SUMMARY: Tournaments Entered—26; in money—14; Top-10 finishes—1

NATIONWIDE TOUR CAREER SUMMARY: Tournaments Entered—60; in money—35; Top-10 finishes—7

NATIONWIDE TOUR CAREER EARNINGS: \$285,473

PGA TOUR SUMMARY:

MONEY & POSITION:

2001 — 0 2002 — 0 2004 — 0

PGA TOUR CAREER SUMMARY: Tournaments Entered—5; in money—0; Top-10 finishes—0

CELUSTA, Nathan (suh-L00-stuh)

FULL NAME: Nathan Celusta BIRTHDATE: November 1, 1976 BIRTHPLACE: West Covina, CA RESIDENCE: Ventura, CA; plays out of Saticoy CC (Somis, CA) HEIGHT: 6-0 WEIGHT: 180 FAMILY: Single EDUCATION: University of California-San Diego (1999, Economics) SPECIAL INTERESTS: Poker, reading, hiking TURNED PROFESSIONAL: 1999 OTHER INFORMATION: Will be playing his rookie season on the 2006 Nationwide Tour. Has never played on either the PGA TOUR or Nationwide Tour. Seven-time winner on the Golden



State Tour from 2001-05. Also played on the Tight Lies Tour (2003), Gateway Tour (2004) and the A.G. Spanos Tour (2004-05). All-Conference baseball player for College of the Canyons.

Received a set of clubs for Christmas at the age of 19. Took the game up a year later when he suffered a baseball injury. Owner of two pitbulls. Is a vegetarian. Childhood friend of Los Angeles Dodgers' pitcher Jeff Weaver.

CHEESMAN, Barry

FULL NAME: Barry Glenn Cheesman BIRTHDATE: August 29, 1959 BIRTHPLACE: Galesburg, IL RESIDENCE: Sarasota, FL HEIGHT: 6-1 WEIGHT: 230 FAMILY: Wife, Kerry, Aaron (9/25/81) SPECIAL INTERESTS: Family, baseball TURNED PROFESSIONAL: 1986 OTHER INFORMATION: Member of the Nationwide Tour in 1990 1997 and 2001-05. Member of the PGA TOUR in 1988-89, 1991-93 and 1998-2000. Made the cut in 11 of 21 events on the 2005 Nationwide Tour, with a T15 at the Xerox Classic his best finish. Had a hole-in-one



on No. 13 during the first round of the Lake Erie Charity Classic. Made the cut in 10 of 25 touraments in 2004, including six top-25 finishes. Wrapped up the season No. 63 on the official money list, with \$95,845. Finished a season-best T2 at the Oregon Classic, with a 10under-par 278, three strokes behind champion Jeff Quinney. Only other top-10 performance was a T8 at the New Zealand PGA Championship. Made the cut in 11 of 24 events on the 2003 Nationwide Tour. Finished the year No. 100 on the money list, with \$39,156. Had three top-25 finishes, including a season-best T11 at the final full-field event of the season, the Miccosukee Championship. Recorded two aces during the 2003 Nationwide Tour season, one on No. 3 in the third round of the Virginia Beach Open and another on No. 12 during the first round of the Oregon Classic. Had two starts on the 2003 PGA TOUR, including a T18 at the B.C. Open. Finished No. 24 on the final money list in 2002, with \$144,948. Made the cut in 15 of 25 tournaments, including seven top-25 finishes. Posted four top-10 finishes, including T2 at the Albertsons Boise Open, third at the Bank of America Monterey Peninsula Classic, T7 at the LaSalle Bank Open and T9 at the Omaha Classic. Posted career-best six top-25 finishes and made 13 cuts in 35 appearances on 2000 PGA TOUR, with a T13 at the Greater Greensboro Chrysler Classic his best finish. Career-best round of 63 came in first round of Byron Nelson Classic. In 1998, among the top 125 on the PGA TOUR money list for the first time since turning professional in 1986. Had a career-best third-place finish at Michelob Championship, where he shot 69-68-69-66 for solo third. Won 1997 Hershey Open and had six other top-10 finishes en route to sixth-place finish on Nationwide Tour money list. Winner of the 1990 Quail Hollow Open and the 1986 Florida State Amateur Championship. Played professional baseball as a minor-league catcher in three different organizations. Son, Aaron, is in the Philadelphia Phillies' organization.

NATIONWIDE TOUR SUMMARY:

NATIONWIDE TOUR VICTORIES (2): 1990 Quail Hollow Open. 1997 Hershey Open. MONEY & POSITION:

4000	44000 40	1007 100 000 0	0001 05015 00
1990 —	44,068 — 13	1997 — 120,033 — 6	2004 — 95,845 — 63
1991 —	1 600 — 192	2001 — 15.715 — 153	2005 — 36 261 — 113
			2000 00,201 110
1992 —	7,193 — 121	2002 — 144,948 — 24	
1994 —	Λ	2003 — 39 156 — 100	

BEST 2005 NATIONWIDE TOUR FINISHES: T15—Xerox Classic; T17—Oregon Classic.

NATIONWIDE TOUR CAREER LOW ROUND: 63–1997 Monterrey Open/3

2005 NATIONWIDE TOUR SUMMARY: Tournaments Entered—21; in money—11; Top-10 finishes—0

NATIONWIDE TOUR CAREER SUMMARY: Tournaments Entered—165; in money—94; Top-10 finishes—18

NATIONWIDE TOUR CAREER EARNINGS: \$504,818

PGA TOUR SUMMARY:

 $\textbf{BEST PGA TOUR CAREER FINISH: } 3-\!\!-\!1998 \ \text{Michelob Championship at Kingsmill}.$

MONEY & POSITION:

1988 —	26,476 — 183	1993 — 66,748 — 168	2000 — 277,918 — 141
1989 —	11,155 — 207	1994 — 0	2001 — 109,635 — 195
1990 —	0	1995 — 1,960 — 352	2002 — 4,263
1991 —	25,156 — 200	1998 — 310,535 — 100	2003 — 32,910
1992 —	722 — 312	1999 — 417 728 — 95	

PGA TOUR CAREER SUMMARY: Tournaments Entered—220; in money—82; Top-10 finishes—7

PGA TOUR CAREER EARNINGS: \$1,285,205

CHRISTENSEN, Dave

FULL NAME: Dave Adam Christensen BIRTHDATE: August 27, 1976 BIRTHPLACE: St. Paul, MN RESIDENCE: Denver, CO HEIGHT: 5-8 WEIGHT: 150 FAMILY: Wife, Missy EDUCATION: East Tennessee State University (2000, Management) SPECIAL INTERESTS: Fishing, hockey TURNED PROFESSIONAL: 2000 OTHER INFORMATION: Member of the Nationwide Tour in 2004-05. Finished the 2005 Nationwide Tour season No. 66 on the money list, with \$79,838. Made the cut in 15 of 25 starts, with two top-10 finishes. Claimed his



first top-10 of the season in his 11th start, finishing T5 at the Knoxville Open presented by

Food City. Finished three strokes behind champion Kim Felton after recording a four-day total of 8-under-par 280. Collected \$18,050 for his efforts. Also finished T5 at the Envirocare Utah Classic. Made the cut in 13 of 26 starts during his rookie season in 2004. Tallied six top-25 finishes. Ranked No. 56 on the final money list, with \$105,870. Had four top-10 finishes on the season, with all four coming in consecutive starts. After finishing T8 at the Reese's Cup Classic and T10 at the Scholarship America Showdown, fired rounds of 69-70-68-69 to finish 12-under-par 276 at the Samsung Canadian PGA Championship, a distant seven strokes behind winner Charles Warren. His T2 was worth \$39,600. Recorded one of five double eagles of the season in the second round at Samsung Canadian PGA Championship with a driver and 3-iron from 234 yards. Turned in his last top-10 showing the next week, a T5 at the Preferred Health Systems Wichita Open. Finished T16 at the 2003 Alberta Calgary Classic, his sole made cut in three career appearances on the Nationwide Tour prior to 2004. Finished T66 at the 2002 Bell Canadian Open, his only made cut in two PGA TOUR career appearances. Has four runner-up finishes on the Canadian Tour, most recently at the 2002 Bay Mills Open. Three of his second-place performances came in his first four events during his rookie year in 2001. Finished in the top 20 on the Canadian Tour Order of Merit from 2001-03, including a career-best No. 9 in 2001. Won two events on the DP Tour. Also played on the Dakota Tour. Winner of the 1997 Minnesota Amateur Championship. Two-time NCAA All-American. Got his start in golf from his dad. Lists Jack Nicklaus as his hero.

NATIONWIDE TOUR SUMMARY:

BEST NATIONWIDE TOUR CAREER FINISH: T2-2004 Samsung Canadian PGA Championship.

MONEY & POSITION:

0 2004 — 105,870 — 56 4,950 — 236 2005 — 79,838 — 66

BEST 2005 NATIONWIDE TOUR FINISHES: T5—Knoxville Open, Envirocare Utah

NATIONWIDE TOUR CAREER LOW ROUND: 65-2005 Xerox Classic/4

2005 NATIONWIDE TOUR SUMMARY: Tournaments Entered—25; in money—15; Top-10 finishes-2

NATIONWIDE TOUR CAREER SUMMARY: Tournaments Entered—54; in money—29; Top-10 finishes—6

NATIONWIDE TOUR CAREER EARNINGS: \$190.658

PGA TOUR SUMMARY:

BEST PGA TOUR CAREER FINISH: T66-2002 Bell Canadian Open.

MONEY & POSITION:

2002 — 8,080

PGA TOUR CAREER SUMMARY: Tournaments Entered—2; in money—1; Top-10 fin-

PGA TOUR CAREER EARNINGS: \$8,080

CHRISTIAN, Gary

FULL NAME: Gary John Christian BIRTHDATE: August 7, 1971 BIRTHPLACE: Carshalton, England RESIDENCE: Chelsea, AL; plays out of Inverness CC (Birmingham, AL) HEIGHT: 5-8 WEIGHT: 165 FAMILY: Wife, Kimberly, Nicholas John (3/8/04) EDUCATION: Auburn University (1995, Mass Communications) SPECIAL INTER-ESTS: Soccer, gardening, family TURNED PROFESSIONAL: 1997 OTHER INFORMATION: Member of the Nationwide Tour in 1999, making the cut in 11 of 24 starts and tallying four top-25 finishes.



Career-best T13 came at the Inland Empire Ópen. Has played on several mini-tours over the years, including posting more than 30 victories on the Dakotas Tour, All-Star Emerald Coast Tour, DP Tour, Tear Drop Tour and the Tight Lies Tour, to name a few. Got his start in golf from his dad at the age of three. Biggest thrill in golf is pulling off a shot he has practiced previously. Lists Gary Player, Tom Watson and his parents as his heroes. Was on the television show "The Weakest Link" in 2001. Non-golf-related jobs held include knife salesman. Also served as a professor in 2005 at Johnson & Wales University.

NATIONWIDE TOUR SUMMARY:

BEST NATIONWIDE TOUR CAREER FINISH: T13—1999 Inland Empire Open.

MONEY & POSITION:

1999 — 17,962 — 99 2001 —

NATIONWIDE TOUR CAREER LOW ROUND: 64-1999 Fort Smith Classic/1

NATIONWIDE TOUR CAREER SUMMARY: Tournaments Entered—26; in money—11; Top-10 finishes—0

NATIONWIDE TOUR CAREER EARNINGS: \$17,962

CLAXTON, Paul

FULL NAME: Paul Malcolm Claxton BIRTHDATE: February 9, 1968 BIRTHPLACE: Vidalia, GA RESIDENCE: Sea Island, GA; plays out of Sea Island GC HEIGHT: 6-0 WEIGHT: 150 FAMILY: Wife, Paula; Parker (3/15/04) EDUCATION: University of Georgia (1992, Business) SPECIAL INTERESTS: Football, basketball, tennis TURNED PRO-FESSIONAL: 1993 OTHER INFORMATION: Member of the PGA TOUR in 1997, 2002 and 2005. Member of the Nationwide Tour in 1995-96, 1998-2001 and 2003-04. Made the cut in 11 of 29 starts on



the PGA TOUR in 2005, finishing No. 183 on the money list, with \$269,701. Posted a T15 at the Valero Texas Open for the best of three top-25 finishes. In eight full seasons on the Nationwide Tour, has never finished below 61st on the money list. Finished 61st on the Nationwide Tour money list in 2004, with \$98,269. Made the cut in 22 of 28 starts, including two top-10 finishes. T8 at The Reese's Cup Classic was his best showing. Just missed making the Tour Championship, finishing \$250 behind No. 60 Steven Alker. Finished 27th on 2003 Nationwide Tour money list, with four top-10s. Among his top finishes was a season-best T2 at The Reese's Cup Classic. In 2002, logged two top-25s and finished 184th on the PGA TOUR money list. Made the cut in 13 of 29 tournaments and finished in the top 25 twice, including T25 at the B.C. Open and T23 at the Reno-Tahoe Open. Won first Nationwide Tour title of his career at the 2001 Louisiana Open. Finished 17-under-par 271 to collect the \$81,000 first-place prize. That victory helped him finish a career-best 17th on the final money list, with \$158,920. Two-time All-American selection at the University of Georgia. Won five college tournaments, including the Gator Invitational twice. Won the 1990 Cardinal Amateur. 1990 Sunnehanna Amateur Champion. Winner of the 1992 Georgia State Amateur Championship.

NATIONWIDE TOUR SUMMARY:

NATIONWIDE TOUR VICTORIES (1): 2001 Louisiana Open.

MONEY & POSITION-

1994 —	753 — 236	1998 —	42,296 —	55	2002 —	2,250 —	262
1995 —	56,159 — 39	1999 —	65,678 —	40	2003 —	171,594 —	27
1996 —	42,947 — 48	2000 —	137,788 —	33	2004 —	98,269 —	61
1997 —	1.764 — 198	2001 —	158.920 —	17			

NATIONWIDE TOUR CAREER LOW ROUND: 64-2000 Fort Smith Classic/3

NATIONWIDE TOUR CAREER SUMMARY: Tournaments Entered—230; in money— 155: Top-10 finishes—21

NATIONWIDE TOUR CAREER EARNINGS: \$778,417

PGA TOUR SUMMARY:

BEST PGA TOUR CAREER FINISH: 12—1997 CVS Charity Classic.

MONEY & POSITION:

1997 — 79,118 — 177 1998 — 0 2002 — 156,696 — 184 2005 — 269,701 — 183

BEST 2005 PGA TOUR FINISHES: T15—Valero Texas Open; T22—Buick Open; T23—

2005 PGA TOUR SUMMARY: Tournaments Entered—29; in money—11; Top-10 finishes--0

PGA TOUR CAREER SUMMARY: Tournaments Entered—82; in money—34; Top-10 finishes—0

PGA TOUR CAREER EARNINGS: \$505,514

COCERES, Jose (coh-SEAR-us)

FULL NAME: Jose Eusebio Coceres BIRTHDATE: August 14, 1963 BIRTHPLACE: Chaco, Argentina RESIDENCE: Buenos Aires, Argentina HEIGHT: 5-11 WEIGHT: 170 FAMILY: Wife, Monica; Maria Belen (1992), Marcos Jose (1995), Maria Jose SPECIAL INTERESTS: All sports, soccer TURNED PROFESSIONAL: 1986 OTHER INFORMATION: Finished out of the top 150 (No. 182) on the 2005 PGA TOUR for the third time in last four years, while posting three top 25s. In 2004, finished among the top 125 for the first time



since earning two wins in 2001. Solo third at 2004 John Deere Classic was best finish since winning the 2002 National Car Rental Golf Classic at Walt Disney World Resort. On track through 54 holes to win in wire-to-wire fashion, but a double bogey on the eighth hole in the final round dropped him from the lead. Had inconsistent season in 2003, continuing to battle back from broken arm. Limited to 16 events in 2002 due to a broken bone in right arm suffered in pickup soccer game in native Argentina. Did not play first tournament until early April at BellSouth Classic. Recorded lone top-10 of the season at the 2002 PGA Championship in August, a T10, his best career finish in a major championship. In 2001, became the first Argentine to win on TOUR since Roberto De Vicenzo at the 1968 Houston Champions Invitational. One of nine players to claim multiple victories en route to finishing 34th in earnings in only 19 starts. Made par on the fifth playoff hole to defeat Billy Mayfair at the WORLDCOM CLASSIC. Two playoff holes were contested Sunday before darkness forced a postponement until Monday. Saved par from greenside bunker on fourth playoff hole, No 17, before a dramatic recovery for par from the marsh alongside the closing lighthouse hole at Harbour Town GL. Speaks little English and held a hand-made pillowcase that

said, "For my family and my friends and for all the Argentineans, a million thanks." Became first international player to win the National Car Rental Golf Classic at Disney World Resort, defeating Davis Love III by one. Has eight international victories, including two on the European Tour—the 2000 Dubai Classic and the 1994 Heineken Open Catalonia in Europe. Voted highest sporting award, "The Olympian," in native Argentina in 2002, only the third golfer to receive the award. One of 11 children and an ex-caddie who taught himself the game. Used to sleep five or six to a bed in family's two-bedroom home. Four brothers also are professionals. Took up game when one brother cut branches off tree and fashioned golf club. Started playing by hitting rocks. Makes it a point to walk to a religious shrine near his hometown after every victory. Brother Roberto is a Nationwide Tour member this year.

PGA TOUR SUMMARY

PGA TOUR VICTORIES (2): 2001 WORLDCOM CLASSIC - The Heritage of Golf, National Car Rental Golf Classic Disney.

MONEY & POSITION:

1995 —	6,380 — 288	2000 — 21,256	2003 — 337,682 — 153
1996 —	0	2001 —1,502,888 — 34	2004 — 779,196 — 106
1997 —	11 812 — 261	2002 — 286 552 — 157	2005 — 269 705 — 182

BEST 2005 PGA TOUR FINISHES: T13—Nissan Open; T16—Ford Championship at Doral: T17—FedEx St. Jude Classic.

2005 PGA TOUR SUMMARY: Tournaments Entered—22; in money—7; Top-10 finishes—0

PGA TOUR CAREER SUMMARY: Tournaments Entered—104; in money—57; Top-10 finishes—6

PGA TOUR CAREER EARNINGS: \$3,215,472

COLES, Gavin

FULL NAME: Gavin James Coles BIRTHDATE: October 19, 1968 BIRTHPLACE: Bathurst, New South Wales, Australia RESIDENCE: Bathurst, New South Wales, Australia HEIGHT: 5-4 WEIGHT: 155 FAMILY: Wife, Robyn; Bradley (9/1/96), Matthew (4/3/99), SPECIAL INTERESTS: Family, social rounds of golf with his mates TURNED PROFESSIONAL: 1992 OTHER INFORMATION: Member of the Nationwide Tour in 2002 and 2004 and the PGA TOUR in 2003 and 2005. Finished outside top 125 in 2005 in second go-around on PGA



TOUR, but will receive a Minor Medical Extension due to rib injury suffered at the John Deere Classic. Missed the better part of two months (July-August) and will have five tournaments to earn \$267,213 and match the \$626,736 winnings of 2005's No. 125 (Nick Price). If he does so, will play out of the Major Medical Extension category for the remainder of the season. Held a share of the 36- and 54-hole leads at the 2005 Shell Houston Open after opening 65-69-71. Paired with co-leader Vijay Singh in the final round, posted a 3-over-par 75 to fall to T7. Leader or co-leader for first 10 holes on Sunday, but double bogey-6 on No. 11 dashed title hopes. Earned career-best \$140,417 for first top-10 of PGA TOUR career. Finished 20th on the 2004 Nationwide Tour money list to earn TOUR card for 2005. Won the New Zealand PGA Championship, where his 6-under 282 equaled the highest winning total of the season and was good for a three-stroke win over Bradley Hughes, Brendan Jones and Bill Lunde. A T4 at the Lake Erie Charity Classic was his only other top 10 of the season. Best finish of rookie season on TOUR in 2003 was a T56 at The INTERNATIONAL. Finished 13th on the 2002 Nationwide Tour money list, with \$189,745. Won the season's first event, the Jacob's Creek Open Championship, by two strokes over Bryce Molder. The victory was his first after seven years as a professional, spent mostly on the PGA TOUR of Australasia.

NATIONWIDE TOUR SUMMARY:

NATIONWIDE TOUR VICTORIES (2): 2002 Jacob's Creek Open Championship. 2004 New Zealand PGA Championship.

MONEY & POSITION:

2002 — 189,745 — 13 2003 — 5,910 — 222 2004 — 198,683 — 20

NATIONWIDE TOUR CAREER LOW ROUND: 63—2004 Price Cutter Charity Championship/1

NATIONWIDE TOUR CAREER SUMMARY: Tournaments Entered—50; in money—25; Top-10 finishes—6

NATIONWIDE TOUR CAREER EARNINGS: \$394,338

PGA TOUR SUMMARY:

BEST PGA TOUR CAREER FINISH: T7—2005 Shell Houston Open.

MONEY & POSITION:

2003 — 55,350 — 226 2005 — 359,523 — 169 **BEST 2005 PGA TOUR FINISH:** T7—Shell Houston Open.

2005 PGA TOUR SUMMARY: Tournaments Entered—22; in money—13; Top-10 finishes—1

PGA TOUR CAREER SUMMARY: Tournaments Entered—50; in money—20; Top-10 finishes—1

PGA TOUR CAREER EARNINGS: \$414.873

COLLINS. Steve

FULL NAME: Steve Collins BIRTHDATE: December 17, 1971 BIRTHPLACE: Newcastle, England RESIDENCE: Perth, Australia HEIGHT: 6-0 WEIGHT: 195 FAMILY: Wife, Lucia SPECIAL INTERESTS: Computers, all sports TURNED PROFESSIONAL: 1994 OTHER INFORMATION: Member of the Nationwide Tour in 2005, making the cut in three of nine starts. Finished T24 at the Mark Christopher Charity Classic for his best finish. Had played in seven career events on Tour prior to his rookie season, making four cuts. In



2004, opened the season with an impressive T8 at the Jacob's Creek Open, followed by a T20 at the New Zealand PGA Championship. Only other top-25 came at the 2003 Clearwater Classic, finishing T24. Member of the Australasian Tour from 1994-2004. Winner of the 2002 New South Wales Masters. Has also played on the European Tour, with a T20 at the 2003 Heineken Classic his best career finish. Lists Greg Norman and seven-time Tour de France winner and cancer-survivor Lance Armstrong as his heroes. Got his start in golf from his dad at the age of nine. Cites winning a tournament or hitting a shot just as he visualizes it as his biggest thrills in golf.

NATIONWIDE TOUR SUMMARY:

BEST NATIONWIDE TOUR CAREER FINISH: T24—2005 Mark Christopher Charity Classic.

MONEY & POSITION:

2005 — 7,936 — 193

BEST 2005 NATIONWIDE TOUR FINISH: T24—Mark Christopher Charity Classic.

NATIONWIDE TOUR CAREER LOW ROUND: 66–2 times, most recent 2005 Albertsons Boise Open/1

2005 NATIONWIDE TOUR SUMMARY: Tournaments Entered—9; in money—3; Top-10 finishes—0

NATIONWIDE TOUR CAREER SUMMARY: Tournaments Entered—9; in money—3; Top-10 finishes—0

NATIONWIDE TOUR CAREER EARNINGS: \$7.936

PGA TOUR SUMMARY

BEST PGA TOUR CAREER FINISH: T56—2005 Bell Canadian Open.

MONEY & POSITION:

2005 — 11,250

BEST 2005 PGA TOUR FINISH: T56—Bell Canadian Open.

2005 PGA TOUR SUMMARY: Tournaments Entered—1; in money—1; Top-10 finishes—0 **PGA TOUR CAREER SUMMARY:** Tournaments Entered—1; in money—1; Top-10 fin-

PGA TOUR CAREER EARNINGS: \$11,250

COMPTON, Erik

ishes—0

FULL NAMÉ: Erik H. Compton BIRTHDATE: November 11, 1979 BIRTHPLACE: Miami, FL RESIDENCE: Miami, FL; plays out of Doral Golf Resort HEIGHT: 5-8 WEIGHT: 150 FAMILY: Single EDUCATION: University of Georgia TURNED PROFESSIONAL: 2001 OTHER INFORMATION: Made the cut in eight of 19 starts on the 2005 Nationwide Tour, with two top-10 finishes. Finished the season No. 72 on the money list, with \$69,347. After missing the cut in five of his first seven starts, showed promise with a T12 at the National



Mining Association Pete Dye Classic. Came back with back-to-back top-10 finishes at the Canadian PGA Championship (T3) and the Preferred Health Systems Wichita Open (eighth). Despite only playing in seven events on the 2004 Nationwide Tour, made the most of his opportunities by finishing in the top 20 three times, including a career-best runner-up at the Preferred Health Systems Wichita Open. Four rounds in the 60s (68-68-66-68) placed him in a four-man playoff, won on the first hole by Bradley Hughes. Other top finishes included T16 at the Alberta Classic and T17 at the Samsung Canadian PGA Championship. Ended the season No. 88 on the money list, with \$52,552. Six top-10 finishes in eight starts led to the top spot on the 2004 Canadian Tour Order of Merit list. Two-time winner on the Canadian Tour, winning the 2004 E-Loan Central Valley Classic and the 2003 Michelin Guadalajara Classic. Played his rookie season on the 2002 Nationwide Tour. Made the cut in three of 15 starts, with a T4 at the Price Cutter Charity Championship his best finish. Second-team All-American and first-team All-Southeastern Conference selection at the University of Georgia in 2001. Helped lead the Bulldogs to two straight SEC titles. Ranked No. 2 in the nation as a sophomore. Finished T16 at the NCAA Championship, where Georgia finished fifth. Won the Monroe Invitational. Runner-up at the Northeast Amateur and Schenkel/EZ-Go Invitational. Member of the 2001 Palmer Cup team, earning a 3-1-0 record. Member of the 2001 U.S. Walker Cup team, earning a 1-1-1 record. Named 1998 Junior Player of the Year by the American Junior Golf Association. Had a heart transplant in 1992 and took up the game of golf as part of his rehabilitation. Made the cut at the 2000 Doral-Ryder Open after being given a sponsor's exemption into the event. Posted rounds of 72-69-78-71.

NATIONWIDE TOUR SUMMARY:

BEST NATIONWIDE TOUR CAREER FINISH: T2-2004 Preferred Health Systems Wichita Open.

MONEY & POSITION:

2004 — 52,552 — 88 2005 — 69,347 — 72 2002 — 21,184 — 135 2003 — 6,245 — 219

BEST 2005 NATIONWIDE TOUR FINISHES: T3—Canadian PGA Championship; 8— Preferred Health Systems Wichita Open.

NATIONWIDE TOUR CAREER LOW ROUND: 65-4 times, most recent 2005 Preferred Health Systems Wichita Open/4

2005 NATIONWIDE TOUR SUMMARY: Tournaments Entered—19; in money—8; Top-

NATIONWIDE TOUR CAREER SUMMARY: Tournaments Entered—44; in money—18; Top-10 finishes—4

NATIONWIDE TOUR CAREER EARNINGS: \$149,328

PGA TOUR SUMMARY:

BEST PGA TOUR CAREER FINISH: T40-2002 B.C. Open.

MONEY & POSITION:

2001 2003 — 2005 — 15,895 2002 — 22,438 2004 — 11,050

BEST 2005 PGA TOUR FINISH: T44—Ford Championship at Doral.

2005 PGA TOUR SUMMARY: Tournaments Entered—1; in money—1; Top-10 finishes—0 PGA TOUR CAREER SUMMARY: Tournaments Entered—11; in money—5; Top-10 fin-

PGA TOUR CAREER EARNINGS: \$49,383

DAHL, Andrew

FULL NAME: Andrew Lee Dahl BIRTHDATE: June 15, 1981 BIRTH-PLACE: Salinas, CA RESIDENCE: Van Buren, AR; plays out of Hardscrabble CC (Fort Smith, AR) HEIGHT: 5-10 WEIGHT: 130 FAM-ILY: Single EDUCATION: University of Arkansas TURNED PROFES-SIONAL: 2004 OTHER INFORMATION: Will be playing his rookie season on the 2006 Nationwide Tour. Has made the cut in three of his six career appearances on the Nationwide Tour, with a T42 at the



2004 Rheem Classic his best outing. Played on the 2005 Tight Lies Tour, where he won the Texarkana Open. Has also played on the Hooters Tour in 2004-05. Earned All-American honors in 2003 at the University of Arkansas. Earned All-Southeastern Conference first-team honors in 2003 and 2004. Got his start in golf at the age of seven from his grandfather.

NATIONWIDE TOUR SUMMARY:

BEST NATIONWIDE TOUR CAREER FINISH: T42-2004 Rheem Classic.

MONEY & POSITION:

1,009 — 372 2005 — 1,520 — 323 BEST 2005 NATIONWIDE TOUR FINISH: 56—Rheem Classic.

NATIONWIDE TOUR CAREER LOW ROUND: 66-2004 Rheem Classic/2

2005 NATIONWIDE TOUR SUMMARY: Tournaments Entered—3; in money—1; Top-

NATIONWIDE TOUR CAREER SUMMARY: Tournaments Entered—6; in money—3; Top-10 finishes—0

NATIONWIDE TOUR CAREER EARNINGS: \$2,529

DEASON, Chip

FULL NAME: Bobby Bertelle Deason, Jr. BIRTHDATE: October 13. 1974 BIRTHPLACE: Montgomery, AL RESIDENCE: Birmingham, AL; plays out of The Capstone Club (Tuscaloosa, AL) HEIGHT: 6-2 WEIGHT: 195 FAMILY: Single EDUCATION: University of Alabama (1998, Physiology) SPECIAL INTERESTS: Fishing TURNED PRO-FESSIONAL: 1998 OTHER INFORMATION: Will be making his first career start this season on the 2006 Nationwide Tour. Only career appearance on the PGA TOUR came in 2000 when he missed the cut



at the Buick Challenge. Has also played on the Gateway Tour, DP Tour and the Hooters Tour. Most recently finished No. 93 on the 2005 Hooters Tour, with one top-10 finish in 11 starts. Won a Gateway Tour event in 2004 at the Senator Course at Capitol Hill, which played host to the Nationwide Tour Championship from 2001-05. Earned All-Southeastern Conference honors for the University of Alabama three years from 1995-97, including first-team honors the latter two years. Lists his dad as his hero. Got his start in golf from tagging along on the golf course with his dad.

PGA TOUR SUMMARY:

MONEY & POSITION:

2000 -

PGA TOUR CAREER SUMMARY: Tournaments Entered—1; in money—0; Top-10 fin-

FULL NAME: James Patrick Delsing BIRTHDATE: October 17, 1960 BIRTHPLACE: St. Louis, MO RESIDENCE: St. Louis, MO HEIGHT: 6-5 **WEIGHT:** 210 **FAMILY:** Wife, Kathy; MacKenzie (5/31/89), Gemma (12/9/91), Brennan (9/21/93), Joanna (10/2/03) **EDUCA**-TION: UCLA (1983, Economics) SPECIAL INTERESTS: Fishing, all sports TURNED PROFESSIONAL: 1984 OTHER INFORMATION: In 2005, made seven cuts in 11 starts on the PGA TOUR and posted two top-10s. Recorded his first top-10 with a T9 at the B.C. Open, his first



top-10 since he finished T8 at the 1999 Michelob Championship at Kingsmill. An alternate at the start of the week at the Valero Texas Open, got into the tournament and fired a finalround, 7-under 63, the tournament's low final round to move to T8. Earned 2004 PGA TOUR membership with his T28 at the 2003 National Qualifying Tournament. Played in 26 events in 2004 and finished in the top 25 twice, a T24 at the Reno-Tahoe Open and T19 at the Chrysler Classic of Greensboro. In 2003, made nine starts on the PGA TOUR. Posted backto-back top 20s, a T11 at the 2003 Greater Hartford Open and T19 at 2003 Buick Open. His T11 in Connecticut was his best finish since a T8 at the 1999 Michob Championship at Kingsmill. Made three cuts in six events on the 2002 PGA TOUR, with his best finish a T53 at the Air Canada Championship. Finished 18th that year on the Nationwide Tour money list. Won his second Nationwide Tour title at the 2002 Omaha Classic. Shot rounds of 66-66-67-68 to edge Anthony Painter by one stroke. Dedicated his victory to his ailing father, Jim, who was watching from his home on St. Louis. Marked his ball with "24," in honor of the uniform number his father wore for the 1949 World Series champion New York Yankees. Defeated Jeff Freeman in a four-hole Monday playoff at the 2001 Fort Smith Classic for his first TOUR-related victory. In 1999, made an impressive run in the final 16 events of his schedule to finish among the top 125 on the PGA TOUR money list for the first time since 1995. Four top-10s that year matched a career high set in 1990 and equaled in 1992. Best PGA TOUR finish came at 1993 New England Classic where he finished T2, four strokes behind winner Paul Azinger. Matched that with another runner-up finish at the 1995 FedEx St. Jude Classic, this time finishing one stroke behind winner Jim Gallagher, Jr. Best finish on TOUR money list is 52nd in 1992 on strength of four top-10s and nine top-25s. Two-time All-America at UCLA where teammates included Corey Pavin, Steve Pate and Duffy Waldorf. Father, Jim, was an outfielder for the New York Yankees, Chicago White Sox, St. Louis Browns and Kansas City A's from 1949-60. Father pinch-ran for midget Eddie Gaedel with the Browns in 1951.

NATIONWIDE TOUR SUMMARY:

NATIONWIDE TOUR VICTORIES (2): 2001 Fort Smith Classic. 2002 Omaha Classic.

MONEY & POSITION:

```
2001 — 125,374 — 31
                                                               2005 — 15,330 — 166
1997 —
1998 — 1,311 — 227
1999 — 10,575 — 120
                              2002 — 165,153 — 18
2003 — 15,472 — 166
```

BEST 2005 NATIONWIDE TOUR FINISH: T12—Alberta Classic.

NATIONWIDE TOUR CAREER LOW ROUND: 63-2002 Tour Championship/2

2005 NATIONWIDE TOUR SUMMARY: Tournaments Entered—9; in money—4; Top-10 finishes—0

NATIONWIDE TOUR CAREER SUMMARY: Tournaments Entered—61; in money—34; Top-10 finishes—6

NATIONWIDE TOUR CAREER EARNINGS: \$333,216

PGA TOUR SUMMARY:

BEST PGA TOUR CAREER FINISHES: T2—1993 New England Classic, 1995 FedEx St. Jude Classic.

MONEY & POSITION:

1985 — 46,480 — 13	25 1992 —	296,740 — 52	1999 —	431,879 — 91
1986 — 65,850 — 13	23 1993 —	233,484 — 71	2000 —	132,843 — 182
1987 — 58,657 — 13	36 1994 —	143,738 — 124	2001 —	4,887 — 251
1988 — 45,504 — 1	52 1995 —	230,769 — 80	2002 —	22,430 — 228
1989 — 26,565 — 1	37 1996 —	117,246 — 153	2003 —	159,654 — 184
1990 — 207,740 —	74 1997 —	102,592 — 167	2004 —	190,184 — 193
1991 — 149,775 — 1	00 1998 —	154,683 — 160	2005 —	230,851 — 189

BEST 2005 PGA TOUR FINISHES: T8—Valero Texas Open; T9—B.C. Open.

2005 PGA TOUR SUMMARY: Tournaments Entered—11; in money—7; Top-10 finishes—2 PGA TOUR CAREER SUMMARY: Tournaments Entered—520; in money—260; Top-10 finishes—29

PGA TOUR CAREER EARNINGS: \$3,052,550

DOTTLEY, Will

FULL NAME: William Joseph Dottley, Jr. BIRTHDATE: August 17, 1984 BIRTHPLACE: Greenville, MS RESIDENCE: Madison, MS; plays out of Reunion CC HEIGHT: 5-11 WEIGHT: 160 FAMILY: Single SPECIAL INTERESTS: Poker, watching television TURNED PROFESSIONAL: 2005 OTHER INFORMATION: Will be playing his rookie season on the 2006 Nationwide Tour, having never played on either the Nationwide Tour or PGA TOUR. Lists making it to the final stage of the PGA TOUR National Qualifying Tournament as his biggest



strill in golf. Lists his grandfather (John Dottley), who played football for the Chicago Bears from 1951-53, as his hero. Got his start in golf from his dad at the age of three. Both of his parents played collegiately at Mississippi State University. Previous jobs included selling mortgages and life insurance. Was an all-state soccer and basketball player in high school.

DUNLAP, Scott

FULL NAME: Scott Michael Dunlap BIRTHDATE: August 16, 1963 BIRTHPLACE: Pittsburgh, PA RESIDENCE: Duluth, GA; plays out of Atlanta Athletic Club HEIGHT: 5-11 WEIGHT: 180 FAMILY: Single EDUCATION: University of Florida (1985, Finance) SPECIAL INTERESTS: Jazz, conservative politics TURNED PROFESSIONAL: 1985 OTHER INFORMATION: Member of the Nationwide Tour in 1990, 1998 and 2003-05. Member of the PGA TOUR 1996-97 and 1999-2002. Made the cut in seven of 22 starts in 2005, with a T14 at the Oregon



Classic his best finish. Posted a T6 at the weather-shortened, 54-hole BellSouth Classic after Monday-qualifying for the PGA TOUR event. Was his first top-10 on the PGA TOUR since a T10 at the 2002 Michelob Championship at Kingsmill. The T6 was his best finish on TOUR since a T3 at the 2000 PLAYERS Championship. Made the cut in six of 11 starts on the 2004 Nationwide Tour. Finished the season with two top-25 finishes. Ranked No. 58 on the final money list, with \$103,738. Broke through for his first career Tour victory at the Mark Christopher Charity Classic. Rounds of 65-69-72-66 left him with a winning total of 12under-par 272, three shots ahead of Bubba Watson and Scott Gutschewski. Collected \$81,000 for the win. Only other top-10 finish came at the Samsung Canadian PGA Championship (T6). Finished T4 at the Samsung Canadian PGA Championship for his only top-10 of the 2003 Nationwide Tour season. Finished T74 at the BellSouth Classic in his only PGA TOUR event of 2003. Finished No. 189 on the 2002 PGA TOUR money list, with \$144,454. Made the cut in seven of 30 tournaments. Finished T10 for season-best \$88,800 at the Michelob Championship at Kingsmill for his only finish inside the top 10 all season. Was able to retain exempt status, thanks to three top-15s early in the 2001 season. Best effort of the season, a T11, came at BellSouth Classic at TPC of Sugarloaf, where he owns a home on the grounds. Enjoyed a breakthrough year on the 2000 PGA TOUR. Recorded personal bests in season earnings/rankings (\$1,040,244/44th), top-10 finishes (five), top-25 finishes (12) and cuts made (23). Best showing of the year came at THE PLAYERS Championship, where rounds of 73-70-71-70 produced a T3 and his season's best earnings of \$270,600. First-round, 6-under-par 66 at PGA Championship shared the lead with Tiger Woods and paved the way for his best showing in a major. Stood one stroke behind Woods after both the second and third rounds, before a final-day 75 resulted in T9. Broke into top 100 on the money list for the first time in career in 1999. In second appearance of the year, finished T3 at Doral-Ryder Open. Posted first top-10 in a major with a T10 at British Open. Gained exemption by finishing second on 1998-99 Southern Africa Tour Order of Merit. Played on Southern Africa Tour in January and February, winning the Dimension Data Pro-Am and was runner-up at South African Open Championship. Won Peru Open in November and Argentine Open in December. Finished among top 125 for first time on the PGA TOUR in 1996. Best finishes were T3 at Bell Canadian Open and T9 at LaCantera Texas Open. Won the Litoral Open in Argentina. Made his mark in international competition during the 1995 season. Made the cut in seven of 16 tournaments during the inaugural season of the Nationwide Tour in 1990. T9 at the Gateway Open was best of three top-25 finishes. As a member of the Canadian Tour, he finished second on the Order of Merit and led in scoring average in 1995. Won the Canadian Masters by 10 strokes that season, 1995 South African Masters Champion. Winner of the 1994 Manitoba Open. Sister, Page, is former LPGA member and former women's golf coach at Vanderbilt. Enjoys discussing politics.

NATIONWIDE TOUR SUMMARY:

NATIONWIDE TOUR VICTORIES (1): 2004 Mark Christopher Charity Classic.

MONEY & POSITION:

1990 — 6,784 — 104 2003 — 55,173 — 82 2005 — 25,506 — 137 1998 — 64,159 — 45 2004 — 103,738 — 58

BEST 2005 NATIONWIDE TOUR FINISHES: T14—Oregon Classic; T20—Mark Christopher Charity Classic; T21—BMW Charity Pro-Am at The Cliffs.

NATIONWIDE TOUR CAREER LOW ROUND: 62–1998 Ozarks Open/3

2005 NATIONWIDE TOUR SUMMARY: Tournaments Entered—22; in money—7; Top-10 finishes—0

NATIONWIDE TOUR CAREER SUMMARY: Tournaments Entered—93; in money—48; Ton-10 finishes—8

NATIONWIDE TOUR CAREER EARNINGS: \$255,359

PGA TOUR SUMMARY:

BEST PGA TOUR CAREER FINISHES: T3—1996 Bell Canadian Open,1999 Doral-Ryder Open,2000 THE PLAYERS Championship.

MONEY & POSITION:

1992 — 0	1998 — 16,499 — 255	2002 — 144,454 — 189
1995 — 44,000 — 211	1999 — 533,027 — 78	2003 — 7,600
1996 — 168,682 — 124	2000 —1,040,244 — 44	2004 — 0
1997 — 120,466 — 153	2001 — 420,777 — 121	2005 — 204,500

BEST 2005 PGA TOUR FINISH: T6—BellSouth Classic.

2005 PGA TOUR SUMMARY: Tournaments Entered—3; in money—2; Top-10 finishes—1 **PGA TOUR CAREER SUMMARY:** Tournaments Entered—181; in money—96; Top-10 finishes—13

PGA TOUR CAREER EARNINGS: \$2,700,250

Ε

ELDER, Brad

FULL NAME: Bradley Ryan Elder BIRTHDATE: March 17, 1975 BIRTHPLACE: Tulsa, OK RESIDENCE: Dallas, TX; plays out of Gleneagles CC (Plano, TX) HEIGHT: 6-3 WEIGHT: 175 FAMILY: Wife, Peggy EDUCATION: University of Texas TURNED PROFESSIONAL: 1998 OTHER INFORMATION: Member of the Nationwide Tour in 1999 and 2004. Member of the PGA TOUR in 2000-03. Did not play in any TOUR-sponsored events in 2005. Made the cut in nine of 22 starts in 2004, with his only top-10 finish a T5 at the Preferred Health



Systems Wichita Open. Made the cut in five of 20 starts on the 2003 PGA TOUR. T28 at the FBR Capital Open was his top showing. Missed almost two months of 2002 season due to shoulder injury. After withdrawing from The Honda Classic in March, did not play again until the Verizon Byron Nelson Classic in May. Played in 26 events, making 11 cuts. Had a season-best third-place finish at the rain-shortened Southern Farm Bureau Classic, two strokes behind champion Luke Donald. Led by one stroke through 18 holes and two through 36, but struggled in closing third round, posting four bogeys in final 11 holes. After tournament was deemed 54-hole event on Monday morning, took home paycheck of \$176,800, increasing season earnings to \$362,892 to finish 147th on the money list. Other top 25s included T13 at season-opening Sony Open in Hawaii and T22 at the Valero Texas Open. Finished at Texas Open was aided by final-round 64, his best round since matching 64 at the 2002 Sony Open in Hawaii. Survived triple bogey on first hole of final round of 2001 National Qualifying Tournament to card a 69 and secure a T8 finish. Hit first two drives out of bounds for triple bogey, then recorded seven birdies, one eagle and two bogeys the rest of the way. Finished 128th on the money list in second full PGA TOUR season in 2001, with \$396,967. Successful rookie campaign on PGA TOUR in 2000, making 20 of 34 cuts and earning \$700,738, good for 68th on the TOUR money list. First-year earnings were third-best among 2000 rookies. Earned his PGA TOUR membership for 2000 by finishing 11th on the 1999 Nationwide Tour money list, with \$146,263. Earned his first Nationwide Tour title with a two-stroke win at 1999 Wichita Open. Second victory came at the end of the season at Inland Empire Open. Winner of the Fred Haskins and Jack Nicklaus Awards as college player of the year. Member of winning 1997 U.S. Walker Cup team. Loves to watch sports on television. Favorite sport besides golf is hockey, especially his hometown Dallas Stars.

NATIONWIDE TOUR SUMMARY:

NATIONWIDE TOUR VICTORIES (2): 1999 Wichita Open, Inland Empire Open. MONEY & POSITION:

NATIONWIDE TOUR CAREER LOW ROUND: 63—2004 Preferred Health Systems Wichita Open/2

NATIONWIDE TOUR CAREER SUMMARY: Tournaments Entered—51; in money—30; Top-10 finishes—7

NATIONWIDE TOUR CAREER EARNINGS: \$188,769

PGA TOUR SUMMARY:

BEST PGA TOUR CAREER FINISH: T2—2000 SEI Pennsylvania Classic.

MONEY & POSITION:

1998 — 14,842 — 256	2001 — 396,967 — 128	2004 —	0
1999 — 0	2002 — 362,892 — 147		
2000 — 700,738 — 68	2003 — 74,341 — 217		

PGA TOUR CAREER SUMMARY: Tournaments Entered—125; in money—59; Top-10 finishes—3

PGA TOUR CAREER EARNINGS: \$1.549.780

ELLIOTT, John

FULL NAME: John Elliott BIRTHDATE: September 5, 1963 BIRTH-PLACE: Bristol, CT RESIDENCE: Crystal River, FL; plays out of Plantation Inn & Golf Resort HEIGHT: 5-11 WEIGHT: 225 FAMILY: Single EDUCATION: Central Connecticut State University SPECIAL INTERESTS: Fishing, skiing TURNED PROFESSIONAL: 1987 OTHER INFORMATION: Rejoined the PGA TOUR in 2005 for the first time since 1999 with T4 finish at PGA TOUR National Qualifying Tournament. Made the cut in six of 25 starts, with a T39 at the BellSouth Classic his best



finish. Member of Nationwide Tour in 1991, 1994-95, 1997-98 and 2000-04. Member of PGA TOUR in 1992-94, 1996, 1999 and 2005. Two-time winner on the Nationwide Tour. First victory came in a playoff over Chris Perry at the 1994 Mississippi Gulf Coast Classic. Earned his second title in 1997 at the rain-shortened Alabama Classic. Career-best finish on the PGA TOUR is T11 in the 1993 H-E-B Texas Open. Made the cut in 14 of 26 events on the 2004 Nationwide Tour. Posted three top-10s and wrapped up the year No. 32 on the official money list, with \$164,889. Had second-place finishes at the First Tee Arkansas Classic and the Cox Classic. Qualified for 2004 U.S. Open at Shinnecock Hills and missed cut. The only player to compete in all 30 events on the 2003 Nationwide Tour, making the cut in 12 events. Finished the year No. 43 on the money list, with \$107,803. Best year on the PGA TOUR came in 1993 when he made the cut in 14 of 28 tournaments and finished No. 173 on the final money list. Also finished in the top 200 (No. 182) in 1999, making the cut in 11 of 28 tournaments. Was grouped with Tiger Woods in Woods' first round as a professional at the 1996 Greater Milwaukee Open. Winner of the 1991 Massachusetts Open and 15 mini-tour events.

NATIONWIDE TOUR SUMMARY:

NATIONWIDE TOUR VICTORIES (2): 1994 Mississippi Gulf Coast Classic. 1997 Alabama Classic.

MONEY & POSITION:

1991 —	2,084 — 1	73	1996 —	1,076 — 227	2001 —	112,987 — 41
1992 —	9,294 — 1	11	1997 —	74,020 — 27	2002 —	38,400 — 94
1993 —	0		1998 —	72,449 — 37	2003 —	107,802 — 43
1994 —	45,525 —	38	1999 —	1,013 — 223	2004 —	164,889 — 32
1995 —	46,542 —	45	2000 —	102,877 — 50	2005 —	3,122 — 259

BEST 2005 NATIONWIDE TOUR FINISH: T51—BellSouth Panama Championship.

NATIONWIDE TOUR CAREER LOW ROUND: 63-1991 Yuma Open/1

2005 NATIONWIDE TOUR SUMMARY: Tournaments Entered—7; in money—2; Top-10 finishes—0

NATIONWIDE TOUR CAREER SUMMARY: Tournaments Entered—285; in money—140; Top-10 finishes—26

NATIONWIDE TOUR CAREER EARNINGS: \$782,077

PGA TOUR SUMMARY:

BEST PGA TOUR CAREER FINISH: T11—1993 H.E.B. Texas Open.

MONEY & POSITION:

INIOITE !	a i communi.			
1992 —	9,857 — 246	1996 — 26,926 — 226	2004 —	0
1993 —	60,378 — 173	1997 — 0	2005 —	67,819 — 221
1994 —	4,480 — 278	1999 — 120,083 — 182		

BEST 2005 PGA TOUR FINISH: T39—BellSouth Classic.

2005 PGA TOUR SUMMARY: Tournaments Entered—25; in money—6; Top-10 finishes—0

PGA TOUR CAREER SUMMARY: Tournaments Entered—131; in money—43; Top-10 finishes—0

PGA TOUR CAREER EARNINGS: \$289,543

ENLOE, Jason

FULL NAME: Jason Michael Enloe BIRTHDATE: July 16, 1973 BIRTHPLACE: Decatur, IL RESIDENCE: Dallas, TX; plays out of TPC at Craig Ranch HEIGHT: 5-8 WEIGHT: 165 FAMILY: Single EDUCATION: Southern Methodist University (1996, Business) SPECIAL INTERESTS: PlayStation, movies, sports TURNED PROFESSIONAL: 1997 OTHER INFORMATION: Member of the Nationwide Tour from 2004-05, making the cut in 11 of 23 starts in 2005. Two of his



three top-25 finishes came in the last month of the season, finishing a season-best T17 at the Oregon Classic and T19 at the Gila River Golf Classic. Made the cut in 11 of 27 starts during his rookie campaign in 2004. T15 at the Northeast Pennsylvania marked his best showing out of three top-25 finishes. Prior to 2004, had made the cut in four of 11 career appearances, with a T25 at the 2001 Samsung Canadian PGA Championship his best showing. Played on the Canadian Tour in 2002 and 2003. Had three top-10 showings in his 2002 Canadian Tour rookie season. Most recently finished No. 22 on that Tour's Order of Merit in 2003, with two top-10 finishes—including a season-best T3 at the Edmonton Open. Has also played on the Golden Bear Tour. Won the 1996 Northeast Amateur championship. Advanced to the U.S. Amateur quarterfinals in 1995. Won the prestigious Monroe Invitational Championship while at Southern Methodist. Member of the 1986 Pony World Series baseball team, representing the only city in the tournament with

less than 20,000 residents. Lists his father, Sam, and Michael Jordan as his heroes. Biggest thrill in golf was representing the United States on the World Amateur team. Also lists making a 10-foot par putt to get to the final stage of the 2003 PGA TOUR National Qualifying Tournament as a highlight.

NATIONWIDE TOUR SUMMARY:

BEST NATIONWIDE TOUR CAREER FINISH: T15—2004 Northeast Pennsylvania Classic

MONEY & POSITION:

1997 —	0	2001 —	5,825 — 201	2005 —	35,133 — 115
1998 —	0	2003 —	0		
2000 —	2 370 — 238	2004 —	34 663 — 111		

BEST 2005 NATIONWIDE TOUR FINISHES: T17—Oregon Classic; T19—Gila River Golf Classic; T22—Virginia Beach Open.

NATIONWIDE TOUR CAREER LOW ROUND: 65–2 times, most recent 2005 Henrico County Open/1

2005 NATIONWIDE TOUR SUMMARY: Tournaments Entered—23; in money—11; Top-10 finishes—0

NATIONWIDE TOUR CAREER SUMMARY: Tournaments Entered—61; in money—26; Top-10 finishes—0

NATIONWIDE TOUR CAREER EARNINGS: \$77.991

F

FLANAGAN, Nick

FULL NAME: Nicholas John Flanagan BIRTHDATE: June 13, 1984 BIRTHPLACE: Belmont, New South Wales, Australia RESIDENCE: Lake Macquarie, Australia; plays out of Concord GC (Sydney, Australia) HEIGHT: 5-10 WEIGHT: 145 FAMILY: Single SPECIAL INTERESTS: Music TURNED PROFESSIONAL: 2004 OTHER INFORMATION: Will be playing his rookie season on the 2006 Nationwide Tour. Finished T34 at the 2005 Lake Erie Charity Classic for his only made cut in two career starts on Tour. Has made the cut



in two of 11 career starts on the PGA TOUR, with a career-best T23 at the 2005 British Open. Had 10 starts, three as an amateur, on 2004 PGA TOUR. Only made cut was a T66 at the Reno-Tahoe Open. Has also played on the Australian Tour. Winner of the 2003 U.S. Amateur at Oakmont CC, becoming the first Australian in 100 years and first international player in 32 years to win the prestigous tournament. Defeated Casey Wittenberg in 37 holes to join fellow Aussie U.S. Amateur winner Walter Travis. At the age of 19, the only player younger to win the title was Tiger Woods (18). Received a telegram wishing him luck from Greg Norman prior to the start of the final round and then a congratulatory phone call following his victory. Lists Woods and Shaquille O'Neal as his heroes.

NATIONWIDE TOUR SUMMARY:

BEST NATIONWIDE TOUR CAREER FINISH: T34—2005 Lake Erie Charity Classic at Peek 'n Peak Resort.

MONEY & POSITION:

2005 — 2,340 — 281

BEST 2005 NATIONWIDE TOUR FINISH: T34—Lake Erie Charity Classic at Peek 'n Peak Resort.

NATIONWIDE TOUR CAREER LOW ROUND: 71–2 times, most recent 2005 Lake Erie Charity Classic at Peek 'n Peak Resort/3

2005 NATIONWIDE TOUR SUMMARY: Tournaments Entered—2; in money—1; Top-10 finishes—0

NATIONWIDE TOUR CAREER SUMMARY: Tournaments Entered—2; in money—1; Top-10 finishes—0

NATIONWIDE TOUR CAREER EARNINGS: \$2.340

PGA TOUR SUMMARY:

BEST PGA TOUR CAREER FINISH: T23—2005 British Open.

MONEY & POSITION:

2004 — 6,180 2005 — 56,947 **BEST 2005 PGA TOUR FINISH:** T23—British Open.

2005 PGA TOUR SUMMARY: Tournaments Entered—1; in money—1; Top-10 finishes—

PGA TOUR CAREER SUMMARY: Tournaments Entered—11; in money—2; Top-10 finishes—0

PGA TOUR CAREER EARNINGS: \$63,127

FREEMAN, Jeff

FULL NAME: Jeff Alan Freeman BIRTHDATE: April 15, 1962 BIRTHPLACE: Norman, OK RESIDENCE: Windermere, FL; plays out of Windermere CC HEIGHT: 6-3 WEIGHT: 210 FAMILY: Wife, Gena; Kiefer (2/4/92), Austin (12/4/93) EDUCATION: Central State University (1984, Business Management) SPECIAL INTERESTS: Movies, boats TURNED PROFESSIONAL: 1990 OTHER INFORMATION: Member of Nationwide Tour in 1994 and 2001-05. Ironman of the 2005 Nationwide Tour, having played in all 29 full-field events.



Ended the season No. 63 on the money list, with \$84,245. Made the cut in 11 of 29 starts, with two top-10 finishes. Notched his first top-10 of the season in his 27th start at the Oregon Classic. His 9-under-par 207 led to an eighth-place showing at the weather-shortened event. Came back two weeks later in his final start with a fifth-place effort at the Permian Basin Charity Golf Classic. Made the cut in 14 of 27 starts on the 2004 Nationwide Tour. Cracked the top 25 on eight occasions. Ended No. 66 on the money list, with \$87,635. Posted T7 finishes at the Knoxville Open and the Price Cutter Charity Championship for his only two top-10 finishes of the season. Made the cut in 19 of 29 events on the 2003 Nationwide Tour, with 10 top-25 finishes. Finished the year No. 38 on the final money list, with \$123,397. Had four top-10 showings, with a season-best T5s at the Alberta Calgary Classic and the Gila River Golf Classic. Played in 26 of the 28 tournaments during the 2002 season. Finished No. 36 on the final money list, with \$117,645 with his best finish a T2 at the Oregon Classic after rounds of 67-67-69-70. Played in 10 PGA TOUR events in 2000, making just two cuts. Was two strokes off the lead after 18 holes and one stroke behind after 36 holes at the 2000 Nissan Open before closing with rounds of 73-75 on the week-end to finish T37. Winner of the 1999 Club Professional Championship and S.W. Kansas Pro-Am. Winner of the 1996 Kansas Open and 1992 Temecula (CA) Creek Open. Earned the 1999 PGA of America Player of the Year Award. Brother, Robin, is a former member of the Nationwide Tour and the PGA TOUR. Biggest thrill in golf was playing in the 1999 U.S. Open. Lists Jack Nicklaus as his hero. Got his start in golf from his father.

NATIONWIDE TOUR SUMMARY:

BEST NATIONWIDE TOUR CAREER FINISHES: 2—2001 Fort Smith Classic, T2—2002 Oregon Classic.

MONEY & POSITION:

1991 —	0		1999 —	1,103 —	218	2003 —	123,397 —	38
1993 —	0		2001 —	118,038 —	34	2004 —	87,635 —	66
1994 —	13,639 —	90	2002 —	117,645 —	36	2005 —	84,245 —	63

BEST 2005 NATIONWIDE TOUR FINISHES: 5—Permian Basin Charity Golf Classic; 8—Oregon Classic.

NATIONWIDE TOUR CAREER LOW ROUND: 60-2001 Fort Smith Classic/3

2005 NATIONWIDE TOUR SUMMARY: Tournaments Entered—29; in money—18; Top-10 finishes—2

NATIONWIDE TOUR CAREER SUMMARY: Tournaments Entered—164; in money—97; Top-10 finishes—15

NATIONWIDE TOUR CAREER EARNINGS: \$545,702

PGA TOUR SUMMARY:

BEST PGA TOUR CAREER FINISH: T37—2000 Nissan Open.

MONEY & POSITION:

PGA TOUR CAREER SUMMARY: Tournaments Entered—17; in money—3; Top-10 fin-

ishes—0

PGA TOUR CAREER EARNINGS: \$26,360

G

GAGE, Bobby

FULL NAME: Robert Jay Gage BIRTHDATE: July 3, 1965 BIRTH-PLACE: Winsted, CT RESIDENCE: Lake Mary, FL; plays out of CC at Heathrow HEIGHT: 5-8 WEIGHT: 170 FAMILY: Single EDUCATION: East Tennessee State University (1990, Physical Education) SPECIAL INTERESTS: Fishing TURNED PROFESSIONAL: 1991 OTHER INFORMATION: Member of Nationwide Tour in 1993, 1995 and 2001-04. Member of PGA TOUR in 1998. Most recently finished No. 161 on the 2004 Nationwide Tour money list. Lone top-25 finish came



at the Albertsons Boise Open (T21). Made the cut in 10 of 23 events on the 2003 Nationwide Tour, finishing No. 52 on the money list with \$94,202. Cracked the top 10 three times, at the Envirocare Utah Classic (second), Dayton Open (T6) and the Henrico County Open (T8). Had a hole-in-one at No. 13 during the second round of the Dayton Open. Finished No. 122 on the 2002 Nationwide Tour money list, with \$27,723. Made the cut in six of 17 tournaments, with two top-10 finishes. Finished T10 at the SAS Carolina Classic after posting rounds of 66-70-74-71. Came back four weeks later with a T10 at the Lake Eric Charity Classic at Peek

'n Peak Resort. Made the cut in 11 of 22 Nationwide Tour events in 2001, with six top-25 finishes. Played in just eight Nationwide Tour events between 1996 and the 2001 season, making four cuts, including a career-best fourth-place finish at the 1997 Puget Sound Open. Played in three PGA TOUR events in 2000, making his only cut at the Doral-Ryder Open, where he finished T65. Finished T22 at the 1998 Shell Houston Open, his only top-25 finish on the PGA TOUR. Had two top-10 finishes during the 1995 Nationwide Tour season, a T5 at the Alabama Classic and a solo fifth at the Dominion Open. Winner of five mini-tour events. Represented United States in U.S. vs. Japan matches. Collegiate All-America selection at East Tennessee State. While at ETSU, posted individual victories at the NCAA East Regional, Southern Conference Championship and the 1990 Monroe Invitational. Has held golf-related jobs as a groundskeeper and a cart attendant.

NATIONWIDE TOUR SUMMARY:

BEST NATIONWIDE TOUR CAREER FINISH: 2—2003 Envirocare Utah Classic.
MONEY & POSITION:

1991 —	0	1997 —	12,500 — 111	2002 —	27,723 — 122
1993 —	3,563 — 157	1998 —	1,193 — 230	2003 —	94,202 — 52
1995 —	31,826 — 61	2000 —	1,390 — 261	2004 —	15,971 — 161
1996	n	2001 —	62 972 — 63		

NATIONWIDE CAREER LOW ROUND: 64–4 times, most recent 2003 Henrico County Open/3

NATIONWIDE TOUR CAREER SUMMARY: Tournaments Entered—131; in money—49; Top-10 finishes—10

NATIONWIDE TOUR CAREER EARNINGS: \$251,339

PGA TOUR SUMMARY:

BEST PGA TOUR CAREER FINISH: T22—1998 Shell Houston Open.

MONEY & POSITION:

1993 — 0 1998 — 33,881 — 225 2000 — 6,210

PGA TOUR CAREER SUMMARY: Tournaments Entered—28; in money—6; Top-10 finishes—0

PGA TOUR CAREER EARNINGS: \$40,091

GARDINER, Scott

FULL NAME: Scott McCallum Gardiner BIRTHDATE: March 22, 1976 BIRTHPLACE: Liverpool, New South Wales, Australia RESI-DENCE: Kirra, Queensland, Australia HEIGHT: 5-8 WEIGHT: 165 FAMILY: Single SPECIAL INTERESTS: Tae kwon-do, rugby, boxing, autobiographies TURNED PROFESSIONAL: 2000 OTHER INFORMATION: Concluded the 2005 Nationwide Tour season with \$70,028 and a final money ranking of No. 71. Made the cut in nine of 20 tournaments, with two top-10 finishes. Struggled at the beginning of the



year, missing six cuts in his first seven starts. The only made cut during that stretch was a T30 at the Rheem Classic. Broke the streak by posting a career-best T5 at the Knoxville Open presented by Food City. Collected \$18,050 for his T5 in the Volunteer State. At 8-under-par 280, finished threee strokes behind champion Kim Felton. Posted his final top-10 of the season at the Xerox Classic. Finished the tournament at 9-under-par 271, two shots behind tournament winner Rick Price. Tallied a career-best 7-under-par 63 in the second round and went on to collect \$28,600, a personal high. Made the cut in both appearances on Tour in 2004, including a season-best T8 in the Jacob's Creek Open. Played on the Australasian Tour from 2000-04. Played on the European Tour from 2001-03. Was his country's representative in the 2000 Eisenhower Cup (finished third). Winner of the New South Wales State Schoolboys Championship. Cites playing the final round with Adam Scott at the 2002 Scottish PGA Championship as his biggest thrill in golf. Lists Greg Norman as his hero. Got his start in golf after attending a junior clinic at the age of eight.

NATIONWIDE TOUR SUMMARY:

BEST NATIONWIDE TOUR CAREER FINISH: T3—2005 Xerox Classic.

MONEY & POSITION:

2003 — 1,216 — 351 2004 — 19,888 — 151 2005 — 70,028 — 71

BEST 2005 NATIONWIDE TOUR FINISHES: T3—Xerox Classic; T5—Knoxville Open.

NATIONWIDE TOUR CAREER LOW ROUND: 63-2005 Xerox Classic/2

2005 NATIONWIDE TOUR SUMMARY: Tournaments Entered—20; in money—9; Top-10 finishes—2

NATIONWIDE TOUR CAREER SUMMARY: Tournaments Entered—24; in money—12; Top-10 finishes—3

NATIONWIDE TOUR CAREER EARNINGS: \$91,133

GEALY, Elliott
FULL NAME: Elliott Richard Gealy BIRTHDATE: March 12, 1976
BIRTHPLACE: Raleigh, NC RESIDENCE: Sanford, FL HEIGHT: 6-2 WEIGHT: 185 FAMILY: Single EDUCATION: Clemson University (1999, Marketing) SPECIAL INTERESTS: Working out, basketball, running TURNED PROFESSIONAL: 1999 OTHER INFORMATION: Entering his rookie season on the 2006 Nationwide Tour, has made two cuts in seven career starts. Best finish was a T11 at the 2004 Chattanooga Classic. Has also played on the Tear Drop Tour (1999-



2000) and the Hooters Tour (2001-05). Posted five career victories on the Hooters Tour, including the 2004 Tour Championship, which helped him become the Tour's leading moneywinner that year. Also captured one victory on the Tear Drop Tour. Got his start in golf from his Dad at the age of eight. Lists his aad as his hero. His dad played golf and basketball at North Carolina State. Both parents and his brother are graduates of North Carolina State. Cites winning the 2004 Hooters Tour Championship and making it to the final stage of the 2005 PGA TOUR National Qualifying Tournament as his biggest thrills in golf.

NATIONWIDE TOUR SUMMARY:

BEST NATIONWIDE TOUR CAREER FINISH: T11—2004 Chattanooga Classic

MONEY & POSITION:

0 2004 — 8.936 — 200 2000 ---2003 — 1,401 — 327

NATIONWIDE CAREER LOW ROUND: 65-2004 Chattanooga Classic

NATIONWIDE TOUR CAREER SUMMARY: Tournaments Entered—7; in money—2; Top-10 finishes—0

NATIONWIDE TOUR CAREER EARNINGS: \$10.337

FULL NAME: Andrew John Getson BIRTHDATE: June 10, 1974 BIRTHPLACE: Melbourne, Australia RESIDENCE: Scottsdale, AZ; plays out of Grayhawk GC HEIGHT: 6-3 WEIGHT: 210 FAMILY: Single SPECIAL INTERESTS: All sports, movies, wine TURNED PROFESSIONAL: 1999 OTHER INFORMATION: Will be making his first appearance on the 2006 Nationwide Tour. Has played previously on the PGA TOUR of Australasia and the Asian Tour. Winner of the 2003 Sedona (AZ) Open. Lists playing with former President Bill Clinton as his biggest thrill in golf. Lists his dad, who gave him his start in golf, and Greg



Norman as his heroes. Strange fact is that he likes to eat M&M's the night before a big round.

GILLIS, Tom

FULL NAME: Thomas Charles Gillis BIRTHDATE: July 16, 1968 BIRTHPLACE: Pontiac, MI RESIDENCE: Oxford, MI; plays out of Indianwood CC (Lake Orion, MI) HEIGHT: 6-0 WEIGHT: 190 FAMILY: Wife, Jenny; Trevor Thomas (11/9/2005) EDUCATION: Oakland Community College SPECIAL INTERESTS: Fishing, hunting TURNED PROFESSIONAL: 1990 OTHER INFORMATION: In only bis account full because on the PCA TOUR finished No. 155 on the his second full season on the PGA TOUR, finished No. 156 on the 2005 Tour with three top-25 finishes. Made the cut in 12 of 28 starts,



with a season-best T11 at the Buick Invitational. Solidified status for 2005 with T26 finish at PGA TOUR National Qualifying Tournament. Did not play a PGA TOUR event in 2004 due to broken right wrist suffered on Jan. 17, 2004. Despite not starting 2003 campaign until Buick Invitational, enjoyed successful rookie campaign with five top-25s in 25 starts. Picked up his first career top-10 in 16th event on TOUR with a T7 at the FBR Capital Open. Was two back through 36 holes before finishing six behind winner Rory Sabbatini. Aced the 136yard par-3 second hole at the TPC at Sugarloaf in the BellSouth Classic with a 9-iron. Earned initial PGA TOUR card via his T21 finish at the 2002 National Qualifying Tournament. Played on the European Tour from 1998-2002. Best finish in 2002 was a T11 at the Benson and Hedges International Open. Played the season on a Medical Extension after chronic fatigue syndrome curtailed his 2001 season to six events. Has 16 career starts on the Nationwide Tour, with his best finishes coming at the Miami Valley Open (T16 in 1993 and T20 in 1994). Has five career top-10s on the European Tour with a T3 best finish at the 2000 Belgacom Open. Won the 1994 Jamaican Open and has one victory on the Hooters Tour. GM Goodwrench, his father's employer for 32 years, sponsored him during his rookie season on the 2003 PGA TOUR. Has played in 26 countries during his career.

NATIONWIDE TOUR SUMMARY:

BEST NATIONWIDE TOUR CAREER FINISH: T16—1993 Miami Valley Open.

MONEY & POSITION:

1993 — 1994 — 2,065 — 181 2,100 — 183 2004 —

NATIONWIDE TOUR CAREER LOW ROUND: 67-2 times, most recent 1994 Miami Valley Open/3

2005 NATIONWIDE TOUR SUMMARY: Tournaments Entered—4; in money—4;

Top-10 finishes—0

NATIONWIDE TOUR CAREER SUMMARY: Tournaments Entered—16; in money—8; Top-10 finishes-0

NATIONWIDE TOUR CAREER EARNINGS: \$12,994

PGA TOUR SUMMARY:

BEST PGA TOUR CAREER FINISH: T7—2003 FBR Capital Open.

MONEY & POSITION:

1993 —	0	1997 —	13,330 — 255	2003 —	432,100 — 139
1995 —	0	1999 —	0	2005 —	421,050 — 156
1996 —	2775 - 348	2002 —	18 414		

BEST 2005 PGA TOUR FINISHES: T11—Buick Invitational; T12—Buick Championship; T17—Zurich Classic of New Orleans

2005 PGA TOUR SUMMARY: Tournaments Entered—28; in money—12; Top-10 finish-

PGA TOUR CAREER SUMMARY: Tournaments Entered—61; in money—28; Top-10 finishes-1

PGA TOUR CAREER EARNINGS: \$887,669

GLEATON, Todd

FULL NAME: Todd Gleaton BIRTHDATE: September 25, 1968 BIRTHPLACE: Charleston, SC RESIDENCE: Fayetteville, NC; plays out of The Bayonet at Puppy Creek (Raeford, NC) HEIGHT: 6-2
WEIGHT: 190 FAMILY: Single EDUCATION: North Carolina State
University SPECIAL INTERESTS: NASCAR racing, hunting, fishing
TURNED PROFESSIONAL: 1991 OTHER INFORMATION: Member of the Nationwide Tour from 1997-98 and 2001. Has made



the cut in just two of 27 starts dating back to the 1998 Nationwide Tour season, finishing T36 at the 2003 Mark Christopher Charity Classic and T66 at the 1998 Upstate Classic. Missed all of 1999 and 2000 seasons, and majority of 1998 season, due to a back injury. One of three multiple winners on Tour in 1997, joining Chris Smith (three victories) and Mike Small (two wins). First victory came in 1997 St. Louis Golf Classic. His 23under-par 261 winning total matched for a short time the lowest in Nationwide Tour history. It was bettered a month later when Chris Smith won the Omaha Classic with a 26-underpar 258. Posted consecutive 64s on the weekend to win by three strokes over Arden Knoll. Second win came in Tri-Cities Open, where his 5-under-par 283 total allowed him to defeat five players by one stroke. Winner of 1995 New Mexico Open. Won three tournaments on Powerbilt Tour. At one time, Raymond Floyd's father, L.B., was one of his golf instructors. Got his start in golf through PGA TOUR member Chip Beck, also a Fayetteville, NC, native.

NATIONWIDE TOUR SUMMARY:

NATIONWIDE TOUR VICTORIES (2): 1997 St. Louis Golf Classic, Tri-Cities Open.

MONEY & DOCITION:

INIOIAL I	a i communi.				
1996 —	1,160 — 216	1999 —	0	2003 —	2,340 — 284
1997 —	94,409 — 18	2000 —	0	2004 —	0
1998 —	259 — 307	2001 —	0	2005 —	0

NATIONWIDE TOUR CAREER LOW ROUND: 64-2 times, most recent 1997 St. Louis Golf Classic/4

2005 NATIONWIDE TOUR SUMMARY: Tournaments Entered—1; in money—0; Top-

NATIONWIDE TOUR CAREER SUMMARY: Tournaments Entered—51; in money—13; Top-10 finishes—3

NATIONWIDE TOUR CAREER EARNINGS: \$98,168

PGA TOUR SUMMARY:

BEST PGA TOUR CAREER FINISH: T66—1996 Freeport-McDermott Classic.

MONEY & POSITION:

1994 — 1995 — 2,484 — 361 1997 — 0

2005 PGA TOUR SUMMARY: Tournaments Entered—2; in money—0; Top-10 finishes—

PGA TOUR CAREER SUMMARY: Tournaments Entered—8; in money—1; Top-10 finishes-0

PGA TOUR CAREER EARNINGS: \$2.484

GOW. Paul

FULL NAME: Paul Andrew Gow BIRTHDATE: November 10, 1970 BIRTHPLACE: Sydney, Australia RESIDENCE: Sydney, Australia HEIGHT: 5-10 WEIGHT: 185 FAMILY: Wife, Cherie; two children SPECIAL INTERESTS: Horse racing, rugby TURNED PROFESSIONAL: 1993 OTHER INFORMATION: Made the cut in 13 of 27 starts on the 2005 PGA TOUR, with three top-25 finishes. T12 at The INTERNATIONAL was his best finish. Only two starts on the Nationwide Tour in 2005, with a T2 at the LaSalle Bank Open and a T12 at the Gila River Golf Classic. Spent 2004 on



the Nationwide Tour after three seasons on the PGA TOUR. Finished 11th on the Nationwide Tour money list, with \$247,218 to earn his card. Equaled a Tour record with three playoff losses in one season, coming up just short at the BMW Charity Pro-Am at The Cliffs, SAS Carolina Classic and The Reese's Cup Classic. Had a hole-in-one on No. 15 during second round of the Price Cutter Charity Championship. Led the Tour in Sand Save Percentage. Finished 162nd on TOUR money list in 2003, with one top-10—a T8 finish at the Buick Open. Played in five Nationwide Tour events, as well, and shot a course-record, 10-under-par 61 in the third round of the Northeast Pennsylvania Classic, where he finished T6. Despite missing eight cuts in first nine starts in 2002, finished 134th on money list. On the Monday before the Bob Hope Chrysler Classic he banged into his hotel wall trying to walk from his bed to the bathroom. Was diagnosed with vertigo. As first player off the par-3 first hole during the third round of the 2002 Buick Classic, used a 5-iron from 200 yards. After finishing second in a playoff to Jeff Sluman at the B.C. Open in 2001, finished T9 in Endicott in 2002, first top-10 finish since T5 at the 2001 Bell Canadian Open and the fourth of PGA TOUR career. Had a successful rookie campaign on the PGA TOUR, finishing 83rd on the 2001 official TOUR money list with \$608,382. Had three top-10 finishes highlighted by a solo second at the B.C. Open. Rounds of 69-65-66 produced share of 54-hole lead at B.C. Open with Jeff Sluman. Both players closed with 66, and Sluman won the playoff with birdie on the second extra hole. Shot 12-under-par 60 in first round of 2001 Canon Challenge to break Australian PGA Tour scoring record as defending champion. Previous record 61 by Mike Harwood at 1992 Australian PGA Championship. Did not play in the first five Nationwide Tour events in 2000, joining after competing in his native Australia. Played in 15 events and finished in the top-10 nine times, including winning the Naitonwide Hershey Open. Final round 1-over 71 left him at 3-under for the tournament, one shot better than runner-up Paul Claxton. Winner of the 2000 Canon Challenge. Had five top-10s during the 1999-2000 season and finished sixth on the Order of Merit. Played the Australasian PGA Tour in 1996-2000. Got started in golf because of his parents, who were golf fanatics. Is the youngest of six and the only one to have taken up the game. He started playing at age 11.

NATIONWIDE TOUR SUMMARY:

NATIONWIDE TOUR VICTORIES (2): 1997 Permian Basin Open. 2000 Hershey Open.
MONEY & POSITION:

1996 —	1,076 —	227	1999 —	31,693	— 77	2004 —	247,218 —	11
1997 —	43,415 —	47	2000 —	209,449	— 9	2005 —	64,293 —	79
1000	22 122	66	2002	22.254	125			

BEST 2005 NATIONWIDE TOUR FINISH: T2—2003 LaSalle Bank Open.

NATIONWIDE TOUR CAREER LOW ROUND: 61–2003 Northeast Pennsylvania Classic/3

2005 NATIONWIDE TOUR SUMMARY: Tournaments Entered—2; in money—2; Top-10 finishes—1

NATIONWIDE TOUR CAREER SUMMARY: Tournaments Entered—115; in money—69; Top-10 finishes—22

NATIONWIDE TOUR CAREER EARNINGS: \$652,930

PGA TOUR SUMMARY:

BEST PGA TOUR CAREER FINISH: 2—2001 B.C. Open.

MONEY & POSITION:

BEST 2005 PGA TOUR FINISHES: T12—The INTERNATIONAL; T17—Southern Farm Bureau Classic; T22—Barclays Classic.

2005 PGA TOUR SUMMARY: Tournaments Entered—27; in money—13; Top-10 finishes—0

PGA TOUR CAREER SUMMARY: Tournaments Entered—112; in money—49; Top-10 finishes—6

PGA TOUR CAREER EARNINGS: \$1,660,146

Н

HAAS, Hunter

FULL NAME: Hunter Haas BIRTHDATE: December 1, 1976 BIRTH-PLACE: Fort Worth, TX RESIDENCE: Dallas, TX; plays out of TPC at Craig Ranch HEIGHT: 5-10 WEIGHT: 168 FAMILY: Wife, Lorie EDU-CATION: University of Oklahoma (2000, Sociology) SPECIAL INTERESTS: Wood working, barbecue cooking, yard work, star gazing, hunting TURNED PROFESSIONAL: 2000 OTHER INFORMATION: Member of the PGA TOUR in 2001 and 2005, member of the



Nationwide Tour in 2002-04. Returned for his second stint on the PGA TOUR in 2005 after spending the past three seasons on the Nationwide Tour. Picked up his first top-10 of the season, a T10 at the weather-shortened, 54-hole BellSouth Classic, in his sixth start. It was his career-best finish on TOUR in 43 starts. Opened with a personal-best, bogey-free 9under 63 to hold the first-round lead at the FUNAI Classic at Walt Disney World Resort. Finished T58. Posted five top-10s and finished 16th on the 2004 Nationwide Tour money list, with \$212,065. Broke through for his first career win at the Knoxville Open. Birdied the first extra hole to defeat Shane Bertsch and Justin Bolli for the \$85,500 first-place check. Also lost a playoff to Bradley Hughes at the Preferred Health Systems Wichita Open. Finished 54th on the Nationwide Tour in 2003, with four top-10s. Was 44th in 2002, with two top-10s including a second-place showing at the Lake Erie Charity Classic at Peek 'n Peak Resort, one stroke behind winner Patrick Moore. Posted one of three double eagles on Tour in 2002 when his 3-iron from 234 yards found the bottom of the cup in the final round of the Gila River Golf Classic. Earned his PGA TOUR playing privileges with a T8 at the 2000 PGA TOUR Qualifying Tournament. Made the cut in eight of 30 TOUR events in 2001, with his only top-25 finish coming in his first event of season and seventh career start, a T15 at the Touchstone Energy Tucson Classic. Best round of the year was a 65 in the second round of the Invensys Classic at Las Vegas. Summer of 1999, shortly after finishing his college golf eligiblity, won the U.S. Public Links and the Porter Cup in back-to-back weeks. The Public Links victory gave him an automatic exemption to the U.S. Amateur at Pebble Beach GL and the 2000 Masters. Was planning on playing professionally in 2000 while finishing his degree but could not pass up a guaranteed spot in the Masters, where he eventually missed the cut. Did manage to make a 35-foot putt on his final hole at the annual Masters Par-3 Contest to advance to four-person playoff. Chris Perry beat Haas, Jay Haas (no relation) and Steve Pate on the first playoff hole. Reached the semifinals at the 1999 U.S. Amateur. Member of the 1999 U.S. Walker Cup team. Has six bothers and sisters who all play competitive golf. Credits his father and sister for giving him his start in golf.

NATIONWIDE TOUR SUMMARY:

NATIONWIDE TOUR VICTORIES (1): 2004 Knoxville Open.

MONEY & POSITION:

2002 — 103,230 — 44 2004 — 212,065 — 16 2003 — 93,125 — 54 2005 — 3,938 — 242

BEST 2005 NATIONWIDE TOUR FINISH: T24—Chitimacha Louisiana Open.

NATIONWIDE TOUR CAREER LOW ROUND: 65–7 times, most recent 2004 Cox Classic/3

2005 NATIONWIDE TOUR SUMMARY: Tournaments Entered—1; in money—1; Top-10 finishes—0

NATIONWIDE TOUR CAREER SUMMARY: Tournaments Entered—75; in money—50; Top-10 finishes—11

NATIONWIDE TOUR CAREER EARNINGS: \$412,357

PGA TOUR SUMMARY:

BEST PGA TOUR CAREER FINISH: T10—2005 BellSouth Classic.

MONEY & POSITION:

2000 — 6,685 2001 — 109,110 — 196 2005 — 371,925 — 166

BEST 2005 PGA TOUR FINISH: T10—BellSouth Classic.

2005 PGA TOUR SUMMARY: Tournaments Entered—28; in money—14; Top-10 finishes—1

PGA TOUR CAREER SUMMARY: Tournaments Entered—65; in money—24; Top-10 finishes—1

PGA TOUR CAREER EARNINGS: \$501,265

HART, Jeff

FULL NAME: Jeffrey Robert Hart BIRTHDATE: May 5, 1960 BIRTH-PLACE: Pomona, CA RESIDENCE: Solana Beach, CA; plays out of Lomas Sante Fe CC HEIGHT: 5-9 WEIGHT: 150 FAMILY: Wife, Carmen; Sabrina (2/13/91), Monique (12/9/98) EDUCATION: University of Southern California (1983, Physical Education) SPECIAL INTERESTS: Music, USC Trojans football TURNED PROFESSIONAL: 1983 OTHER INFORMATION: Member of the Nationwide Tour in 1992-93, 1995, 2000 and 2002-04. Member of the PGA TOUR 1985, 1989-90, 1996-97.



2001 and 2005. Rejoined PGA TOUR in 2005 after fourth successful trip through PGA TOUR National Qualifying Tournament in 2004. Ended the season with nine made cuts in 23 starts. T25 at the Buick Championship represented his only top-25 finish. On the Nationwide Tour in 2004, finished 85th on money list in 14 starts. Two top-10s were T5 at the Rheem Classic and T4 at the Cox Classic. Had a double eagle during the third round in Omaha, one of five posted during the season. Regained his PGA TOUR card by virtue of his career-best 15th-place finish on the 2000 Nationwide Tour money list. Had nine top-25 finishes that year, including his first career win at the inaugural Steamtown Classic. Opened with rounds of 72-70 at Glenmaura National and then tied the course record with a 5-under 65 in Saturday's round to join three others in first place. Posted a 68 on Sunday to win by one over lan Leggatt. Victory came in 209th professional event (129 PGA TOUR, 80 Nationwide). First-place check of \$81,000 vaulted him

from No. 31 to No. 8 on the season money list. Earned first-team All-American honors in 1982 and third-team recognition in 1981. Credits his dad for giving him his start in golf.

NATIONWIDE TOUR SUMMARY:

NATIONWIDE TOUR VICTORIES (1): 2000 Steamtown Classic.

MONEY & POSITION:

1991 —	2,913 — 163	1995 —	23,846 — 78	2000 —	178,489 — 15
1992 —	60,589 — 18	1996 —	0	2002 —	97,595 — 47
1993 —	19,013 — 78	1998 —	2,591 — 192	2003 —	19,107 — 153
1994 —	5,100 — 141	1999 —	2,306 — 183	2004 —	56,394 — 85

NATIONWIDE TOUR CAREER LOW ROUND: 64-3 times, most recent 2004 Cox

NATIONWIDE TOUR CAREER SUMMARY: Tournaments Entered—152; in money—

NATIONWIDE TOUR CAREER EARNINGS: \$467,943

PGA TOUR SUMMARY:

BEST PGA TOUR CAREER FINISH: T4—1988 Deposit Guaranty Golf Classic. **MONEY & POSITION:**

1985 —	10,466 — 177	1991 —	1,866 — 303	1997 —	67,829 — 188
1988 —	7,875 — 223	1992 —	0	2001 —	219,386 — 164
1989 —	44,650 — 169	1994 —	0	2005 —	135,165 — 209
1990 —	57 189 — 171	1996 —	66 450 - 186		

BEST 2005 PGA TOUR FINISH: T25—Buick Championship.

2005 PGA TOUR SUMMARY: Tournaments Entered—23; in money—9; Top-10 finish-

PGA TOUR CAREER SUMMARY: Tournaments Entered—180; in money—84; Top-10

PGA TOUR CAREER EARNINGS: \$610.877

HARVEY, JR., Ron

FULL NAME: Ronald James Harvey, Jr. BIRTHDATE: May 30, 1983 BIRTHPLACE: Sussex, New Brunswick, Canada RESIDENCE: Provo, UT; plays out of Sussex Golf and Curling Club (Sussex, New Brunswick) HEIGHT: 5-10 WEIGHT: 175 FAMILY: Single EDUCA-TION: Brigham Young University (2005, Advertising) SPECIAL INTERESTS: Music, movies, hiking, fishing TURNED PROFESSIONAL: 2005 OTHER INFORMATION: Will be playing his rookie season on the 2006 Nationwide Tour. Has never teed it up in a



Nationwide Tour or PGA TOUR event. Individual medalist at the first stage of the 2005 PGA TOUR National Qualifying Tournament (Rio Rico, AZ). Winner of the 2005 New Brunswick Amateur Championship by a record 16 shots. Enjoyed an outstanding career in high school as a basketball player. Twice a member of the Canadian Amateur team. Lists Mike Weir and Steve Nash as his heroes. Cites making it to the final stage of the 2005 PGA TOUR National Qualifying Tournament as his biggest thrill in golf. Got his start in golf when his family moved from their dairy farm closer to a golf course. Self-taught player.

HEARN, David

FULL NAME: David Geoffrey Hearn BIRTHDATE: June 17, 1979 BIRTHPLACE: Brampton, Ontario, Canada RESIDENCE: Brantford, Ontario, Canada; plays out of Brantford G&CC HEIGHT: 6-1 WEIGHT: 165 FAMILY: Single EDUCATION: University of Wyoming SPECIAL INTERESTS: Music, movies TURNED PROFESSIONAL: 2001 OTHER INFORMATION: Rookie on the 2005 PGA TOUR after making it through the 2004 National Qualifying Tournament in his fourth try and first trip to the final stage, where he finished T21. Finished his



first season on TOUR with two top-25 finishes and a final money ranking of No. 196. Made the cut in eight of 12 appearances on the 2004 Nationwide Tour, finishing in the top 25 seven times. Ranked No. 35 on the official money list, with \$161,706. Shot rounds of 70-65-67-71 to win the Alberta Classic at 15-under-par 273, finishing one stroke ahead of David McKenzie. Collected \$81,000 for the victory. Posted four additional top-10s, including T6s at the Oregon Classic and the Permian Basin Charity Golf Classic and T7s at the Preferred Health Systems Wichita Open and the Albertsons Boise Open. Member of the Canadian Tour from 2002-04. Finished No. 5 on the 2004 Order of Merit, including winning the Times Colonist Open. Has also played on the Asian Tour. Made it to the round of 16 at the 1999 U.S. Amateur. Won the 1997 Ontario Match Play Championship. Teamed with Jon Mills to lead the Canadian Team to the title at the Four Nations Cup. Named All-Mountain West Conference during his senior season at the University of Wyoming. Winner of two collegiate tournaments. Grew up five blocks from Wayne Gretzky's home in Brantford, Ontario, Canada,

NATIONWIDE TOUR SUMMARY:

NATIONWIDE TOUR VICTORIES (1): 2004 Alberta Classic.

MONEY & POSITION:

2003 -2004 — 161.706 — 35 2005 — 26.805 — 132

NATIONWIDE TOUR CAREER LOW ROUND: 64-2004 Nationwide Tour Championship/2

NATIONWIDE TOUR CAREER SUMMARY: Tournaments Entered—18; in money—10; Top-10 finishes—6

NATIONWIDE TOUR CAREER EARNINGS: \$188,511

PGA TOUR SUMMARY:

BEST PGA TOUR CAREER FINISH: T13—2005 B.C. Open.

MONEY & POSITION:

2002 -2003 — N 2005 — 197,453 — 196

PGA TOUR CAREER SUMMARY: Tournaments Entered—28; in money—10; Top-10

PGA TOUR CAREER EARNINGS: \$197.453

HENDRY, Joel

FULL NAME: Joel Alexander Hendry BIRTHDATE: February 14, 1979 BIRTHPLACE: Elgin, Scotland RESIDENCE: Hilton Head Island, SC **HEIGHT**: 6-0 **WEIGHT**: 168 **FAMILY**: Single **EDUCATION**: University of New Mexico (2001, General Management) SPECIAL INTERESTS: Soccer, movies TURNED PROFESSIONAL: 2001 OTHER INFORMATION: Has never played in a Nationwide Tour or PGA TOUR event. Member of the Gateway Tour (2002-03) and the Hooters Tour (2004-05). Most recently finished No. 32 on the 2005



Hooters Tour money list, with his best finish a playoff loss at the Fox Hills Lakeshore Classic. Two-time Scottish Under-21 Amateur champion. Making it to the final stage of the 2005 PGA TOUR National Qualifying Tournament is his biggest thrill in golf. Member of the 2000 Palmer Cup team, helping lead the Great Britain and Ireland squad to victory. Lists his dad and Tiger Woods as his heroes. While he plays golf for a living, actually prefers playing soccer.

HICKS, Justin FULL NAME: Justin Douglas Hicks BIRTHDATE: October 28, 1974 BIRTHPLACE: Wyandotte, MI RESIDENCE: Royal Palm Beach, FL; plays out of Bear Lakes CC (West Palm Beach, FL) HEIGHT: 6-3 WEIGHT: 200 FAMILY: Wife, Kathryn EDUCATION: University of Michigan (1997, Political Science) TURNED PROFESSIONAL: 1997 OTHER INFORMATION: Made the cut in five of nine starts during his rookie season on the 2005 Nationwide Tour, with two top-25 finishes. A T9 at the Preferred Health Systems Wichita Open marked his



first top-10 showing of his career. At 11-under-par 263, finished the tournament five shots behind eventual winner Joe Daley. Next-best showing was a T11 at the Cleveland Open. Had made the cut in two of three career starts on Tour prior to 2005. Posted a career-best T31 at the 2004 Pete Dye West Virginia Classic, one of his two made cuts in 2005. Has missed the cut in two career appearances on the PGA TOUR, including the 2004 U.S. Open at Shinnecock Hills. Member of the Golden Bear Tour from 1998-2004. Two-time winner on both the Golden Bear Tour and the Montgomery Sports Tour. Lists playing in the 2004 U.S. Open and making it to the final stage of the 2004 PGA TOUR National Qualifying Tournament among his biggest thrills in golf. Got his start in the sport from his parents at the age of six. Has his own Web site at justinhicks.com.

NATIONWIDE TOUR SUMMARY:

BEST NATIONWIDE TOUR CAREER FINISH: T9—2005 Preferred Health Systems Wichita Open.

MONEY & POSITION:

2004 — 4,945 — 240 2005 — 24,447 — 139 2001 -

BEST 2005 NATIONWIDE TOUR FINISH: T9—Preferred Health Systems Wichita

NATIONWIDE TOUR CAREER LOW ROUND: 66-2 times, most recent 2005 Cleveland Open/4

2005 NATIONWIDE TOUR SUMMARY: Tournaments Entered—10; in money—5; Top-

NATIONWIDE TOUR CAREER SUMMARY: Tournaments Entered—13; in money—7; Top-10 finishes—1

NATIONWIDE TOUR CAREER EARNINGS: \$29,392

PGA TOUR SUMMARY:

MONEY & POSITION:

2004 —

PGA TOUR CAREER SUMMARY: Tournaments Entered—2; in money—0; Top-10 fin-

N

HILL, Jason

FULL NAME: Jason Corbin Hill BIRTHDATE: January 17, 1971 BIRTHPLACE: Dallas, TX RESIDENCE: Rockwall, TX; plays out of Buffalo Creek GC (Rockwall, TX); Waterview GC (Rowlett, TX) HEIGHT: 6-0 WEIGHT: 205 FAMILY: Wife, Nicole; Cole (3/1/00) EDUCATION: Baylor University (1993, Marketing) SPECIAL INTERESTS: Hunting, fishing TURNED PROFESSIONAL: 1993 OTHER INFORMATION: Member of the PGA TOUR in 2002 and a member of the Nationwide Tour in 2001 and 2003-05. A T45 at the Rheem Classic



represented his only made cut in nine events in 2005. Missed the cut in all eight appearances on the 2004 Tour. Made the cut in eight of 22 starts on the 2003 Nationwide Tour, failing to crack the top 25 in any of those. Finished No. 188 on the 2002 PGA TOUR final money list, with \$150,860. Made the cut in six of 24 tournaments. Posted T14 finishes at the Michelob Championship at Kingsmill and the FedEx St. Jude Classic. Had played in only six Nationwide Tour events prior to the 2001 season, with a T14 finish at the 1997 Greater Austin Open his best up to that point. Had also participated in the EDS Byron Nelson Championship three times (1996-98) but failed to make the cut each time. Earned first PGA TOUR card by finishing 14th on the 2001 Nationwide Tour money list. Five top-10s included one victory and one third-place finish. Opening 67 gave him first-round lead at Steamtown Classic. Dropped to T4 after middle rounds of 71-69. Closed with 5-under 65 to win his first tournament by three strokes. Set tournament record with 8-under-par 272. Four-time winner on the Lone Star Tour. 1992 Southwest Conference co-champion with Justin Leonard.

NATIONWIDE TOUR SUMMARY:

NATIONWIDE TOUR VICTORIES (1): 2001 Steamtown Classic.

MONEY & POSITION:

1997 —	2,845 — 170	2000 — 0	2004 —	0
1998 —	0	2001 — 166,899 —	14 2005 —	1,762 — 305
1999 —	0	2003 — 15,840 — 10	65	

BEST 2005 NATIONWIDE TOUR FINISH: T45—Rheem Classic.

NATIONWIDE TOUR CAREER LOW ROUND: 65–2 times, most recent 2001 Steamtown Classic/4

2005 NATIONWIDE TOUR SUMMARY: Tournaments Entered—9; in money—2; Top-10 finishes—0

NATIONWIDE TOUR CAREER SUMMARY: Tournaments Entered—71; in money—28; Top-10 finishes—5

NATIONWIDE TOUR CAREER EARNINGS: \$187,346

PGA TOUR SUMMARY:

BEST PGA TOUR CAREER FINISHES: T14—2002 FedEx St. Jude Classic, Michelob Championship at Kingsmill.

MONEY & POSITION:

1996 —	U	1998 —	U
1997 —	0	2002 —	150,860 — 188

PGA TOUR CAREER SUMMARY: Tournaments Entered—27; in money—6; Top-10 finishes—0

PGA TOUR CAREER EARNINGS: \$150,860

HORGAN III, P.H.

FULL NAME: Patrick Henry Horgan III BIRTHDATE: August 22, 1960 BIRTHPLACE: Newport, RI RESIDENCE: Newport, RI; plays out of Newport CC HEIGHT: 5-10 WEIGHT: 170 FAMILY: Wife, Margaret; Henry (10/4/00) EDUCATION: University of Rhode Island (1983, Economics) SPECIAL INTERESTS: Boating, fishing TURNED PROFESSIONAL: 1984 OTHER INFORMATION: Member of the PGA TOUR from 1989-94 and 1997-2000. Member of the Nationwide Tour in 1991, 1994-96 and 2003-05. Most recently made the cut in three of



seven starts on the 2005 Nationwide Tour. Best showing came at the Canadian PGA Championship, where he T25. Made the cut in four of 16 starts on the 2004 Nationwide Tour. Cracked the top 25 once, finishing T22 at the SAS Carolina Classic. Made the cut in two of 10 starts on Tour in 2003, with a T45 at the Samsung Canadian PGA Championship his best showing. Posted a T17 at the Monterrey Open on 2000 Nationwide Tour. Missed the cut in his two additional appearances on Tour that season. Posted the best single-season earnings total of his 10 years on the PGA TOUR in 1999, with \$265,956. Lone top-10 came at the Doral-Ryder Open, where he posted rounds of 69-70-71-68 on his way to a T8 finish. Posted a 64, his low round of the year, at the FedEx St. Jude Classic. Played on the Nationwide Tour in 1991, winning first start at the Yuma Open. Later that year added the Macon Open crown on his way to a third-place finish on money list to earn PGA TOUR membership the following year. Also won 1996 Alabama Classic, one of nine top-10 finishes on the Nationwide Tour that year. Ended up No. 7 on the final money list, with \$120,760. Winner of 1994 Rhode Island Open. Attended Rhode Island on a football scholarship before switching focus to golf.

NATIONWIDE TOUR SUMMARY:

NATIONWIDE TOUR VICTORIES (3): 1991 Yuma Open, Macon Open. 1996 Alabama Classic.

MONEY & POSITION:

1991 —	84,432 — 3	1995 — 42,713 — 47	2003 —	3,049 —266
1992 —	2,850 — 165	1996 — 120,760 — 7	2004 —	9,793 —193
1994 —	5 199 — 139	2000 — 6 105 —193	2005 —	8 333 —191

BEST 2005 NATIONWIDE TOUR FINISH: T25—Canadian PGA Championship

NATIONWIDE TOUR CAREER LOW ROUND: 63–2 times, most recent 1995 Ozarks Open/1

2005 NATIONWIDE TOUR SUMMARY: Tournaments Entered—7; in money—3; Top-10 finishes—0

NATIONWIDE TOUR CAREER SUMMARY: Tournaments Entered—117; in money—55; Top-10 finishes—20

NATIONWIDE TOUR CAREER EARNINGS: \$283,233

PGA TOUR SUMMARY:

BEST PGA TOUR CAREER FINISHES: 5—1997 Greater Vancouver Open, T5—1989 USF&G Classic,1998 Deposit Guaranty Golf Classic.

MONEY & POSITION:

1983 —	0	1991 — 2,912 —268	1998 — 224,100 —126
1984 —	0	1992 — 123,684 —116	1999 — 265,956 —142
1986 —	0	1993 — 105,571 —141	2000 — 80,612 —202
1987 —	0	1994 — 53,734 —186	2005 — 6,540
1989 —	63,787 — 152	1995 — 2,463 —332	
1990 —	72,898 — 154	1997 — 226,249 —105	

BEST 2005 PGA TOUR FINISH: T59—B.C. Open.

2005 PGA TOUR SUMMARY: Tournaments Entered—2; in money—1; Top-10 finishes—0

PGA TOUR CAREER SUMMARY: Tournaments Entered—273; in money—122; Top-10 finishes—13

PGA TOUR CAREER EARNINGS: \$1,228,505

J

JOHANSSON, Per-Ulrik (pear ul-RIK yo-HAN-son)

FULL NAME: Per-Ulrik Johansson BIRTHDATE: December 6, 1966 BIRTHPLACE: Uppsala, Sweden RESIDENCE: Tequesta, FL HEIGHT: 5-8 WEIGHT: 155 FAMILY: Wife, Jill Parnevik; Stella (8/6/03) EDUCATION: Arizona State University (1990, Psychology) SPECIAL INTERESTS: Cooking, boating, movies, reading TURNED PROFESSIONAL: 1990 OTHER INFORMATION: Played his first season on the Nationwide Tour in 2005, making the cut in two of 13 starts. T24 at the Alberta Classic was his lone top-25 outing. Had a



hole-in-one on No. 13 during the first round of the Alberta Classic. Only made seven starts on the PGA TOUR, with a T16 at the Wachovia Championship his best finish. Limited to 12 PGA TOUR events in 2004 due to April 2 hip surgery. Did not play after the Bay Hill Invitational until the Bell Canadian Open. Granted a Major Medical Extension for 2005. Coupled with \$146,733 earned in 12 events in 2004 had the opportunity to play in seven events to earn \$476,529 and match the \$623,262 winnings of 2004's No. 125, Tag Ridings. Recorded four rounds in the 60s at the Omni Tucson National Golf Resort to finish T6 at the Chrysler Classic of Tucson, his only top-10 of the season. Only top-10 of the 2003 season was a T6 at the EDS Byron Nelson Championship for the biggest payday of his career, \$187,600. It was his first top-10 since the 2002 Nissan Open. Moved back into the top 125 on the money list after a T18 finish at the Chrysler Classic of Greensboro, but missed the cut in the last two events of the season and fell to the 126th position on the final money list. Enjoy a successful sophomore season in 2002 on the PGA TOUR. Earned fully-exempt status on the strength of two top-10 finishes and five top-25s. In 2001, was sitting near the 125 bubble going into the Buick Challenge. A T7 finish advanced him from No. 122 to No. 97 and secured card for 2002 season. Began to show signs of a return to form with secondplace finish in the 2000 Victor Chandler British Masters and two other top-three finishes at the Smurfit European Open and BBVA Open Turespana Masters. Earned membership to play on the PGA TOUR in 2001 with a T31 at the PGA TOUR National Qualifying Tournament in Palm Springs. Twice a winner in Europe in 1997, giving him five victories in his career and best Order of Merit finish, 11th. Two-stroke winner at 1997 Alamo English Open, where he shot third-round 64 and won Smurfit European Open by six strokes. First Swede to play in two Ryder Cups, at Oak Hill (1995) and Valderrama (1997). One of the fittest of the large Swedish contingent on the European Tour, but struck down by mystery virus toward the end of the 1997 season. Had to fly home to Sweden from World Cup in Kiawah Island, SC, for tests. Weakened for several months by illness but gradually recovered health. Winner of 1996 Smurfit European Open. First career top-10 on PGA TOUR was T8 at 1996 PGA Championship. Winner of 1994 Chemapol Trophy Czech Open. In 1991, his first year on the

European Tour, won Renault Belgian Open and Rookie of the Year honors. Winner of Sir Henry Cotton Rookie of the Year Award. Played on his first Dunhill Cup team and World Cup in 1991. As an amateur, represented his country at both junior and senior. Attended Arizona State, where he was on NCAA Championship team in 1990 and played with NCAA champion Phil Mickelson. Attended Alabama Junior College before going to ASU. Has own Web site, p-uj.com, where he writes his own golf diary from PGA TOUR events. Married to Jill Parnevik, Jesper Parnevik's sister. Lists Ben Hogan and Andre Agassi as his heroes.

NATIONWIDE TOUR SUMMARY:

BEST NATIONWIDE TOUR CAREER FINISH: T24—2005 Alberta Classic.

MONEY & POSITION:

5,839 — 208

BEST 2005 NATIONWIDE TOUR FINISH: T24—Alberta Classic.

NATIONWIDE TOUR CAREER LOW ROUND: 66-2005 LaSalle Bank Open/4

2005 NATIONWIDE TOUR SUMMARY: Tournaments Entered—13; in money—2; Top-

NATIONWIDE TOUR CAREER SUMMARY: Tournaments Entered—13; in money—2; Top-10 finishes—0

NATIONWIDE TOUR CAREER EARNINGS: \$5,839

PGA TOUR SUMMARY:

BEST PGA TOUR CAREER FINISHES: T6—2001 Kemper Insurance Open, 2002 Nissan Open, 2003 EDS Byron Nelson Championship, 2004 Chrysler Classic of Tucson.

MONEY & POSITION:

1992 —	2,265 — 293	1998 — 149,192 — 164	2003 — 484,577 — 126
1993 —	0	1999 — 70,073 — 211	2004 — 146,733 — 202
1995 —	32,659 — 224	2000 — 10,970	2005 — 126,640 — 211
1996 —	79,100 — 179	2001 — 510,488 — 97	
1997 —	66.151 — 191	2002 — 556.064 — 121	

BEST 2005 PGA TOUR FINISH: T16—Wachovia Championship.

2005 PGA TOUR SUMMARY: Tournaments Entered—7; in money—3; Top-10 finishes—

PGA TOUR CAREER SUMMARY: Tournaments Entered—137; in money—73; Top-10

PGA TOUR CAREER EARNINGS: \$2,234,912

JONES, Gene

FULL NAME: Thomas Eugene Jones, Jr. BIRTHDATE: September 22, 1957 BIRTHPLACE: North Carolina RESIDENCE: Orlando, FL; plays out of Eastwood GC HEIGHT: 5-8 WEIGHT: 155 FAMILY: Single; Amberly TURNED PROFESSIONAL: 1982 OTHER INFORMATION: Made the cut in seven of 11 starts during the 1994 Nationwide Tour season. Finished the season No. 88 on the money list, with two top-25 finishes. Equaled his career-best finish that year with a T4 at the Permian Basin Open. The previous season, posted two top-five finish-



es in just three starts. Opened the year with a T5 at the Central Georgia Open. Rounded out his three starts with a T4 at the New Mexico Charity Classic. Lists Paul Azinger as his hero. Got his start in golf at the age of three.

NATIONWIDE TOUR SUMMARY:

MONEY & POSITION:

1992 —	0	1993 —	14,150 —	92	1994 —	14,833 —	88
2000	Λ						

NATIONWIDE TOUR CAREER LOW ROUND: 66-3 times, most recent 1994 Utah

NATIONWIDE TOUR CAREER SUMMARY: Tournaments Entered—16; in money—10; Top-10 finishes-3

PGA TOUR SUMMARY:

MONEY & POSITION:

PGA TOUR CAREER SUMMARY: Tournaments Entered—1; in money—0; Top-10 fin-

JONES, Matthew

FULL NAME: Matthew Paul Jones BIRTHDATE: April 19, 1980 BIRTHPLACE: Sydney, New South Wales, Australia RESIDENCE: Scottsdale, AZ HEIGHT: 6-0 WEIGHT: 170 FAMILY: Single EDUCA-TION: Arizona State University SPECIAL INTERESTS: Watching TV, relaxing TURNED PROFESSIONAL: 2001 OTHER INFORMATION: Member of the Nationwide Tour from 2004-05. Made the cut in eight of 14 events in 2005, with three top-25 finishes. Season-best T6 was posted at the Cleveland Open. Finished the season No. 98 on the money list. Made the cut in 12 of 22 starts on the 2004 Nationwide Tour, including seven top-25 finishes.



Wrapped up the year No. 68 on the money list, with \$87,114. Consecutive 66s left him as the co-leader after 36 holes at the Chattanooga Classic. Closed with weekend rounds of 72-66 to finish T4. Other top-10 showing was a T4 at the Gila River Golf Classic. Made the cut in four of eight appearances on the 2002 Nationwide Tour. Has also played on the PGA Tour of Australasia. Was 2001 first-team All-American while at Arizona State University. Helped lead the Sun Devils to a sixth-place finish at the NCAA Championship. Shared medalist honors at the 2001 NCAA West Regional with fellow Nationwide Tour player Kyle Thompson. Finished third at the 2001 Pac-10 Championship.

NATIONWIDE TOUR SUMMARY:

BEST NATIONWIDE TOUR CAREER FINISHES: T4-2004 Chattanooga Classic, Gila River Classic at Wild Horse Pass Resort.

MONEY & POSITION:

2004 — 87,114 — 68 2005 — 44,976 — 98

BEST 2005 NATIONWIDE TOUR FINISH: T6—Cleveland Open.

NATIONWIDE TOUR CAREER LOW ROUND: 65-3 times, most recent 2005 Albertsons Boise Open/4

2005 NATIONWIDE TOUR SUMMARY: Tournaments Entered—14; in money—8; Top-

NATIONWIDE TOUR CAREER SUMMARY: Tournaments Entered—36; in money—20; Top-10 finishes-3

NATIONWIDE TOUR CAREER EARNINGS: \$132,090

PGA TOUR SUMMARY:

MONEY & POSITION:

PGA TOUR CAREER SUMMARY: Tournaments Entered—1; in money—0; Top-10 fin-

JORDAN, Pete

FULL NAME: Peter B. Jordan BIRTHDATE: June 10, 1964 BIRTH-PLACE: Elmhurst, IL RESIDENCE: Valrico, FL HEIGHT: 5-11 WEIGHT: 180 FAMILY: Wife, Kelly; Ryan (11/26/91), Peyton Ashley (7/14/94), Max Hunter (2/24/98) EDUCATION: Texas Christian University SPECIAL INTERESTS: Sports, music TURNED PROFES-SIONAL: 1986 OTHER INFORMATION: Member of the Nationwide Tour from 1991-93 and 2003-05. Member of the PGA TOUR from 1994-2002. Made the cut in just four of his 21 starts on the 2005



Nationwide Tour, with a T28 at the Northeast Pennsylvania Classic his best showing of the season. Played a limited schedule after the first half of the 2004 Nationwide Tour season when he made the cut in two of 11 starts. Qualified for the U.S. Open but missed the cut at Shinnecock Hills. Was T33 at the Booz Allen Classic the following week. Enjoyed most lucrative year of his PGA TOUR career in 2000, with \$464,480 in earnings.

NATIONWIDE TOUR SUMMARY:

BEST NATIONWIDE TOUR CAREER FINISHES: 2—1992 Fresno Open, T2—1991 Wichita Charity Classic, 1992 Permian Basin Open, 1993 New England Classic.

MONEY & POSITION:

1990 —	592 — 267	1994 —	1,403 —204	2003 —	20,775 —143
1991 —	31,217 — 38	1995 —	6,703 —143	2004 —	4,901 —241
1992 —	48,701 — 26	1996 —	7,500 —138	2005 —	8,200 —192
1993 —	48,774 — 35	1998 —	12,000 —115		

BEST 2005 NATIONWIDE TOUR FINISH: T28—Northeast Pennsylvania Classic.

NATIONWIDE TOUR CAREER LOW ROUND: 62–1991 Wichita Charity Classic/3

2005 NATIONWIDE TOUR SUMMARY: Tournaments Entered—21; in money—4; Top-10 finishes-0

NATIONWIDE TOUR CAREER SUMMARY: Tournaments Entered—148; in money— 69; Top-10 finishes—12

NATIONWIDE TOUR CAREER EARNINGS: \$190,766

PGA TOUR SUMMARY:

BEST PGA TOUR CAREER FINISH: 2-1996 B.C. Open.

MONEY & POSITION:

1988 — 0	1996 — 191,240 —110	2001 — 386,088 —130
1990 — 2,034 — 278	1997 — 209,020 —110	2002 — 101,330 —198
1993 — 5,405 — 269	1998 — 175,807 —147	2003 — 6,720
1994 — 128,960 — 132	1999 — 295,419 —135	2004 — 23,280
1995 — 143 936 — 134	2000 — 464 480 —107	

PGA TOUR CAREER SUMMARY: Tournaments Entered—274; in money—127; Top-10 finishes—9

PGA TOUR CAREER EARNINGS: \$2,133,719

KANADA, Craig (kuh-NAH-duh)
FULL NAME: Craig Andrew Kanada BIRTHDATE: October 2, 1968
BIRTHPLACE: Portland, OR RESIDENCE: The Woodlands, TX
HEIGHT: 5-9 WEIGHT: 155 FAMILY: Wife, Brooke; David Andrew (5/15/97), Oscar Aaron (8/20/99), Caleb Brooks (4/13/02) **EDUCATION**: Ohio State University (1991, International Business) **SPECIAL INTERESTS:** Spending time with family **TURNED PROFESSIONAL**: 1991 **OTHER INFORMATION:** Member of the PGA TOUR in 1997 and 2001 and the Nationwide Tour in 1994-96, 1998-2000 and 2002, Made



six cuts in 20 starts on Tour in 2002, but failed to crack the top 25. Made the cut in 11 of 27 PGA TOUR events in 2001 with his only top-25 finish a T20 at the Touchstone Energy Tucson Open, his first event of the year. Earned his 2001 PGA TOUR card by virtue of his T27 finish at the 2000 PGA TOUR National Qualifying Tournament. Made the cut in 21 of 27 Nationwide Tour events in 2000 with five top-10 finishes. Ended the year No. 20 on the money list. Among his top finishes was a runner-up showing at the Inland Empire Open, T3 at the Greater Cleveland Open and T3 at the New Mexico Classic. All six of his 1999 top-10 finishes came within a period of eight tournaments on Tour (Knoxville Open to Omaha Classic). Lost in a playoff to Fran Quinn at the 1999 Dakota Dunes Open and finished T2 with Ryan Howison to match his best career finish. Rounding out his five runner-up finishes on the Nationwide Tour were near-misses at the 1995 Boise Open, 1996 Wichita Open and 1998 South Carolina Classic. Tied the Three Ridges GC course record with a 9-under-par 63 in the opening round of the 1998 Knoxville Open. Second-round 61 in 1994 Miami Valley Open equaled low round of the year on Tour, and is course record at Heatherwoode GC Winner of the 1990 Western Amateur and 1991 Pacific Northwest Amateur.

NATIONWIDE TOUR SUMMARY:

BEST NATIONWIDE TOUR CAREER FINISHES: T2—1995 Boise Open, 1996 Wichita Open, 1998 South Carolina Classic, 1999 Dakota Dunes Open, 2000 Inland Empire Open.

MONEY & POSITION:

1991 —	565 — 2	298	1996 —	45,468 —	46	2000 —	157,292 — 20
1992 —	0		1997 —	0		2002 —	9,143 — 182
1994 —	56,516 —	29	1998 —	64,423 —	44	2003 —	1,339 — 335
1995 —	57.299 —	37	1999 —	104.254 —	20	2004 —	0

NATIONWIDE TOUR CAREER LOW ROUND: 61–1994 Miami Valley Open/2

NATIONWIDE TOUR CAREER SUMMARY: Tournaments Entered—192; in money— 107; Top-10 finishes-26

NATIONWIDE TOUR CAREER EARNINGS: \$496,299

PGA TOUR SUMMARY:

BEST PGA TOUR CAREER FINISH: T20—2001 Touchstone Energy Tucson Open. MONEY & POSITION:

1992 —	0	1995 — 2,220 — 347 2003 —	0
1993 —	0	1997 — 25,125 — 234	
1994 —	0	2001 — 132,163 — 192	

PGA TOUR CAREER SUMMARY: Tournaments Entered—58; in money—17; Top-10 fin-

PGA TOUR CAREER EARNINGS: \$159,508

KLAPPROTT, Brad

FULL NAME: Bradley Louis Klapprott BIRTHDATE: February 28, 1969 BIRTHPLACE: Keokuk, IA RESIDENCE: Loxahatchee, FL HEIGHT: 6-2 WEIGHT: 190 FAMILY: Wife, Rossana; Matthew (11/15/00), Eric (12/29/03) EDUCATION: University of Iowa (1992, Liberal Arts) SPE-CIAL INTERESTS: Reading, landscaping TURNED PROFESSIONAL: 1992 OTHER INFORMATION: Member of the Nationwide Tour in 2001. Finished his only full season on Tour No. 77 on the money list, with \$53,395. Made the cut in 11 of 20 starts, with a T3 at the Hershey



Open his best career finish. His other two career top-10 finishes on Tour came during the 2000 season in his only two events that year, finishing T7 at both the Ozarks Open and Fort Smith Open in successive weeks. Has missed the cut in his only two career PGA TOUR starts. Winner of the 1999 Waterloo Open. Leading money-winner on the 1998 and 1999 South Florida Golf Tour. Has also played on the South American Tour, Canadian Tour, Golden Bear Tour and the Grey Goose Gateway Tour. Winner of the 1992 Big Ten Championship while playing for the University of Iowa. Was an All-Big Ten Conference selection in 1991 and 1992. 1990 Iowa Amateur champion. Wife, Rossana, is from Paraguay and is a family-practice doctor. Hometown had just two nine-hole courses and no driving range so he used to hit golf balls at barges over the bluffs of the Mississippi River. Lists playing in the 2001 U.S. Open as his biggest thrill in golf. Lists Gary Player, Martin Luther King and Arthur Ashe as his heroes. Got his start in golf from his dad at the age of five. Previous non-golf related jobs held include working the parts department of a Toyota dealership.

NATIONWIDE TOUR SUMMARY:

BEST NATIONWIDE TOUR CAREER FINISH: T3—2001 Hershey Open.

MONEY & POSITION:

1992 —	0	2001 —	53,395 — 77	2004 —	3,315 — 266
1993 —	705 — 235	2002 —	1,736 — 276	2005 —	0
2000 —	24.940 - 122	2003 —	0		

NATIONWIDE TOUR CAREER LOW ROUND: 63-2001 Inland Empire Open/3

2005 NATIONWIDE TOUR SUMMARY: Tournaments Entered—1; in money—0; Top-10

NATIONWIDE TOUR CAREER SUMMARY: Tournaments Entered—36; in money—16; Top-10 finishes—

NATIONWIDE TOUR CAREER EARNINGS: \$84,091

PGA TOUR SUMMARY:

MONEY & POSITION:

2001 — 0

PGA TOUR CAREER SUMMARY: Tournaments Entered—2; in money—0; Top-10 fin-

KRIBEL, Joel

FULL NAME: Joel Phillip Kribel BIRTHDATE: January 27, 1977 BIRTHPLACE: Pleasanton, CA RESIDENCE: Phoenix, AZ, plays out of Silverleaf (Scottsdale, AZ) HEIGHT: 6-2 WEIGHT: 175 FAMILY: Single **EDUCATION**: Stanford University (1999, Economics) **TURNED** PROFESSIONAL: 1999 OTHER INFORMATION: Concluded the year No. 76 on the 2005 Nationwide Tour money list, with \$65,659. Made 12 of 21 cuts, with four top-25 finishes. Cracked the top 10 for the only time with a T9 outing at the Preferred Health Systems Wichita Open.



At 11-under-par 273, finished five shots behind tournament winner Joe Daley. Near-miss top 10s came with identical T13s at the ING New Zealand PGA Championship, LaSalle Bank Open and the Cox Classic presented by Chevrolet. Made the cut in six of 13 starts on the 2004 PGA TOUR, with a T4 at the John Deere Classic his best finish. Ended the year No. 171 on the money list, with \$276,862. A T13 at the FedEx St. Jude Classic rounded out his top-25 finishes. During rookie season on the PGA TOUR in 2003, suffered fractured finger on right hand and did not play after the Greater Milwaukee Open in mid-July. Made three cuts in 16 starts, with a best finish of T37 at the Buick Invitational. Earned initial TOUR card after finishing T11 at the 2002 National Qualifying Tournament. Finished 28th on Nationwide Tour money list in 2002, with \$129,146, posting 10 top-25 finishes. Was a member of the Tour record-tying four-man playoff at the Hershey Open, won by Cliff Kresge. Shot rounds of 67-68-70-71 to make the playoff at 8-under-par 276. Other top-10 finishes included a T5 at the Holden Clearwater Classic and a T7 at the State Farm Open. Finished 45th at the 1998 Masters Tournament as an amateur, posting rounds of 74-76-76-75. Four-time college All-American. Finalist at the 1997 U.S. Amateur Championship, losing to Matt Kuchar, 2 and 1, at Cog Hill G&CC. Member of the winning 1997 U.S. Walker Cup team. Two-time World Amateur team member. His dad is a former minor league baseball player.

NATIONWIDE TOUR SUMMARY:

BEST NATIONWIDE TOUR CAREER FINISH: T2-2002 Hershey Open.

MONEY & POSITION:

1998 —	0	2001 — 39,075 —	94	2004 —	13,300 — 169
1999 —	1.050 — 220	2002 — 129.146 —	28	2005 —	65.659 — 76
	,	2003 — 0			

BEST 2005 NATIONWIDE TOUR FINISH: T9—Preferred Health Systems Wichita Open. NATIONWIDE TOUR CAREER LOW ROUND: 65-3 times, most recent 2002 Omaha

2005 NATIONWIDE TOUR SUMMARY: Tournaments Entered—21; in money—12; Top-10 finishes—1

NATIONWIDE TOUR CAREER SUMMARY: Tournaments Entered—67; in money—38; Top-10 finishes—6

NATIONWIDE TOUR CAREER EARNINGS: \$250,929

PGA TOUR SUMMARY:

BEST PGA TOUR CAREER FINISH: T4-2004 John Deere Classic.

MONEY & POSITION:

BEST 2005 PGA TOUR FINISH: T11—AT&T Pebble Beach National Pro-Am.

2005 PGA TOUR SUMMARY: Tournaments Entered—2; in money—1; Top-10 finishes—0 PGA TOUR CAREER SUMMARY: Tournaments Entered—45; in money—13; Top-10 finishes-1

PGA TOUR CAREER EARNINGS: \$438,860

KUCHAR, Matt

FULL NAME: Matthew Gregory Kuchar BIRTHDATE: June 21, 1978 BIRTHPLACE: Winter Park, FL RESIDENCE: Ponte Vedra Beach, FL **HEIGHT:** 6-4 **WEIGHT:** 195 **FAMILY:** Wife, Sybi **EDUCATION:** Georgia Tech (2000, Management) **SPECIAL INTERESTS:** Sports, boats, planes, hiking, skiing **TURNED PROFESSIONAL:** 2000 **OTHER INFORMATION:** Finished out of the top 150 (No. 159) on the PGA TOUR for the third consecutive season in 2005. Only top-10, a T10, came at the MCI Heritage. T10 at 2004 HP Classic of New



Orleans was lone top-10 of that season. Fell out of the top 125 (No. 183) on the money list in 2003. Recorded first victory at the 2002 Honda Classic. Victory jumped him from No. 149 in Official World Golf Ranking to No. 50 and qualified him for the 2002 Masters on the last day to qualify. Passed \$1-million mark for the first time in a single season in 2002. Earned TOUR card through sponsor exemptions in 2001. Ranked second behind Charles Howell III in TOUR non-member earnings with \$572,669 in 11 starts, including a T3 at Air Canada Championship and a T2 at the Texas Open. Earnings would have ranked him 91st on TOUR official money list. Made three starts in Nationwide Tour events in 2001, including a T2 at the Siouxland Open in July. Played from Australia to Mexico, on the Nationwide Tour, Canadian Tour and the Golden Bear Tour. After finishing his collegiate career at Georgia Tech in May 2000, decided to stay amateur and briefly took a job in finance. Played in the 2000 Westin Texas Open at LaCantera in October as an amateur and missed the cut. One month later, made his professional debut at the 2000 Australian Open. Amateur career was highlighted by a win at the 1997 U.S. Amateur. As a sophomore in 1998 at Georgia Tech, finished 21st at Masters and 14th at U.S. Open. Finish at Masters was best 72-hole performance by an amateur in 20 years. At Georgia Tech, was a two-time first-team All-American and the Yellow Jackets' second player to be a four-time All-ACC selection (along with David Duval). Awarded Fred Haskins Award in 1998 as the nation's top collegiate golfer. 1998 ACC Player of the Year. Father, Peter Kuchar, is an excellent tennis player who was ranked No. 1 in doubles at one time in Florida. Wife, Sybi, was a standout tennis player at Georgia Tech, where they met. Got started in golf when his mother, Meg, upgraded the country club membership to include golf when he was 12 and, along with dad, became hooked.

NATIONWIDE TOUR SUMMARY:

BEST NATIONWIDE TOUR CAREER FINISH: T2—2001 Siouxland Open.

MONEY & POSITION:

2001 — 38.739 —

NATIONWIDE TOUR CAREER LOW ROUND: 66-2 times, most recent 2001 Siouxland

NATIONWIDE TOUR CAREER SUMMARY: Tournaments Entered—3; in money—2; Top-10 finishes—1

NATIONWIDE TOUR CAREER EARNINGS: \$38,739

PGA TOUR SUMMARY:

PGA TOUR VICTORIES (1): 2002 The Honda Classic.

MONEY & POSITION:

2003 — 176,047 — 181 2005 — 402.786 — 159 2001 — 572 669 2002 —1,237,725 — 49 2004 — 509,257 — 139

BEST 2005 PGA TOUR FINISH: T10—MCI Heritage.

2005 PGA TOUR SUMMARY: Tournaments Entered—21; in money—9; Top-10 finish-

PGA TOUR CAREER SUMMARY: Tournaments Entered—121; in money—57; Top-10 finishes—8

PGA TOUR CAREER EARNINGS: \$2,898,484

LANGHAM, Franklin (LANG-um)

FULL NAME: James Franklin Langham BIRTHDATE: May 8, 1968 BIRTHPLACE: Thomson, GA RESIDENCE: Peachtree City, GA HEIGHT: 6-1 WEIGHT: 170 FAMILY: Wife, Ashley; Parker (4/29/97), FDIRATION. Carson (7/7/99), George (9/5/01), Oliver (5/13/05) EDUCATION: University of Georgia (1991, Risk Management and Insurance) SPE-CIAL INTERESTS: Hunting, fishing TURNED PROFESSIONAL: 1992 OTHER INFORMATION: Member of the PGA TOUR in 1996, 1998-2002 and 2005. Member of the Nationwide Tour in 1993-95,



1997 and 2003-04. Made the cut in 14 of 31 events on TOUR in 2005. T19 finishes at the FBR Open and the Barclays Classic represented his best outings of the year. Wrapped up the 2004 Nationwide Tour season No. 4 on the official money list, with \$312,896 and graduated to the PGA TOUR for second time in his career. Posted 13 top-25s in 16 made cuts. At the Rheem Classic, broke through for his second career Tour victory with a 72-hole total of 15-under 265, good for a two-stroke win over Keoke Cotner. A 9-under 61 in the second round was spurred on by the Tour's lowest nine-hole score of the season (28) and a seasonbest eight consecutive birdies (Nos. 3-10), one shy of the Nationwide Tour record of nine

set by Omar Uresti in 1994. At the time, the win established a new record for time between victories on the Nationwide Tour, only to be surpassed later by Scott Gump's win in Boise. Langham's last win came at the 1993 Permian Basin Open, a gap of 10 years, 8 months and 17 days. Led Tour in Scoring Average, was second in Greens in Regulation and Birdie Average, third in Putting Average and seventh in All-Around Ranking. Finished the 2003 Nationwide Tour season No. 65 on the money list with \$75,831. Finished No. 168 on the 2002 PGA TOUR money list, with \$238,461. Played in only 22 events on the 2001 PGA TOUR as season was cut short by left elbow surgery on Oct. 12. Achieved life-long dream by participating in his first Masters, finishing T40. Led PGA TOUR in Sand Saves at 68.9 percent. Enjoyed breakthrough season in 2000 in fourth PGA TOUR campaign. Eclipsed career-highs set the previous season in official money and ranking. Seven top-10s and three seconds also established career-highs. Ranking of 26th on the official money list marked his first top-30 finish in that category and qualified him for first TOUR Championship appearance. Produced second career runner-up at Doral-Ryder Open. Second-round 63 established a personal best. Had best seven-tournament stretch of short career during mid-season run in which he finished no worse than seventh in six of seven starts, including seventh-place finish at his first major, the PGA. Finished 76th on money list in 1999, his first time among the top 100. Had no exempt status on the 1997 PGA TOUR or Nationwide Tour but played in 16 Nationwide Tour events that year, with three top-10s and \$27,550 in prize money. Regained his TOUR card with a sixth-place finish at the 1997 PGA TOUR Qualifying Tournament. Finished 174th on the 1996 PGA TOUR money list. Fourth-place finish on the 1995 Nationwide Tour money list secured his PGA TOUR playing privileges for 1996 despite not winning a tournament. Three playoff losses a Nationwide Tour record that was tied in 2004 by Paul Gow. Captured the 1993 Permian Basin Open on the Nationwide Tour, where he defeated Doug Martin in a playoff. Was an All-American in 1991 at Georgia and was a member of the victorious 1991 U.S. Walker Cup team at Portmarnock GC in Dublin, Ireland. Walker Cup teammates included David Duval, Phil Mickelson and Jay Sigel. His wife, Ashley, has worked as his caddie in the past and is a former president of the Nationwide Tour Wives Association. On qualifying for 2001 Masters: "When I received my Masters invitation just before Christmas, it was almost like another Christmas present," he said. Grew up in nearby Thomson, GA, began going to Masters at age 8 and later manned the 16th hole leaderboard when he was in high school.

NATIONWIDE TOUR SUMMARY:

NATIONWIDE TOUR VICTORIES (2): 1993 Permian Basin Open. 2004 Rheem Classic. MONEY & POSITION:

1992 — 0 1995 — 158,990 — 4 2002 — 0 1993 — 71,235 — 18 1997 — 27,550 — 73 2003 — 75,831 — 65 1994 — 27,957 — 55 1998 — 2,860 — 187 2004 — 312,896 — 4

NATIONWIDE TOUR CAREER LOW ROUND: 61-2004 Rheem Classic/2

NATIONWIDE TOUR CAREER SUMMARY: Tournaments Entered—144; in money—

NATIONWIDE TOUR CAREER EARNINGS: \$677,319

PGA TOUR SUMMARY:

BEST PGA TOUR CAREER FINISHES: 2—2000 Doral-Ryder Open, Greater Milwaukee Open, T2—1998 Deposit Guaranty Golf Classic, 2000 Kemper Insurance Open.

MONEY & POSITION:

1992 —	0	1998 — 248,412 — 117	2002 —	238,461 — 168
1994 —	0	1999 — 535,652 — 76	2003 —	0
1996 —	83,632 — 174	2000 —1,604,952 — 26	2004 —	18,450
1997 —	0	2001 — 332,538 — 141	2005 —	380,436 — 164

PGA TOUR CAREER SUMMARY: Tournaments Entered—204; in money—108; Top-10 finishes—12

PGA TOUR CAREER EARNINGS: \$3,442,531

LARDON, Brad

FULL NAME: Bradford Thomas Lardon BIRTHDATE: April 29, 1965 **BIRTHPLACE**: New York, NY **RESIDENCE**: Austin, TX; plays out of The Hills of Lakeway **HEIGHT**: 5-9 **WEIGHT**: 170 **FAMILY**: Wife, Kim; Nicklaus, Margot, Will, Lilly Ann **EDUCATION**: Rice University (1988, Political Science) SPECIAL INTERESTS: Economics, politics TURNED PROFESSIONAL: 1989 OTHER INFORMATION: Member of PGA TOUR in 1991, 1994 and 2002-05. Member of the Nationwide Tour in 1990, 1993 and 1996-97. Most recently made the



cut in two of four starts on the 2005 PGA TOUR, with a T33 at the Valero Texas Open his best outing. Played in 17 events in 2004, with five made cuts. Best finish was T58 at the Cialis Western Ópen, where as an alternate was a late addition to the field and paired with Tiger Woods and Bob Estes. The 2003 season cut short to eight events after suffering herniated disk. Best finish was T39 at the BellSouth Classic, his only made cut of the season. Did not play again after FBR Capital Open in June. Finished T26 at the National Qualifying Tournament to retain his TOUR card for 2003 after finishing 209th on 2002 money list. In 98 career starts on the PGA TOUR, posted his best career finish with a T18 at the 1991 Independent Insurance Agent Open. Only top-10 finish on Nationwide Tour was a T8 at 1993 Louisiana Open. Winner of the 1995-96 Texas State Open. Winner 1987 Sam Houston

State Intercollegiate. Was U.S. top-five table-tennis player as junior. Teaching professional at Austin GC. Lists heroes as Lou Gehrig and Byron Nelson.

NATIONWIDE TOUR SUMMARY:

BEST NATIONWIDE TOUR CAREER FINISH: T8—1993 Louisiana Open.

MONEY & POSITION:

1990 —	4,648 — 116	1994 —	2,371 — 175	2003 —	1,259 — 348
1991 —	673 — 276	1996 —	3,410 — 170	2004 —	2,409 — 284
1993 —	20,961 — 74	1997 —	1,926 — 193	2005 —	1,247 — 356

NATIONWIDE CAREER LOW ROUND: 64-Dakota Dunes Open/2

NATIONWIDE TOUR CAREER SUMMARY: Tournaments Entered—89; in money—33;

Top-10 finishes—1

NATIONWIDE TOUR CAREER EARNINGS: \$38,903

PGA TOUR SUMMARY:

BEST PGA TOUR CAREER FINISH: T18—1991 Independent Insurance Agent Open.

MONEY & POSITION:

1991 —	20,926 - 205	1997 —	6,880 — 291	2004 —	40,253 — 235
1992 —	0	2002 —	71,511 — 209	2005 —	25,332 — 242
1994 —	21 429 — 223	2003 —	16 400 — 244		

PGA TOUR CAREER SUMMARY: Tournaments Entered—98; in money—33; Top-10 finishes—0

PGA TOUR CAREER EARNINGS: \$202,731

LARICK, Steve

FULL NAME: Steven Mark Larick BIRTHDATE: October 13, 1964 BIRTHPLACE: Nelsonville, OH RESIDENCE: Columbia, SC; plays out of Northwood GC HEIGHT: 5-8 WEIGHT: 160 FAMILY: Wife, Kimberly; Joshua (10/2/97), Lyndsey (10/1/01) EDUCATION: Elon University SPECIAL INTERESTS: Spending time with his family TURNED PROFESSIONAL: 1990 OTHER INFORMATION: Member of the Nationwide Tour in 1996 and 2005. Collected \$50,587 to finish No. 92 on the final money list in 2005. Made the cut in 10 of 25 tour-



naments, with four top-25 finishes. Finished T10 at the Lake Erie Charity Classic at Peek'n Peak Resort, seven shots behind winner Esteban Toledo. It represented his only top-10 showing of the season and second of his career. First top-10 came at the 1996 Omaha Classic. Made the cut in 10 of 20 starts to finish No. 65 on the final money list during his rookie season in 1996. Cracked the top 10 on three occasions, with a T2 at the Omaha Classic his career-best finish. Other top-25 finishes recorded at the Shreveport Open (T12) and the Boise Open (T23). Member of the Gateway Tour from 2003-04. Finished No. 7 on the Beach Series money list after making the cut in 13 of 14 starts on the 2004 Gateway Tour. Had 10 top-10 finishes, including a season-best fourth-place showing at the second event on the schedule. Played on the Hooters Tour from 1993-95. Winner of the Carolinas PGA Assistants Championship. Was an all-state soccer player in high school. Got his start in golf from his mom. Says making a 30-foot putt to T2 at the 1996 Omaha Classic as his biggest thrill in golf. Non golf-related jobs held included stint as a Domino's pizza deliveryman.

NATIONWIDE TOUR SUMMARY:

BEST NATIONWIDE TOUR CAREER FINISH: T2—1996 Omaha Classic.

MONEY & POSITION:

1996 — 31,010 — 65 2005 — 50,587 — 92

NATIONWIDE TOUR CAREER LOW ROUND: 65–2 times, most recent 2005 Cox Classic/1

NATIONWIDE TOUR CAREER SUMMARY: Tournaments Entered—45; in money—20; Top-10 finishes—2

NATIONWIDE TOUR CAREER EARNINGS: \$81,598

LASHLEY, Nate

FULL NAME: Nathan Clark Lashley BIRTHDATE: December 12, 1982 BIRTHPLACE: Scottsbluff, NE RESIDENCE: Scottsdale, AZ HEIGHT: 6-1 WEIGHT: 185 FAMILY: Single EDUCATION: University of Arizona (2005) SPECIAL INTERESTS: Water sports, skining, hunting TURNED PROFESSIONAL: 2005 OTHER INFORMATION: Will be playing his rookie season on the 2006 Nationwide Tour. Has never teed it up in a Nationwide Tour or PGA TOUR event. Lists playing in his first U.S. Amateur at Oakmont and making it to the final stage of



the 2005 PGA TOUR National Qualifying Tournament as his biggest thrills in golf. Helped lead the University of Arizona golf team to the finals of the 2004 NCAA Championship by making a 35-foot putt on the final hole of regionals. Was named a 2005 honorable mention All-American. Earned all-state honors in basketball three times during his career at Mitchell High School in Nebraska. Got his start in golf from his parents at the age of eight.

LAVOIE, Ryan (luh-VOI-ay)

FULL NAMÉ: Ryan Patrick LaVoie BIRTHDATE: December 17, 1977 BIRTHPLACE: Richland, WA RESIDENCE: Jupiter, FL HEIGHT: 6-0 WEIGHT: 205 FAMILY: Single EDUCATION: University of Oregon (2001, Sociology) SPECIAL INTERESTS: Basketball, movies, playing cards TURNED PROFESSIONAL: 2001 OTHER INFORMATION: Will be playing his rookie season on the 2006 Nationwide Tour. Only made cut in four career appearances on the Nationwide Tour came as an amateur at the 1999 Oregon Classic, finishing T45. A



member of the Golden Bear Tour from 2001-04, accumulating four wins. Best season came in 2004, with three victories, helping lead the Tour money list, with \$87,000. Excellent play earned him Player of the Year honors that season. Played most recently on the Gateway Tour, making the cut in 11 of 13 starts and finishing No. 37 on the money list. Cites playing in the 1999 U.S. Amateur at Pebble Beach GL as his biggest thrill in golf. Got his start in golf from his dad, who he also lists as his hero. Winner of five tournaments during his collegiate career at the University of Oregon, earning All-Pac 10 honors in 1998 and 2000.

NATIONWIDE TOUR SUMMARY:

BEST NATIONWIDE TOUR CAREER FINISH: T45—1999 Oregon Classic.

MONEY & POSITION:

2000 — 0 2001 — 0 2003 — 0 1996 — 0 2000 — 1,200 — 289 2004 — 0

NATIONWIDE CAREER LOW ROUND: 70-Oregon Classic/2

NATIONWIDE TOUR CAREER SUMMARY: Tournaments Entered—4; in money—1; Top-10 finishes—0

LILE, Craig

FULL NAME: Craig Alexander Lile BIRTHDATE: October 21, 1976 BIRTHPLACE: Capetown, South Africa RESIDENCE: Rogers, AR; plays out of Pinnacle CC HEIGHT: 5-11 WEIGHT: 170 FAMILY: Single EDUCATION: University of Arkansas (2001) TURNED PROFESSIONAL: 2001 OTHER INFORMATION: Member of the Nationwide Tour from 2003-05. Failed to crack the top 25 in his first 12 starts of the 2005 season. Put together rounds of 69-72-71-68 for an 8-under 280 at the Lake Erie Charity Classic at Peek'n Peak Resort for his first



top-10 finish of the 2005 campaign. Was T7, six shots behind champion Esteban Toledo. Made the cut in 15 of 21 starts on the 2004 Nationwide Tour. Finished inside the top 25 on seven occasions. Ranked No. 48 on the final money list, with \$121,469. Had his best showing of the season at the Permian Basin Charity Golf Classic. Made it to a playoff with eventual winner Charley Hoffman and Jeff Gove, finishing at 6-under-par 282 after rounds of 72-71-67-72. Collected \$39,600 for his efforts. Started the season with a T7 at the Chitimacha Louisiana Open, two of four top-10s on the season. Others were posted at the Lake Erie Charity Classic (T9) and the LaSalle Bank Open (T10). Began the 2003 campaign with no status and became one of record eight players who played their way onto the Nationwide Tour. Made the cut in nine of 16 events and ended the season No. 48 on the money list, with \$96,937. Posted top-10s at the Omaha Classic (second) and the Virginia Beach Open (T9). Set a Tour-record by making 31 birdies in Omaha. Birdied the final four holes for a 12-underpar 60 in the second round at Omaha to break The Champions Club course record. His 60 was also the lowest round posted on Tour in 2003. Shared the 36-hole lead with Todd Rose. Fired a final-round 65 but wound up two shots back of champion Bo Van Pelt, who carded a 62 to vault to title. Second-place check of \$59,400 secured his playing status for the remainder of the year. Played on the South African mini-tour from 2001-03. Had four top-10 finishes in 14 starts and was No. 7 on the season-long Order of Merit. Lost a playoff to Todd Rossetti at the 2003 Abilene Open on the Tight Lies Tour. Two-time All-American at the University of Arkansas. Two-time All-Southeastern Conference selection. SEC Freshman of the Year in 1998. Holds the Arkansas school record for most sub-70 rounds in a career, with 21. Qualified for the 2000 U.S. Open at Pebble Beach, where he missed the 36-hole cut. Father, who maintains a 7-handicap, got him started in the game. Splits time between Arkansas and South Africa.

NATIONWIDE TOUR SUMMARY:

BEST NATIONWIDE TOUR CAREER FINISHES: 2—2003 Omaha Classic, T2—2004 Permian Basin Charity Golf Classic.

MONEY & POSITION:

2001 — 1,726 — 260 2003 — 96,937 — 48 2005 — 43,401 — 102 2002 — 24,721 — 128 2004 — 121,469 — 48

NATIONWIDE TOUR CAREER LOW ROUND: 60-2003 Omaha Classic/2

NATIONWIDE TOUR CAREER SUMMARY: Tournaments Entered—67; in money—37;

Top-10 finishes—8

NATIONWIDE TOUR CAREER EARNINGS: \$288,253

PGA TOUR SUMMARY:

MONEY & POSITION:

PGA TOUR CAREER SUMMARY: Tournaments Entered—1; in money—0; Top-10 fin-

LIN, Wen-Tang

FULL NAME: Wen-Tang Lin BIRTHDATE: June 28, 1974 BIRTH-PLACE: Taipei, Taiwan RESIDENCE: Taipei, Taiwan HEIGHT: 5-7 WEIGHT: 160 FAMILY: Wife, Tiffany; William (11/7/99) SPECIAL INTERESTS: Fishing TURNED PROFESSIONAL: 1997 OTHER INFORMATION: Will be playing his rookie season on the 2006 Nationwide Tour. Has never teed it up in a Nationwide Tour or PGA TOUR event. Has accumulated 14 career wins during his eight-year career on the Taiwan Tour. Most recently made the cut in two of four



starts on the 2005 European Tour, with a T7 finish at the TCL Classic his best outing. On the 2004 European Tour, made the cut in all four starts, with a T12 at the Carlsberg Malaysian Open his best result. Has also played on the Japan Golf Tour and the Asian Tour. Winning a tournament is his biggest thrill in golf. Lists former PGA TOUR player T.C. Chen as his hero.

M

MAGINNES, John
FULL NAME: John David Maginnes BIRTHDATE: July 14, 1968
BIRTHPLACE: Atlanta, GA RESIDENCE: Greensboro, NC HEIGHT: 6-1 WEIGHT: 195 FAMILY: Wife, Dena; Jack Bristol (11/14/98); Sophie (5/23/01) EDUCATION: East Carolina University SPECIAL INTERESTS: Reading, sports TURNED PROFESSIONAL: 1991 OTHER INFORMATION: Member of the PGA TOUR 1996-97, 1999-2000 and 2003-05. Member of the Nationwide Tour 1994-95, 1998 and 2001-02. Struggled on both the PGA TOUR and Nationwide Tour



in 2005. A T46 at the John Deere Classic was his only made cut in 17 TOUR events, while a T64 at the Knoxville Open was his only weekend appearance on the Nationwide Tour in six starts. Due to elbow injury, limited to 12 PGA TOUR events in 2004, with two made cuts. Best finish was T41 in first start of season at Sony Open in Hawaii. Underwent season-ending, right-elbow surgery on June 30, 2004 to remove bone spurs. Surgery was performed by former TOUR player Dr. Bill Mallon in Durham, NC. Did some on-course commentary for USA Network. Regained his PGA TOUR card by finishing T7 at the 2003 PGA TOUR National Qualifying Tournament. Will receive a Major Medical Extension for 2005. Coupled with \$26,420 earned in 12 events in 2004 has the opportunity to play in 17 events to earn \$596,842 and match the \$623,262 winnings of 2004's No. 125, Tag Ridings. If he does so, will play out of the Major Medical Extension category for the remainder of the season. Spent 2003 on the PGA TOUR, with one top-10, a T5 at the B.C. Open for eighth top-10 of his career on the PGA TOUR. Best finish since a T5 at the 1998 Deposit Guaranty Classic. Finished 49th on the 2002 Nationwide Tour money list with two top-10s including a season's best second at the Greater Richmond Open. Three-time winner on the Nationwide Tour. Most recent victory came at the 2001 Carolina Classic in Raleigh, NC, just a short drive from his hometown of Durham and residence in Greensboro. Had emotional year during the 1999 TOUR season. His best finish came at the Motorola Western Open in July. Caddie Garland Dempsey collapsed on the 15th hole during the third round. Dempsey's heart stopped and Maginnes and ABC spotter Matt Moore performed CPR until paramedics arrived. Dempsey underwent successful quadruple bypass surgery. Maginnes was able to pull himself together and complete a 1-under-par 71 round. Fired a 2-under 70 on Sunday to finish in sixth place. Held the 36-hole lead the following week at the Greater Milwaukee Open on his way to a T10 showing. Career-best finish on the PGA TOUR came at the 1996 rain-shortened Buick Challenge. Was one of five players to share the 36-hole lead. Both the third and fourth rounds were rained out, resulting in a five-man playoff, which was won by Michael Bradley. First victory on the Nationwide Tour came in 1995 San Jose Open where he defeated Larry Silveira by three strokes. Won the 1998 Dakota Dunes Open, chipping in for birdie on the second playoff hole to defeat Ryan Howison and Sean Murphy. Shot 10-under-par 62 in the first round at Dakota Dunes. Ended 1998 season fifth on the money list to regain his TOUR card. Wife, Dena, used to caddie for him.

NATIONWIDE TOUR SUMMARY:

NATIONWIDE TOUR VICTORIES (3): 1995 San Jose Open. 1998 Dakota Dunes Open. 2001 Carolina Classic.

MONEY & POSITION:

1992 —	0	1996 —	3,215 — 172	2 2002 —	95,430 — 48
1993 —	338 — 281	1997 —	0	2005 —	1,283 — 349
1994 —	48,381 — 35	1998 — 14	45,210 — 5	5	
1995 —	91 125 — 16	2001 — 10	18 268 — 4	5	

BEST 2005 NATIONWIDE TOUR FINISH: T64—Knoxville Open.

NATIONWIDE TOUR CAREER LOW ROUND: 62-1998 Dakota Dunes Open/1

2005 NATIONWIDE TOUR SUMMARY: Tournaments Entered—6; in money—1; Top-

NATIONWIDE TOUR CAREER SUMMARY: Tournaments Entered—132; in money—

79; Top-10 finishes—18

NATIONWIDE TOUR CAREER EARNINGS: \$493,249

PGA TOUR SUMMARY

BEST PGA TOUR CAREER FINISH: T2—1996 Buick Challenge.

MONEY & POSITION:

1992 —	0	1998 —	172,165 — 153	2002 — 21,701
1995 —	2,807 — 324	1999 —	426,666 — 93	2003 — 308,928 — 155
1996 —	184,065 — 113	2000 —	211,749 — 158	2004 — 26,420 — 240
1997 —	110,166 — 164	2001 —	0	2005 — 10,080 — 257

BEST 2005 PGA TOUR FINISH: T46—John Deere Classic.

2005 PGA TOUR SUMMARY: Tournaments Entered—17; in money—1; Top-10 finish-

PGA TOUR CAREER SUMMARY: Tournaments Entered—196; in money—87; Top-10 finishes—8

PGA TOUR CAREER EARNINGS: \$1,474,747

MALINOWSKI, Nick

FULL NAME: Nick P. Malinowski BIRTHDATE: March 21, 1975 BIRTHPLACE: Dallas, TX RESIDENCE: Palm Beach Gardens, FL HEIGHT: 5-9 WEIGHT: 185 FAMILY: Single EDUCATION: University of Texas SPECIAL INTERESTS: Cooking, travel, spending time with family TURNED PROFESSIONAL: 1997 OTHER INFORMATION: Will be playing his rookie season on the Nationwide Tour in 2006. Has missed the cut in all three previous starts on Tour. Has also played on the Golden Bear Tour (1998-2003) and the Gateway Tour (2005). Lists



his dad, who gave him his start in golf, as his hero. Cites making it to the final stage of the 2005 PGA TOUR National Qualifying Tournament as his biggest thrill in golf. Earned all-area honors in high school in baseball and basketball. Once appeared on ESPN's "SportsCenter" while he was dancing in the aisles of a Dallas Stars hockey game. Served as Kris Cox's caddie on the 2004 PGA TOUR.

NATIONWIDE TOUR SUMMARY:

MONEY & POSITION:

2000 — 0 2001 — N

NATIONWIDE TOUR CAREER LOW ROUND: 70-2 times, most recent 2000 Monterrey

NATIONWIDE TOUR CAREER SUMMARY: Tournaments Entered—3; in money—0;

MALLINGER, John

FULL NAME: John Mallinger BIRTHDATE: September 25, 1979 BIRTHPLACE: Escondido, CA RESIDENCE: Long Beach, CA; plays out of Virginia CC HEIGHT: 6-0 WEIGHT: 170 FAMILY: Single EDÚ-CATION: Long Beach State (2002, Marketing) SPECIAL INTER-ESTS: Snowboarding, hanging out with friends TURNED PROFES-SIONAL: 2002 OTHER INFORMATION: Made the cut in seven of nine starts during his rookie season on the 2005 Nationwide Tour.



Finished No. 67 on the money list, with \$77,521. Notched the first of three top-10 finishes, with a T9 at the Preferred Health Systems Wichita Open. Came back the following week with a season-best T3 at the Cox Classic, finishing 19-under 265 and four shots behind winner Jason Gore. His 19-under 194 total in the final three rounds in Omaha represented the second-best 54-hole total of the season. Final top-10 finish came with a T6 at the Mark Christopher Charity Classic. Qualified for and made the cut at the 2005 U.S. Open, finishing T67. Winner of two west coast Hooters Tour events. Has also played on the Canadian Tour, where he was the medalist at the 2005 National Qualifying Tournament. Played in five events in 2005 rookie season with three top-10 finishes. Firstteam All-Big West Conference selection (1998-2001).

NATIONWIDE TOUR SUMMARY:

BEST NATIONWIDE TOUR CAREER FINISH: T3-2005 Cox Classic.

MONEY & POSITION:

2005 — 77,521 — 67 2003 -2004 -0

BEST 2005 NATIONWIDE TOUR FINISHES: T3—Cox Classic; T6—Mark Christopher Charity Classic; T9—Preferred Health Systems Wichita Open.

NATIONWIDE TOUR CAREER LOW ROUND: 63-2005 Cox Classic/2

2005 NATIONWIDE TOUR SUMMARY: Tournaments Entered—9; in money—7; Top-

NATIONWIDE TOUR CAREER SUMMARY: Tournaments Entered—11; in money—7; Top-10 finishes—3

NATIONWIDE TOUR CAREER EARNINGS: \$77,521

PGA TOUR SUMMARY:

BEST PGA TOUR CAREER FINISH: T67—2005 U.S. Open.

MONEY & POSITION:

2005 — 13,553

BEST 2005 PGA TOUR FINISH: T67—U.S. Open.

2005 PGA TOUR SUMMARY: Tournaments Entered—1; in money—1; Top-10 finishes—0

PGA TOUR CAREER SUMMARY: Tournaments Entered—1; in money—1; Top-10 fin-

PGA TOUR CAREER EARNINGS: \$13,553

MARTIN, Casey

FULL NAME: Casey Martin BIRTHDATE: June 2, 1972 BIRTHPLACE: Eugene, OR RESIDENCE: Eugene, OR; plays out of Eugene CC HEIGHT: 6-2 WEIGHT: 170 FAMILY: Single EDUCATION: Stanford University (1995, Economics) SPECIAL INTERESTS: Piano, Bible study TURNED PROFESSIONAL: 1995 OTHER INFORMATION: Member of the PGA TOUR in 2000 and Nationwide Tour in 1998-99 and 2001-05. In nine starts on Tour in 2005, a T60 at the Albertsons Boise Open was his only



made cut. T12 at the Oregon Classic represented his best finish on the 2004 Nationwide Tour. Ended the season making two cuts in eight starts. Finished T69 in both starts on the 2004 PGA TOUR—AT&T Pebble Beach National Pro-Am and the Chrysler Classic of Tucson. Made the cut in 11 of 22 starts on the 2003 Nationwide Tour. His T24 at the Mark Christopher Charity Classic and T14 at the Monterey Peninsula Classic were his best finishes of the year. Made the cut in five of 14 starts in 2002. Was T3 at the inaugural LaSalle Bank Open. Opened with a 3-over 75 but rallied with rounds of 67-70-68 to post his best finish since a third-place effort at the 1999 New Mexico Classic. Made the cut in 14 of 29 PGA TOUR events in 2000, with his only top-25 finish a T17 at the Touchstone Energy Tucson Open. Round of the year was a 64 in the first round of the Invensys Classic in Las Vegas. Earned his first Nationwide Tour win at the 1998 season-opening Lakeland Classic. Finished at 19-under par (269) to win by one stroke over Steve Lamontagne. Made the cut in 16 of 22 events and ended the year No. 29 on the money list. Followed up his rookie year with even more impressive second year, finishing 14th on the 1999 money list, with \$122,742 to earn his 2000 PGA TOUR card. Made the cut in 13 of 24 1999 events with two runner-up and one third-place finish. Lost playoff at the 1999 Cleveland Open when Matt Gogel eagled the second extra hole. Also finished second at the 1999 Omaha Classic. Second-team All-American in 1994 at Stanford. In 1995, was named an academic All-American. Member of Stanford's 1994 NCAA Championship team. College teammate of current PGA TOUR members Tiger Woods and Notah Begay III. Suffers from a birth defect in his right leg known as Klippel-Trenaunay-Webber Syndrome. In order to walk, has to wear a strong support stocking to keep the swelling down. His father started him and his brother in the game at age 6.

NATIONWIDE TOUR SUMMARY:

NATIONWIDE TOUR VICTORIES (1): 1998 Lakeland Classic.

MONEY & POSITION:

1995 —	0		2001 —	17,197 — 143	2004 —	12,653 — 174
1998 —	81,937 —	29	2002 —	30,218 — 117	2005 —	1,934 — 300
1999 —	122.742 —	14	2003 —	26.553 — 123		

BEST 2005 NATIONWIDE TOUR FINISH: T60—Albertsons Boise Open.

NATIONWIDE TOUR CAREER LOW ROUND: 63–1999 Cleveland Open/2

2005 NATIONWIDE TOUR SUMMARY: Tournaments Entered—9; in money—1; Top-10 finishes—0

NATIONWIDE TOUR CAREER SUMMARY: Tournaments Entered—121; in money—57; Top-10 finishes—10

NATIONWIDE TOUR CAREER EARNINGS: \$293,233

PGA TOUR SUMMARY:

BEST PGA TOUR CAREER FINISH: T17—2000 Touchstone Energy Tucson Open. **MONEY & POSITION:**

1998 — 37,221 — 221	2002 —	0	2005 —	10,547
2000 — 143,248 — 179	2003 —	0		
2001 — 0	2004 —	15 858		

BEST 2005 PGA TOUR FINISH: T65—AT&T Pebble Beach National Pro-Am.

2005 PGA TOUR SUMMARY: Tournaments Entered—1; in money—1; Top-10 finishes—0

PGA TOUR CAREER SUMMARY: Tournaments Entered—41; in money—19; Top-10 finishes—0

PGA TOUR CAREER EARNINGS: \$206.874

MARTIN, Jeff

FULL NAME: Jeffrey William Martin BIRTHDATE: December 13, 1973 BIRTHPLACE: Portland, ME RESIDENCE: Warwick, RI; plays out of Shelter Harbor GC (Charlestown, RI) HEIGHT: 6-0 WEIGHT: 195 FAMILY: Wife, Susan; Cameron William (9/25/01), Brooke Elizabeth (6/22/04) SPECIAL INTERESTS: Reading, movies, all sports TURNED PROFESSIONAL: 1997 OTHER INFORMATION: Will be making his first start on the 2006 Nationwide Tour. Only two career starts on the PGA TOUR resulted in missed cuts (2005 PGA



Championship and 2004 Deutsche Bank Championship). Gained entrance into the PGA Championship with a 22nd-place finish at the 2005 National Club Professional Championship. Played on the Cleveland Golf Tour in 2005, making the cut in six of seven starts. Lists playing in the 2005 PGA Championship as his biggest thrill in golf. Got his start in golf from his dad. Serves as an assistant professional at Shelter Harbor GC in Rhode Island.

PGA TOUR SUMMARY:

MONEY & POSITION:

2004 — 0 2005 —

2005 — 0

PGA TOUR CAREER SUMMARY: Tournaments Entered—2; in money—0; Top-10 finishes—0

MATSUO, Hiroshi (hih-ROE-she MATT-sue-oh)

FULL NAME: Hiroshi Harry Matsuo BIRTHDATE: June 7, 1969 BIRTHPLACE: Queens, NY RESIDENCE: Jupiter, FL; plays out of Bear Lakes G&CC (West Palm Beach, FL) HEIGHT: 6-3 WEIGHT: 190 FAMILY: Wife, Tammy; Mackenzie (10/14/99) EDUCATION: Auburn University (1994, Business Marketing) SPECIAL INTERESTS: Restaurant, fishing TURNED PROFESSIONAL: 1996 OTHER INFORMATION: Member of the Nationwide Tour in 2000, making eight cuts in 26 appearances. Finished T5 at the Permian Basin Open



for his best career outing. Missed the cut in his only four PGA TOUR starts, including most recently at the 2003 U.S. Open. Leading money-winner on the Golden Bear Tour in 2001 and 2002. Eagled the final hole to win the 2002 Golden Bear Tour Championship, earning \$60,000 in the process and Player of the Year honors. Won the 1998 Santo Domingo (Chile) Open on the Tour Del Pacifico. Lists playing in the 2003 U.S. Open as his biggest thrill in golf. Named Southeastern Conference Freshman of the Year at Auburn. His father was an assistant at Westchester CC and introduced him to the game when he was growing up. Managed his family's two Japanese restaurants after graduating from college. Lists Jack Nicklaus as his hero.

NATIONWIDE TOUR SUMMARY:

BEST NATIONWIDE TOUR CAREER FINISH: T5—2000 Permian Basin Open. **MONEY & POSITION:**

2000 — 30,431 — 110 2001 — 1,693 — 263

NATIONWIDE TOUR CAREER LOW ROUND: 64–2000 Permian Basin Open/2

NATIONWIDE TOUR CAREER SUMMARY: Tournaments Entered—27; in money—9; Top-10 finishes—1

NATIONWIDE TOUR CAREER EARNINGS: \$32,124

PGA TOUR SUMMARY:

MONEY & POSITION:

1995 — 0 1998 — 0 2003 — 0

PGA TOUR CAREER SUMMARY: Tournaments Entered—4; in money—0; Top-10 finishes—0

MATTIACE, Len (muh-TEECE)

FULL NAME: Leonard Earl Mattiace BIRTHDATE: October 15, 1967 BIRTHPLACE: Mineola, NY RESIDENCE: Jacksonville, FL HEIGHT: 6-1 WEIGHT: 185 FAMILY: Wife, Kristen; Gracee Lauren (7/4/97), Noelle Anna (12/1/00) EDUCATION: Wake Forest University (1990, Sociology) SPECIAL INTERESTS: All sports TURNED PROFES-SIONAL: 1990 OTHER INFORMATION: Struggled in 2005, with only nine made cuts in 34 starts. Best finish was T12 at the Barclays Classic. Will play on the PGA TOUR out of the Past Champion catego-



or in 2006 after being fully exempt in 1993 and 1996-2004. Injured both knees in December 2003 while skiing in Vail, CO. Following surgery, made his comeback in March 2004 at The Honda Classic, where he missed the cut. Did not post a top-10 for the first time in his 10-year PGA TOUR career. Playing in his first Masters in 2003 as a professional and first in 15 years (1988 as an amateur), fired the best round of the tournament, a 7-under 65, in the final round to tie Mike Weir and force the first Masters playoff since 1990. Began the day five strokes back of the third-round leader Jeff Maggert. Held a two-stroke lead over Weir during the back nine before he bogeyed the 18th hole and Weir birdied No. 15 and made a six-footer for par on the 18th to force the playoff. Weir won the playoff with bogey on the first extra hole. Career year in 2002 on the strength of two victories. Made 25 cuts in 28 starts and collected more than \$2 million in a single season for the first time. Captured first career

PGA TOUR victory at the Nissan Open in 220th start. Tied for the lead on the tournament's 72nd hole, he two-putted from 30 feet while co-leader Scott McCarron was unable to get up-and-down for par. Rounds of 69-65-67-68—269 was one better than McCarron, Brad Faxon and Rory Sabbatini. Won the Fed Ex St. Jude Classic by one stroke over Tim Petrovic. Seven strokes off the pace after 54 holes and closed with a 64. Paycheck of \$684,000 was largest of career. Career-best five top-10s in 2000, including a T9 at THE PLAYERS Championship. Best effort of the season came at Tampa Bay Classic, a T3. In hometown of Ponte Vedra Beach, FL, finished T5 at THE PLAYERS Championship in 1998. Won first Compaq World Putting Championship in 1996. Earned TOUR membership for 1996 via National Qualifying Tournament after finishing 69th on Nationwide Tour money list, with \$27,430. Rookie on TOUR in 1993 after earning initial TOUR card through Q-chool. Captured 1984 Florida High School Championship. Member of Wake Forest's 1986 NCAA Championship team, along with current PGA TOUR player Billy Andrade. Was first encouraged to play golf by his father Louis at age six. Is left-handed but plays golf right-handed. Has his own charitable organization, "Len's Friends" that aids Jacksonville, FL, charities with a series of golf events. Web site for event is lensfriends.org.

NATIONWIDE TOUR SUMMARY:

BEST NATIONWIDE TOUR CAREER FINISHES: T5-1995 Cleveland Open, Buffalo

MONEY & POSITION:

1991 —	495 —	315	1993 —	0	1995 —	27,430 — 69
1992 —	20,760 —	64	1994 —	0	1996 —	1,750 — 198

NATIONWIDE TOUR CAREER LOW ROUND: 65-1995 Buffalo Open/3

NATIONWIDE TOUR CAREER SUMMARY: Tournaments Entered—54; in money—29; Top-10 finishes—3

NATIONWIDE TOUR CAREER EARNINGS: \$50,435

PGA TOUR SUMMARY:

PGA TOUR VICTORIES (2): 2002 Nissan Open, FedEx St. Jude Classic.

MONEY & POSITION:

1988 —	0	1998 — 418,416 — 68	2003 —1,221,476 — 56
1991 —	0	1999 — 403,115 — 100	2004 — 213,707 — 188
1993 —	74,521 — 160	2000 — 762,979 — 61	2005 — 209,638 — 191
1996 —	238,977 — 92	2001 — 592,781 — 84	
1997 —	315,656 — 77	2002 —2,194,064 — 18	

BEST 2005 PGA TOUR FINISH: T12—Barclays Classic.

2005 PGA TOUR SUMMARY: Tournaments Entered—34; in money—9; Top-10 finishes—0

PGA TOUR CAREER SUMMARY: Tournaments Entered—330; in money—194; Top-10 finishes—23

PGA TOUR CAREER EARNINGS: \$6,645,329

MCCANN, Brian

FULL NAME: Brian James McCann BIRTHDATE: October 25, 1974 BIRTHPLACE: Montreal, Quebec, Canada RESIDENCE: Mississauga, Ontario, Canada; plays out of the National GC of Canada (Woodbridge, Ontario) HEIGHT: 5-11 WEIGHT: 170 FAMILY: Wife, Wendy EDUCATION: Arkansas State University (1997, Business Administration) SPECIAL INTERESTS: Movies, reading, crossword puzzles TURNED PROFESSIONAL: 1998 OTHER **INFORMATION:** Member of the Nationwide Tour in 2004, finishing



the season No. 120 on the money list with \$30,075. Made the cut in 10 of 27 tournaments that year, with a T9 at the Virginia Beach Open, his lone top-10 finish. Has also played on the South African Tour and the Canadian Tour (2002-03). Winner of the Portugal Azores Open in 2001. Represented Canada at the Four Nations Cup in 1997 and was a member of the Canadian World Amateur team in 1996. Two-time top-ranked amateur in Ontario (1995-96). Lists hockey as his favorite sport and cites Wayne Gretzky as his hero. Got his start in golf from his dad.

NATIONWIDE TOUR SUMMARY:

BEST NATIONWIDE TOUR CAREER FINISH: T9—2004 Virginia Beach Open.

— 30,075— 120 2005 — 0

NATIONWIDE TOUR CAREER LOW ROUND: 66-2004 Rheem Classic/1

2005 NATIONWIDE TOUR SUMMARY: Tournaments Entered—1; in money—0; Top-10 finishes—0

NATIONWIDE TOUR CAREER SUMMARY: Tournaments Entered—28; in money—10; Top-10 finishes—1

NATIONWIDE TOUR CAREER EARNINGS: \$30,075

MILLER, Andy
FULL NAME: Brent Andrew Miller BIRTHDATE: February 3, 1978
BIRTHPLACE: Napa, CA RESIDENCE: Napa, CA HEIGHT: 6-1
WEIGHT: 180 FAMILY: Single EDUCATION: Brigham Young University (2000) **SPECIAL INTERESTS:** Fishing, all sports **TURNED** PROFESSIONAL: 2000 OTHER INFORMATION: Has served on a Mormon mission in Mexico the past two years and has not played competitive golf since 2003. Was a rookie on the PGA TOUR that year. Earned a spot in the field at the Sony Open in Hawaii through the



Monday qualifier and finished T58. Posted his best finish at the B.C. Open, where he finished T31. Opened with a 72 followed by three rounds in the 60s. B.C. Open finish topped his previous best showing, which was a T42 at the FBR Capital Open. Was T26 at the 2002 PGA TOUR National Qualifying Tournament in La Quinta, CA, to earn his TOUR card. Monday-qualified at the 2002 Touchstone Energy Tucson Open but missed the 36-hole cut. Also qualified for the 2002 U.S. Open and finished T62. Played in the 2002 Utah Classic in September via a sponsor exemption and T4. Two weeks later won the State Farm Open in Rancho Cucamonga, CA, in a playoff after shooting a final-round, 5-under-par 66, to earn a fully-exempt spot on the Nationwide Tour for the remainder of 2002 and all of 2003. At the time was the 15th Monday qualifier to win on the Nationwide Tour. Turned professional in September 2000. Made his first PGA TOUR start on a sponsor exemption at the Air Canada Championship, finishing T72. Four-time All-American at Brigham Young University who helped the Cougars reach as a high as No. 5 in the national rankings. Member of the 2002 Palmer Cup team and the Pacific Coast Amateur team. Finished runner-up in the 1997 and 1999 Western Amateur. Father, NBC golf analyst Johnny Miller (BYU, 1968), has won 25 PGA TOUR events, including the U.S. Open (Oakmont, 1973) and the British Open (Royal Birkdale, 1976).

NATIONWIDE TOUR SUMMARY:

NATIONWIDE TOUR VICTORIES (1): 2002 State Farm Open.

MONEY & POSITION:

2002 — 103,157 — 45

NATIONWIDE TOUR CAREER LOW ROUND: 66-2002 State Farm Open/4

NATIONWIDE TOUR CAREER SUMMARY: Tournaments Entered—7; in money—5; Top-10 finishes—2

NATIONWIDE TOUR CAREER EARNINGS: \$103,157

PGA TOUR SUMMARY:

BEST PGA TOUR CAREER FINISH: T31-2003 B.C. Open.

MONEY & POSITION:

2000 — 5,640 2003 — 134,930 — 190

PGA TOUR CAREER SUMMARY: Tournaments Entered—30; in money—15; Top-10

PGA TOUR CAREER EARNINGS: \$153,364

MITCHELL, Stiles

FULL NAME: Stiles Mitchell BIRTHDATE: October 10, 1965 BIRTH-PLACE: Augusta, GA RESIDENCE: Baton Rouge, LA; plays out of The Bluffs on Thompson Creek (St. Francisville, LA) HEIGHT: 6-2 WEIGHT: 270 FAMILY: Wife, Tiffany; Ella Grace (9/2/03), Jack Henry (1/25/05) EDUCATION: Georgia Southern University SPECIAL INTERESTS: Family, pets, fishing, hunting TURNED PROFESSION-AL: 1993 OTHER INFORMATION: Member of the Nationwide Tour



from 1998-2004. Failed to make a cut in four starts during the 2005 season. Made two of eight cuts in 2004, with a T37 at the Samsung Canadian PGA Championship his best outing. Made the cut in four of 14 starts in 2003, with his best performance a T25 at the Lake Erie Charity Classic, where he was T5, two strokes off the pace after 36 holes. Made the cut in seven of 24 starts in 2002, with his best finish a T7 at the Dayton Open. Posted a career-best 8-under 64 on Sunday to move into the top 10. His 17under par score also matched his career-best, a similar 17-under at the 2001 Shreveport Open. Finished No. 2 in Driving Distance (312.9 yards) that year. Made the cut in eight of 19 tournaments in 2001 with his best finish coming in his last event of the year, a T3 at the Shreveport Open. Made the cut in five of 20 events in 2000, with his best finish a T12 at the Knoxville Open. Best year came in his rookie season in 1998 when he won the Permian Basin Open for his first career title. Posted rounds of 69-69-67-71 (12-under) to join Woody Austin and Jeff Barlow in a playoff at The Club at Mission Dorado. Collected first-place check of \$40,500 when he parred the first extra hole to win the playoff. Finished No. 1 in Driving Distance in 1998 with a 306.7 yard average. Winner of the 1997 Spencer Communications Classic on the Hooters Tour. Named Most Improved Player on 1997 Hooters Tour. Winner of numerous long-drive competitions, including the 1996 Master Blaster Long Drive Competition, featuring 24 of the longest drivers in the country. Made it to final stage of PGA TOUR National Qualifying Tournament on his first try. Is nicknamed "Big Daddy.

NATIONWIDE TOUR SUMMARY:

NATIONWIDE TOUR VICTORIES (1): 1998 Permian Basin Open.

MONEY & POSITION:

1998 —	47,049 — 51	2001 —	41,502 — 90	2004 —	3,690 — 254
1999 —	7,044 — 144	2002 —	30,671 — 116	2005 —	0
2000 —	14.389 — 160	2003 —	9.871 — 195		

NATIONWIDE TOUR CAREER LOW ROUND: 64-2002 Dayton Open/4

2005 NATIONWIDE TOUR SUMMARY: Tournaments Entered—4; in money—0; Top-10 finishes—0

NATIONWIDE TOUR CAREER SUMMARY: Tournaments Entered—145; in money—44; Top-10 finishes—4

NATIONWIDE TOUR CAREER EARNINGS: \$154,216

PGA TOUR SUMMARY:

MONEY & POSITION:

995 — 0 1998 — 0

PGA TOUR CAREER SUMMARY: Tournaments Entered—2; in money—0; Top-10 finishes—0

MOLDER, Bryce

FULL NAME: Bryce Wade Molder BIRTHDATE: January 27, 1979 BIRTHPLACE: Harrison, AR RESIDENCE: Conway, AR; plays out of Chenal CC (Little Rock, AR) HEIGHT: 6-0 WEIGHT: 175 FAMILY: Single EDUCATION: Georgia Tech (2001, Management) SPECIAL INTERESTS: Basketball, fishing, skiing, golf course architecture TURNED PROFESSIONAL: 2001 OTHER INFORMATION: Made the cut in 13 of 25 starts on the 2005 Nationwide Tour, with six top-25



finishes. Finished the season No. 99 on the money list, with \$44,365. Failed to crack the top 10 throughout the year, with a T15 at the Canadian PGA Championship his best showing. Made the cut in 13 of 22 starts on the 2004 Nationwide Tour, including seven top-25 finishes. Ended the year No. 50 on the official money list, with \$115,466. Began the year with no status on Tour, but took advantage of his opportunities to play by notching four consecutive top-10 finishes in June to gain Special Temporary Member status for the remainder of 2004. Top-10s posted at Knoxville Open (T9), LaSalle Bank Open (T6), Northeast Pennsylvania Classic (T5) and the Lake Erie Charity Classic (T7). Added another top 10 late in the season, finishing T5 at the Miccosukee Championship. Finished the season No. 2 in Putting Average (1.733). Made the cut in 10 of 22 PGA TOUR events in 2002, with four top-25 finishes. T9 at the Compaq Classic of New Orleans in early May for his first top 10 of the season, earning \$112,500. Tied for second, one stroke behind leader and eventual champion K.J. Choi through 54 holes at 11-under-par. Strong track record at English Turn G&CC, having captured an American Junior Golf Association event there in 1996 with a field that included David Gossett, Charles Howell III and Matt Kuchar. Shot PGA TOUR career-best 63 to tie Joe Durant for first-round lead at the Verizon Byron Nelson Classic before eventually finishing T22. Paycheck of \$66,500 for T12 finish at the Buick Classic surpassed what the 150th player on the 2001 PGA TOUR money list made (\$279,877), allowing him to join the PGA TOUR as a Special Temporary Member. Status allowed him to use unlimited sponsor exemptions for the remainder of the season. Four-time, first-team All-American at Georgia Tech, joining former Yellow Jacket David Duval, Phil Mickelson and Gary Hallberg as the only four to be so honored. Winner of Fred Haskins Award and named Dave Williams National Player of the Year following senior year in 2001. Named Jack Nicklaus Player of the Year in 1998 and 2001. Three-time ACC Player of the Year (1999-2001) and ACC Rookie of the Year (1998). Represented United States at the Walker Cup 1999 and 2001) and Palmer Cup (1998-1999-2001). Holds NCAA records for lowest career stroke average (70.69) and lowest single-season stroke average (69.43). Tied the NCAA 18-hole scoring record (60). Two-time Academic All-American (2000-01). U.S. Amateur quarterfinalist in 1998 and 2000. Three-time AJGA All-America selection (1995-97). Born with no left pectoral muscle (which makes that side of his chest concave), and also has Poland Syndrome, a fairly rare defect that made his left hand much smaller than his right. Underwent two surgeries before he was 5 years old because three fingers on his left hand were webbed together up to the knuckle. Shot a 12-under-par 60 at Chenal CC in Little Rock while playing with fellow Arkansas native and then-U.S. President Bill Clinton in August 1999.

NATIONWIDE TOUR SUMMARY:

BEST NATIONWIDE TOUR CAREER FINISH: 2—2002 Jacob's Creek Open Championship.

MONEY & POSITION:

2002 — 72,064 — 61 2004 — 115,465 — 50 2003 — 19,287 — 148 2005 — 44,365 — 99

BEST 2005 NATIONWIDE TOUR FINISHES: T15—Canadian PGA Championship; T20—Permian Basin Charity Golf Classic

NATIONWIDE TOUR CAREER LOW ROUND: 64–2004 Miccosukee Championship/1 2005 NATIONWIDE TOUR SUMMARY: Tournaments Entered—25; in money—13; Top-10 finishes—0

NATIONWIDE TOUR CAREER SUMMARY: Tournaments Entered—68; in money—34; Top-10 finishes—7

NATIONWIDE TOUR CAREER EARNINGS: \$251,181

PGA TOUR SUMMARY:

BEST PGA TOUR CAREER FINISH: 3—2001 Reno-Tahoe Open.

MONEY & POSITION:

PGA TOUR CAREER SUMMARY: Tournaments Entered—37; in money—14; Top-10 finishes—2

PGA TOUR CAREER EARNINGS: \$569,849

MOORE, Will

FULL NAME: William Lee Moore, Jr. BIRTHDATE: August 27, 1973
BIRTHPLACE: Nashville, TN RESIDENCE: Dallas, TX; plays out of
Lakewood CC HEIGHT: 5-11 WEIGHT: 170 FAMILY: Single EDUCATION: Mississippi State University (1997, Fitness Management) SPECIAL INTERESTS: Music, outdoors activities TURNED PROFES
IONAL: 1997 OTHER INFORMATION: Failed to make a cut in eight
appearances during his rookie season on the 2005 Nationwide Tour.
Had a hole-in-one on No. 17 during the first round of the Rheem



Classic. Had also missed the cut in four previous appearances prior to 2005. Was named the Canadian Tour Rookie of the Year in 2004 after making nine of 13 cuts. Finished the season No. 20 on the Order of Merit. Has also finished inside the top 20 on the money list twice during his career on the Tight Lies Tour. Got his start in golf after sustaining a soccer injury.

NATIONWIDE TOUR SUMMARY:

MONEY & POSITION:

1999 — 0 2004 — 0 2003 — 0 2005 — 0

NATIONWIDE TOUR CAREER LOW ROUND: 69–2 times, most recent 2005 BMW Charity Pro-Am at The Cliffs/3

2005 NATIONWIDE TOUR SUMMARY: Tournaments Entered—8; in money—0; Top-10 finishes—0

NATIONWIDE TOUR CAREER SUMMARY: Tournaments Entered—12; in money—0; Top-10 finishes—0

PGA TOUR SUMMARY:

MONEY & POSITION:

2003 — 0

PGA TOUR CAREER SUMMARY: Tournaments Entered—1; in money—0; Top-10 fin-ishes—0

MORSE, Andy

FULL NAME: Andrew Morse BIRTHDATE: December 29, 1958 BIRTHPLACE: Boston, MA RESIDENCE: Needham, MA; plays out of Blue Hill CC (Canton, MA) HEIGHT: 6-0 WEIGHT: 180 FAMILY: Wife, Sue SPECIAL INTERESTS: Computers, video games, radio-control planes TURNED PROFESSIONAL: 1984 OTHER INFORMATION: Member of the Nationwide Tour from 1990-93 and 2000-05. Made the cut in four of 10 starts in 2005. Making his first start of the season notched a T9 at the Scholarship America Showdown. Rounds of 72-



64-68-72 left him at 4-under 276, 10 shots behind winner Jason Gore. Only other top-25 was T21 at the Price Cutter Charity Championship. Made the cut in 12 of 23 starts on the 2004 Nationwide Tour. Cracked the top 25 on two occasions, including a season-best, seventhplace showing at the Rheem Classic and T22 at the Lake Erie Charity Classic. Snuck into the top 100, claiming the No. 100 spot, with \$43,357 in earnings. Made the cut in half of his 20 starts in 2003, with his only top-10 coming at the Dayton Open where he posted four rounds in the 60s. His T4 at Dayton was his highest finish since winning the 2000 Utah Classic. Made the cut in seven of 17 starts in 2002, with his only top-10 coming at the Price Cutter Charity Championship. Second-round 63 helped him to a T8 finish in Springfield. Earned his first career win at the 2000 Utah Classic, where he opened with a 64 to trail leader Mark Hensby by one shot. Second-round 66 gave him a four-stroke lead at the halfway mark. Third-round 71 cut his lead to two over Bo Van Pelt. Closing 4-under 68 pushed him to twostroke win over John Riegger. Season total of \$159,423 was more than he had earned in previous 112 starts on Nationwide Tour. Ranked No. 2 in Scoring Average (70.16) and No. 3 in Putting (1.735). Previous best year came in 1992 when he finished 21st on the money list, making the cut in 20 of 30 events, with six top-10 finishes. Winner of seven Hooters Tour events from 1995-99. Won the Northeast Open in 1986-87, the New England Open in 1986-87. the Massachusetts Open in 1989 and 1993, the Maine Open in 1989 and the New Hampshire Open in 1989. Played the Southern Africa Tour in 1988-89.

NATIONWIDE TOUR SUMMARY:

NATIONWIDE TOUR VICTORIES (1): 2000 Utah Classic.

MONEY & POSITION:

1990 —	24,859 —	39	1997 —	784 — 249	2003 —	36,216 — 106
1991 —	38,387 —	25	2000 —	159,423 — 18	2004 —	43,357 — 100
1992 —	54,570 —	21	2001 —	46,798 — 85	2005 —	21,302 — 146
1993 —	16 478 —	87	2002 —	22 777 — 131		

BEST 2005 NATIONWIDE TOUR FINISH: T9—Scholarship America Showdown.

NATIONWIDE TOUR CAREER LOW ROUND: 63—2002 Price Cutter Charity Championship/2

2005 NATIONWIDE TOUR SUMMARY: Tournaments Entered—10; in money—4; Top-10 finishes—1

NATIONWIDE TOUR CAREER SUMMARY: Tournaments Entered—220; in money—114; Top-10 finishes—22

NATIONWIDE TOUR CAREER EARNINGS: \$464,951

PGA TOUR SUMMARY:

BEST PGA TOUR CAREER FINISH: T49—1996 Canon Greater Hartford Open.
MONEY & POSITION:

1985 —	0	1996 —	11,355 — 270	1998 —	0
1991 —	0	1997 —	0	2004 —	0

PGA TOUR CAREER SUMMARY: Tournaments Entered—10; in money—3; Top-10 fin-ishes—0

PGA TOUR CAREER EARNINGS: \$11,355

MOSS, Perry

FULL NAME: Robert Perry Moss BIRTHDATE: July 12, 1969 BIRTH-PLACE: Shreveport, LA RESIDENCE: Shreveport, LA HEIGHT: 6-0 WEIGHT: 210 FAMILY: Wife, Sherri; Sydney (8/3/04) EDUCATION: Louisiana State University (1991) SPECIAL INTERESTS: Fishing, tennis, college football TURNED PROFESSIONAL: 1991 OTHER INFORMATION: Member of the Nationwide Tour in 1992, 1994, 1998 and 2001-02. Was a PGA TOUR member in 1993, 1999-2000. Most recently finished T49 at the 2004 Lake Erie Charity Classic, his only



made cut that season in four starts. Made the cut in six of 15 starts on the 2002 Nationwide Tour, with his only top-25 finish a T11 at the Louisiana Open. Made eight cuts out of 15 tournaments in 2001. Best finish was a T20 at the Permian Basin Open. Finished 146th on the money list, with earnings of \$16,577. Played in 21 PGA TOUR events in 2000 and made the cut in six, with his best finish a T15 at the Michelob Championship. Earned his 1999 PGA TOUR card by finishing T35 at the 1998 Qualifying Tournament. Played in 22 PGA TOUR events in 1999 and made 14 cuts. Best finish was a T3 at the Southern Farm Bureau Classic where he was 10-under par for the 54-hole event. Collected a career-best \$104,000 for his finish. Had two second-place finishes and one third on the 1998 Nationwide Tour. Held the 54-hole lead at the 1998 Huntsville Open, but final-day 73 dropped him to third place, one stroke out of a playoff between Brent Schwarzrock and tournament winner Dennis Paulson. T2 at the Monterrey Open and the Dominion Open. Was the fifth player in Nationwide Tour history to win an event as a Monday qualifier, which he did at the 1992 Texarkana Open. Posted rounds of 65-66-66 and finished 17-under par in winning by six strokes at Texarkana. Was a co-medalist with four others at the 1992 PGA TOUR Qualifying Tournament. Lists his daughter, Sydney, as his hero.

NATIONWIDE TOUR SUMMARY:

NATIONWIDE TOUR VICTORIES (1): 1992 Texarkana Open.

MONEY & POSITION:

1991 —	0	1996 —	4,041 — 167	2000 —	2,080 — 245
1992 —	35,723 — 41	1997 —	550 — 261	2001 —	16,577 — 146
1994 —	8,228 — 115	1998 —	73,900 — 36	2002 —	17,966 — 143
1995 —	0	1999 —	1,749 — 200	2004 —	1,508 — 339

NATIONWIDE TOUR CAREER LOW ROUND: 65–6 times, most recent 2002 Louisiana Open/1

NATIONWIDE TOUR CAREER SUMMARY: Tournaments Entered—101; in money—

46; Top-10 finishes—6

NATIONWIDE TOUR CAREER EARNINGS: \$162,320

PGA TOUR SUMMARY:

BEST PGA TOUR CAREER FINISH: T3—1999 Southern Farm Bureau Classic. **MONEY & POSITION:**

PGA TOUR CAREER SUMMARY: Tournaments Entered—73; in money—36; Top-10 finishes—1

PGA TOUR CAREER EARNINGS: \$407,286

MURPHY, Sean

FULL NAME: Sean Murphy BIRTHDATE: August 17, 1965 BIRTH-PLACE: Des Moines, IA RESIDENCE: Scottsdale, AZ HEIGHT: 5-8 WEIGHT: 165 FAMILY: Wife, Myrna EDUCATION: University of New Mexico SPECIAL INTERESTS: Music, theater, working with handicapped children, sports TURNED PROFESSIONAL: 1988 OTHER INFORMATION: Member of the Nationwide Tour in 1992-93, 1995 and 1998. Has earned PGA TOUR membership via the Nationwide Tour money list three times (1993/first, 1995/eighth and 1998/12th). Full-time



member of the PGA TOUR and Nationwide Tour from 1990-2001. Returned to the 2003 Nationwide Tour in mid-season after recovering from neck surgery in late 2002. Has seen limited starts over the past two years. Missed the cut at the 2005 Chitimacha Louisiana Open, his only start on the Nationwide Tour. Finished T38 at the Sony Open in Hawaii, the only cut he made in three starts on the 2005 PGA TOUR. Was tied for second and held solo second after the 36- and 54-hole marks at 2003 Reese's Cup Classic in July, his second start of the year. Wound up T13 in Hershey. Added a T12 at the Omaha Classic. Best round of the year was an opening 64 at the Price Cutter Charity Classic. Wound up making the cut in seven of his 14 starts, with four top-25s. Shares the Nationwide Tour record for most career wins (six) with Matt Gogel and Jason Gore. Nationwide Tour Player of the Year in 1993 when he set Nationwide Tour record with four wins during the season. Last full season on the PGA TOUR came in 2001, when he made the cut in eight of 27 starts. Finished No. 130 on the 2000 PGA TOUR money list, earning a career-best \$339,242. Made 15 cuts and finished in the top 10 twice. Shared first-round lead at Michelob Championship at Kingsmill after opening 66. Closed 72-69-68 for T5 worth \$105,375, his career-best finish on TOUR. Posted three top-25s and made 15 cuts in 29 events on the 1999 PGA TOUR. . Says playing in 1996 British Open was one of his greatest experiences in golf. Western Athletic Conference Player of the Year in 1988. Winner of 1982 and 1984 New Mexico high school state championship. First-team all-state punter on high school football team; also played free safety and quarterback. Donated portion of winner's check at 1993 Utah Classic to tournament's charity, Special Olympics.

NATIONWIDE TOUR SUMMARY:

NATIONWIDE TOUR VICTORIES (6): 1992 Louisiana Open. 1993 Central Georgia Open, Greater Greenville Classic, Utah Classic, Sonoma County Open. 1995 Philadelphia Classic.

MUNEA & BUSILIUM

1990 — 0	1995 — 118,985 — 8	2002 —	1,339 —302
1991 — 11,193 — 87	1996 — 10,980 —119	2003 —	33,972 —109
1992 — 54,283 — 22	1997 — 32,373 — 60	2004 —	5,097 —235
1993 — 166,293 — 1	1998 — 130,030 — 12	2005 —	0
1994 — 648 — 248	1999 — 0		

NATIONWIDE TOUR CAREER LOW ROUND: 61–1993 Central Georgia Open/2

2005 NATIONWIDE TOUR SUMMARY: Tournaments Entered—1; in money—0; Top-10 finishes—0

NATIONWIDE TOUR CAREER SUMMARY: Tournaments Entered—155; in money—93; Top-10 finishes—28

NATIONWIDE TOUR CAREER EARNINGS: \$565,192

PGA TOUR SUMMARY:

BEST PGA TOUR CAREER FINISH: T5—2000 Michelob Championship at Kingsmill.

MONEY & POSITION:

1990 —	19,705 — 211	1996 — 86,394 —173	2002 —	8,284
1991 —	24,187 — 203	1997 — 24,700 —235	2003 —	0
1993 —	0	1999 — 185,299 —159	2004 —	0
1994 —	97,597 — 156	2000 — 339,242 —130	2005 —	21,120
1995	/n 115 215	2001 — 51 7// —212		

BEST 2005 PGA TOUR FINISH: T38—Sony Open in Hawaii.

2005 PGA TOUR SUMMARY: Tournaments Entered—3; in money—1; Top-10 finish-es—0

PGA TOUR CAREER SUMMARY: Tournaments Entered—212; in money—88; Top-10 finishes—3

PGA TOUR CAREER EARNINGS: \$898,386

N

NALLEN, Chris

FULL NAME: Christopher John Nallen BIRTHDATE: April 9, 1982 BIRTHPLACE: Queens, NY RESIDENCE: Hackettstown, NJ; plays out of Panther Valley G&CC (Allamuchy, NJ) HEIGHT: 5-11 WEIGHT: 178 FAMILY: Single EDUCATION: University of Arizona (2004) SPECIAL INTERESTS: Hockey, New York Rangers, working out TURNED PROFESSIONAL: 2004 OTHER INFORMATION: Made the cut in 10 of 24 starts on the Nationwide Tour in 2005, but failed to crack the top 25 in any of those. Made the cut in two of three



appearances on the 2004 Nationwide Tour. Concluded the year No. 67 on the money list, with \$87,213. Playing in his first-ever Nationwide Tour event after Monday-qualifying with

a 63, went on to shoot a first-round 60 and led wire-to-wire in winning by eight strokes at the Gila River Golf Classic. Became the first player to Monday qualify, win in his first career start and lead wire-to-wire in Nationwide Tour history. Was the 17th Monday qualifier in Tour history to win. Tied the Tour record for largest 54-hole margin (six strokes) and won by the second-largest margin in Tour history (eight strokes). First-round 60 was one stroke off the Tour-record of 59. His 60 also matched the lowest first-round score in Tour history (Jimmy Green, 1998 Carolina Classic). Was a four-time All-American at the University of Arizona, including first-team honors his junior and senior seasons. Completed his collegiate career with the lowest stroke average (71.19) in University of Arizona history. Was second on the all-time wins list with six, including four victories during his senior season. Winner of the 2003 New England Amateur Championship. Member of the 2003 U.S. Walker Cup team and a two-time Palmer Cup participant. Lists his Dad, who gave him his start in golf, as his hero. His dad works for *Newsweek*. Lists winning as his biggest thrill in golf.

NATIONWIDE TOUR SUMMARY:

NATIONWIDE TOUR VICTORIES (1): 2004 Gila River Classic at Wild Horse Pass Resort.

MONEY & POSITION:

2004 — 87,213 — 67 2005 — 25,527 — 136

BEST 2005 NATIONWIDE TOUR FINISH: T26—Virginia Beach Open.

NATIONWIDE TOUR CAREER LOW ROUND: 60–2004 Gila River Classic at Wild Horse Pass Resort/1

2005 NATIONWIDE TOUR SUMMARY: Tournaments Entered—24; in money—10; Top-10 finishes—0

NATIONWIDE TOUR CAREER SUMMARY: Tournaments Entered—27; in money—12; Top-10 finishes—1

NATIONWIDE TOUR CAREER EARNINGS: \$112,739

PGA TOUR SUMMARY:

BEST PGA TOUR CAREER FINISH: T49—2004 Buick Championship.

MONEY & POSITION:

2004 — 10,366 2005 — 10,547 **BEST 2005 PGA TOUR FINISH:** T80—U.S. Open.

2005 PGA TOUR SUMMARY: Tournaments Entered—1; in money—1; Top-10 finishes—0 **PGA TOUR CAREER SUMMARY:** Tournaments Entered—4; in money—2; Top-10 fin-

ishes—0

PGA TOUR CAREER EARNINGS: \$20,913

0

OH, James

FULL NAME: James Oh BIRTHDATE: April 5, 1982 BIRTHPLACE: Los Angeles, CA RESIDENCE: Lakewood, CA HEIGHT: 5-8 WEIGHT: 160 FAMILY: Single EDUCATION: University of Nevada-Las Vegas SPECIAL INTERESTS: Movies, music, watching sports TURNED PROFESSIONAL: 2001 OTHER INFORMATION: Member of the Nationwide Tour from 2003-05. Posted a T24 at the Mark Christopher Charity Classic, his only top-25 finish in 19 starts on Tour in 2005. Struggled during his sophomore season on Tour in 2004, with a T58 at



Struggled during his sophimole's season of hour in 2004, What a 150 at record eight players who played their way onto the 2003 Nationwide Tour. Made the cut in all eight appearances on the Tour. Despite limited action, still finished No. 46 on the money list, with \$97,334. Became the 16th Monday qualifier in Tour history to go on to victory with his triumph at the Mark Christopher Charity Classic. Shared the lead after each of the first two rounds and held a one-stroke lead over Jess Daley after 54 holes. Birdied the final hole of regulation to force a playoff and then birdied the third extra hole to defeat Daley. At 21 years, 5 months, 27 days, became the youngest winner in Tour history, supplanting David Duval, who was a little more than three months older when he won the 1993 Wichita Open. For the season, posted par-or-better scores in 26 of 32 rounds. Played one year at the University of Nevada-Las Vegas in 2000-01 and had four top-10 finishes in 10 tournament starts, including a T4 at the John A. Burns Intercollegiate in Honolulu. Two-time AJGA first-team All-American. Two-time medalist at the Rolex Tournament of Champions. Won the 1998 U.S. Junior Championship. Quarterfinalist at the 1999 U.S. Amateur, Junior Amateur and Public Links. World Junior team member in 1999 and 2000.

NATIONWIDE TOUR SUMMARY:

NATIONWIDE TOUR VICTORIES (1): 2003 Mark Christopher Charity Classic.

MONEY & POSITION:

 $2003 - 97,334 - 46 \quad 2004 - 1,513 - 338 \quad 2005 - 10,254 - 183$

BEST 2005 NATIONWIDE TOUR FINISH: T24—Mark Christopher Charity Classic.

NATIONWIDE TOUR CAREER LOW ROUND: 65–2003 Mark Christopher Charity Classic/1

2005 NATIONWIDE TOUR SUMMARY: Tournaments Entered—19; in money—4; Top-10 finishes—0

NATIONWIDE TOUR CAREER SUMMARY: Tournaments Entered—45; in money—13; Top-10 finishes—1

NATIONWIDE TOUR CAREER EARNINGS: \$109.100

P

PAINTER, Anthony

FULL NAME: Anthony Painter BIRTHDATE: June 11, 1965 BIRTH-PLACE: Milton, New South Wales, Australia RESIDENCE: Tamworth, New South Wales, Australia HEIGHT: 5-11 WEIGHT: 200 FAMILY: Wife, Sheree; Libby Grace (10/7/01), Brady (1/6/04) SPECIAL INTERESTS: Tennis, most sports, horse racing TURNED PROFESSIONAL: 1985 OTHER INFORMATION: Member of the Nationwide Tour from 1997-2002 and 2005. Member of the PGA TOUR in 2003. Made just two cuts in 22 starts on the 2005 Nationwide Tour. Season-best T13



posted at the Scholarship America Showdown. Made the cut in 11 of 23 starts on the 2004 Nationwide Tour, including four top-25 finishes. Ranked No. 59 on the final money list, with \$102,164. Best finish of the season was in his first start. Finished 4-under-par 280 at the Jacob's Creek Open, five strokes behind champion Euan Walters. Made the cut in 12 of 31 PGA TOUR starts in 2003 and finished No. 170 on the money list. T23 at the Chrysler Classic of Tucson and T14 at the EDS Byron Nelson Championship were only top-25 finishes. Made the cut in 13 of 20 starts on the 2002 Nationwide Tour and wound up No. 21 on the money list. Runner-up at the Omaha Classic despite an opening 74 that left him T85 and eight shots back. Rallied with rounds of 65-65-64 to get to 20-under par, one shot behind winner Jay Delsing. Best season on Tour came in 1998 when he earned his first career title, winning the Ozarks Open with a tournament-record score of 21-under-par 267. Held the 36- and 54-hole lead at Springfield, but needed a 20-foot birdie putt on the 72nd hole to win by one stroke over Scott Dunlap. Member of the Australasian Tour since 1992. Winner of 1993 Meru Valley Perak Masters on Australasian Tour and also the 1996 Schweppes Coolum Classic. T4 at the 1999 Greg Norman Holden Classic and T5 at the Canon Challenge. Career-best finish on European Tour was T4 at the 1997 Johnnie Walker Classic. Finished T5 at the 1996 Heineken Classic, where he posted his career-low round on that tour with a 6-under-par 66. In 1996, made cut in all nine starts on Australasian Tour, with five top-10 finishes, including his win at the Schweppes Coolum Classic.

NATIONWIDE TOUR SUMMARY:

NATIONWIDE TOUR VICTORIES (1): 1998 Ozarks Open.

MONEY & POSITION:

1997 —	0		2000 —	52,146 —	82	2003 —	2,888 — 271
1998 —	67,290 —	43	2001 —	49,222 —	82	2004 —	102,165 — 59
1999 —	27,585 —	84	2002 —	151,122 —	21	2005 —	25,136 — 138

BEST 2005 NATIONWIDE TOUR FINISHES: T13—Scholarship America Showdown; T17—Jacob's Creek Open Championship.

NATIONWIDE TOUR CAREER LOW ROUND: 63-1998 Ozarks Open/2

2005 NATIONWIDE TOUR SUMMARY: Tournaments Entered—22; in money—5; Top-10 finishes—0

NATIONWIDE TOUR CAREER SUMMARY: Tournaments Entered—139; in money—58; Top-10 finishes—15

NATIONWIDE TOUR CAREER EARNINGS: \$477,553

PGA TOUR SUMMARY:

BEST PGA TOUR CAREER FINISH: T10—1997 Quad City Classic.

MONEY & POSITION:

1997 — 31,549 — 227 2001 — 0 2003 — 220,714 — 170

PGA TOUR CAREER SUMMARY: Tournaments Entered—35; in money—14; Top-10 finishes—1

PGA TOUR CAREER EARNINGS: \$252.263

PAPPAS, Brenden

FULL NAME: Tyron Brenden Pappas BIRTHDATE: May 7, 1970 BIRTHPLACE: Phalaborwa, South Africa RESIDENCE: Ocala, FL; plays out of Golden Ocala Golf & Equestrian Club; Golden Hills Golf and Turf Club HEIGHT: 6-3 WEIGHT: 225 FAMILY: Wife: Berdene; Troy Jonathan and Alexander James (7/22/05) EDUCATION: University of Arkansas (1993, Retail Marketing) SPECIAL INTERESTS: Fishing, reading TURNED PROFESSIONAL: 1993 OTHER INFORMATION: Most recently finished No. 178 on the 2005 PGA



TOUR money list. Made the cut in 10 of 15 events, with a T12 at the FedEx St. Jude Classic his best finish. Ended the 2004 season No. 137 on the TOUR money list, with \$524,905. Started the season by making eight straight cuts, including a T15 at the Sony Open in Hawaii, the first full-field event of the season. Two weeks later posted a T14 at the FBR Open. Best effort in 2004 was T12 at the Buick Open. Posted four rounds in the 60s at the 2004 Valero Texas Open and finished T22. A year after making less than \$100,000, earned over \$1.3 million in 2003 on the strength of five top-10s, including a second at the Southern Farm Bureau Classic and a third at the Chrysler Classic of Tucson. At Southern Farm Bureau, was 11-under for the day, 20-under for tournament, with one hole to play before settling for a 10-under 62 after a bogey on the 72nd hole. Sat as clubhouse leader (19-under) until John Huston birdied three of the final four holes for a one-stroke victory. Regained PGA TOUR for 2003 with T8th at 2002 PGA TOUR Qualifying Tournament. Rooke on the PGA TOUR in 2003 with T8th at 2002 PGA TOUR in 2003 with T8th at 2002 PGA TOUR for 2003 with T8th at 2003 PGA TOUR for 20 2002. Played in 26 events and made six starts. Along with brother Deane, they became first brother combination to earn PGA TOUR cards by graduating from Nationwide Tour in 2001 via the top 15. Began rookie year on Nationwide Tour with three top-fives in first seven starts. Finished second at 2001 Nationwide Tour Charity Pro-Am at The Cliffs, one stroke behind Jonathan Byrd. Struggled with game much of the season before a T2 at the Nationwide Tour Championship moved him from No. 23 to No. 10. Member of the Southern Africa Tour since 1994. Finished third on the Order of Merit in 1995-96. Named Rookie of the Year in 1993-94. Holds record for best front nine, 28 (8-under par), at Gary Player GC during the 1995-96 Dimension Data Pro-Am. Was the TearDrop Tour money winner in 2000 after winning the Virginia Beach Open. His other two brothers, Sean and Craigen, are also golf professionals. Gave \$3,000 loan to fellow TOUR player Chris Couch in 2003 so he could keep playing on the Nationwide Tour. Couch went on to win twice and finish fourth on the money list.

NATIONWIDE TOUR SUMMARY:

BEST NATIONWIDE TOUR CAREER FINISHES: 2—2001 Charity Pro-Am at The Cliffs, T2—TOUR Championship.

MONEY & POSITION:

2000 — 7,306 — 187 2002 — 15,975 — 150 2001 — 188,152 — 10 2005 — 5,747 — 210

BEST 2005 NATIONWIDE TOUR FINISH: T27—Chattanooga Classic.

NATIONWIDE TOUR CAREER LOW ROUND: 65–4 times, most recent 2005 Chattanooga Classic/3

2005 NATIONWIDE TOUR SUMMARY: Tournaments Entered—6; in money—4; Top-10 finishes—0

NATIONWIDE TOUR CAREER SUMMARY: Tournaments Entered—41; in money—19; Top-10 finishes—6

NATIONWIDE TOUR CAREER EARNINGS: \$217,180

PGA TOUR SUMMARY:

BEST PGA TOUR CAREER FINISH: 2-2003 Southern Farm Bureau Classic.

MONEY & POSITION

2002 — 83,519 — 206 2004 — 524,905 — 137 2003 —1,307,809 — 51 2005 — 279,340 — 178

BEST 2005 PGA TOUR FINISHES: T12—FedEx St. Jude Classic; T15—Deutsche Bank Championship; T20—B.C. Open.

2005 PGA TOUR SUMMARY: Tournaments Entered—15; in money—10; Top-10 finishes—0

PGA TOUR CAREER SUMMARY: Tournaments Entered—107; in money—56; Top-10 finishes—5

PGA TOUR CAREER EARNINGS: \$2,195,574

PAREL, Scott (puh-REL)

FULL NAME: Scott Adam Parel BIRTHDATE: May 15, 1965 BIRTH-PLACE: Pontiac, MI RESIDENCE: Augusta, GA; plays out of West Lake CC HEIGHT: 5-5 WEIGHT: 160 FAMILY: Wife, Mary; Kayla (10/24/91), Cory (11/27/95) EDUCATION: University of Georgia (1986, Computer Science) SPECIAL INTERESTS: Playing with his kids TURNED PROFESSIONAL: 1996 OTHER INFORMATION: Member of the Nationwide Tour in 2003 and 2005. Made the cut in just two of 13 starts in 2005, finishing No. 143 on the money list. In



just his second start of the season, notched a career-best T5 at the Lake Erie Charity Classic at Peek'n Peak Resort. Rounds of 70-71-65-73 left him at 9-under 279, five shots behind winner Esteban Toledo. Played in just two events on Tour in 2004. Was T66 at the LaSalle

Bank Open. Made the cut in just two of 18 starts in 2003, with a T42 at The Reese's Cup Classic, his career-best showing. Qualified for the 2002 U.S. Open at Bethpage, but missed the cut in one of two career appearances on the PGA TOUR. Worked as a computer programmer and database administrator for 10 years following college. Turned professional in 1996 and has won a mini-tour event every year since. Lists Jack Nicklaus and Michael Jordan among his heroes. His father introduced him to the game of golf.

NATIONWIDE TOUR SUMMARY:

BEST NATIONWIDE TOUR CAREER FINISH: T5—2005 Lake Erie Charity Classic at Peek 'n Peak Resort

MONEY & POSITION:

1998 — 0 2002 — 1,360 — 299 2005 — 22,554 — 143 1999 — 0 2003 — 3,344 — 259 2000 — 0 2004 — 1,674 — 317

BEST 2005 NATIONWIDE TOUR FINISH: T5—Lake Erie Charity Classic at Peek 'n Peak Resort.

NATIONWIDE TOUR CAREER LOW ROUND: 65–2005 Lake Erie Charity Classic at Peek 'n Peak Resort/3

2005 NATIONWIDE TOUR SUMMARY: Tournaments Entered—13; in money—2; Top-10 finishes—1

NATIONWIDE TOUR CAREER SUMMARY: Tournaments Entered—38; in money—6; Top-10 finishes—1

NATIONWIDE TOUR CAREER EARNINGS: \$28,932

PGA TOUR SUMMARY:

MONEY & POSITION:

2002 — 0 2005 — 0

2005 PGA TOUR SUMMARY: Tournaments Entered—1; in money—0; Top-10 finishes—0

PGA TOUR CAREER SUMMARY: Tournaments Entered—2; in money—0; Top-10 fin-ishes—0

PARK, Jin

FULL NAME: Jin Sae Park BIRTHDATE: October 12, 1979 BIRTH-PLACE: Seoul, Korea RESIDENCE: Scottsdale, AZ; plays out of Grayhawk GC HEIGHT: 5-8 WEIGHT: 165 FAMILY: Wife, Judy EDU-CATION: Arizona State University (2001, Political Science) SPECIAL INTERESTS: Hiking, working out, playing poker TURNED PROFESSIONAL: 2001 OTHER INFORMATION: Member of the Nationwide Tour in 2002, making the cut in four of nine starts. Finished the season No. 130 on the money list, with a T16 at the Knoxville Open his



best career showing (21 starts). Finished T41 at the 2005 Cox Classic for his most recent made cut. Member of the Gateway Tour the past four seasons. Qualified for the 1996 Nissan Open as a 16-year-old. Has missed the cut in all six career starts on the PGA TOUR, most recently at the 2004 Byron Nelson Championship. Lists advancing to the final stage of the 2005 PGA TOUR National Qualifying Tournament as his biggest thrill in golf. Lists his dad as his hero. Was involved in a car accident in December of 2004, suffering two broken bones in his neck and coming close to being paralyzed. Wore a neck brace for five months before playing golf again in June. Is friends with PGA TOUR member Kevin Na.

NATIONWIDE TOUR SUMMARY:

BEST NATIONWIDE TOUR CAREER FINISH: T16-2002 Knoxville Open.

MONEY & POSITION:

1995 — 0 2002 — 13,818 — 160 2004 — 0 2001 — 4,299 — 208 2003 — 4,575 — 241 2005 — 2,750 — 26

BEST 2005 NATIONWIDE TOUR FINISH: T41-2002 Cox Classic.

NATIONWIDE TOUR CAREER LOW ROUND: 65–2002 Fort Smith Classic/2

2005 NATIONWIDE TOUR SUMMARY: Tournaments Entered—2; in money—1; Top-10 finishes—0

NATIONWIDE TOUR CAREER SUMMARY: Tournaments Entered—21; in money—9; Top-10 finishes—0

NATIONWIDE TOUR CAREER EARNINGS: \$25,441

PGA TOUR SUMMARY:

MONEY & POSITION:

2002 - 0 2003 - 0 2004 - 0

PGA TOUR CAREER SUMMARY: Tournaments Entered—6; in money—0; Top-10 finishes—0

PAULSON, Dennis

FULL NAME: Dennis Jay Paulson BIRTHDATE: September 27, 1962 BIRTHPLACE: San Gabriel, CA RESIDENCE: Encinitas, CA; plays out of Rancho Santa Fe Farms GC HEIGHT: 6-0 WEIGHT: 200 FAMILY: Wife, Linda; Dillon Jay (6/10/97), Ethan James (5/10/00) EDUCATION: San Diego State University SPECIAL INTERESTS: Hunting fishing, being a great dad TURNED PROFESSIONAL: 1988 OTHER INFORMATION: Slumped to No. 188 on the 2005 money list, with one top-10 at the weather-shortened, 54-hole BellSouth Classic (T10).



Playing with partial status in 2004, finished 117th on the money list with two top-10s to earn full status for 2005. Lost to Robert Allenby in six-way playoff at 2001 Nissan Open, but T2 finish was best on TOUR since winning the 2000 Buick Classic. Playoff victory at Buick Classic over David Duval came nearly a year after losing a playoff to close friend Duffy Waldorf in 1999. Opened with 65-68 at 2000 Buick Classic and held the lead through first two rounds. Third-round 75 dropped him two strokes off 54-hole leader Waldorf. Final-round 68 forced playoff and he made a par-4 on fourth extra hole for first TOUR victory. Opened with 68 to hold outright first-round 2000 Masters lead and finished T14. Enjoyed his best finish at a major with a T11 at the 2000 British Open. Breakthrough season came in his third as a TOUR member in 1999, with seven top-10s and lone appearance at THE TOUR Championship. In 1998, won Nationwide Tour Huntsville Open, defeating Brent Schwarzrock in playoff. Named Nationwide Tour Player of Month in May 1998 for victory and two other top-10s. Persistence at Qualifying Tournament eventually rewarded after eight consecutive unsuccessful attempts beginning in 1985. Played three years on Asian Tour and won Philippines Open in 1990. Also captured the California State Open that season. Won National Long Driving Championship in 1985. Nickname is "The Chief." Didn't play for 18 months before going to San Diego State, where he missed making team. Tried again 18 months later and gained last spot via qualifying.

NATIONWIDE TOUR SUMMARY:

NATIONWIDE TOUR VICTORIES (1): 1998 Huntsville Open.

MONEY & POSITION:

1990 —	963 — 217	1997 — 81,344 —	25	2003 —	11,161 — 185
1992 —	0	1998 — 145.065 —	6		

NATIONWIDE TOUR CAREER LOW ROUND: 63-1997 Puget Sound Open/2

NATIONWIDE TOUR CAREER SUMMARY: Tournaments Entered—58; in money—40; Top-10 finishes—13

NATIONWIDE TOUR CAREER EARNINGS: \$238,533

PGA TOUR SUMMARY:

PGA TOUR VICTORIES (1): 2000 Buick Classic.

MONEY & POSITION:

1986 — 0	1999 —1,313,814 — 27	2003 — 452,648 — 135
1994 — 142,515 — 125	2000 — 896,098 — 51	2004 — 677,035 — 117
1995 — 103,411 — 158	2001 — 811,105 — 64	2005 — 232,147 — 188
1998 — 4,557 — 317	2002 — 344,121 — 151	

BEST 2005 PGA TOUR FINISH: T10—BellSouth Classic.

2005 PGA TOUR SUMMARY: Tournaments Entered—24; in money—8; Top-10 finishes—1

PGA TOUR CAREER SUMMARY: Tournaments Entered—229; in money—123; Top-10 finishes—18

PGA TOUR CAREER EARNINGS: \$4,977,451

PERCY, Cameron

FULL NAME: Cameron Blair Percy BIRTHDATE: May 5, 1974 BIRTHPLACE: Chelsea, Victoria, Australia RESIDENCE: Dingley, Victoria, Australia; plays out of Southern GC HEIGHT: 6-0 WEIGHT: 165 FAMILY: Wife, Katie SPECIAL INTERESTS: Politics TURNED PROFESSIONAL: 1998 OTHER INFORMATION: Concluded the 2005 Nationwide Tour season No. 73 on the money list, with \$68,658. Notched two-10 finishes, while making the cut in 12 of 20 starts. His first career top-10 finish was a T5 effort at the Alberta Classic, finish-



ing four shots behind winner Peter Tomasulo. Earned a career-best \$17,100 with the 5-under 279. Topped that result with a T4 and \$19,800 payday later in the season at the Gila River Golf Classic. A 15-under-par 273 left him five shots behind tournament champion David McKenzie. Finished T61 at the 2004 Jacob's Creek Open and missed the cut at the New Zealand PGA Championship. Finished T14 at the 2003 Jacob's Creek Open. Missed the cut at the 2003 British Open, his only career PGA TOUR start. Also played on the Australasian Tour and the Asian PGA TOUR. Two-time winner of the Tasmanian Open (1997-98). Winner of the 1998 Malaysian Amateur. Lists qualifying for the 2003 British Open and having his wife as his caddie that week as his biggest thrill in golf. Lists Greg Norman and Peter Daicos as his heroes. Got his start in golf by using an old set of his grandmother's clubs. Grew up wanting to be a tennis player, but gave up the sport when his racquet broke and he could-n't afford a new one. Non-golf related jobs include working as a sports reporter.

NATIONWIDE TOUR SUMMARY:

BEST NATIONWIDE TOUR CAREER FINISH: T4—2005 Gila River Golf Classic.

MONEY & POSITION:

2003 — 10,542 — 190 2004 — 1,650 — 324 2005 — 68,658 — 73

BEST 2005 NATIONWIDE TOUR FINISHES: T4—Gila River Golf Classic; T5—Alberta Classic

NATIONWIDE TOUR CAREER LOW ROUND: 66-2005 Cox Classic/3

2005 NATIONWIDE TOUR SUMMARY: Tournaments Entered—20; in money—12; Top-10 finishes—2

NATIONWIDE TOUR CAREER SUMMARY: Tournaments Entered—26; in money—14; Top-10 finishes—2

NATIONWIDE TOUR CAREER EARNINGS: \$80,850

PGA TOUR SUMMARY:

MONEY & POSITION:

2003 — 0

PGA TOUR CAREER SUMMARY: Tournaments Entered—1; in money—0; Top-10 finishes—0

PEREZ. Mike

FULL NAME: Michael S. Perez BIRTHDATE: September 26, 1979 BIRTHPLACE: Phoenix, AZ RESIDENCE: Scottsdale, AZ HEIGHT: 5-8 WEIGHT: 165 FAMILY: Single SPECIAL INTERESTS: Surfing, guitar, music, spending time at the beach TURNED PROFESSIONAL: 2000 OTHER INFORMATION: Member of the Nationwide Tour in 2002 and 2004. Made just one cut in eight starts in 2004, with a T35 at the Alberta Classic his best career outing. Made the cut in five of 14 starts in 2002, with his best finish a T53 at the Hershey Open. Finished



T151 at the 2001 PGA TOUR National Qualifying Tournament at Bear Lakes CC. Also in the field that week was his brother, Pat, who was the tournament winner at 27-under par. Has also played on the Gateway Tour, Pepsi Tour and the Temecula-based Pacific Golf Players Tour. Previous jobs include working as a manufacturer's rep for Penley Golf Shafts.

NATIONWIDE TOUR SUMMARY:

BEST NATIONWIDE TOUR CAREER FINISH: T35—2004 Alberta Classic.

MONEY & POSITION:

2001 — 0 2002 — 5,921 — 208 2004 — 2,205 — 292

NATIONWIDE TOUR CAREER LOW ROUND: 66–3 times, most recent 2004 Alberta Classic/2

NATIONWIDE TOUR CAREER SUMMARY: Tournaments Entered—23; in money—6; Top-10 finishes—0

NATIONWIDE TOUR CAREER EARNINGS: \$8.126

PERKINS, Travis

FULL NAME: Travis Michael Perkins BIRTHDATE: May 30, 1977 BIRTHPLACE: Springfield, OH RESIDENCE: Lakeland, FL; plays out of Lone Palm GC HEIGHT: 6-0 WEIGHT: 165 FAMILY: Single EDUCATION: Florida Southern College (1999) TURNED PROFESSIONAL: 2000 OTHER INFORMATION: Was a member of the Nationwide Tour in 2002. Finished the season with two made cuts in 11 appearances, including a career-best T23 at the Omaha Classic. Recorded a double eagle on the fourth hole in round two of the BMW Charity Pro-



Am at The Cliffs (Keowee Vineyards Course). Hit a driver off of the tee, followed by a 285-yard 3-wood. Most recently finished No. 56 on the 2005 Hooters Tour, making the cut in 12 of 21 starts, with two top-10 finishes. Has also played on the Tour de las Americas. Helped lead Florida Southern to three national championships. Biggest thrill in golf was advancing to the final stage of the PGA TOUR National Qualifying Tournament. His brother, Troy, plays for D.C. United in Major League Soccer. Got his start in golf from his father.

NATIONWIDE TOUR SUMMARY:

BEST NATIONWIDE TOUR CAREER FINISH: T23—2002 Omaha Classic.

MONEY & POSITION:

2001 — 1,861 — 255 2002 — 5,935 — 207

NATIONWIDE TOUR CAREER LOW ROUND: 67–3 times, most recent 2002 Omaha Classic/3

NATIONWIDE TOUR CAREER SUMMARY: Tournaments Entered—15; in money—3; Top-10 finishes—0

NATIONWIDE TOUR CAREER EARNINGS: \$7.796

POPE, Jeremy

FULL NAME: Jeremy Stephen Pope BIRTHDATE: July 9, 1972 BIRTHPLACE: Georgetown, SC RESIDENCE: Pawleys Island, SC; plays out of Pawleys Plantation HEIGHT: 5-8 WEIGHT: 140 FAMILY: Wife, Deanna TURNED PROFESSIONAL: 1994 OTHER INFOR-MATION: Will be playing his rookie season on the 2006 Nationwide Tour. A member of the Gateway Tour the past two years. Most recently finished No. 8 on the 2005 Gateway Tour's Beach Series money list, with five top-10 finishes. Has one career start on both the Nationwide



Tour and PGA TOUR, finishing 64th at the 1999 Greensboro Open and missing the cut at the 1999 Doral-Ryder Open. Still cites being paired with Mike Weir at the 1999 Doral-Ryder Open as his biggest thrill in golf. Got his start in golf when his grandfather gave him a set of clubs as a present for his 13th birthday. Previous jobs included serving as an assistant professional at Pawleys Plantation. Did not play college golf.

NATIONWIDE TOUR SUMMARY:

BEST NATIONWIDE TOUR CAREER FINISH: 64—1999 Greensboro Open.

MONEY & POSITION:

315 — 280

NATIONWIDE TOUR CAREER LOW ROUND: 68-1999 Greensboro Open/2

NATIONWIDE TOUR CAREER SUMMARY: Tournaments Entered—1; in money—1; Top-10 finishes—0

NATIONWIDE TOUR CAREER EARNINGS: \$315

PGA TOUR SUMMARY:

MONEY & POSITION:

1999 —

PGA TOUR CAREER SUMMARY: Tournaments Entered—1; in money—0; Top-10 fin-

PRATT, Andrew

FULL NAME: Andrew Pratt BIRTHDATE: September 3, 1980 BIRTHPLACE: Erie, PA RESIDENCE: Knoxville, TN; plays out of Holston Hills CC (Marion, VA) HEIGHT: 5-10 WEIGHT: 200 FAMILY: Single **EDUCATION:** University of Tennessee (2004, Sports Management) **SPECIAL INTERESTS:** Fishing, playing poker **TURNED PROFESSIONAL:** 2004 **OTHER INFORMATION:** Made the cut in two of seven starts on the 2005 Nationwide Tour. Finished the year No. 80 on the money list, with \$62,454. Fired rounds of 66-



67-66-71 to finish 10-under 270 at the Xerox Classic, just one shot behind tournament winner Rick Price. The runner-up showing was worth a career-best \$59,400. Only other made cut was a T29 at the Mark Christopher Charity Classic. Played on the Hooters Tour in 2003, posting two T3 finishes. Finished fourth at the 2004 Southeastern Conference Championship. Earned second-team All-Southeastern Conference honors during his junior year. Got his start in golf from his dad at the age of 14.

NATIONWIDE TOUR SUMMARY:

BEST NATIONWIDE TOUR CAREER FINISH: 2-2005 Xerox Classic.

MONEY & POSITION:

2005 — 62,454 -

BEST 2005 NATIONWIDE TOUR FINISH: 2—Xerox Classic.

NATIONWIDE TOUR CAREER LOW ROUND: 65-2005 Mark Christopher Charity

2005 NATIONWIDE TOUR SUMMARY: Tournaments Entered—7; in money—2; Top-

NATIONWIDE TOUR CAREER SUMMARY: Tournaments Entered—7: in money—2: Top-10 finishes—'

NATIONWIDE TOUR CAREER EARNINGS: \$62,454

PGA TOUR SUMMARY:

MONEY & POSITION:

2005 —

2005 PGA TOUR SUMMARY: Tournaments Entered—1; in money—0; Top-10 finish-

PGA TOUR CAREER SUMMARY: Tournaments Entered—1; in money—0; Top-10 fin-

PRICE, Phillip
FULL NAME: John Phillip Price BIRTHDATE: October 21, 1966
BIRTHPLACE: Pontypridd, Wales RESIDENCE: Newport, Wales HEIGHT: 5-11 WEIGHT: 182 FAMILY: Wife, Sandra; John Edward (2000) SPECIAL INTERESTS: Rugby League (Leeds) TURNED PRO-FESSIONAL: 1989 OTHER INFORMATION: Rookie on 2005 PGA TOUR after making it through the second and final stages of the 2004 Qualifying Tournament, where he finished T13. Made the cut in 13 of 25 starts last year, finishing No. 157 on the money list, with \$419,415.



An 11th-place finish at the FedEx St. Jude Classic was his season-best. Member of the European Tour 1991-2004. Finished 45th on 2004 Volvo Order of Merit, the eighth consecutive season he has been in the top 50 on their list. Best finish in 12 TOUR starts in 2004 was a T17 at the AT&T Pebble Beach National Pro-Am. T10 at the 2003 British Open and won the Smurfit European Open. Birdied the final hole at the K Club to capture his third European Tour title. Achieved his life-long ambition in September 2002 when he qualified in 10th place for The 34th Ryder Cup Matches. Beat Phil Mickelson, 3 and 2, in singles. Earlier in the season won the Algarve Open de Portugal for a second time to help underline his credentials. Three years earlier, made a conscious decision to shed the 'journeyman' tag which followed him around during a decade on Tour, finishing 15th on the Volvo Order of Merit that year, 36th in 1999 and a career-best eighth in 2000. Created a big impact in 2000, finishing runner-up on four occasions, most notably in the WGC-NEC Invitational with a T2 behind Tiger Woods to collect the biggest check of his career. Credits his stronger mental approach to his 10-year association with psychologist Alan Fine, who lives in America and flew to Akron to lend his assistance during the WGC-NEC International event. Leading amateur for Wales, won Portuguese Open in 1994 and named Pontypridd Man of the Year. Partnered with Ian Woosnam to second place in the 1991 World Cup.

PGA TOUR SUMMARY:

BEST PGA TOUR CAREER FINISH: T2-2000 WGC-NEC Invitational.

MONEY & POSITION:

1998 —	0	2001 — 41,406	2004 — 150,749
1999 —	19,815 — 259	2002 — 54,133	2005 — 419,415 — 157
2000 —	n	2003 — 225 926	

BEST 2005 PGA TOUR FINISHES: 11—FedEx St. Jude Classic; T13—84 LUMBER Classic; T20—John Deere Classic.

2005 PGA TOUR SUMMARY: Tournaments Entered—25; in money—13; Top-10 finish-

PGA TOUR CAREER SUMMARY: Tournaments Entered—66; in money—38; Top-10 finishes—2

PGA TOUR CAREER EARNINGS: \$911,444

PUTNAM, Michael

FULL NAME: Michael John Putnam BIRTHDATE: June 1, 1983 BIRTHPLACE: Tacoma, WA RESIDENCE: Las Vegas, NV; plays out of Southern Highlands HEIGHT: 6-4 WEIGHT: 215 FAMILY: Single EDUCATION: Pepperdine University (2005, Business Administration) SPECIAL INTERESTS: Basketball TURNED PROFESSIONAL: 2005 OTHER INFORMATION: Will be playing his rookie season on the 2006 Nationwide Tour. Finished the 2005 season on the PGA TOUR with three made cuts in five appearances, with \$229,733. In



first start as a professional as a sponsor exemption, finished T4 at the Buick Championship to earn \$177,733. Posted rounds of 65-69-71-63-268 to finish two shots out of Brad Faxon-Tjaart van der Walt playoff. Was one stroke back after the first round. A final-round, 7-under 63 moved him into the top-10 and earned a spot in the Deutsche Bank Championship the next week. First career PGA TOUR start came as an amateur in June 2005, missing the cut at the U.S. Open at Pinehurst. Finished second at the 2005 NCAA Men's Golf Championship, losing a playoff in the third extra hole to the University of Washington's James Lepp. Named a first-team All-American by The Golf Coaches Association of America (GCAA). Four-year letterman earned All-America honors three times (1st in 2004-05, 2nd in 2003-04, honorable mention in 2002-03). Recipient of the 2005 Byron Nelson Award that is given to a graduating senior and is based equally on a nominee's entire collegiate academic career, collegiate golf career and his character and integrity while in college. Concluded Pepperdine career No. 1 on the school's all-time stroke average list with a 71.61 scoring mark. 2004-05 Student-Athlete of the Year for the West Coast Conference. After graduation, represented United States on victorious Palmer Cup and Walker Cup squads. Interests include basketball where he was first-team all-Washington as a high school senior.

PGA TOUR SUMMARY

BEST PGA TOUR CAREER FINISH: T4-2005 Buick Championship.

MONEY & POSITION:

2005 — 229,733

BEST 2005 PGA TOUR FINISH: T4—Buick Championship.

2005 PGA TOUR SUMMARY: Tournaments Entered—5; in money—3; Top-10 finish-

PGA TOUR CAREER SUMMARY: Tournaments Entered—5; in money—3; Top-10 fin-

PGA TOUR CAREER EARNINGS: \$229.733

QUINNEY, Jeff

FULL NAME: Jeffrey Michael Quinney BIRTHDATE: November 17, 1978 BIRTHPLACE: Eugene, OR RESIDENCE: Scottsdale, AZ HEIGHT: 6-1 WEIGHT: 190 FAMILY: Single EDUCATION: Arizona State University (2001, Finance) **SPECIAL INTERESTS:** Movies, poker **TURNED PROFESSIONAL**: 2001 **OTHER INFORMATION**: Made the cut in 10 of 24 starts on the 2005 Nationwide Tour, including one top-10 finish. Ended the year No. 90 on the money list, with \$52,981. Struggled to start the season, missing the cut in 11 of his



first 12 starts. Through his first 17 tournaments, a T34 finish at the Cox Classic was his best showing out of five made cuts. Claimed his only top-10 at the Xerox Classic after posting rounds of 68-68-65-70. At 9-under-par 271, finished T3 at 9-under-par 271, just two shots behind tournament winner Rick Price. Collected \$28,600 for his efforts. Made the cut in 10 of 22 starts on the 2004 Nationwide Tour. Ranked No. 46 on the final money list, with \$127,290. Broke through for his first Tour victory at the Oregon Classic. Victory came in front of family and friends as he graduated from South Eugene HS before moving on to star at Arizona State University. Started the event with rounds of 71-71-70 and then posted the lowest final-round score by a winner in 2004 with a course-record, 9-under 63. The victory came one week after James Driscoll won the Virginia Beach Open. It was in 2000 that he bested Driscoll on the 39th hole to win the U.S. Amateur Championship. Collected a careerbest \$81,000 for his efforts. Played in eight Nationwide Tour events in 2002 and made the cut in six. Played the last three rounds at the Dayton Open in 17-under-par to finish T7, his only top-10 of the year. Has made the cut in four of 16 career starts on the PGA TOUR, with a career-best T29 at The 2002 INTERNATIONAL. Finished No. 2 on the 2002 Canadian Tour Order of Merit (\$83,011). Registered wins at the Scottsdale Swing at McCormick Ranch and the Bay Mills Open. Opening-round 63 at Scottsdale was a course record. United States Walker Cup and Palmer Cup team member in 2001. Winner of the 2000 U.S. Amateur. Holed a 30-foot birdie putt to defeat James Driscoll, 1-up, in 39 holes at Baltusrol in Springfield, NJ. Defeated Matt Weibring and Lucas Glover in his first two matches that week. Member of the 2000 U.S. World Amateur team. Finished T11 at the 1998 NCAA Championship. Named MVP of his high school basketball team in Eugene, OR. Youngest of four boys in his family, all of whom played Division I sports. His dad also played collegiate basketball. Cites winning the U.S. Amateur, as well as playing in major championships with Tiger Woods and Vijay Singh as his biggest thrills in golf.

NATIONWIDE TOUR SUMMARY:

NATIONWIDE TOUR VICTORIES (1): 2004 Oregon Classic.

MONEY & POSITION:

2003 — 28,910 — 117 2005 — 52,981 — 90 2004 — 127,290 — 46 5,868 — 200 — 24,126 — 129

BEST 2005 NATIONWIDE TOUR FINISH: T3—2004 Xerox Classic.

NATIONWIDE TOUR CAREER LOW ROUND: 63-2004 Oregon Classic/4

2005 NATIONWIDE TOUR SUMMARY: Tournaments Entered—24; in money—10; Top-10 finishes—1

NATIONWIDE TOUR CAREER SUMMARY: Tournaments Entered—63; in money—30;

NATIONWIDE TOUR CAREER EARNINGS: \$239.174

PGA TOUR SUMMARY:

BEST PGA TOUR CAREER FINISH: 29—2002 The INTERNATIONAL.

MONEY & POSITION:

2001 — 11,400 2002 — 40,310 2005 —

2005 PGA TOUR SUMMARY: Tournaments Entered—1; in money—0; Top-10 finish-

PGA TOUR CAREER SUMMARY: Tournaments Entered—16; in money—4; Top-10 fin-

PGA TOUR CAREER EARNINGS: \$66,260

R

REAVIE, Chez FULL NAME: William Chesney Reavie BIRTHDATE: November 12, 1981 BIRTHPLACE: Wichita, KS RESIDENCE: Scottsdale, AZ; plays out of Whisper Rock GC HEIGHT: 5-9 WEIGHT: 160 FAMILY: Single **EDUCATION:** Arizona State University **SPECIAL INTERESTS:** Cars TURNED PROFESSIONAL: 2004 OTHER INFORMATION: Will be playing his rookie season on the 2006 Nationwide Tour. All three career starts on Tour came in 2005, with a T9 at the Gila River Golf Classic his best showing. Has had five career starts on the PGA TOUR,



with a career-best T62 coming at the 2004 U.S. Open. Has also played on the Gateway Tour. Earned All-American honors in 2004 for Arizona State University. Winner of the 2001 U.S. Public Links Championship. Other amateur titles on his resume include victories at the Mesa City Amateur, Las Vegas Legacy Junior Championship and the World Junior Golf Cup U.S. Finals. Previous golf instructors include Peter Kostis. Cites playing in the Masters Tournament and two U.S. Opens as his biggest thrills in golf. Got his start in golf by playing with his dad.

NATIONWIDE TOUR SUMMARY:

BEST NATIONWIDE TOUR CAREER FINISH: T9—2005 Gila River Golf Classic.

MONEY & POSITION:

2005 — 16,549 — 160

BEST 2005 NATIONWIDE TOUR FINISH: T9—Gila River Golf Classic.

NATIONWIDE TOUR CAREER LOW ROUND: 67-2 times, most recent 2005 Gila River

2005 NATIONWIDE TOUR SUMMARY: Tournaments Entered—3; in money—3; Top-10 finishes—1

NATIONWIDE TOUR CAREER SUMMARY: Tournaments Entered—3; in money—3; Top-10 finishes—1

NATIONWIDE TOUR CAREER EARNINGS: \$16,549

PGA TOUR SUMMARY:

BEST PGA TOUR CAREER FINISH: T62—2004 U.S. Open.

MONEY & POSITION:

2004 — 7.840

2005 PGA TOUR SUMMARY: Tournaments Entered—1; in money—0; Top-10 finish-

PGA TOUR CAREER SUMMARY: Tournaments Entered—5; in money—2; Top-10 fin-

PGA TOUR CAREER EARNINGS: \$7,840

RINKER, Lee

FULL NAME: Lee Cross Rinker BIRTHDATE: November 10, 1960 **BIRTHPLACE**: Stuart, FL **RESIDENCE**: Beavercreek, OH; plavs out of CC of the North (Dayton, OH) HEIGHT: 6-0 WEIGHT: 185 FAMILY: Wife, Molly; Lee, Jr. (7/21/95), Abby (4/17/97), Lily (3/17/00) EDUCA-TION: University of Alabama (1983, Finance) SPECIAL INTERESTS: Music, sports TURNED PROFESSIONAL: 1983 OTHER INFORMA-TION: Member of the PGA TOUR in 1984 and 1995-99. Member of the Nationwide Tour in 1994 and 2000-01. Has not played full time on any



tour since the 2001 season. Missed the cut at both The Honda Classic and the U.S. Open in 2005. Made the cut in 18 of 27 Nationwide Tour events in 2001 with three top-10 and 11 top-25 finishes. Played in an average of 31 PGA TOUR tournaments from 1995-99. Made the cut in 13 of 32 tournaments in 1999, with his best finish a T12 at the Texas Open. Best year on PGA TOUR came in 1997 when he finished runner-up to Tiger Woods at the Byron Nelson Golf Classic and tied for second at the B.C. Open. Shared the 36-hole lead with Woods at the Byron Nelson after rounds of 65-63. Has career earnings of \$1,221,129 on PGA TOUR. Finished 12th on the 1994 Nationwide Tour money list after posting 17 top-25 finishes in 26 events. Had nine top-10 finishes, including four in his last four events. Closed the 1994 season in strong fashion, with a sixth at the Boise Open, a third at the Tri-Cities Open, a T3 at the Sonoma County Open and a T2 at the Tour Championship. Earned his 1995 PGA TOUR card by virtue of his T12 at the 1994 National Qualifying Tournament. While Lee was working as a club professional in Ohio Jack Nicklaus provided encouragement, to give competitive golf another try after his initial attempt at the PGA TOUR (1984-85) was unsuccessful. Brother Larry has been PGA TOUR member since 1981. Sister Laurie Rinker-Graham has two LPGA victories to her credit

NATIONWIDE TOUR SUMMARY:

BEST NATIONWIDE TOUR CAREER FINISHES: 2—2000 Fort Smith Classic, T2—1994 Tour Championship.

MONEY & POSITION:

1990 —	581 — 274	1993 — 0	2000 — 145,186 — 31
1991 —	3,000 — 161	1994 — 108,229 — 12	2001 — 49,772 — 80
1992 —	4.456 — 138	1995 — 5.696 —152	

NATIONWIDE TOUR CAREER LOW ROUND: 63-2000 Fort Smith Classic/4

NATIONWIDE TOUR CAREER SUMMARY: Tournaments Entered—88; in money—58; Top-10 finishes—15

NATIONWIDE TOUR CAREER EARNINGS: \$316.921

PGA TOUR SUMMARY:

BEST PGA TOUR CAREER FINISHES: 2—1997 GTE Byron Nelson Golf Classic, T2—B.C. Open.

MONEY & POSITION:

1984 —	6,002 — 196	1995 — 187,065 — 96	2003 —	0
		1996 — 185,530 —111	2004 —	0
1991 —	0	1997 — 415,442 — 59	2005 —	0
1992 —	3,000 - 282	1998 — 264,164 —110		
1993 —	11.052 - 235	1999 — 145 678 —173		

2005 PGA TOUR SUMMARY: Tournaments Entered—2; in money—0; Top-10 finishes—0

PGA TOUR CAREER SUMMARY: Tournaments Entered—183; in money—99; Top-10 finishes—8

PGA TOUR CAREER EARNINGS: \$1,221,129

ROESCH, David (ROASH)

FULL NAME: David Jason Roesch BIRTHDATE: March 6, 1974 BIRTHPLACE: Milwaukee, WI RESIDENCE: Germantown, WI; plays out of Tripoli CC (Milwaukee, WI) HEIGHT: 6-0 WEIGHT: 185 FAMILY: Wife, Donna EDUCATION: University of Wisconsin (1997, BIRTHERS Management) SPECIAL INTERESTS: Working out, spending time on dad's farm TURNED PROFESSIONAL: 1997 OTHER INFORMATION: Will be playing his rookie season on the 2006 Nationwide Tour. Finished T55 at the 2005 Price Cutter Charity



Championship, marking his only made cut in three career starts on the Nationwide Tour. Has two made cuts in four career starts on the PGA TOUR, including a career-best T31 at the 2004 U.S. Open. Winner of the 2002 Deer Brook Classic on the Hooters Tour. Winner of the 2004 Wisconsin State Open. Winner of the Wisconsin State Match Play Championship in 1996 and 1997. Lists playing in the 2004 U.S. Open as his biggest thrill in golf. Has worked for TaylorMade the past three seasons during the offseason.

NATIONWIDE TOUR SUMMARY:

BEST NATIONWIDE TOUR CAREER FINISH: T55—2005 Price Cutter Charity Championship.

MONEY & POSITION:

1998 — 0 2000 — 0 2005 — 1,751 — 306 **BEST 2005 NATIONWIDE TOUR FINISH:** T55—Price Cutter Charity Championship.

NATIONWIDE TOUR CAREER LOW ROUND: 68-2005 Price Cutter Charity Championship/1

2005 NATIONWIDE TOUR SUMMARY: Tournaments Entered—1; in money—1; Top-10 finishes—0

NATIONWIDE TOUR CAREER SUMMARY: Tournaments Entered—3; in money—1; Top-10 finishes—0

NATIONWIDE TOUR CAREER EARNINGS: \$1,751

PGA TOUR SUMMARY:

BEST PGA TOUR CAREER FINISH: T31-2004 U.S. Open.

MONEY & POSITION:

2002 — 0 2004 — 48,024 2005 — 0

2005 PGA TOUR SUMMARY: Tournaments Entered—1; in money—0; Top-10 finishes—0

PGA TOUR CAREER SUMMARY: Tournaments Entered—4; in money—2; Top-10 fin-ishes—0

PGA TOUR CAREER EARNINGS: \$48,024

ROSSETTI, Todd

FULL NAME: Christopher Todd Rossetti BIRTHDATE: November 26, 1974 BIRTHPLACE: Amarillo, TX RESIDENCE: Plano, TX; plays out of Stonebridge CC; Royal Oaks CC HEIGHT: 5-10 WEIGHT: 190 FAMILY: Wife, Sheri EDUCATION: Sam Houston State University (1998, Business) SPECIAL INTERESTS: Fishing TURNED PROFESSIONAL: 1998 OTHER INFORMATION: Missed the cut in all nine starts during his rookie season on the 2005 Nationwide Tour. Had missed the cut in four previous career starts on Tour. Playing on the



Tight Lies Tour, picked up his first professional victory at the 2003 Abilene Open, besting Craig Lile in a playoff. That victory earned him status on the Tight Lies Tour in 2004, where he finished No. 29 on the money list. Earned first-team All-Southland Conference honors in 1998. Biggest thrill in golf was playing in the 2000 Byron Nelson Classic, one of two career starts on the PGA TOUR.

NATIONWIDE TOUR SUMMARY:

MONEY & POSITION:

1999 —	0	2002 —	0	2005 —	0
2001 —	Π	2003 —	Π		

NATIONWIDE TOUR CAREER LOW ROUND: 69–2 times, most recent 2002 Permian Basin Open/2

2005 NATIONWIDE TOUR SUMMARY: Tournaments Entered—9; in money—0; Top-10 finishes—0

NATIONWIDE TOUR CAREER SUMMARY: Tournaments Entered—13; in money—0; Top-10 finishes—0

PGA TOUR SUMMARY:

MONEY & POSITION:

2000 ---0

PGA TOUR CAREER SUMMARY: Tournaments Entered—2; in money—0; Top-10 finishes—0

RUNGE, Steve (RUN-ghee)

FULL NAME: Steven Paul Runge BIRTHDATE: June 12, 1968 BIRTHPLACE: Newport Beach, CA RESIDENCE: Valrico, FL; plays out of River Hills CC HEIGHT: 6-2 WEIGHT: 175 FAMILY: Wife, Kathy; Cole Steven (5/19/00) EDUCATION: Ohio State University (1992, Education) SPECIAL INTERESTS: Movies, sports TURNED PROFESSIONAL: 1992 OTHER INFORMATION: Member of Nationwide Tour in 1995-96 and 2000-05. Failed to crack



the top 25 in any of his six made cuts (15 starts) in 2005. Made the cut in 11 of 24 starts in 2004, finishing No. 141 on the money list. Made the cut in 10 of 24 starts in 2003, with a pair of top-25s to his credit. Career-low 63 in the second round of the Omaha Classic moved him into a tie for third after 36 holes. Wound up T12 at 18-under par. Made the cut in eight of 24 tournaments during the 2001 campaign, including T2 at the Louisiana Open. Finished 76th on the money list, with \$53,428. Earned his first career win at the Richmond Open in 2000. Posted a final-round 66 but needed a birdie on the 72nd hole to get to 8-under for the tournament. Waited as former four-year Ohio State University teammate and roommate Chris Smith bogeyed the final hole to drop into a playoff. Defeated Smith when he holed a greenside bunker shot on the first extra hole for a birdie and Smith missed a 25-foot birdie putt to tie. First-place check was worth \$72,000. His wife, Kathy, was home in Florida at the time and delivered their first child, Cole Steven, less than a week after the win. Won the 2001 Panama Panasonic Open on the Canadian Tour. Won the 1997 Utah Open. Also won five times on the Golden State Tour.

NATIONWIDE TOUR SUMMARY:

NATIONWIDE TOUR VICTORIES (1): 2000 Richmond Open.

MONEY & POSITION:

1993 —	0	2000 —	126,066 — 38	2003 —	33,848 — 110
1995 —	7,600 — 138	2001 —	53,428 — 76	2004 —	21,730 — 141
1996 —	1,120 — 219	2002 —	7,781 — 190	2005 —	11,328 — 176

BEST 2005 NATIONWIDE TOUR FINISH: T29—2003 Mark Christopher Charity Classic.

NATIONWIDE TOUR CAREER LOW ROUND: 63—2003 Omaha Classic/2

2005 NATIONWIDE TOUR SUMMARY: Tournaments Entered—15; in money—6; Top-10 finishes—0

NATIONWIDE TOUR CAREER SUMMARY: Tournaments Entered—179; in money—63: Top-10 finishes—3

NATIONWIDE TOUR CAREER EARNINGS: \$262,900

PGA TOUR SUMMARY:

MONEY & POSITION:

1993— 0

PGA TOUR CAREER SUMMARY: Tournaments Entered—2; in money—0; Top-10 finishes—0

S

SCHNEITER, Steve

FULL NAME: Steve Schneiter BIRTHDATE: October 9, 1963 BIRTH-PLACE: Salt Lake City, UT RESIDENCE: Sandy, UT; plays out of Pebblebrook GL HEIGHT: 5-10 WEIGHT: 150 FAMILY: Wife, Lori; Jonathan (4/19/92), Riley (10/25/98) EDUCATION: Brigham Young University (1987, Recreation Management) SPECIAL INTERESTS Family, fishing, skiing, real estate TURNED PROFESSIONAL: 1987 OTHER INFORMATION: Member of the Nationwide Tour in 1994, 1996-1998 and 2000. Among his seven career top-25 finishes on Tour



was a career-best T9 at the 1996 Mississippi Gulf Coast Classic. Has made the cut in 17 career starts on the PGA TOUR, with three made cuts. Most recently, finished T40 at the 2005 PGA Championship, just missing his career-best T39 showing at the 1996 NEC World Series of Golf. His finish represented the lowest of the four PGA professionals who made the cut. Has finished in the top 25 of the PGA Club Professional Championship eight of the past 10 years. Won the tournament in 1995, which he lists as his biggest thrill in golf. Has also played on the Canadian Tour (1992-94, 2004-05). Two-time winner of the Provo Open in Utah. Lists his Grandfather, George, Sr., as his hero. His grandfather reached the semifinals of the 1944 PGA Championship (it was a match-play tournament then), losing 1-up, to eventual winner Bob Hamilton. Got his start in golf from his dad, George Jr., who owns Pebblebrook GL. Joined fellow Utahn Jimmy Blair by risking a \$50,000 entry fee at the 2005 Big Stakes Tournament, a best-ball tournament in Mesquite, NV. Earned \$200,000 each by making the semifinals of event. Recently competed in his 19th PGA TOUR National Qualifying Tournament, with his final stage appearance the third of his career.

NATIONWIDE TOUR SUMMARY:

BEST NATIONWIDE TOUR CAREER FINISH: T9—1996 Mississippi Gulf Coast Classic.

MONEY & POSITION:

1990 —	420 — 322	1996 —	6,075 — 145	2002 —	0
1991 —	0	1997 —	4,106 — 156	2003 —	0
1992 —	481 — 301	1998 —	3,848 — 168	2004 —	5,868 — 228
1993 —	330 — 282	1999 —	7,339 — 139	2005 —	0
1994 —	0	2000 —	11,104 — 170		
1995 —	1,375 — 222	2001 —	9,899 — 173		

NATIONWIDE TOUR CAREER LOW ROUND: 65–3 times, most recent 2004 Envirocare Utah Classic/1

2005 NATIONWIDE TOUR SUMMARY: Tournaments Entered—1; in money—0; Top-10 finishes—0

NATIONWIDE TOUR CAREER SUMMARY: Tournaments Entered—82; in money—26; Top-10 finishes—1

NATIONWIDE TOUR CAREER EARNINGS: \$50,844

PGA TOUR SUMMARY:

BEST PGA TOUR CAREER FINISH: T39—1996 NEC World Series of Golf.

MONEY & POSITION:

1991 —	0	1998 —	0	2003 —	0
1993 —	0	1999 —	0	2004 —	0
1996 —	21,548 — 239	2001 —	0	2005 —	22,300
1997 —	0	2002 —	0		

BEST 2005 PGA TOUR FINISH: T40—PGA Championship.

2005 PGA TOUR SUMMARY: Tournaments Entered—1; in money—1; Top-10 finishes—0

PGA TOUR CAREER SUMMARY: Tournaments Entered—17; in money—3; Top-10 finishes—0

PGA TOUR CAREER EARNINGS: \$43,848

SCHWARZROCK, Brent

FULL NAME: Curtis Brent Schwarzrock BIRTHDATE: May 11, 1972 BIRTHPLACE: Orlando, FL RESIDENCE: Sea Island, GA HEIGHT: 6-4 WEIGHT: 220 FAMILY: Wife, Meg EDUCATION: Brevard Community College (Associate Degree) SPECIAL INTERESTS: Fishing, hunting TURNED PROFESSIONAL: 1995 OTHER INFORMATION: Member of the PGA TOUR from 2000-03 and the Nationwide Tour in 1998 and 2004-05. Collected \$70,937 in 2005 to finish No. 70 on the money list. Made the cut in 14 of 23 events, with



two top-10 finishes. Started the year with a T8 at the Jacob's Creek Open. Opened strong with rounds of 70-69-70, but struggled in the final round with a 4-over-par 76. Next top-10 finish came in his 16th start of the year, a T7 showing at the Xerox Classic. Made the cut in 12 of 19 starts on the 2004 Nationwide Tour. Had a season-best T6 at the Gila River Golf Classic. Only other top-25 finish came at The Reese's Cup Classic (T13). Made the cut in 11 of 20 PGA TOUR events in 2003, with a pair of top-25 finishes. Closed the year by making the cut in four of his final five starts. T17 at the John Deere Classic started his run and

closed it with a T12 at the FUNAl Classic at the Walt Disney World Resort. Was T6 at the 2003 Chitimacha Louisiana Open, his only start on the Nationwide Tour. Best season on the PGA TOUR came in 2001, when he finished No. 142 on money list, with \$322,336 despite being limited to 20 events. Top finish was T8 at the Air Canada Championship, with rounds of 68-68-69-70. Received largest paycheck of career (\$94,500) with T9 at Kemper Insurance Open. Earned a card for the 2001 season by finishing T31 at 2000 PGA TOUR National Qualifying Tournament. Received a Major Medical Extension in 2000 (27 events), but still was having lower-back problems. Played in 19 events, making the cut in six. First qualified to play on the PGA TOUR in 1999 after finishing 11th at 1998 PGA TOUR National Qualifying Tournament. Managed to play only one competitive round due to a nagging lower-back pain. Withdrew after shooting 80 in the first round of the AT&T Pebble Beach National Pro-Am. Finished No. 65 on the 1998 Nationwide Tour money list. Best finish came in a playoff loss to Dennis Paulson at Huntsville Open. All-American in 1993. Won Florida State College tournament in 1993. Father got him started in golf at age 10. One of a growing trend on Tour traveling in motor homes.

NATIONWIDE TOUR SUMMARY:

BEST NATIONWIDE TOUR CAREER FINISH: 2—1998 Huntsville Open.

MONEY & POSITION:

 1998 — 33,535 — 65
 2000 — 22,908 — 133
 2004 — 41,398 — 105

 1999 — 0
 2003 — 16,506 — 164
 2005 — 70,937 — 70

BEST 2005 NATIONWIDE TOUR FINISHES: T7—Xerox Classic; T8—Jacob's Creek Open Championship.

NATIONWIDE TOUR CAREER LOW ROUND: 62–2004 Gila River Classic at Wild Horse Pass Resort/1

2005 NATIONWIDE TOUR SUMMARY: Tournaments Entered—23; in money—14;

Top-10 finishes—2

NATIONWIDE TOUR CAREER SUMMARY: Tournaments Entered—73; in money—42;

NATIONWIDE TOUR CAREER EARNINGS: \$185,284

PGA TOUR SUMMARY:

Top-10 finishes—6

BEST PGA TOUR CAREER FINISH: T8—2001 Air Canada Championship.

MONEY & POSITION:

1999 — 0 2001 — 322,336 — 142 2003 — 216,561 — 174 2000 — 94,347 — 195 2002 — 160,673 — 182 2004 — 0

PGA TOUR CAREER SUMMARY: Tournaments Entered—70; in money—34; Top-10 finishes—2

PGA TOUR CAREER EARNINGS: \$793,917

SKINNER, Sonny

FULL NAME: Henry E. Skinner Jr. BIRTHDATE: August 18, 1960 BIRTHPLACE: Portsmouth, VA RESIDENCE: Sylvester, GA; plays out of Pineknoll CC HEIGHT: 5-9 WEIGHT: 165 FAMILY: Wife, Genia; Marlee (12/30/94) EDUCATION: Abraham Baldwin Agricultural College (1982) SPECIAL INTERESTS: Family, church TURNED PROFESSIONAL: 1982 OTHER INFORMATION: Member of the Nationwide Tour in 1993-96 and 1999-2005. Played a limited schedule on the 2005 Nationwide Tour and did not advance to the weekend in



any of his seven starts. Made the cut in nine of 27 starts on the 2004 Nationwide Tour. Cracked the top 25 four times, including a season-best T9 at the Lake Erie Charity Classic Ended the year No. 89 on the money list, with \$50,768. Rounds of 70-66-69-68 led to a T10 at the BMW Charity Pro-Am at The Cliffs, his only other top-10 finish. Made the cut in 11 of 26 events on the 2003 Tour. Finished the season No. 81 on the money list, with \$55,371. Two of his five top-25 finishes were top-10s, including T4 at the Henrico County Open and T10 at the Permian Basin Charity Golf Classic. Made the cut in six of 25 events in 2002, with his only top-25 finish a T14 at the Knoxville Open. Was one of the most consistent players on the Nationwide Tour in 2001, making the cut in 21 of 24 tournaments entered. Finished No. 26 on the final money list, with \$143,951. Had four top-10 finishes and 11 top-25 finishes. Best tournament was a T3 at the Charity Pro-Am at The Cliffs. Other top-10 finishes included a T5 at the Steamtown Classic, a T5 at the Knoxville Open and a T8 at the Samsung Canadian Open. His 63 (8-under) in the opening round of the Florida Classic was a course record and the second-best opening round on Tour in 2001. Made the cut in 20 of 28 events in 2000 with three top-10 and nine top-25 finishes. Winner of the 1993 Shreveport Open as a Monday qualifier, the sixth Monday qualifier to win on Tour. Winner of the 1994 Dominion Open. Shot a 60 in the 1993 White Rose Classic pro-am. Finished 11th on 1994 Nationwide Tour money list, missing out on earning his 1995 PGA TOUR card by \$1,741. Shot openinground 62, tying the Warwick Hills G&CC course record at 1997 Buick Open. Won four collegiate and nine mini-tour events. Got started in golf by caddying for his father, Henry.

NATIONWIDE TOUR SUMMARY:

NATIONWIDE TOUR VICTORIES (2): 1993 Shreveport Open. 1994 Dominion Open.

MONEY & POSITION:

1990 —	0	1995 —	32,789 — 58	2001 —	143,951 — 26
1991 —	4,497 — 138	1996 —	11,003 —118	2002 —	16,926 —147
1992 —	740 — 260	1997 —	0	2003 —	55,371 — 81
1993 —	54,998 — 27	1999 —	1,354 —207	2004 —	50,768 — 89
1994 —	112.178 — 11	2000 —	99.292 — 54	2005 —	0

NATIONWIDE TOUR CAREER LOW ROUND: 63-2001 Florida Classic/1

2005 NATIONWIDE TOUR SUMMARY: Tournaments Entered—7; in money—0; Top-10 finishes—0

NATIONWIDE TOUR CAREER SUMMARY: Tournaments Entered—272; in money— 140; Top-10 finishes-22

NATIONWIDE TOUR CAREER EARNINGS: \$583,867

PGA TOUR SUMMARY:

BEST PGA TOUR CAREER FINISH: T13—1997 Deposit Guaranty Golf Classic. MONEY & POSITION:

1990 —	29,565 — 193	1992 —	26,454 —201	1997 —	46,328 —206
1991 —	4,013 - 260	1993 —	1,557 —323	1998 —	109,418 —179

PGA TOUR CAREER SUMMARY: Tournaments Entered—114; in money—46; Top-10

PGA TOUR CAREER EARNINGS: \$217.335

SMITH, Chris

FULL NAME: Christopher McClain Smith BIRTHDATE: April 15, 1969 BIRTHPLACE: Indianapolis, IN RESIDENCE: Peru, IN; plays out of Rock Hollow GC HEIGHT: 5-11 WEIGHT: 190 FAMILY: Wife, Beth; Abigail (2/28/93), Cameron McClain (3/24/97) **EDUCATION**: Ohio State University (1991, Economics) **SPECIAL INTERESTS**: Rodeo, whistling show tunes, bowling, Internet checkers TURNED PROFES-**SIONAL:** 1991 **OTHER INFORMATION:** Finished outside the top 150



(No. 154) on the 2005 TOUR money list for first time since he regained his TOUR card in 2001. Posted just one top-10 for the third straight season, a T5 at the U.S. Bank Championship in Milwaukee. His consistent play late in the 2004 season secured him a spot inside the top 125, after falling out in 2003. Captured first TOUR victory at the 2002 Buick Classic in his 148th TOUR start. Had sole possession of 54-hole lead. Sewed up firstplace check of \$630,000 with a one-stroke victory over David Gossett, Pat Perez and Loren Roberts. Fired career-low 63 during third round of the Buick Challenge. In 2000, established a Nationwide Tour record with five runner-up finishes. Sixth-place finish on money list earned his TOUR card for 2001 season. Tore tendon in left wrist at 2000 Omaha Classic in August which sidelined him for seven weeks. In 1999, had a 427-vard drive in the final round of the Honda Classic, which at the time was the longest recorded drive at a TOUR event since such record keeping began in 1980 (surpassed by Davis Love III's 476-yarder in 2004). Earned three of his five Nationwide Tour victories in 1997, making him the first player to take advantage of a three-win promotion to the TOUR. Won the Upstate Classic, Dakota Dunes Open and the Omaha Classic. Named Player of the Year. Finished seventh on 1995 Nationwide Tour money list to graduate to PGA TOUR for first time. Two-time winner—the Gateway Classic and the Dakota Dunes Open—in a three-week period. All-American at Ohio State in 1991 and Big Ten medalist. 1990 Indiana State Amateur champion and Player of the Year.

NATIONWIDE TOUR SUMMARY:

NATIONWIDE TOUR VICTORIES (5): 1995 Gateway Classic, Dakota Dunes Open. 1997 Upstate Classic, Dakota Dunes Open, Omaha Classic.

MONEY & POSITION:

1992 —	U	1995 — 143,200 —	/	1998 —	390 — 297
1993 —	0	1997 — 225,201 —	1	2000 —	236,541 — 6

NATIONWIDE TOUR CAREER LOW ROUND: 63-1997 Omaha Classic/1

NATIONWIDE TOUR CAREER SUMMARY: Tournaments Entered—68; in money—48; Top-10 finishes-22

NATIONWIDE TOUR CAREER EARNINGS: \$605,332

PGA TOUR SUMMARY:

PGA TOUR VICTORIES (1): 2002 Buick Classic.

MONEY & POSITION:

1991 —	0	1997 — 120,768 — 151	2002 —1,361,094 — 43
1993 —	24,000 — 207	1998 — 184,933 — 144	2003 — 479,523 — 131
1994 —	3,075 — 294	1999 — 116,794 — 184	2004 — 692,785 — 115
1996 —	41,112 — 206	2001 — 932,810 — 58	2005 — 454,375 — 154

BEST 2005 PGA TOUR FINISH: T5—U.S. Bank Championship in Milwaukee.

2005 PGA TOUR SUMMARY: Tournaments Entered—32: in money—14: Top-10 finish-

PGA TOUR CAREER SUMMARY: Tournaments Entered—255; in money—136; Top-10

PGA TOUR CAREER EARNINGS: \$4,411,268

STARKJOHANN, Chris (STARK-john)

FULL NAME: Chris Starkjohann BIRTHDATE: June 30, 1956 BIRTHPLACE: Fort Worth, TX RESIDENCE: Cardiff By The Sea, CA HEIGHT: 5-11 WEIGHT: 185 FAMILY: Wife, Tracy; Victoria Ann (3/22/99) EDUCATION: Eastern Wyoming College SPECIAL INTERESTS: Cars, chess TURNED PROFESSIONAL: 1976 OTHER INFORMATION: In seven starts on the 2005 Nationwide Tour, T53s in his first two appearances represented his best showings of the year (Scholarship America Showdown and the Canadian PGA



Championship). Only made cut on the 2005 PGA TOUR was a T61 at the Bob Hope Chrysler Classic. Managed two cuts in five starts on the 2004 Nationwide Tour. Was T46 at the Mark Christopher Charity Classic his best showing. Made the cut in three of seven starts in 2003. Best finish a T3 at the Mark Christopher Charity Classic. Final-round 64 was his best score on Tour since an opening-day 63 at the 2000 Greensboro Open. His 64 was also his best final round since carding a 63 on the last day to win the 1998 St. Louis Golf Classic. Earned his first career title at the 1998 St. Louis Golf Classic when he chipped in for birdie at the 72nd hole. His wife, Tracy, caddied for him during the win. Was T48 after the first round and vaulted into contention with weekend rounds of 64-63. His 127 total was the lowest final 36-hole score in Tour history and was matched later that year by Mark Hensby. 1991 Southern California Open champion. 1991 Southern California Section champion. Winner of the Southern California PGA Match Play. Is conditionally exempt on the 2005 Champions Tour.

NATIONWIDE TOUR SUMMARY:

NATIONWIDE TOUR VICTORIES (1): 1998 St. Louis Golf Classic.

MONEY & POSITION:

1990 —	0	1997 —	1,100 — 228	2002 —	3,884 — 235
1991 —	0	1998 —	42,581 — 54	2003 —	36,519 — 104
1992 —	0	1999 —	12,313 — 117	2004 —	2,926 — 272
1993 —	5,128 — 140	2000 —	24,539 — 126	2005 —	4,259 — 235
1994 —	0	2001 —	7.246 — 191		

BEST 2005 NATIONWIDE TOUR FINISH: T53—Scholarship America Showdown.

NATIONWIDE TOUR CAREER LOW ROUND: 63-2 times, most recent 2000 Greensboro Open/1

2005 NATIONWIDE TOUR SUMMARY: Tournaments Entered—7; in money—3; Top-10 finishes—0

NATIONWIDE TOUR CAREER SUMMARY: Tournaments Entered—130; in money— 35; Top-10 finishes-3

NATIONWIDE TOUR CAREER EARNINGS: \$140,497

PGA TOUR SUMMARY:

BEST PGA TOUR CAREER FINISH: T61—2005 Bob Hope Chrysler Classic.

MONEY & POSITION:

1987 —	0	1992 —	0	2005 —	9,917
1989 —	0	1993 —	0		
1991 —	0	1999 —	0		

BEST 2005 PGA TOUR FINISH: T61—Bob Hope Chrysler Classic.

2005 PGA TOUR SUMMARY: Tournaments Entered—4; in money—1; Top-10 finish-

PGA TOUR CAREER SUMMARY: Tournaments Entered—12; in money—1; Top-10 fin-

PGA TOUR CAREER EARNINGS: \$9,917

STEEL, lain

FULL NAME: lain Steel BIRTHDATE: May 3, 1971 BIRTHPLACE: Sabah, Malaysia **RESIDENCE**: Birmingham, AL; London, England **HEIGHT**: 5-9 **WEIGHT**: 160 **FAMILY**: Single **EDUCATION**: Auburn University (1996, Communications) SPECIAL INTERESTS: Cars, watching ESPN TURNED PROFESSIONAL: 1995 OTHER INFOR-MATION: Member of the Nationwide Tour in 1997, 2000-01 and 2003-04 and the PGA TOUR in 1998. Failed to crack the top 25 in eight starts on the 2004 Nationwide Tour. Made the cut in four of 12 starts



in 2003, with his only top-25 coming at the Knoxville Open (T21). Played the Canadian Tour in 2002 and finished No. 9 on the Order of Merit. Won the Greater Vancouver Classic, thanks to a final-round 64 to get into a playoff. Had three other top-10 finishes among his nine cuts made in 10 starts. Earned his first career title with three-stroke win at 1997 Boise Open, setting the tournament record in the process with a 17-under-par 267 total. Was T2 at the San Jose Open one week prior to victory in Boise. Was a combined 31-under for the two-week stretch. Finished No. 26 on the season money list, with \$77,440 in 20 events. Qualified for the 1998 PGA TOUR by virtue of his T33 finish at the 1997 PGA TOUR National Qualifying Tournament. Made the cut in seven of 24 PGA TOUR events, with his best showing a T40 at the United Airlines Hawaiian Open. Says his biggest thrill in golf was qualifying for 1996 British Open at Royal Lytham and St. Annes. He missed the cut after posting rounds of 72-77. First-team All-American selection and All-Southeastern Conference in 1995. Also became Auburn's only player to earn Southeastern Conference Player of the Year honors.

NATIONWIDE TOUR SUMMARY:

NATIONWIDE TOUR VICTORIES (1): 1997 Boise Open.

MONEY & POSITION:

1997 —	77,440 — 26	2000 —	9,454 — 175	2004 —	5,151 — 234
1998 —	1,592 — 214	2001 —	34,014 — 104		
1999 —	810 — 237	2003 —	10 477 — 192		

NATIONWIDE TOUR CAREER LOW ROUND: 62-2001 Omaha Classic/3

NATIONWIDE TOUR CAREER SUMMARY: Tournaments Entered—83; in money—31; Top-10 finishes—4

NATIONWIDE TOUR CAREER EARNINGS: \$138,938

PGA TOUR SUMMARY:

BEST PGA TOUR CAREER FINISH: T40—1998 United Airlines Hawaiian Open.

MONEY & POSITION:

 $\begin{array}{l} \textbf{PGA TOUR CAREER SUMMARY:} \ \text{Tournaments Entered} \\ -26; \ \text{in money} \\ -8; \ \text{Top-10 finishes} \\ -0 \end{array}$

PGA TOUR CAREER EARNINGS: \$36,703

STOCKTON, JR., Dave

FULL NAME: David Bradley Stockton BIRTHDATE: July 31, 1968 BIRTHPLACE: Redlands, CA RESIDENCE: La Quinta, CA; plays out of The Harvest (Emmitt, ID) HEIGHT: 6-2 WEIGHT: 210 FAMILY: Wife, Diane; Serena Audrey (9/2/98), Jake David (11/12/01) EDUCATION: University of Southern California SPECIAL INTERESTS: Hunting, fising, family, all sports TURNED PROFESSIONAL: 1990 OTHER INFORMATION: Member of the PGA TOUR from 1994-2001 and 2003 and the Nationwide Tour in 1993, 2002 and 2004. Made only two starts



on the 2005 Nationwide Tour and missed the cut at both the Lake Erie Charity Classic and the Mark Christopher Charity Classic. Made 23 starts on the 2004 Nationwide Tour and advanced to the weekend on seven occasions. His T19 at the Chitimacha Louisiana Open and T21 at the Price Cutter Charity Classic were his only top-25 finishes. Made the cut in seven of 31 starts on the 2003 PGA TOUR, with three top-25 performances. Was T22 at the AT&T Pebble Beach National Pro-Am and then T21 at the Buick Invitational. Missed the cut in 20 of 22 starts from March through September. Closed the year with a T12 at the Chrysler Classic of Greensboro. Regained PGA TOUR card with a T21 finish at the 2002 National Qualifying Tournament. Made the cut in 16 of 23 Nationwide Tour starts in 2002 and wound up No. 40 on the money list. Lost in a four-way playoff to Andy Miller at the State Farm Open. Was one of 22 players within four shots of the 54-hole lead. Final-round 67 got him into the playoff. Played in only four events on the Nationwide Tour in 2001. Made one cut, a 62nd-place finish at the Monterrey Open. Played in 21 tournaments on the PGA TOUR in 2001, with best finish a T19 at the Michelob Championship at Kingsmill. Opened with rounds of 70-69-67, but closed with a 74 and a \$43,924 paycheck, almost half of his yearly earnings of \$90,132 (No. 200 on money list). Despite playing in 31 PGA TOUR tournaments in 2000, failed to earn fully-exempt playing states. tus, finishing 140th on money list. Had 12 cuts made and two top-10 finishes (B.C. Open, T5; Air Canada Championship, T8). Continued trend of exceptional play at Canon Greater Hartford Open, with fourth top-15 finish at that event since 1994. Made 13 cuts and posted one top-10 in 1999. Enjoyed his career-best finish, a T2 at the 1995 Canon Greater Hartford Open. He posted an opening 65, followed by three 68s to join Kirk Triplett and Grant Waite, two strokes behind winner Greg Norman. First earned his PGA TOUR card after sharing medalist honors at the 1993 PGA TOUR National Qualifying Tournament. Played in 22 Nationwide Tour events in 1993, winning twice over a four-week stretch. Collected first career title at the Connecticut Open, where he shared the first-round lead and held the second-round lead. Posted a fourstroke win one month later at the Hawkeye Open in Iowa City, IA. Not a true Junior, since father's middle name is Knapp and his is Bradley, but uses Jr. to emphasize ties to his father, a two-time PGA Championship winner and a Champions Tour veteran.

NATIONWIDE TOUR SUMMARY:

NATIONWIDE TOUR VICTORIES (2): 1993 Connecticut Open, Hawkeye Open.

MONEY & POSITION:

1993 —	64,214 — 23	2001 — 1,305 —286	2005 —	1,330 —344
1994 —	4,865 — 143	2002 — 110,154 — 40		
1998 —	7 226 — 141	2004 — 21 547 —145		

BEST 2005 NATIONWIDE TOUR FINISH: 64—Mark Christopher Charity Classic.

NATIONWIDE TOUR CAREER LOW ROUND: 64–2 times, most recent 1993 Dakota Dunes Open/1

2005 NATIONWIDE TOUR SUMMARY: Tournaments Entered—2; in money—1; Top-10 finishes—0

NATIONWIDE TOUR CAREER SUMMARY: Tournaments Entered—81; in money—43; Top-10 finishes—6

NATIONWIDE TOUR CAREER EARNINGS: \$210,642

PGA TOUR SUMMARY:

BEST PGA TOUR CAREER FINISH: T2—1995 Canon Greater Hartford Open.

MONEY & POSITION:

199	94 — 185,209 — 96	1998 — 218,934 —132	2002 —	0
199	95 — 149,579 — 124	1999 — 197,127 —153	2003 —	214,876 —175
199	96 - 176,056 - 120	2000 — 290,426 —140	2004 —	0
199	97 — 136.159 — 146	2001 — 90.132 — 200		

PGA TOUR CAREER SUMMARY: Tournaments Entered—271; in money—113; Top-10 finishes—13

PGA TOUR CAREER EARNINGS: \$1,658,498

П

THOMPSON, Kyle

FULL NAME: Kyle Adam Thompson BIRTHDATE: April 25, 1979 BIRTHPLACE: Panama City, FL RESIDENCE: Columbia, SC HEIGHT: 5-10 WEIGHT: 165 FAMILY: Single EDUCATION: University of South Carolina (2001, Marketing/Management) SPECIAL INTERESTS: Movies, reading, shopping TURNED PROFESSIONAL: 2001 OTHER INFORMATION: Member of the Nationwide Tour 12003-05. Finished the 2005 Nationwide Tour season No. 74 on the money list, with \$67,135. Made the cut in 16 of 25 tournaments, with two top-10 finish-



es. Notched his first top-10 of the season at the BMW Charity Pro-Am at The Cliffs. His T5 marked the third consecutive year he has finished inside the top 10 at his favorite event on Tour. Concluded the 54-hole tournament three strokes behind champion Shane Bertsch. Next top-10 came two weeks later at the Rheem Classic, where rounds of 73-65-65-71 left him at 6-underpar 274, nine strokes behind winner Chris Couch. Struggled the remainder of the year, missing the cut in eight of 17 starts, with a T24 at the Lake Erie Charity Classic his best outing. Made the cut in 17 of 28 events on the 2004 Nationwide Tour, including 10 top-25 finishes. Ranked No. 22 on the final money list, with \$193,835. Had two runner-up finishes, including a playoff loss to Kevin Stadler at the Scholarship America Showdown and a T2 at the Virginia Beach Open. He either led outright or shared the 54-hole lead in both of those events. His 8-under 62 in the second round of the Scholarship America Showdown was a new course record. Made the cut in 15 of 24 starts during his rookie season on the Nationwide Tour and had seven top-25 finishes. Ended the year No. 25 on the final money list, with \$174,008. Made a big splash during his rookie season, posting top-10 finishes in three of his first five events. Finished T9 at the Clearwater Classic and T8 at the Chitimacha Louisiana Open. Was a runner-up finisher to Tripp Isenhour at the BMW Charity Pro-Am at The Cliffs. Collected \$64,000 for the runner-up finish to move up to No. 6 on the money list at the time. His fourth top-10 of the season was posted at the Chattanooga Classic, where he finished second after sharing the 54-hole lead with Ryan Palmer. Entered the season-ending Tour Championship No. 20 on the money list, but a T51 finish dropped him to No. 25. Made it to final stage of 2002 PGA TOUR National Qualifying Tournament after finishing T11 and T8 during first- and second-stage sites. Played in three NGA Hooters Tour events in 2002, with top-six finishes in all three. Three-time All-American, including second-team honors in 1999 and 2001. Honorable mention in 2000. Firstteam All-SEC for four years. Two-time academic All-America. Won a school-record five collegiate tournaments, eclipsing Carl Paulson's USC record of four wins. Only player in NCAA history to win two different regionals. He won the NCAA East Regional as a sophomore and the West Regional as a senior, AJGA first-team All-American in 1996 and third-team choice in 1995. Father started him in the game of golf at an early age. Cites playing well at the BMW Charity Pro-Am at The Cliffs as his biggest thrill in golf. Lists his parents as his heroes.

NATIONWIDE TOUR SUMMARY:

BEST NATIONWIDE TOUR CAREER FINISHES: 2—2003 BMW Charity Pro-Am at the Cliffs, Chattanooga Classic, T2—2004 Scholarship America Showdown, Virginia Beach Open.

MONEY & POSITION:

BEST 2005 NATIONWIDE TOUR FINISHES: T5—BMW Charity Pro-Am at The Cliffs; T8—Rheem Classic.

NATIONWIDE TOUR CAREER LOW ROUND: 62—2004 Scholarship America Showdown/2

2005 NATIONWIDE TOUR SUMMARY: Tournaments Entered—25; in money—16; Top-10 finishes—2

NATIONWIDE TOUR CAREER SUMMARY: Tournaments Entered—81; in money—50; Top-10 finishes—12

NATIONWIDE TOUR CAREER EARNINGS: \$436.115

PGA TOUR SUMMARY:

MONEY & POSITION:

2003 — 0

PGA TOUR CAREER SUMMARY: Tournaments Entered—1; in money—0; Top-10 finishes—0

TIZIANI, Mario (TIZ-ee-ah-knee)

FULL NAME: Mario Steven Tiziani BIRTHDATE: July 17, 1970 BIRTHPLACE: Ironwood, MI RESIDENCE: Shorewood, MN; plays out of Cherokee CC (Madison, WI) HEIGHT: 6-0 WEIGHT: 175 FAM-ILY: Wife, Kressi; Alexa (1/29/01), McKella (3/25/03) EDUCATION: University of Wisconsin (1992, Sociology) SPECIAL INTERESTS: Hunting TURNED PROFESSIONAL: 1993 OTHER INFORMATION: Finished the 2005 Nationwide Tour season No. 87 on the money list, with \$56,000. In his first start of the season, fired rounds of 67-70-68-



68 to finish career-best T2 with Kevin Durkin and Paul Gow at the LaSalle Bank Open. At 11-under 273, finished four strokes behind champion Chris Couch but still managed to pocket \$56,000 for his efforts. Missed the cut at the Gila River Golf Classic in his only other start of the season. Rookie on 2005 PGA TOUR after making it through all three stages of the 2004 National Qualifying Tournament. Finished T21. Has been to Q-School 12 times, but 2004 was his first trip to final stage. Lone top-25 finish in 23 starts on TOUR in 2005 was T12 at the season-ending Southern Farm Bureau Classic. Finished the year No. 200 on the money list. Had played in 14 TOUR events prior to 2005, making the cut in three with a career-best T32 at the 2003 Greater Milwaukee Open. Best finish on Nationwide Tour prior to 2005 was a T3 at the 2003 Alberta Calgary Classic. Played Canadian Tour from 1999-2004, where he won the 2003 Northern Ontario Open. Won 2002 Panama Open. Has six holes-in-one in competitive rounds. Father is the former golf coach at the University of Wisconsin. Sister is married to Steve Stricker.

NATIONWIDE TOUR SUMMARY:

BEST NATIONWIDE TOUR CAREER FINISH: T2—2005 LaSalle Bank Open.

MONEY & POSITION:

1993 —	0	1999 —	0	2004 —	14,215 — 166
1996 —	0	2000 —	0	2005 —	56,000 — 87
1997 —	13,920 — 107	2002 —	1,307 — 306		
1000	675 261	3UU3	26 100 126		

BEST 2005 NATIONWIDE TOUR FINISH: T2-LaSalle Bank Open.

NATIONWIDE TOUR CAREER LOW ROUND: 63-2003 Alberta Calgary Classic/3

2005 NATIONWIDE TOUR SUMMARY: Tournaments Entered—2; in money—1; Top-10

NATIONWIDE TOUR CAREER SUMMARY: Tournaments Entered—25; in money—9; Top-10 finishes—4

NATIONWIDE TOUR CAREER EARNINGS: \$112,217

PGA TOUR SUMMARY:

BEST PGA TOUR CAREER FINISH: T12—2005 Southern Farm Bureau Classic.

MONEY & POSITION:

1995 —	U	1999 —	U	2003 —	17,780
1996 —	0	2000 —	0	2004 —	0
1997 —	0	2002 — 2	22,603	2005 — 1	81,618 — 200

BEST 2005 PGA TOUR FINISH: T12—Southern Farm Bureau Classic.

2005 PGA TOUR SUMMARY: Tournaments Entered—23; in money—11; Top-10 finish-

PGA TOUR CAREER SUMMARY: Tournaments Entered—37; in money—14; Top-10 fin-

PGA TOUR CAREER EARNINGS: \$222,001

W

WACKERLY, Paul

FULL NAME: Paul Edward Wackerly III BIRTHDATE: July 27, 1972 BIRTHPLACE: Canton, OH RESIDENCE: New Philadelphia, OH; plays out of Seven Hill GC (Akron, OH) HEIGHT: 5-10 WEIGHT: 200 FAMILY: Wife, Alexa; Paige Kaylla (10/14/95) SPECIAL INTER-ESTS: Dogs TURNED PROFESSIONAL: 1991 OTHER INFORMA-**TION:** Will be playing his rookie season on the 2006 Nationwide Tour. Missed the cut in his only two previous Tour starts. Has played on the Hooters Tour, Gateway Tour, Dakotas Tour and the Golden Bear Tour.



Winner of several mini-tour events. Earned Player of the Year honors on the 2004 Dakotas Tour. Got his start in golf from his dad. Earned all-state honors in high school in baseball. Family operates Edgewater GC in Minerva, OH.

NATIONWIDE TOUR SUMMARY:

MONEY & POSITION:

2000 —

NATIONWIDE TOUR CAREER LOW ROUND: 70-2000 Cleveland Open/2

NATIONWIDE TOUR CAREER SUMMARY: Tournaments Entered-2; in money-Top-10 finishes-0

WALDORF, Duffy
FULL NAME: James Joseph Waldorf, Jr. BIRTHDATE: August 20, 1962 BIRTHPLACE: Los Angeles, CA RESIDENCE: Northridge, CA HEIGHT: 6-0 WEIGHT: 225 FAMILY: Wife, Vicky; Tyler Lane (7/16/90), Shea Duffy (4/23/92), Kelli Ann (1/14/94), Justin James (7/20/96) EDUCATION: UCLA (1985, Psychology) SPECIAL INTER-ESTS: Wine collecting TURNED PROFESSIONAL: 1985 OTHER INFORMATION: Long-time PGA TOUR veteran finished outside the top-125 (No. 153) in 2005 for just the fourth time in 19 seasons. Did not



post a top-10 for the first time in TOUR career. Best finish in 28 starts was T13 at the Reno-Tahoe Open. Tied for 18- and 36-hole leads at the 2002 British Open. Finished T18. For the first time in his career, won in back-to-back seasons with victory at 2000 National Car Rental Golf Classic at Walt Disney World Resort. Came from six strokes back of 54-hole leaders Steve Flesch and Tiger Woods with a final-round 62 to win by one. Final round highlighted by 10 birdies, including the winning putt from 12 feet on the 18th green. Best season of TOUR career was 1999, with two victories, at the Buick Classic and Westin Texas Open. Shared 54hole lead at Buick Classic and birdied first playoff hole to beat Dennis Paulson. At Westin Texas Open, sank a 45-foot birdie putt on first playoff hole to defeat Ted Tryba. Posted a T5 at Masters in 1996, best career finish in a major. First TOUR victory came in 1995 LaCantera Texas Open. Shot closing 65 to defeat runner-up Justin Leonard by six strokes and next-closest competitors by 12. Was National Qualifying Tournament medalist in fourth attempt in 1990. Winner of 1984 California State Amateur and Broadmoor Invitational. 1985 College Player of the Year at UCLA. A connoisseur of fine wine. Enjoys wearing colorful caps and shirts. His wife and children mark, with messages and reminders, the golf balls he uses each week. Duffy adds a few designs too. Got his nickname Duffy from his grandparents when he was small. Tagged along on the golf course and they called him "Little Duffer."

PGA TOUR SUMMARY:

PGA TOUR VICTORIES (4): 1995 LaCantera Texas Open. 1999 Buick Classic, Westin Texas Open. 2000 National Car Rental Golf Classic Disney.

MONEY & POSITION:

1985 — 0	1992 — 582,120 — 23	1999 —1,302,784 — 28
1986 — 0	1993 — 202,638 — 84	2000 —1,384,508 — 32
1987 — 52,175 — 148	1994 — 274,971 — 71	2001 — 427,461 — 120
1988 — 58,221 — 143	1995 — 525,622 — 35	2002 — 909,003 — 71
1989 — 149,945 — 94	1996 — 604,382 — 30	2003 —1,206,005 — 58
1990 — 71,674 — 157	1997 — 458,074 — 51	2004 —1,487,912 — 46
1991 — 196,081 — 86	1998 — 290,092 — 103	2005 — 462,725 — 153

BEST 2005 PGA TOUR FINISHES: T13—Reno-Tahoe Open; T19—FBR Open; T21— Cialis Western Open, Chrysler Classic of Greensboro, T23—Bay Hill Invitational.

2005 PGA TOUR SUMMARY: Tournaments Entered—28; in money—16; Top-10 finish-

PGA TOUR CAREER SUMMARY: Tournaments Entered—508; in money—323; Top-10

PGA TOUR CAREER EARNINGS: \$10,646,393

WALTERS, Euan (YOU-un)

FULL NAME: Euan Walters BIRTHDATE: November 12, 1970 BIRTHPLACE: Melbourne, Australia RESIDENCE: Melbourne, Australia HEIGHT: 6-0 WEIGHT: 200 FAMILY: Wife, Viktoria; Joshua, Elijah, Giverny SPECIAL INTERESTS: Christianity, family, working out TURNED PROFESSIONAL: 1994 OTHER INFORMA-TION: Rookie on the PGA TOUR in 2005 after finishing 14th on the 2004 Nationwide Tour money list. Struggled on TOUR, making just two cuts in 18 starts. Posted a season-best T62 at the WGC-American Express Championship in his last start of the season. During his rookie season on the



Nationwide Tour, won the Jacob's Creek Open in his homeland of Australia. Drove 1,000 miles from Sydney to Adelaide in a car with 250,000 miles on the odometer in order to play in the event. His tournament-record 9-under 275 was good for a commanding five-stroke win over Brendan Jones, Anthony Painter and Wayne Grady. Collected a Tour record and personal best \$145,587 for his efforts. Came back the following week with an impressive T5 finish at the New Zealand PGA Championship and garnered Player of the Month honors for February for his excellent play. Capped off his three top-10 showings of the season with a T6 at the Permian Basin Charity Golf Classic. Winner of the 1999 New South Wales PGA Championship and the 1999 Western Australian PGA Championship.

NATIONWIDE TOUR SUMMARY:

NATIONWIDE TOUR VICTORIES (1): 2004 Jacob's Creek Open.

MONEY & POSITION:

1,944 — 269 2,620 — 279 2004 — 213,554 — 14 2005 — 1,271 — 350

BEST 2005 NATIONWIDE TOUR FINISH: T63—Lake Erie Charity Classic at Peek 'n

NATIONWIDE TOUR CAREER LOW ROUND: 66-3 times, most recent 2004 Nationwide Tour Championship/1

2005 NATIONWIDE TOUR SUMMARY: Tournaments Entered—4; in money—1;

Top-10 finishes—0

NATIONWIDE TOUR CAREER SUMMARY: Tournaments Entered—28; in money—14;

Top-10 finishes-3

NATIONWIDE TOUR CAREER EARNINGS: \$219,389

PGA TOUR SUMMARY:

BEST PGA TOUR CAREER FINISH: T62—2005 WGC-American Express Championship

MONEY & POSITION:

2005 — 46,365 — 230

BEST 2005 PGA TOUR FINISH: T62—WGC-American Express Championship.

2005 PGA TOUR SUMMARY: Tournaments Entered—18; in money—2; Top-10 finish-

PGA TOUR CAREER SUMMARY: Tournaments Entered—18; in money—2; Top-10 finishes—0

PGA TOUR CAREER EARNINGS: \$46,365

WEEKLEY, Boo

FULL NAME: Thomas Brent Weekley BIRTHDATE: July 23, 1973 BIRTHPLACE: Milton, FL RESIDENCE: Jay, FL; plays out of Brewton CC (Brewton, AL) HEIGHT: 6-0 WEIGHT: 210 FAMILY: Wife, Karyn; Thomas Parker (8/14/01) EDUCATION: Abraham Baldwin Agricultural College SPECIAL INTERESTS: Hunting, fishing TURNED PROFESSIONAL: 1997 OTHER INFORMATION: Member of the PGA TOUR in 2002 and the Nationwide Tour in 2003-05. Made the cut in 13 of 22 starts on the 2005 Nationwide Tour, with one top-10 finish. Concluded



the season No. 91 on the money list, with \$50,846. Finished T10 at the Knoxville Open, six strokes behind winner Kim Felton. Made the cut in 13 of 21 starts on the 2004 Nationwide Tour, including four top-25 finishes. Ended the year No. 91 on the money list, with \$49,690. T7 at the Northeast Pennsylvania Classic was only top-10 finish of the season. Made the cut in 14 of 23 events on the 2003 Nationwide Tour. Finished the season No. 67 on the money list, with \$74,149. Cracked the top 25 on six different occasions, with two top-10s to his credit. Best result was a T8 at the Rheem Classic, followed by a T10 at the Monterey Peninsula Classic. Earned 2002 PGA TOUR card at 2001 PGA TOUR National Qualifying Tournament in his first trip to the finals. Made the cut in five of 24 starts during his rookie season on TOUR in 2002. Missed his first 10 cuts before finally cashing a paycheck, with a T19 at the FedEx St. Jude Classic in late June. Was tied for 64th after posting a 4-over 75 in the third round but rallied on Sunday with the lowest round of the day, an 8-under 63, to vault up the leaderboard. Played mini-tours for previous four years, winning multiple times on the DP Tour and the Emerald Coast Tour. Played high school golf with PGA TOUR member Heath Slocum and Nationwide Tour member Bubba Watson. Slocum's dad, Jack, who runs the DP Tour, served as his caddie during finals of the Qualifying Tournament. Nicknamed after cartoon hero, Yogi Bear's sidekick, Boo Boo Bear. Studied turf grass science in college and later worked as a laborer at the Monsanto chemical plant in Pensacola, FL. Wore rainpants and tennis shoes during 2001 National Qualifying Tournament because cotton pants cause him to break out in a rash and he considers the tennis shoes more comfortable

NATIONWIDE TOUR SUMMARY:

BEST NATIONWIDE TOUR CAREER FINISH: T7—2004 Northeast Pennsylvania Classic.

MONEY & POSITION:

2002 — 6,750 — 195 2004 — 49,690 — 91 2003 — 74,149 — 67 2005 — 50,846 — 91

BEST 2005 NATIONWIDE TOUR FINISH: T10—Knoxville Open.

NATIONWIDE TOUR CAREER LOW ROUND: 64–2005 Mark Christopher Charity Classic/2

2005 NATIONWIDE TOUR SUMMARY: Tournaments Entered—22; in money—13; Top-10 finishes—1

NATIONWIDE TOUR CAREER SUMMARY: Tournaments Entered—67; in money—41; Top-10 finishes—4

NATIONWIDE TOUR CAREER EARNINGS: \$181,435

PGA TOUR SUMMARY:

BEST PGA TOUR CAREER FINISH: T19—2002 FedEx St. Jude Classic.

MONEY & POSITION:

2002 — 95,206 — 200

PGA TOUR CAREER SUMMARY: Tournaments Entered—24; in money—5; Top-10 fin-

ishes—U

PGA TOUR CAREER EARNINGS: \$95,206

WHEATCROFT, Steve

FULL NAME: Steven John Wheatcroft BIRTHDATE: February 21, 1978 BIRTHPLACE: Indiana, PA RESIDENCE: Jupiter, FL; plays out of McArthur GC (Hobe Sound, FL) HEIGHT: 6-3 WEIGHT: 215 FAMILY: Single EDUCATION: Indiana University (2001, Sports Marketing) SPECIAL INTERESTS: Movies, travel TURNED PROFESSIONAL: 2001 OTHER INFORMATION: Will be playing his rookie season on the 2006 Nationwide Tour. Has missed the cut in all three career appearances on the PGA TOUR. Leading money-winner on the 2005



Gateway Tour, earning \$108,796. Made the cut in nine of 10 starts, with five top-five finishes. Won twice on Tour in back-to-back weeks, earning \$70,000 in the process. Also successful on the Golden Bear Tour, tallying four career victories. Winner of the 2003 Pennsylvania State Open. Was not recruited out of high school and walked on to the Indiana University golf team. Went on to earn All-Big Ten honors twice during his career. Making it to the final stage of the 2005 PGA TOUR National Qualifying Tournament is his biggest thrill in golf. Lists his parents as his heroes. Got his start in golf from his grandparents.

PGA TOUR SUMMARY:

MONEY & POSITION:

2001 — 0 2005 — 0

2005 PGA TOUR SUMMARY: Tournaments Entered—2; in money—0; Top-10 finishes—0

PGA TOUR CAREER SUMMARY: Tournaments Entered—3; in money—0; Top-10 finishes—0

WI, Charlie (WEE)

FULL NAME: Charlie Wi BIRTHDATE: January 3, 1972 BIRTH-PLACE: Seoul, South Korea RESIDENCE: North Hills, CA; plays out of Wood Ranch GC (Simi Valley, CA) HEIGHT: 5-10 WEIGHT: 160 FAMILY: Single EDUCATION: University of California-Berkeley SPECIAL INTERESTS: Skiing, all sports TURNED PROFESSIONAL: 1995 OTHER INFORMATION: Rookie on 2005 PGA TOUR after successfully navigating through all three stages of 2004 National Qualifying Tournament. T26 in his fourth attempt at finals in 2004.



Finished No. 196 on the money list during his rookie season. Career-best T5 in his last start of the season at the Southern Farm Bureau Classic. Opened with a career-low, 7-under 65 to share the first-round lead at the 84 LUMBER Classic with three others. Finished T32. His previous low was a 68 in the opening round of the 2005 AT&T Pebble Beach National Pro-Am. Winner of five Asian Tour events during career dating back to 2000, including three victories in 2001. Also member of Nationwide Tour (1996, 1998-2000) and European Tour (2002-03). Best season on the Nationwide Tour was 1998 when he finished No. 77 on the money list, with top-10 finishes at the Hershey Open (sixth) and the Wichita Open (T4). Only other career top-10 came at the 1996 Dakota Dunes Open (T10). Best finish on European Tour was T5 at 2002 Dubai Desert Classic. Also made multiple starts on Japan Golf Tour during this period. One career PGA TOUR event prior to 2005, the 2002 WGC-NEC Invitational, where he finished T63. First-team All-American in 1995 at University of California, posting the third-lowest stroke average among collegians that season behind Tiger Woods and Stewart Cink. Won the 1990 California State Amateur at age 17 (second-youngest to accomplish that feat) and the 1995 Southern California Amateur Championship. Introduced to golf by his father. Expert skier earned spending money during college by being a ski instructor. Student of martial arts, assisting with flexibility in golf swing.

NATIONWIDE TOUR SUMMARY:

BEST NATIONWIDE TOUR CAREER FINISH: T4—1998 Wichita Open.

MONEY & POSITION:

1996 — 23,601 — 80 1998 — 26,571 — 77 2000 — 31,451 — 106 1997 — 0 1999 — 6,556 — 148 2005 — 0

NATIONWIDE TOUR CAREER LOW ROUND: 64-2000 Fort Smith Classic/1

2005 NATIONWIDE TOUR SUMMARY: Tournaments Entered—1; in money—0; Top-10 finishes—0

NATIONWIDE TOUR CAREER SUMMARY: Tournaments Entered—77; in money—33; Top-10 finishes—3

NATIONWIDE TOUR CAREER EARNINGS: \$88,178

PGA TOUR SUMMARY:

BEST PGA TOUR CAREER FINISH: T5—2005 Southern Farm Bureau Classic.

MONEY & POSITION:

2002 — 0 2005 — 250,081 — 186

BEST 2005 PGA TOUR FINISH: T5—Southern Farm Bureau Classic.

2005 PGA TOUR SUMMARY: Tournaments Entered—23; in money—11; Top-10 finishes—1

PGA TOUR CAREER SUMMARY: Tournaments Entered—24; in money—12; Top-10 finishes—1

PGA TOUR CAREER EARNINGS: \$250,081

WILFONG, Chad

FULL NAME: Chad McNeil Wilfong BIRTHDATE: October 1, 1980 BIRTHPLACE: Thomasville, NC RESIDENCE: Thomasville, NC; plays out of Colonial CC **HEIGHT**: 6-3 **WEIGHT**: 170 **FAMILY**: Single **EDU**-CATION: Wake Forest University (2003, Sociology) SPECIAL INTER-ESTS: Watching Wake Forest basketball TURNED PROFESSION-AL: 2003 OTHER INFORMATION: Made the cut in 10 of 16 starts during his rookie season on the 2005 Nationwide Tour, with four top-25 finishes. Finished the season No. 97 on the money list, with



\$45,999. After missing his first three cuts of the season, came back with three straight weekend appearances, including a T13 at the Scholarship America Showdown, a T37 at the Canadian PGA Championship and a T9 at the Preferred Health Systems Wichita Open—his only career appearance inside the top 10. Finished T23 at the 2003 Chattanooga Classic in his only made cut in three career appearances on the Nationwide Tour. Member of the 2004 Hooters Tour after winning the 2003 Dothan Classic, his first career start on that Tour. Was an honorable mention All-American selection at Wake Forest in 2003. Was the 2002 North Carolina State Amateur champion. Two-time North Carolina state high school champion (1997-98). Cites winning his first-ever start on the Hooters Tour as his biggest thrill in golf. Lists his parents as his heroes. Was 13 when he got his start in golf from his dad.

NATIONWIDE TOUR SUMMARY:

BEST NATIONWIDE TOUR CAREER FINISH: T9-2005 Preferred Health Systems Wichita Open.

MONEY & POSITION:

2003 -4,500 — 242 2004 — 0 2005 — 45 999 — 97 BEST 2005 NATIONWIDE TOUR FINISH: T9-Preferred Health Systems Wichita

NATIONWIDE TOUR CAREER LOW ROUND: 63-2005 Scholarship America Showdown/2

2005 NATIONWIDE TOUR SUMMARY: Tournaments Entered—16; in money—10; Top-

NATIONWIDE TOUR CAREER SUMMARY: Tournaments Entered—19; in money—11; Top-10 finishes-1

NATIONWIDE TOUR CAREER EARNINGS: \$50,499

WILLIAMSON, Tyler

FULL NAME: Tyler Perkins Williamson BIRTHDATE: May 17, 1972 BIRTHPLACE: Sacramento, CA RESIDENCE: Decatur, AL; plays out of Burningtree GC HEIGHT: 5-7 WEIGHT: 165 FAMILY: Wife, Tonia; Riley (10/24/98), Easton (6/12/00), Joseph (4/20/05) **EDUCATION**: California State University-Sacramento (1999, Business Marketing) SPECIAL INTERESTS: Playing with his kids TURNED PROFES-SIONAL: 1996 OTHER INFORMATION: Member of the Nationwide Tour in 2001-05. Made the cut in seven of 22 events in 2005. Recorded



his only top-10 finish of the season at the Cleveland Open. Ended the tournament at 7-underpar 277, good for a T9 showing. Made the cut in 11 of 26 starts on the 2004 Nationwide Tour, including six top-25 finishes. Finished the year No. 62 on the official money list, with \$98,191. Best showing of the season was T3 at the Price Cutter Charity Championship, including a course-record 12-under-par 60 in the final round. It marked the low 18-hole score of the season, later equaled by Chris Nallen. Flirted with the magic number of 59 but missed a threefooter for eagle on No. 11 and watched as his 45-foot eagle putt on No. 18 came up just one inch from falling in the hole. Made the cut in 15 of 26 starts on Tour in 2002. Had three top-10 finishes, including first career win at the Preferred Health Systems Wichita Open. Missed three straight cuts prior to Wichita, where he opened with rounds of 68-67 to take the 36hole lead. Third-round 71 dropped him to a five-way tie for second, one back of leader Keoke Cotner. Birdied the 16th hole to take a one-shot lead and then made difficult par save on the final hole to preserve the victory over Cotner and Jeff Klauk. Was T3 at the Lake Erie Charity Classic. Opened with a 67 and followed it with three straight 70s to wind up at 7-under par, two back of winner Patrick Moore. Winner of two events on the 2000 NGA/Hooters Tour, including the Cypress Creek Golf Classic and the Boomtown Casino Classic. Missed the cut in his only PGA TOUR start, the 1997 AT&T Pebble Beach National Pro-Am. Got his start in golf by hitting his dad's range balls. Claims to be a better baseball player than golfer. Draws inspiration from writing on his golf bag left by his wife and children.

NATIONWIDE TOUR SUMMARY:

NATIONWIDE TOUR VICTORIES (1): 2002 Preferred Health Systems Wichita Open. MONEY & POSITION:

1997 —	980 — 235	2001 — 35,664 — 101	2004 —	98,191 — 62
1999 —	0	2002 — 145,696 — 23	2005 —	31,685 — 122
2000 —	19 954 — 142	2003 — 7 887 — 208		

BEST 2005 NATIONWIDE TOUR FINISH: T9—Cleveland Open.

NATIONWIDE TOUR CAREER LOW ROUND: 60-2004 Price Cutter Charity Championship/4

2005 NATIONWIDE TOUR SUMMARY: Tournaments Entered—22; in money—7; Top-

NATIONWIDE TOUR CAREER SUMMARY: Tournaments Entered—108; in money— 45; Top-10 finishes-11

NATIONWIDE TOUR CAREER EARNINGS: \$340,057

PGA TOUR SUMMARY:

MONEY & POSITION:

PGA TOUR CAREER SUMMARY: Tournaments Entered—1; in money—0; Top-10 fin-

WILSON, John

FULL NAME: John Wilson BIRTHDATE: February 23, 1959 BIRTH-PLACE: Ceres, CA RESIDENCE: Indian Wells, CA; plays out of Indian Wells CC **HEIGHT:** 6-1 **WEIGHT:** 165 **FAMILY:** Wife, Kathy; Christopher (2/26/79), Shannon (4/30/81), Spencer (12/10/91), Sacher Joseph (9/21/95), Addison (8/18/99) **EDUCATION:** College of the Desert **SPECIAL INTERESTS:** Fishing, all sports, gardening **TURNED PROFESSIONAL:** 1987 **OTHER INFORMATION:** Member of the PGA TOUR in 1991 and 1994-97. Nationwide Tour member



1998-2001. Played in just two events in 2003, missing the cut in both. Had only two starts in 2002, with a T16 at the State Farm Open his best outing. Made the cut in 10 of 21 tournaments on the 2001 Nationwide Tour. Posted two top-10 finishes, including a T6 at the Gila River Classic and a T9 at the Dayton Open. Shot in the 60s in all four rounds of each tournament. Made the cut in 12 of 27 events in 2000, with nine top-25 finishes, including a T10 at the Steamtown Classic. Lowest score of the year was a 63 (7-under) in the second round of the Greensboro Open. Earned his second career win at the 1999 Dayton Open, finishing at 20-under to win by one stroke over Brian Tennyson. Posted rounds of 68-66-66-68 to win at Dayton and collect \$45,000 to jump from No. 105 to No. 19 on the money list. Made the cut in 11 of 25 events in 1999, with three top-25 finishes. Was T4 at the Hershey Open, posting a final-round 68 to move up the leaderboard. Started quickly in 1998, with a T2 at the Monterrey Open before cruising to five-stroke win at the Louisiana Open. Followed win with playoff loss to Vance Veazey the next week at the Shreveport Open. Lost a three-man playoff to Tom Lehman in the 1991 Mississippi Gulf Coast Classic. Posted five top-10 finishes during PGA TOUR career, with two T4s his career-best finishes (1994 Anheuser-Busch Golf Classic and 1996 Phoenix Open). Top year on PGA TOUR was 1996, with 115th-place finish on the money list

NATIONWIDE TOUR SUMMARY:

NATIONWIDE TOUR VICTORIES (2): 1998 Louisiana Open. 1999 Dayton Open.

MONEY & POSITION:

 1998 — 112,010 — 1 1999 — 68,110 — 3	17 2002 — 5,910 — 209 35 2003 — 0
2000 — 55,904 — 8 2001 — 54,303 — 7	

NATIONWIDE TOUR CAREER LOW ROUND: 63-2000 Greensboro Open/2

NATIONWIDE TOUR CAREER SUMMARY: Tournaments Entered—110; in money— 56; Top-10 finishes—11

NATIONWIDE TOUR CAREER EARNINGS: \$329,909

PGA TOUR SUMMARY:

BEST PGA TOUR CAREER FINISHES: T4—1994 Anheuser-Busch Golf Classic, 1996 Phoenix Open.

MONEY & POSITION:

1991 — 43,041 — 180 1994 — 155 058 — 117 1996 — 182 121 — 115 576 — 318 1992 — 1995 — 149,280 — 125 1997 — 112,836 — 160

PGA TOUR CAREER SUMMARY: Tournaments Entered—145; in money—72; Top-10 finishes—5

PGA TOUR CAREER EARNINGS: \$642,913

WOLLMANN, Chris

FULL NAME: Chris Jason Wollman BIRTHDATE: April 30, 1975 BIRTHPLACE: Parma, OH RESIDENCE: Strongsville, OH; plays out of Ridgewood GC (Parma, OH) HEIGHT: 6-1 WEIGHT: 200 FAMILY: Single **EDUCATION**: Ohio State University (1998, Business Marketing) TURNED PROFESSIONAL: 1998 OTHER INFORMA-**TION:** Member of the Nationwide Tour in 2001 and 2005. Made the cut in nine of 24 starts on the 2005 Nationwide Tour. Collected \$56,853 to finish No. 85 on the final money list. Turned in two T9 fin-



ishes in the early portion of the season at the BMW Charity Pro-Am at The Cliffs and the Henrico County Open. The finishes represented his second and third top-10 finishes of his career and the first since a solo-fourth place outing at the 2001 Knoxville Open. His third top-10 finish of the season was also a T9—at the Gila River Golf Classic, with a 12-under-

par 276 total. Made the cut in 12 of 25 starts in 2001, finishing No. 83 on the money list, with \$48,592. Posted a career-best finish at the Knoxville Open, finishing solo fourth. Has played on both the Canadian Tour and Hooters Tour. Winner of the 1995 U. S. Amateur Public Links. Defeated Bill Camping, 4 and 3, in the championship finals at Stow Acres (MA) CC. Cites playing in the 1996 Masters as his biggest thrill in golf. Lists his dad, who gave him his start in golf, as his hero. Member of the victorious 1997 U.S. Walker Cup team, which defeated Great Britain and Ireland, 18-6. Other U.S. team members included future professionals Brad Elder, Jason Gore and Joel Kribel. Grew up on a municipal golf course and still plays the same course in Parma, OH.

NATIONWIDE TOUR SUMMARY:

BEST NATIONWIDE TOUR CAREER FINISH: 4-2001 Knoxville Open.

MONEY & POSITION:

1996 —	0	2000 —	1,200 — 289	2003 —	U	
1998 —	3,392 — 176	2001 —	48,592 — 83	2004 —	0	
1999 —	0	2002 —	4,557 — 227	2005 —	56,853 —	85

BEST 2005 NATIONWIDE TOUR FINISHES: T9—BMW Charity Pro-Am at The Cliffs, Henrico County Open, Gila River Golf Classic.

NATIONWIDE TOUR CAREER LOW ROUND: 63-2001 Fort Smith Classic/4

2005 NATIONWIDE TOUR SUMMARY: Tournaments Entered—24; in money—9; Top-10 finishes—3

NATIONWIDE TOUR CAREER SUMMARY: Tournaments Entered—64; in money—25; Top-10 finishes—4

NATIONWIDE TOUR CAREER EARNINGS: \$114,594

PGA TOUR SUMMARY:

BEST PGA TOUR CAREER FINISH: T54—2000 B.C. Open.

MONEY & POSITION:

2000 — 4,540

PGA TOUR CAREER SUMMARY: Tournaments Entered—3; in money—1; Top-10 finishes—0

PGA TOUR CAREER EARNINGS: \$4,540

WURTZ, Mark

FULL NAME: Mark Wurtz BIRTHDATE: October 31, 1964 BIRTH-PLACE: Yakima, WA RESIDENCE: La Quinta, CA; plays out of La Quinta Hotel & GC HEIGHT: 5-10 WEIGHT: 165 FAMILY: Wife, Deborah; Lindsey (2/28/97), T.J. (1/10/99) EDUCATION: University of New Mexico SPECIAL INTERESTS: Movies TURNED PROFESSIONAL: 1986 OTHER INFORMATION: PGA TOUR member in 1994-95 and 1998. Nationwide Tour member from 1996-97 and 1999-2005. Made just three cuts in 18 starts on Tour in 2005. T50 at



the Preferred Health Systems Wichita Open was his best outing. Struggled in 2004, finishing No. 194 on the money list without any top-25 finishes for the first time as a member. Made the cut in 12 of 21 events on the 2003 Nationwide Tour. Finished the season No. 77 on the final money list, with \$60,892. Finished inside the top 25 seven times but failed to crack the top 10 in any of those finishes. T11 at the Oregon Classic was his best result. Missed the cut in his only two 2003 PGA TOUR appearances (AT&T Pebble Beach National Pro-Am and the U.S. Open). Earned his first career title at the 1997 Shreveport Open where his second-round 63 tied the Southern Trace CC course record and gave him the 36-hole lead. Held the 54-hole lead and went on to win by one over Brian Kamm. Due to spring floods, Shreveport tournament was rescheduled from April 10-13 to Oct. 9-12, making that event the final full-field tournament before the season-ending Tour Championship. Shreveport tournament was only his fifth Tour event of year. First-place check of \$36,000 jumped him from No. 138 on money list to No. 46 to earn a berth in Tour Championship. Only career top-10 finish on the PGA TOUR, a T8 at the 1994 Motorola Western Open. Winner of the 1991 Manitoba Open and Canadian Tournament Players Championship, 1992 California State Open and the 2001 Southern Arizona Open. Biggest thrill in golf was playing in the U.S. Open. Got his start in golf from his father, a PGA professional.

NATIONWIDE TOUR SUMMARY:

NATIONWIDE TOUR VICTORIES (1): 1997 Shreveport Open.

MONEY & POSITION:

1991 —	1,415 — 203	1997 —	45,796 — 45	2002 —	71,969 — 62
1992 —	15,656 — 79	1998 —	3,483 — 173	2003 —	60,892 — 77
1993 —	0	1999 —	47,855 — 56	2004 —	9,568 — 194
1994 —	2,177 — 181	2000 —	59,009 — 77	2005 —	4,136 — 237
1006	22 619 91	2001	76 122 57		

BEST 2005 NATIONWIDE TOUR FINISH: T50—Preferred Health Systems Wichita Open.

NATIONWIDE TOUR CAREER LOW ROUND: 63—2 times, most recent 2002 Fort Smith Classic/2

2005 NATIONWIDE TOUR SUMMARY: Tournaments Entered—18; in money—3; Top-10 finishes—0

NATIONWIDE TOUR CAREER SUMMARY: Tournaments Entered—178; in money—89; Top-10 finishes—12

NATIONWIDE TOUR CAREER EARNINGS: \$420,695

PGA TOUR SUMMARY:

BEST PGA TOUR CAREER FINISH: T8—1994 Motorola Western Open.

MONEY & POSITION:

1994 —	103,252 — 153	1998 —	40 215 — 213	2003 —	0
	59.949 — 189			2000	Ů
1996 —	13,040 — 262	2002 —	6,660		

PGA TOUR CAREER SUMMARY: Tournaments Entered—88; in money—34; Top-10 finishes—1

PGA TOUR CAREER EARNINGS: \$230,504

ZORKIC, Zoran (ZOR-kitch)

FULL NAME: Zoran Zorkic BIRTHDATE: September 5, 1966 BIRTH-PLACE: Petrovci, Yugoslavia RESIDENCE: Humble, TX; plays out of Red Wolf Run GC (Huffman, TX) HEIGHT: 6-2 WEIGHT: 215 FAMILY: Wife, Robin; Hayley Lauren (12/22/99) EDUCATION: University of Houston (Marketing, 1990) SPECIAL INTERESTS: Fishing TURNED PROFESSIONAL: 1989 OTHER INFORMATION: Member of the Nationwide Tour in 2000 and 2002-05. Made the cut in just six of 24 appearances on Tour in 2005. T16 at the Rheem Classic was his only



trip inside the top 25. Had a hole-in-one on No. 4 during the second round of the Rheem Classic. Made the cut in 12 of 28 starts on the 2004 Nationwide Tour, including three top-25 finishes. Only top-10 performance was T4 at the Knoxville Open. Rounds of 70-67-74-66 led to an 11-under 277, two strokes shy of a playoff eventually won by Hunter Haas. Earned \$45,660 to end the season No. 94 on the money list. Made the cut in 13 of 27 events on the 2003 Nationwide Tour, finishing the year with \$53,280 and the No. 85 spot on the money list. Finished T10 at the Monterey Peninsula Classic for his only top-10 of the season. Made the cut in 15 of 23 starts on Tour in 2002 and earned \$124,386 to finish No. 32 on the money list. Earned his first career title with a steady, final-day 71 to win the SAS Carolina Classic by one shot. Started the last round two shots back of leader Jason Buha. Posted nine straight pars on the back nine to earn first-place check of \$81,000—more than he had earned in his Nationwide Tour and PGA TOUR starts combined. Two-putted from the front fringe from 50 feet on the final hole to edge Doug Barron by one shot. Aced the 226-yard third hole during the second round using a 4-iron. Finished No. 81 on the 2000 Nationwide Tour money list, with earnings of \$54,780. Posted a 13-under par total to finish T7 at the 1994 Permian Basin Open. First professional victory came at the 1989 Queensland PGA Championship. Fired a 12-under par 59 in the fourth round of the 1990 Hooters Tour event in Fort Payne, AL. Two-time All-American at the University of Houston. Family moved from what was then Yugoslavia to Australia when he was 5. Wagered a soccer ball against a golf club in a bicycle race as a child. Won the race and won a wooden-shafted 7-iron. Many extended family members still live in his home country. Has become a United States citizen.

NATIONWIDE TOUR SUMMARY:

NATIONWIDE TOUR VICTORIES (1): 2002 SAS Carolina Classic.

MONEY & POSITION:

1990 —	0	1999 — 0		2003 —	53,280 — 85
1991 —	719 — 266	2000 — 54,780	— 81	2004 —	45,660 — 94
1994 —	9,258 — 110	2001 — 0		2005 —	20,058 — 150
1995 —	340 — 285	2002 — 124,386	— 32		

NATIONWIDE CAREER LOW ROUND: 62-2000 Fort Smith Classic/3

NATIONWIDE TOUR CAREER SUMMARY: Tournaments Entered—136; in money—59; Top-10 finishes—8

NATIONWIDE TOUR CAREER EARNINGS: \$308,481

PGA TOUR SUMMARY:

BEST PGA TOUR CAREER FINISH: 73—1998 Shell Houston Open.

MONEY & POSITION:

1991 — 0 1998 — 3,880 — 330 1995 — 0 2000 — 0

PGA TOUR CAREER SUMMARY: Tournaments Entered—4; in money—1; Top-10 finishes—0

PGA TOUR CAREER EARNINGS: \$3,880

2006 Nationwide Tour — International Players



Argentina (2) Jose Coceres

Roberto Coceres



Australia (13)

Steve Allan Andrew Buckle Gavin Coles Kim Felton Nick Flanagan Andrew Getson Scott Hend **Bradley Hughes** Brendan Jones Peter O'Malley Anthony Painter Cameron Percy Euan Walters



Canada (8)

Ahmad Bateman Brett Bingham Ron Harvey, Jr. David Hearn Glen Hnatiuk Brian McCann David Morland IV Jim Rutledge



England (3) Paul Casey

Gary Christian Steve Collins



Malaysia (1) lain Steel



Mexico (2) Keoke Cotner

Esteban Toledo



New Zealand (4)

Steven Alker Michael Long Grant Waite Tim Wilkinson



Scotland (1) Joel Hendry



Singapore (1) Craig Carmichael



South Africa (3)

Craig Lile Brenden Pappas Deane Pappas



South Korea (2)

S.K. Ho Jin Park



Spain (1) Nick Cassini



Sweden (1) Per-Ulrik Johansson



Taiwan (1) Wen-Tang Lin



Wales (2)

Richard Johnson Philip Price



Yugoslavia (1) Zoran Zorkic



Zimbabwe (2)

Brendon de Jonge Andrew McLardy


2006 **International Summary**

48 International Players from 17 countries



BellSouth Panama Championship [First of 31 official events]





Panama Golf Club

Panama City, Panama

January 27-30, 2005

Purse: \$525,000 Par: 35-35-70 Yards: 6,937

LEADERS: First Round—Ryan Hietala recorded a course-record 6-under 64 to take a one-stroke lead over Vance Veazey. Second Round—Camilo Villegas' 4-under 66 moved him to 7-under 133, one shot clear of Steven Alker. **Third Round**—Veazey moved to 8-under 202 after firing a 4-under 66. Shane Bertsch, Jon Mills and Alker were one shot

CUT: 68 players at 3-over-par 143 from a field of 131 professionals and one amateur.

PRO-AM: Jason Schultz, 53, \$500.

WEATHER: Sunny all week. Highs in the upper 80s. Winds variable at 5-15 mph.

ORDER OF FINISH

Vance Veazey1	65-71-66-70	272	\$94,500.00
Shane BertschT2	70-65-68-70	273	34,650.00
Jim McGovernT2	69-72-64-68	273	34,650.00
Jon MillsT2	68-67-68-70	273	34,650.00
O: I- \(':II \('C\)			
Camilo Villegas (S)T2	67-66-71-69	273	34,650.00
Scott Sterling6	69-67-72-67	275	18,900.00
Jason SchultzT7	70-70-67-69	276	15,815.63
Chris TidlandT7	69-69-69-69	276	15,815.63
Steven AlkerT7	67-67-69-73	276	15,815.62
Ricky Barnes (S)T7	68-69-68-71	276	15,815.62
David BranshawT11	73-68-69-67	277	11,130.00
Robin FreemanT11	69-70-68-70	277	11,130.00
Richard S. JohnsonT11	72-69-68-68	277	11,130.00
Deane PappasT11	69-70-71-67	277	11,130.00
Garrett WillisT11	70-71-70-66	277	11,130.00
Guy BorosT16	72-69-71-67	279	6.895.00
Chris CouchT16	70-68-69-72	279	6.895.00
Bubba DickersonT16	72-68-67-72	279	6.895.00
Rick FehrT16	69-73-67-70	279	6.895.00
Ryan HietalaT16	64-71-70-74	279	6,895.00
Jim RutledgeT16	69-71-69-70	279	6,895.00
Roger TambelliniT16	70-70-73-66	279	6,895.00

Johnson Wagner T16 Tyler Williamson T16 Nick Cassini T25 Nick Cassini T25 Bryce Molder T25 John Morse T25 Andres Romero T25 Kris Cox T29 Brian Smock T29 Brian Smock T29 David Sutherland T29 Jason Buha T33 Dason Buha T33 Zoran Zorkic T33 Zoran Zorkic T33 Jave Christensen T36 Kyle Thompson T36 Jason Enloe T39 Kevin Gessino-Kraft T39 Gabriel Hjertstedt T39 Brian Kortan T39 Chris Nallen T39	69-69-72-69 69-69-71-70 69-73-70-68 70-72-65-73 71-70-71-68 70-72-71 68-70-72-71 68-70-72-71 72-70-72-68 70-70-71-71 72-70-72-68 70-70-71-71 71-71-69-72 70-73-75-66 70-73-71 71-71-69-72 70-73-75-67 71-71-71 71-71-71 71-71	279 279 280 280 280 281 281 281 281 282 282 283 283 283 284 284 284 284	\$6,895.00 6,895.00 4,305.00 4,305.00 4,305.00 4,305.00 3,543.75 3,543.75 3,543.75 3,150.00 3,150.00 2,835.00 2,835.00 2,415.00 2,415.00 2,415.00 2,415.00
Jeremy AndersonT44	70-70-71-74	285	1,953.75
Ryan ArmourT44 Jason GoreT44	71-72-72-70 67-72-71-75	285 285	1,953.75 1,953.75

	Cliff Kresge	67-71-75-72 71-71-66-77 71-70-73-71 66-72-74-73 70-71-73-72 73-61-76-86 71-71-70-74 74-67-69-76 70-73-74-70 70-73-74-70 70-73-71-73 78-64-72-73 72-68-72-77 69-73-67-80 73-69-75-73 73-70-71-76 71-72-72-77	285 285 285 286 286 286 287 287 287 287 287 289 290 290 290 292	\$1,953.75 1,953.75 1,953.75 1,953.75 1,771.88 1,771.87 1,771.87 1,771.87 1,666.88 1,666.87 1,666.87 1,588.12 1,535.63 1,535.62 1,470.00
D n	Michael Clark IIT61			
Ď	Andy SandersT63	72-71-75-74	292	1,470.00
0	Brandt SnedekerT63	70-72-75-75	292	1,470.00
0	Willie Wood66	68-73-80-75	296	1,417.50
U 5	Jaxon Brigman	72-71-78-76 72-71-82-75	297	1,391.25
5	Mark Wurtz		300	1,365.00

The following players did not finish: (C=cut, W=withdrew, D=dis-

The following players did not finish: (C=cut, W=withdrew, D=disqualified)
C—144-Chad Collins, Jason Dufner, Pete Jordan, John E. Morgan, David Morland IV, Brad Ott, Mike Springer, Esteban Toledo, Chris Wollmann, 145-Aaron Barber, Ben Bates, Keoke Cotner, Dave Cunningham, David Edwards, Joel Edwards, Robert Garrigus, Rudolfo Gonzalez, Steve Larick, Blaine McCallister, Dicky Pride, Fran Quinn, Jeff Quinney, 146-Pat Bates, Patrick Damron, Mike Donald, Kevin Durkin, Jeff Klauk, Bill Lunde, John Maginnes, Mike Norman, Tim O'Neal, Geoffrey Schacher, Tim Simpson, Grant Waite, 147-Jamie Broce, Marco Dawson, Rafael Gomez, Scott Gump, Andrew Johnson, Greg Kraft, Martin Laird, Mike Sposa, Boyd Summerhays, 148-Todd Barranger, Ken Duke, Nolan Henke, Mike Standly, 149-Brad Fabel, Kenny Knox, Wilfredo Morales, Rick Price, 150-Tripp Isenhour, David Ogrin, Daniel Alfredo Vancsik, 151-Keith Clearwater, Tom Scherrer, 152-David Gossett, Doug LaBelle II, 153-Eduardo Argiro, 155-Spike McRoy, 156-Mauricio Molina. W—Jason Caron, 76-Mathias Gronberg. D—76-Craig Lile.

TOURNAMENT HISTORY

Year	Winner	Score	Runner-up	Score	Location	Par/Yards
BELLS	OUTH PANAMA CHA	MPIONS	SHIP			
2004	Jimmy Walker	273	Tom Scherrer	278	Panama GC, Panama City, Panama	70/6,818
2005	Vance Veazey	272	Shane Bertsch Jim McGovern Jon Mills		Panama GC, Panama City, Panama	70/6,937

Camilo Villegas

72-Hole Record:

272, Vance Veazey, 2005

18-Hole Record:

64, Ryan Hietala, Jim McGovern, 2005

36-Hole Record:

133, Camilo Villegas, 2005

54-Hole Record:

202, Vance Veazey, 2005

Jacob's Creek Open Championship [Second of 31 official events]



Winner: STEVEN BOWDITCH 67-67-72-71 277 (-11) \$141,894

Royal Adelaide Golf Club

Adelaide, South Australia

February 17-20, 2005

Purse: \$757,919 Par: 36-36—72 Yards: 7,113

LEADERS: First Round—Cliff Kresge and Steven Bowditch were at 5-under 67. Greg Chalmers and Craig Jones were one shot back. **Second Round**— Bowditch was at 10-under 134 and led by five over Chris Tidland, Keoke Cotner, Dan Olsen, Brent Schwarzrock, Brian Kortan and Chalmers. **Third** Round—Bowditch remained at 10-under and led by three over Schwarzrock. Deane Pappas was five off the pace.

CUT: 72 players at 1-over-par 145 from a field of 154 professionals and two amateurs.

WEATHER: Sunny and warm Thursday. High of 82. Winds SSW at 15 mph. Mostly cloudy Friday, with intermittent showers. High of 65. Partly cloudy and cool Saturday. High of 65. Sunny and warm Sunday. High of 85.

71 71 74 76

ORDER OF FINISH

ADDED OF FINIOU				D:II II TOO	74 70 70 74	000	Φ7 000 00	В
ORDER OF FINISH				Bill HaasT22 David McKenzieT22	71-70-73-74 74-71-69-74	288 288	\$7,239.22 7.239.22	Bre Ricl
Steven Bowditch1	67-67-72-71	277	\$141.894.00	Dan OlsenT22	69-70-78-71	288	7,239.22	Mik
Ryan ArmourT2	69-75-69-69	282	66.808.43	Grant WaiteT22	73-70-73-72	288	7,239.22	And
Nathan GreenT2	71-70-71-70	282	66.808.43	Keoke Cotner	69-70-77-73	289	5.157.73	Bra
Greg ChalmersT4	68-71-73-71	283	34.685.20	Jeff GoveT28	69-72-74-74	289	5.157.73	Pat
Craig JonesT4	68-73-71-71	283	34.685.20	Doug LaBelle IIT28	72-68-75-74	289	5.157.73	Kris
Wayne GradyT6	72-72-68-72	284	26.802.20	Deane PappasT28	72-68-71-78	289	5.157.73	Can
Brandt SnedekerT6	72-69-72-71	284	26.802.20	Wayne PerskeT28	76-69-71-73	289	5.157.73	Dav
Peter FowlerT8	69-73-74-69	285	22.072.40	Jason SchultzT28	74-68-72-75	289	5.157.73	Mic
Brent SchwarzrockT8	70-69-70-76	285	22.072.40	Bubba WatsonT28	71-72-74-72	289	5.157.73	Aar
Greg KraftT10	72-69-71-74	286	14,910,13	Ricky BarnesT35	75-70-72-73	290	4.099.16	Ber
Cliff KresgeT10	67-74-74-71	286	14,910.13	Martin DoyleT35	69-73-70-78	290	4,099.16	Ma
James NittiesT10	71-72-75-68	286	14,910.13	Steven JeffressT35	70-72-72-76	290	4,099.16	Wa
Peter O'MalleyT10	74-71-71-70	286	14,910.13	Brian KortanT35	69-70-76-75	290	4,099.16	Jas
David SmailT10	72-69-75-70	286	14,910.13	Scott LaycockT35	69-72-74-75	290	4,099.16	Mic
Chris TidlandT10	71-68-74-73	286	14,910.13	Steven ÁlkerT40	72-70-74-75	291	3,389.69	Ker
Vance VeazeyT10	70-74-71-71	286	14,910.13	Jeff FreemanT40	69-76-74-72	291	3,389.69	Ewa
Jason DufnerT17	70-71-75-71	287	9,057.57	Troy MattesonT40	71-70-74-76	291	3,389.69	Kur
Mathew GogginT17	74-71-69-73	287	9,057.57	Chris NallenT40	73-70-74-74	291	3,389.69	Dav
Jon O'SullivanT17	73-72-71-71	287	9,057.57	Barry CheesmanT44	70-70-77-75	292	2,382.42	Cra
Anthony PainterT17	71-71-73-72	287	9,057.57	Trevor DoddsT44	70-73-74-75	292	2,382.42	Dav
Paul SheehanT17	72-71-72-72	287	9,057.57	Joel EdwardsT44	69-76-75-72	292	2,382.42	Dav
Jeremy AndersonT22	70-75-72-71	288	7,239.22	Ryan HallerT44	73-70-72-77	292	2,382.42	Rog
Shane BertschT22	70-71-73-74	288	7,239.22	Henry PerksT44	74-68-77-73	292	2,382.42	(Q)=

39.22	Brett Rumford144	/1-/1-/4-/6	292	\$2,382.42
39.22	Ricky SchmidtT44	73-71-72-76	292	2,382.42
39.22	Miké SposaT44	74-69-74-75	292	2.382.42
39.22	Andrew TschudinT44	74-71-73-74	292	2.382.42
57.73	Brad AndrewsT53	72-69-76-76	293	1.732.29
57.73	Pat BatesT53	72-73-72-76	293	1.732.29
57.73	Kris CoxT53	74-71-74-74	293	1.732.29
57.73	Camilo VillegasT53	73-71-77-72	293	1,732.29
57.73	Dave ChristensenT57	73-70-75-76	294	1,679.08
57.73	Michael WrightT57	71-71-71-81	294	1,679.08
57.73	Aaron BarberT59	71-72-74-78	295	1,631.78
99.16	Ben BatesT59	72-73-72-78	295	1,631.78
99.16	Matthew EcobT59	72-72-77-74	295	1,631.78
99.16	Wade OrmsbyT59	74-70-76-75	295	1,631.78
99.16	Jason BuhaT63	73-71-75-77	296	1,572.66
99.16	Michael Clark IIT63	73-70-75-78	296	1,572.66
89.69	Ken DukeT63	71-71-80-74	296	1,572.66
89.69	Ewan Porter	70-72-77-77	296	1,572.66
89.69	Kurt BarnesT67	70-72-77-77	297	1,572.00
89.69	David Morland IVT67	75-70-75-77	297	1,521.42
82.42		74-71-73-80	298	1,321.42
	Craig Carmichael	72-73-77-77		
82.42	David Sutherland70		299	1,482.00
82.42	David Lutterus71		302	Amateur
82.42	Roger Tambellini72		303	1,466.24
82.42	(Q)=Open Qualifier; (S)=Sponsor Exe	empuon, 1=11e		

The following players did not finish: (C=cut, W=withdrew, D=dis-

The following players did not finish: (C=cut, W=withdrew, D=disqualified)
C—146-Stuart Bouvier, Brian Henninger, Jarrod Lyle, Brad McIntosh, Bryce Molder, Rick Price, Jeff Quinney, Gary Simpson, Kyle Thompson, Johnson Wagner, 147-Marcus Cain, Chris Campbell, Tony Christie, Chris Downes, Charley Hoffman, Gareth Paddison, Peter Senior, Jerry Smith, Brian Smock, Mike Springer, Mike Standly, Scott Weatherly, Sim Wilkinson, 148-Andrew Buckle, Scott Dunlap, Rick Fehr, Dean Kinney, Bill Lunde, Jens Nilsson, James Oh, Lucas Parsons, Mahal Pearce, Scott Petersen, Jim Rutledge, Nigel P. Spence, 149-Darren Beck, Steven Conran, Adam Crawford, Kim Felton, Scott Gardiner, Adrian Percey, Andy Sanders, Scott Sterling, Anthony Summers, 150-Larry Austin, David Diaz, Kevin Durkin, Brad Fabel, Pierre Fulke, Jim McGovern, Andrew McKenzie, Shane Tait, Tyler Williamson, 151-Jaxon Brigman, Nick Cassini, Chad Collins, Scott Draper, Pete Jordan, Simon Nash, Sean Pacetti, Peter Wilson, Willie Wood, 152-Riichard Best, Steve Collins, Scott Gump, Craig Lile, Richard Swift, Zoran Corkic, 153-Richard Ball, Anthony Brown, Peter Cooke (A), Gavin Flint, Brad Ott, Heath Reed, 154-David Gossett, Jon Mills, Euan Walters, 155-Dean Alaban, 156-Neven Basic, Tim O'Neal, 157-Steve Larick, 159-Luke Hickmott, Brad Lamb, 161-Todd Barranger.

TOURNAMENT HISTORY

Year	Winner	Score	Runner-up	Score	Location	Par/Yards
JACOB:	S CREEK OPEN CHA	MPIONS	HIP			
2002	Gavin Coles	279	Bryce Molder	281	Kooyonga GC, Adelaide, South Australia	72/6,711
2003	Joe Ogilvie	279	Shane Tait	280	Kooyonga GC, Adelaide, South Australia	72/6,711
2004	Euan Walters	275	Wayne Grady Brendan Jones Anthony Painter	280	Kooyonga GC, Adelaide, . South Australia	71/6,751
2005	Steven Bowditch	277	Ryan Armour Nathan Green		Royal Adelaide GC, Adela South Australia	aide,72/7,113

Drott Dumford

72-Hole Record:

275, Euan Walters, 2004

Current Course 18-Hole Record:

18-Hole Record:

Painter, Paul Gow, 2004

36-Hole Record:


134, Steven Bowditch, 2005

54-Hole Record:

206, Steven Bowditch, 2005

ING New Zealand PGA Championship [Third of 31 official events]





Clearwater Resort

Christchurch, New Zealand

February 24-27, 2005

Purse: \$600,000 Par: 36-36—72 Yards: 7,122

LEADERS: First Round—Steven Bowditch was at 8-under 64 and led by two over Jon Mills, Darren Beck, Tony Christie, Peter O'Malley and Brent Schwarzrock. **Second Round**—0'Malley and Jarrod Lyle were at 10-under 134. Bowditch and Jeff Gove were one back. Mills and Camilo Villegas were two off the pace. **Third Round**—O'Malley, Johnson Wagner and Gove shared the lead at 11-under 205. Lyle was one back. Kim Felton, Jerry Smith, Brandt Snedeker and Villegas were two behind.

CUT: 63 players at 2-under-par 142 from a field of 156 professionals.

PRO-AM:

WEATHER: Sunny and warm Thursday. High temperature of 83. Winds E at 5-10 mph, with gusts to 14 mph. Mostly sunny Friday, with a high temperature of 73. Winds E at 6-12 mph, with gusts to 19 mph. Partly cloudy Saturday, with a high of 82. Winds ENE at 6-mph. Gusts reached 13 mph. Mostly cloudy Sunday, with a high of 75.

ORDER OF FINISH

Won with a birdie-3 on the fourth	playoff hole		
Peter O'Malley1	66-68-71-69	274	\$113,684.21
Steven Bowditch2	64-71-76-63	274	64,421.05
Jerry SmithT3	70-70-67-70	277	36,473.69
Johnson WagnerT3	68-69-68-72	277	36,473.69
Steven JeffressT5	67-72-69-70	278	22,736.84
Troy MattesonT5	70-70-68-70	278	22,736.84
Brandt_SnedekerT5	69-68-70-71	278	22,736.84
Jaxon BrigmanT8	69-69-70-71	279	15,536.84
Craig CarmichaelT8	70-69-72-68	279	15,536.84
Kris Cox <u>T</u> 8	68-72-72-67	279	15,536.84
Kim FeltonT8	70-71-66-72	279	15,536.84
Camilo VillegasT8	69-67-71-72	279	15,536.84
Jeff GoveT13	67-68-70-75	280	9,515.79
Greg KraftT13	69-71-72-68	280	9,515.79
Joel KribelT13	74-68-71-67	280	9,515.79
Jon MillsT13	66-70-75-69	280	9,515.79
Scott SterlingT13	69-72-70-69	280	9,515.79
Scott WeatherlyT13	70-69-76-65	280	9,515.79
Ricky BarnesT19	68-70-72-71	281	6,831.58
Pat BatesT19	70-70-74-67	281	6,831.58

Mahal PearceT19	73-68-67-73	281	\$6,831.58
Jarrod LyleT22	67-67-72-76	282	6.273.68
Dan OlsenT22	71-69-73-69	282	6,273,68
Andrew TschudinT22	69-72-71-70	282	6,273,68
Tony ChristieT25	66-73-77-67	283	5,027.37
Nathan GreenT25	70-71-71-71	283	5.027.37
Charley HoffmanT25	73-69-74-67	283	5.027.37
Jim RutledgeT25	71-71-73-68	283	5.027.37
Jason SchultzT25	68-69-75-71	283	5.027.37
Chris CampbellT30	73-69-72-70	284	3,750.00
Barry CheesmanT30	71-71-71	284	3,750.00
Chris DownesT30	69-70-73-72	284	3,750.00
Matthew EcobT30	70-70-71-73	284	3.750.00
Mathew GogginT30	69-73-72-70	284	3,750.00
Ryan HallerT30	73-69-71-71	284	3,750.00
David McKenzieT30	71-69-71-73	284	3,750.00
Vance VeazeyT30	69-70-71-74	284	3.750.00
Shane BertschT38	69-72-72-72	285	2,652.63
Bradley HeavenT38	73-68-74-70	285	2,652.63
Doug LaBelle IIT38	70-71-74-70	285	2,652.63
Jim McGovernT38	71-66-72-76	285	2,652.63
Tim O'NealT38	71-69-77-68	285	2,652.63
Rick Price T38	71-70-72-72	285	2.652.63

3	Brent SchwarzrockT38	66-72-72-75	285	\$2,652.63
3	David SutherlandT38	71-71-72-71	285	2,652.63
3	Michael WrightT38	72-69-73-71	285	2.652.63
3	Bryce MolderT47	67-74-72-73	286	1.894.74
7	Kyle ThompsonT47	68-74-70-74	286	1,894.74
7	Bubba WatsonT47	71-69-71-75	286	1,894.74
7	Steven AlkerT50	71-69-80-67	287	1,557.89
7	Chad CollinsT50	72-68-75-72	287	1,557.89
,	Ken DukeT50	67-72-75-73	287	1,557.89
1	Wayne GradyT53	68-74-74-72	288	1,387.89
'n	Brian KortanT53	71-71-72-74	288	1,387.89
,	David SmailT53	69-69-78-72		
J			288	1,387.89
J	Chris TidlandT53	69-72-71-76	288	1,387.89
J	Kevin DurkinT57	74-68-76-71	289	1,345.26
)	Shane Tait <u>T</u> 57	71-71-70-77	289	1,345.26
)	Ryan ArmourT59	72-68-77-75	292	1,313.68
)	Darren BeckT59	66-73-80-73	292	1,313.68
3	Craig JonesT59	75-67-75-75	292	1,313.68
3	Gavin Flint62	70-72-76-78	296	1,288,42
3	Kurt Barnes63	71-69-79-79	298	1,275,79
3	(Q)=Open Qualifier; (S)=Sponsor Exe	emption: T=Tie		,
,	(=, =p=:: ===:::or, (o) operior Ex			

The following players did not finish: (C=cut, W=withdrew, D=dis-

The following players did not finish: (C=cut, W=withdrew, D=disqualified)
C—143-Aaron Barber, David Diaz, Scott Gump, Brian Henninger, Andrew McKenzie, Simon Nash, Jens Nilsson, Wayne Perske, Scott Petersen, Peter Senior, Nigel P. Spence, Roger Tambellini, Tim Wilkinson, 144-Dean Alaban, Greg Chalmers, Steve Collins, Keoke Cotner, Jeff Freeman, Luke Hickmott, Cliff Kresge, Brad Lamb, Scott Laycock, Brad McIntosh, James Nitties, Gareth Paddison, Lucas Parsons, Adrian Percey, Allistair Presnell, Paul Sheehan, Peter X. Smith, Brian Smock, Mike Standly, Tyler Williamson, Willie Wood, 145-Brad Andrews, Trevor Dodds, Ricky Schmidt, 146-Jeremy Anderson, Nick Cassini, Adam Crawford, Nick Flanagan, Pete Jordan, Chris Nallen, Brad Ott, Andy Sanders, Mike Springer, Grant Waite, Peter Wilson, 147-David Bransdon, Jason Dufner, Rick Fehr, Dean Kinney, Bill Lunde, James Oh, Gary Simpson, Zoran Zorkic, 148-Bichard Ball, Ben Bates, Andrew Buckle, Brad Fabel, Ben Gallie, Bill Haas, Steve Larick, David Morland IV, Anthony Painter, Martin Pettigrew, 149-Marcus Cain, Dave Christensen, Scott Gardiner, 150-Mark Brown, Anthony Doyle, Sean Pacetti, Henry Perks, Stuart Thompson, 151-Richard Best, Craig Lile, 152-Eddie Lee, 153-Joel Edwards, Jeff Quinney, 154-Todd Barranger, Deane Pappas, 155-Stuart Bouvier, 156-Neven Basic, Heath Reed, Richard Swift, 157-Glyn Delany, Martin Doyle, 158-David Gossett. W—81-Mike Sposa, 79-Ben Burge, 77-Michael Clark II, 76-Jason Buha, 74-Anthony Summers.

TOURNAMENT HISTORY

Year	Winner	Score	Runner-up	Score	Location	Par/Yards
HOLDE	N CLEARWATER CLASS	SIC				
2002	Peter O'Malley	271	Brad Ott	276	Clearwater GC, Christchurch, New Zealand	72/7,137
CLEAR\	NATER CLASSIC					
2003	Ryan Palmer	271	Andre Stolz	274	Clearwater GC, Christchurch, New Zealand	72/7,137
NEW Z	EALAND PGA CHAMPI	ONSHIP			·	
2004	Gavin Coles	282	Bradley Hughes Brendan Jones Bill Lunde		Clearwater GC, Christchurch, New Zealand	72/7,137
ING NE	W ZEALAND PGA CHA	MPIONSH	IIP			
2005	Peter O'Malley*	274	Steven Bowditch.	274	Clearwater GC, Christchurch, New Zealand	72/7,122
Key: *=	Playoff				,	

72-Hole Record:

271, Peter O'Malley, 2002; Ryan Palmer, 2003

18-Hole Record:

63, Ryan Palmer, 2003; Steven Bowditch, 2005

36-Hole Record:

132, Ryan Palmer, 2003


54-Hole Record:

203, Peter O'Malley, 2002; Ryan Palmer, 2003

Chitimacha Louisiana Open

Presented by Dynamic Industries [Fourth of 31 official events]





Le Triomphe Country Club

Broussard, LA

March 24-27, 2005

Purse: \$500,000 Par: 36-36—72 Yards: 7,061

LEADERS: First Round—Bubba Watson and Kris Cox fired 7-under-par 65s and led by one over Ryan Hietala. Second Round—Jeff Brehaut moved to 9-under-par 135. Bill Lunde, Mike Standly, Brett Wetterich and Vance Veazey were one shot behind. Third Round—Hietala, at 14-under-par 202, held a one-stroke lead over Richard S. Johnson. Cox and Veazey were two shots back.

CUT: 68 players at 1-under-par 143 from a field of 144 professionals.

PRO-AM: Chad Collins, 47, \$500.

WEATHER: Mostly sunny on Thursday. High of 77. Winds SE at 8-13 mph. Partly cloudy, warm and humid Friday. High of 83. Winds S 5-15 at mph. Most cloudy, with scattered showers on Saturday. Play was suspended at 2:18 p.m. due to a dangerous situation (lightning) and resumed at 3:42 p.m. High of 75. Winds SSE at 5-10 mph. Light fog and drizzle Sunday. Cooler temperatures, with the high reaching 63. Winds WNW at 12-22 mph.

NRNFR NF FINICH

ORDER OF FINISH Ryan Hietala 1 Sean O'Hair 2 Danny Ellis 73 Vance Veazey 73 Richard S. Johnson 5 Ken Duke 6 Kris Cox 17 Brandt Snedeker 17 Charley Hoffman 79 Brett Wetterich 19	66-71-65-68 71-68-67-65 70-70-68-67 69-67-68-71 70-67-66-73 71-69-70-67 65-72-67-74 68-69-68-73 71-68-69-71 73-66-70-70 68-68-72-71	270 271 275 275 276 277 278 278 279 279	\$90,000.00 54,000.00 29,000.00 29,000.00 20,000.00 18,000.00 16,125.00 16,125.00 13,500.00 13,500.00	Garrett Willis	72-70-69-71 69-69-69-76 69-66-70-78 72-68-73-70 70-70-68-75 68-68-74-73 71-72-68-73 73-69-70-71 70-70-70-73 72-68-71-73 73-68-71-73 73-68-70-73	282 283 283 283 283 283 283 283 283 283	\$5,825.00 3,937.50 3,937.50 3,937.50 3,937.50 3,937.50 3,937.50 3,937.50 2,900.00 2,900.00 2,900.00	Andrew Johnson (Q) 146 Mike Standly (S) 146 Matt Davidson 149 Bill Haas 149 Tim O'Neal 149 Scott Petersen 149 Kyle Thompson 149 Aaron Barber 154 Stephen Marino (Q) 154 Dan Olsen 154 Daniel Fox (Q) 58 David Berganio, Jr. 58 David Berganio, Jr. 58	69-72-72-73 67-69-72-78 71-71-70-75 73-69-74-71 71-67-69-80 73-69-73-72 69-68-75-75 71-70-72-75 74-66-69-79 72-71-71-74 70-68-73-77 70-73-75-71	286 286 287 287 287 287 287 288 288 288 288 288	\$1,850.00 1,850.00 1,725.00 1,725.00 1,725.00 1,725.00 1,725.00 1,612.50 1,612.50 1,612.50 1,612.50 1,550.00
Mathias Gronberg T12 Steve Pleis T12 Dicky Pride T12 Kevin Durkin T16 Mike Heinen (S) T16 Bubba Watson T16 Boo Weekley T16 Chris M. Anderson T20 Chad Collins T20 Wes Short, Jr T20	70-70-72-68 72-66-67-75 71-69-66-74 69-70-70-72 70-70-70-71 65-72-73-71 73-68-70-70 70-70-72-70 71-69-68-74 70-71-66-75	280 280 281 281 281 281 281 282 282 282	10,125.00 10,125.00 10,125.00 7,750.00 7,750.00 7,750.00 7,750.00 5,825.00 5,825.00 5,825.00	Jim Rutledge T32 Jason Schultz T32 Jason Schultz T39 Glen Day T39 Chris Tidland T39 Erik Compton (0) T39 Marco Dawson T39 David Edwards T39 Jiel Glasson T39 Joel Kribel T39 Jim Carter T46	70-72-73-69 69-68-70-77 70-71-74-70 71-71-73-70 72-71-72-70 73-70-69-77 73-70-69-73 70-68-70-77 73-69-68-76	284 284 285 285 285 285 285 285 285 285 286	2,900.00 2,900.00 2,207.15 2,207.15 2,207.14 2,207.14 2,207.14 2,207.14 1,850.00	Chris Nallen 159 Jaxon Brigman 162 Barry Cheesman (Q) 162 Michael Long 162 Bubba Dickerson 165 Brent Schwarzrock 165 Craig Bowden	74-69-75-72 70-73-74-74 71-71-75-74 70-72-73-76 69-71-74-78 71-70-76-75 70-73-74-77 mption; T=Tie	290 291 291 291 292 292 294	1,500.00 1,425.00 1,425.00 1,425.00 1,362.50 1,362.50 1,325.00

The following players did not finish: (C=cut, W=withdrew, D=dis-

The following players did not finish: (C=cut, W=withdrew, D=disqualified)
C—144-Ben Bates, Pat Bates, Shane Bertsch, Justin Bolli, Jason Dufner, Brad Fabel, Jeff Freeman, Scott Gump, Per-Ulrik Johansson, Craig Lile, Rob McKelvey, Alan McLean, David Morland IV, David Peoples, Andy Sanders, Tyler Williamson, 145-Joel Edwards, Scott Gutschewski, Carl Paulson, Scott Sterling, 146-Steven Alker, Guy Boros, Jason Caron, Doug Garwood, Tripp Isenhour, Spike McRoy, Sean Pacetti, 147-Kris Blanks, Dave Christensen, Chris Couch, John Elliott, Bradley Hughes, Steve Larick, Jim Lemon, Sean Murphy, 148-Rich Barcelo, Greg Chalmers, Brendon de Jonge, Robin Freeman, David Hearn, John Morse, Rick Price, Mike Sposa, 149-Scott Dunlap, Rick Fehr, Kyle Gallo, Pete Jordan, Jeff Klauk, Jim McGovern, Deane Pappas, Philip Schmitt, Darron Stiles, Johnson Wagner, Tim Wilkinson, 150-Notah Begay III, Keoke Cotner, Jeff Quinney, 151-Byan Armour, Kevin Haefner, John Maginnes, Patrick Moore, Boyd Summerhays, David Sutherland, 152-Jason Buha, Greg Hiller, Rob Nelson, 153-Derek Sanders, Greg Sonnier, 154-Bryce Molder, 155-Jon Babich, 156-Mike Donald, 160-Cliff Bailey, W—Ken Green, Nick Cassini, 148-Brian Smock, 212-Brenden Pappas. D—75-Brad Ott.

72-Hole Record:

264, Steven Alker, Mike Heinen, 2002; Brett Wetterich, 2003

61, David Lebeck, 2001; Mike Heinen, 2002; Wes Short, 2003

36-Hole Record:

127, Wes Short, 2003 54-Hole Record:

194, Brett Wetterich, 2003

TOURNAMENT HISTORY


Year	Winner	Score	Runner-up	Score	Location	Par/Yards	
BEN HO	GAN LOUISIANA OP	EN					
1992	Sean Murphy#		Tony Grimes	201	Le Triomphe CC, Broussard	. LA72/6.978	
NIKE LO	DUISIANA OPEN		,				
1993 1994 1995 1996 1997 1998 1999	R.W. Eaks	276 268 266 198 274	Karl Kimball Brad Fabel Keith Fergus Greg Whisman Bobby Wadkins Steve Flesch Kris Cox	278 270 270 201 279	Le Triomphe CC, Broussard Le Triomphe CC, Broussard	, LA72/7,004 , LA72/7,004 , LA72/6,978 , LA72/6,954 , LA72/7,004	
BUY.CO	M LOUISIANA OPEN						
2000	Rob McKelvey	274	Guy Hilllan Leggatt	275	Le Triomphe CC, Broussard	, LA72/7,004	
2001	Paul Claxton	271	Tim Petrovic Steve Runge	272	Le Triomphe CC, Broussard	, LA72/7,004	
LOUISIANA OPEN PRESENTED BY CHITIMACHA							
2002	Steven Alker*	264	Mike Heinen	264	Le Triomphe CC, Broussard	, LA72/7,004	
CHITIMACHA LOUISIANA OPEN PRESENTED BY DYNAMIC INDUSTRIES							
2003 2004 2005	Brett Wetterich Jimmy Walker Ryan Hietala	272	Ken Duke Rick Price Sean O'Hair	273	Le Triomphe CC, Broussard Le Triomphe CC, Broussard Le Triomphe CC, Broussard	, LA72/7,079	

Key: * = Playoff # = 54-hole tournament ~ = Weather-shortened

Virginia Beach Open

Presented by ACS Systems & Engineering, INC. [Fifth of 31 official events]





Tournament Players Club of Virginia Beach

Virginia Beach, VA

April 21-24, 2005

Purse: \$450,000 Par: 36-36—72 Yards: 7,436

LEADERS: First Round—Dave Christensen shot a 5-under-par 67 and led by one over Ryan Armour, Mike Springer, Chris Nallen, Robin Byrd and Mike Sposa. Twelve players were two off the pace. **Second Round**—Troy Matteson was at 10-under 134 and led Chad Collins, Chris Tidland, Chris Couch and Nallen by three. Third Round-Jerry Smith was at 11-under 205 and led Bubba Watson by one. Couch and Matteson were two back.

CUT: 62 players at 1-under-par 143 from a field of 156 professionals.

PRO-AM: Team: David Morland, 49, \$500.

WEATHER: Mostly sunny and warm in the morning Thursday, turning partly cloudy, windy and colder in the afternoon, with wind chills in the upper 40s. High of 77. Winds NE at 10-20 mph. Mostly cloudy and windy in the morning Friday and then mostly sunny in the afternoon. High of 67. Winds becoming E to NE at 5-15 mph. Cloudy to partly cloudy, with isolated showers Saturday. High of 70. Winds S at 15-25 mph, with gusts to 30 mph. Mostly sunny Sunday, with a few light sprinkles in the afternoon. High of 52, with wind chills in the lower 40s. Winds W-SW at 15-25 mph, with gusts to 30 mph.

ORDER	OF I	FINI	ISH
-------	------	------	-----

Mike SposaT18	68-72-73-71	284	\$6,075.00
Ryan ArmourT22	68-71-75-71	285	4,500.00
Jáson EnloeT22	70-72-70-73	285	4.500.00
Dan OlsenT22	71-71-72-71	285	4,500.00
Sean PacettiT22	70-69-69-77	285	4,500.00
Chris NallenT26	68-69-73-76	286	3,345.00
Tim O'NealT26	69-70-75-72	286	3.345.00
Deane PappasT26	69-73-74-70	286	3.345.00
Fran QuinnT26	75-67-70-74	286	3.345.00
Jason SchultzT26	70-70-73-73	286	3,345.00
Chip SullivanT26	72-70-75-69	286	3,345.00
Ben BatesT32	69-72-71-75	287	2,700.00
Scott GumpT32	69-74-74-70	287	2,700.00
John MorseT32	72-69-71-75	287	2,700.00
Garth Mulroy (Q)T32	71-70-72-74	287	2,700.00
Jim RutledgeT32	70-72-72-73	287	2,700.00
Michael BradleyT37	69-74-71-74	288	2,160.00
Brendon de JongeT37	70-68-71-79	288	2,160.00
Gary HallbergT37	71-70-74-73	288	2,160.00
Billý Judah (Š)T37	70-71-74-73	288	2,160.00
Bryce MolderT37	69-74-72-73	288	2,160.00
Brian SmockT37	70-69-74-75	288	2,160.00

Boo Weekley Shane Bertsch Brian Henninger Jeff Freeman Martin Laird Dave Christensen Bill Haas. David Morland IV	.T44 .T44 .T46 .T46 .T48 .T48	69-71-69-79 70-73-73-73 70-70-74-75 71-70-73-76 77-66-72-75 67-71-72-81 75-68-71-77 70-69-74-78	288 289 289 290 290 291 291 291	\$2,160.00 1,777.50 1,777.50 1,687.50 1,687.50 1,597.50 1,597.50
Brenden Pappas Scott Weatherly Jay Don Blake Tripp Isenhour David McKenzie Kyle Thompson Craig Bowden Tom Carter Robin Freeman (Q)=Open Qualifier; (S)=Spons	.T51 .T56 .T56 .T56 .T56 60 61 62	74-69-70-79 72-70-75-75 72-68-77-76 69-74-75-75 73-67-76-77 72-69-78-74 72-71-79-72 71-71-80-76 70-73-81-79 nption; T=Tie	292 292 293 293 293 293 294 298 303	1,507.50 1,507.50 1,406.25 1,406.25 1,406.25 1,406.25 1,350.00 1,327.50

The following players did not finish: (C=cut, W=withdrew, D=dis-

The following players did not finish: (C=cut, W=withdrew, D=disqualified)
C—144-Ricky Barnes, David Berganio, Jr., Jamie Broce, Trevor Dodds, Mike Donald, Jason Dufner, Jason Gore, Kevin Hall, Ryan Hietala, Per-Ulrik Johansson, Chris Kamin, Steve LeBrun, Mike Springer, Roger Tambellini, 145-Robin Byrd, Kelly Gibson, Brian Kortan, Cliff Kresge, 146-Greg Chalmers, Jay Delsing, Stephen Marino, John Merrick, James Oh, Brent Schwarzrock, Chris Wollmann, 147-Ken Duke, Rick Fehr, Richard S. Johnson, Craig Lile, Brad Ott, Anthony Painter, Steve Pate, Scott Petersen, Dave Rummells, Tim Simpson, Vance Veazey, Johnson Wagner, 148-Rich Barcelo, Todd Barranger, Jeff Burns, Todd Demsey, Doug LaBelle II, Han Lee, Alex Rodger, Scott Sterling, Tim Wilkinson, 149-Frank Adams III, Jeremy Anderson, Eric Axley, Jason Caron, David Edwards, Jason Hill, Joel Kribel, Kevin Muncrief, Tom Scherrer, Camilo Villegas, 150-Aaron Barber, Pat Bates, Jim Benepe, Mathew Goggin, Anders Hultman, Alan McLean, Jon Mills, David Ogrin, Mark Wiebe, 151-Dicky Pride, Zoran Zorkic, 152-Jason Buha, Wayne Grady, Jeff Quinney, 153-Keith Clearwater, Keoke Cotner, Kenny Knox, Eddie Luke, Spike McRoy, Steve Pleis, 154-Mat Blair, Curt Byrum, Kyle Gallo, 155-Jon Couliss, Kevin Gessino-Kraft, Nolan Henke, Jay Morgan, Rick Price, 156-Garrett Willis, 157-Mark Carnevale, Mark Wurtz, 158-Dave Cunningham, Jim Schouller, Jr. W—82-Guy Boros, 74-Jeff Klauk, D—Doug Garwood, 73-Pete Jordan, Charley Hoffman.

TOURNAMENT HISTORY

Year	Winner	Score	Runner-up	Score	Location	Par/Yards
BUY.COM	/ VIRGINIA BEACH OF	PEN				
2000	Ryuji Imada	275	Todd Demsey	280	TPC of Virginia Beach,Virginia Beach, VA	72/7,432
2001	Trevor Dodds	277	Deane Pappas	280	TPC of Virginia Beach, Virginia Beach, VA	72/7,432
VIRGINIA	A BEACH OPEN PRESE	NTED BY	ACS SYSTEMS & ENG	INEERING	G, INC.	
2002	Cliff Kresge*	277	Arron Oberholser	277	TPC of Virginia Beach, Virginia Beach, VA	72/7,432
2003	Michael Long	277	Vaughn Taylor	279	TPC of Virginia Beach, Virginia Beach, VA	72/7,436
2004	James Driscoll	273	Jason Buha Kyle Thompson Jimmy Walker		TPC of Virginia Beach, Virginia Beach, VA	72/7,436
2005	Troy Matteson	275	Chris Couch	277	TPC of Virginia Beach, Virginia Beach, VA	72/7,436

Kev: * = Playoff

72-Hole Record:

273, James Driscoll, 2004

18-Hole Record:

64, Deane Pappas, Charley Hoffman, Jeff Freeman, 2001; Jason Buha, 2002

36-Hole Record:

133, Jonathan Byrd, Trevor Dodds, David Kirkpatrick, 2001

54-Hole Record:

203, Kyle Thompson, 2004

BMW Charity Pro-Am at The Cliffs [Sixth of 31 official events]





Cliffs Valley

Travelers Rest, SC (Host)

April 28-May 1, 2005

Purse: \$625,000 Par: 36-36—72 Yards: 7,023

Keowee Vineyards; Sunset, SC

Par: 36-35—71 Yards: 7,006

Cliffs at Walnut Cove; Asheville, NC

Par: 36-35-71 Yards: 7,278

LEADERS: First Round—Ryan Armour, Charley Hoffman and Jon Mills each shot 7-under-par 64 at Keowee Vineyards to take a two-stroke advantage over Chris Wollman. Second Round-Mathew Goggin (CV) moved to 12-under-par 131, two strokes in front of Bubba Watson and three ahead of Mills.

CUT: 60 players at 2-under-par 212 (54 holes) from a field of 168 professionals.

PRO-AM: Pro-amateur division: Team - Tim O'Neal/ Jon McClure, 179 (-35), \$3,600.

WEATHER: A frost delay forced a 30-minute delay to the beginning of play Thursday at Walnut Cove. Mostly sunny through the morning, with increased cloudiness in the afternoon and high temperatures of 67. Winds SW at 5-10 mph. Mostly cloudy Friday, with isolated showers and sprinkles during the morning. Highs of 69. Winds SW at 12-22 mph. Thunderstorms throughout the day Saturday morning and into the early afternoon led to cancellation of play for the day. Tournament officials shortened the event to 54 holes as a result. Clear, sunny and windy Sunday. High of 68. Winds N at 10-25 mph at Keowee Vineyards and Cliffs Valley. Winds gusting to 35 mph at Walnut Cove.

ΛD	DEL		CIL	USH
IJK	I J F F	<i> </i>	•	VI.SH

Kevin Gessino-Kraft T.14 72-70-66 208 10,000.00 Johnson Wagner T.29 67-72-71 210 3,825.00 Zoran Zorkic T.52 71-73-68 212 2,000.0 Nathan Green

The following players did not finish: (C=cut, W=withdrew, D=disquali-

The following players did not finish: (C=cut, W=withdrew, D=disqualified)
C—213-Steven Alker, Jay Don Blake, Jason Caron, Greg Chalmers, Brian Kortan, Cliff Kresge, Martin Laird, John Morse, Scott Petersen, Rick Price, Brian Smock. Mike Springer, Stan Utley, 214-Richie Coughlan, Scott Sterling, 215-Ryan Armour, Jaxon Brigman, Chris Couch, Dave Cunningham, Ken Duke, Jeff Gove, Gary Hallberg, Mike Heinen, Tom Johnson, Chris Kamin, James Oh, Sean Pacetti, Willie Wood, 216-Ben Bates, David Branshaw, Jeff Freeman, Doug Garwood, Payton Osborn, Steve Pate, Evan Porter, Kenneth Staton, Grant Waite, 217-Guy Boros, Billy Harev, PH. Horgan III, Per-Ulrik Johansson, Will Moore, Ted Tivba, 218-Todd Barranger, Jason Buha, Brendon de Jonge, Joel Edwards, Rick Fehr, Jason Gore, Ryan Hietale, Craig Lile, Blaine McCallister, 219-Rich Barcelo, Tom Carter, Scott Gump, Jason Hill, Doug LaBelle III, David Morland IV, Brad Ott, Fran Quinn, Warren Schutte, 220-Pat Bates, Mike Byce, Kenny Knox, Spike McRoy, Anthony Painter, Larry Rinker, Michael Walton, 221-Jeremy Anderson, Robin Freeman, Kyle Gallo, 222-Steven Bowditch, Keoke Cotner, Trevor Dodds, Mike Donald, Donnie Hammond, Tom Kalinowski, Bill Lunde, 223-Tim Conley, Kris Cox, Ben Duncan, Kevir Johnson, Brent Schwarzrock, 224-Keith Clearwater, Alan McLean, David Ogrin, Boo Weekley, 225-Wayne Grady, Tripp Isenhour, Steve Runge, 226-David Mobley, 227-Steve Haskins, Bob Sowards, Chad Wilfong, 228-Todd Prinneo, Gary Player, Mark Wurtz, 229-Mark Carnevele, Nolan Henke, 230-Jon Rusk, 231-Gabriel Hjertstedt, Steve Pleis, 232-David McKenzie, 233-Isric Kennedy, 235-David Lamb. W—150-Dicky Pride, Michael Clark II, 146-Deane Pappas.

72-Hole Record:

264, Charles Warren, 2002

Tournament and Current Course 18-Hole

61, Todd Barranger, 2002 (Cliffs Valley) 64, Stan Utley, 2002; Tripp Isenhour, 2003; Charley Hoffman, Jon Mills, Ryan Armour, Bubba Watson, Keith Huber, 2005 (Keowee Vineyards) 67, Scott Dunlap, 2005 (Walnut Cove)

36-Hole Record: 129, Stan Utley, 2002 54-Hole Record:


196, Charles Warren, 2002

TOURNAMENT HISTORY

Year	Winner	Score	Runner-up	Score	Location	Par/Yards
BEN HO	GAN GREATER GREEN	IVILLE CLA	SSIC			
1992	Russell Beiersdorf#-		Karl Kimball	135	Verdae Greens GC, Greenville, SC	72/6,773
	REATER GREENVILLE (
1993 1994	Sean Murphy Scott Gump	271 272	Doug Martin Tim Conley	272 273	Verdae Greens GC, Greenville, SC Verdae Greens GC, Greenville, SC	72/6,773
1995	David Toms*	267	Tom Scherrer	267	Verdae Greens GC, Greenville, SC	72/6.773
1996	Michael Christie	265	Danny Ellis		Verdae Greens GC, Greenville, SC	
NIKE U	PSTATE CLASSIC		•			
1997	Chris Smith		Terry Price	270	Verdae Greens GC, Greenville, SC	
1998	Tom Scherrer~		J.L. Lewis	201	Verdae Greens GC, Greenville, SC	
1999	Steve Gotsche~	208	Jeff Gove Jim M. Johnson	210	Verdae Greens GC, Greenville, SC	/2//,U41
			Sam Randolph			
BUY.CO	M UPSTATE CLASSIC		oum numuoipii			
2000	Shane Bertsch	269	Tim Straub	273	Verdae Greens GC, Greenville, SC	72/7,041
BUY.CO	M CHARITY PRO-AM	AT THE CL	IFFS			
2001	Jonathan Byrd	269	Brenden Pappas	270	The Cliffs G&CC, Travelers Rest, S	C
					Valley CourseKeowee Vineyards Course	
DRANAL C	HARITY PRO-AM AT T	TIE CLIEFE			Reowee vineyards Course	/1//,006
2002	Charles Warren		Todd Fischer	260	The Cliffs G&CC, Travelers Rest, S	C
2002	Clidiles Wallell	204	TOUG FISCHEL	200	Valley Course	72/7 023
					Keowee Vineyards Course	71/7,006
2003	Tripp Isenhour	269	Kyle Thompson	271	The Cliffs G&CC, Travelers Rest, S	C
					Valley CourseKeowee Vineyards Course	72/7,023
2004	Ryuji Imada*	270	Paul Gow	270	The Cliffs G&CC, Travelers Rest, S	/1//,UUb
2004	nyuji iiiidud	270	raul dow	270	Valley Course	72/7 023
					Keowee Vineyards Course	71/7.006
2005	Shane Bertsch~	202	Charley Hoffman	203	The Cliffs G&CC, Travelers Rest, S	C
			Bubba Watson		Valley Course	72/7,023
					Keowee Vineyards Course Cliffs at Walnut Cove	/1//,006
Vour *	Playoff # = 54-hole tournam	ont Ma	ather shortened		Cillis at Walliut Cove	11/1,2/8
ncy. = :	ı iayuli 🛭 — 54-11018 lüülildil.	ICIIL ~ = VVE0	นแต่เ-งแบเนตเซน			

The Rex Hospital Open [Seventh of 31 official events]





TPC at Wakefield Plantation

Raleigh, NC

May 5-8, 2005

Purse: \$450,000 Par: 35-36-71 Yards: 7.257

Cabrial Hiartatadt

LEADERS: First Round—Craig Bowden shot an 8under-par 63 to pull four shots ahead of Jason Caron, Doug Garwood and Robert Garrigus. Second Round—Bowden moved to 10-under-par 132, one shot ahead of Troy Matteson. **Third Round**—Matteson, Charley Hoffman and Eric Axley, at 10-under-par 203, held a two-stroke lead over Tjaart van der Walt.

CUT: 71 players at 2-over-par 144 from a field of 156 professionals.

71 70 60 71 202

¢4 000 00

PRO-AM: Dicky Pride, 46, \$450; Scott Weatherly, 46, \$450.

WEATHER: Sunny start Thursday, but clouds and showers prevailed in the afternoon. Winds ENE at 10-15 mph. High of 65. Steady rain Friday forced the cancellation of play, with total rainfall topping one inch. Winds N at 10-25 mph. High of 54. Chilly start to Saturday, with morning temperatures in the 40s. Plenty of sunshine in the afternoon. Winds WNW at 6-12 mph. High of 76. Sunny and warm Sunday. Winds NNW at 10-20 mph. High of 80.

ORDER OF FINISH

UNDER OF FINISH			
Eric Axley (Q) 1 Troy Matteson 2 Ryan Armour 3 Matt Weibring 4 Craig Bowden T5 David McKenzie T5 Tjaart van der Walt 7 Donnie Hammond 18 Charley Hoffman 18 Ciff Kresge 18 Scott Petersen 18 Brendon de Jonge 12 Jason Caron 113 Roger Tambellini 113 Guy Boros 115 Bradley Heaven (Q) 115 Aaron Barber 117 Chad Collins 117 Tirp Isenhour 117 Tim O'Neal 117 Thirs Tidland 117 Chris Tidland 17 Thirs Tidland 173	69-67-67-67 68-65-70-68 68-68-70-67 72-71-65-67 63-69-75-69 72-89-67-68 68-70-67-72 70-69-71-68 68-73-69-68 68-71-72-68-73 68-71-70-71 75-68-71-68 68-73-71-70 71-58-71-68 73-71-70 70-68-76-67 75-68-71-68 75-68-71-70 70-68-71-72 70-70-71-72 70-70-71-72	270 272 273 275 276 276 277 278 278 278 278 279 280 281 281 282 282 282 282 282 282 282 282	\$81,000.00 48,600.00 30,600.00 21,600.00 17,100.00 17,100.00 12,600.00 12,600.00 12,600.00 12,600.00 12,600.00 6,090.00 6,090.00 6,090.00 6,090.00 4,068.00

Gabriel Hjertstedt	123	/1-/3-68-/1	283	\$4,068.00
Brian Kortan		71-69-71-72	283	4.068.00
Tom Scherrer	T23	73-66-70-74	283	4.068.00
Boo Weekley	T23	72-70-70-71	283	4.068.00
Shane Bertsch	T28	69-71-68-76	284	3.114.00
Craig Lile		69-72-71-72	284	3.114.00
Brad Ott	T28	73-66-73-72	284	3.114.00
Brandt Snedeker	T28	69-73-69-73	284	3.114.00
Bubba Watson		70-69-74-71	284	3.114.00
Rich Barcelo		72-69-71-73	285	2.655.00
Robert Garrigus	T33	67-68-76-74	285	2,655.00
Rob Rashell	T33	70-71-72-72	285	2,655.00
Mike Sposa	T22	71-72-71	285	2,655.00
Scott Gump	T27	73-69-74-70	286	2,205.00
Vance Heafner (S)	137	69-75-71-71	286	2,205.00
Mike Heinen	137	68-70-72-76	286	2,205.00
Mike Heinen	I3/			
Brian Henninger		68-73-73-72	286	2,205.00
Jon Mills		72-71-69-74	286	2,205.00
Darron Stiles		71-70-73-72	286	2,205.00
Steven Alker		69-71-71-76	287	1,740.00
Joel Edwards		71-71-77-68	287	1,740.00
Brad Fabel		71-70-74-72	287	1,740.00
Dan Olsen		71-72-71-73	287	1,740.00
Jim Rutledge	T43	71-72-77-67	287	1,740.00
Jerry Smith	T43	69-71-74-73	287	1,740.00

)	Mathew GogginT49	73-70-70-75	288	\$1,530.00
)	Nathan GreenT49	73-71-71-73	288	1.530.00
)	Bob HeintzT49	71-73-75-69	288	1,530.00
)	Greg KraftT49	73-71-74-70	288	1,530.00
)	Blaine McCallisterT49	72-70-77-69	288	1,530.00
)	Scott Sterling (Q)T49	71-70-73-74	288	1,530.00
)	Kyle ThompsonT49	73-70-71-74	288	1,530.00
)	Dustin Bray (Q)56	71-72-76-70	289	1,440.00
)	Jaxon BrigmanT57	71-73-76-70	290	1.395.00
)	Doug GarwoodT57	67-76-72-75	290	1,395.00
)	Vance VeazeyT57	73-68-74-75	290	1,395.00
)	Nick CassiniT60	73-71-78-69	291	1,327.50
)	Jeff FreemanT60	73-67-72-79	291	1,327.50
)	Brian SmockT60	72-71-73-75	291	1,327.50
)	Rick FehrT63	71-71-78-72	292	1,260.00
)	Brenden PappasT63	77-67-75-73	292	1,260.00
)	Willie WoodT63	71-73-74-74	292	1,260.00
)	David Branshaw66	73-71-72-77	293	1,215.00
)	Pat BatesT67	69-75-73-77	294	1,181.25
)	Kyle GalloT67	72-70-78-74	294	1,181.25
)	Steven BowditchT69	76-67-74-78	295	1,136.25
)	Sean PacettiT69	72-68-79-76	295	1,136.25
)	(Q)=Open Qualifier; (S)=Sponsor Exe	emption; T=Tie		

The following players did not finish: (C=cut, W=withdrew, D=dis-

The following players did not finish: (C=cut, W=withdrew, D=disqualified)

—145-Ricky Barnes, Greg Chalmers, Patrick Damron, Scott Gardiner, Billy Harvey, Michael Long, John Maginnes, Will Moore, Chris Nallen, Anthony Painter, Dicky Pride, 146-Jim Benepe, Tom Carter, Michael Clark II, Scott Dunlap, Kevin Gessino-Kraft, Eduardo Herrera, Ryan Hietala, Bradley Hughes, Andrew Johnson, Jim McGovern, David Morland IV, Jeff Quinney, Dave Rummells, Gene Sauers, Boyd Summerhays, Ted Tryba, 147-Dave Christensen, Joel Kribel, Wes Short, Jr., Camilo Villegas, Scott Weatherly, Tim Wilkinson, Chris Wollmann, Zoran Zorkic, 148-Ben Bates, Wil Collins, Gary Hallberg, Doug LaBelle II, Bryce Molder, Steve Pleis, Rick Price, Grant Walte, 149-Jay Don Blake, Keoke Cotner, Jay Delsing, Pleasant Hughes, David Kirkpatrick, Jeff Klauk, Alan McLean, Andy Sanders, T50-Jody Bellflower, Kevin Durkin, Jamie Johnson, John Morse, Mike Springer, 151-Jeremy Anderson, Michael Bradley, Trevor Dodds, Deane Pappas, Mark Wiebe, 152-Joseph Alfieri, Jason Buha, Kris Cox, Ken Duke, Wayne Grady, Nolan Henke, Bill Lunde, Pete Popovich, 153-Jason Dufner, Jeff Peck, Johnson Wagner, 154-Steve Larick, Todd Rossetti, 158-Robin Byrd, 158-Mike Donald, Keith Huber. W—Kelly Gibson, 82-Jason Schultz, 76-Brent Schwarzrock, John Elliott, 74-Pete Jordan, 223-Garrett Willis. D—Kelly Sellers, Ken Green, Keith Clearwater.

72-Hole Record:

266, Michael Christie, 1995; Brian Bateman, 1998; Mark Hensby, Manny Zerman, 2000

Current Course 18-Hole Record:

62, Rob Bradley, 2003

Tournament 18-Hole Record:

60, Jimmy Green, 1998

36-Hole Record:

128, Jimmy Green, 1998 **54-Hole Record:**

197, Jimmy Green, 1998

TOURNAMENT HISTORY

Key: * = Playoff ~ = Weather-shortened

Voor Winner

rear	vviimer	Score	Kunner-up	Score	Location	Par/ tarus
NIKE CA	AROLINA CLASSIC					
1994	Skip Kendall		Pat Bates		Prestonwood CC, Cary, NC	72/6,879
1995	Michael Christie		Sean Murphy		Prestonwood CC, Cary, NC	72/6,879
1996	Glen Hnatiuk*~		Craig Perks	205	Prestonwood CC, Cary, NC	72/7,271
1997	Ahmad Bateman	284	Dennis Paulson Steve Flesch Terry Price	285	Prestonwood CC, Cary, NC	72/7,271
1998	Brian Bateman	266	Jimmy Green	267	Raleigh CC, Raleigh, NC	71/6.724
1999	Vance Veazey		Steve Haskins Glen Hnatiuk		Raleigh CC, Raleigh, NC	71/6,724
BUY.COI	M CAROLINA CLASSIC	C				
2000	Mark Hensby*		Manny Zerman	266	Raleigh CC, Raleigh, NC	71/6,724
2001	John Maginnes	269	Ryuji lmada	271	TPC at Wakefield Plantation, Raleigh, NC	71/7,257
SAS CA	ROLINA CLASSIC					
2002	Zoran Zorkic	274	Doug Barron	275	TPC at Wakefield Plantation,	71/7,257
2003	David Morland IV	268	Rob Bradley		TPC at Wakefield Plantation,	71/7,257
2004	Chris Anderson*	271	Vaughn Taylor Jason Buha	271	TPC at Wakefield Plantation,	71/7.257
			Paul Gow Brendan Jones		Raleigh, NC	
THE REX	(HOSPITAL OPEN					
2005	Eric Axley	270	Troy Matteson	272	TPC at Wakefield Plantation, Raleigh, NC	71/7,257


Score Runner-un

Par/Yards

Rheem Classic

Presented by Times Record [Eighth of 31 official events]





Hardscrabble Country Club

Fort Smith, AR

May 12-15, 2005

Purse: \$475,000 Par: 35-35-70 Yards: 6,783

LEADERS: First Round—Kevin Durkin and Ben Bates were at 6-under 64. Aaron Barber, Tom Scherrer and Troy Matteson were one shot back. Second Round—Camilo Villegas was at 10-under 130 and led Anthony Painter by three. Chris Couch, Jason Schultz, John Morse, Bates and Brian Kortan were 5-under and five strokes back. Third Round—Villegas, at 10-under 200, led Schultz by one. Fran Quinn was two off the lead.

CUT: 65 players at 1-over 141 from a field of 155 professionals and one amateur.

PRO-AM: Willie Wood, 44, \$500.

WEATHER: Mostly cloudy Thursday. Winds S-SW at 10-20 mph. High of 89. Light overnight rains Friday. Partly cloudy. Winds S-SW at 10-15 mph. High of 86. Mostly cloudy Saturday. Winds N at 10-15 mph. High of 80. Mostly sunny skies Sunday. Winds N-NE at 5-10 mph. High of 75.

ADDED OF FINICIA

ORDER OF FINISH Chris Couch .1 Troy Matteson .2 Aaron Barber .73 Danny Ellis .73 David Hearn .73 Camilo Villegas (0) .73 Jason Schultz .7	69-66-70-60 65-71-67-67 65-71-66-69 69-72-64-66 67-72-67-65 66-64-70-71 69-66-66-71	265 270 271 271 271 271 271 272	\$85,500.00 51,300.00 22,800.00 22,800.00 22,800.00 22,800.00 15,912.50 12,825.00	Cameron Percy Scott Weatherly Bill Haas Blaine McCallister Jim Rutledge Garrett Willis Jerry Smith Vance Veazey Ben Bates. Dave Christensen	T18 T24 T24 T24 T24 T24 T24 T30	70-71-67-69 68-68-71-70 69-70-68-71 68-72-69-69 69-70-70-69 73-67-69-69 72-68-67-71 67-72-68-71 64-71-73-71 68-68-68-75	277 277 278 278 278 278 278 278 278 279 279	\$5,985.00 5,985.00 3,926.67 3,926.67 3,926.67 3,926.66 3,926.66 2,945.00 2,945.00	Jay Delsing Kevin Durkin Jason Hill Martin Laird Craig Lile Cliff Kresge Ewan Porter David Morland IV Deane Pappas Bill Lunde	T45 T45 T45 T50 T50 T52 T52	73-68-68-73 64-75-69-74 71-70-71-70 71-67-71-73 71-70-73-68 71-69-69-74 75-66-69-73 67-69-73-75 69-71-70-75	282 282 282 282 282 283 283 284 284 284 285	\$1,762.25 1,762.25 1,762.25 1,762.25 1,762.25 1,762.25 1,650.63 1,650.62 1,603.13 1,603.12 1,555.63
Jeff Gove	69-70-70-65 71-68-63-72	274 274	12,825.00	Scott Gardiner	T30	70-69-67-73	279	2,945.00	Steven Alker	T54	72-68-73-72	285	1,555.62
Mike SpringerT8 Kyle ThompsonT8	70-70-67-67 73-65-65-71	274 274	12,825.00 12,825.00	Steve Larick David McKenzie	T30	73-68-69-69 70-71-66-72	279 279	2,945.00 2,945.00	Andrew Dahl (S) Scott Sterling	T57	70-70-74-72 71-70-69-77	286 287	1,520.00 1,460.63
Tjaart van der WaltT8 Brendon de JongeT13	71-68-67-68 71-66-71-67	274 275	12,825.00 9,183.34	Anthony Painter Tom Scherrer		69-64-74-72 65-71-72-71	279 279	2,945.00 2,945.00	Boo Weekley Chris Nallen	T57	70-69-72-76 72-69-71-75	287 287	1,460.63 1,460.62
Mathew GogginT13	70-67-71-67	275	9,183.33	Jason Caron	T37	70-70-70-70	280	2,343.00	Brian Smock		68-73-72-74	287	1,460.62
Spike McRoyT13	70-67-68-70	275	9,183.33	Scott Gump	T37	70-69-71-70	280	2,327.50	Shane Bertsch		71-68-74-75	288	1,377.50
Brian KortanT16	68-67-69-72 70-67-70-69	276 276	7,837.50 7.837.50	Richard S. Johnson Jeff Klauk	13/	70-70-64-76	280 280	2,327.50	Grant Waite		70-71-72-75 70-69-74-75	288 288	1,377.50
Zoran ZorkicT16 David BranshawT18	67-73-68-69	277	5,985.00	John Morse		70-71-67-72 67-68-71-74	280	2,327.50 2,327.50	Tyler Williamson Charley Hoffman		70-69-74-75	289	1,377.50 1.330.00
Nick CassiniT18	70-67-67-73	277	5.985.00	Scott Petersen		69-69-71-71	280	2,327.50	Dicky Pride		67-73-72-78	290	1,306.25
Jason GoreT18	68-72-68-69	277	5,985.00	Kevin Muncrief (Q)	T43	70-71-70-70	281	1,947.50	(Q)=Open Qualifier; (S)=Spo				.,
Greg KraftT18	69-69-68-71	277	5,985.00	Ron Whittaker (Q)	T43	73-68-68-72	281	1,947.50			•		

The following players did not finish: (C=cut, W=withdrew, D=dis-

The following players did not finish: (C=cut, W=withdrew, D=disqualified, A=amateur)

C—142-Jason Buha, Kris Cox, Kim Felton, Keith Nolan, Jon Rusk, Wes Short, Jr., 143-Michael Clark II, Erik Compton, Joe Daley, Trevor Dodds, Jason Dufner, Ken Duke, David Edwards, Brad Fabel, Kevin Gessino-Kraft, Kelly Gibson, Sean Pacetti, Steve Pleis, Dave Rummells, Andy Sanders, Tim Simpson, Boyd Summerhays, Chris Wollmann, 144-Todd Barranger, Chad Collins, Jason Enloe, Tim Fleming, Nathan Green, Keith Huber, Andrew Johnson, Kenny Knox, Jim McGovern, Bryce Molder, Will Moore, Steve Pate, Jeff Quinney, Scott Simpson, Brandt Snedeker, Esteban Toledo, Bubba Watson, Brad Weesner, 145-Jamie Broce, Greg Chalmers, Jeff Freeman, Mike Heinen, Tripp Isenhour, Pete Jordan, Alan McLean, David Peoples, 146-Jeremy. Anderson, Ryan Armour, Craig Carmichael, Tim Wilkinson, Willie Wood, Tim Zimmerebner, 147-Rich Barcelo, Guy Boros, Tom Carter, Dave Cunningham, Bubba Dickerson, Rob Johnson, MatthewJ, Chris Kamin, John Maginnes, Todd Pinneo, Rick Price, Mike Sposa, 148-Bradley Heaven, James Oh, Roger Tambellini, Mark Wurtz, 149-Pat Bates, Scott Dunlap, Doug Garwood, Nolan Henke, Gabriel Hjertstedt, Brenden Pappas, Bud Still, 150-Joel Edwards, Gary Hallberg, Casey Harbour, Payton Osborn, 151-Brad Ott, 152-Grover Justice, Johnson Wagner, 153-Kris Blanks, Jeff Jenkins, 156-Todd Rossetti, 159-Mike McQuain, 160-Ron Richard (A). W—72-Keoke Cotner.

TOURNAMENT HISTORY

1001	IIIAIIILIII IIIO	,,,,,,,,,,,,,,,,,,,,,,,,,,,,,,,,,,,,,,,				
Year	Winner	Score	Runner-up	Score	Location	Par/Yards
NIKE FO	ORT SMITH OPEN					
1998	Mark Hensby	260	Woody Austin	262	Hardscrabble CC, Fort Smith, AR	70/6,620
1999	Gary Webb		Matt Peterson	265	Hardscrabble CC, Fort Smith, AR	
BUY.CO	M FORT SMITH CLASS	SIC				
2000	Tim Clark		Lee Rinker		Hardscrabble CC, Fort Smith, AR	
2001	Jay Delsing*	263	Jeff Freeman	263	Hardscrabble CC, Fort Smith, AR	70/6,619
FORT S	MITH CLASSIC PRESE	NTED BY 1	TIMES RECORD			
2002	Todd Fischer	269	Gavin Coles Doug Barron Andy Sanders	270	Hardscrabble CC, Fort Smith, AR	70/6,619
RHEEM	CLASSIC PRESENTED	BY TIMES	S RECORD			
2003	Zach Johnson*		Steve Haskins		Hardscrabble CC, Fort Smith, AR	
2004			Keoke Cotner		Hardscrabble CC, Fort Smith, AR	
2005	Chris Couch	265	Troy Matteson	270	Hardscrabble CC, Fort Smith, AR	70/6,783

Key: * = Playoff

72-Hole Record:

260, Mark Hensby, 1998

18-Hole Record:

60, Jeff Freeman, 2001; Chris Couch, 2005

36-Hole Record:

128, Franklin Langham, 2004


54-Hole Record:

195, Mark Hensby, 1998

Henrico County Open

Presented by Saxon Capital [Ninth of 31 official events]





The Dominion Club

Glen Allen, VA

May 19-22, 2005

Purse: \$450,000 Par: 36-36—72 Yards: 7,166

LEADERS: First Round—John E. Morgan, Kevin Durkin and John Elliott shot 8-under-par 64s to take a one-shot advantage over 14 players at 7-under. **Second Round**—Camilo Villegas moved to 13under 131, two strokes clear of Morgan. Chad Collins and Nathan Green were three shots back. Third Round—At 16-under-par 200, Villegas, Collins and Tom Scherrer took a one-stroke lead over Jon Mills and Bill Lunde.

CUT: 66 players at 4-under-par 140 from a field of 156 professionals.

PRO-AM: Kip Henley, Eric Axley, Boo Weekley, Tim Wilkinson, 49, \$387.50 each.

WEATHER: Mostly cloudy Thursday, with a high temperature of 73. Winds ESE at 8-14 mph. Overnight rain Friday exceeded 1.5 inches and forced a three-hour delay to the start of the second round. Play began at 10:20 a.m. Play was suspended at 2:27 p.m. when the 17th tee was deemed unplayable due to an excessive amount of standing water. Play resumed at 2:44 p.m. Play was called due to darkness at 7:35 p.m., with 78 players still on the course. Cloudy with light rain throughout the morning and early afternoon. High of 68. Winds ENE at 10-20 mph. The second round resumed at 7:40 a.m. Saturday, with the third round beginning at 11:15 a.m. Mostly sunny with a high temperature of 72. Winds NNE at 6-12 mph. Partly cloudy Sunday. High temperature of 80. Winds WNW at 10-15.

ORDER OF FINISH

0			
Chad Collins1	65-69-66-67	267	\$81,000,00
Tom Scherrer2	68-67-65-69	269	48,600.00
Ken DukeT3	65-71-68-66	270	21,600.00
Bill LundeT3	65-72-64-69	270	21,600.00
Jon MillsT3	69-69-63-69	270	21,600.00
Dicky PrideT3	68-72-68-62	270	21,600.00
Camilo Villegas7	65-66-69-71	271	15.075.00
Matt Weibring8	67-71-66-68	272	13.950.00
Ricky Barnes (S)T9	67-73-68-65	273	11,700.00
Kris CoxT9	66-70-70-67	273	11,700.00
Fran QuinnT9	66-73-68-66	273	11,700.00
Chris WollmannT9	67-72-68-66	273	11,700.00
Steven BowditchT13	69-71-67-67	274	8,190.00
Robin FreemanT13	68-68-68-70	274	8,190.00
Richard S. JohnsonT13	69-68-68-69	274	8,190.00
Troy MattesonT13	71-69-67-67	274	8,190.00
John E. MorganT13	64-69-69-72	274	8,190.00
David BranshawT18	68-72-65-70	275	6,075.00
Mathew GogginT18	65-73-72-65	275	6,075.00
Will MacKenzieT18	65-75-66-69	275	6,075.00
Blaine McCallisterT18	66-69-68-72	275	6,075.00

Jason Caron 722 Joe Daley 722 Brendon de Jonge 722 Brendon de Jonge 722 Sirnedon de Jonge 722 Sill Haas 722 Bill Haas 722 David Hearn 722 Cameron Percy 722 Kein Durkin 730 Danny Ellis 730 Kelly Gibson 730 Kelly Gibson 730 Wes Short, dr 730 Jamie Broce 736 Jamie Broce 736 Jeff Freeman 736 Jeff Gove 736 Scott Sterling 736 Scott Weatherly 736 Scott Weatherly 736 Scott Man Henninger 743 Jon Rusk 743	66-72-68-70 66-98-99-72 68-88-71-69 72-88-67-69 68-88-71-69 68-71-68-71 64-71-68-71 67-70-68-72 69-69-70-69 65-74-68-70 65-74-68-70 65-74-68-70 65-73-68-70 65-73-68-70 65-73-68-70 65-73-68-70 65-73-68-70 65-73-68-70 66-73-73-68-70 66-73-73-68-70 66-73-73-68-70 66-73-73-68-70 66-73-73-68-70	276 276 276 276 276 276 276 277 277 277	\$4,005.00 4,005.00 4,005.00 4,005.00 4,005.00 4,005.00 4,005.00 2,835.00 2,835.00 2,835.00 2,835.00 2,250.00 2,250.00 2,250.00 2,250.00 2,250.00 2,250.00 2,250.00 2,250.00 1,719.65	Ben Bates T43 Keoke Cotner T43 Dave Cunningham T43 Steve Runge T43 Jason Schultz T43 Jason Schultz T43 Jason Schultz T50 Nick Cassini T50 Bob Heintz T50 Spike McRoy T50 Guy Boros T54 Bubba Dickerson T54 Martin Laird T54 Pat Bates T57 Jason Enloe T57 Jason Enloe T57 Jichie Coughlan T59 John Elliott T59 John Elliott T59 John Schulters (Q) T59 John Vanders T62 John Merrick (Q) T64 Derek Watson (Q) T64 Esteban Toledo 66 (Q)=Open Qualifier; (S)=Sponsor Exe	68-72-69-70 70-69-71-69 69-70-70 69-71-70-70 69-71-72-69 66-73-66-74 66-71-70-73 70-69-72-59 68-70-69-73 68-70-72-71 72-66-72-71 66-70-72-73 66-74-73-69 69-71-72-72 64-75-69-76 77-73-74-71 66-73-75-71 70-69-72-75 68-88-72-78	279 279 279 279 279 280 280 280 281 281 281 282 282 284 284 284 285 285 286 295	\$1,719.64 1,719.64 1,719.64 1,719.64 1,719.64 1,719.64 1,741.25 1,541.25 1,541.25 1,541.25 1,482.50 1,482.50 1,482.50 1,482.50 1,482.50 1,482.50 1,482.50 1,482.50 1,283.75 1,283.75 1,248.75 1,248.75 1,215.00
--	--	--	--	---	--	--	--

The following players did not finish: (C=cut, W=withdrew, D=dis-

The following players did not finish: (C=cut, W=withdrew, D=disqualified)
C—141-Jeff Brehaut, Greg Chalmers, Trevor Fisher Jr, Greg Kraft, Doug LaBelle II, Steve LeBrun, Jim McGovern, Bryce Molder, John Morse, Tim O'Neal, Rick Price, Alex Rodger, Brent Schwarzrock, Scott Simpson, Kenneth Staton, Kyle Thompson, Chris Tidland, Tyler Williamson, 142-Todd Demsey, Scott Gardiner, Kevin Gessino-Kraft, Steve Haskins, Kip Henley, Kerth Huber, Per-Ulrik Johansson, Andrew Johnson, Tom Johnson, Chris Kamin, David McKenzie, Dan Olsen, Kyle Owen, Sean Pacetti, Tim Simpson, Brandt Snedeker, Mike Sposa, Mike Standly, Boyd Summerhays, 143-Matt Bettencourt, Jason Dufner, Ryan Hietala, Bradley Hughes, Joel Kribel, Anthony Painter, Steve Pate, Charlie Wi, 144-Joseph Alfieri, Jeremy Anderson, Kris Blanks, Jaxon Brigman, Erik Compton, Jay Delsing, Robert Garrigus, Doug Garwood, Donnie Hammond, Mike Henderson, Jason Hill, Kenny Knox, Rick Schuller, Gary Thain 145-Alan McLean, EwanP, Tim Wilkinson, 146-Steve Pleis, Dave Rummells, Johnson Wagner, Boo Weekley, 147-Kyle Gallo, Rob Labritz, 148-Todd Barranger, Jess Daley, Mark Wurtz, 149-Craig Carmichael, Billy Harvey, Cliff Kresge, Chris Nallen, 150-Steve Ford, 151-Ricky Touma, 152-James Oh, 153-James H. McLean, Rob Stock, 154-Keith Unikel, Zoran Zorkic, 160-James Nitties. W—75-Pete Jordan, 73-Tripp Isenhour, Nolan Henke, 72-Scott Gump, 70-Craig Bowden, 69-Barry Cheesman. D—74-Ken Green.

72-Hole Record:

258, Daniel Chopra, 2004

Tournament and Current Course 18-Hole Record:

59, Notah Begay III, 1998

36-Hole Record:

128, Franklin Langham, Daniel Chopra, Scott Sterling, 2004

54-Hole Record:

193, Daniel Chopra, 2004

TOURNAMENT HISTORY

Year	Winner	Score	Runner-up	Score	Location	Par/Yards
NIKE DO	OMINION OPEN					
1993 1994	Angel Franco Sonny Skinner*	271	Rocky Walcher Jim Carter	271	The Dominion Club, G	ilen Allen, VA72/7,040 ilen Allen, VA72/7,089
1995 1996	Hugh Royer III* Olin Browne		Tom Scherrer Carl Paulson Rob McKelvey Michael Christie Tray Tyner			ilen Allen, VA72/7,089 ilen Allen, VA72/7,020
1997 1998	Jeff Julian Bob Burns		Bobby Wadkins Pat Bates Eric Johnson Perry Moss Mike Sullivan		The Dominion Club, G The Dominion Club, G	ilen Allen, VA72/7,020 ilen Allen, VA72/7,020
1999	Darron Stiles	279	Mathew Goggin . Dick Mast	280	The Dominion Club, G	ilen Allen, VA72/7,020
	M RICHMOND OPEN					
2000 2001	Steve Runge* Chad Campbell		Chris Smith Kelly Gibson			ichmond, VA70/6,987 ichmond, VA71/7,043
	OND OPEN					
2002	Patrick Moore	268	John Maginnes .	269	The Dominion Club, G	ilen Allen, VA72/7,089
	O COUNTY OPEN					
2003 2004	Mark Hensby* Daniel Chopra	258	Zach Johnson Nathan Green Franklin Langham	262		ilen Allen, VA72/7,089 ilen Allen, VA72/7,089
	O COUNTY OPEN PR				TI D :: 01 1 0	
2005	Chad Collins	267	Tom Scherrer	269	The Dominion Club, G	ilen Allen, VA72/7,166

Kev: * = Playoff

\$1,774.28 1,552.50 1,552.50 1,552.50 1,552.50 1,552.50 1,440.00 1,440.00 1,440.00 1,440.00 1,361.25 1,361.25 1,316.25 1,260.00 1,260.00

1,203.75 1,203.75 1,203.75 1,170.00

Chattanooga Classic Presented by Cummings Cove and Realty Center/GMAC [10th of 31 official events]





Black Creek Club

Chattanooga, TN

June 1-4, 2005

Purse: \$450,000 Par: 36-36—72 Yards: 7.024

LEADERS: First Round—James Nitties was at 8under 64 and led by one over Stephen Gangluff. Ten players were two shots back. Second Round-Mathew Goggin, at 14-under 130, led Jerry Smith by one. Seven others were three strokes off the pace. Third Round—Jason Schultz and Johnson Wagner were tied at 17-under 199. Joe Daley and Nitties were one back. Willie Wood, Troy Matteson and Smith were two shots off the lead.

CUT: 69 players at 5-under 139 from a field of 156 professionals.

PRO-AM: Rain on Wednesday reduced both morning and afternoon pro-ams to 9 holes each. All players were paid \$52.08.

WEATHER: Heavy overnight rain Thursday pushed the start of play back two hours. Light rain and drizzle in the morning gave way to mostly cloudy skies. Play suspended at 7:55 pm due to threatening conditions. Winds SSE at 8 mph. High of 77. Heavy clouds and very light rain in the morning Friday. Otherwise, partly cloudy in the afternoon. Winds S at 4-8 mph. High of 79. Partly cloudy and warm in the afternoon Saturday. Winds were very light. High of 86. Mostly sunny, hot and humid Sunday. Winds were light and variable. High of 90.

ORDER OF FINISH

Won with a birdie-3 on the sixth	playoff hole		
Jason Schultz1	68-65-66-67	266	\$81,000.00
Joe DaleyT2	68-68-64-66	266	33,600.00
Jerry SmithT2	67-64-70-65	266	33,600.00
Scott WeatherlyT2	69-67-66-64	266	33,600.00
Troy MattesonT5	69-64-68-66	267	17,100.00
Willie WoodT5	67-66-68-66	267	17,100.00
Grant Waite7	68-66-68-66	268	15,075.00
David McKenzieT8	68-69-66-67	270	13,050.00
David Morland IVT8	67-66-71-66	270	13,050.00
Bubba WatsonT8	67-72-64-67	270	13,050.00
David BranshawT11	66-67-71-67	271	9,540.00
Jason GoreT11	69-70-67-65	271	9,540.00
James Nitties (Q)T11	64-69-67-71	271	9,540.00
Esteban ToledoT11	67-67-69-68	271	9,540.00
Johnson WagnerT11	66-67-66-72	271	9,540.00
Ben BatesT16	66-70-66-70	272	7,425.00
Jeff FreemanT16	67-67-71-67	272	7,425.00
Joseph AlfieriT18	67-70-68-68	273	6,300.00
Kevin Gessino-KraftT18	68-68-69-68	273	6,300.00
Steve LarickT18	68-69-68-68	273	6,300.00
Rich BarceloT21	71-65-69-69	274	4,530.00
Ricky BarnesT21	67-72-70-65	274	4,530.00

Greg ChalmersT21	73-66-67-68	274	\$4.530.00	Tim O'NealT42	69-67-69-72	277
Nathan GreenT21	67-71-64-72	274	4,530.00	Jay DelsingT49	66-70-70-72	278
Scott PetersenT21	68-69-65-72	274	4,530.00	Todd Demsey (S)T49	69-66-72-71	278
B.J. Staten (Q)T21	68-71-69-66	274	4.530.00	Craig LileT49	71-68-69-70	278
Craig CarmichaelT27	70-67-68-70	275	2,979.00	Chez Reavie (Q)T49	70-68-70-70	278
Kim FeltonT27	68-69-69-69	275	2,979.00	Casey Wittenberg (S)T49	68-67-70-73	278
Mathew GogginT27	66-64-74-71	275	2,979.00	Dave ChristensenT54	71-68-71-69	279
Donnie HammondT27	69-68-70-68	275	2,979.00	Kris CoxT54	70-67-70-72	279
Bill LundeT27	68-71-68-68	275	2,979.00	Stephen Gangluff (Q)T54	65-72-71-71	279
Bryce MolderT27	70-68-67-70	275	2,979.00	Andrew JohnsonT54	70-69-69-71	279
Brenden PappasT27	70-69-65-71	275	2,979.00	Cameron PercyT54	67-71-71-70	279
Jim RutledgeT27	68-71-69-67	275	2,979.00	Brad FabelT59	68-71-68-73	280
Brian SmockT27	68-68-68-71	275	2,979.00	John MorseT59	67-72-70-71	280
Vance VeazeyT27	69-67-69-70	275	2,979.00	Andy SandersT61	71-65-75-70	281
Barry CheesmanT37	66-72-69-69	276	2,250.00	Mike StandlyT61	70-68-75-68	281
Robert Hamilton (Q)T37	70-67-66-73	276	2,250.00	D.J. Fiese (Q)T63	71-67-74-70	282
Matt Hendrix (Q)T37	70-69-68-69	276	2,250.00	Joel KribelT63	69-68-68-77	282
Martin LairdT37	70-65-71-70	276	2,250.00	Roger TambelliniT63	69-70-77-66	282
Spike McRoyT37	68-70-70-68	276	2,250.00	Jon RuskT66	69-67-71-76	283
Steven AlkerT42	67-72-69-69	277	1,774.29	Tyler WilliamsonT66	70-68-77-68	283
Michael Clark IIT42	68-70-69-70	277	1,774.29	Scott Sterling68	68-69-77-70	284
Brandt SnedekerT42	69-68-72-68	277	1,774.29	Brian Kortan69	70-68-80-72	290
Zoran ZorkicT42	66-71-70-70	277	1,774.29	(Q)=Open Qualifier; (S)=Sponsor Exe	mption; T=Tie	
Kevin DurkinT42	70-68-66-73	277	1,774.28			
Scott Gump T42	66-70-69-72	277	1.774.28			

The following players did not finish: (C=cut, W=withdrew, D=dis-

The following players did not finish: (C=cut, W=withdrew, D=disqualified)
C—140-Ryan Armour, Chris Couch, Kelly Gibson, Brian Henninger, Charley Hoffman, Keith Huber, Doug LaBelle II, James H. McLean, James Oh, Rick Price, Roland Thatcher, Ted Tryba, Chris Wollmann, 141-Aaron Barber, Shane Bertsch, Kris Blanks, Guy Boros, Brendon de Jonge, Ken Duke, Jason Enloe, Jason Hill, Gabriel Hjertstedt, Ewan Porter, Kyle Thompson, Camilo Villegas, Chad Wilfong, Garrett Willis, 142-Eric Axley, Jason Caron, Jason Dufner, Rick Fehr, Robin Freeman, Doug Garvood, Per-Ulrik Johansson, Fran Quinn, Jeff Quinney, Tom Scherrer, Chris Tidland, 143-Pat Bates, Jason Buha, GW Cable, Keoke Cotner, Jim Gallagher, Jr., Scott Gardiner, Dan Olsen, 144-Jeff Burns, Tom Carter, Nick Cassini, Patrick Christovich, Scott Dunlap, Mike Heinen, Kip Henley, Jeff Klauk, John Maginnes, Jon Mills, Deane Pappas, Dave Rummells, Tim Simpson, Mark Wurtz, 145-Jamie Broce, Erik Compton, Dave Cunningham, Jimmy Green, Eduardo Herrera, Kenny Knox, 146-Steve Haskins, Cliff Kresge, Jim McGovern, Steve Pleis, 147-Billy Harvey, Chris Kamin, 148-Keith Burdette, Bubba Dickerson, Keith Nolan, 149-Steven Bowditch, 150-Gary Hallberg, 151-Joe Affrunti, Jeremy Anderson, 152-Nolan Henke, 153-Kenneth Staton, 155-Keith Kail, 165-Trevor Dodds. W—Matt Weibring, Ken Green, 76-Todd Barranger, 75-Mike Springer. D—67-Boo Weekley.

TOURNAMENT HISTORY

Year	Winner	Score	Runner-up	Score	Location	Par/Yards
CHATTA	NOOGA CLASSIC					
2003	Jason Bohn	265	Kyle Thompson	266	Black Creek Club, Chattanooga,	TN72/7,044
CHATTA	NOOGA CLASSIC PRES	SENTED B	Y CUMMINGS COVE A	ND REAL	TY CENTER/GMAC	
2004	Justin Bolli	267	Chris Anderson Jason Wagner	268	Black Creek Club, Chattanooga,	TN72/7,044
2005	Jason Schultz*	266		266	Black Creek Club, Chattanooga,	TN72/7,024

Key: * = Playoff

72-Hole Record:

265, Jason Bohn, 2003 18-Hole Record:

62, Doug Barron, 2004

36-Hole Record:

130, Mathew Goggin, 2005

54-Hole Record:

198, Ryan Palmer, Kyle Thompson, 2003

LaSalle Bank Open [11th of 31 official events]





The Glen Club

Glenview, IL

June 9-12, 2005

Purse: \$750,000 Par: 36-35-71 Yards: 7,241

LEADERS: First Round—Scott Gutschewski shot a 6-under-par 65 to lead by one stroke over Ben Bates, Chris Couch and Robin Freeman. Second Round—Couch moved to 9-under 133, one stroke in front of Jess Daley. Deane Pappas, Brendon de Jonge and Charley Hoffman were two shots back. **Third Round**—Couch, at 11-under-par 202, was two strokes in front of Pappas and Jon Mills.

CUT: 77 players at even-par 142 from a field of 156 professionals.

PRO-AM: Play was suspended due to inclement weather. Prize money distributed equally to all play-

WEATHER: Partly cloudy, warm and humid Thursday. High of 88. Winds S at 10-15 mph. Partly cloudy Friday, with a high of 88. Winds S at 10-17 mph. Mostly sunny Saturday. High of 88. Winds SSW at 10-15 mph. Mostly cloudy and a bit cooler Sunday. High of 85. Winds S at 10-15 mph.

ORDER OF FINISH

Chris Couch1	66-67-69-67	269	\$135,000,00
Kevin DurkinT2	70-69-67-67	273	56,000.00
Paul GowT2	70-68-67-68	273	56,000.00
Mario TizianiT2	67-70-68-68	273	56,000.00
Mathew GogginT5	67-69-70-68	274	28,500.00
Camilo Villegas (S)T5	72-67-70-65	274	28,500.00
Steve LeBrun (Q)T7	68-70-67-70	275	24,187.50
Dicky PrideT7	72-68-69-66	275	24,187.50
Brendon de JongeT9	68-67-70-71	276	19,500.00
Mathias GronbergT9	68-70-69-69	276	19,500.00
Jon Mills T9	67-70-67-72	276	19,500.00
Jon MillsT9 Roger TambelliniT9	69-68-72-67	276	19,500.00
Joel KribelT13	67-70-70-70	277	14,062.50
Deane PappasT13	67-68-69-73	277	14,062,50
Jim RutledgeT13	70-70-75-62	277	14.062.50
Tom ScherrerT13	71-69-70-67	277	14,062,50
Ryan ArmourT17	70-70-72-66	278	10,150.00
Steven BowditchT17	70-72-68-68	278	10,150.00
Jason GoreT17	68-69-72-69	278	10,150.00
Charley HoffmanT17	69-66-72-71	278	10,150.00
Tripp IsenhourT17	71-71-72-64	278	10,150.00
Tripp IsenhourT17 Tim O'NealT17	70-69-71-68	278	10,150.00
Jess Dalev (S)T23	70-64-71-74	279	6,780.00
Jess Daley (S)	70-70-66-73	279	6,780.00
James H. Mclean T23	69-71-74-65	279	6.780.00

Wes Short, Jr	T23	69-69-72-69	279	\$6,780.00
Tim Wilkinson	T23	69-73-68-69	279	6,780.00
Rick Fehr	T28	70-71-71-68	280	5.014.29
Hideto Tanihara	T28	69-71-72-68	280	5.014.29
Chris Tidland		67-71-72-70	280	5.014.29
Bubba Watson		70-71-68-71	280	5.014.29
		68-74-70-68	280	5.014.28
Eric Axley	120 T20	67-75-70-68	280	5.014.28
Aaron Barber				
Kyle Thompson	128	70-66-69-75	280	5,014.28
David Branshaw		69-69-70-73	281	4,050.00
Jason Buha		69-71-70-71	281	4,050.00
Danny Ellis	T35	67-72-71-71	281	4,050.00
Mike Heinen		71-70-72-68	281	4,050.00
Johnson Wagner	T35	70-72-68-71	281	4,050.00
Rich Barcelo	T40	74-68-72-68	282	3,237.50
Ben Bates	T40	66-70-70-76	282	3,237.50
Greg Chalmers	T40	67-71-74-70	282	3,237.50
.loe Dalev	T40	70-72-68-72	282	3.237.50
Bryant MacKellar (Q)	T40	70-70-74-68	282	3.237.50
Dan Olsen	T40	73-66-70-73	282	3.237.50
Jaxon Brigman		70-72-69-72	283	2,657.82
Jason Caron		70-71-69-73	283	2.657.82
Jamie Broce (Q)		69-70-68-76	283	2,657.81
Scott Gutschewski	T46	65-71-69-78	283	
Chris Mallon	140 T46			2,657.81
Chris Nallen		72-68-74-69	283	2,657.81
Scott Petersen		72-68-66-77	283	2,657.81
Jason Schultz	146	70-69-73-71	283	2 657 81

10 19 19 19	Brent Schwarzrock T46 David Edwards T54 Jason Enloe T54 Robin Freeman T54 Ryan Hietala T54 Sean Pacetti T54	67-72-69-75 70-72-72-70 72-70-71-71 66-71-75-72 72-67-73-72 68-70-71-75	283 284 284 284 284 284	\$2,657.81 2,343.75 2,343.75 2,343.75 2,343.75 2,343.75
8	Ewan Porter (Q)T54	73-69-70-72	284	2,343.75
8	Grant WaiteT54	67-74-70-73	284	2,343.75
28	Tyler WilliamsonT54	68-73-71-72	284	2,343.75
10	Justin BolliT62	72-70-71-72	285	2,118.75
10	Jason DufnerT62	72-69-73-71	285	2,118.75
0	Per-Ulrik JohanssonT62	69-72-78-66	285	2,118.75
0	David Morland IVT62	71-71-69-74	285	2,118.75
10	Pete JordanT66	71-71-69-75	286	1,950.00
0	Craig LileT66	70-71-72-73	286	1,950.00
0	Jim McGovernT66	67-70-72-77	286	1,950.00
0	Bryce MolderT66	71-67-75-73	286	1,950.00
0	Willie WoodT66	68-73-75-70	286	1,950.00
0	Craig Carmichael71	72-70-66-79	287	1,837.50
0	Brad Fabel72	73-69-73-73	288	1,800.00
12	Kyle GalloT73	69-73-73-74	289	1,743.75
32	Donnie HammondT73	71-70-71-77	289	1,743.75
1	Jerry Smith	69-68-72-81	290	1,687.50
1	Boo Weekley76	72-68-74-77	291	1,650.00
31	Joel Edwards77	71-71-77-73	292	1,612.50
31	(Q)=Open Qualifier; (S)=Sponsor Exe	emption; T=Tie		

The following players did not finish: (C=cut, W=withdrew, D=dis-

The following players did not finish: (C=cut, W=withdrew, D=disqualified)
C—143-Chip Beck, John Elliott, Robert Garrigus, Jeff Gove, Nathan Green, Gabriel Hjertstedt, Brendan Jones, Brad Lardon, Michael Long, Bill Lunde, Iroy Matteson, Boyd Summerhays, Tjaart van der Walt, 144-Steven Alker, Jeremy Anderson, Ricky Barnes, Chad Collins, Scott Dunlap, Justin Hicks, Jeff Klauk, Cliff Kresge, Rob Rashell, B.J. Staten, Ied Tryba, Garrett Willis, 145-Joseph Alfieri, Paul Danielson, Matt Davidson, Ken Duke, Kim Felton, Kevin Gessino-Kraft, Scott Gump, Peter Karnis, Steve Larick, Rob McMillan, James Nitties, Casey Wittenberg, 146-Shane Bertsch, Bubba Dickerson, Bill Haas, Brian Smock, 1cott Sterling, Vance Veazey, Chris Wollmann, 147-Guy Boros, John Carlson, Doug Garwood, Kip Henley, Doug LaBelle II, Kevin Muncrief, Brandt Snedeker, Mike Troy, Matt Weibring, Zoran Zorkic, 148-Pat Bates, Gary Hallberg, Alan McLean, John E. Morgan, Jim Sobb, 149-Nick Cassini, Dave Christensen, Keoke Cotner, Keith Huber, Jeff Quinney, Euan Walters, 150-Scott Gardiner, Wayne Grady, Brian Kortan, Mike Sposa, 151-Rick Price, 152-Matt Bettencourt, Steve Pleis, 154-Andy Sanders, 155-Jeff Freeman, 156-Victor Schwamkrug, 158-Bret Guetz, 159-Jason Lee. W—72-Ken Green. D—Anthony Painter.

TOURNAMENT HISTORY

Year	Winner	Score	Runner-up	Score	Location	Par/Yards
LASALI	E BANK OPEN					
2002	Marco Dawson	276	Darron Stiles	279	Kemper Lakes GC, Long Grove, IL	72/7,217
2003	Andre Stolz	271	Tommy Tolles	273	The Glen Club, Glenview, IL	72/7,249
2004	Brendan Jones	268	D.A. Points	269	The Glen Club, Glenview, IL	71/7.219
2005					The Glen Club, Glenview, IL	
			Paul Gow		, , , , , , , , , , , , , , , , , , , ,	, ,
			Mario Tiziani			

72-Hole Record:

268, Brendan Jones, 2004

Tournament and Current Course 18-Hole

Record:

62, D. A. Points, 2004; Jim Rutledge, 2005

36-Hole Record:


132, D. A. Points, Mike Springer, 2004

54-Hole Record:

200, D. A. Points, Mark Wilson, 2004

Knoxville Open

Presented by Food City [12th of 31 official events]



Fox Den Country Club

Knoxville, TN

June 16-19, 2005

Purse: \$475,000 Par: 36-36—72 Yards: 7,110

LEADERS: First Round—Brent Schwarzrock and Jason Schultz fired 4-under-par 68s to move one shot in front of Bill Lunde, Brendon de Jonge, Kyle Thompson, Scott Weatherly and Shane Bertsch. **Second Round**—Bertsch moved to 5-under-par 139, one ahead of Tom Carter, Steven Alker, Jeff Freeman and de Jonge. **Third Round**—Troy Matteson and Kim Felton, at 8-under-par 208, held a one-stroke lead over David Peoples. Four players were two shots back.

CUT: 74 players at 2-over-par 146 from a field of 155 professionals and one amateur

PRO-AM: Matt Weibring, 50, \$500.

WEATHER: A mix of sun and clouds on Thursday. High of 82. Winds at 8-16 mph. Sunny on Friday. High of 80. Winds NW at 6-12 mph. Partly cloudy Saturday. High of 79. Winds NE at 4-9 mph. Partly cloudy Sunday. High of 82. Winds ENE at 4-9 mph.

ORDER OF FINISH

ORDER OF FINISH Kim Felton 1 David Peoples 2 Mathew Goggin 13 Jan Olsen 13 Dave Christensen 15 Scott Gardiner 15 Nathan Green 17 Wes Short, Jr. 17 Deane Pappas 9 Rich Barcelo 110 Shane Bertsch 110 Will MacKenzie 110 Troy Matteson 110 Steven Alker 115 Charley Hoffman 115 Charley Hoffman 115 David McKenzie 115 Geg Chalmers 119 Kenn Durkin 118	71-70-67-69 76-66-67-69 70-71-71-67 70-71-71-67 72-74-68-65 71-70-71-68 72-69-69-70 71-71-68-70 71-71-68-70 75-68-70-70 69-70-71-73 74-69-68-72 70-72-66-75 73-69-68-72 71-70-72-72 71-70-72-71 72-69-72-71 72-74-70-68	277 278 279 279 279 280 280 281 282 283 283 283 283 283 284 284 284 284 284 284 285	\$85,500.00 51,300.00 27,550.00 27,550.00 18,050.00 18,050.00 15,318.75 15,318.75 15,318.75 10,925.00 10,925.00 10,925.00 10,925.00 7,837.50 7,837.50 7,837.50 7,837.50 5,360.72	Bill Haas	74-68-72-71 73-71-72-70 74-70-73-69 75-69-66-76 72-73-69-72 74-72-70-71 71-71-69-76 70-74-69-72 72-74-69-72 74-72-71-70 72-74-70-72 69-76-74-69 71-75-71-70 73-73-73-76 72-74-70-72 69-76-74-69 71-75-71-71 73-73-73-76 72-74-70-72 74-72-72-71	285 286 286 286 286 286 287 287 287 287 287 288 288 288 288 288	\$5,360.71 3,530.84 3,530.83 3,530.83 3,530.83 3,530.83 3,530.83 3,530.83 2,802.50 2,802.50 2,802.50 2,802.50 2,802.50 2,802.50 2,802.50 2,185.00 2,185.00 2,185.00 2,185.00 2,185.00	Pat Bates	72-69-72-76 71-69-75-74 71-72-69-78 74-71-72-73 73-72-73-72 72-74-71-74 69-71-78-73 74-72-71-74 74-72-73-72 72-73-73-73 74-71-75-76 73-71-75-76 73-71-75-76 73-71-75-76 73-71-75-76 73-71-75-76 73-71-75-76 73-71-75-76 73-71-75-76	289 289 290 290 291 291 291 291 291 292 292 293 293 293 293 293 294 294 295	\$1,715.93 1,715.93 1,567.50 1,567.50 1,567.50 1,472.50 1,472.50 1,472.50 1,472.50 1,472.50 1,377.50 1,377.50 1,282.50 1,282.50 1,282.50 1,282.50 1,199.38 1,199.37 1,151.88
David McKenzieT15	72-74-70-68	284	7,837.50	Vance VeazeyT38	75-71-70-72	288	2,185.00	Keoke CotnerT69	73-73-75	294	1,199.37
Greg Chalmers 119 Kevin Durkin T19 Fran Quinn T19 Thomas Aiken (Q) T19 Tom Carter T19 Matt Gallant (Q) T19	74-71-73-67 74-69-73-69 70-72-74-69 75-69-71-70 70-70-73-72 74-70-70-71	285 285 285 285 285 285 285	5,360.72 5,360.72 5,360.72 5,360.71 5,360.71 5,360.71	Guy Boros 145 Jamie Broce 745 Brent Schwarzrock 745 Tjaart van der Walt 745 Camilo Villegas 745 Scott Weatherly 745	74-72-72-71 75-70-71-73 68-74-75-72 70-72-73-74 72-73-75-69 69-77-72-71	289 289 289 289 289 289	1,715.94 1,715.94 1,715.94 1,715.94 1,715.94	Matt Cannon (U) 171 Garrett Willis 771 Jason Allred 173 Scott Dunlap 773 (Q)=Open Qualifier; (S)=Sponsor Exe	72-74-74-75 76-70-75-75 73-73-80-70	295 295 296 296	1,151.88 1,151.87 1,104.38 1,104.37

The following players did not finish: (C=cut, W=withdrew, D=dis-

The following players did not finish: (C=cut, W=withdrew, D=disqualified)
C—147-Ryan Armour, Chad Collins, Tim Conley, Jeff Gove, Mike Heinen, Chris Kamin, Steve LeBrun, Scott Petersen, Andrew Pratt, Scott Sterling, Esteban Toledo, 148-Jason Caron, Barry Cheesman, Marco Dawson, Jason Dufine, Brad Fabel, Robert Garrigus, Keith Nolan, Dicky Pride, Jeff Quinney, Dave Rummells, Ted Tiyba, 149-Jeremy Anderson, Ben Bates, David Branshaw, Nick Cassini, Erik Compton, Jonathan Fricke, Kelly Gibson, Jason Hill, Martin Laird, Steve Larick, Michael Long, Bryce Molder, Anthony Painter, Stan Utley, Johnson Wagner, 150-Kevin Gessino-Kraft, Doug LaBelle II, Jason Larson, Craig Lile, David Morland IV, Sean Pacetti, Matt Weibring, 151-Gabriel Hjertstedt, Bradley Hughes, Greg Kraft, Brad Lardon, Dale Thorley, Grant Waite, 152-Ahmad Bateman, Jason Buha, Scott Gump, Andrew Johnson, Jeff Klauk, Joel Kribel, James H. McLean, Todd Rossetti, Tyler Williamson, Zoran Zorkic, 153-Mathias Gronberg, Billy Harvey, Tripp Isenhour, Cameron Percy, Ewan Porter, Thomas Smith (A), 154-Brian Henninger, Rob Hessing, 155-Doug Garwood, 156-Trevor Dodds, Keith Huber, 157-Mike Standly, 158-Steven Bowditch, Aaron Feyes, 159-Kip Henley, Tim Simpson, 162-Mike Donald, 163-Steve Runge. W—81-Jon Rusk, 80-Roger Tambellini, 75-Wayne Grady, D—Pete Jordan.

72-Hole Record:

Current Course 18-Hole Record:
64, Chris Smith, Don Reese, 2000; Heath Slocum, Sonny Skinner, Patrick Burke, 2001; Darron Stiles, 2002; Vaughn Taylor, 2003; Jason Buha, Jimmy Walker, 2004
Tournament 18-Hole Record:
63, Frank Conner, Jeff Coston, J.M. Cook, Tommy Tolles, 1991; Brian Henninger, 1992; Tim Conley, 1993; Rafael Alarcon, 1995; Deane Pappas, 1996; Craig Kanada, Gene Sauers. 1998

36-Hole Record: 128, Tim Conley, 1993 **54-Hole Record:**

194, Tim Conley, 1993

TOURNAMENT HISTORY

1001	NIVAIVIEIVI IIIS	oluni				
Year	Winner	Score	Runner-up	Score	Location	Par/Yards
BEN HO	GAN KNOXVILLE OPI	EN				
1990 1991	Jeff Maggert#* Frank Conner#	202 198	Greg Ladehoff Perry Arthur	202 199	Willow Creek CC, Knoxville Willow Creek CC, Knoxville	
1992	Brian Henninger#	200	Paul Goydos Curt Byrum Tom Shaw, Rick T	202	Willow Creek CC, Knoxville	, TN71/6,869
NIKE KI	NOXVILLE OPEN		TUITI STIAW, TILK I	ouu		
1993	Tim Conley	261	Jerry Haas Larry Silveira, Tor Greg Whisman	nmy Tolles	Willow Creek CC, Knoxville	, TN71/6,869
1994 1995 1996	Vic Wilk Tom Scherrer* Eric Johnson	275	Bill Murchison Mike Sposa Patrick Lee	275	Willow Creek CC, Knoxville Three Ridges GC, Knoxville Three Ridges GC, Knoxville	TN72/6,855
1997	Dave Rummells	271	Matt Peterson Matt Gogel Terry Price		Three Ridges GC, Knoxville	, TN72/7,035
1998 1999	Robin Freeman* Jeff Gove		Ryan Howison Marco Dawson Carl Paulson, Gle	278	Three Ridges GC, Knoxville, Fox Den CC, Knoxville, TN	, TN72/7,035 72/7,142
BUY.CO	M KNOXVILLE OPEN		odii i dalooli, dio	Tillatian		
2000	J.J. Henry	273	Tripp Isenhour Spike McRoy, Ger Chris Smith	274 ne Sauers	Fox Den CC, Knoxville, TN	72/7,142
2001	Heath Slocum	265	Keoke Cotner Joe Daley	271	Fox Den CC, Knoxville, TN	72/7,142
KNOXV	ILLE OPEN PRESENTE	D BY FOOD	CITY			
2002	Darron Stiles		Aaron Baddeley . Steve Ford		Fox Den CC, Knoxville, TN	
2003 2004	Vaughn Taylor* Hunter Haas*	268 275	Joe Ogilvie Shane Bertsch Justin Bolli	268 275	Fox Den CC, Knoxville, TN Fox Den CC, Knoxville, TN	72/7,142 72/7,142
2005	Kim Felton	277	David Peoples	278	Fox Den CC, Knoxville, TN	72/7,110
Kev: * = F	Playoff # = 54-hole tournam	ent				

Northeast Pennsylvania Classic [13th of 31 official events]





Glenmaura National **Golf Club**

Moosic, PA

June 23-26, 2005

Purse: \$450,000 Par: 35-36-71 Yards: 6,990

LEADERS: First Round—Greg Kraft, Matt Weibring and David Morland IV shared the lead at 6-under 65. Six players were one shot back. **Second Round**—Kraft was at 13-under 129 and led by five over Weibring. Ryan Armour was six back. **Third Round**—Kraft was at 16-under 197 and led by a Nationwide Tour-record seven strokes. Craig Bowden, Tim O'Neal, David Branshaw, Bubba Watson and Jeff Gove were tied for second.

CUT: 60 players at even-par 142 from a field of 156 professionals.

PRO-AM: Joe Daley, Craig Carmichael; 45, \$450

WEATHER: Mostly sunny Thursday. Winds WSW at 5-10 mph. High of 80. Partly cloudy Friday. Winds SW at 10-20 mph. High of 87. Partly cloudy Saturday Winds WSW at 6-14 mph. High of 92. Partly cloudy Sunday. Winds S at 5-10 mph. High of 94.

ORDER OF FINISH

UNDER OF FINISH			
Greg Kraft 1 Tim O'Neal 2 Bubba Watson 3 David Branshaw 74 Joe Daley T4 Rich Barcelo 6 Boug Garwood 7 Ryan Armour 78 Troy Matteson 78 Brandt Snedeker 78 Craig Bowden 711 Kich Felton 711 Kichard S. Johnson 714 Chris Tidland 714 Chris Tidland 714 Chris Tidland 714 Roger Tambellini 717 Jess Daley 717 Bubba Dickerson 717	65-64-68-70 67-71-66-65 66-71-67-66 69-68-67-88 71-69-66-66 68-72-66-67 66-74-66-67 68-70-67-70 70-69-65-72 70-68-69-69 70-72-68-70-68 70-72-68-70-68 70-72-68-70-68 70-72-68-70-68 70-72-68-70-68 70-72-68-70-68 71-66-68-73 68-71-73-66	267 269 270 272 272 273 274 275 275 276 276 277 277 277 277 277 278 278 278	\$81,000.00 48,600.00 30,600.00 19,800.00 19,800.00 15,075.00 13,050.00 13,050.00 10,350.00 10,350.00 10,350.00 8,100.00 8,100.00 8,100.00 5,888.58 5,888.57 5,888.57

Scott Gardiner T17 Jeff Gove T17 Jefn Gove T17 Johnson Wagner T17 Jaxon Brigman T24 Brendon de Jonge T24 Bryce Molder T24 Brendon de Jonge T24 Brendon de Jonge T24 Brendon de Jonge T24 Meichael Clark I T28 Keoke Cother T28 Nathan Green T28 Net Uderbing T28 Matt Weibring T28 Chad Collins T33 Stev Larick T33 Ned Michaels (Q) T33 Jay Delsing T37 Robert Floyd (S) T37 Steve Runge T37 Jim Rutledge T37 Stetban Tolledo T37	71-70-69-68 67-70-67-74 66-71-71-70 71-71-68-69 69-69-71-71 70-68-69-71-71 70-68-69-71 73-68-64-75 67-72-68-73 73-68-64-75 66-72-68-75 73-68-72-69 66-72-68-75 73-68-69-71 73-67-71-70 67-71-69-75 69-69-67-77 72-70-73-67 71-66-70-75 69-73-69-71	278 278 278 279 279 279 280 280 280 280 281 281 281 281 281 282 282 282 282 282	\$5,888.57 5,888.57 5,888.57 3,915.00 3,915.00 3,915.00 3,114.00 3,114.00 3,114.00 2,655.00 2,655.00 2,115.00 2,115.00 2,115.00 2,115.00 2,115.00

Vance Veazey. Camilo Villegas Justin Hicks (Q) Cliff Kresge Boo Weekley Kris Cox Cameron Percy Joseph Alfieri Dave Cunningham Steve Pate Javier Sanchez (Q) Jeff Freeman Steve LeBrun Craig Lile Jamie Broce Scott Dunlap Sean Pacetti Jason Caron (Q)=Open Qualifier; (S)=Spr	 71-68-69-74 70-72-69-71 69-72-74-68 73-69-68-73 74-65-71-73 72-69-73-70 70-72-72-70 66-73-77-69 67-70-75-73 72-70-67-77 71-71-70-75 71-71-70-75 71-71-73-73 71-71-77-71 69-73-75-73 69-73-75-76 68-71-78-79 mption; T= lie	282 282 283 283 284 284 285 285 286 287 288 288 290 290 291 296	\$2,115.00 2,115.00 1,710.00 1,710.00 1,710.00 1,608.75 1,563.75 1,563.75 1,563.75 1,462.50 1,462.50 1,462.50 1,462.50 1,462.50 1,462.50 1,462.50 1,462.50 1,462.50 1,462.50

The following players did not finish: (C=cut, W=withdrew, D=dis-

The following players did not finish: (C=cut, W=withdrew, D=disqualified)
C—143-Pat Bates, Jay Don Blake, Carl Desjardins, Jason Dufner, Robert Garrigus, Matthew Jones, Martin Laird, Casey Martin, Blaine McCallister, Mike Sposa, Scott Sterling, Ulrich Van Den Berg, Scott Weatherly, Chad Wilfong, 144-Jeremy Anderson, Eric Axley, Tom Carter, Dave Christensen, Chris Couch, Matt Gallant, Steve Haskins, Keith Huber, Chris Kamin, Brian Kortan, Tee McCabe, Spike McRoy, Jon Mills, Keith Nolan, Tom Scherrer, Warren Schutte, Dustin White, 145-Guy Boros, Barry Cheesman, Ryan Hietala, Andrew Johnson, Jom Morson, Jon Dillar, Dicky Pride, Fran Quinn, Ted Tryba, Willie Wood, 146-Shane Bertsch, Craig Carmichael, Todd Demsey, Will Moore, John Morse, Scott Parel, Rick Price, Kenneth Staton, 147-Robin Byrd, Richie Coughlan, Jason Enloe, Alan McLean, Dave Roberts, Mils Britton, Cleve Coldwater, Ryan Grant, Jason Hill, James Oh, Zoran Zorkic, 149-Thomas Aiken, Alex Aragon, Kenny Knox, Chris Nallen, Todd Rossetti, 150-Terry Hertzog, Doug LaBelle II, Anthony Painter, Mark Wurtz, 151-Emlyn Aubrey, Jason Buha, Phillippe Gasnier, 152-Adam Babb, David Gossett, Gary Hallberg, Alex Rodger, Andy Sanders, Tim Turpen, 153-Nolan Henke, Jon Rusk, Denis Watson, 154-Billy Harvey, Steve Pleis, 155-Ben Bates, 157-Ewan Porter, 158-Brett Jones, 159-Todd Barranger. W—Kelly Gibson.

TOURNAMENT HISTORY

Year	Winner	Score	Runner-up	Score	Location	Par/Yards
2000	M STEAMTOWN CL Jeff Hart Jason Hill	275	lan Leggatt Jonathan Byrd Matt Peterson			Moosic, PA70/6,933 Moosic, PA70/6,933
	EAST PENNSYLVAN					
2002	Gary Hallberg		Roger Tambellini			Moosic, PA71/6,990
2003	Blaine McCallister		Bill Glasson			Moosic, PA71/6,990
2004 2005	D.A. Points* Greg Kraft		James Driscoll Tim O'Neal			Moosic, PA71/6,990 Moosic, PA71/6,990

Kev: * = Playoff

1	72-Hole Record:
	265, Blaine McCallister, 2003
	18-Hole Record:
	61, Paul Gow, 2003
	36-Hole Record:
	129, Greg Kraft, 2005
	54-Hole Record:
	196, Blaine McCallister, 2003
1	

Lake Erie Charity Classic at Peek'n Peak Resort [14th of 31 official events]

\$81,000





71-67-65-71 274 (-14)

Peek'n Peak Resort (Upper Course)

Findley Lake, NY

June 30-July 3, 2005

Purse: \$450,000 Par: 36-36—72 Yards: 7,025

LEADERS: First Round—Mike Springer was at 6under 66 and led by one over Bill Lunde, Steve Larick, Bubba Dickerson, Brian Kortan, Scott Weatherly and Brandt Snedeker. **Second Round**—Dickerson was at 9-under 135 and led by two over Boo Weekley. Esteban Toledo, Weatherly, Tom Johnson and Jamie Broce were three back. **Third Round**—Toledo was at 13-under 203 and led by three over Scott Parel and Jeff Gove. Broce was five off the pace.

CUT: 69 players at 1-under-par 143 from a field of 156 professionals.

PRO-AM: Tom Scherrer, 52, \$500.

WEATHER: Mostly sunny skies Thursday. An isolated thunderstorm threatened in the late afternoon and forced play to be suspended at 4:35 pm. Play resumed at 6:55 p.m. Play was suspended due to darkness at 8:42 p.m., with 27 players still on the course. Winds SWW at 5-10 mph. High of 87. Partly cloudy Friday. Increasing winds, becoming WNW at 14-25 mph. High of 81. Partly to mostly sunny Saturday. Winds NE shifting to NW at 10-15 mph. High of 71. Sunny all day Sunday. Winds SSE at 5-15 mph. High of 80.

ORDER OF FINISH

Esteban Toledo 1 Jeff Gove 2 Jamie Broce 3 David McKenzie 4 Jon Mills 15 Scott Parel (Q) 15 Craig Lile 17 David Morland IV 17 Matt Weibring 17 Jason Gore 110 Steve Larick 110 Bubba Dickerson 112 Richard S. Johnson 112 Jim McGovern 112 Jason Dufner 117 Scott Petersen 117 Jerry Smith 117 Bon Weekley 117	71-67-65-71 70-70-66-70 68-70-70-69 72-68-70-68 72-68-70-68 73-70-71-65-73 69-72-71-68 69-72-69-70 70-71-69-70 68-73-68-72-71 68-74-70-72 71-67-75-69 72-70-68-71 71-71-67-74 71-67-72-68 72-68-72-71 71-68-72-68	274 276 277 278 279 280 280 280 281 281 282 282 282 282 282 283 283 283	\$81,000.00 48,600.00 21,600.00 21,600.00 17,100.00 14,025.00 14,025.00 11,700.00 11,700.00 8,820.00 8,820.00 8,820.00 6,525.00 6,525.00 6,525.00
10 00.10.101		201	5,010.00

Eric AxleyT24	71-70-70-74	285	\$3.816.00
Rick FehrT24	68-71-71-75	285	3.816.00
Cliff KresgeT24	71-70-72-72	285	3.816.00
Steve PateT24	74-65-72-74	285	3.816.00
Kyle ThompsonT24	69-72-72-72	285	3,816.00
Jay Don BlakeT29	71-72-66-77	286	2,988.00
Craig CarmichaelT29	70-73-71-72	286	2,988.00
Greg ChalmersT29	70-73-71-72	286	2.988.00
Bill HaasT29	72-70-73-71	286	2.988.00
Bubba WatsonT29	76-66-70-74	286	2.988.00
David BranshawT34	68-71-73-75	287	2.340.00
Brendon de JongeT34	73-69-72-73	287	2.340.00
David EdwardsT34	70-72-73-72	287	2,340.00
Nick Flanagan (Q)T34	72-71-71-73	287	2,340.00
Charley HoffmanT34	71-72-71-73	287	2,340.00
Brian KortanT34	67-74-72-74	287	2,340.00
Bill LundeT34	67-74-72-74	287	2,340.00
Troy MattesonT34	73-70-70-74	287	2,340.00
Jason SchultzT34	74-69-73-71	287	2,340.00
Nick CassiniT43	70-73-71-74	288	1,669.50
Joe DaleyT43	69-72-76-71	288	1,669.50
Kevin DurkinT43	70-73-74-71	288	1,669.50
Jeff FreemanT43	72-69-72-75	288	1,669.50
Scott GardinerT43	72-71-68-77	288	1,669.50
Nathan GreenT43	69-72-72-75	288	1,669.50

Mike Heinen Anthony Painter Kenneth Staton Scott Weatherly Jimmy Green (S) Ryan Hietala Kevin Johnson Brandt Snedeker Martin Laird Joseph Affieri Kenny Knox Jeremy Anderson Mike Springer Tyler Williamson Jeff Klauk Euan Walters Ryan Armour Andrew Johnson Phillippe Gasnier (Q) Doug Garwood Chris Nallen (Q=Oben Qualifier; (S)=Sp		68-74-73-73 73-70-72-73 72-71-75-70 67-71-76-74 72-68-73-76 71-69-74-75 71-72-70-76 67-74-74-74 74-69-75-72 68-74-77-73 66-75-76-75 71-71-76-74 70-72-74-78 70-71-76-77 77-66-79-76 79-79-71	288 288 288 288 289 289 290 291 291 291 292 292 292 293 293 294 294 295 297 298	\$1,669.50 1,669.50 1,669.50 1,673.75 1,473.75 1,473.75 1,473.75 1,383.75 1,387.50 1,327.50 1,327.50 1,227.52 1,271.25 1,271.25 1,271.25 1,272.62 1,172.00 1,147.50
(d)=oben digiller, (s)=sb	UIISUI EXE	://puo//, /=//e		

The following players did not finish: (C=cut, W=withdrew, D=dis-

Ine following players did not finish: (2-cut, W-withdrew, D-disqualified)
C—144-Guy Boros, Jason Buha, Tom Carter, Barry Cheesman, Gary Hallberg, Tim O'Neal, James Oh, Steve Pleis, Sonny Skinner, Mike Sposa, Grant Wafte, Tim Wilkinson, Chris Wollmann, 145-Pat Bates, Shane Bertsch, Jaxon Brigman, Keoke Cotner, Richie Coughlan, Robert Garrigus, Kevin Gessino-Kraft, Billy Harvey, Blaine McCallister, Will Moore, Keith Nolan, Dicky Pride, Fran Quinn, Jeff Quinney, Jim Rutledge, Stan Utley, Zoran Zorkic, 146-Aaron Barber, Ben Bates, Todd Demsey, Garrett Jenkinson, John E. Morgan, Jon Rusk, Garrett Willis, 147-Andrew Barnes, Chad Collins, Ken Duke, Keith Huber, Steve LeBrun, John Morse, Sean Pacetti, Steve Runge, Andy Sanders, Brent Schwarzrock, Scott Sterling, Johnson Wagner, 148-Kris Cox, Jess Daley, Trevor Dodds, Scott Dunlap, Steve Haskins, Gabriel Hjertstedt, Garth Mulroy, Dan Olsen, Matt Seppanen, 149-Jeff Burns, Jason Hill, Tripp Isenhour, Alan McLean, 150-Erik Gompton, Erik Herberth, Chris Kamin, Erik Lundblad, Andrew Medley, Ewan Porter, Dave Rummells, Brian Smock, 151-Jason Caron, Dave Cunningham, Joseph Summerhays, 152-David Faught, Daniel Fox, 153-Kip Henley, Cameron Percy, Todd Rossetti, 154-Dave Stockton, Jr., Mark Wurtz, 155-Doug Ferris, Nolan Henke, Alex Rodger, Kirk Stauffer, 156-Denis Watson, 171-Joe Bock. W—73-Willie Wood.

TOURNAMENT HISTORY

Year	Winner	Score	Runner-up	Score	Location	Par/Yards
LAKE ER	RIE CHARITY CLASSIC	AT PEEK'N	I PEAK RESORT			
2002	Patrick Moore	275	Hunter Haas	276	Peek'n Peak Resort, Findley Lake, NY	71/6,883
2003	Guy Boros	275	Chris Couch	276	Peek'n Peak Resort, Findley Lake, NY	72/6,978
	·		Bob Heintz		•	
2004	Kevin Stadler*	279		279	Peek'n Peak Resort, Findley Lake, NY	72/7,025
			Bubba Watson			
2005	Esteban Toledo	274	Jeff Gove	276	Peek'n Peak Resort, Findley Lake, NY	72/7,025

Kev: * = Playoff

72-Hole Record:

274, Esteban Toledo, 2005

18-Hole Record:

64, Greg Gregory, 2002; Michael Allen, 2003; Gavin Coles, Jeff Quinney, 2004

36-Hole Record:

134, Omar Uresti, 2002; Stan Utley, 2003

54-Hole Record:

200, Stan Utley, 2003

National Mining Association Pete Dye Classic [15th of 31 official events]

\$108,000



Pete Dye Golf Club

Bridgeport, WV

July 7-10, 2005

Purse: \$600,000 Par: 36-36—72 Yards: 7,309

LEADERS: First Round—Aaron Barber fired an 8under-par 64 to take a one-shot lead over Kris Cox. **Second Round**—Todd Demsey, Dan Olsen, Cliff Kresge, Johnson Wagner and Jason Gore moved to 9-under-par 135. Four players were one shot back. **Third Round**—Olsen moved to 14-under-par 202, one stroke in front of Gore and Kim Felton.

CUT: 71 players at 1-under-par 143 from a field of 156 professionals.

PRO-AM: Cliff Kresge, Trevor Dodds, Tim O'Neal, 48, \$417 each.

WEATHER: Dense fog delayed the start of play for one hour Thursday. Cloudy skies throughout the day with afternoon showers. High of 79. Winds SE at 5-8 mph. Mostly cloudy Friday. High of 81. Winds WSW at 3-10 mph. Fog forced a delay of 1:15 to the start of the round. Mostly sunny the rest of the day. High of 84. Winds WNW at 5-9 mph. Sunny and warm Sunday. High of 90. Winds NNE at 3-8 mph.

ORDER OF FINISH

Winner: JASON GORE

69-66-68-68 271 (-17)

Dicky Pride T17 68-71-70-69 278 8,700.00 Kris Blanks T21 70-72-67-70 279 6,240.00 David McKenzie T21 68-72-73-66 279 6,240.00 Todd Pinneo T21 72-70-71-66 279 6,240.00
--

Fran Quinn	T21	68-74-67-70	279	\$6,240.00
Scott Weatherly	T21	67-74-67-71	279	6.240.00
Jason Dufner		69-69-71-71	280	4.371.43
Jeff Freeman		69-72-70-69	280	4,371.43
Brian Henninger		70-72-69-69	280	4,371.43
Rick Price	T26	71-68-71-70	280	4.371.43
Jim Rutledge		69-72-69-70	280	4.371.43
Chris Tidland	T26	68-71-71-70	280	4,371,43
Brad Fabel		70-70-69-71	280	4.371.42
Jason Buha		68-73-72-68	281	3.540.00
Jason Caron		72-70-68-71	281	3,540.00
Scott Gardiner		68-73-73-67	281	3.540.00
Camilo Villegas		70-69-72-70	281	3.540.00
Jeff Quinney		68-69-74-71	282	3.180.00
Johnson Wagner	T37	68-67-75-72	282	3.180.00
Brendon de Jonge	T39	70-73-70-70	283	2.880.00
Todd Demsey	T39	67-68-74-74	283	2,880.00
David Faught (Q)	T39	71-70-72-70	283	2.880.00
Jay Don Blake	T42	69-72-69-74	284	2,475.00
Rick Fehr	T42	71-72-69-72	284	2,475.00
Jason Schultz		70-70-72-72	284	2,475.00
Brent Schwarzrock	T42	70-73-72-69	284	2,475.00
Pat Bates	T46	69-73-73-70	285	2,220.00
Steve Larick	T46	72-70-73-70	285	2,220.00
Steve Pleis		72-71-70-72	285	2,220.00

00	Barry CheesmanT49	69-70-76-71	286	\$2,055.00
00	Keoke CotnerT49	69-73-68-76	286	2,055.00
43	Brian KortanT49	67-74-72-73	286	2.055.00
43	David Morland IVT49	74-68-72-72	286	2.055.00
43	Steve RungeT49	69-74-72-71	286	2.055.00
43	Vance VeazeyT49	74-69-70-73	286	2.055.00
43	Ricky Barnes (S)T55	71-72-69-75	287	1.935.00
43	Chad CollinsT55	70-71-71-75	287	1.935.00
42	Jeff BurnsT57	72-69-77-70	288	1,845.00
ÖÖ	Daniel Fox (Q)T57	70-73-72-73	288	1,845.00
00	Martin LairdT57	68-72-73-75	288	1.845.00
00	Deane PappasT57	69-74-73-72	288	1.845.00
00	Ryan ArmourT61	67-71-73-78	289	1.740.00
00	Gabriel HjertstedtT61	75-68-74-72	289	1,740.00
00	Kyle ThompsonT61	66-70-73-80	289	1.740.00
00	Bill Lunde64	71-71-72-76	290	1,680.00
00	Chris Kamin	68-74-76-73	291	1.650.00
00	Ben BatesT66	70-70-78-74	292	1,605.00
00	Jason EnloeT66	69-73-72-78	292	1,605.00
00	Steven Bowditch68	67-76-73-78	294	1,560.00
00			295	
	Jeremy Anderson69	71-71-73-80		1,530.00
00	Brad Westfall70	74-67-78-80	299	1,500.00
00	(Q)=Open Qualifier; (S)=Sponsor Ex	emption; I=116		

The following players did not finish: (C=cut, W=withdrew, D=dis-

The following players did not finish: (C=cut, W=withdrew, D=disqualified)

C—144-Eric Axley, Shane Bertsch, Matt Bettencourt, Jaxon Brigman, Craig Carmichael, Greg Chalmers, Keith Huber, Chris Nallen, Alex Rodger, Tim Simpson, Jerry Smith, 145-Joseph Alfieri, Steven Alker, Mike Austin, Jess Daley, Mathew Goggin, Kenny Knox, Craig Lile, Alan McLean, John Morse, Cameron Percy, Sonny Skinner, Brandt Snedeker, 146-Dave Christensen, Kevin Durkin, Jason Hartwick, Charley Hoffman, Tom Johnson, Casey Martin, Jon Rusk, Brian Shedker, 146-Dave Christensen, Kevin Durkin, Jason Hartwick, Charley Hoffman, Tom Johnson, Casey Martin, Jon Rusk, Brian Hietala, Jeff Klauk, Jon Mills, Scott Parel, Kevin Shields, Tim Wilkinson, Tyler Williamson, Chris Wollmann, 148-Alex Aragon, Richie Coughlan, Dave Cunningham, Dave Rummells, Casey Wittenberg, 149-Chris Downes, Billy Harvey, Nolan Henke, Tim O'Neal, Scott Petersen, Mark Wurtz, Zoran Zorkic, 150-Jonathan Clark, Doug Garwood, Gary Hallberg, Kip Henley, Grover Justice, William Link IV, James Oh, 151-Robert Garrigus, Andrew Johnson, Chris Mundorf, Scott Sterling, Dustin White, Mike Woodcock, 133-Erik Herberth, 154-Will Moore, 155-Kenneth Staton, 156-Hank Smith, 157-Craig Berner, Steve Voinovich, 158-Anthon Painter, 159-Jeff Koski, 160-Todd Barranger, 165-Todd Rossetti, 174-Brad Votaw. W—30-Andy Sanders, Ewan Porter, Sean Pacetti, Steve Haskins, 78-Scott Dunlap, 75-Boo Weekley, 216-Jason Hill.

TOURNAMENT HISTORY

Year	Winner	Score	Runner-up	Score	Location	Par/Yards
PETE DY	E WEST VIRGINIA CLA	ASSIC PRE	SENTED BY NATIONA	L MINING	ASSOCIATION	
2004	D.A. Points	265	Nick Cassini	270	Pete Dye GC, Bridgeport, WV	72/7,248
	AL MINING ASSOCIAT					
2005	Jason Gore	271	Doug LaBelle II	272	Pete Dye GC, Bridgeport, WV	72/7,309

72-Hole Record: 265, D.A. Points, 2004 18-Hole Record: 62, D.A. Points, 2004 36-Hole Record: 127, D.A. Points, 2004 54-Hole Record: 195, D.A. Points, 2004

Scholarship America Showdown [16th of 31 official events]





Troy Burne Golf Club

Hudson, WI

July 14-17, 2005

Purse: \$525,000 Par: 36-34-70 Yards: 7,003

LEADERS: First Round—Brandt Snedeker shot a 7-under-par 63 and led by one over Brendon de Jonge, Jerry Smith and Charley Hoffman. **Second** Round—Steve LeBrun shot a course record 9under 61 to move to 14-under 126 and led by four over Steven Bowditch and Chad Wilfong. Third Round—Jason Gore was at 11-under 199 and led by one over Jason Dufner and by two over LeBrun.

CUT: 65 players at 1-over-par 141 from a field of 154 professionals.

PRO-AM: Matt Weibring, Jeff Gove, 46, \$450 each.

WEATHER: Mostly sunny to partly cloudy all week. High temperatures increased from 92 on Thursday to 97 Saturday and Sunday. East winds Thursday at 5-10 mph. SW winds Friday at 5-10 mph. SSW winds Saturday at 10-15 mph. SW winds at 20-30 mph and gusts to 40 mph Sunday.

ORDER OF FINISH

ORDER OF FINISH Jason Gore 1 Bill Haas 2 Matt Bettencourt .73 Jason Dufner .73 Jason Bufner .73 Jason Alley .76 Steve LeBrun .76 Steve LeBrun .76 Tidland .76	67-68-64-67 71-65-67-67 70-69-66-69 65-69-66-74 65-68-70-71 66-71-73-65 65-61-75-74 71-67-69-68	266 270 274 274 274 275 275 275	\$94,500.00 56,700.00 27,300.00 27,300.00 27,300.00 17,587.50 17,587.50	Kevin Durkin T21 Bryce Molder T21 Jerry Smith T21 Camilo Villegas T21 Jeff Burns T26 Greg Kraft T26 Joel Kribel T26 Scott Weatherly T26 Zoran Zorkic T26 Dave Christensen T31	69-70-68-72 69-68-72-70 64-69-70-76 69-69-67-74 74-67-68-71 67-70-69-74 72-68-72-68 70-69-73-68 70-69-75-66 66-71-73-71	279 279 279 279 280 280 280 280 280 280 281	\$5,460.00 5,460.00 5,460.00 5,460.00 3,990.00 3,990.00 3,990.00 3,990.00 3,990.00 3,150.00	Scott Dunlap T38 Rick Fehr T38 Doug Garwood T38 Jason Schultz T38 Roger Tambellini T38 Rick Price T50 Fran Quinn T50 Tim Simpson T50 Aaron Barber T53 Patrick Damron T53	70-67-72-73 72-69-71-70 66-75-69-72 66-69-69-78 69-69-71-73 72-68-71-72 67-71-74-71 66-67-69-81 70-67-77-70 71-67-71-75	282 282 282 282 282 283 283 283 284 284	\$2,220.31 2,220.31 2,220.31 2,220.31 2,220.31 1,811.25 1,811.25 1,680.00 1,680.00
Steven BowditchT9	65-65-74-72	276	13,650.00	Ryan HowisonT31	67-72-68-74	281	3,150.00	Brendon de JongeT53	64-71-73-76	284	1,680.00
Charley HoffmanT9 Andy Morse (Q)T9	64-70-75-67 72-64-68-72	276 276	13,650.00 13,650.00	Tripp IsenhourT31 John Merrick (Q)T31	71-70-72-68 68-66-76-71	281 281	3,150.00 3,150.00	David Faught (Q)	71-69-70-74 67-73-73-71	284 284	1,680.00 1,680.00
Dicky PrideT9 Shane Bertsch	70-68-68-70 70-68-68-71	276 277	13,650.00 9,555.00	Keith Nolan (S)	68-70-71-72 67-70-75-69	281 281	3,150.00 3,150.00	Alex Rodger	72-68-75-69 70-67-77-70	284 284	1,680.00 1,680.00
Anthony Painter	65-68-71-73 63-71-70-73	277 277	9,555.00 9,555.00	Chris Wollmann	71-70-68-72 72-69-73-68	281 282	3,150.00 2,220.32	Brock Mackenzie (S)	71-70-75-69 71-69-75-70	285 285	1,561.88 1,561.87
Peter Tomasulo (Q)	67-68-69-73 67-63-73-74	277 277	9,555.00 9,555.00	Nick Cassini	72-69-71-70 68-73-74-67	282 282 282	2,220.32 2,220.32 2,220.31	Simon Nash (Š)	69-68-74-75 69-65-73-79	286 286 287	1,509.38 1,509.37 1,470.00
Deane Pappas T18 Scott Petersen T18	69-69-70-70 69-72-71-66	278 278	7,350.00 7,350.00	Alex Aragon	70-68-71-73 72-66-68-76	282 282 282	2,220.31 2,220.31 2,220.31	Keoke Cotner64 Bruce McDonald (Q)65 (Q)=Open Qualifier; (S)=Sponsor Exe	71-67-73-76 70-70-74-74	288	1,443.75
Vance VeazeyT18 Steven AlkerT21	72-67-70-69 69-70-66-74	278 279	7,350.00 5,460.00	Ryan Dillon (Q)T38	69-70-72-71 69-67-74-72	282	2,220.31	(u)=open qualifier, (s)=sponsor exe	empuon, r=ne		

The following players did not finish: (C=cut, W=withdrew, D=dis-

The following players did not finish: (C=cut, W=withdrew, D=disqualified)
C—142-Joseph Alfieri, Jamie Broce, Joe Daley, Doug LaBelle II, Dan Olsen, Kyle Thompson, 143-Greg Bruckner, Carl Desjardins, Kevin Gessino-Kraft, Nick Jones, Steve Larick, Casey Martin, James Oh, Sonny Skinner, Brian Smock, Kenneth Staton, 144-Jason Buha, Jason Caron, Barry Cheesman, Jason Enloe, Mathew Goggin, Martin Laird, Will Moore, John Busk, Johnson Wagner, 145-Don Berry, Tom Carter, Steve Friesen, Jeff Gove, Brian Henninger, Pete Jordan, Jeff Klauk, Bill Lunde, John Mallinger, Payton Osborn, Todd Pinneo, Todd Rossetti, Joseph Summerhays, Tim Turpen, Tim Wilkinson, Tyler Williamson, 146-Craig Carmichael, Richie Coughlan, Bubba Dickerson, Steve Ford, Ian Hessels, Matthew Jones, Bryant Odom, Cott Parel, Warren Schutte, Mark Wurtz, 147-Jeremy Anderson, Chad Collins, Jess Daley, Kevin Streelman, 148-Todd Barranger, David Branshaw, Greg Chalmers, P.J. Cowan, Jimmy Green, Gary Hallberg, Nolan Henke, Justin Hicks, Andrew Johnson, Chris Kamin, Brian Kortan, Alan McLean, 149-Emlyn Aubrey, Chip Beck, Todd Demsey, Kevin Johnson, Sean Pacetti, Steve Runge, Dustin White, 150-Bobby Kalinowski, Ewan Porter, 151-Cliff Kresge, 153-Dave Cunningham, 154-Todd Gleaton, 157-Adam Guili, Chris Peterson, 158-David Gossett, 160-Dave Gunderson. W—Rob McKelvey, 83-Billy Harvey, 78-Denis Watson, 75-Sam Randolph. D—Ben Bates, 77-Stiles Mitchell.

TOURNAMENT HISTORY

Year	Winner	Score	Runner-up	Score	Location	Par/Yards
SCHOLAI	RSHIP AMERICA SHOV	NDOWN				
2004	Kevin Stadler*	269	Mathew Goggin Kyle Thompson Chris Tidland	269	Troy Burne GC, Hudson, WI	70/7,003
2005	Jason Gore	266		270	Troy Burne GC, Hudson, WI	70/7,003

Kev: * = Playoff

72-Hole Record: 266, Jason Gore, 2005 18-Hole Record: 61, Steve LeBrun, 2005 36-Hole Record: 126, Steve LeBrun, 2005 54-Hole Record: 199, Jason Gore, 2005

Canadian PGA Championship

Presented by MasterCard [17th of 31 official events]





Whistle Bear Golf Club

Cambridge, Ontario, Canada

July 21-24, 2005

Purse: \$450,000 Par: 36-36—72 Yards: 7,702

LEADERS: First Round—Matt Bettencourt fired a course-record, 9-under-par 63 and led by two over Doug LaBelle and Jason Buha. Rick Price, Bryce Molder and Kenny Knox were three back. Second Round—Kevin Johnson was at 12-under and led Tom Johnson by one. Jon Mills and Price were three off the lead. Third Round - Mills was at 18under and led Kevin Johnson by four shots.

CUT: 65 players at 1-over-par 141 from a field of 154 professionals.

PRO-AM: P. J. Cowan, Jon Mills, Emlyn Aubrey, Steven Bowditch, Carl Desjardins, 47, \$360 each.

WEATHER: Partly cloudy Thursday. Winds SSW at 5-10 mph. High of 89. Early morning scattered showers Friday, otherwise partly cloudy. Winds WNW at 6-12 mph. High of 84. Mostly sunny Saturday. Winds NW at 5-10 mph. High of 82. Mostly cloudy all day Sunday, with late-morning and afternoon showers. Threatening conditions in the area forced the suspension of play twice, from 11:23 a.m. to 1:15 p.m. and again from 3:02 p.m. to 4:30 p.m. Winds SSW at 8-16 mph. High of 80.

ORDER OF FINISH

ORDER OF FINISH Jon Mills 1 Ken Duke 2 Nick Cassini T3 Erik Compton T3 Kevin Johnson 5 Doug LaBelle II T6 Jerry Smith T6 Carl Desjardins T8 Tom Scherrer T8 Kenneth Staton T8 Greg Chalmers T11 Kevin Durkin T11 John Mallinger (Q) T11 Bick Price T11 Lick Axley T15 Jason Buha T15 Dave Christensen T15 Down Christensen T15 Bill Haas T15 Tom Johnson T15 Cliff Kresge T15 Jim McGoverm T15	68-67-63-71 69-67-68-68 72-68-67-67 71-66-69-68 68-72-68-67-71 67-71-72-67 68-72-71 68-72-71 68-72-71 69-73-71 68-72-71 69-73-71 68-72-71 68-72-71 68-72-71 68-72-71 68-72-71 68-72-71 68-72-71 68-72-71 68-72-71 70-70-67-73 70-70-67-73 70-70-67-73	269 272 274 274 276 277 277 278 278 279 279 279 280 280 280 280 280 280 280 280 280 280	\$81,000.00 48,600.00 26,100.00 26,100.00 18,000.00 18,000.00 13,050.00 13,050.00 13,050.00 13,050.00 13,050.00 13,050.00 6,129.00	Jon Rusk T25 Ricky Barnes (S) T27 Kris Blanks T27 Jaime Gomez T27 Jaime Gomez T27 Joel Kribel T27 Bubba Watson T27 Matt Bettencourt T33 Steve Haskins T33 Mike Mezei (S) T33 Byant Odom T33 Ahmad Bateman (S) T37 Steven Bowditch T37 Patrick Damron T37 Kenny Knox T37 Kenny Knox T37 Jeff Oulnney T37 Jeff Quinney T37 Aaron Barber T45 Jom Carter T45 Brian Henninger T45 Justin Hicks T45 Justin Hicks T45 Jeff Gallagher T45	67-71-71-72 73-67-71-71 72-69-70-71 71-71-69-71 69-73-68-71 69-73-68 67-72-70-71 63-74-71-75 73-69-73-68 72-70-69-72 70-71-68-73 71-70-73 70-68-73-73 68-73-73 71-71-71 73-68-70-74 73-68-70-74 73-68-70-74 73-68-70-71	281 282 282 282 282 282 283 283 283 283 284 284 284 284 284 284 284 285 285 285 285	\$3,870.00 3,195.00 3,195.00 3,195.00 3,195.00 3,195.00 3,195.00 2,655.00 2,655.00 2,655.00 2,115.00
Jim McGovernT15 Bryce MolderT15		280 280		Jeff GallagherT45 Adam Short (S)T45	70-72-68-75 74-68-68-75	285 285	1,625.62 1,625.62
P.H. Horgan IIIT25	70-70-71-70	281	3,870.00	Chris WollmannT45	69-71-70-75	285	1,625.62

\$3,870.00 3,195.00 3,195.00 3,195.00 3,195.00 3,195.00 3,195.00 2,655.00 2,655.00 2,655.00 2,115.00	Robin Byrd	73-69-71-73 70-67-75-74 70-72-72-72 70-72-69-75 68-74-70-74 71-70-68-77 70-72-71-74 75-66-71-75 70-71-70-76 71-70-74-72 68-71-74-75 69-70-72-78 70-72-72-75 70-71-72-76 69-71-72-76 70-71-72-76 70-71-72-76 70-71-72-76 70-71-72-76 70-71-72-76 70-71-72-76 71-72-76 70-71-72-76 70-71-72-76 71-71-71-71 71-71-71-71 71-71-71-71	286 286 286 286 286 287 287 287 287 287 289 299 299 290 290 291 291 291 292 292 295	\$1,451.25 1,451.25 1,451.25 1,451.25 1,451.25 1,451.25 1,327.50 1,327.50 1,327.50 1,327.50 1,203.75
1,625.62	(Q)=Open Qualifier; (S)=Sponsor Exe		200	370.73

The following players did not finish: (C=cut, W=withdrew, D=dis-

qualified) **C—143-**Lee Curry, Jeff Freeman, Eduardo Herrera, Ryan Hietala, Brian C—143-Lee Curry, Jeff Freeman, Eduardo Herrera, Ryan Hietala, Brian Kortan, John Morse, Sonny Skinner, Esteban Toledo, Chris Wall, 144-Greg Bruckner, Ashley Chinner, Bubba Dickerson, Trevor Dodds, Brian McCann, David McKenzie, John Merrick, Ewan Porter, Scott Sterling, 145-Joseph Alfieri, Guy Boros, Steve Collins, Tim Conley, Jason Enloe, Billy Harvey, Bradley Heaven, Philip Jonas, David Morland IV, Payton Osborn, Warren Schutte, Bill Walsh, Jr., Denis Watson, 146-Jimmy Green, Greg Hiller, Danny King, Matt McQuillian, Colin Murray, Bret Parker, Matt Weibring, Casey Wittenberg, 147-Dave Cunningham, Jeff Klauk, Stiles Mitchell, Todd Pinneo, 148-Emlyn Aubrey, Jim Benepe, Jay Don Blake, Jaxon Brigman, Ian Doig, David Mathis, Anthony Painter, Alex Rodger, Tim Turpen, 149-Alex Aragon, Lucas Bates, Steve Ford, David Lea, 150-Bill Britton, Gary Hallberg, Casey Martin, Dan Olsen, Todd Rossetti, Mike Woodcock, 151-Chris Barber, Dean Brown, Rob Douglas, Dan Halldorson, 152-Alan McLean, 153-Ron Kenesky, David Wettlaufer, 156-Todd Barranger, David Scinocca. W—Scott Gump, 213-Steven Alker. Gump, 213-Steven Alker

72-Hole Record:

268. Arron Oberholser, 2002

Current Course 18-Hole Record:

63, Matt Bettencourt, Jon Mills, 2005

18-Hole Record:

62, Don Reese, Arron Oberholser, 2002

36-Hole Record:

130, Don Reese, 2002

54-Hole Record:

198, Jon Mills, 2005

TOURNAMENT HISTORY


Year	Winner	Score	Runner-up	Score	Location	Par/Yards
SAMSU	NG CANADIAN PGA	CHAMPION	NSHIP			
2001	Richard Zokol	271	Gary Hallberg	274	DiamondBack GC, Richmond Hill, Ontario, Canada	72/7,079
2002	Arron Oberholser	268	Doug Barron	270		71/7,067
SAMSU	NG CANADIAN PGA	CHAMPION	ISHIP PRESENTED	BY MASTER	CARD	
2003	Tom Carter*	275	Jason Bohn	275	DiamondBack GC,Richmond Hill, Ontario, Canada	71/7,067
2004	Charles Warren	269	Doug Barron Dave Christenser			72/7,322
CANAD	IAN PGA CHAMPIONS	SHIP PRES	ENTED BY MASTE	RCARD	5	
2005	Jon Mills	269	Ken Duke	272	Whistle Bear GC,Cambridge, Ontario, Canada	72/7,702

Key: * = Playoff

\$1,888.13

Preferred Health Systems Wichita Open Presented by Cox Communications [18th of 31 official events]





Crestview Country Club

Wichita, KS

July 28-31, 2005

Purse: \$475,000 Par: 35-36-71 Yards: 6,886

LEADERS: First Round—Deane Pappas recorded a 9-under-par 62 to take a one-shot lead over Tom Scherrer. Second Round—Kevin Durkin moved to 11-under-par 131, two shots clear of Pappas, Scherrer, Jeremy Anderson, Jason Schultz, Charley Hoffman and Erik Compton. Third Round—Couch and Hoffman, at 13-under-par 200, held a one-stroke advantage over Fran Quinn and John Mallinger.

Chris WollmannT18 69-70-66-69 274

CUT: 65 players at 3-under-par 139 from a field of 156 professionals.

PRO-AM: Charley Hoffman, 112, \$500.

WEATHER: Sunny, with light winds and belowaverage temperatures Thursday. Winds light and variable ESE at 7-10 mph. High of 87. Sunny the remaining three days. Highs in the lower 90s. Winds SSE at 8-16 mph on Friday and Saturday, picking up to SSE at 15-25 mph Sunday.

..T43 68-69-74-68 279

ORDER OF FINISH

Olibell of Thillott				Ben BatesT22	68-71-67-69	275	4,116.67	Barry CheesmanT43	68-68-72-71	279	1,888.12
Won with a birdie-4 on the first p	layoff hole			Jamie BroceT22	66-69-72-68	275	4,116.67	Kellý Sellers (Q)T43	70-67-70-72	279	1,888.12
Joe Daley1	71-67-65-65	268	\$85,500.00	Brendon de JongeT22	68-69-70-68	275	4,116.67	P.H. Horgan IIIT47	68-71-70-71	280	1,717.92
Shane Bertsch2	65-71-67-65	268	51,300.00	Nathan GreenT22	73-66-69-67	275	4,116.67	Troy MattesonT47	66-72-72-70	280	1,717.92
Mathew Goggin3	68-68-68-65	269	32,300.00	Tim TurpenT22	69-67-73-66	275	4.116.67	Todd PinneoT47	69-68-71-72	280	1.717.91
Charley HoffmanT4	65-68-67-70	270	20,900.00	Bubba WatsonT22	69-69-68-69	275	4,116,67	Rvan ArmourT50	69-70-69-73	281	1,567.50
Jason SchultzT4	66-67-70-67	270	20,900.00	Jeremy AndersonT22	68-65-71-71	275	4,116.66	Jess DaleyT50	69-70-71-71	281	1,567.50
Chris CouchT6	67-67-66-71	271	16,506.25	Jeff GoveT22	67-71-67-70	275	4.116.66	Jeff FreemanT50	69-69-67-76	281	1.567.50
Steve LeBrunT6	67-69-66-69	271	16,506.25	Fran QuinnT22	68-69-64-74	275	4,116.66	Franklin Hatchett (Q)T50	67-70-73-71	281	1,567.50
Erik Compton8	68-65-74-65	272	14,725.00	Kevin DurkinT31	65-66-76-69	276	2,992.50	Eduardo HerreraT50	70-69-75-67	281	1,567.50
Steven BowditchT9	68-71-66-68	273	10,291.67	Kelly GibsonT31	69-69-72-66	276	2,992.50	Jim McGovernT50	67-69-71-74	281	1,567.50
Justin HicksT9	69-68-69-67	273	10,291.67	Matthew JonesT31	69-70-71-66	276	2,992.50	Andy MorseT50	68-71-69-73	281	1,567.50
Joel KribelT9	67-68-69-69	273	10,291.67	Esteban ToledoT31	69-67-67-73	276	2,992.50	Warren SchutteT50	67-71-71-72	281	1,567.50
Tom ScherrerT9	64-69-72-68	273	10,291.67	Nick CassiniT35	72-67-72-66	277	2,660.00	Mark WurtzT50	70-68-69-74	281	1,567.50
Matt WeibringT9	66-73-67-67	273	10,291.67	Jeff QuinneyT35	67-69-72-69	277	2,660.00	Robin ByrdT59	69-69-74-70	282	1,425.00
Chad WilfongT9	69-67-71-66	273	10,291.67	Boo WeekleyT35	68-71-70-68	277	2,660.00	Kris CoxT59	67-71-75-69	282	1,425.00
John MallingerT9	69-67-65-72	273	10,291.66	Pat BatesT38	67-71-67-73	278	2,280.00	Andrew JohnsonT59	70-68-73-71	282	1,425.00
Deane PappasT9	62-71-70-70	273	10,291.66	Steve CollinsT38	66-72-70-70	278	2,280.00	Gabriel Hjertstedt62	69-70-72-72	283	1,377.50
Tim WilkinsonT9	68-70-66-69	273	10,291.66	Kim FeltonT38	72-67-67-72	278	2,280.00	Greg Bruckner63	72-67-72-73	284	1,353.75
Jay Don BlakeT18	71-68-68-67	274	6,412.50	Payton OsbornT38	67-72-71-68	278	2,280.00	Rick Price64	68-69-77-71	285	1,330.00
Dave ChristensenT18	68-69-68-69	274	6,412.50	Camilo VillegasT38	66-70-71-71	278	2,280.00	Alex Aragon65	66-73-73-78	290	1,306.25
Martin LairdT18	67-72-66-69	274	6,412.50	Parker McLachlin (S)T43	69-70-71-69	279	1,888.13	(Q)=Open Qualifier; (S)=Sponsor Exe	emption; T=Tie		

The following players did not finish: (C=cut, W=withdrew, D=dis-

The following players did not finish: (C=cut, W=withdrew, D=disqualified)
C—140-Aaron Barber, Matt Bettencourt, Matthew Ecob, Bill Haas, Chris James, Jeff Klauk, Kenny Knox, Greg Kraft, Chris Nallen, Dicky Pride, Andy Sanders, Chris Starkjohann, Denis Watson, Scot Weatherly, 141-Rich Barcelo, Tom Carter, Carl Desjardins, Bubba Dickerson, Rick Fehr, Tim Fleming, Jeff Gallagher, Rob Labritz, Craig Lile, Tim O'Neal, Steve Pleis, Andrew Price, Ryan Quinn, Sonny Skinner, 142-Kris Blanks, Jason Buha, Keoke Cotner, Scott Gump, Nolan Henke, Tom Johnson, Doug LaBelle II, Han Lee, Cameron Percy, Brent Schwarzrock, Roger Tambellini, Chris Tidland, Tyler Williamson, Zoran Zorkic, 143-Jeff Burns, Jason Dufner, Casey Martin, Bryce Molder, Scott Parel, Evan Porter, Sam Bandolph, Johnson Wagner, Dustin White, Ron Whittaker, 144-Richie Coughlan, Andrew Dahl, Patrick Damron, Todd Demsey, Douglas Fiese, Robin Freeman, Phillippe Gasnier, Keith Huber, Chris Kamin, Steve Larick, Hank Smith, Brad Weesner, 145-Steve Ford, Jon Rusk, Tim Simpson, Scott Sterling, 146-Brad Fabel, Steve Gotsche, Jimmy Green, Ryan Howison, Todd Rossetti, 147-Jaxon Brigman, Ryan Hietala, Keith Nolan, Bryant Odom, 148-Rocky Walcher, 149-P.J. Cowan, Mark Fuller, Wayne Grady, Steve Haskins, 151-Craig Carmichael, 152-Alex Rodger, 158-Emlyn Aubrey, 161-Mike McQuain, 166-Steve Blaske. W—Ken Green, 79-Will Moore, 76-Kevin Johnson, 72-Ahmad Bateman.

72-Hole Record:

263, Ben Crane, 2000

Current Course 18-Hole Record:

62, Deane Pappas, 2005

Tournament 18-Hole Record

61, Eric Hoos, Greg Fleisher, 1991; Emlyn Aubrey, 1998

36-Hole Record:

127, Eric Hoos, 1991; Emlyn Aubrey, 1998

54-Hole Record:

196, Ben Crane, 2000

TOURNARATAIT INCTORY

TOUI	RNAMENT HIS	STORY				
Year	Winner	Score	Runner-up	Score	Location	Par/Yards
BEN HO	GAN REFLECTION RID	OGE OPEN				
1990	Tom Lehman#	202	Greg Whisman	203	Reflection Ridge GC, Wichita,	KS72/6,730
BEN HO	GAN WICHITA CHARI	ITY CLASSI	C			
1991	Eric Hoos#	199	Tom Garner Pete Jordan		Reflection Ridge GC, Wichita,	KS72/6,730
1992	Jeff Woodland#* (Playoff completed Monda		Bob May	204	Reflection Ridge GC, Wichita,	KS72/6,730
NIKE W	ICHITA OPEN					
1993	David Duval		Jeff Lee John Morse		Reflection Ridge GC, Wichita,	KS72/6,730
1994	Dennis Postlewait	271	Clark Burroughs	272	Reflection Ridge GC, Wichita,	KS72/6,730
1995	David Toms*		E.J. Pfister		Reflection Ridge GC, Wichita,	
1996	Rick Cramer	269	J.P. Hayes		Reflection Ridge GC, Wichita,	KS72/6,730
	5 5 ×		Jimmy Johnston, (1	
1997	Ben Bates*		Carl Paulson Jeff Brehaut, Chris	Smith	Willowbend GC, Wichita, KS	
1998	Emlyn Aubrey		Carl Paulson Anthony Rodriguez	7	Willowbend GC, Wichita, KS	72/7,000
1999	Brad Elder	268	Mark Wurtz	270	Willowbend GC, Wichita, KS	72/7,000
BUY.CO	M WICHITA OPEN					
2000	Ben Crane		Kelly Grunewald Vance Veazey		Willowbend GC, Wichita, KS	72/7,000
2001	Jason Dufner	266	Todd Rose David Gossett, Jef	269 ff Gove	Crestview CC, Wichita, KS	72/6,913
PREFER	RED HEALTH SYSTEM	IS WICHITA			MMUNICATIONS	
2002	Tyler Williamson	272	Keoke Cotner Jeff Klauk		Crestview CC, Wichita, KS	70/6,864
2003	Jeff Klauk	265	Mike Brisky Mark Hensby	266	Crestview CC, Wichita, KS	71/6,886
2004	Bradley Hughes*	270	Hunter Haas Scott Harrington, E		Crestview CC, Wichita, KS	71/6,887
2005	Joe Daley*	268	Shane Bertsch		Crestview CC, Wichita, KS	71/6,886

\$6,412.50

James Oh.....

Kev: * = Playoff # = 54-hole tournament

Cox Classic

Presented by Chevrolet [19th of 31 official events]





Champions Run

Omaha, NE

August 4-7, 2005

Purse: \$625,000 Par: 35-36-71 Yards: 7,145

LEADERS: First Round—Chad Collins shot an 8under-par 63 to take a one-shot lead over Eric Axley. **Second Round**—Jon Mills recorded an 11under-par 60 to move to 15-under-par 127, two shots clear of Roger Tambellini. Jason Gore's 12under-par 59 left him three shots behind. Third Round—Scott Petersen, at 19-under 194, moved two shots in front of Steve LeBrun.

CUT: 60 players at 4-under-par 138 from a field of 156 professionals.

PRO-AM: Bubba Dickerson, 47, \$500.

WEATHER: Mostly cloudy and cooler, with temperatures reaching 79 Thursday. Light afternoon showers. Winds N at 14-16 mph. Mostly sunny Friday, with high temperature of 84. Winds NNE at 6-10 mph. Sunny Saturday. High of 85. Winds SSW at 9-12 mph. Sunny on Sunday. Warmer, with temperatures reaching 90. Winds S at 8-15 mph.

ORDER OF FINISH

Won with a birdie-3 on the second playoff hole										
Jason Gore1	71-59-68-63	261	\$112,500.00							
Roger Tambellini2	66-63-68-64	261	67,500.00							
John MallingerT3	71-63-66-65	265	32,500.00							
Jon MillsT3	67-60-71-67	265	32,500.00							
Scott PetersenT3	66-65-63-71	265	32,500.00							
Steve LeBrun6	67-66-63-70	266	22,500.00							
Bill Haas7	69-66-66-66	267	20.937.50							
Greg ChalmersT8	68-65-70-65	268	18.750.00							
Greg KraftT8	67-68-64-69	268	18,750.00							
Jeremy AndersonT10	67-66-68-68	269	16.250.00							
Trov MattesonT10	67-69-66-67	269	16.250.00							
Dicky Pride12	68-68-71-63	270	14,375.00							
Mathew GogginT13	67-70-67-67	271	12.083.34							
Joseph AlfieriT13	69-66-67-69	271	12.083.33							
Joel KribelT13	70-67-66-68	271	12.083.33							
Tom JohnsonT16	67-69-67-69	272	9,375.00							
Steve LarickT16	65-67-72-68	272	9,375.00							
Cameron PercyT16	71-67-66-68	272	9,375.00							
Garrett WillisT16	68-70-65-69	272	9.375.00							

)	Jin Park (Q)	67-66-70-75 67-70-70-71 69-65-74-71	278 278 279	\$2,750.00 2,750.00 2,406.25
,				
J	Chris NallenT44	71-65-75-68	279	2,406.25
J	Fran QuinnT44	70-64-71-74	279	2,406.25
J	Chris WiemersT44	69-67-67-76	279	2,406.25
)	Brian Henninger48	65-72-69-74	280	2,250.00
)	Boo Weekley49	65-71-75-70	281	2,218.75
)	Eric AxleyT50	64-72-70-76	282	2.109.38
)	Jason DufnerT50	69-64-73-76	282	2,109.38
)	Matt WeibringT50	73-65-68-76	282	2,109.38
ì	Chip BeckT50	66-71-72-73	282	2.109.37
í	Bryce MolderT50	72-65-74-71	282	2.109.37
í	Jason SchultzT50	66-67-74-75	282	2.109.37
'n	Kevin Gessino-KraftT56	67-68-75-73	283	1.968.75
'n	David PeoplesT56	71-67-71-74	283	1,968.75
'n	Brian Smock	71-67-73-72	283	1,968.75
) 1		67-70-75-72	284	1,906.25
J	Charley Hoffman59			
J	Robin Freeman60	68-68-78-73	287	1,875.00
J	(Q)=Open Qualifier; (S)=Sponsor Exe	emption; I=Iie		

The following players did not finish: (C=cut, W=withdrew, D=dis-

The following players did not finish: (C=cut, W=withdrew, D=disqualified)
C—139-Shane Bertsch, Jay Don Blake, Guy Boros, Kris Cox, Joel Edwards, Mike Heinen, Ryan Hietala, Craig Lile, David McKenzie, Andy Morse, Anthony Painter, Jim Rutledge, Tommy Tolles, 140-Steven Bowditch, Jaxon Brigman, Jason Buha, Jason Caron, Nick Cassini, Chris Couch, Ken Duke, Brian Guetz, Justin Hicks, Tripp Isenhour, Marcus Jones, Mike Lavery, Bill Lunde, Dan Olsen, Steve Pleis, Scott Sterling, Bubba Watson, 141-Brendon de Jonge, Jay Delsing, Steve Friesen, Jeff Klauk, Boyd Summerhays, Tim Wilkinson, Zoran Zorkic, 142-Pat Bates, Kris Blanks, Robert Garriqus, Brian Kortan, Jim McGovern, Chris Mundorf, Tim Simpson, Bud Still, Chad Wilfong, 143-Ben Bates, David Branshaw, Joe Daley, Kevin Durkin, Matt Hendrix, Per-Ulrik Johansson, Han Lee, James H. McLean, Tim O'Neal, Jerry Smith, Grant Waite, 144-Erik Compton, Scott Dunlap, Jason Enlee, Brad Fabel, Doug Garwood, Scott Parel, Tim Turpen, 145-Matt Bettencourt, Craig Bowden, Kim Felton, David Gossett, Sean Pacetti, Kyle Thompson, Vance Veazey, Tyler Williamson, Chris Wollmann, 146-Keoke Cotner, Wayne Grady, Cliff Kresge, R. Paul Michael, David Morland IV, Kenneth Staton, Ted Tryba, 147-Craig Carmichael, Jess Daley, John Kimbell, Jay Morgan, Rick Price, Andy Sanders, 148-Alex Aragon, Nathan Green, Kevin Muncrief, 149-Pete Jordan, Martin Laird, 150-Ted DiGiacomo, Alan McLean, 162-Mike Antonio. W—73-Deane Pappas, Aaron Barber.

TOURNAMENT HISTORY

Year	Winner	Score	Runner-up	Score	Location	Par/Yards
NIKE ON	MAHA CLASSIC					
1996	Rocky Walcher	267	Michael Christie Steve Larick	268	The Champions Club, Omaha, NE	72/7,034
1997	Chris Smith	258	Barry Cheesman	269	The Champions Club, Omaha, NE	71/6,948
1998	Matt Gogel*		Jay Williamson		The Champions Club, Omaha, NE	71/6,948
1999	Mathew Goggin	264	Casey Martin	268	The Champions Club, Omaha, NE	71/6,948
BUY.COI	M OMAHA CLASSIC					
2000	David Berganio, Jr.*		Ahmad Bateman		The Champions Club, Omaha, NE	
2001	Heath Slocum		Rod Pampling	267	The Champions Club, Omaha, NE	72/7,099
OMAHA	CLASSIC PRESENTED	BY COX (COMMUNICATIONS			
2002	Jay Delsing	267	Anthony Painter	268	The Champions Club, Omaha, NE	72/7,089
2003	Bo'Van Pelt	262	Craig Lile	264	The Champions Club, Omaha, NE	72/7,097
COX CLA	ASSIC					
2004	Charles Warren	267	John Elliott	268	Champions Run, Omaha, NE	72/7,097
COX CLA	ASSIC PRESENTED BY	CHEVROL	ET			
2005	Jason Gore*	261	Roger Tambellini	261	Champions Run, Omaha, NE	71/7,145


Key: * = Playoff

72-Hole Record: 258. Chris Smith, 1997 18-Hole Record: 59, Jason Gore, 2005 36-Hole Record: 127, Jon Mills, 2005 54-Hole Record:

Price Cutter Charity Championship

Presented by Dr Pepper [20th of 31 official events]





Highland Springs Country Club

Springfield, MO

August 11-14, 2005

Purse: \$556,000 Par: 36-36-72 Yards: 7,057

LEADERS: First Round—Scott Weatherly and Bill Haas each posted 8-under-par 64s to share the lead. Kevin Johnson, Brent Schwarzrock, Jason Dufner, Roger Tambellini and Troy Matteson were one back. **Second Round**—Matteson was at 16-under 128 and led Tim O'Neal by four. **Third** Round—Matteson, at 17-under, led by two over Gabriel Hjertstedt and Vance Veazey. Five others were three back.

CUT: 67 players at 5-under 139 from a field of 156 professionals.

PRO-AM: Chip Beck, 47, \$500.

WEATHER: Partly cloudy Thursday. Winds SSW at 10-15 mph. High of 97. Partly cloudy Friday. Winds WSW at 9-18 mph. High of 97. Partly cloudy with nearby thunderstorms Saturday. Threatening conditions halted play from 2:50 to 3:55 pm. There was no rain at the course. Winds W at 10-20 mph, with gusts to 28 mph. High of 91. Temperatures dropped to 73 as the front moved in. Mostly cloudy with showers nearby Sunday, forcing a two-tee start. Winds were light and variable. High near 80.

ORDER OF FINISH

ORDER OF FINISH	05 70 07 05	207	ф100 000 00	Brian Guetz (Q) Tripp Isenhour	T21	68-69-68-69 68-66-71-69	274 274	\$5,004.00 5,004.00	Joe Daley	70-68-71-69 68-64-76-70	278 278	\$1,994.65 1,994.65
Roger Tambellini1 Steven BowditchT2	65-70-67-65 67-69-68-64	267 268	\$100,080.00 36,696.00	Bryce Molder David Morland IV	T21	67-71-67-69 72-67-67-68	274 274	5,004.00 5,004.00	Camilo VillegasT47 Willie WoodT47	67-72-72-67 69-69-72-68	278 278	1,994.65 1,994.65
Troy MattesonT2	65-63-71-69	268	36,696.00	Andy Morse	T21	69-70-71-64	274	5,004.00	Barry CheesmanT51	68-71-73-67	279	1,876.50
David PeoplesT2	67-68-71-62	268	36,696.00	Steve Pleis	T21	70-65-68-71	274	5,004.00	Todd DemseyT51	67-71-69-72	279	1,876.50
Vance VeazeyT2	69-65-67-67	268	36,696.00	Jason Schultz	T21	72-67-67-68	274	5,004.00	Todd PinneoT51	67-70-70-72	279	1,876.50
Jason DufnerT6	65-71-66-67	269	19,321.00	Chad Wilfong	T21	67-72-66-69	274	5,004.00	Kyle ThompsonT51	69-70-73-67	279	1,876.50
Bill HaasT6	64-69-70-66	269	19,321.00	Chad Collins	131	66-72-65-72	275	3,502.80	Kris BlanksT55	66-72-72-70	280	1,751.40
Pat BatesT8	67-67-71-65	270	14,456.00	Danny Ellis		67-71-67-70	275	3,502.80	Michael Clark IIT55	67-72-72-69	280	1,751.40
Gabriel HjertstedtT8	67-67-67-69 65-69-68-68	270 270	14,456.00	Michael Letzig (S)		68-71-68-68	275 275	3,502.80	Joel KribelT55	67-71-74-68	280 280	1,751.40
Kevin JohnsonT8 Jerry SmithT8	66-72-66-66	270	14,456.00 14,456.00	Tim Wilkinson Jason Buha	131 T35	71-66-71-67 68-69-72-67	276	3,502.80 2,835.60	Anthony Rodriguez (Q)T55 David Roesch (Q)T55	66-70-77-67 68-69-74-69	280	1,751.40 1,751.40
Johnson WagnerT8	68-67-70-65	270	14,456.00	Brendon de Jonge		67-71-69-69	276	2,835.60	Michael Connell (Q)T60	74-65-73-69	281	1,654.10
Scott WeatherlyT8	64-69-69-68	270	14,456.00	Tom Johnson		67-71-71-67	276	2,835.60	Jeff KlaukT60	68-70-75-68	281	1,654.10
Eric AxleyT14	66-70-69-66	271	10,008.00	Steve Larick	T35	67-71-69-69	276	2,835.60	Craig CarmichaelT62	68-69-72-73	282	1,598.50
Kim FeltonT14	66-67-72-66	271	10.008.00	John Mallinger	T35	73-64-70-69	276	2,835.60	Deane PappasT62	71-68-70-73	282	1,598.50
Craig LileT14	68-67-68-68	271	10,008.00	Scott Petersen	T35	66-71-71-68	276	2,835.60	Jim Rutledge64	69-68-73-73	283	1,556.80
Rich Morris (Q)17	66-69-69-68	272	8,896.00	Jon Rusk	T35	66-72-67-71	276	2,835.60	Rick FehrT65	66-72-72-74	284	1,515.10
Jeremy AndersonT18	67-70-67-69	273	7,784.00	Brent Schwarzrock	T35	65-68-69-74	276	2,835.60	Rob WilkinT65	71-68-73-72	284	1,515.10
Kevin DurkinT18	71-65-70-67	273	7,784.00	Jeff Gove		70-66-70-71	277	2,210.10	Scott Gardiner67	70-68-71-79	288	1,473.40
Esteban ToledoT18	68-71-68-66	273	7,784.00	Andrew Johnson	143	72-67-71-67	277	2,210.10	(Q)=Open Qualifier; (S)=Sponsor Ex	emption; I=Iie		
Kris CoxT21	71-67-65-71	274	5,004.00	Spike McRoy		69-69-70-69	277 277	2,210.10				
Doug GarwoodT21	68-71-66-69	274	5,004.00	Chris Tidland	143	69-68-71-69	Z11	2,210.10				

The following players did not finish: (C=cut, W=withdrew, D=dis-

The following players did not finish: (C=cut, W=withdrew, D=disqualified)
C—140-Rich Barcelo, Chip Beck, David Branshaw, Steve Collins, Erik Compton, Bubba Dickerson, Brad Fabel, Chad Ginn, Nathan Green, Brian Henninger, Ryan Hietala, Brian Kortan, 141-Ryan Armour, Ken Duke, Joel Edwards, John Elliott, Kevin Gessino-Kraft, Scott Gump, Charley Hoffman, Ryan Howison, Greg, Kraft, Jon Mills, Anthony Painter, Brian Smock, Matt Weibring, Casey Wittenberg, 142-Guy Boros, Jaxon Brigman, Jamie Broce, Jason Enloe, Mathew Goggin, Keith Huber, Per-Ulrik Johansson, Doug LaBelle III, Steve LeBrun, David McKenzie, Jeff Guinney, Chris Wollmann, Zoran Zorkic, 143-Shane Bertsch, Jess Daley, Jay Delsing, Jeff Freeman, Bill Lunde, Scott Parel, Ewan Porter, Scott Sterling, Boyd Summerhays, Grant Waite, Boo Weekley, 144-Joseph Alfieri, Jeff Burns, Cliff Kresge, Tee McCabe, Alan McLean, John Morse, Garrett Villis, 145-Steven Alker, Matt Bettencourt, Greg Chalmers, Chris Couch, Andrew Dahl, Jim Kane, Dan Olsen, Dicky Pride, Fran Quinn, Tim Simpson, 146-Steve Runge, 147-Ryan Blagg, Robert Garrigus, Steve Haskins, Mike Heinen, Cameron Percy, 148-James Farrell, James H. McLean, Ted Tryba, Jeremy Tucker, Bubba Watson, Tyler Williamson, 149-Tom Carter, 150-Mark McBride, Andy Sanders, 151-Brad Bruno, John Carlson, Jason Caron, 152-Chris Nallen, 154-Martin Laird, 155-David Gossett. W—73-Keoke Cotner.

72-Hole Record: 263, Brad Ott, 2004 18-Hole Record: 60, Tyler Williamson, 2004 36-Hole Record: 128, Joe Ogilvie, 2003; Troy Matteson, 2005 54-Hole Record: 198, Anthony Painter, 1998

TOURNAMENT HISTORY

1001	NIVAIVIEIVI IIIS	JUNI				
Year	Winner	Score	Runner-up	Score	Location	Par/Yards
BEN HO	GAN GREATER OZARI	KS OPEN				
1990 1991 1992	Jeff Cook#* Rick Dalpos# Lennie Clements#*	207 201	Olin Browne Kevin Sutherland . Tommy Tolles Ted Tryba	205	Highland Springs CC, Springfield, MO Highland Springs CC, Springfield, MO Highland Springs CC, Springfield, MO	72/7,052 72/7,052 72/7,052
NIKE OZ	ZARKS OPEN		, , ,			
1993	Tommy Tolles	271	Bob Burns Bob May	273	Highland Springs CC, Springfield, MO	72/7,052
1994 1995	Jerry Haas Mike Schuchart*	272 271	Frank Conner Stuart Appleby	271	Highland Springs CC, Springfield, MO Highland Springs CC, Springfield, MO	72/7,052 72/7,052
1996 1997 1998 1999	Stewart Cink* Chris DiMarco~ Anthony Painter Ryan Howison*	204 267	R.W. Eaks Robin Freeman Scott Dunlap Edward Fryatt	205 268	Highland Springs CC, Springfield, MO Highland Springs CC, Springfield, MO Highland Springs CC, Springfield, MO Highland Springs CC, Springfield, MO	72/7,058 72/7,058
BUY.CO	M OZARKS OPEN		7		3	, ,
2000	Pat Perez*	270	Pat Bates Mike Heinen	270	Highland Springs CC, Springfield, MO	72/7,060
2001	Steve Haskins~@	131	Omar Uresti	132	Highland Springs CC, Springfield, MO	72/7,060
PRICE C	CUTTER CHARITY CHA	MPIONSH	IP			
2002	Patrick Sheehan	269	Eric Meeks Brian Wilson	271	Highland Springs CC, Springfield, MO	72/7,057
2003	Tom Carter		Doug LaBelle II Roland Thatcher	268	Highland Springs CC, Springfield, MO	72/7,057
2004	Brad Ott		Brandt Snedeker		Highland Springs CC, Springfield, MO	72/7,057
	CUTTER CHARITY CHA					
2005	Roger Tambellini	267	Steven Bowditch Troy Matteson Vance Veazey David Peoples	268	Highland Springs CC, Springfield, MC	72/7,057

Key: * = Playoff # = 54-hole tournament ~ = Weather-shortened @ = Unofficial Victory

Xerox Classic [21st of 31 official events]



Winner: RICK PRICE 67-63-68-71 269 (-11) \$99,000

Irondequoit Country Club

Rochester, NY

August 18-21, 2005

Purse: \$550,000 Par: 35-35-70 Yards: 6,720

LEADERS: First Round—Bubba Dickerson posted a 6-under-par 64 and led by one over Kim Felton, Camilo Villegas and Brent Schwarzrock. Nine others were two shots back. Second Round—Todd Pinneo and Rick Price were at 10-under 130. Joe Daley and Felton were two off the pace. Third **Round**—Pinneo and Price were at 12-under 198. Andrew Pratt was one back, with Eric Axley and Scott Gardiner two behind.

CUT: 63 players at 1-under 139 from a field of 156 professionals.

PRO-AM: Chris Tidland, Tom Johnson, 49, \$450

WEATHER: Partly cloudy Thursday. Winds E at 5-12 mph. High of 81. Morning thundershowers forced a suspension in play from 9:15-10:45 a.m. Partly cloudy skies the rest of the day. Play called for the day because of dangerous weather at 7:36 p.m. Winds S at 8-16 mph before noon, SSW 15-30 in the afternoon. High of 82. Decreasing clouds as the day progressed Friday. Winds W at 10-15 mph, with a few gusts to 20 mph. High of 82. Clearing skies as the day progressed Sunday. Winds W at 8-15 mph, with occasional gusts to 20 mph. High of 82.

ORDER OF FINISH

Onden or intion				Kevin Gessino-KraftT19	66-72-68-70	276
Rick Price1	67-63-68-71	269	\$99,000.00	Brian HenningerT19	70-66-65-75	276
Andrew Pratt (Q)2	66-67-66-71	270	59,400.00	Jeff KlaukT19	68-67-71-70	276
Scott GardinerT3	70-63-67-71	271	28,600.00	Tim WilkinsonT19	67-67-71-71	276
David McKenzieT3	74-65-64-68	271	28,600.00	Steven AlkerT26	70-69-70-68	277
Jeff QuinneyT3	68-68-65-70	271	28,600.00	Jamie BroceT26	70-69-69-69	277
Ahmad Bateman6	71-67-69-65	272	19,800.00	Nathan GreenT26	66-69-71-71	277
Eric AxleyT7	66-68-66-73	273	16,568.75	Jon MillsT26	67-70-68-72	277
Kim FeltonT7	65-67-70-71	273	16,568.75	Aaron BarberT30	71-64-71-72	278
Todd PinneoT7	68-62-68-75	273	16,568.75	Craig CarmichaelT30	75-64-67-72	278
Brent SchwarzrockT7	65-70-67-71	273	16,568.75	Greg ChalmersT30	67-68-70-73	278
Bubba DickersonT11	64-70-68-72	274	12,100.00	Kris Cox <u>T</u> 30	68-69-73-68	278
Bill HaasT11	67-67-70-70	274	12,100.00	Joe DaleyT30	67-65-73-73	278
Greg Kraft <u>T</u> 11	69-70-69-66	274	12,100.00	Carl DesjardinsT30	68-69-71-70	278
Steve LeBrunT11	66-69-68-71	274	12,100.00	Kevin Hall (Q)T30	70-69-68-71	278
Barry CheesmanT15	70-66-69-70	275	9,075.00	Deane PappasT30	66-71-68-73	278
Troy MattesonT15	67-71-67-70	275	9,075.00	Vance VeazeyT30	70-68-68-72	278
Jim McGovernT15	67-66-71-71	275	9,075.00	Chad CollinsT39	69-69-71-70	279
Fran QuinnT15	71-66-69-69	275	9,075.00	Scott SterlingT39	70-69-69-71	279
Dave ChristensenT19	73-66-72-65	276	6,207.15	Kyle ThompsonT39	67-70-72-70	279
Chris TidlandT19	70-68-70-68	276	6,207.15	Ríck FehrT42	69-68-71-72	280

\$6.207.14	Ryan HietalaT42	70-69-71-70	280	\$2,200.00
6.207.14	David Oh (Q)T42	67-71-71-71	280	2,200.00
6,207.14	Scott PetersenT42	66-67-74-73	280	2,200.00
6.207.14	Camilo VillegasT42	65-72-72-71	280	2,200.00
6,207.14	Chris WollmannT42	73-66-75-66	280	2,200.00
4,290.00	Jaxon BrigmanT48	69-69-72-71	281	1,938.75
4,290.00	David Morland IVT48	71-67-72-71	281	1,938.75
4,290.00	Jason SchultzT48	69-70-70-72	281	1,938.75
4,290.00	Scott WeatherlyT48	68-71-69-73	281	1,938.75
3,300.00	Brad FabelT52	69-68-69-76	282	1,842.50
3,300.00	Tom JohnsonT52	68-70-72-72	282	1,842.50
3,300.00	Steve LarickT52	68-68-73-73	282	1,842.50
3,300.00	Jeremy AndersonT55	70-69-71-73	283	1,760.00
3,300.00	Kevin JohnsonT55	71-68-70-74	283	1,760.00
3,300.00	Tim O'NealT55	69-70-76-68	283	1,760.00
3,300.00	Pat BatesT58	68-66-69-81	284	1,677.50
3,300.00	Grover Justice (Q)T58	70-68-74-72	284	1,677.50
3,300.00	Jerry SmithT58	68-70-69-77	284	1,677.50
2,640.00	Sean Pacetti61	67-71-72-76	286	1,622.50
2,640.00	Justin Hicks62	66-71-75-77	289	1,595.00
2,640.00	(Q)=Open Qualifier; (S)=Sponsor Exe	emption; T=Tie		
2,200.00		•		

The following players did not finish: (C=cut, W=withdrew, D=dis-

The following players did not finish: (C=cut, W=withdrew, D=disqualified)

C—140-Ryan Armour, Ben Bates, Jason Buha, Robin Byrd, Keoke Cotner, Patrick Damron, Brendon de Jonge, Jeff Freeman, Doug Garwood, Brian Kortan, Cliff Kresge, Ned Michaels, Tom Scherrer, Boo Weekley, 141-Ricky Barnes, Michael Clark II, Ken Duke, Jason Enloe, Mathew Goggin, Brian Guetz, Steve Haskins, PH. Horgan III, Stephen Marino, Rich Morris, 142-Alex Aragon, Jeff Burns, Todd Demsey, Robert Garrigus, Nick Jones, Kenny Knox, Dan Olsen, Dicky Pride, 143-Jason Caron, Will Claxton, Trevor Dodds, Jeff Gove, Scotl Gump, Craig Lile, Bill Lunde, John Morse, Alex Rodger, Steve Runge, Sal Spallone, Johnson Wagner, Zoran Zorkic, 144-David Branshaw, Jason Dufner, Andrew Johnson, Doug LaBelle II, Chris Nallen, Brian Smock, Matt Weibring, 145-Todd Barranger, Tom Carter, Nick Cassini, Richie Coughlan, Dave Cunningham, Kevin Haefner, Matthew Jones, Joel Kribel, Scott Parel, Jim Rutledge, Esteban Toledo, 146-Steven Bowditch, Scott Dunlap, Gary Hallberg, Steve Pleis, 147-Matt Bettencourt, Anthony Painter, Andrew Huthkoski, Andy Sanders, Roger Tambellini, Chad Wilfong, Mark Wurtz, 148-Kelly Gibson, Bryant Odom, Kenneth Staton, 149-Keith Nolan, Robby Walizer, 150-Gabriel Hjertstedt, Charley Hoffman, Keith Huber, Jeff Kaye, Ed Maunder, Jon Rusk, 151-Jess Daley, Scott Henderson, Brian Zurawski, 152-James Oh, 158-Pete Jordan, 167-Jim Miva. W—77-Ewan Porter, 149-Alan McLean. D—211-Joseph Alfieri.

TOURNAMENT HISTORY

Shane BertschT19 68-68-71-69

Year	Winner	Score	Runner-up	Score	Location	Par/Yards
XEROX (CLASSIC					
2005	Rick Price	269	Andrew Pratt	270	Irondequoit CC, Rochester, NY	70/6,720

\$6,207. 6,207. 6,207. 6,207. 6,207.

72-Hole Record: 269. Rick Price, 2005 18-Hole Record: 62, Todd Pinneo, 2005 36-Hole Record: 130, Todd Pinneo, Rick Price, 2005 54-Hole Record: 198, Todd Pinneo, Rick Price, 2005

\$1,627.50

Cleveland Open

Presented by Legend Financial

[22nd of 31 official events]



StoneWater Golf Club

Highland Heights, OH

August 25-28, 2005

Purse: \$450,000 Par: 35-36-71 Yards: 7,045

Scott Parel

LEADERS: First Round—Guy Boros, Jason Dufner, Chad Collins and Dicky Pride recorded 4-under-par 67s to move one shot in front of 11 players. Second Round—Pride, at 9-under-par 133, was two strokes clear of Matthew Jones. Third Round—Andrew Johnson fired a course-record 9under-par 62 to share the lead at 10-under-par 203 with Jones. Pride was one shot back.

.T19

68-71-66-75

CUT: 69 players at 1-over-par 143 from a field of 155 professionals.

PRO-AM: Dan Olsen, 48, \$500.

WEATHER: Mostly sunny Thursday. High of 80. Winds ESE at 7-13 mph. Partly cloudy Friday. High of 84. Winds SSE at 10-15 mph. Mostly cloudy with light rain during the morning Saturday. High of 77. Winds S at 10-16 mph. Mostly sunny Sunday. High of 86. Winds SW at 7-12 mph.

..T47 70-73-71-71

ORDER OF FINISH

				Iom Carter124	68-/2-/0-/1	281	3,/20.00	Nick Cassini14/	69-/0-/1-/5	285	1,627.50
Andrew Johnson1	73-68-62-67	270	\$81,000.00	Dave ChristensenT24	68-72-70-71	281	3,720.00	Steve CollinsT47	68-72-72-73	285	1,627.50
Keoke Cotner2	71-69-68-65	273	48,600.00	Todd DemseyT24	72-65-72-72	281	3,720.00	Steven AlkerT50	70-70-72-74	286	1,541.25
Dicky PrideT3	67-66-71-70	274	26,100.00	Doug GarwoodT24	71-72-66-72	281	3,720.00	Greg ChalmersT50	71-67-73-75	286	1,541.25
Tom ScherrerT3	69-69-67-69	274	26,100.00	Keith NolanT24	68-74-69-70	281	3,720.00	Doug LaBelle IIT50	69-72-73-72	286	1,541.25
David Morland IV5	71-72-64-68	275	18,000.00	Scott WeatherlyT24	70-71-72-68	281	3,720.00	Willie WoodT50	72-69-73-72	286	1,541.25
Ben BatesT6	68-71-69-68	276	15,075.00	Brendon de JongeT30	71-72-69-70	282	2,745.00	Guy BorosT54	67-73-77-70	287	1,451.25
Matthew Jones <u>T</u> 6	70-65-68-73	276	15,075.00	Jeff FreemanT30	73-69-71-69	282	2,745.00	Chris CouchT54	70-72-74-71	287	1,451.25
Rick PriceT6	71-71-66-68	276	15,075.00	Donnie HammondT30	73-68-70-71	282	2,745.00	Payton OsbornT54	71-70-72-74	287	1,451.25
Camilo VillegasT9	68-72-67-70	277	12,600.00	P.H. Horgan IIIT30	68-73-70-71	282	2,745.00	Deane PappasT54	70-69-76-72	287	1,451.25
Tyler WilliamsonT9	69-71-69-68	277	12,600.00	Tim O'NealT30	69-74-71-68	282	2,745.00	Michael Clark II58	73-68-74-73	288	1,395.00
Ahmad BatemanT11	70-66-73-69	278	9,225.00	Chris TidlandT30	70-70-74-68	282	2,745.00	Kenneth Staton59	71-69-74-75	289	1,372.50
Richie CoughlanT11	76-66-68-68	278	9,225.00	Johnson WagnerT30	69-70-71-72	282	2,745.00	John Morse60	70-70-75-75	290	1,350.00
Jason DufnerT11	67-73-69-69	278	9,225.00	Boo WeekleyT30	71-72-72-67	282	2,745.00	John Merrick (Q)T61	71-72-79-70	292	1,305.00
Kevin Gessino-KraftT11	70-70-69-69	278	9,225.00	Shane BertschT38	71-68-71-73	283	2,295.00	Steve PateT61	69-73-74-76	292	1,305.00
Justin HicksT11	76-67-69-66	278	9,225.00	Keith HuberT38	69-70-75-69	283	2,295.00	Steve RungeT61	70-73-76-73	292	1,305.00
Garrett WillisT11	69-67-73-69	278	9,225.00	Jon Mills <u>T</u> 40	70-69-74-71	284	1,909.29	Kris BlanksT64	68-72-72-81	293	1,248.75
Eric AxleyT17	72-69-71-67	279	6,975.00	Anthony PainterT40	69-74-70-71	284	1,909.29	Ted TrybaT64	73-70-77-73	293	1,248.75
Matt WeibringT17	71-69-65-74	279	6,975.00	Vance VeazeyT40	69-74-71-70	284	1,909.29	Kevin Hall (S)66	73-69-74-78	294	1,215.00
Jeff BurnsT19	71-67-70-72	280	5,454.00	Casey Wittenberg (Q)T40	72-71-72-69	284	1,909.29	Kim Felton67	69-71-78-77	295	1,192.50
Bubba DickersonT19	69-71-70-70	280	5,454.00	Craig BowdenT40	69-70-70-75	284	1,909.28	Todd Pinneo68	73-70-74-79	296	1,170.00
Matt Gallant (Q)T19	73-69-66-72	280	5,454.00	Chad CollinsT40	67-71-74-72	284	1,909.28	(Q)=Open Qualifier; (S)=Sponsor Exe	emption; I=Iie		
David McKenzieT19	68-70-74-68	280	5,454.00	Erik ComptonT40	72-70-69-73	284	1,909.28				

The following players did not finish: (C=cut, W=withdrew, D=dis-

The following players did not finish: (C=cut, W=withdrew, D=disqualified)
C—144-Greg Bruckner, Jason Buha, P.J. Cowan, Scott Gardiner, Billy Harvey, Eduardo Herrera, Per-Ulrik Johansson, Chris Kamin, Cliff Kresge, Steve Larick, Steve LeBrun, Craig Lile, Andy Morse, Steve Pleis, Andy Sanders, 145-Alex Aragon, Steve Ford, Pete Jordan, Marvin King, Kenny Knox, Garth Mulroy, Chris Nallen, Bryant Odom, Sean Pacetti, Andrew Pratt, Sonny Skinner, Chris Wollmann, 146-Rich Barcelo, Robin Byrd, Trevor Dodds, Brad Fabel, Brandt Snedeker, 147-Jamie Broce, Craig Carmichael, Barry Cheesman, Patrick Damron, Scott Dunlap, Robin Fremenn, Gabriel Hjertstedt, Bryce Molder, Grant Waite, 148-Robert Garrigus, Mathew Goggin, Nathan Green, Alan McLean, Dan Olsen, Fran Quinn, 149-Hyan Hietala, Jeff Klauk, Steve Parker, Tim Turpen, Chad Wilfong, 150-Ryan Armour, Todd Barranger, Tim Conley, Randall Dietz, Brian Hadley, Steve Haskins, Greg Kraft, Stiles Mitchell, Chris Parra, Zoran Zorkic, 151-Mike Heinen, Dustin White, 152-James Oh, Timothy Raleigh, Alex Rodger, Jon Rusk, Mark Wurtz, 153-Jimmy Green, 154-Jason Caron, Andrew Price, 155-Jay Morgan, 156-Chris Starkjohann, Pete Weber, 157-Ryan Ault, 160-Emlyn Aubrey, John Denholm, 164-Gary Tirvisonno W.—Jason Enloe, Joel Edwards, 77-Ryan Howsion, Kell Vigilson, 75-Dave Cunningham, 72-Brent Schwarzrock. D—Sam Randolph, Edward Fryatt, 208-Brian Smock.

TOURNAMENT HISTORY

Year	Winner	Score	Runner-up	Score	Location	Par/Yards			
CLEVELAND OPEN PRESENTED BY LEGEND FINANCIAL									
2005	Andrew Johnson	270	Keoke Cotner	273	StoneWater GC, Highland Heights, O	H71/7,045			

\$5,454.00

Jaxon Brigman....

72-Hole Record:

270, Andrew Johnson, 2005


18-Hole Record:

62, Andrew Johnson, 2005

36-Hole Record:

54-Hole Record:





Redwood Meadows Golf & Country Club

Bragg Creek, Alberta, Canada

September 1-4, 2005

Purse: \$450,000 Par: 36-35-71 Yards: 7,224

LEADERS: First Round—David McKenzie recorded a 6-under-par 65 to take a one-shot lead over Chad Collins and Matt Bettencourt. Second Round—Peter Tomasulo fired a course-record 10under-par 61 to join Kevin Johnson and David Branshaw at 8-under-par 134. McKenzie and Keith Nolan were two shots back. Third Round-Branshaw, at 9-under-par 204, was one shot clear of McKenzie and two ahead of Aaron Barber, Erik Compton and Tomasulo.

CUT: 67 players at 1-over-par 143 from a field of 143 professionals and one amateur.

PRO-AM: Troy Matteson, David Morland IV, 46, \$450 each.

WEATHER: Partly sunny Thursday, with a high of 69. Winds SE at 5-10 mph. Cloudy early Friday, with increasing sunshine in the afternoon. High of 71, with winds SSW at 5-10 mph. Mostly sunny in the morning Saturday, with increasing clouds in the afternoon. High of 71. Winds S at 6-13 mph. Frost delayed the start of Sunday's round for 30 minutes. Partly cloudy and high of 59. Winds SE to ESE at 10-15 mph.

ORDER OF FINISH

Peter Tomasulo 1 Aaron Barber 2 Nathan Green T3 David McKenzie T3 Stephen Gangluff T5 Cameron Percy T5 Alan McLean T7 Keith Nolan T7 Jason Schultz T7 Tom Carter T10 Michael Harris T10 Michael Harris T10 Kevin Johnson T12 Kevin Johnson T12 Chris Baryla T14 Erik Compton T14 Ken Duke T14	73-61-72-69 72-70-64-71 70-70-68-70 65-71-69-73 70-69-70-70 70-72-67-70 70-69-70-71 68-68-73-71 67-70-71-72 70-71-71-72 70-71-71-72 70-71-71-72 70-71-71-72 70-71-71-72 70-71-71-72 70-71-71-71-72 70-71-71-71-71-71-71-71-71	275 277 278 278 279 279 280 280 281 281 281 282 282 283 283	\$81,000.00 48,600.00 26,100.00 26,100.00 17,100.00 14,025.00 14,025.00 11,700.00 9,900.00 7,875.00 7,875.00
Kevin Johnson T12 Chris Baryla T14 Erik Compton T14 Ken Duke T14 John Morse T14 Joseph Alfieri T18 David Branshaw T18 Todd Demsey T18	67-67-74-74	282	9,900.00
	67-73-70-73	283	7,875.00
	69-68-69-77	283	7,875.00
	71-70-70-72	283	7,875.00
	73-70-68-72	283	7,875.00
	68-70-72-74	284	5,670.00
	67-67-70-80	284	5,670.00
	70-72-68-74	284	5,670.00
Blaine McCallisterT18 Jim RutledgeT18	71-71-70-72	284	5,670.00
	71-71-72-70	284	5,670.00

Brandt Snedeker T18	70-71-69-74	284	\$5.670.00
Chris Botsford (Q)T24	71-69-71-74	285	3.720.00
Per-Ulrik JohanssonT24	68-73-73-71	285	3.720.00
Brian KortanT24	71-69-73-72	285	3,720.00
Jim McGovernT24	70-72-70-73	285	3,720.00
Matt McQuillanT24	72-70-69-74	285	3,720.00
Jim SekiT24	70-72-72-71	285	3,720.00
Ben BatesT30	72-70-72-71	286	2.745.00
Matt Bettencourt	66-71-76-73	286	2,745.00
	70-71-71-74	200 286	
Jason BuhaT30			2,745.00
Chad CollinsT30	66-73-69-78	286	2,745.00
Eduardo HerreraT30	69-72-71-74	286	2,745.00
Jon MillsT30	72-68-74-72	286	2,745.00
Sam RandolphT30	73-70-69-74	286	2,745.00
Craig TaylorT30	70-73-70-73	286	2,745.00
Ricky Barnes (Q)T38	67-76-72-72	287	2,115.00
Richie CoughlanT38	73-69-70-75	287	2,115.00
Anders HultmanT38	73-70-70-74	287	2,115.00
Matthew JonesT38	71-72-71-73	287	2.115.00
Scott PetersenT38	71-69-73-74	287	2.115.00
Dustin WhiteT38	69-69-74-75	287	2.115.00
Rick FehrT44	72-71-71-74	288	1.732.50
Matt GallantT44	68-70-74-76	288	1.732.50
Keith Huber T44	71-70-76-71	288	1.732.50
		_50	.,.02.00

	Tim Simpson T44 Steven Alker T48 Jeff Gove T48 Todd Pinneo T48 Todd Pinneo T48 Todd Pinneo T51 Tory Matteson T51 Troy Matteson T55 Tim Wilkinson T56 Tim Wilkinson T56 Jason Enloe T58 Jaime Gomez T58 Jaime Gomez T58 Jaime Gomez T58 Jaime Gomez T58 Cyris Blanks T60 Scott Gibson T60 Barry Cheesman T62 Chris Cureton G4 Mike Grob 55 Sean Pacetti 66 Emlyn Aubrey 57	72-71-73-72 70-72-73-74 89-89-75-76 71-70-73-75 73-70-75-72 71-71-70-78 89-72-75-74 72-69-74-75 73-68-80-70 72-70-71-78 72-68-76-76 72-69-75-77 71-70-74-78 70-73-73-78 70-73-73-78 70-73-73-78 70-73-73-78 70-73-73-78 70-73-73-78 70-73-73-78 70-73-73-78 71-73-73-73 71-73-73-73 71-73-73-73 71-73-73-73 71-73-73-73 71-73-73-73 71-73-73 71-73-73 71-73-73 71-	288 289 289 290 290 290 290 291 291 291 292 293 293 294 294 295 296 300 305	\$1,732.50 1,597.50 1,597.50 1,597.50 1,507.50 1,507.50 1,507.50 1,507.50 1,428.75 1,428.75 1,383.75 1,338.75 1,233.75 1,233.75 1,233.75 1,233.75 1,233.75
J 1	(U)=Upen Qualifier; (S)=Sponsor Exe	emption; I=Iie		

The following players did not finish: (C=cut, W=withdrew,

The following players did not finish: (C=cut, W=withdrew, D=disqualified)
C—144-Alex Aragon, Greg Bruckner, Jason Caron, Dave Christensen, Tim Conley, Keoke Cotner, Joe Daley, David Faught, Scott Gump, Justin Hicks, Rich Morris, Steve Pleis, Tyler Williamson, 145-Nick Cassini, Greg Chalmers, Derek Gillespie, Billy Harvey, Rob McMillan, James Oh, Tim Turpen, Mark Wurtz, 146-Stuart Anderson, Andrew Barnes, Dave Cunningham, Scott Dunlap, Kevin Durkin, Martin Flores, Charley Hoffman, Jerry Smith, 147-Todd Barranger, Lindsey Bernakevitch, Kris Cox, Dan Olsen, Adam Short, Mike Standly, B.J. Staten, Scott Sterling, 148-Jeremy Anderson, Scott Gardiner, Franklin Hatchett, Chris Kamin, David Morland IV, Dicky Pride, 149-Robin Byrd, Matt Daniel, Brad Fritsch, Wes Heffernan, Martin Laird, David Mathis, Greg Puga, Jon Rusk, Sonny Skinner, Chris Starkjohann, Esteban Toledo, Denis Watson, 150-Trevor Dodds, Jeff Freeman, James Love, Michael Walton, 151-Paul Danielson, Andrew Johnson, Cliff Kresge, Casey Martin, Stiles Mitchell, Andy Sanders, 152-Brien Davis, Carl Desjardins, Gary Hallberg, Robert Hamilton, John Heffernan, 153-Jamie Broce, Steve Collins, Patrick Damron, 154-Brian Miller, 157-Kenneth Staton, 159-Robert Ames. W—Jason Zuback.

TOURNAMENT HISTORY

Year	Winner	Score	Runner-up	Score	Location	Par/Yards
	A CALGARY CLASSIC Tom Carter	263	Nick Cassini	268	The Links of GlenEagles Cochrane, Alberta, Canada	70/6,981
2004			AX David McKenzie	274	Redwood Meadows G&CC Bragg Creek, Alberta, Canada	72/7,265
	A CLASSIC Peter Tomasulo	275	Aaron Barber	277	Redwood Meadows G&CC Bragg Creek, Alberta, Canada	71/7,224

72-Hole Record:

263, Tom Carter, 2003

18-Hole and Current Course Record:

61, Peter Tomasulo, 2005

36-Hole Record:


131, Bobby Kalinowski, 2003

54-Hole Record:

196, Mike Standly, 2003

Envirocare Utah Classic [24th of 31 official events]





Willow Creek Country Club

Sandy, UT

Kon Duko

September 8-11, 2005

Purse: \$475,000 Par: 35-37-72 Yards: 7.096

LEADERS: First Round—Charley Hoffman took the early lead, with a 6-under-par 66. Dave Christensen, Nick Cassini, Jeremy Anderson, Garrett Willis, Greg Kraft, Michael Clark II, Rich Barcelo and Jerry Smith were one shot back. Second Round-Brendon de Jonge, at 8-under-par 136, held a one-shot advantage over Kraft and Mathew Goggin. **Third Round**—Willis moved to 11-under-par 205, one stroke ahead of Goggin. Brian Henninger and de Jonge were two shots back.

CO 71 72 72

¢4 227 E0

Mortin Laird

CUT: 76 players at even-par 144 from a field of 156 professionals.

PRO-AM: Camilo Villegas, Ryan Hietala, Kris Cox, Brandt Snedeker, 48, \$387.50 each.

WEATHER: Mostly cloudy Thursday with a high of 90. Winds SSE at 10-15 mph. Scattered thunderstorms throughout the day Friday led to three suspensions of play. A dangerous situation forced a suspension of play at 10:05. Play resumed at 11 a.m. until lightning in the area forced a second suspension at 11:30 a.m. Play resumed at 4:15 p.m. and was officially called for the day due to a dangerous situation at 7:45 p.m. Suspensions throughout the day totaled 5:40. High of 82. Winds S at 8-18 mph. The second round resumed at 8 a.m. Saturday and was completed at 1:15 p.m. The third round began at 1:40 p.m. Play was suspended due to darkness at 7:45 p.m. Partly cloudy. High of 69. Winds NNW at 10-20 mph. The third round resumed at 7:30 a.m. Sunday and was completed at 8:10 a.m. Partly sunny, with a high of 70. Winds NW at 8-16 mph.

74 60 74 72

T40

ORDER OF FINISH				Ken Duke		69-71-72-73	285	\$4,227.50	Martin Laird	148	/4-69-/4-/2	289	\$1,650.62
				Jeff Freeman	T22	73-70-70-72	285	4,227.50	Kevin Durkin		72-72-75-71	290	1,496.25
Garrett Willis1	67-71-67-70	275	\$85,500.00	Jerry Smith	T22	67-72-72-74	285	4,227.50	Doug Garwood	T54	70-74-73-73	290	1,496.25
Kris CoxT2	71-68-69-68	276	35,466.67	Todd Tanner (Q)	T22	69-74-70-72	285	4,227.50	Tim O'Neal	T54	70-72-76-72	290	1,496.25
Brian HenningerT2	71-68-68-69	276	35,466.67	Shane Bertsch	T30	70-71-76-69	286	3,087.50	Dan Olsen	T54	72-72-74-72	290	1,496.25
Mathew GogginT2	68-69-69-70	276	35,466.66	Robert Garrigus	T30	71-73-67-75	286	3,087.50	Scott Petersen	T54	71-73-73-73	290	1,496.25
Dave ChristensenT5	67-74-68-70	279	18,050.00	Charley Hoffman	T30	66-77-70-73	286	3,087.50	Jason Schultz		74-70-72-74	290	1,496.25
Brendon de JongeT5	69-67-71-72	279	18,050.00	Rick Price	T30	72-71-74-69	286	3,087.50	Chad Wilfong	T54	70-73-73-74	290	1,496.25
Greg ChalmersT7	72-69-67-72	280	14,804.17	Jeremy Anderson		67-71-74-75	287	2,755.00	Grant Waite		72-72-74-73	291	1,389.38
Deane PappasT7	71-71-71-67	280	14,804.17	Wil Collins (Q)	T34	69-71-76-71	287	2,755.00	David Gossett (S)	T61	71-72-74-74	291	1,389.37
Tim WilkinsonT7	69-70-69-72	280	14,804.16	David McKenzie		72-72-73-70	287	2,755.00	Chris Botsford		73-71-76-72	292	1,306.25
Bill Haas10	69-72-72-68	281	12,825.00	Alex Aragon	T37	71-70-74-73	288	2,115.91	Gabriel Hjertstedt	T63	70-72-81-69	292	1,306.25
Keoke CotnerT11	72-71-71-68	282	10,925.00	Pat Bates		73-70-75-70	288	2,115.91	Cameron Percy		72-69-77-74	292	1,306.25
Ryan HietalaT11	70-69-73-70	282	10,925.00	Jason Buha	T37	70-73-74-71	288	2,115.91	Kyle Thompson	T63	71-73-72-76	292	1,306.25
Matthew JonesT11	76-65-70-71	282	10,925.00	Jason Caron	T37	71-70-71-76	288	2,115.91	Jóhnson Wagner	T63	71-71-75-75	292	1,306.25
Chris CouchT14	68-71-72-72	283	8,075.00	Erik Compton	T37	70-70-75-73	288	2,115.91	Nick Cassini		67-77-79-70	293	1,211.25
Jason DufnerT14	75-68-71-69	283	8,075.00	Brian Kortan	T37	71-71-71	288	2,115.91	Rich Morris (Q)		73-71-74-75	293	1,211.25
Nathan GreenT14	69-70-72-72	283	8,075.00	Jim McGovern		68-76-70-74	288	2,115.91	Jeffrey Overton (Q)	T68	75-69-76-73	293	1,211.25
Tom ScherrerT14	71-68-73-71	283	8,075.00	Fran Quinn	T37	71-69-73-75	288	2,115.91	Ben Portie (Q)	T71	72-72-76-74	294	1,128.13
Chris TidlandT14	76-66-70-71	283	8,075.00	Jeff Quinney	T37	74-70-76-68	288	2,115.91	Brent Schwarzrock		70-74-77-73	294	1,128.13
Chris BarylaT19	72-68-77-67	284	6,175.00	Bubba Watson		75-68-71-74	288	2,115.91	Kevin Gessino-Kraft		69-73-79-73	294	1,128.12
Greg KraftT19	67-70-73-74	284	6,175.00	John Mallinger (Q)	T37	71-70-71-76	288	2,115.90	Chris Starkjohann		70-73-73-78	294	1,128.12
Vance VeazeyT19	70-72-73-69	284	6,175.00	Tom Carter	T48	72-72-74-71	289	1,650.63	Steve Pate	75	73-71-74-77	295	1,068.75
Aaron BarberT22	71-71-71-72	285	4,227.50	Blaine McCallister	T48	70-74-75-70	289	1,650.63	Keith Huber		72-71-78-80	301	1,045.00
Matt BettencourtT22	70-73-74-68	285	4,227.50	John Morse	T48	70-74-74-71	289	1,650.63	(Q)=Open Qualifier; (S)=S	ponsor Exe	emption; T=Tie		
David BranshawT22	68-74-72-71	285	4,227.50	Rich Barcelo		67-71-75-76	289	1,650.62					
Michael Clark IIT22	67-77-74-67	285	4,227.50	Jess Daley	T48	69-70-74-76	289	1,650.62					

The following players did not finish: (C=cut, W=withdrew,

The following players did not finish: (C=cut, W=withdrew, D=disqualified)

C—145-Ahmad Bateman, Jeff Burns, Dave Cunningham, Joe Daley, Don Donatello, Tripp Isenhour, Kevin Johnson, Tom Johnson, Alan McLean, Keith Nolan, Payton Osborn, Todd Pinneo, Andrew Pratt, Brandt Snedeker, Brett Wayment, 146-Robin Freeman, Steve LeBrun, Craig Lile, Jon Rusk, Scott Sterling, Scott Weatherly, Matt Weibring, Tyler Williamson, 147-Jamie Broce, Rick Fehr, PH. Horgan III, Nick McKinlay, Andy Morse, Steve Runge, Jim Seki, Willie Wood, Mark Wurtz, Zoran Zorkic, 148-Joseph Alfieri, Jaxon Brigman, Barry Cheesman, Patrick Damron, Kim Felton, Scott Gump, Doug LaBelle II, Troy Matteson, Matt McQuillan, Chris Nallen, Steve Pleis, Kevin PomArleau, Tim Simpson, Tim Turpen, 149-Eric Axley, Guy Boros, Bubba Dickerson, Jeff Gove, Chris Kamin, Bryce Molder, Brian Smock, Kenneth Staton, Esteban Toledo, Chris Wollmann, 150-Kris Blanks, Robin Byrd, Todd Demsey, Jason Enloe, Jeff Klauk, Joel Kribel, 151-Kenny Knox, Steve Larick, 152-Jay Don Blake, Per-Ulrik Johansson, Scott Parel, Matthew Zions, 153-Scott Hailes, Bill Lunde, Kury Reynolds, Luke Swilor, 155-Steve Schneiter, Eric Wang. W—79-Stephen Gangluff, 78-James Blair, 75-Pete Jordan, 151-Camilo Villegas. D—80-Jin Park.

72-Hole Record:

266, Carl Paulson, 1999

18-Hole Record:

63, Mark Hensby, 2000; Joe Daley, 2001; David Sutherland, 2001; Scott Gump, 2003

36-Hole Record:

127, David Sutherland, 2001

54-Hole Record:

197, Carl Paulson, 1999

TOURNAMENT HISTORY

Year	Winner	Score	Runner-up	Score	Location	Par/Yards
NIKE U	TAH CLASSIC					
1999	Carl Paulson	266	Craig Bowden Marco Gortana	272	Willow Creek CC, San	ndy, UT72/7,104
BUY.CO	M UTAH CLASSIC					
2000	Andrew Morse	269	John Riegger	271	Willow Creek CC, San	ndy, UT72/7,104
2001	David Sutherland	272	Danny Briggs	273	Willow Creek CC, San	ndy, UT72/7,104
UTAH C	LASSIC					
2002	Arron Oberholser~	202	Doug Barron Brian Claar	204	Willow Creek CC, San	ndy, UT72/7,104
ENVIRO	CARE UTAH CLASSIC					
2003	Zach Johnson	267	Bobby Gage	268	Willow Creek CC, San	ndy, UT72/7,104
2004	Brett Wetterich	272	Ryuji İmada	273		ndý, UT72/7,104
			Franklin Langham			
2005	Garrett Willis	275	Kris Cox Brian Henninger	276	Willow Creek CC, San	ndy, UT72/7,096


Mathew Goggin

Kev: ~ = Weather-shortened

Mark Christopher Charity Classic

Presented by Adelphia [25th of 31 official events]





Empire Lakes Golf Club

Rancho Cucamonga, CA

September 15-18, 2005

Purse: \$475,000 Par: 35-36-71 Yards: 7,017

Camilo Villegas

LEADERS: First Round—Camilo Villegas was at 7-under-par 64 and led by one over Tom Scherrer and Andrew Pratt. Mike Heinen was two shots back. **Second Round**—Scherrer and Mathew Goggin shared the lead at 8-under 134. Jason Caron, Robin Byrd and Jason Dufner were one off the pace. **Third Round**—Caron and Spike McRoy shared the lead at 11-under 202. Jeff Klauk and Tom Carter were one behind.

.T20 64-72-73-69 278

\$5,533.75

Alex Rodger (Q)

CUT: 65 players at even-par 142 from a field of 156 professionals.

PRO-AM: Greg Kraft, 46, \$500.

WEATHER: Morning clouds and haze turned to sunny skies each day. Afternoon highs of 78-83. Winds were WSW at 5-15 mph.

.T44 70-71-71-71

\$1,852.50

ORDER OF FINISH

				B00 vveekiey120	/4-04-/2-08	2/8	5,533.75	Scott vveatherly144	/2-/U-/3-08	Z83	1,852.50
Troy Matteson1	67-70-67-67	271	\$85,500.00	Jaxon BrigmanT24	69-67-68-75	279	4,028.00	Todd TannerT47	73-67-74-70	284	1,704.07
Mathew Goggin <u>T</u> 2	71-63-71-68	273	35,466.67	Steve CollinsT24	73-69-67-70	279	4,028.00	Todd DemseyT47	71-71-71	284	1,704.06
Johnson WagnerT2	69-69-68-67	273	35,466.67	James H. McLeanT24	72-70-70-67	279	4,028.00	Andrew JohnsonT47	73-66-71-74	284	1,704.06
Spike McRoyT2	74-63-65-71	273	35,466.66	James OhT24	71-67-72-69	279	4,028.00	Brian SmockT47	70-70-71-73	284	1,704.06
Kevin Gessino-Kraft5	71-69-69-65	274	19,000.00	Garrett WillisT24	68-68-70-73	279	4,028.00	Ryan HietalaT51	71-70-70-74	285	1,615.00
David BranshawT6	69-69-66-71	275	15,912.50	Esteban ToledoT29	70-69-73-68	280	3,053.58	Jason Higton (Q)T51	69-71-73-72	285	1,615.00
Danny Ellis <u>T</u> 6	70-70-68-67	275	15,912.50	Keoke CotnerT29	72-70-69-69	280	3,053.57	Fran QuinnT51	67-75-73-70	285	1,615.00
John Mallinger (Q)T6	68-68-69-70	275	15,912.50	Jason DufnerT29	71-64-73-72	280	3,053.57	Jeff QuinneyT54	72-70-72-72	286	1,555.63
Robin ByrdT9	69-66-71-70	276	10,992.86	Jason EnloeT29	71-71-68-70	280	3,053.57	Michael Mayer (Q)T54	73-68-72-73	286	1,555.62
Keith HuberT9	68-68-71-69	276	10,992.86	Bill Haas <u>T</u> 29	70-71-66-73	280	3,053.57	Sean_PacettiT56	71-70-71-75	287	1,508.13
Tom JohnsonT9	71-70-66-69	276	10,992.86	Andrew Pratt (Q)T29	65-74-68-73	280	3,053.57	Jeff BurnsT56	71-70-69-77	287	1,508.12
Jeff KlaukT9	70-68-65-73	276	10,992.86	Steve RungeT29	68-74-69-69	280	3,053.57	Matthew Jones58	73-69-71-76	289	1,472.50
Tom Scherrer <u>T</u> 9	65-69-73-69	276	10,992.86	Chad CollinsT36	67-74-69-71	281	2,422.50	Jim McGovernT59	69-70-76-75	290	1,436.88
Jason CaronT9	68-67-67-74	276	10,992.85	Jess DaleyT36	69-70-73-69	281	2,422.50	Chip BeckT59	73-69-70-78	290	1,436.87
Tom CarterT9	67-70-66-73	276	10,992.85	Brendon de JongeT36	71-69-70-71	281	2,422.50	Bill LundeT61	72-69-76-74	291	1,389.38
Michael Clark IIT16	68-69-68-72	277	7,362.50	Scott GumpT36	71-70-70-70	281	2,422.50	Bubba DickersonT61	70-72-73-76	291	1,389.37
Joe DaleyT16	70-71-65-71	277	7,362.50	Mike HeinenT36	66-70-72-73	281	2,422.50	Ryan Howison63	70-70-77-75	292	1,353.75
Scott PetersenT16	70-70-66-71	277	7,362.50	Peter TomasuloT36	70-69-72-70	281	2,422.50	Dave Stockton, Jr. (S)64	73-69-75-76	293	1,330.00
Jerry SmithT16	68-71-68-70	277	7,362.50	Steve Pate (S)T42	69-67-72-74	282	2,042.50	Zoran Zorkic65	70-69-78-82	299	1,306.25
Kris CoxT20	73-69-67-69	278	5,533.75	Chad WilfongT42	73-69-69-71	282	2,042.50	(Q)=Open Qualifier; (S)=Sponsor Exe	mption; I=Iie		
Scott DunlapT20	73-68-70-67	278	5.533./5	Tommy Barber (Q)T44	72-70-69-72	283	1.852.50				

The following players did not finish: (C=cut, W=withdrew, D=disqualified)
C—143-Ryan Armour, Rich Barcelo, Ahmad Bateman, Pat Bates, Matt Brost, Barry Cheesman, Kevin Durkin, Per-Ulrik Johansson, Kenny Knox, Doug LaBelle II, Steve Larick, Craig Lile, Mike Miles, Deane Pappas, Scott Parel, Dicky Pride, Bubba Watson, Matt Weibring, 144-Eric Axley, Kris Blanks, Chris Couch, Brad Fabel, P.H. Horgan III, Brian Kortan, Cliff Kresge, Joel Kribel, Andy Morse, Chris Nallen, Keith Nolan, Tim O'Neal, Anthony Painter, Todd Pinneo, Brent Schwarzrock, Eric Wang, 145-Jason Buha, Craig Carmichael, Doug Garwood, Kevin Johnson, Casey Martin, Alan McLean, Jon Rusk, Kyle Thompson, Chris Tidland, 146-Alex Aragon, Shane Bertsch, Matt Bettencourt, Jamie Broce, Nick Cassini, Brian Henninger, Charley Hoffman, Gundy Jones, Scott Miller, Steve Pleis, Mike Springer, 147-Guy Boros, Geoffrey Dean, Kim Felton, Robin Freeman, Wayne Grady, Scott Henderson, Tripp Isenhour, Greg Kraft, BryantO, Payton Osborn, Rick Price, Brandt Snedeker, Scott Sterling, Tim Turpen, 148-Richie Coughlan, Gabriel Hjertstedt, Cameron Percy, 149-Patrick Damron, Steve Haskins, Chris Kamin, Martin Laird, Bryce Molder, Chris Wollmann, 150-Scott Gordon, Isaac Jimison, Steve LeBrun, Chris Starkjohann, Grant Waite, 151-Joseph Alfieri, Jeff Freeman, 152-Ben Bates, Alan Sorensen, 153-Mark Wurtz, 154-Chris Baryla, Kenneth Staton, 165-Kenny G. W—Jeremy Anderson.

72-Hole Record:

267, Brad Elder, 1999; D.A. Points, Rod Pampling, Mark

Current Course 18-Hole Record:

62, Jess Daley, 2003

Tournament 18-Hole Record:

62, Steve Haskins, 1991; Jess Daley 2003

36-Hole Record:

130, Bubba Watson, 2004

54-Hole Record:

197, Patrick Lee, 1999; James Oh, 2003

TOURNAMENT HISTORY

, , ,		,, ,,,,,,,,,,,,,,,,,,,,,,,,,,,,,,,,,,,,				
Year	Winner	Score	Runner-up	Score	Location	Par/Yards
MIKE IN	LAND EMPIRE OPEN					
1994	Skip Kendall~	197	Emlyn Aubrey	203	Moreno Valley Ranch GC, . Moreno Valley, CA	72/6,680
1995	Jeff Brehaut~	204	Danny Briggs David Toms Rob Moss	205	Moreno Valley Ranch GC, .	
1996	Jim Estes	272	Rob Moss	273	Moreno Valley Ranch GC, .	
1997	Mark Carnevale	274	David Jackson	276	Moreno Valley Ranch GC, .	
1998	Charles Raulerson .	268	Jay Williamson	271	Moreno Valley Ranch GC, .	
1999	Brad Elder	267	Dick Mast	270	Moreno Valley, GA Moreno Valley, Ranch GC, . Moreno Valley, CA	72/6,885
RIIVCO	M INLAND EMPIRE O	DEN			wiorono vanoy, or t	
2000	Scott Petersen		Craig Kanada Chris Smith Keith Clearwater Eric Johnson Michael Muehr Lee Porter		Empire Lakes GC,Rancho Cucamonga, CA	72/6,972
2001	D.A. Points*	267	Rod Pampling Mark Wurtz		Empire Lakes GC, Rancho Cucamonga, CA	72/6,972
STATE F	ARM OPEN				g .	
2002	Andy Miller*		Doug Garwood John Restino Dave Stockton, Jr		Empire Lakes GC, Rancho Cucamonga, CA	72/7,017
MARK (CHRISTOPHER CHARIT	TY CLASSIC	C PRESENTED BY A	DELPHIA		
2003	James Oh*	268	Jess Daley	268	Empire Lakes GC, Rancho Cucamonga, CA	72/7,017
2004	Scott Dunlap	272	Scott Gutschewsk Bubba Watson	ki275	Empire Lakes GC,	71/7,017
2005	Troy Matteson	271	Bubba Watson Mathew Goggin . Johnson Wagner	273	Empire Lakes GC,Rancho Cucamonga, CA	71/7,017

Key: ~ = Weather-shortened * = Playoff

Albertsons Boise Open

\$117,000

Presented by First Health [26th of 31 official events]



Winner: GREG CHALMERS

66-65-69-69 269 (-15)

Hillcrest Country Club

Boise, ID

September 22-25, 2005

Purse: \$650,000 Par: 36-35-71 Yards: 6.769

Potor Tomaculo

LEADERS: First Round—John Mallinger was at 7under-par 64 and led by one over Scott Ğump, Danny Ellis, Brian Henninger and Joe Daley. Seven others were two back. **Second Round**—Greg Chalmers was at 11-under 131 and led by two over Camilo Villegas. Nathan Green, Charley Hoffman, Ellis, Troy Matteson and Keith Huber were two off the pace. Third Round—Chalmers was at 13-under 200 and led Green by one. Huber was two back.

T15 70.60.71.67 277

¢0 441 2E

Dial Fabr

CUT: 61 players at 2-under 140 from a field of 156 professionals.

PRO-AM: Esteban Toledo, 48, \$500.

WEATHER: Mostly sunny Thursday, with a high of 77. Winds N at 5-10 mph. Mostly sunny Friday, with a high of 68. Winds NW at 15-25 mph and gusts to 30 mph. Mostly cloudy Saturday, with on-and-off sprinkles. High of 52. Winds NE at 3-8 mph. Early frost Sunday delayed the start of play for 15 minutes. Otherwise, mostly sunny skies. High of 68. Winds NW at 5-10 mph.

T/11 66-71-60-76

ORDER OF FINISH

UKDEK OF FINISH		reter ioniasuro113	/0-09-/1-0/	211	φ9,441.ZO	NICK FEIII141	00-71-09-70	202	\$2,010.20
OIIDEII OI TIITIOII		Jimmy WalkerT15	67-70-72-68	277	9,441.25	Mathew GogginT41	67-70-74-71	282	2,616.25
Won with a birdie-3 on the first playoff hole		Matt WeibringT15	67-69-72-69	277	9,441.25	Ryan HietalaT41	72-66-71-73	282	2,616.25
	\$117,000.00	David BranshawT23	68-71-71-68	278	5.876.00	Jeff QuinneyT41	70-69-73-70	282	2,616.25
Danny Ellis	70,200.00	Joe DaleyT23	65-72-69-72	278	5,876.00	Jim RutledgeT41	71-69-71-71	282	2,616.25
Nathan GreenT3 68-66-67-69 270	37,700.00	Tom ScherrerT23	69-71-68-70	278	5,876.00	Grant WaiteT41	69-71-68-74	282	2,616.25
Troy MattesonT3 66-68-69-67 270	37,700.00	Brent SchwarzrockT23	67-69-70-72	278	5,876.00	Chad WilfongT41	66-72-71-73	282	2,616.25
Brian HenningerT5 65-71-67-70 273	24,700.00	Vance VeazeyT23	68-69-73-68	278	5,876.00	Bill LundeT49	69-71-74-70	284	2,275.00
Camilo VillegasT5 68-65-72-68 273	24,700.00	Eric AxleyT28	67-69-70-73	279	4,582.50	David McKenzieT49	69-71-66-78	284	2,275.00
Cliff KresgeT7 70-69-66-69 274	20,962.50	John Engler (Ω)T28	69-69-70-71	279	4,582.50	Casey Wittenberg (Q)T49	67-73-74-70	284	2,275.00
Jason SchultzT7 68-67-69-70 274	20,962.50	Matt Hansen (Q)T28	67-69-74-69	279	4,582.50	Jason BuhaT52	70-70-75-70	285	2,145.00
Matt Hendrix (S)T9 67-69-71-68 275	18,200.00	Jerry SmithT28	68-69-74-68	279	4,582.50	Craig CarmichaelT52	68-72-72-73	285	2,145.00
Keith HuberT9 68-66-68-73 275	18,200.00	Barry CheesmanT32	68-72-72-68	280	3,965.00	Todd DemseyT52	66-74-71-74	285	2,145.00
Steven BowditchT11 70-68-72-66 276	14,300.00	Kris CoxT32	66-71-73-70	280	3,965.00	Gabriel HjertstedtT52	67-71-73-74	285	2,145.00
Robert GarrigusT11 67-69-70-70 276	14,300.00	Ken DukeT32	72-67-73-68	280	3,965.00	David Morland IVT52	68-70-73-74	285	2,145.00
Charley HoffmanT11 67-67-71-71 276	14,300.00	John MallingerT32	64-71-72-73	280	3,965.00	Bubba DickersonT57	70-69-73-74	286	2,031.25
Bubba WatsonT11 66-70-70 276	14,300.00	Pat BatesT36	69-71-69-72	281	3,380.00	Brad FabelT57	70-69-73-74	286	2,031.25
Jeff FreemanT15 67-72-72-66 277	9,441.25	Doug GarwoodT36	68-70-72-71	281	3,380.00	Fran Quinn59	67-73-77-71	288	1,982.50
Kevin Gessino-KraftT15 68-71-70-68 277	9,441.25	Scott GumpT36	65-74-71-71	281	3,380.00	Casey Martin (S)T60	69-70-76-75	290	1,933.75
Bill HaasT15 70-68-71-68 277	9,441.25	Chris NallenT36	73-67-74-67	281	3,380.00	Dicky PrideT60	70-70-74-76	290	1,933.75
Matthew JonesT15 68-70-74-65 277	9,441.25	Jeff Overton (Ω)T36	68-70-70-73	281	3,380.00	(Q)=Open Qualifier; (S)=Sponsor Exe	emption; T=Tie		
Brian SmockT15 71-68-72-66 277	9,441.25	Ben BatesT41	69-70-72-71	282	2,616.25				

The following players did not finish: (C=cut, W=withdrew, D=disqualified)
C—141-Jeremy Anderson, Matt Bettencourt, Steve Collins, Kevin Durkin, Tom Johnson, Doug LaBelle II, Brandt Snedeker, Johnson Wagner, John Wallace, Boo Weekley, Tim Wilkinson, 142-Steven Alker, Tom Carter, Nick Cassini, Keoke Cotner, Stuart Deane, Jason Enloe, Brian Kortan, Steve Larick, Scott Parel, Kyle Thompson, Chris Tidland, Scott Weatherly, Garrett Willis, 143-Scott Dunlap, Jason Gore, Nick Jones, Greg Kraft, David Lebeck, Jim McGovern, Scott McNeil, Scott Petersen, Steve Runge, Tim Simpson, Tyler Williamson, Zoran Zorkic, 144-Aaron Barber, Rich Barcelo, Shane Bertsch, Robin Byrd, Brendon de Jonge, Andrew Johnson, Spike McRoy, Steve Pleis, Jeff Thomsen, Esteban Toledo, Chris Wollmann, 145-Jaxon Brigman, Jamie Broce, Dave Christensen, Chad Collins, Erik Compton, Scott Harrington, Kevin Johnson, Brad Klapprott, Steve LeBrun, Andy Morse, Sean Pacetti, Anthony Painter, Cameron Percy, Todd Pinneo, Rick Price, Scott Sterling, 146-Gundy Jones, Jeff Klauk, Martin Laird, Tim O'Neal, Dan Olsen, Deane Pappas, 147-Mark Wurtz, 148-Ryan Armour, Jeff Burns, Jason Duriner, Scott Gardiner, Jeff Gove, Wayne Grady, Joel Kribel, Willie Wood, 149-Kim Felton, Pete Jordan, John Mills, Mark Wiebe, 150-Michael Clark II, Andrew Pratt, Ron Rawls, 152-Graham Delaet, Alan McLean, Bryce Molder, 153-Kris Blanks, W—Chris Couch, 74-Joseph Alfieri, 73-James Oh, 71-Craig Lile, 70-Ahmad Bateman. D—Guy Boros.

72-Hole Record: 265, Mike Sposa, 1998

18-Hole Record:

36-Hole Record:

54-Hole Record:

TOURNAMENT HISTORY

Year	Winner	Score	Runner-up	Score	Location	Par/Yards
BEN HO	GAN BOISE OPEN					
1990	Ricky Smallridge#	199	David Hobby Robert Thompsor Greg Whisman	1	Hillcrest CC, Boise,	D71/6,739
1991 1992	Russell Beiersdorf: Jaime Gomez#		Rich Parker Sean Murphy		Hillcrest CC, Boise, Hillcrest CC, Boise,	
	DISE OPEN					
1993 1994 1995	Tommy Moore# Keith Fergus#* Frank Lickliter#	198	Olin Browne Bill Murchison Kevin Burton Craig Kanada	198	Hillcrest CC, Boise, Hillcrest CC, Boise, Hillcrest CC, Boise,	D71/6,773 D71/6,773 D71/6,773
1996	Matt Gogel		David Berganio, C Brett Quigley Stewart Cink			D71/6,685
1997 1998	lain Steel Mike Sposa		Carl Paulson Notah Begay III Dennis Paulson		Hillcrest CC, Boise, Hillcrest CC, Boise,	D
1999	Carl Paulson	266	Joel Edwards Michael Muehr	270	Hillcrest CC, Boise,	D71/6,885
	M BOISE OPEN					
2000	Tim Clark		Patrick Burke Steve Haskins	275		D71/6,698
2001	Michael Long	270	Tjaart Van der W		Hillcrest CC, Boise,	D71/6,698
	SONS BOISE OPEN					
2002	Jason Gore	273	Emlyn Aubrey Barry Cheesman	275	Hillcrest CC, Boise,	D71/6,765
2003 2004	Roger Tambellini Scott Gump	270	Tripp Isenhour Michael Long Jimmy Walker	272	Hillcrest CC, Boise,	D71/6,769 D71/6,769
2005	Greg Chalmers*	269	Danny Ellis	269	Hillcrest CC, Boise,	D71/6,769

Key: * = Playoff # = 54-hole tournament

Oregon Classic Presented By Kendall Automotive Group [27th of 31 official events]





Shadow Hills Country Club

Eugene, OR

September 29-October 2, 2005

Purse: \$450,000 Par: 36-36—72 Yards: 7,020

Joe Daley.....

LEADERS: First Round—Tim Wilkinson and David Morland IV shared the lead at 7-under-par 65. Jeff Gove, Kris Cox and Jon Mills were one shot back. Second Round—Esteban Toledo, Gove and Wilkinson were tied at 10-under 134. Cox and Mills were one off the pace. Third Round—Gove moved to 15-under 201 and led by three over Jamie Broce, Cox, Wilkinson and Toledo. Bill Haas and Morland were five off the lead.

72-72-67

\$4,114.29

Jim McGovern

..T22

CUT: 61 players at 2-under 140 from a field of 144 professionals.

PRO-AM: Scott Petersen, 47, \$500.

WEATHER: Mostly sunny skies Thursday, with winds SSW at 6-14 mph. The high reached 83. Overcast skies, with late afternoon showers Friday. Winds SE at 8-14 mph and the high temperature reaching 72. Mostly cloudy, with a trace of rain in the mid-afternoon Saturday. Winds SSW at 8-14 mph. High of 64. Moderate to occasionally heavy rain Sunday. Showers began at 9 a.m. Play suspended at 9:55 a.m. Fourth round canceled at 11:30 a.m. High of 50 at noon.

...T43

69-71-74

\$1,740.00

ORDER OF FINISH

UIIDEII UI TIINIUII				Doug GarwoodT22	73-70-68	211	4,114.29	David McKenzieT43	74-68-72	214	1,740.00
Jeff Gove1	66-68-67	201	\$81,000.00	Jeff QuinneyT22	71-73-67	211	4.114.29	Alan McLeanT43	73-70-71	214	1.740.00
Jamie BroceT2	72-65-67	204	29,700.00	Johnson WägnerT22	73-69-69	211	4.114.29	John Merrick (Q)T43	72-72-70	214	1.740.00
Kris CoxT2	66-69-69	204	29,700.00	Greg KraftT22	68-72-71	211	4,114.28	Steven AlkerT49	72-72-71	215	1,563.75
Esteban ToledoT2	68-66-70	204	29,700.00	Camilo VillegasT22	70-67-74	211	4,114.28	Matt BettencourtT49	73-68-74	215	1,563.75
Tim WilkinsonT2	65-69-70	204	29,700.00	Grant WaiteT22	70-71-70	211	4.114.28	Troy MattesonT49	74-70-71	215	1.563.75
Bill HaasT6	74-66-66	206	15,637.50	Brendon de JongeT29	71-70-71	212	2,846.25	Brandt SnedekerT49	76-68-71	215	1,563.75
David Morland IVT6	65-73-68	206	15,637.50	Brian HenningerT29	75-69-68	212	2,846.25	Keoke CotnerT53	72-72-72	216	1,440.00
Jeff Freeman8	67-73-67	207	13,950.00	Scott PetersenT29	71-71-70	212	2,846.25	Brian KortanT53	74-69-73	216	1,440.00
Jeremy AndersonT9	72-65-71	208	11,250.00	Chez Reavie (S)T29	70-74-68	212	2,846.25	David Lebeck (Q)T53	71-71-74	216	1,440.00
Greg ChalmersT9	73-67-68	208	11,250.00	Boyd SummerhaysT29	71-71-70	212	2,846.25	John E. MorganT53	75-69-72	216	1,440.00
Charley HoffmanT9	67-70-71	208	11,250.00	Peter TomasuloT29	72-69-71	212	2,846.25	Dicky PrideT53	69-74-73	216	1,440.00
Jon MillsT9	66-69-73	208	11,250.00	Matt WeibringT29	70-73-69	212	2,846.25	Tim SimpsonT53	75-68-73	216	1,440.00
Tom ScherrerT9	69-73-66	208	11,250.00	Chad WilfongT29	75-67-70	212	2,846.25	Boo WeekleyT53	70-70-76	216	1,440.00
Ryan ArmourT14	72-67-70	209	8,100.00	Shane BertschT37	69-70-74	213	2,205.00	Jeff BurnsT60	69-73-75	217	1,327.50
Scott DunlapT14	69-70-70	209	8,100.00	Kevin DurkinT37	73-70-70	213	2,205.00	Nick CassiniT60	72-72-73	217	1,327.50
Kevin Gessino-KraftT14	69-74-66	209	8,100.00	John Ellis (S)T37	73-69-71	213	2,205.00	Mathias GronbergT60	70-73-74	217	1,327.50
Barry CheesmanT17	69-72-69	210	6,300.00	Ryan HietalaT37	69-67-77	213	2,205.00	Jaxon BrigmanT63	70-69-79	218	1,271.25
Jason EnloeT17	71-72-67	210	6,300.00	Jerry SmithT37	69-72-72	213	2,205.00	Ryan Ellis (Q)T63	72-71-75	218	1,271.25
Robert GarrigusT17	68-71-71	210	6,300.00	Scott WeatherlyT37	72-72-69	213	2,205.00	Jay Morgan (Q)T65	73-68-78	219	1,226.25
Spike McRoyT17	73-70-67	210	6,300.00	Todd DemseyT43	73-71-70	214	1,740.00	Brian SmockT65	71-72-76	219	1,226.25
Bubba WatsonT17	73-66-71	210	6,300.00	Doug LaBellé IIT43	73-70-71	214	1,740.00	(Q)=Open Qualifier; (S)=Sponsor Exe	mption; T=Tie		

The following players did not finish: (C=cut, W=withdrew,

The following players did not finish: (C=cut, W=withdrew, D=disqualified)
C—145-Rich Barcelo, Jason Buha, Jason Dufner, Stephen Gangluff, Scott Gardiner, Gabriel Hjertstedt, Matthew Jones, Craig Lile, Jim Rutledge, Zoran Zorkic, 146-Craig Carmichael, Tom Carter, Jess Daley, Jeff Klauk, Steve LeBrun, Brent Schwarzrock, 147-Lindsay Bernakevitch, Chad Collins, Matt Hendrix, Tom Johnson, Martin Laird, Chris Nallen, Dan Olsen, Andrew Pratt, Fran Quinn, Steve Runge, Jason Schultz, Chris Tidland, Mark Wiebe, Tyler Williamson, Chris Wollmann, 148-Jay Don Blake, Steven Bowditch, Dave Christensen, Erik Compton, Chris Couch, Andrew Johnson, Bryce Molder, Tim O'Neal, Anthony Painter, Scott Sterling, 149-Wayne Grady, Pete Jordan, Steve Pleis, John Robertson, 150-Notah Begay III, Robin Freeman, Nathan Green, Kevin Johnson, Joel Kribel, Bill Lunde, Cameron Percy, Corey Prugh, Roger Tambellini, Vance Veazey, Euan Walters, 151-Kendall Critichtield, Keith Huber, Garth Mulroy, 152-Rick Fehr, Mark Keating, 153-Jason Caron, Casey Martin, John Morse, Scott Parel, 154-Guy Boros, Bubba Dickerson, Chris Griffin, Andy Morse, Jesse Mueller, Todd Pinnen, Kyle Thompson, 156-Ahmad Bateman, Cliff Kresge, 157-Eric Axley, 158-Bryce Fisher. W—Aaron Barber. D—71-Ben Bates.

TOURNAMENT HISTORY

Year	Winner	Score	Runner-up	Score	Location	Par/Yards
NIKE OF	REGON CLASSIC					
1998	Charles Raulerson	272	Notah Begay III Tom Scherrer	277	Shadow Hills CC, Junction City, OR	72/7,007
1999	Kelly Gibson	279	John Elliott Craig Perks	280	Shadow Hills CC, Junction City, OR	72/7 007
	M OREGON CLASSIC		orang r orno minimi	200	chader time co, canoner city, cit in	
		272	I I - D - IIII	274	Ch - d Lill - CC	70 /7 007
2000	Keoke Cotner	212	Jody Bellflower Tommy Biershenk		Shadow Hills CC, Junction City, OR	72/7,007
2001	No Tournament**		,		Shadow Hills CC, Junction City, OR	72/7,007
OREGO	N CLASSIC PRESENTED	BY KEN	DALL AUTOMOTIVE	GROUP		
2002	Jason Gore	270	Marco Dawson Jeff Freeman Patrick Moore Arron Oberholser Tag Ridings	273	Shadow Hills CC, Junction City, OR	72/7,104
2003	Chris Couch*	274	Jason Bohn	274	Shadow Hills CC, Junction City, OR	72/7 በ20
2004	Jeff Quinney		Barry Cheesman		Shadow Hills CC, Junction City, OR	
0005	1 ((0	004	David McKenzie	004	01 1 1111 00 1 11 01 00	70 /7 000
2005	Jeff Gove~	201	Jaime Broce Kris Cox Esteban Toledo	204	Shadow Hills CC, Junction City, OR	72/7,020

Key: * = Playoff ~ = Weather-shortened **=Canceled (Events of September 11)

Tim Wilkinson

72-Hole Record: 270, Jason Gore, 2002 18-Hole Record: 63, Jeff Quinney, 2004 36-Hole Record: 54-Hole Record: 199, Jason Gore, 2002

\$1,607.14

Gila River Golf Classic

Presented by Wild Horse Pass [28th of 31 official events]



Whirlwind Golf Club (Cattail Course)

Chandler, AZ

October 6-9, 2005

Purse: \$450,000 Par: 36-36—72 Yards: 7,366

LEADERS: First Round—Mathias Gronberg, Brent Schwarzrock and David McKenzie, at 8-under-par 64, held a one-shot lead over Nick Cassini, Steven Alker and Jeff Gove. Second Round—Doug LaBelle II moved to 14-under-par 130, one shot clear of Cassini and McKenzie. Third Round-McKenzie, at 18-under-par 198, held a two-stroke cushion over Jon Mills. Cassini and Craig Bowden were five shots behind.

Greg KraftT19 69-70-69-70 278

CUT: 71 players at 4-under-par 140 from a field of 144 professionals.

PRO-AM: Jeff Gove, 45, \$500.

Donnie Hammond

WEATHER: Mostly sunny Thursday, with a high of 98. Winds SW at 8-15 mph. Mostly sunny Friday, with a high of 97. Winds SW at 8-15 mph. Partly cloudy Saturday, with a high of 97. Winds ESE at 8-15 mph in the morning, increasing to SSW at 15-25 mph in the afternoon. Gusts reached 35 mph. Partly cloudy and breezy Sunday, with cooler temperatures. High of 89. Winds W at 15-25 mph.

.....T46 69-70-71-71 281

ORDER OF FINISH

David McKenzie	OUDEN OF THEOL				Jeff Overton (Q)	T19	70-69-72-67	278	4,770.00	Doug LaBelle IIT46	66-64-76-75	281	1,607.14
Jerry Smith 3 66-66-73-66 271 30,600.00 Jaxon Brigman 728 72-88-70-89 279 2,862.00 Mathias Gronberg 753 64-72-76-70 282 1,485.00 Camiron Percy 74 68-67-69-69 273 19,800.00 Scott Gardiner 728 68-72-677 279 2,862.00 Roper Tambelini 753 70-70-71-71 282 1,485.00 Camirol Villegas 74 88-66-72-67 273 19,800.00 Robert Garrigus 728 68-76-74-71 279 2,862.00 Don Yrene 753 70-70-71-71 282 1,485.00 Charley Hoffman 6 68-64-74-68 274 16,200.00 Jeff Gove 728 65-71-68-75 279 2,862.00 Jeremy Anderson 756 66-71-72-74 283 1,383.75 Craig Carmichael 77 70-70-70-65 275 14,512.50 Jill Haas. 728 69-88-72-70 279 2,862.00 Jeremy Anderson 756 67-72-74 283 1,383.75 Craig Carmichael 77 70-70-70-65 275 14,512.50 Joel Kribel 728 70-68-71-70 279 2,862.00 Jeremy Anderson 756 67-72-69-75 283 1,383.75 Craig Carmichael 77 70-70-70-65 275 14,512.50 Joel Kribel 728 70-88-71-70 279 2,862.00 Madalisto Muthlya (Q) 756 67-88-73-75 283 1,383.75 Chis Wollmann 79 70-66-69-71 276 12,150.00 Spike McRoy 728 68-70-73-70 279 2,862.00 Jim Rutledge 756 67-68-73-70 283 1,383.75 Chris Wollmann 79 69-70-71-66 276 12,150.00 Dicky Pride 728 66-70-73-70 279 2,862.00 Jim Rutledge 756 67-68-72 283 1,383.75 Chris Wollmann 79 69-70-71-66 276 12,150.00 Fran Quinn 728 67-67-70-75 279 2,862.00 Scott Weatherly 756 67-68-72 283 1,383.75 Paul Gow 712 70-67-69-71 277 8,292.86 Wil Collins (Q) 738 71-68-73-68 279 2,862.00 Steven Alker 762 69-70-70 284 1,237.50 Rayn Hietala 712 71-68-69-91 277 8,292.86 Wil Collins (Q) 738 71-68-73-70 279 2,862.00 Steven Alker 762 69-70-76 284 1,237.50 Rayn Hietala 712 71-68-69-91 277 8,292.86 Brendon de Jonge 738 70-69-71-70 280 2,030.63 Bryce Molder 762 69-71-73 284 1,237.50 Rayn Hietala 712 71-68-69-70-99 277 8,292.86 Brendon de Jonge 738 70-69-71-70 280 2,030.63 Bryce Molder 762 69-71-73 284 1,237.50 Rayn Hietala 712 71-68-69-70-99 277 8,292.86 Johnson Wagner 738 70-69-71-70 280 2,030.63 Bryce Molder 762 69-71-73 284 1,237.50 Rayn Hietala 712 71-68-69-70-99 277 8,292.86 Johnson Wagner 738 70-69-71-70 280 2,030.63 Bryce Molder 762 69-71-73 284 1,	David McKenzie1	64-67-67-70		\$81,000.00			70-68-72-68	278	4,770.00	Rick PriceT46	69-70-69-73	281	
Camieron Percy. T4 68-66-98 273 19,800.00 Scott Gardiner T28 68-77-72 279 2,862.00 Bon Yrene T53 70-70-71-71 282 1,485.00 Charley Hoffman	Jon Mills2			48,600.00			74-64-70-70	278					
Camilo Villegas T.4 68-66-72-67 273 19,800.00 Robert Garrigus T.28 68-66-74-71 279 2,862.00 Don Yrene T.53 70-70-71-71 282 1,485.00 Don Yrene T.53 70-70-71-71 283 1,383.75 Craig Don Yrene T.54 70-70-71-71 283 1,383.75 Craig Don Yrene T.54 70-70-71-71 283 1,383.75 Craig Don Yrene T.54 70-70-71-71 282 2,862.00 Don Yrene T.54 70-70-71-71 283 1,383.75 Craig Don Yrene T.54 70-70-71-	Jerry Smith3				Jaxon Brigman	T28				Mathias GronbergT53			
Chairey Hoffman 6 6 68-64-74-68 274 16,200.00 Jeff Gove 728 65-71-68-75 279 2,862.00 Jeremy Anderson. 756 66-71-72-74 283 1,383.75 Craig Bowden 77 67-70-66-72 275 14,512.50 Bill Haas 728 69-68-72-70 279 2,862.00 Craig Lile 756 67-72-69-75 283 1,383.75 Craig Carmichael 77 70-70-70-65 275 14,512.50 Joel Kribel 728 70-68-71-70 279 2,862.00 Madalisto Muthiya (Q) 756 67-72-69-75 283 1,383.75 Bubba Dickerson 79 70-66-69-71 276 12,150.00 Spike McRoy 728 68-70-73-68 279 2,862.00 Madalisto Muthiya (Q) 756 67-72-69-75 283 1,383.75 Chris Wollmann 79 69-70-71-66 276 12,150.00 Spike McRoy 728 68-70-73-70 279 2,862.00 Jim Rutledge 756 73-67-67-76 283 1,383.75 Chris Wollmann 79 69-70-71-66 276 12,150.00 Fran Quinn 728 67-67-70-73 279 2,862.00 Scott Weatherly 756 67-66-76-72 283 1,383.75 Chris Wollmann 79 69-70-71-66 276 12,150.00 Fran Quinn 728 67-67-70-75 279 2,862.00 Scott Weatherly 756 67-66-76-76 283 1,383.75 Paul Gow 712 70-70-72-80 277 8,292.86 Wil Collins (Q) 738 71-68-73-68 280 2,030.63 Danny Ellis 75-70-72-80 284 1,237.50 Ryan Hietala 712 70-67-69-71 277 8,292.86 Wil Collins (Q) 738 71-68-73-68 280 2,030.63 Danny Ellis 750-70-76-80 284 1,237.50 Chad Wilfong 712 69-67-73-68 277 8,292.86 Leoke Cotner 738 69-69-72-70 280 2,030.63 Bryce Molder 162 68-68-80-72 284 1,237.50 Chad Wilfong 712 69-69-73-68 277 8,292.86 Johnson Wagner 738 70-69-71-0 280 2,030.63 Bryce Molder 162 68-68-80-72 284 1,237.50 Like Wilfong 712 69-69-70-69 277 8,292.86 Johnson Wagner 738 70-69-71-0 280 2,030.63 Bryce Molder 162 68-71-73 284 1,237.50 Jeff Klauk 712 71-64-69-73 277 8,292.86 Wilf Collins (S) 738 71-68-71-70 280 2,030.63 Bryce Molder 762 68-71-73 284 1,237.50 Jeff Klauk 712 71-64-69-73 277 8,292.85 Kevin Gession-Kraft 738 68-71-71-70 280 2,030.62 Jimmy Walker 762 72-64-76-72 284 1,237.50 Jeff Klauk 712 71-64-69-73 277 8,292.85 Kevin Gession-Kraft 738 68-71-71-70 280 2,030.62 Jimmy Walker 762 77-73-75 285 1,145.50 Jason Enloe 719 70-66-71-71 278 4,770.00 Brendan Jones 738 70-69-71-72 280 2,030.62 Jimmy Walker 762 77-73-75 285 1,145.50 Jaso	Cameron PercyT4	68-67-69-69		19,800.00	Scott Gardiner	T28							
Craig Bowden T7 67-70-66-72 275 14,512.50 Bill Haas. T28 69-68-72-70 279 2,862.00 Craig Lile T56 67-68-73-75 283 1,383.75 Bubba Dickerson T9 70-66-69-71 276 12,150.00 Spike McRoy. T28 68-70-73-86 279 2,862.00 Madalisto Muthlya (Q) T56 67-72-69-75 283 1,383.75 Bubba Dickerson T9 70-66-69-71 276 12,150.00 Spike McRoy. T28 68-70-73-80 279 2,862.00 Madalisto Muthlya (Q) T56 67-72-69-75 283 1,383.75 Chez Reavie (Q) T9 67-68-74-67 276 12,150.00 Dicky Pride. T28 66-70-73-70 279 2,862.00 Scott Weatherly. T56 67-66-78-72 283 1,383.75 Chez Reavie (Q) T9 67-68-74-67 276 12,150.00 Dicky Pride. T28 66-70-73-70 279 2,862.00 Scott Weatherly. T56 67-66-78-72 283 1,383.75 David Branshaw. T12 67-70-72-88 277 8,292.86 Bubba Watson. T28 66-70-70-73 279 2,862.00 Steven Alker T62 65-72-74-73 284 1,237.50 Paul Gow T12 70-67-69-71 277 8,292.86 Wil Collins (Q) T38 71-68-73-68 280 2,030.63 Danny Ellis T62 69-67-76-72 284 1,237.50 Matt Weibring T12 69-67-73-88 277 8,292.86 Brendon de Jonge T38 70-69-71-70 280 2,030.63 Troy Matteson. T62 66-66-80-72 284 1,237.50 Matt Weibring T12 69-67-73-88 277 8,292.86 Brendon de Jonge T38 70-69-71-70 280 2,030.63 Bryce Molder T62 69-71-75-69 284 1,237.50 Nick Cassini T12 69-67-74 277 8,292.85 Ricky Barnes (S). T38 71-66-72-71 280 2,030.62 Brent Schwarzrock T62 64-71-75-74 284 1,237.50 Jeff Klauk T12 71-64-69-73 277 8,292.85 Kevin Gessino-Kraft T38 66-71-710 280 2,030.62 Brent Schwarzrock T62 64-71-75-74 284 1,237.50 Jeff Klauk T12 71-64-69-73 277 8,292.85 Kevin Gessino-Kraft T38 66-71-710 280 2,030.62 Brent Schwarzrock T62 64-71-75-74 284 1,237.50 Jeff Klauk T12 71-64-69-73 277 8,292.85 Kevin Gessino-Kraft T38 66-71-70 280 2,030.62 Brent Schwarzrock T62 64-71-75-74 284 1,237.50 Jeff Klauk T12 71-64-69-73 277 8,292.85 Kevin Gessino-Kraft T38 66-71-70 280 2,030.62 Brent Schwarzrock T62 64-71-75-74 284 1,237.50 Jeff Klauk T12 71-64-69-73 277 8,292.85 Kevin Gessino-Kraft T38 66-71-70 280 2,030.62 Brent Schwarzrock T62 64-71-75-74 284 1,237.50 Jeff Klauk T12 71-64-69-73 277 8,2	Camilo VillegasT4	68-66-72-67					68-66-74-71	279		Don YreneT53	70-70-71-71		
Craig Carmichael T7 70-70-70-65 275 14,512.50 Joel Kribel T28 70-88-71-70 279 2,862.00 Madalisto Muthlya (Q) T56 67-72-69-75 283 1,383.75 Cher Reavie (Q) 19 70-66-69-71 276 12,150.00 Spike McRoy 128 68-70-73-68 279 2,862.00 Jim Rutledge 156 67-86-78-72 283 1,383.75 Chris Wollmann 19 67-68-74-166 276 12,150.00 Dicky Pride 128 66-70-73-70 279 2,862.00 Scott Weatherly 156 67-68-78-72 283 1,383.75 Chris Wollmann 19 69-70-11-66 276 12,150.00 Fran Quinn 728 66-70-70-73 279 2,862.00 Tim Wilkinson 156 67-70-72-82 283 1,383.75 Paul Gow 112 70-67-69-71 277 8,292.86 Wil Collins (Q) 738 71-88-73-88 280 2,030.63 Danny Ellis 162 66-68-70-76 284 1,237.50 Paul					Jeff Gove	T28				Jeremy AndersonT56			
Bubba Dickerson					Bill Haas	T28				Craig LileT56			
Chez Reavie (Q) . T9 67-68-74-67 276 12,150.00 Dicky Pride					Joel Kribel	T28							
Chris Wollmann T9 69-70-71-66 276 12,150.00 Fran Culinn T28 67-67-07-5 279 2,862.00 Tim Wilkinson T56 70-70-68-75 283 1,383.75 David Branshaw T12 67-70-72-68 277 8,292.86 Bubba Watson T28 66-70-70-73 279 2,862.00 Steven Alker T62 65-72-74-73 284 1,237.50 Payan Hietala T12 70-67-69-71 277 8,292.86 Wil Collins (10) T38 71-68-73-86 280 2,030.63 Danny Ellis T62 69-69-70-76 284 1,237.50 Payan Hietala T12 71-68-69-69 277 8,292.86 Keoke Cotner T38 69-69-72-70 280 2,030.63 Danny Ellis T62 66-66-80-72 284 1,237.50 Matt Weibring T12 69-69-73-68 277 8,292.86 Brendon de Jonger T38 70-69-71-70 280 2,030.63 Bryce Molder T62 69-67-73-69 284 1,237.50 Chad Wilfong T12 69-69-70-69 277 8,292.86 Brendon de Jonger T38 70-69-71-70 280 2,030.63 Bryce Molder T62 69-71-75-69 284 1,237.50 Nick Cassini T12 69-69-70-69 277 8,292.85 Ricky Barnes (S) T38 70-69-71-70 280 2,030.63 Keith Nolan (Q) T62 72-68-71-73 284 1,237.50 Nick Cassini T12 71-64-69-73 277 8,292.85 Ricky Barnes (S) T38 69-71-67-72 280 2,030.62 Brent Schwarzrock T62 64-71-75-74 284 1,237.50 Rich Barcelo T19 70-66-71-71 278 4,770.00 Brendan Jones T38 69-71-68-72 280 2,030.62 Eric Axley 69 70-67-72-76 285 1,147.50 Alson Enloe T19 68-72-68-70 278 4,770.00 Tim O'Neal T38 70-69-67-74 280 2,030.62 Brent Schwarzrock T62 70-73-67-73-78 287 1,125.00 Kim Felton T19 68-72-68-70 278 4,770.00 Steven Bowditch T46 69-68-76-88 281 1,607.15 (D)-Open Qualifier; (S)-Sponsor Exemption; T=1e													
David Branshaw T12 67-70-72-68 277 8,292.86 Bubba Watson T28 66-70-70-73 279 2,862.00 Steven Alker T62 65-72-74-73 284 1,237.50								279					
Paul Gow T12 70-67-68-71 277 8,292.86 Wil Collins (Q) T38 71-68-73-68 280 2,030.63 Danny Ellis T62 69-89-70-76 284 1,237.50 Matt Weibring T12 71-68-69-69 277 8,292.86 Keoke Cotner T38 69-69-72-70 280 2,030.63 Troy Matteson T62 66-68-07-72 284 1,237.50 Matt Weibring T12 69-69-77-80 277 8,292.86 Brendon de Jonge T38 70-69-71-70 280 2,030.63 Bryce Molder T62 69-71-75-69 284 1,237.50 Chad Wilfong T12 69-69-70-89 277 8,292.86 Johnson Wagner T38 66-74-70-70 280 2,030.63 Keith Nolan (Q) T62 72-68-71-73 284 1,237.50 Keith Klauk T12 71-64-69-73 277 8,292.85 Kevin Gessino-Kraft T38 71-66-72-71 280 2,030.63 Keith Nolan (Q) T62 72-68-71-73 284 1,237.50 Jeff Klauk T12 71-64-69-73 277 8,292.85 Kevin Gessino-Kraft T38 68-71-71-70 280 2,030.63 Keith Klauk T12 71-64-69-73 277 8,292.85 Kevin Gessino-Kraft T38 68-71-88-72 280 2,030.62 Jimmy Walker T62 72-64-76-72 284 1,237.50 Jason Enloe T19 70-66-71-71 278 4,770.00 Tim O'Neal T38 70-69-67-74 280 2,030.62 Frent Krawarrock T62 72-64-76-72 284 1,237.50 Jason Enloe T19 68-71-71-88 278 4,770.00 Tim O'Neal T38 70-69-67-74 280 2,030.62 Aaron Price 70 73-67-74-73 287 1,125.00 Kim Felton T19 68-72-68-70 278 4,770.00 Steven Bowditch T46 69-68-76-68 281 1,607.15 (D)-David Morland IV. 71 73-67-73-75 288 1,102.50 Steven Tiesen (Q) T19 72-65-71-0 278 4,770.00 Dane Pappas T46 69-68-76-68 281 1,607.15 (D)-David Morland IV. 71 73-67-73-75 288 1,102.50					Fran Quinn	T28							
Name Transport Name Transport Name Transport Name Transport Name Transport Name Transport Name													
Matt Weibring													
Chad Wilfong					Keoke Cotner	T38				Troy MattesonT62			
Nick Cassini T12 65-66-72-74 277 8,292.85 Ricky Barnes (S) T38 71-66-72-71 280 2,030.62 Brent Schwarzrock T62 64-71-75-74 284 1,237.50 Jeff Klauk T12 71-64-99-73 277 8,292.85 Kevin Gessino-Kraft T38 68-71-71-70 280 2,030.62 Jimmy Walker T62 72-64-76-72 284 1,237.50 Rich Barcelo T19 70-66-71-71 278 4,770.00 Brendan Jones T38 69-71-68-72 280 2,030.62 Eric Kalvey .69 70-67-76-76 285 1,147.50 Jason Enloe T19 68-71-71-88 278 4,770.00 Tim O'Neal T38 70-69-67-74 280 2,030.62 Aron Price .70 73-67-74-73 287 1,125.00 Kim Felton T19 68-72-68-70 278 4,770.00 Steven Bowditch T46 70-70-71-70 281 1,607.15 David Morland IV .71 73-67-73-75 288 1,102.50 Steve Fr					Brendon de Jonge	T38							
Jeff Klauk T12 71-64-69-73 277 8,292.85 Kewin Gessino-Kraft T38 68-71-71-70 280 2,030.62 Jimmy Walker T62 72-64-76-72 284 1,237.50 Rich Barcelo	Chad WilfongT12												
Rich Barcelo 119 70-66-71-71 278 4,770.00 Brendan Jones 138 69-71-68-72 280 2,030.62 Eric Axley	Nick CassiniT12				Ricky Barnes (S)	T38				Brent SchwarzrockT62			
Jason Enloe	Jeff KlaukT12				Kevin Gessino-Kraft	<u>T38</u>							
Kim Felton					Brendan Jones	138							
Steve Friesen (Q)													
												288	1,102.50
Mathew Goggin					Deane Pappas	146				(U)=Upen Qualitier; (S)=Sponsor Exe	mption; T=Tie		
	Mathew Goggin119	68-68-/1-/1	2/8	4,//0.00	Matt Bettencourt	146	68-69-72-72	281	1,607.14				

The following players did not finish: (C=cut, W=withdrew, D=disqualified)
C—141-1yan Armour, Pat Bates, Chip Beck, Jason Buha, Tom Carter, Chad Collins, Chris Couch, Scott Dunlap, Tripp Isenhour, Per-Ulrik Johansson, Matthew Jones, Mario Tiziani, 142-Jason Caron, Greg Chalmers, Jeff Freeman, Doug Garwood, 143-Joe Daley, Brad Fabel, Keith Huber, Brian Kortan, John E. Morgan, Steve Pleis, Jeff Guinney, Brian Smock, Scott Sterling, Boyd Summerhays, Willie Wood, 144-Nathan Green, John Mallinger, James H. McLean, Christian Pena, Kyle Thompson, 145-Ben Bates, Guy Boros, Brian Henninger, Steve LeBrun, Jim McGovern, 146-Erik Compton, Kris Cox, Jason Dufner, Ken Duke, Kevin Durkin, Dan Olsen, Scott Petersen, Peter Tomasulo, 147-Kevin Johnson, Chris Sessler, 148-Joseph Affieri, Jim Carter, Jon Chaffee, Chris Nallen, Boo Weekley, 149-Ryan Cairms, Steve Larick, Tony Rohlik, 150-Barry Cheesman, Dave Christensen, Todd Demsey, Gabriel Hjertstedt, Pete Jordan, Cliff Kresge, Brandt Snedeker, 151-Emlyn Aubrey, 152-Danny Briggs, Joel Edwards, 153-Notah Begay III, Ewan Porter. W—78-Rick Fehr, Daniel Bolden, 76-Garrett Willis, Bill Lunde, 75-David Peoples, John Elliott.

TOURNAMENT HISTORY

Year	Winner	Score	Runner-up	Score	Location	Par/Yards
GILA RI	VER CLASSIC AT WILL	HORSE P	ASS DEVELOPMENT			
2001	Ben Crane	261	Jason Caron Bo Van Pelt	261	Whirlwind GC (Devil's Claw);Chandler, AZ	71/6,994
GILA RI	VER GOLF CLASSIC AT	WILD HO	RSE PASS RESORT			
2002	David Branshaw	262	Aaron Baddeley Charles Raulerson	266	Whirlwind GC (Devil's Claw);	71/6,994
2003	Lucas Glover	270	John Elliot Tommy Tolles Robin Freeman	271	Whirlwind GC (Cattail); Chandler, AZ	72/7,240
2004	Chris Nallen	264	Troy Matteson	272	Whirlwind GC (Cattail);Chandler, AZ	72/7,240
GILA RI	VER GOLF CLASSIC PF	RESENTED	BY WILD HORSE PAS	S		
2005	David McKenzie	268	Jon Mills Bo Van Pelt	269	Whirlwind GC (Cattail);Chandler, AZ	72/7,366

\$4,770.00

Kev: * = Playoff # = 54-hole tournament

72-Hole Record: 261, Ben Crane, Jason Caron, Bo Van Pelt, 2001

Tournament and Current Course 18-Hole Record:

60. Chris Nallen, 2004

36-Hole Record:

126. David Branshaw. 2002: Jason Gore. 2003: Chris Nallen, 2004

54-Hole Record:

190, David Branshaw, 2002

Permian Basin Charity Golf Classic [29th of 31 official events]





Midland Country Club

Midland, TX

October 13-16, 2005

Purse: \$475,000 Par: 36-36-72 Yards: 7,354

Craig Carmichael

LEADERS: First Round—Craig Bowden, David McKenzie and Garrett Willis shared the lead at 6under-par 66. Jeremy Anderson, Rick Price, Tripp Isenhour and Camilo Villegas were one back. Second Round—Villegas was at 12-under 132 and led by two over Bowden and Kris Cox. Third Round—Villegas, at 16-under 200, led by two over Willis and Cox. Bowden and Scott Gump were three behind.

CUT: 69 players at 3-under-par 141 from a field of 144 professionals.

PRO-AM: Charley Hoffman, 43, \$500.

WEATHER: Heavy overnight and early morning rains delayed play for four hours Thursday, with rainfall reaching a total of nearly 1 1/2 inches. Mostly cloudy the rest of the day. High of 67. Winds E at 8-16 mph, with gusts to 25 mph. Partly cloudy Friday. High of 74. Winds SE at 5-10 mph. A trace of rain Saturday morning, followed by partly cloudy skies. High of 71. Winds S at 6-15 mph. Mostly sunny Sunday. Play suspended from 2:58 to 3:08 p.m. due to a broken sprinkler on the 15th green. High of 78. Winds S at 5-12 mph.

...T46 71-70-75-65

\$1,739.69

ORDER OF FINISH

				Mathew Goggin120	/0-6/-69-/1	2//	4,697.22	Chad Wiltong146	/1-69-/0-/1	281	1,/39.69
Kris Cox1	69-65-68-68	270	\$85,500.00	Kevin JohnsonT20	69-70-69-69	277	4,697.22	Tom ScherrerT46	69-70-67-75	281	1,739.68
Craig BowdenT2	66-68-69-69	272	35,466.67	Bryce MolderT20	70-69-66-72	277	4,697.22	Anders Hultman (Q)T50	71-70-73-68	282	1,626.88
Jerry SmithT2	72-68-66-66	272	35,466.67	David Morland IVT20	70-70-68-69	277	4,697.22	Matthew JonesT50	72-68-73-69	282	1,626.88
Chris TidlandT2	69-69-66-68	272	35,466.66	Jason SchultzT20	70-67-68-72	277	4,697.22	Ben BatesT50	70-71-71-70	282	1,626.87
Jeff Freeman5	71-66-69-67	273	19,000.00	Greg ChalmersT29	70-67-71-70	278	3,103.34	Cameron PercyT50	70-71-69-72	282	1,626.87
Rick PriceT6	67-68-72-67	274	15,378.13	David McKenzieT29	66-74-70-68	278	3,103.34	Kim FeltonT54	70-67-71-75	283	1,543.75
Scott WeatherlyT6	68-70-68-68	274	15,378.13	Steven AlkerT29	72-66-69-71	278	3,103.33	Jim RutledgeT54	70-69-71-73	283	1,543.75
Keoke CotnerT6	70-68-67-69	274	15,378.12	Tripp IsenhourT29	67-71-69-71	278	3,103.33	Dustin Wigington (Q)T54	70-71-71-71	283	1,543.75
Camilo VillegasT6	67-65-68-74	274	15,378.12	Kyle ThompsonT29	70-69-68-71	278	3,103.33	Jeremy AndersonT57	67-71-74-72	284	1,472.50
Shane BertschT10	73-67-65-70	275	11,875.00	Peter TomasuloT29	73-67-68-70	278	3,103.33	Jamie BroceT57	73-67-72-72	284	1,472.50
Joe DaleyT10	70-68-70-67	275	11,875.00	Notah Begay IIIT35	68-69-72-70	279	2,422.50	Dave ChristensenT57	70-69-68-77	284	1,472.50
Scott GumpT10	68-68-67-72	275	11,875.00	Jaxon BrigmanT35	68-68-71-72	279	2,422.50	Matt BettencourtT60	72-67-69-77	285	1,401.25
Jason CaronT13	74-64-69-69	276	8,142.86	Casey DeVoll (Q)T35	71-70-66-72	279	2,422.50	Cody Freeman (Q)T60	75-66-70-74	285	1,401.25
Brendon de JongeT13	72-67-70-67	276	8,142.86	Mathias GronbergT35	71-70-70-68	279	2,422.50	Jay Reynolds (Q)T60	72-69-76-68	285	1,401.25
Doug LaBelle IIT13	71-69-70-66	276	8,142.86	Ryan HietalaT35	69-70-66-74	279	2,422.50	Steven Bowditch	70-71-73-72	286	1,318.13
Craig LileT13	68-71-67-70	276	8,142.86	John E. MorganT35	69-70-69-71	279	2,422.50	Charley HoffmanT63	68-68-78-72	286	1,318.13
Deane PappasT13	70-69-69-68	276	8,142.86	Dicky PrideT35	70-68-69-72	279	2,422.50	Eric AxleyT63	71-69-74-72	286	1,318.12
Tim WilkinsonT13	70-70-65-71	276	8,142.85	Chris WollmannT35	70-68-71-70	279	2,422.50	Adam Rubinson (S) <u>T63</u>	72-67-73-74	286	1,318.12
Garrett WillisT13	66-69-67-74	276	8,142.85	Dan OlsenT43	70-67-72-71	280	1,915.84	Brad LardonT67	71-69-75-72	287	1,246.88
Anthony Estorga (Q)T20	71-69-70-67	277	4,697.23	Danny EllisT43	68-71-67-74	280	1,915.83	Sean PacettiT67	72-68-72-75	287	1,246.87
Esteban ToledoT20	72-69-72-64	277	4,697.23	Joel KribelT43	70-70-69-71	280	1,915.83	Doug Garwood69	71-70-76-76	293	1,211.25
Pat BatesT20	72-66-69-70	277	4,697.22	Jason DufnerT46	74-67-71-69	281	1,739.69	(Q)=Open Qualifier; (S)=Sponsor Exe	mption; I=Iie		

.T20

69-69-69-70 277

\$4,697.22

Brent Schwarzrock......

The following players did not finish: (C=cut, W=withdrew,

The following players did not finish: (C=cut, W=withdrew, D=disqualified)
C—142-Ryan Armour, Tom Carter, Bubba Dickerson, Ken Duke, Joel Edwards, Brad Fabel, Steve Friesen, Nathan Green, Gabriel Hjertstedt, Keith Huber, Marcus Jones, Jeff Klauk, Brian Madison, Brenden Pappas, Jeff Cluinney, Brian Smock, Jimmy Walker, 143-David Branshaw, Jason Buha, Chris Couch, Chris Cureton, Todd Demsey, Scott Dunlap, Kevin Durkin, Robin Freeman, Vance Veazey, Grant Waite, Mark Walker, Bubba Watson, 144-Scott Abbott, Rich Barcelo, Robert Boisvert, Guy Boros, Clark Dennis, Tom Johnson, Cliff Kresge, Blaine McCallister, Robert McMillian, Fran Quinn, Brandt Snedeker, Boo Weekley, Matt Weibring, 145-Jason Enloe, Scott Gardiner, Jeff Goog, Steve Larfick, Jim McGovern, Roger Tambellini, 146-Kevin Gessino-Kraft, Steve LeBrun, Tyler Williamson, 147-Isaac Jimison, Andrew Johnson, Connie Pierce, 148-Ewan Porter, Willie Wood, 149-Nick Cassini, Todd Pinneo, Bruce Smith, Mark Wiebe, 150-Troy Matteson, Scott Sterling, 151-John Adams, Chris Nallen, 153-Ahmad Bateman, Robert Garrigus, 154-Michael Clark II. W—James H. McLean, 79-Mike Sposa, 74-Denis Watson, 73-Scott Petersen, 27-Erik Compton, Barry Cheesman. D—80-Joseph Alfieri, 70-Anthony Painter.

72-Hole Record:

264, Chad Campbell, 2001

Tournament and Current Course 18-Hole Record:

63, Jim McGovern, 2002

36-Hole Record:

128, Kevin Johnson, 2000

54-Hole Record:

195, Chad Campbell, 2001

TOURNA BACAIT LUCTORY

TUUI	RNAMENT HIS	STURY				
Year	Winner	Score	Runner-up	Score	Location	Par/Yards
BEN HO	OGAN PERMIAN BASI	N OPEN				
1992	Taylor Smith#	204	Pete Jordan Andrew Morse	205	Club at Mission Dorado, Oc	lessa, TX72/7,135
NIKE P	ERMIAN BASIN OPEN					
1993 1994	Franklin Langham#* Bruce Vaughan		Doug Martin Gary Rusnak Bob Wolcott	273	Club at Mission Dorado, Oc Club at Mission Dorado, Oc	
1995	Hugh Royer III	275	Paul Claxton Frank Conner, Kav Franklin Langham Chris Smith,Phil T	vika Cotner , Dave Miley	Club at Mission Dorado, Oc	lessa, TX72/7,135
1996	Michael Christie	270	Anthony Rodrique	z272	Club at Mission Dorado, Oc	lessa, TX72/7.135
1997	Paul Gow		Steve Lamontagn	e269	Club at Mission Dorado, Oc	
1998	Stiles Mitchell*	276	Woody Austin Jeff Barlow	276	Club at Mission Dorado, Oc	lessa, TX72/7,135
1999	David Berganio, Jr.	269	Paul Gow Dicky Thompson	271	Club at Mission Dorado, Oc	lessa, TX72/7,221
BUY.CO	M PERMIAN BASIN O	PEN	7			
2000	Kevin Johnson	268	Mark Hensby	271	Club at Mission Dorado, Oc	
2001	Chad Campbell	264	Todd Fischer	268	Club at Mission Dorado, Oc	lessa, TX72/7,229
	AN BASIN OPEN					
2002	Tag Ridings*		Mark Hensby	272	Midland CC, Midland, TX	72/7,354
	AN BASIN CHARITY G					
2003	D.J. Brigman	2/2	Jason Dufner Mark Hensby Jimmy Walker	2/3	Midland CC, Midland, TX	/2/7,354
2004	Charley Hoffman*	282	Jeff Gove Craig Lile	282	Midland CC, Midland, TX	72/7,354
2005	Kris Cox	270	Craig Bowden Jerry Smith, Chris		Midland CC, Midland, TX	72/7,354
Key: * = F	Playoff # = 54-hole tournam	nent	•			

Miccosukee Championship [30th of 31 official events]



Miccosukee Golf & Country Club

Miami, FL

October 20-23, 2005

Purse: \$500,000 Par: 36-35-71 Yards: 7.200

PRO-AM: Art Hafeman, 45, \$500

NOTE: The tournament was canceled due to the imminent threat posed by Hurricane Wilma.

Joseph Alfieri Steven Alker Ernesto Amengual Ryan Armour Eric Axley Ricky Barnes Ahmad Bateman Ben Bates Pat Bates Chip Beck Shane Bertsch Matt Bettencourt Guy Boros Craig Bowden Steven Bowditch

Pomp Braswell II Jaxon Brigman Jamie Broce Jason Buha Jeff Burns Robin Byrd Jason Caron Tom Carter Nick Cassini Barry Cheesman Dave Christensen Michael Clark II Chad Collins Steve Collins Erik Compton

144 PLAYERS SCHEDULED IN THE FIELD Keoke Cotner Richie Coughlan Dave Cunningham Jess Daley Joe Daley Matt Davidson Brendon de Jonge Bubba Dickerson Jason Dufner Ken Duke Kevin Durkin Joel Edwards John Elliott Danny Ellis Anthony Estorga

Brad Fabel Kim Felton Jeff Freeman Rohin Freeman Scott Gardiner Robert Garrigus Kevin Gessino-Kraft Mathew Goggin Fabian Gomez Jeff Gove Nathan Green Mathias Gronberg Scott Gump Bill Haas Arthur Hafeman Brian Henninger Ryan Hietala

Gabriel Hjertstedt Charley Hoffman P.H. Horgan III Rvan Howison Keith Huber Austin Hughes Tripp Isenhour Andrew Johnson Kevin Johnson Tom Johnson Matthew Jones Jeff Klauk Greg Kraft Cliff Kresge Joel Kribel Doug LaBelle II Steve Larick

Steve LeBrun John Lee Craig Lile John Mallinger John Mallinger
Anthony Mannarino
Blaine McCallister
Jim McGovern
David McKenzie
Alan McLean
James H. McLean James H. McLean Spike McRoy Jon Mills Bryce Molder John E. Morgan Alan Morin David Morland IV Andy Morse

Chris Nallen Keith Nolan Tim O'Neal Sean Pacetti Sean Pacetti Anthony Painter Brenden Pappas Deane Pappas Scott Parel Steve Pate Cameron Percy Scott Petersen Todd Pinneo Steve Pleis Del Ponchock Rick Price Dicky Pride Dean Prowse

Sean Quinlivan Fran Quinn Jeff Quinney Rob Rashell David Roesch Steve Runge Jon Rusk Jim Rutledge Tom Scherrer Brent Schwarzrock Jerry Smith Brandt Snedeker Roger Tambellini Josh Teater Esteban Toledo

Peter Tomasulo Vance Veazey Carlos Velez Camilo Villegas Johnson Wagner Grant Waite Bubba Watson Scott Weatherly Boo Weekley Matt Weibring Chad Wilfong Tim Wilkinson Tyler Williamson Zoran Zorkic

72-Hole Record: 268, D.J. Trahan, 2004 18-Hole Record: 62, Jason Dufner, 2003 36-Hole Record: 131, Paul Claxton, 2003 54-Hole Record: 199, Craig Bowden, 2003; 199, Nick Watney, 2004

TOURNAMENT HISTORY

Year	Winner	Score	Runner-up	Score	Location	Par/Yards
MICC	OSUKEE CHAMPI	ONSHIE	•			
2003	Craig Bowden	270	Chris Couch	271	Miccosukee G&CC, Mi	ami FL71/7,200
2004	D.J. Trahan	268	Nick Watney	270	Miccosukee G&CC, Mi	ami FL71/7,200
2005	No Tournament**		,			

Kev: ** = Canceled (Hurricane Wilma)

Nationwide Tour Championship

ationwide Tour CHAMPIONSHIP PRESENTED BY 🝘 HYUNDAI

Presented by Hyundai [31st of 31 official events]



Robert Trent Jones Golf Trail at Capitol Hill (Senator Course)

Prattville, AL

October 27-30, 2005

Purse: \$650,000 Par: 36-36—72 Yards: 7.661

LEADERS: First Round—Kevin Durkin, Jon Mills and David Morland IV shared the lead at 5-underpar 67. Cliff Kresge, Jim McGovern and Rick Price were one back. **Second Round**—David Branshaw was at 8-under 136 and led by one over Mills. Steven Bowditch and Ryan Armour were three off the pace. **Third Round**—Branshaw was at 11-

Brendon de JongeT19 73-73-70-73 289

under 205 and led by four over Eric Axley and Bowditch. Mills was five back.

CUT: There was no cut. All 59 players completed 72

PRO-AM: Tuesday: Scott Weatherly, 52, \$450. Wednesday: Troy Matteson, 46, \$450.

WEATHER: Frost delayed the start of play by 30 minutes Thursday. Otherwise, mostly sunny the rest of the day. High of 70. Winds NE at 5-10 mph. Mostly sunny Friday. High of 69, with winds NE at 10-15 mph. Mostly sunny Saturday, with a high of 69. Winds NE at 5-10 mph. Mostly sunny Sunday. High of 73. Winds ESE at 5-10 mph.

ORDER OF FINISH

Jason Schultz	T19	70-72-76-71	289	7,878.00
Brandt Snedeker	T19	72-74-71-72	289	7,878.00
Tim Wilkinson	T19	72-74-69-74	289	7,878.00
Bill Haas	T24	70-71-74-75	290	5,703.75
Jon Mills	T24	67-70-73-80	290	5,703.75
Rick Price	T24	68-73-74-75	290	5,703.75
Tom Scherrer	T24	70-77-74-69	290	5,703.75
David Morland IV	T28	67-73-75-76	291	4,875.00
Scott Weatherly	T28	77-72-72-70	291	4,875.00
Joe Daley	T30	71-72-76-73	292	4,231.50
Ken Duke	T30	72-71-74-75	292	4,231.50
Deane Pappas	T30	75-75-74-68	292	4,231.50
David Peoples	T30	73-73-74-72	292	4,231.50
Johnson Wagner	T30	73-76-72-71	292	4,231.50
Chris Couch	T35	72-73-76-72	293	3,575.00
Nathan Green	T35	70-75-75-73	293	3,575.00
Greg Kraft	T35	71-74-74-74	293	3,575.00
Greg Kraft Chris Tidland	T35	71-73-77-72	293	3,575.00
Vance Veazey Keoke Cotner	T35	77-72-72-72	293	3,575.00
Keoke Cotner	T40	78-73-71-72	294	3,055.00

\$7,878.00 7,878.00 7,878.00 7,878.00 5,703.75 5,703.75 5,703.75 4,875.00 4,231.50 4,231.50 4,231.50 4,231.50 4,231.50 4,231.50 4,231.50 4,231.50 4,231.50 4,231.50	Dicky Pride T40 Camilo Villegas T40 Shane Bertsch T43 Greg Chalmers T43 Kevin Gessino-Kraft T43 Jeff Gove T43 Scott Petersen T43 Danny Ellis T48 Bubba Watson T48 Kevin Durkin 50 Brian Henninger T51 Matt Weibring T51 Andrew Johnson T53 Doug LaBelle II T53 Seteban Toledo 55 Aaron Barber 56 Garrett Willis 57	71.79.69.75 72.74.70.78 75.76.69.76 71.73.75.77 76.74.74.72 74.73.74.75 73.70.79.74 71.77.73.76 73.76.79.69 67.77.77.77 71.74.76.78 74.78.73.74 75.76.76.73 72.79.75.74 72.79.75.74 72.79.75.74	294 296 296 296 296 296 297 297 298 299 299 300 300 302 303 304	\$3,055.00 3,055.00 2,613.00 2,613.00 2,613.00 2,613.00 2,312.50 2,372.50 2,377.50 2,258.75 2,193.75 2,193.75 2,145.00 2,112.50 2,000.00
3,575.00 3,575.00	Roger Tambellini	78-73-80-77	308 313	2,047.50 2,015.00
3,575.00	(Q)=Open Qualifier; (S)=Sponsor Exe		2.10	_,510.00

72-Hole Record:

270, Chris Couch, 2003

Tournament and Current Course 18-Hole Record:

63, Jay Delsing, 2002

36-Hole Record:

131, Justin Bolli, 2004

54-Hole Record: 198, Chris Couch, 2003


TOURNAMENT HISTORY

 $\textit{Key: *= Playoff } \sim = \textit{Weather-shortened}$

Year	Winner	Score	Runner-up	Score	Location	Par/Yards
NIKE TO	OUR CHAMPIONSHIP	•				
1993	David Duval		Danny Briggs	278	Pumpkin Ridge GC, Cornelius, OR	72/6 839
1994	Mike Schuchart		Emlyn Aubrey Jeff Cook Lee Rinker		Pumpkin Ridge GC, Cornelius, OR	72/6,839
1995	Allen Doyle*	202	John Maginnes.	202	Settindown Creek GC, Roswell, GA	72/7 02/
1996	Stewart Cink		David Berganio,		Settindown Creek GC, Roswell, GA	
1997	Steve Flesch		Chris Smith		Grand National GC, Opelika, AL	
1998	Bob Burns		Jeff Gove		Magnolia Grove Crossings Course,	
1330		200	Jell 00ve	200	Mobile, AL	72/7 15/
1999	Bob Heintz*	202	Marco Dawson .	203	Highland Oaks GC, Dothan, AL	72/7,134 7/2/
	M TOUR CHAMPION		iviaico Davisoii.	200	riigilialiu Oaks GO, Dottiali, AL	72/1,407
2000	Spike McRoy		Briny Baird		Highland Oaks GC, Dothan, AL	
2001	Pat Bates	284	Tom Carter Brenden Pappas		The Senator Course, Prattville, AL	72/7,656
2002	Patrick Moore~	206	Steven Alker	208	The Senator Course, Prattville, AL	72/7 685
2002	1 44101 1110010	200	Mike Heinen Jeff Klauk	200	The condition course, Fractione, Fig. 1.	
NATION	NAMES TOUR OUT A	NONGLUD D		F00D0FD\((0		
	IWIDE TOUR CHAMP					
2003	Chris Couch	270	D.J. Brigman	273	The Senator Course, Prattville, AL	72/7,661
NATION	WIDE TOUR CHAMP	PIONSHIP P	RESENTED BY HYL	INDAI		
2004	Nick Watney	273	Brett Wetterich.	276	The Senator Course, Prattville, AL	72/7.661
2005	David Branshaw		Eric Axley		The Senator Course, Prattville, AL	

2005 PGA TOUR Qualifying Tournament [Unofficial event]





Orange County National Golf Center

Winter Park, FL

Nov. 30-Dec. 5, 2005

Purse: \$1,087,500 Panther Lake (Host Course)

Par: 36-36—72 Yards: 7.369 **Crooked Cat** Par: 36-36-72 Yards: 7,411

Approximately 1,100 players sent in applications to participate in the 2005 Qualifying Tournament. Twelve first- and six second-stage regionals were

held. A total of 165 players competed in the final qualifying stage, which consisted of six rounds with no cut

The top 30 players and ties (a total of 32) received PGA TOUR cards for 2006. The next 46 finishers earned fully-exempt Nationwide Tour cards for 2006, and the remainder of the field received conditional Nationwide Tour status.

Ten players qualified by making it through all three stages-J.B. Holmes, Nicholas Thompson, John Engler, Jeff Overton, Henrik Bjornstad, Ron Whittaker, Matt Hansen, Alex Aragon, Michael Connell and B.J. Staten.

T18 66 72 74 67 60 72

\$25,000,00

า	DГ) ED	ΛE	CI	A/I	СЦ
J	ΠL)ER	UΓ	П	IVI	ЭП

UKVEK UF FINI	ISH			Hullel Midlidli13	10-14-12-00-01-00	417	φΖ3,000.00	dieg Kidit110	00-72-74-07-03-72	420	φΖ3,000.00
ONDEN OF THE	19H			Marco Dawson12	76-73-68-69-64-68	418	25,000.00	lan LeggattT18	76-72-67-68-69-68	420	25,000.00
J. B. Holmes1	69-69-68-67-66-69	408	\$50,000.00	Henrik BjornstadT13		419	25,000.00	Mike ŠposaT18		420	25,000.00
Alex Cejka2		411	40,000.00		73-70-71-66-67-72	419	25,000.00	Michael ConnellT26		421	25,000.00
D.A. PointsT3	69-69-68-66-67-74	413	32,500.00	John EnglerT13	73-68-71-72-67-68	419	25,000.00	Danny EllisT26	69-70-67-72-73-70	421	25,000.00
Nick ThompsonT3		413	32,500.00	Jeff OvertonT13		419	25,000.00	Mathias GronbergT26		421	25,000.00
Tom ByrumT5		415	26,250.00	Ron WhittakerT13		419	25,000.00			421	25,000.00
Nick WatneyT5		415	26,250.00	Alex AragonT18	70-68-72-72-73-65	420	25,000.00	Frank Lickliter IIT26	73-68-70-69-69-72	421	25,000.00
Michael AllenT7	64-68-71-69-70-74	416	25,000.00	Brian BatemanT18	70-73-72-69-67-69	420	25,000.00	B.J. StatenT26	72-68-70-65-74-72	421	25,000.00
Daisuke MaruyamaT7		416	25,000.00		70-71-67-68-70-74	420	25,000.00	Brett WetterichT26	70-70-69-69-71-72	421	25,000.00
Robert GarrigusT9		417	25,000.00	Matt HansenT18		420	25,000.00				
Will MacKenzieT9	71-73-68-69-67-69	417	25,000.00	Ryan HietalaT18	66-78-66-69-72-69	420	25,000.00				

TQ 70.74.72.66.67.69

¢3E 000 00

The following 46 finishers earned fully exempt Nationwide Tour status as the next number of finishers nearest 50 after the Qualifying Tournament graduates:

Huntor Mahan

Briny BairdT33	71-71-67-72-71-70	422	\$5,000.00	Brad AdamonisT49	73-71-69-70-71-70	424	\$5,000.00	Tripp IsenhourT59	73-72-70-67-71-73	426	\$5,000.00
Jeff BurnsT33	70-73-70-67-72-70	422	5.000.00	Rvan ArmourT49	69-74-68-71-72-70	424	5.000.00	Kevin JohnsonT59	73-74-68-68-67-76	426	5.000.00
Dan ForsmanT33	72-72-73-69-67-69	422	5,000.00	Ryan HowisonT49	69-70-74-74-69-68	424	5,000.00	Jeff KlaukT59	75-71-71-70-66-73	426	5,000.00
Bob HeintzT33	68-74-71-68-72-69	422	5,000.00	Bradley HughesT49	74-71-72-70-68-69	424	5,000.00	Dan OlsenT59	73-75-67-68-69-74	426	5,000.00
Richard JohnsonT33	71-71-68-73-71-68	422	5,000.00	Peter TomasuloT49	70-69-70-68-72-75	424	5,000.00	Roland ThatcherT59	73-71-66-72-74-70	426	5,000.00
Tom JohnsonT33	68-74-67-70-70-73	422	5,000.00	Joseph AlfieriT54	69-74-64-71-69-78	425	5,000.00	Blaine McCallisterT70	71-73-71-71-70	427	5,000.00
Parker McLachlinT33	70-73-71-69-70-69	422	5,000.00	S.K. HoT54	72-71-72-71-69-70	425	5,000.00	Jim RutledgeT70	71-75-71-71-70-69	427	5,000.00
Andrew McLardyT33	72-70-69-73-69-69	422	5,000.00	Michael LongT54	70-72-74-71-67-71	425	5,000.00	Johnson WagnerT70	68-72-72-68-69-78	427	5,000.00
Grant WaiteT33	73-72-68-67-68-74	422	5,000.00	John MerrickT54	69-72-71-69-72-72	425	5,000.00	Cameron BeckmanT73	74-68-73-72-66-75	428	5,000.00
Andrew BuckleT42	71-71-68-71-71-71	423	5,000.00	Fran QuinnT54	70-71-70-71-68-75	425	5,000.00	Jason BuhaT73	73-75-69-70-71-70	428	5,000.00
Scott HendT42	69-70-71-64-71-78	423	5,000.00	Brett BinghamT59	73-73-69-68-72-71	426	5,000.00	Patrick DamronT73	72-76-74-68-66-72	428	5,000.00
Matt HendrixT42	67-74-72-73-67-70	423	5,000.00	Jay Don BlakeT59	68-74-68-72-74-70	426	5,000.00	Scott FordT73	71-72-73-71-69-72	428	5,000.00
Brendan JonesT42	71-69-69-69-70-75	423	5,000.00	D.J. BrigmanT59	70-70-73-67-71-75	426	5,000.00	David MathisT73	70-73-71-68-75-71	428	5,000.00
Steve StrickerT42	72-72-73-69-70-67	423	5,000.00	Josh BroadawayT59	71-75-70-69-66-75	426	5,000.00	Kevin StadlerT73	72-73-77-71-70-65	428	5,000.00
Tommy TollesT42	71-74-69-69-72-68	423	5,000.00	Roberto CoceresT59	73-72-68-72-70-71	426	5,000.00				
Omar UrestiT42	71-71-74-71-67-69	423	5,000.00	Brian HenningerT59	74-73-71-67-71-70	426	5,000.00				

The following players are non-exempt members of the 2006 Nationwide Tour

The following players did not finish (W=withdrew)

W—81-Pat Bates, 230-Jim Carter, 229-Joe Daley, 225-Tom Scherrer, 219-Phillip Price, 292-Aaron Barber, 371-Tjaart van der Walt, 369-Brendon de Jonge, 359-Kim Felton, 356-Garrett Willis, 354-Neal Lancaster.

2005 PGA TOUR Qualifying Tournament [Unofficial event]

TOIL	DMA	MACNIT	шет	ากบ
IUU	NIVA	MENT	пізіц	JNT

IUUKNAN	MEINT HISTURY	Condo		Final		
Year	Medalist	Cards Granted	Applicants	Final Field	Format	Location
PGA TOUR QUA	LIFYING TOURNAMEN	Г				
1965	John Schlee	17	49	49	144 holes	PGA National GC, Palm Beach Gardens, FL
1966 1967	Bobby Cole	32	111	111	144 holes	PGA National GC, Palm Beach Gardens, FL PGA National GC. Palm Beach Gardens, FL
1968 (Spring)	Bob Dickson	15	81	81	144 holes	PGA National GC, Palm Beach Gardens, FL
1968 (Fall) 1969 (Spring)	Grier Jones	30 15	/9 91	/9 91	144 holes 144 holes	PGA National GC, Palm Beach Gardens, FL PGA National GC, Palm Beach Gardens, FI
1969 (Fall)	Doug Olson	12	182	48	144 holes	PGA National GC Palm Beach Gardens Fl
1970	Robert Barbarossa	18	250	60	72 holes, after nine 54-hole District Qualifiers	Tucson CC, Tucson, AZ
1971 1972	Larry Stubblefield/	25 25		81	108 holes, after three 72-hole Regional Qualifiers 108 holes, after three 72-hole Regional Qualifiers	Silverado CC. Napa. CA
1070						
1973	Ben Crensnaw	Z3	3/3	/8	144 holes, after three 72-hole Regional Qualifiers	Perdido Bay CC, Pensacola, FL Dunes GC, North Myrtle Beach, SC
1974	Fuzzy Zoeller	19	447	78	144 holes, after three 72-hole Regional Qualifiers	Silverado CC, Napa CA
1975 (Spring)	.Inev Dills	13	233	233	108 holes	Canyon CC, Palm Springs, CA Bay Tree Plantation, North Myrtle Beach, SC.
1975 (Spring) 1975 (Fall)	Jerry Pate	25	380	380		Walt Disney World, Lake Buena Vista, FL
1976 (Spring)						
1976 (Fall)	Keith Fergus	29	349	349	108 holes	Rancho Viejo CC, Brownsville, TX
1077 (Spring)	Dhil Hangook	26	400	400	100 holos	Valley International CC, Brownsville, TX
1977 (Spring) 1977 (Fall)	Ed Fiori	34	660	144		Pinehurst CC, Pinehurst, NC
1978 (Spring)	Wren Lum	28	502	150	72 holes, after five 72-hole Regional Qualifiers	U. of New Mexico GC, Albuquerque, NM
1978 (Fall)	John Fought					
1979 (Spring) 1979 (Fall)	Terry Mauney	25	521	150	72 holes, after five 72-hole Regional Qualifiers 72 holes, after five 72-hole Regional Qualifiers	Pinehurst CC, Pinehurst, NC
1979 (Fall) 1980 (Spring)	Iom Jones	2/ 27	652	120	/2 holes, after five /2-hole Regional Qualifiers	Waterwood National CC, Huntsville, TX Pinchuret CC, Pinchuret, NC
1980 (Fall)	Bruce Douglass	27	621	120	72 holes, after five 72-hole Regional Qualifiers	Fort Washington G&CC, Fresno, CA
1981 (Spring)	Billy Glisson	25	556	150	72 holes, after five 72-hole Regional Qualifiers	
1981 (Fall)	iim i₁ranam					
1982	Donnie Hammond	50	696	200	108 holes, after eight Regional Qualifiers	
1983	Willie Wood	57	624	144	108 holes, after nine Regional Qualifiers	Sawgrass CC, Ponte Vedra Beach, FL
1984	Paul Azinger	50	800	160	108 holes, after 10 Regional Qualifiers	La Quinta Hotel and GC
1985	Tom Sieckmann	50	825	162	108 holes, after 11 Regional Qualifiers	Mission Hills CC, La Quinta, CA Grenolefe Resort, Haines City, Fl
1986	Steve Jones	53	750	186	108 holes, after 14 Regionals	Mission Hills Ct, La Guinta, CAGrenelefe Resort, Haines City, FLPGA West (Stadium Course) La Quinta, CA La Quinta Hotel Golf & Tennis Resort (Dunes Course)
1987	John Hueton	5/	900	102	108 holes, after 11 Regionals	La Quinta Hotel Golf & Tennis Resort (Dunes Course)
1988	Robin Freeman	52	750	183	108 holes after 11 Regionals	La Ouinta Hotel (Dunes Course)
1989	David Peoples	59	825	180	108 holes, after 11 Regionals	PGA West Jack Nicklaus Resort Course; La Quinta, CATPC at The Woodlands, The Woodlands, TXLa Quinta Hotel (Dunes Course)
1990	Duffy Waldorf	49	835	182	108 holes, after 11 Regionals	La Quinta Hotel (Dunes Course) PGA West (Nicklaus Course), La Quinta, CA
1991	Mike Standly	48	850	181	108 holes after 12 Regionals	Grenelefe Resort. Haines City. FL
1992	Massy Kuramato#	43	800	186	108 holes after 13 Regionals	TPC at The Woodlands, The Woodlands, TX
	Skip Kendall Brett Ogle					
	Brett Ogle Perry Moss					
1993	Neale Smith#	46	900	101	100 holos after 12 Pegianals	La Quinta Hatal (Dunas Course)
1333	Dave Stockton, Jr.	40	000	131	108 holes after 13 Regionals	PGA West Jack Nicklaus Resort Course
1004	Robin Freeman	46	1 000	105	100 halos ofter 12 Pagianala	La Quinta, CA
1994 1995	Carl Paulson	40	1,000	190	108 holes after 13 Regionals	Bear Lakes CC (Lakes and Links Courses)
1000						West Palm Beach, FL
1996	Jimmy Johnston	49	1,153	188	90 holes after 17 Regionals	La Purisma GC; Lompoc, CA Sandpiper GC: Goleta. CA
1997	Scott Verplank	38	1,200	168	108 holes after 17 Regionals	Grenelefe Resort (West and South Courses)
1998	Mike Weir	41	1.100	169	108 holes after 19 Regionals	Grenelefe, FL PGA West (Weiskopf Private Course)
					-	La Quinta Resort (Dunes Course)
1999 2000	Stenhen Allan	40 36	1,100 1 100	169 169	108 holes after 19 Regionals	Doral Golf Resort`& Spa (Gold Course and Silver Course) PGA West (Nicklaus Tournament and Private Courses)
						La Quinta CA
2001					108 holes after 18 Regionals	West Palm Reach Fl
2002	Jeff Brehaut	38	1,300	170	108 holes after 13 Regionals	PGA West (TPC Stadium and Nicklaus Courses)
2003					108 holes after 19 Regionals	La Quinta, CA
2000	wating dronberg			170	Too holoo urtor to hogionals	(Panther Lake and Crooked Cat Courses)
2004	Brian Davis	35	1 240	160	108 holes after 18 Regionals	Winter Garden, FL PGA West (TPC Stadium and Nicklaus Courses)
					· ·	La Quinta, CA
2005	J. B. Holmes	32	1,100	165	108 holes after 18 Regionals	Orange Co. National (Panther Lake and Crooked Cat Courses) Winter Park, FL
Kev: ~ Tournament s	hortened to 90 holes because	of continuing	rain and unplavable	course cond	litions	VVIIILOI I GIN, I L

Key: ~ Tournament shortened to 90 holes because of continuing rain and unplayable course conditions
NOTE: The American Professional Golfers also held a School in the fall of 1968, graduating 21. The 144-hole competition was played at Doral CC. The medalist was Martin Roesink.

Result of Events No Longer on Schedule

ALABAMA CLASSIC	DEER CREEK OPEN
NIKE ALABAMA CLASSIC 1994 Tommy Tolles274 Clark Burroughs275 Cherokee Ridge CC,	BEN HOGAN DEER CREEK OPEN 1990 Trevor Dodds206 Jeff Maggert207 Deer Creek GC,
Union Grove, AL 1995 Jerry Kelly*273 Buddy Gardner273 Cherokee Ridge CC,72/6,934 Union Grove, AL	Eric Manning Overland Park, KS Dennis Trixler
1996 P.H. Horgan~202 Jack O'Keefe203 Cherokee Ridge CC,72/6,934	ELIZABETHTOWN OPEN
Union Grove, AL 1997 John Elliott204 Tom Shaw206 Cherokee Ridge CC,72/6,934 Union Grove, AL	BEN HOGAN ELIZABETHTOWN OPEN 1990 Dicky Thompson*205 Jeff Maggert205 Pine Valley CC,72/6,597 Elizabethtown, KY
NIKE HUNTSVILLE OPEN 1998 Dennis Paulson*279 Brent Schwarzrock 279 Hampton Cove GC,	1991 Ricky Smallridge201 Jerry Foltz206 Pine Valley CC,72/6,597 Elizabethtown, KY
AMARILLO OPEN	EL PASO OPEN BEN HOGAN EL PASO OPEN
BEN HOGAN AMARILLO OPEN 1990 Lindy Miller200 John Daly202 Amarillo CC, Amarillo, TX70/6,500 Andy Dillard Kevin Leach Brian Watts	1990 Mike Springer 204 Robert Friend 206 Coronado CC, El Paso, TX70/6,500 1991 Rick Todd 202 Tom Eubank 203 Coronado CC, El Paso, TX70/6,500 FLORIDA CLASSIC NIKE FLORIDA CLASSIC
GREATER AUSTIN OPEN	1999 Richard Johnson270 Bobby Wadkins272 Gainesville CC,
NIKE GREATER AUSTIN OPEN 1997 Eric Booker~	Gainesville, FL BUY.COM FLORIDA CLASSIC 2000 Fran Quinn271 Mark Hensby274 Gainesville CC,
BAKERSFIELD OPEN	Gainesville, FL
BEN HOGAN BAKERSFIELD OPEN 1990 Mike Springer209 David Tentis211 Bakersfield CC,72/6,819	FORT WAYNE OPEN BEN HOGAN FORT WAYNE OPEN
Bakersfield, CA 1991 Olin Browne207 Robert Friend211 Bakersfield CC,72/6,819	1990 Dick Mast197 Jim McGovern200 Orchard Ridge GC,71/6,120 Fort Wayne, IN
Ron Streck Bakersfield, CA 1992 Tom Garner205 Steve Lowery207 Seven Oaks CC,	1991 Robert Friend*201 Jerry Anderson201 Orchard Ridge GC,
NIKE BAKERSFIELD OPEN 1993 Clark Dennis* 202 Jim Furyk 202 Seven Oaks CC, 72/7,119 Sonny Skinner Bakersfield, CA	Fort Wayne, IN
BATON ROUGE OPEN	BEN HOGAN FRESNO OPEN 1992 Mike Springer206 Pete Jordan207 Fort Washington CC,72/6,638
BEN HOGAN BATON ROUGE OPEN 1990 Dicky Thompson209 Carl Cooper211 CC of Louisiana,	GATEWAY CLASSIC
Jim McGovern Greg Whisman	NIKE GATEWAY CLASSIC 1994 Brad Fabel
BUFFALO OPEN	Chris Perry Lake Saint Louis, MO 1995 Chris Smith ~*203 Glen Hnatiuk203 Lake Forest G&CC,72/7161
BEN HOGAN BUFFALO OPEN 1990 Jeff Maggert* 204 Carl Cooper 204 Brierwood CC, 72/7,031	Lake Saint Louis, MO 1996 Tim Conley*278 Javier Sanchez278 Lake Forest G&CC,72/7161 Lake Saint Louis, MO
Greg Ladehoff Hamburg, NY (No tournament from 1991-94) 1995 Jerry Kelly274 Tim Simpson275 Brierwood CC,72/7,031	NIKE ST. LOUIS GOLF CLASSIC 1997 Todd Gleaton261 Arden Knoll264 The Missouri Bluffs GC,71/7047
Hamburg, NY 1996 Jimmy Green*276 Jeff Gove	St. Charles, MO 1998 Chris Starkjohann263 Notah Begay III264 The Missouri Bluffs GC,71/7047 St. Charles, MO
CENTRAL NEW YORK CLASSIC	GATEWAY OPEN
BEN HOGAN CENTRAL NEW YORK CLASSIC	BEN HOGAN GATEWAY OPEN 1990 Ted Tryba*
1990 Tom Garner207 Ed Humenik208 Seven Oaks GC,	Bruce Fleisher 1991 Gary McCord205 Paul Trittler210 Gateway CC, Fort Myers, FL72/6,974 Rocky Walcher Tom Garner
NIKE COLORADO CLASSIC	GREATER CLEVELAND OPEN
1996 Stewart Cink	BEN HOGAN QUAIL HOLLOW OPEN 1990 Barry Cheesman207 Kim Young209 Quail Hollow CC (Devlin)72/6,712
Brighton, CO	BEN HOGAN CLEVELAND OPEN 1991 Jeff Gallagher201 Tom Lehman202 Quail Hollow CC (Devlin)72/6,712
DAYTON OPEN NIKE DAYTON OPEN	Doug Martin Concord, OH 1992 David Jackson199 Dave Miley202 Quail Hollow CC (Devlin)72/6,712
1999 John Wilson268 Brian Tennyson269 The GC at Yankee Trace,72/7,139 Centerville, OH	Mike Putnam Concord, OH NIKE CLEVELAND OPEN 274 January Kally 274 Overill Hallow CC (Paylin) 73 (C 742)
BUY.COM DAYTON OPEN 2000 Ian Leggatt*276 Chris Smith276 The GC at Yankee Trace,72/7,139	1993 Stan Utley271 Jerry Kelly274 Quail Hollow CC (Devlin)72/6,712 Concord, OH 1994 Tommy Armour III* 275 Scott Gump
Centerville, OH 2001 Todd Barranger262 Bo Van Pelt263 The GC at Yankee Trace,72/7,139 Centerville, OH	Tom Scherrer Concord, OH 1995 Karl Zoller*274 Larry Silveira274 Quail Hollow CC (Devlin)72/6,712
DAYTON OPEN PRESENTED BY DAYTON AREA TOYOTA DEALERS 2002 Jason Buha	Concord, OH 1996 Greg Twiggs270 Jimmy Johnston271 Quail Hollow CC (Devlin)72/6,712 Concord, OH
2003 Guy Boros265 Zach Johnson268 The GC at Yankee Trace,72/7,139	1997 Mike Small270 Patrick Sheehan271 Quail Hollow CC (Devlin)
Key: * = Playoff ~ = Weather-shortened	1998 Doug Dunakey270 Dennis Paulson271 Quail Hollow CC (Devlin)72/6,712 Concord, OH 1999 Matt Gogel*273 Casey Martin273 Quail Hollow CC (Devlin)72/6,724
	Concord, OH

Result of Events No Longer on Schedule (cont.)

GREATER CLEVELAND OPEN (CONT.)		SISSIPPI GULF COA			
BUY.COM GREATER CLEVELAND OPEN 2000 Deane Pappas273 Tjaart van der Walt 274 Quail		IOGAN MISSISSIPPI GU Dick Mast* 137		Windance CC, Gulfport, MS	72/6 670
Conco	ord, OH 1991	Tom Lehman*137	Tim Straub137	Windance CC, Gulfport, MS	
2001 Heath Slocum267 Ryuji Imada268 Quail	Hollow CC (Devlin)72/6,712 ord, OH 1992	Glen Hnatiuk 207	John Wilson Mike Donald 208	Windance CC, Gulfport, MS	72/6 670
GREENSBORO OPEN	1552	GIOTI TITIQUAN	John Flannery	windance oo, danport, ivio	.72/0,070
	NIKE	MISSISSIPPI GULF COA	Bruce Zabriski		
NIKE GREENSBORO OPEN 1998 Joe Ogilvie266 Chris Zambri270 Sedge	refield CC 70/6 737 1993	Jim Furvk*206	Robert Friend206	Windance CC, Gulfport, MS	.72/6,735
Green	nsboro, NC 1994	John Elliott*276	Chris Perry276	Windance CC, Gulfport, MS Windance CC, Gulfport, MS	.72/6,670
1999 Shaun Micheel269 Garrett Willis270 Sedge Greer	nsboro, NC 1996	Joe Durant273	Dave Rummells274	Mississippi National GC	.72/7,003
BUY.COM GREENSBORO OPEN	1997	Jeff Brehaut 275	Dan Bateman 281	Gautier, MS Mississippi National GC,	72/7 003
2000 Kent Jones263 Charles Howell (a) 266 Sedge Jay Hobby Greer	nshoro NC			Gautier, MS	, , , , , , , , ,
HAWKEYE OPEN	NIKE I	MISSISSIPPI GULF COAS Joel Edwards 280	ST OPEN .lohn Riegger 281	The Oaks GC,	71/6 885
BEN HOGAN HAWKEYE OPEN				Pass Christian, MS	.7 170,000
1991 Olin Browne		OM MISSISSIPPI GULF		The Cake GC	71 /6 005
Ted Tryba 1992 John Dowdall134 Kevin Sutherland135 Finkbi	nine GC Iowa City IA 71/6 732	mpp isemiour273	JOHN LINGU201	The Oaks GC, Pass Christian, MS	.71/0,000
NIKE HAWKEYE OPEN	MON	ITERREY OPEN			
1993 Dave Stockton, Jr200 Mike Heinen204 Finkbi	NINE I	MONTERREY OPEN			
LAKE CITY CLASSIC	1993	Ulin Browne276	Lon Hinkle277 Stan Utley	Club Campestre, Monterrey, Mexico	./2/6,869
BEN HOGAN LAKE CITY CLASSIC 1990 Jim McGovern*202 David Toms202 Lake	City CC Lake City El 72/6 942	Scott Gump269	Brian Henninger270	Club Campestre,	.72/6,920
1991 Don Reese198 Roger Rowland199 Lake	City CC, Lake City, FL72/6,843 1995	Stuart Appleby*273	Rafael Alarcon273	Monterrey, Mexico Club Campestre,	.72/6,920
1992 Tim Loustalot206 Jack Larkin207 Lake	City CC, Lake City, FL72/6,843			Monterrey, Mexico Club Campestre,	
LAKELAND CLASSIC	1990	David Dolyanio, Jl. 2/2	Todd Demsey	Monterrey, Mexico	., 2, 0,320
NIKE LAKELAND CLASSIC	alanda C9 CC 72/7 040		Jack O'Keefe Steve Rintoul		
1997 Ryan Howison269 Mark Carnevale272 Grass Lakela	land FI 1997	Mike Small270	Mark Carnevale271	Club Campestre,	.72/6,945
1998 Casey Martin269 Steve Lamontagne 270 Grass	slands G&CC,72/7,040 land, FL		Chris DiMarco Briam Kamm	Monterrey, Mexico	
1999 Ryan Howison275 Glen Hnatiuk276 Grass	slands G&CC,72/7,040	Joe Ogilvie274	Jaxon Brigman276	Club Campestre,	.72/7,070
Jim McGovern Lakela Shaun Micheel	land, FL		John Elliott Robin Freeman	Monterrey, Mexico	
BUY.COM LAKELAND CLASSIC			Perry Moss Chris Riley		
2000 Donnie Hammond272 Jeff Gallagher273 Grass Tom Kalinowski Lakela	land FI		John Wilson		
	1333	Steve Gotsche2/0	Kelly Gibson2/2	Club Campestre, Monterrey, Mexico	./2//,0/0
LEHIGH VALLEY OPEN NIKE LEHIGH VALLEY OPEN	BUY.C	OM MONTERREY OPEN		,	
1998 Eric Booker*271 Notah Begay III271 Cente	er Valley Club,/2/6,953	Briny Baird268	Mark Hensby2/2	Club Campestre, Monterrey, Mexico	./2//,061
Cente 1999 Mathew Goggin270 Matt Gogel272 Cente	er Vallev. PA 2001	Deane Pappas271	Keoke Cotner272	Club Campestre,	.72/7,119
	er Valley, PA		Tim Petrovic	Monterrey, Mexico	
Key: * = Playoff ~ = Weather-shortened		NTEREY PENINSULA			
MACON OPEN		OM MONTEREY PENINS Richard Johnson 285		Bayonet GC, Seaside, CA	72/7 N94
BEN HOGAN MACON OPEN	2001 (Chad Campbell280	Deane Pappas281	Bayonet GC, Seaside, CA	.72/7,117
1990 Ed Humenik205 Rick Pearson206 River	North CC, Macon, GA72/6,644 BANK 2002 F	OF AMERICA MONTERI Roland Thatcher283	E Y PENINSULA CLASSI Aaron Baddelev285	C Bayonet GC, Seaside, CA	.72/7.117
Roger Rowland 1991 P.H. Horgan III*201 Mike Miles201 River	North CC Macon GA 72/6 6/4 MONT	EREY PENINSULA CLAS	SSIC	,	
1992 Brian Henninger205 Ted Tryba206 River	North CC, Macon, GA72/6,644	Scott Gutschewski276	Michael Allen280 Richard Barcelo	Bayonet GC, Seaside, CA	.72/7,117
NIKE CENTRAL GEORGIA OPEN 1993 Sean Murphy*271 Doug Martin271 River	North CC Macon GA 72/6 71/		Zach Johnson		
1994 Rick Pearson*273 Bill Murchison273 River	North CC Mason CA 72/6714	VENGLAND CLASS	ır		
Danny Briggs Charlie Rymer		OGAN NEW ENGLAND			
1995 Matt Peterson268 Jeff Barlow270 River				The Woodlands CC,	.72/6,848
MIAMI VALLEY OPEN				Falmouth, ME The Woodlands CC,	
				Falmouth MF	
NIKE MIAMI VALLEY OPEN 1993 Emlyn Aubrey202 Larry Silveira206 Heath	herwoode GC,71/6,730	Greg Bruckner*208	Ed Kirby208	The Woodlands CC,Falmouth, ME	./2/6,848
	ngboro, OH honwoodo CC 71/6 720 NIKE I	NEW ENGLAND CLASSI			
Spring	ngboro, OH	John Morse278	Emlyn Aubrey282 Pete Jordan	The Woodlands CC,	.72/6,848
Steve Jurgensen Spring	herwoode GC,71/6,730 agboro, OH		Sam Randolph	ramioun, me	
1996 J.P. Hayes265 Lee Porter267 Heath	herwoode GC,71/6,730		Larry Silveira		
Greg Whisman Spring 1997 Trevor Dodds262 Joe Daley268 Heath	ngboro, OH herwoode GC71/6.730				
	ngboro, OH				
Spring	honwoodo CC 70/C CO1				
1998 Craig Bowden264 Doug Dunakey266 Heath	herwoode GC,70/6,691 agboro, OH				

Result of Events No Longer on Schedule (cont.)

NEW HAVEN OPEN	RENO OPEN
BEN HOGAN NEW HAVEN OPEN 1990 Jim McGovern201 Tray Tyner204 Yale GC, New Haven, CT70/6,622	BEN HOGAN RENO OPEN 1990 Mike Springer202 Kelly Gibson206 Northgate GC, Reno, NV72/6,966
BEN HOGAN CONNECTICUT OPEN	Rick Cramer
1991 Mike Holland199 P.H. Horgan III203 Yale GC, New Haven, CT70/6,622 1992 Jon Christian198 Jeff Coston205 Yale GC, New Haven, CT70/6,622	1991 John Flannery*211 Rob Boldt211 Northgate GC, Reno, NV72/6,966 Esteban Toledo
NIKE CONNECTICUT OPEN 1993 Dave Stockton, Jr204 Jeff Coston205 Yale GC, New Haven, CT70/6,622	Tom Lehman
NEW MEXICO CHARITY CLASSIC	SAN JOSE CLASSIC
NIKE NEW MEXICO CHARITY CLASSIC	NIKE SAN JOSE CLASSIC 1995 John Maginnes277 Larry Silveira280 Almaden CC, San Jose, CA72/6,960
1993 Chris Patton262 Doug Martin267 Valle Grande GC,71/7,095	1996 Larry Silveira~*207 Stewart Cink207 Almaden CC, San Jose, CA72/6,960 Bobby Elliott
John Morse Santa Ana Pueblo, NM 1994 Jim Carter272 Emlyn Aubrey273 UNM Championship Course,72/7,248	1997 R.W. Eaks272 Mark Carnevale274 Almaden CC, San Jose, CA72/6,960 Chris DiMarco
Albuquerque, NM NIKE NEW MEXICO CLASSIC	Steve Lamontagne J.L. Lewis
1999 Dick Mast267 Joel Edwards270 Santa Ana GC,70/7,137 Santa Ana Pueblo, NM	lain Steel
BUY.COM NEW MEXICO CLASSIC	1998 Robin Freeman*272 Tom Scherrer272 Almaden CC, San Jose, CA72/6,960 Sean Murphy
2000 Jason Gore	SANTA ROSA OPEN
OLYMPIA OPEN	BEN HOGAN SANTA ROSA OPEN
NIKE OLYMPIA OPEN	1990 Ed Humenik204 John Flannery207 Windsor GC, Windsor, CA72/6,650 1991 Tom Lehman207 Mike Foster208 Windsor GC, Windsor, CA72/6,650
1996 Michael Clark273 Eric Johnson277 Indian Summer G&CC,72/7,196 Olympia, WA	Brad Greer Webb Heintzelman
NIKE PUGET SOUND OPEN 1997 Kevin Johnson*198 Michael Clark198 Indian Summer G&CC,72/7196	Jeff Woodland BEN HOGAN SONOMA COUNTY OPEN
Steve Jurgensen Olympia, WA	1992 John Flannery199 Mark Wurtz202 Windsor GC, Windsor, CA72/6,650
PANAMA CITY BEACH CLASSIC	NIKE SONOMA COUNTY OPEN 1993 Sean Murphy274 Joey Rassett275 Windsor GC, Windsor, CA72/6,650
BEN HOGAN PANAMA CITY BEACH CLASSIC 1990 Buddy Gardner	1994 Jerry Haas277 Woody Austin279 Windsor GC, Windsor, CA72/6,650 1995 Stuart Appleby269 Jerry Kelly273 Windsor GC, Windsor, CA72/6,650
Panama City Beach, FL	Bobby Collins
1991 Bruce Zabriski208 Buddy Gardner211 Hombre GC,	Joe Durant SHREVEPORT OPEN
1992 Brian Kamm210 Jeff Gallagher211 Hombre GC,	BEN HOGAN SHREVEPORT OPEN
NIKE PANAMA CITY BEACH CLASSIC	1991 Jeff Coston*210 Beau Baugh210 Southern Trace CC,72/6,805
1993 Mike Schuchart208 Ron Streck210 Hombre GC,72/7,016	Shreveport, LA 1992 Ted Tryba202 Skip Kendall204 Southern Trace CC,72/6,805
Panama City Beach, FL 1994 Keith Fergus202 Tommy Armour III204 Hombre GC,72/6,820	Shreveport, LA NIKE SHREVEPORT OPEN
Panama City Beach, FL	1993 Sonny Skinner278 Bob May279 Southern Trace CC,72/6,916 Shreveport, LA
PENSACOLA CLASSIC	1994 Omar Uresti*270 Pat Bates270 Southern Trace CC,
BEN HOGAN PENSACOLA CLASSIC 1990 Dick Mast205 Ken Mattiace206 Pensacola CC, Pensacola, FL72/6,573	Shreveport, LA 1995 Brad Fabel~131 Chris Smith135 Southern Trace CC,72/6,916
Dennis Trixler BEN HOGAN PENSACOLA OPEN	Shreveport, LA 1996 Tim Loustalot277 Joe Durant
1991 Stephen Ames204 Jerry Foltz205 Marcus Pointe GC,72/6,732	Shreveport, LA 1997 Mark Wurtz275 Brian Kamm277 Southern Trace CC,72/6,916
Pensacola, FL 1992 Rick Dalpos272 Roger Gunn276 Marcus Pointe GC,72/6,732	Shreveport, LA 1998 Vance Veazey*280 John Wilson280 Southern Trace CC,72/6,916
Pensacola, FL NIKE PENSACOLA OPEN	Shreveport, LA
1994 Bruce Vaughan271 Ron Philo, Jr272 The Moors GC, Milton, FL71/6,912	1999 Bob Heintz283 Craig Bowden284 Southern Trace CC,72/6,916 Joel Edwards Shreveport, LA
NIKE PENSACOLA CLASSIC 1995 Clarence Rose201 <u>Hicks</u> Malonson204 The Moors GC, Milton, FL71/6,976	BUY.COM SHREVEPORT OPEN 2000 Kent Jones273 Keith Clearwater274 Southern Trace CC,
Bill Buttner Joe Cioe	Tripp Isenhour Shreveport, LA 2001 Pat Bates268 Brian Kamm
PHILADELPHIA CLASSIC	Shreveport, LA
NIKE PHILADELPHA CLASSIC	HIBERNIA SOUTHERN OPEN 2002 David Morland~197 Steven Alker200 Southern Trace CC,72/6,960
1995 Sean Murphy267 Allen Doyle268 Philmont CC,70/6,412 Huntingdon Valley, PA	John Morse Shreveport, LA
1996 Brett Quigley273 R.W. Eaks275 Philmont CC,	SIOUXLAND OPEN
NIKE LAUREL CREEK CLASSIC	BEN HOGAN DAKOTA DUNES OPEN 1990 Kim Young197 Mike Springer198 Dakota Dunes CC72/6,181
1997 Matt Gogel269 Dennis Paulson270 Laurel Creek CC,71/6,909 Moorestown, NJ	Steve Stricker (Boat Club Course) Dakota Dunes, SD
	1991 Jeff Woodland196 Stephen Ames197 Dakota Dunes CC
QUICKSILVER OPEN	Kelly Gibson Dakota Dunes SD
1990 R.W. Eaks212 Brandel Chamblee214 Quicksilver GC, Midway, PA72/7,097 Ed Humenik	1992 Rick Todd207 David Jackson207 Dakota Dunes CC,72/7,165 Dakota Dunes, SD
Dick Mast 1991 Lon Hinkle210 Joey Rassett212 Quicksilver GC, Midway, PA72/7,118 Andrew Morse	
Rick Pearson 1992 John Flannery277 Steve Lowery280 Quicksilver GC, Midway, PA72/7,118	

Key: * = Playoff ~ = Weather-shortened

Result of Events No Longer on Schedule (cont.)

VIKE			NT.)		
002	DAKOTA DUNES OF		Stan Litlov	261	Dakota Dunes CC,69/6,952
					Daliata Dunas CD
994	Pat Bates	.276	Rex Caldwell	.278	Dakota Dunes CC,72/7,165 Dakota Dunes, SD
995	Chris Smith	.272	Gred Hamilton	273	Dakota Dunes CC 72/7 165
996	Gary Webh*	275	Clarence Rose	275	Dakota Dunes, SD Dakota Dunes CC,72/7,165
					Dakota Dunes, SD
					Dakota Dunes CC,72/7,165 Dakota Dunes, SD
998	John Maginnes*	.274	Ryan Howison	.274	Dakota Dunes CC,72/7,165 Dakota Dunes CC,72/7,165 Dakota Dunes CC,72/7,165
999	Fran Ouinn*	270	Sean Murphy Byan Howison	270	Dakota Dunes, SD Dakota Dunes CC. 72/7 165
			Craig Kanada		Dakota Dunes, SD
	COM DAKOTA DUNE Snike McRov			271	Dakota Dunes CC,72/7,165
			TVIINO CONGONATE		Dakota Dunes, SD
	COM SIOUXLAND OF Pat Rates		Matt Kuchar	27/	Dakota Dunes CC,72/7,165
.001	Tat Dates	.273	Eric Meeks	∠/4	Dakota Dunes, SD
sou	JTH CAROLINA (CLA			
BEN I	HOGAN SOUTH CAR	OLIN	IA CLASSIC		
991	Tom Lehman*	.202	Ray Pearce		CC of South Carolina,72/7,105 Florence, SC
992	John Flannery	.272	Steve Rintoul	.277	CC of South Carolina,72/7,105
					Florence, SC
993	SOUTH CAROLINA (Hugh Royer III	273	Chris DiMarco	.274	CC of South Carolina,72/7,105
004	Charlie Pumar	27/	Steve Haskins	275	Florence, SC CC of South Carolina,72/7,150
					Florence, SC
995	Jerry Foltz	.279	Morris Hatalsky	.280	CC of South Carolina,72/7,150
			Robert Wrenn		Florence, SC CC of South Carolina,72/7,150
996	Dave Rummells	.276	Scott Petersen	.278	CC of South Carolina,72/7,150
			P.H. Horgan III Brad Ott		
997	Harrison Frazar	.271	R.W. Eaks	.274	CC of South Carolina,72/7,150 Florence, SC
998	Gene Sauers	.280	Craig Kanada	.281	CC of South Carolina,72/7,150
999	Kevin Johnson	279	Sean Murphy Bob Heintz	280	Florence, SC CC of South Carolina,72/7,150
					Florence, SC
	COM SOUTH CAROL Jeff Gallagher			279	CC of South Carolina,72/7,150
.000	och danagner	.270	Chris Smith		Florence, SC
sol	JTH FLORIDA CL				
NIKE	SOUTH FLORIDA CL	ASS	IC		
998	Eric Johnson	.267	Chris Riley	.269	Palm Aire CC (Palm Course),70/6,849 Pompano Beach, FL
999	Curt Byrum*	.275	Stan Utley	.275	Palm Aire CC (Palm Course),71/6,910
					Pompano Beach, FL
SOL	JTH TEXAS OPE	N			
	HOGAN SOUTH TEX			011	N .1.01 .00 D .1 .1.TV .70.00 .00 E
	Drad Dall		Junn Kernonan		NorthShore CC, Portland, TX72/6,805
990				.222	
990 991	Roger Salazar	.219	Doug Martin Sean Murphy		NorthShore CC, Portland, TX72/6,805
990 991 992	Roger Salazar Brian Henninger*	.219 .208	Doug Martin Sean Murphy		
990 991 992 NIKE	Roger Salazar Brian Henninger* SOUTH TEXAS OPEI	.219 .208 N	Doug Martin Sean Murphy Bob Burns	.208	NorthShore CC, Portland, TX72/6,805
990 991 992 VIKE 993	Roger Salazar Brian Henninger* SOUTH TEXAS OPEI Doug Martin*	.219 .208 N .287	Doug Martin Sean Murphy Bob Burns	.208	NorthShore CC, Portland, TX72/6,805 NorthShore CC, Portlamd, TX72/6,805
990 991 992 VIKE 993	Roger Salazar Brian Henninger* SOUTH TEXAS OPEI Doug Martin* LAHASSEE OPE	.219 .208 N .287	Doug Martin Sean Murphy Bob Burns	.208	NorthShore CC, Portland, TX72/6,805 NorthShore CC, Portlamd, TX72/6,805
990 991 992 NIKE 993 TAL	Roger Salazar Brian Henninger* SOUTH TEXAS OPEL Doug Martin* LAHASSEE OPEL TALLAHASSEE OPEL	.219 .208 N .287	Doug Martin Sean Murphy Bob Burns	208	NorthShore CC, Portland, TX72/6,805 NorthShore CC, Portland, TX72/6,805 NorthShore CC, Portland, TX72/6,805
990 991 992 NIKE 993 TAL	Roger Salazar Brian Henninger* SOUTH TEXAS OPEL Doug Martin* LAHASSEE OPEL TALLAHASSEE OPEL	.219 .208 N .287	Doug Martin Sean Murphy Bob Burns Guy Boros Olin Browne Peter Persons	208	NorthShore CC, Portland, TX72/6,805 NorthShore CC, Portlamd, TX72/6,805
990 991 992 VIKE 993 TAL VIKE 1995	Roger Salazar Brian Henninger* SOUTH TEXAS OPEI Doug Martin* LAHASSEE OPE TALLAHASSEE OPEI Bill Murchison	.219 .208 N .287 N .276	Doug Martin Sean Murphy Bob Burns Guy Boros Guy Boros Guy Boros Guy Boros Guin Browne Peter Persons Tom Byrum	208	NorthShore CC, Portland, TX72/6,805 NorthShore CC, Portland, TX72/6,805 NorthShore CC, Portland, TX72/6,805 Golden Eagle CC,
990 991 992 VIKE 993 TAL VIKE 1995	Roger Salazar Brian Henninger* SOUTH TEXAS OPEI Doug Martin* LAHASSEE OPE TALLAHASSEE OPEI Bill Murchison	.219 .208 N .287 N .276	Doug Martin Sean Murphy Bob Burns Guy Boros Guy Boros Guy Boros Guy Boros Guin Browne Peter Persons Tom Byrum	208	NorthShore CC, Portland, TX72/6,805 NorthShore CC, Portland, TX72/6,805 NorthShore CC, Portland, TX72/6,805 Golden Eagle CC,
990 991 992 NIKE 993 TAL NIKE 995	Roger Salazar Brian Henninger* SOUTH TEXAS OPEI Doug Martin* LAHASSEE OPE TALLAHASSEE OPEI Bill Murchison	.219 .208 N .287 N .276	Doug Martin Sean Murphy Bob Burns Guy Boros Guy Boros Guy Boros Guy Boros Guin Browne Peter Persons Tom Byrum	208	NorthShore CC, Portland, TX72/6,805 NorthShore CC, Portland, TX72/6,805 NorthShore CC, Portland, TX72/6,805 Golden Eagle CC,
990 991 992 VIKE 993 TAL VIKE 995 1996	Roger Salazar Brian Henninger* SOUTH TEXAS OPEI Doug Martin* LAHASSEE OPE TALLAHASSEE OPEI Bill Murchison P.J. Cowan* ARKANA OPEN HOGAN TEXARKANA	.219 .208 N .287 N .276 .279	Doug Martin Sean Murphy Bob Burns Guy Boros Gu	208	NorthShore CC, Portland, TX72/6,805 NorthShore CC, Portland, TX72/6,805 NorthShore CC, Portland, TX72/6,805 Golden Eagle CC,
990 991 992 VIKE 993 TAL VIKE 995 1996	Roger Salazar Brian Henninger* SOUTH TEXAS OPEI Doug Martin* LAHASSEE OPE TALLAHASSEE OPEI Bill Murchison P.J. Cowan* ARKANA OPEN HOGAN TEXARKANA	.219 .208 N .287 N .276 .279	Doug Martin Sean Murphy Bob Burns Guy Boros Gu	208	NorthShore CC, Portland, TX72/6,805 NorthShore CC, Portland, TX72/6,805 NorthShore CC, Portland, TX72/6,805 Golden Eagle CC,

Texarkana CC	TEVADVANA OBEN (CO	INT \	
1992 Perry Moss 197 Trevor Dodds 208 Texarkana AR 197 Trevor Dodds 208 Texarkana CC 72/6,588			T 1 00 70/0 500
Marty Schiene Texarkana, AR	•		Tevarkana ΔR
1993 Hugh Royer III 267 Steve Rintoul 268 Beaarkana CC 72/6,588 Teaarkana, AR	Trevor Dodds203 Marty Schiene	Texarkana CC,72/6,588 Texarkana, AR	
1994 Mike Brisky		Steve Rintoul269	
TRI-CITIES OPEN	1994 Mike Brisky266	Sonny Skinner273	Texarkana CC,72/6,588
BEN HOGAN TRI-CITIES OPEN 1991 Kelly Gibson	1995 Allen Doyle269	Gary Rusnak270	Texarkana CC,72/6,588
1991 Kelly Gibson	TRI-CITIES OPEN		
1991 Kelly Gibson	REN HOGAN TRI-CITIES OPER	V	
Mike TRI- CITIES OPEN	1991 Kelly Gibson205	Jerry Anderson207	Richland W/A
1993 Steve Jurgensen 207 Stan Utley 208 Meadow Springs CC 72/6,926 Richland, WA Readow Springs CC Richland, WA Readow Springs CC Richland, WA Readow Springs CC Richland, WA Rea	1992 Rick Pearson210	Curt Byrum212	Meadow Springs CC,72/6,926
1994 Jerry Haas 203 Brad Fabel 204 Meadow Springs CC, 72/6,926 Richland, WA Readow Springs CC, 72/6		Stan Utley208	Meadow Springs CC,72/6,926
1995			Richland, WA Meadow Springs CC,72/6,926
1996	1995 Jeff Gove*202	Franklin Langham202	Meadow Springs CC,72/6,926
1997 Todd Gleaton 283 Kent Jones 284 Meadow Springs CC 7.72/6,926 Patrick Lee Tim Loustalot Rob Moss Terry Price Ray Stewart 1998 Matt Gogel* 276 Brian Bateman 276 Meadow Springs CC 7.72/6,926 Richland, WA 1999 Glen Hnatiuk 278 J.J. Henry 279 Meadow Springs CC 7.72/6,926 Richland, WA 278 Meadow Springs CC 7.72/6,926 Richland, WA 278 Meadow Springs CC 7.72/6,926 Richland, WA Meadow Spri	1996 Phil Tataurangi267	Skip Kendall273	Meadow Springs CC,72/6,926
Tim Loustalot Rob Moss Terry Price Ray Stewart Terry Silveira Terry Silv	1997 Todd Gleaton283	Kent Jones284	Meadow Springs CC,72/6,926
1998 Matt Gogel* 276 Brian Bateman 276 Meadow Springs CC 72/6,926 Richland, WA 1999 Glen Hnatiuk 278 J.J. Henry 279 Meadow Springs CC 72/6,926 Richland, WA Meadow Springs C		Tim Loustalot Rob Moss Terry Price	nichianu, wa
1999 Glen Hnatiuk	1998 Matt Gogel*276	Brian Bateman276	Meadow Springs CC,72/6,926
BUY.COM TRI-CITIES OPEN 2000 Darron Stiles	1999 Glen Hnatiuk278	J.J. Henry279	Meadow Springs CC
TULSA OPEN			
TULSA OPEN BEN HOGAN TULSA OPEN 1991 Frank Conner* 210 Tom Lehman 210 GC of Oklahoma, Tulsa, OK 72/7,086 1992 Steve Lowery* 213 Jeff Coston 213 GC of Oklahoma, Tulsa, OK 72/7,086 1992 Steve Lowery* 213 Jeff Coston 213 GC of Oklahoma, Tulsa, OK 72/7,086 1990 John Daly 203 R.W. Eaks 204 Riverside CC, Provo, UT 72/6,894 1991 Ted Tryba 202 Webb Heintzelman 203 Riverside CC, Provo, UT 72/6,950 1992 Jeff Woodland 202 David Jackson 205 Riverside CC, Provo, UT 72/6,950 Prink Ramm 204 Steve Lowery 205 David Duval 206 Riverside CC, Provo, UT 72/7,001 206 Riverside CC, Provo, UT 206 Riverside CC, Provo, UT 207/7,001 206 Riverside CC, Provo, UT 207/7,001 207			Richland, WA Meadow Springs CC,72/6,926
SEN HOGAN TULSA OPEN 1991 Frank Conner*	TIII SA OPEN		nicilialiu, VVA
1991 Frank Conner*			
Describing Color C	1991 Frank Conner*210	Tom Lehman210	GC of Oklahoma, Tulsa, OK72/7,086 GC of Oklahoma Tulsa, OK72/7,086
SEN HOGAN UTAH CLASSIC 1990 John Daly			go or omanoma, raisa, oriminin 2,7,000
1990 John Daly			
1993 Sean Murphy*204 Curt Byrum	1990 John Daly203 1991 Ted Tryba202	Webb Heintzelman 203 David Jackson205	Riverside CC, Provo, UT72/6,950
Tommy Moore			Riverside CC, Provo, UT72/6,950
Harry Rudolph R.W. Eaks		Tommy Moore David Duval206	
WHITE ROSE CLASSIC NIKE WHITE ROSE CLASSIC 1993 Curt Byrum 270 Morris Hatalsky 271 Honey Run G&CC, York, PA 72/6,912 Steban Toledo Gary Rusnak YUMA OPEN 1990 Rick Pearson 198 Sean Pacetti 200 Desert Hills GC, Yuma, AZ 71/6,777 Sam Randolph Olin Browne 198 Desert Hills GC, Yuma, AZ 71/6,822 1992 Paul Goydos 201 Jeff Coston 202 Desert Hills GC, Yuma, AZ 71/6,822 NIKE YUMA OPEN Taylor Smith		Harry Rudolph	
NIKE WHITE ROSE CLASSIC 1993 Curt Byrum270 Morris Hatalsky271 Honey Run G&CC, York, PA72/6,912 Esteban Toledo Gary Rusnak YUMA OPEN BEN HOGAN YUMA OPEN 1990 Rick Pearson198 Sean Pacetti200 Desert Hills GC, Yuma, AZ71/6,777 Sam Randolph 1991 P.H. Horgan III196 Olin Browne			
1993 Curt Byrum 270 Morris Hatalsky 271 Honey Run G&CC, York, PA 72/6,912 Esteban Toledo Gary Rusnak YUMA OPEN BEN HOGAN YUMA OPEN 1990 Rick Pearson 198 Sean Pacetti 200 Desert Hills GC, Yuma, AZ 71/6,777 Sam Randolph 1991 P.H. Horgan III 196 Olin Browne 198 Desert Hills GC, Yuma, AZ 71/6,822 Steve Lowery 1992 Paul Goydos 201 Jeff Coston 202 Desert Hills GC, Yuma, AZ			
BEN HOGAN YUMA OPEN 1990 Rick Pearson198 Sean Pacetti200 Desert Hills GC, Yuma, AZ71/6,777 Sam Randolph 1991 P.H. Horgan III196 Olin Browne198 Desert Hills GC, Yuma, AZ71/6,822 Steve Lowery 1992 Paul Goydos201 Jeff Coston202 Desert Hills GC, Yuma, AZ71/6,822 Taylor Smith NIKE YUMA OPEN		Esteban Toledo	Honey Run G&CC, York, PA72/6,912
1990 Rick Pearson 198 Sean Pacetti 200 Desert Hills GC, Yuma, AZ 71/6,777 1991 P.H. Horgan III 196 Olin Browne 198 Desert Hills GC, Yuma, AZ 71/6,822 1992 Paul Goydos 201 Jeff Coston 202 Desert Hills GC, Yuma, AZ 71/6,822 NIKE YUMA OPEN	YUMA OPEN		
Sam Randolph 1991 P.H. Horgan III196 Olin Browne198 Desert Hills GC, Yuma, AZ71/6,822 Steve Lowery 1992 Paul Goydos201 Jeff Coston202 Desert Hills GC, Yuma, AZ71/6,822 Taylor Smith NIKE YUMA OPEN		C D+' 000	D+ 11:11- CC V A7 74 /0 777
Steve Lowery 1992 Paul Goydos201 Jeff Coston202 Desert Hills GC, Yuma, AZ71/6,822 Taylor Smith		Sam Randolph	
Taylor Smith NIKE YUMA OPEN	J	Steve Lowery	
	•		Desert Hills GC, Yuma, AZ71/6,822
		Chris DiMarco201	Desert Hills GC, Yuma, AZ71/6,822



2005 Official Nationwide Tour Money List

Player Events Wins Money					
1. Troy Matteson 27 2 \$495,009 2. Jason Gore 12 3 356,579 3. Chris Couch 21 2 337,205 4. Steven Bowditch 21 1 333,329 5. Jon Mills 24 1 325,806 6. Jerry Smith 24 267,757 7. David Branshaw 25 1 266,724 8. Shane Bertsch 26 1 263,373 9. Mathew Goggin 24 260,090 10. Kris Cox 27 1 257,352 11. David McKenzie 25 1 253,174 12. Roger Tambellini 21 1 248,975 13. Camilo Villegas 26 233,218 14. Greg Chalmers 26 1 233,063 15. Jason Schultz 26 1 230,407 16. Eric Axley 21 1 227,997 17. Vance Veazey 23 1 227,635 18. Nathan Green 25 217,272 19. Charley Hoffman 26 212,322 20. Jeff Gove 26 1 210,674 21. Bubba Watson 24 202,437 22. Tom Scherrer 23 199,757 23. Bill Haas 22 195,378 24. Joe Daley 20 1 188,073 25. Kim Felton 20 1 178,472 26. Greg Kraft 21 1 172,490 27. Danny Ellis 12 171,870 28. Chris Tidland 25 168,623 29. Rick Price 26 1 162,102 30. Ryan Armour 24 161,268 31. Chad Collins 25 1 152,795 32. Esteban Toledo 20 1 151,536 33. Garrett Willis 19 1 150,386 34. Ryan Hietala 24 1 144,440 35. Peter Tomasulo 9 1 140,896 36. Johnson Wagner 27 138,353 37. Dicky Pride 25 130,642 39. Peter O'Malley 2 1 128,594 40. Scott Weatherly 26 127,158 41. Kevin Durkin 27 125,316 42. Matt Weibring 24 123,825 43. Jim McGovern 27 122,788 44. Tim O'Neal 25 109,752 55. Deane Pappas 25 108,735 51. Brendon de Jonge 25 108,735 52. Cliff Kresge 28 107,523 53. Doug LaBelle II 26 104,973 54. David Morland IV 27 102,985 55. Kevin Gespies 9 100,361 55. Kevin Gespies 9 100,361 55. Kevin Gespies 9 100,361 56. David Morland IV 27 102,985 56. David Peoples 9 100,361 57. Kevin Gespies 9 100,361 58. Andrew Johnson 22 1 98,987 59. Jason Dufner 28 97,435		Player	Events	Wins	Money
2. Jason Gore	1	<u>, </u>			
3. Chris Couch 21 2 337,205 4. Steven Bowditch 21 1 333,329 5. Jon Mills 24 1 325,806 6. Jerry Smith 24 267,757 7. David Branshaw 25 1 266,724 8. Shane Bertsch 26 1 263,373 9. Mathew Goggin 24 260,090 10. Kris Cox 27 1 257,352 11. David McKenzie 25 1 253,174 12. Roger Tambellini 21 1 248,975 13. Camilo Villegas 26 233,218 14. Greg Chalmers 26 1 230,063 15. Jason Schultz 26 1 230,407 16. Eric Axley 21 1 227,997 17. Vance Veazey 23 1 227,635 18. Nathan Green 25 217,272 19 Charley Hoffman 26 212,322 20. Jeff Gove 26 1 210,674 21 18,0674					
4. Steven Bowditch 5. Jon Mills 6. Jerry Smith 7. David Branshaw 25. 1 266,724 8. Shane Bertsch 96. Jerry Genith 26. 263,373 9. Mathew Goggin 10. Kris Cox 11. David McKenzie 12. Roger Tambellini 11. Roger Tambellini 12. Roger Tambellini 12. Roger Tambellini 13. Camilo Villegas 14. Greg Chalmers 15. Jason Schultz 16. Eric Axley 17. Vance Veazey 18. Nathan Green 19. Charley Hoffman 19. Larger Grange 19. Charley Hoffman 19. Larger Grange 19. L					
5. Jon Mills 24 1 325,806 6. Jerry Smith 24 267,757 7. David Branshaw 25 1 266,724 8. Shane Bertsch 26 1 263,373 9. Mathew Goggin 24 260,090 10. Kris Cox 27 1 257,352 11. David McKenzie 25 1 253,174 12. Roger Tambellini 21 1 248,975 13. Camilo Villegas 26 233,218 14. Greg Chalmers 26 1 230,407 16. Eric Axley 21 1 227,997 17. Vance Veazey 23 1 227,635 18. Nathan Green 25 217,272 19. Charley Hoffman 26 212,322 20. Jeff Gove 26 1 210,674 21. Bubba Watson 24 202,437 22. Tom Scherrer 23 199,757 23. Bill Haas 22 10,674 24. Joe Daley 20 1 188,					
6. Jerry Smith 24 267,757 7. David Branshaw 25 1 266,724 8. Shane Bertsch 26 1 263,373 9. Mathew Goggin 24 260,090 10. Kris Cox 27 1 257,352 11. David McKenzie 25 1 253,174 12. Roger Tambellini 21 1 248,975 13. Camilo Villegas 26 233,218 14. Greg Chalmers 26 1 233,063 15. Jason Schultz 26 1 230,407 16. Eric Axley 21 1 227,997 17. Vance Veazey 23 1 227,635 18. Nathan Green 25 217,272 19. Charley Hoffman 26 212,322 20. Jeff Gove 26 1 210,674 21. Bubba Watson 24 202,437 22. Tom Scherrer 23 199,757 23. Bill Haas 22 195,378 24. Joe Daley 20 1 188,073 25. Kim Felton 20 1 178,472 26. Greg Kraft 21 1 172,490 27. Danny Ellis 12 171,870 28. Chris Tidland 25 168,623 29. Rick Price 26 1 162,102 30. Ryan Armour 24 161,268 31. Chad Collins 25 1 152,795 32. Esteban Toledo 20 1 151,536 33. Garrett Willis 19 1 150,384 34. Ryan Hietala 24 1 144,440 35. Peter Tomasulo 9 1 140,896 36. Johnson Wagner 27 138,353 37. Dicky Pride 25 130,642 39. Peter O'Malley 2 1 128,594 40. Scott Weatherly 26 127,158 41. Kevin Durkin 27 125,316 42. Matt Weibring 24 123,825 43. Jim McGovern 27 122,788 44. Tim O'Neal 25 109,275 50. Deane Pappas 25 108,553 52. Cliff Kresge 28 107,523 53. Doug LaBelle II 26 104,973 54. David Morland IV 27 102,985 55. Cevin Gessino-Kraft 24 100,955 56. David Pesoples 29 100,356 57. Keoke Cotner 29 99,198 58. Andrew Johnson 22 1 98,987 59. Jason Dufner 28 97,435					
7. David Branshaw 25 1 266,724 8. Shane Bertsch 26 1 263,373 9. Mathew Goggin 24 260,090 10. Kris Cox 27 1 257,352 11. David McKenzie 25 1 253,174 12. Roger Tambellini 21 1 248,975 13. Camilo Villegas 26 1 233,063 14. Greg Chalmers 26 1 233,063 15. Jason Schultz 26 1 230,407 16. Eric Axley 21 1 227,997 17. Vance Veazey 23 1 227,635 18. Nathan Green 25 217,272 19. Charley Hoffman 26 212,322 20. Jeff Gove 26 1 210,674 21. Bubba Watson 24 202,437 22. Tom Scherrer 23 199,757 23. Bill Haas 22 1 188,073 24. Joe Daley 20 1 188,073 25. Kim Felt				-	
8. Shane Bertsch 9. Mathew Goggin 24 260,090 10. Kris Cox 27 1 257,352 11. David McKenzie 25 1 253,174 12. Roger Tambellini 21 1 248,975 13. Camilo Villegas 26 233,218 14. Greg Chalmers 26 1 233,063 15. Jason Schultz 26 1 230,407 16. Eric Axley 21 1 227,997 17. Vance Veazey 23 1 227,635 18. Nathan Green 25 21,7272 19. Charley Hoffman 26 212,322 20. Jeff Gove 26 1 210,674 21. Bubba Watson 24 202,437 22. Tom Scherrer 23 23. Bill Haas 22 24. Joe Daley 20 25. Kim Felton 20 26. Greg Kraft 21 27. Danny Ellis 27. Danny Ellis 28. Chris Tidland 25 29. Rick Price 26 30. Ryan Armour 24 161,268 31. Chad Collins 25 32. Esteban Toledo 33. Garrett Willis 34. Ryan Hietala 24 34. Ryan Hietala 24 35. Peter Tomasulo 36. Johnson Wagner 27 38. Bubba Dickerson 29 40. Scott Weatherly 40. Scott Weatherly 40. Scott Weatherly 40. Scott Weatherly 41. Kevin Durkin 42. Tim O'Neal 42. Tim O'Neal 43. Jim McGovern 44. Tim O'Neal 45. Rear Agas 46. Aaron Barber 47. Ken Duke 48. Steve LeBrun 49. Tim Wilkinson 25 26. David Peoples 27 28. Chrif Kresge 28 29. Tig, 27 20 20 21 21 22, 78 24 25 26 27 28 28 29 29 20 20 21 21 21 22 20 21 21 22 22 23 24 25 25 26 26 27 27 28 28 28 29 29 29 20 20 21 21 21 22 20 21 21 22 22 23 24 25 26 26 27 27 28 28 28 29 29 20 20 21 21 22 20 20 21 21 22 20 21 21 22 22 23 23 21 22 27 29 29 20 20 21 21 22 20 20 21 21 22 20 20 21 21 22 20 21 21 22 20 21 21 22 20 21 21 22 20 21 21 22 20 21 21 21 21 21 21 21 21 21 21 21 21 21				1	
9. Mathew Goggin 24 260,090 10. Kris Cox 27 1 257,352 11. David McKenzie 25 1 253,174 12. Roger Tambellini 21 1 248,975 13. Camilo Villegas 26 233,218 14. Greg Chalmers 26 1 233,063 15. Jason Schultz 26 1 230,407 16. Eric Axley 21 1 227,997 17. Vance Veazey 23 1 227,635 18. Nathan Green 25 217,272 19. Charley Hoffman 26 212,322 20. Jeff Gove 26 1 210,674 21. Bubba Watson 24 202,437 22. Tom Scherrer 23 199,757 23. Bill Haas 22 195,378 24. Joe Daley 20 1 188,073 25. Kim Felton 20 1 178,472 26. Greg Kraft 21 1 72,490 27. Danny Ellis 12 171,870 28. Chris Tidland 25 168,623 29. Rick Price 26 1 162,102 30. Ryan Armour 24 161,268 31. Chad Collins 25 1 152,795 32. Esteban Toledo 20 1 151,536 33. Garrett Willis 19 1 150,384 34. Ryan Hietala 24 1 144,440 35. Peter Tomasulo 9 1 140,896 36. Johnson Wagner 27 138,353 37. Dicky Pride 25 131,757 38. Bubba Dickerson 25 130,642 39. Peter O'Malley 2 1 128,594 40. Scott Weatherly 26 127,158 41. Kevin Durkin 27 125,316 42. Matt Weibring 24 123,825 43. Jim McGovern 27 122,788 44. Tim O'Neal 25 109,275 50. Deane Pappas 25 108,735 51. Brendon de Jonge 25 108,553 52. Cliff Kresge 28 107,523 53. Doug LaBelle II 26 104,973 54. David Morland IV 27 102,985 55. Kevin Gessino-Kraft 24 100,955 56. David Peoples 9 100,361 57. Keoke Cotner 29 99,198 58. Andrew Johnson 22 1 98,987 59. Jason Dufner 28 97,435				-	
10. Kris Cox 27 1 257,352 11. David McKenzie 25 1 253,174 12. Roger Tambellini 21 1 248,975 13. Camilo Villegas 26 233,218 14. Greg Chalmers 26 1 230,407 16. Eric Axley 21 1 227,997 17. Vance Veazey 23 1 227,635 18. Nathan Green 25 217,272 19. Charley Hoffman 26 212,322 20. Jeff Gove 26 1 210,674 21. Bubba Watson 24 202,437 22. Tom Scherrer 23 199,757 23. Bill Haas 22 195,378 24. Joe Daley 20 1 188,073 25. Kim Felton 20 1 178,472 26. Greg Kraft 21 1 172,490 27. Danny Ellis 12 171,870 28. Chris Tidland 25 186,623 29. Rick Price 26 1 162,102 30. Ryan Armour 24 161,268 31. Chad Collins 25 1 152,795 32. Esteban Toledo 20 1 151,536 33. Garrett Willis 19 1 150,384 34. Ryan Hietala 24 1 144,440 35. Peter Tomasulo 9 1 140,896 36. Johnson Wagner 27 138,353 37. Dicky Pride 25 131,757 38. Bubba Dickerson 25 130,642 39. Peter O'Malley 2 1 128,594 40. Scott Weatherly 26 127,158 41. Kevin Durkin 27 125,316 42. Matt Weibring 24 123,825 43. Jim McGovern 27 122,788 44. Tim O'Neal 25 109,275 50. Deane Pappas 25 108,553 51. Brendon de Jonge 25 108,553 52. Cliff Kresge 28 107,523 55. Kevin Gessino-Kraft 24 100,955 56. David Peoples 9 100,361 57. Keoke Cotner 29 99,198 58. Andrew Johnson 22 1 98,987 59. Jason Dufner 28 97,435				1	
11. David McKenzie 25 1 253,174 12. Roger Tambellini 21 1 248,975 13. Camilo Villegas 26 233,218 14. Greg Chalmers 26 1 233,063 15. Jason Schultz 26 1 230,407 16. Eric Axley 21 1 227,997 17. Vance Veazey 23 1 227,635 18. Nathan Green 25 217,272 19. Charley Hoffman 26 212,322 20. Jeff Gove 26 1 210,674 21. Bubba Watson 24 202,437 22. Tom Scherrer 23 199,757 23. Bill Haas 22 195,378 24. Joe Daley 20 1 188,073 25. Kim Felton 20 1 178,472 26. Greg Kraft 21 1 172,490 27. Danny Ellis 12 171,870 28. Chris Tidland 25 186,623 29. Rick Price 26 1 162,102 30. Ryan Armour 24 161,268 31. Chad Collins 25 1 152,795 32. Esteban Toledo 20 1 151,536 33. Garrett Willis 19 1 150,384 34. Ryan Hietala 24 1 144,440 35. Peter Tomasulo 9 1 140,896 36. Johnson Wagner 27 138,353 37. Dicky Pride 25 131,757 38. Bubba Dickerson 25 130,642 39. Peter O'Malley 2 1 128,594 40. Scott Weatherly 26 127,158 41. Kevin Durkin 27 125,316 42. Matt Weibring 24 123,825 43. Jim McGovern 27 122,788 44. Tim O'Neal 25 120,722 45. Brandt Snedeker 24 119,288 46. Aaron Barber 22 113,332 47. Ken Duke 23 113,102 48. Steve LeBrun 20 112,268 49. Tim Wilkinson 25 109,275 50. Deane Pappas 25 108,553 51. Brendon de Jonge 25 108,553 52. Cliff Kresge 28 107,523 53. Doug LaBelle II 26 104,973 54. David Morland IV 27 102,985 55. Kevin Gessino-Kraft 24 100,955 56. David Peoples 9 100,361 57. Keoke Cotner 29 99,198 58. Andrew Johnson 22 1 98,987 59. Jason Dufner 28 97,435					
12. Roger Tambellini 21 1 248,975 13. Camilo Villegas 26 233,218 14. Greg Chalmers 26 1 233,063 15. Jason Schultz 26 1 230,407 16. Eric Axley 21 1 227,997 17. Vance Veazey 23 1 227,635 18. Nathan Green 25 217,272 19. Charley Hoffman 26 212,322 20. Jeff Gove 26 1 210,674 21. Bubba Watson 24 202,437 22. Tom Scherrer 23 199,757 23. Bill Haas 22 195,378 24. Joe Daley 20 1 188,073 25. Kim Felton 20 1 178,472 26. Greg Kraft 21 1 172,490 27. Danny Ellis 12 171,870 28. Chris Tidland 25 168,623 29. Rick Price 26 1 162,102 30. Ryan Armour 24 161,268 31. Chad Collins 25 1 152,795 32. Esteban Toledo 20 1 151,536 33. Garrett Willis 19 1 150,384 34. Ryan Hietala 24 1 144,440 35. Peter Tomasulo 9 1 140,896 36. Johnson Wagner 27 138,353 37. Dicky Pride 25 131,757 38. Bubba Dickerson 25 130,642 39. Peter O'Malley 2 1 128,594 40. Scott Weatherly 26 127,158 41. Kevin Durkin 27 125,316 42. Matt Weibring 24 123,825 43. Jim McGovern 27 122,788 44. Tim O'Neal 25 10,722 45. Brandt Snedeker 24 119,288 46. Aaron Barber 22 113,332 47. Ken Duke 23 113,102 48. Steve LeBrun 20 112,268 49. Tim Wilkinson 25 108,553 50. Deane Pappas 25 108,735 51. Brendon de Jonge 25 108,735 55. Kevin Gessino-Kraft 24 100,955 56. David Peoples 9 100,361 57. Keoke Cotner 29 99,198 58. Andrew Johnson 22 1 98,987 59. Jason Dufner 28 97,435	10.	Kris Cox	27	1	
13. Camilo Villegas 26 233,218 14. Greg Chalmers 26 1 233,063 15. Jason Schultz 26 1 230,407 16. Eric Axley 21 1 227,997 17. Vance Veazey 23 1 227,635 18. Nathan Green 25 217,272 19. Charley Hoffman 26 212,322 20. Jeff Gove 26 1 210,674 21. Bubba Watson 24 202,437 22. Tom Scherrer 23 199,757 23. Bill Haas 22 195,378 24. Joe Daley 20 1 188,073 25. Kim Felton 20 1 178,472 26. Greg Kraft 21 1 172,490 27. Danny Ellis 12 171,870 28. Chris Tidland 25 186,623 29. Rick Price 26 1 162,102 30. Ryan Armour 24 161,268 31. Chad Collins 25 1 152,795 32. Esteban Toledo 20 1 151,536 33. Garrett Willis 19 1 150,384 34. Ryan Hietala 24 1 144,440 35. Peter Tomasulo 9 1 140,896 36. Johnson Wagner 27 138,353 37. Dicky Pride 25 131,757 38. Bubba Dickerson 25 130,642 39. Peter O'Malley 2 1 128,594 40. Scott Weatherly 26 127,158 41. Kevin Durkin 27 125,316 42. Matt Weibring 24 123,825 43. Jim McGovern 27 122,788 44. Tim O'Neal 25 109,275 50. Deane Pappas 25 108,553 52. Cliff Kresge 28 107,523 53. Doug LaBelle II 26 104,973 54. David Morland IV 27 102,985 55. Kevin Gessino-Kraft 24 100,955 56. David Peoples 9 100,361 57. Keoke Cotner 29 99,198 58. Andrew Johnson 22 1 98,987 59. Jason Dufner 28 97,435	11.	David McKenzie	25	1	253,174
14. Greg Chalmers 26 1 233,063 15. Jason Schultz 26 1 230,407 16. Eric Axley 21 1 227,997 17. Vance Veazey 23 1 227,635 18. Nathan Green 25 217,272 19. Charley Hoffman 26 212,322 20. Jeff Gove 26 1 210,674 21. Bubba Watson 24 202,437 22. Tom Scherrer 23 199,757 23. Bill Haas 22 195,378 24. Joe Daley 20 1 188,073 25. Kim Felton 20 1 178,472 26. Greg Kraft 21 1 172,490 27. Danny Ellis 12 171,870 28. Chris Tidland 25 168,623 29. Rick Price 26 1 162,102 30. Ryan Armour 24 161,268 31. Chad Collins 25 1 152,795 32. Esteban Toledo 20 1 151,536 33. Garrett Willis 19 1 140,896	12.	Roger Tambellini	21	1	248,975
14. Greg Chalmers 26 1 233,063 15. Jason Schultz 26 1 230,407 16. Eric Axley 21 1 227,997 17. Vance Veazey 23 1 227,635 18. Nathan Green 25 217,272 19. Charley Hoffman 26 212,322 20. Jeff Gove 26 1 210,674 21. Bubba Watson 24 202,437 22. Tom Scherrer 23 199,757 23. Bill Haas 22 195,378 24. Joe Daley 20 1 188,073 25. Kim Felton 20 1 178,472 26. Greg Kraft 21 1 172,490 27. Danny Ellis 12 171,870 28. Chris Tidland 25 168,623 29. Rick Price 26 1 162,102 30. Ryan Armour 24 161,268 31. Chad Collins 25 1 152,795 32. Esteban Toledo 20 1 151,536 33. Garrett Willis 19 1 140,896	13.	Camilo Villegas	26		233,218
15. Jason Schultz 26 1 230,407 16. Eric Axley 21 1 227,997 17. Vance Veazey 23 1 227,635 18. Nathan Green 25 217,272 19. Charley Hoffman 26 212,322 20. Jeff Gove 26 1 210,674 21. Bubba Watson 24 202,437 22. Tom Scherrer 23 199,757 23. Bill Haas 22 195,378 24. Joe Daley 20 1 188,073 25. Kim Felton 20 1 178,472 26. Greg Kraft 21 1 172,490 27. Danny Ellis 12 171,870 28. Chris Tidland 25 168,623 29. Rick Price 26 1 162,102 30. Ryan Armour 24 161,268 31. Chad Collins 25 1 152,795 32. Esteban Toledo 20 1 151,536 33. Garrett Willis 19 1 140,896 36. Johnson Wagner 27 138,353			26	1	
16. Eric Axley 21 1 227,997 17. Vance Veazey 23 1 227,635 18. Nathan Green 25 217,272 19. Charley Hoffman 26 212,322 20. Jeff Gove 26 1 210,674 21. Bubba Watson 24 202,437 22. Tom Scherrer 23 199,757 23. Bill Haas 22 195,378 24. Joe Daley 20 1 188,073 25. Kim Felton 20 1 178,472 26. Greg Kraft 21 1 172,490 27. Danny Ellis 12 171,870 28. Chris Tidland 25 168,623 29. Rick Price 26 1 162,102 30. Ryan Armour 24 161,268 31. Chad Collins 25 1 152,795 32. Esteban Toledo 20 1 151,536 33. Garrett Willis 19 1 150,384 34. Ryan Hietala 24 1 144,440 35. Peter Tomasulo 9 1 140,896				1	
17. Vance Veazey 23 1 227,635 18. Nathan Green 25 217,272 19. Charley Hoffman 26 212,322 20. Jeff Gove 26 1 210,674 21. Bubba Watson 24 202,437 22. Tom Scherrer 23 199,757 23. Bill Haas 22 195,378 24. Joe Daley 20 1 188,073 25. Kim Felton 20 1 178,472 26. Greg Kraft 21 1 172,490 27. Danny Ellis 12 171,870 28. Chris Tidland 25 168,623 29. Rick Price 26 1 162,102 30. Ryan Armour 24 161,268 31. Chad Collins 25 1 152,795 32. Esteban Toledo 20 1 151,536 33. Garrett Willis 19 1 150,384 34. Ryan Hietala 24 1 144,440 35. Peter Tomasulo 9 1 140,896 36. Johnson Wagner 27 138,353				-	
18. Nathan Green 25 217,272 19. Charley Hoffman 26 212,322 20. Jeff Gove 26 1 210,674 21. Bubba Watson 24 202,437 22. Tom Scherrer 23 199,757 23. Bill Haas 22 195,378 24. Joe Daley 20 1 188,073 25. Kim Felton 20 1 178,472 26. Greg Kraft 21 1 172,490 27. Danny Ellis 12 171,870 28. Chris Tidland 25 168,623 29. Rick Price 26 1 162,102 30. Ryan Armour 24 161,268 31. Chad Collins 25 1 152,795 32. Esteban Toledo 20 1 151,536 33. Garrett Willis 19 1 150,384 34. Ryan Hietala 24 1 144,440 35. Peter Tomasulo 9 1 140,896 36. Johnson Wagner 27 138,353 37. Dicky Pride 25 131,757 38. Bubba Di					
19. Charley Hoffman 26 1 210,674 20. Jeff Gove 26 1 210,674 21. Bubba Watson 24 202,437 22. Tom Scherrer 23 199,757 23. Bill Haas 22 195,378 24. Joe Daley 20 1 188,073 25. Kim Felton 20 1 178,472 26. Greg Kraft 21 1 172,490 27. Danny Ellis 12 171,870 28. Chris Tidland 25 168,623 29. Rick Price 26 1 162,102 30. Ryan Armour 24 161,268 31. Chad Collins 25 1 152,795 32. Esteban Toledo 20 1 151,536 33. Garrett Willis 19 1 150,384 34. Ryan Hietala 24 1 144,440 35. Peter Tomasulo 9 1 140,896 36. Johnson Wagner 27 138,353 37. Dicky Pride 25 131,757 38. Bubba Dickerson 25 130,642 39. Peter O'Malley 2 1 128,594 40. Scott Weatherly 26 127,158 41. Kevin Durkin 27 125,316 42. Matt Weibring 24 123,825 43. Jim McGovern 27 122,788 44. Tim O'Neal 25 120,722 45. Brandt Snedeker 24 119,288 46. Aaron Barber 22 113,332 47. Ken Duke 23 113,102 48. Steve LeBrun 20 112,268 49. Tim Wilkinson 25 109,275 50. Deane Pappas 25 108,735 51. Brendon de Jonge 25 108,553 52. Cliff Kresge 28 107,523 53. Doug LaBelle II 26 104,973 54. David Morland IV 27 102,985 55. Kevin Gessino-Kraft 24 100,955 56. David Peoples 9 100,361 57. Keoke Cotner 29 99,198 58. Andrew Johnson 22 1 98,987 59. Jason Dufner 28 97,435				'	
20. Jeff Gove 26 1 210,674 21. Bubba Watson 24 202,437 22. Tom Scherrer 23 199,757 23. Bill Haas 22 195,378 24. Joe Daley 20 1 188,073 25. Kim Felton 20 1 178,472 26. Greg Kraft 21 1 172,490 27. Danny Ellis 12 171,870 28. Chris Tidland 25 168,623 29. Rick Price 26 1 162,102 30. Ryan Armour 24 161,268 31. Chad Collins 25 1 152,795 32. Esteban Toledo 20 1 151,536 33. Garrett Willis 19 1 150,384 34. Ryan Hietala 24 1 144,440 35. Peter Tomasulo 9 1 140,896 36. Johnson Wagner 27 138,353 37. Dicky Pride 25 131,757 38. Bubba Dickerson 25 130,642 39. Peter O'Malley 2 1 128,594					
21. Bubba Watson 24 202,437 22. Tom Scherrer 23 199,757 23. Bill Haas 22 195,378 24. Joe Daley 20 1 188,073 25. Kim Felton 20 1 178,472 26. Greg Kraft 21 1 172,490 27. Danny Ellis 12 171,870 28. Chris Tidland 25 168,623 29. Rick Price 26 1 162,102 30. Ryan Armour 24 161,268 31. Chad Collins 25 1 152,795 32. Esteban Toledo 20 1 151,536 33. Garrett Willis 19 1 150,384 34. Ryan Hietala 24 1 144,440 35. Peter Tomasulo 9 1 140,896 36. Johnson Wagner 27 138,353 37. Dicky Pride 25 131,757 38. Bubba Dickerson 25 130,642 39. Peter O'Malley 2 1 128,594 40. Scott Weatherly 26 127,158 41. K		,		1	
22. Tom Scherrer 23 199,757 23. Bill Haas 22 195,378 24. Joe Daley 20 1 188,073 25. Kim Felton 20 1 178,472 26. Greg Kraft 21 1 172,490 27. Danny Ellis 12 171,870 28. Chris Tidland 25 168,623 29. Rick Price 26 1 162,102 30. Ryan Armour 24 161,268 31. Chad Collins 25 1 152,795 32. Esteban Toledo 20 1 151,536 33. Garrett Willis 19 1 150,384 34. Ryan Hietala 24 1 144,440 35. Peter Tomasulo 9 1 140,896 36. Johnson Wagner 27 138,353 37. Dicky Pride 25 131,757 38. Bubba Dickerson 25 130,642 39. Peter O'Malley 2 1 128,594 40. Scott Weatherly 26 127,158 41. Kevin Durkin 27 125,316 42. M				1	
23. Bill Haas 22 195,378 24. Joe Daley 20 1 188,073 25. Kim Felton 20 1 178,472 26. Greg Kraft 21 1 172,490 27. Danny Ellis 12 171,870 28. Chris Tidland 25 168,623 29. Rick Price 26 1 162,102 30. Ryan Armour 24 161,268 31. Chad Collins 25 1 152,795 32. Esteban Toledo 20 1 151,536 33. Garrett Willis 19 1 150,384 34. Ryan Hietala 24 1 144,440 35. Peter Tomasulo 9 1 140,896 36. Johnson Wagner 27 138,353 37. Dicky Pride 25 131,757 38. Bubba Dickerson 25 130,642 39. Peter O'Malley 2 1 128,594 40. Scott Weatherly 26 127,158 41. Kevin Durkin 27 125,316 42. Matt Weibring 24 123,825 43.					
24. Joe Daley 20 1 188,073 25. Kim Felton 20 1 178,472 26. Greg Kraft 21 1 172,490 27. Danny Ellis 12 171,870 28. Chris Tidland 25 168,623 29. Rick Price 26 1 162,102 30. Ryan Armour 24 161,268 31. Chad Collins 25 1 152,795 32. Esteban Toledo 20 1 151,536 33. Garrett Willis 19 1 150,384 34. Ryan Hietala 24 1 144,440 35. Peter Tomasulo 9 1 140,896 36. Johnson Wagner 27 138,353 37. Dicky Pride 25 131,757 38. Bubba Dickerson 25 130,642 39. Peter O'Malley 2 1 128,594 40. Scott Weatherly 26 127,158 41. Kevin Durkin 27 125,316 42. Matt Weibring 24 123,825 43. Jim McGovern 27 122,788 4					
25. Kim Felton 20 1 178,472 26. Greg Kraft 21 1 172,490 27. Danny Ellis 12 171,870 28. Chris Tidland 25 168,623 29. Rick Price 26 1 162,102 30. Ryan Armour 24 161,268 31. Chad Collins 25 1 152,795 32. Esteban Toledo 20 1 151,536 33. Garrett Willis 19 1 150,384 34. Ryan Hietala 24 1 144,440 35. Peter Tomasulo 9 1 140,896 36. Johnson Wagner 27 138,353 37. Dicky Pride 25 131,757 38. Bubba Dickerson 25 130,642 39. Peter O'Malley 2 1 128,594 40. Scott Weatherly 26 127,158 41. Kevin Durkin 27 125,316 42. Matt Weibring 24 123,825 43. Jim McGovern 27 122,788 44. Tim O'Neal 25 120,722 45. Brandt Snedek			22		195,378
26. Greg Kraft 21 1 172,490 27. Danny Ellis 12 171,870 28. Chris Tidland 25 168,623 29. Rick Price 26 1 162,102 30. Ryan Armour 24 161,268 31. Chad Collins 25 1 152,795 32. Esteban Toledo 20 1 151,536 33. Garrett Willis 19 1 150,384 34. Ryan Hietala 24 1 144,440 35. Peter Tomasulo 9 1 140,896 36. Johnson Wagner 27 138,353 37. Dicky Pride 25 131,757 38. Bubba Dickerson 25 130,642 39. Peter O'Malley 2 1 128,594 40. Scott Weatherly 26 127,158 41. Kevin Durkin 27 125,316 42. Matt Weibring 24 123,825 43. Jim McGovern 27 122,788 44. Tim O'Neal 25 120,722 45. Brandt Snedeker 24 119,288 46. Aaron Barber <	24.	Joe Daley	20	1	188,073
27. Danny Ellis 12 171,870 28. Chris Tidland 25 168,623 29. Rick Price 26 1 162,102 30. Ryan Armour 24 161,268 31. Chad Collins 25 1 152,795 32. Esteban Toledo 20 1 151,536 33. Garrett Willis 19 1 150,384 34. Ryan Hietala 24 1 144,440 35. Peter Tomasulo 9 1 140,896 36. Johnson Wagner 27 138,353 37. Dicky Pride 25 131,757 38. Bubba Dickerson 25 130,642 39. Peter O'Malley 2 1 128,594 40. Scott Weatherly 26 127,158 41. Kevin Durkin 27 125,316 42. Matt Weibring 24 123,825 43. Jim McGovern 27 122,788 44. Tim O'Neal 25 120,722 45. Brandt Snedeker 24 119,288 46. Aaron Barber 22 113,302 47. Ken Duke 23 <t< td=""><td>25.</td><td>Kim Felton</td><td>20</td><td>1</td><td>178,472</td></t<>	25.	Kim Felton	20	1	178,472
27. Danny Ellis 12 171,870 28. Chris Tidland 25 168,623 29. Rick Price 26 1 162,102 30. Ryan Armour 24 161,268 31. Chad Collins 25 1 152,795 32. Esteban Toledo 20 1 151,536 33. Garrett Willis 19 1 150,384 34. Ryan Hietala 24 1 144,440 35. Peter Tomasulo 9 1 140,896 36. Johnson Wagner 27 138,353 37. Dicky Pride 25 131,757 38. Bubba Dickerson 25 130,642 39. Peter O'Malley 2 1 128,594 40. Scott Weatherly 26 127,158 41. Kevin Durkin 27 125,316 42. Matt Weibring 24 123,825 43. Jim McGovern 27 122,788 44. Tim O'Neal 25 120,722 45. Brandt Snedeker 24 119,288 46. Aaron Barber 22 113,302 47. Ken Duke 23 <t< td=""><td>26.</td><td>Greg Kraft</td><td>21</td><td>1</td><td>172,490</td></t<>	26.	Greg Kraft	21	1	172,490
28. Chris Tidland 25 168,623 29. Rick Price 26 1 162,102 30. Ryan Armour 24 161,268 31. Chad Collins 25 1 152,795 32. Esteban Toledo 20 1 151,536 33. Garrett Willis 19 1 150,384 34. Ryan Hietala 24 1 144,440 35. Peter Tomasulo 9 1 140,896 36. Johnson Wagner 27 138,353 37. Dicky Pride 25 131,757 38. Bubba Dickerson 25 130,642 39. Peter O'Malley 2 1 128,594 40. Scott Weatherly 26 127,158 41. Kevin Durkin 27 125,316 42. Matt Weibring 24 123,825 43. Jim McGovern 27 122,788 44. Tim O'Neal 25 120,722 45. Brandt Snedeker 24 119,288 46. Aaron Barber 22 113,302 47. Ken Duke <td></td> <td></td> <td>12</td> <td></td> <td></td>			12		
29. Rick Price 26 1 162,102 30. Ryan Armour 24 161,268 31. Chad Collins 25 1 152,795 32. Esteban Toledo 20 1 151,536 33. Garrett Willis 19 1 150,384 34. Ryan Hietala 24 1 144,440 35. Peter Tomasulo 9 1 140,896 36. Johnson Wagner 27 138,353 37. Dicky Pride 25 131,757 38. Bubba Dickerson 25 130,642 39. Peter O'Malley 2 1 128,594 40. Scott Weatherly 26 127,158 41. Kevin Durkin 27 125,316 42. Matt Weibring 24 123,825 43. Jim McGovern 27 122,788 44. Tim O'Neal 25 120,722 45. Brandt Snedeker 24 119,288 46. Aaron Barber 22 113,332 47. Ken Duke 23 113,102 48. Steve LeBrun 20 112,268 49. Tim Wilkinson 25 <					
30. Ryan Armour 24 161,268 31. Chad Collins 25 1 152,795 32. Esteban Toledo 20 1 151,536 33. Garrett Willis 19 1 150,384 34. Ryan Hietala 24 1 144,440 35. Peter Tomasulo 9 1 140,896 36. Johnson Wagner 27 138,353 37. Dicky Pride 25 131,757 38. Bubba Dickerson 25 130,642 39. Peter O'Malley 2 1 128,594 40. Scott Weatherly 26 127,158 41. Kevin Durkin 27 125,316 42. Matt Weibring 24 123,825 43. Jim McGovern 27 122,788 44. Tim O'Neal 25 120,722 45. Brandt Snedeker 24 119,288 46. Aaron Barber 22 113,332 47. Ken Duke 23 113,102 48. Steve LeBrun 20 112,268 49. Tim Wilkinson 25 108,735 50. Deane Pappas 25 108,735				1	
31. Chad Collins 25 1 152,795 32. Esteban Toledo 20 1 151,536 33. Garrett Willis 19 1 150,384 34. Ryan Hietala 24 1 144,440 35. Peter Tomasulo 9 1 140,896 36. Johnson Wagner 27 138,353 37. Dicky Pride 25 131,757 38. Bubba Dickerson 25 130,642 39. Peter O'Malley 2 1 128,594 40. Scott Weatherly 26 127,158 41. Kevin Durkin 27 125,316 42. Matt Weibring 24 123,825 43. Jim McGovern 27 122,788 44. Tim O'Neal 25 120,722 45. Brandt Snedeker 24 119,288 46. Aaron Barber 22 113,332 47. Ken Duke 23 113,102 48. Steve LeBrun 20 112,268 49. Tim Wilkinson 25 108,735 50. Deane Pappas 25 108,553 52. Cliff Kresge 28 107,523 <td></td> <td></td> <td></td> <td>'</td> <td></td>				'	
32. Esteban Toledo 20 1 151,536 33. Garrett Willis 19 1 150,384 34. Ryan Hietala 24 1 144,440 35. Peter Tomasulo 9 1 140,896 36. Johnson Wagner 27 138,353 37. Dicky Pride 25 131,757 38. Bubba Dickerson 25 130,642 39. Peter O'Malley 2 1 128,594 40. Scott Weatherly 26 127,158 41. Kevin Durkin 27 125,316 42. Matt Weibring 24 123,825 43. Jim McGovern 27 122,788 44. Tim O'Neal 25 120,722 45. Brandt Snedeker 24 119,288 46. Aaron Barber 22 113,332 47. Ken Duke 23 113,102 48. Steve LeBrun 20 112,268 49. Tim Wilkinson 25 108,735 50. Deane Pappas 25 108,553 52. Cliff Kresge 28 107,523 53. Doug LaBelle II 26 104,973				1	
33. Garrett Willis 34. Ryan Hietala 24					
34. Ryan Hietala 24 1 144,440 35. Peter Tomasulo 9 1 140,896 36. Johnson Wagner 27 138,353 37. Dicky Pride 25 131,757 38. Bubba Dickerson 25 130,642 39. Peter O'Malley 2 1 128,594 40. Scott Weatherly 26 127,158 41. Kevin Durkin 27 125,316 42. Matt Weibring 24 123,825 43. Jim McGovern 27 122,788 44. Tim O'Neal 25 120,722 45. Brandt Snedeker 24 119,288 46. Aaron Barber 22 113,332 47. Ken Duke 23 113,102 48. Steve LeBrun 20 112,268 49. Tim Wilkinson 25 109,275 50. Deane Pappas 25 108,735 51. Brendon de Jonge 25 108,553 52. Cliff Kresge 28 107,523 53. Doug LaBelle II 26 104,973 54. David Morland IV 27 102,985 55. Kevin Ges					
35. Peter Tomasulo 9 1 140,896 36. Johnson Wagner 27 138,353 37. Dicky Pride 25 131,757 38. Bubba Dickerson 25 130,642 39. Peter O'Malley 2 1 128,594 40. Scott Weatherly 26 127,158 41. Kevin Durkin 27 125,316 42. Matt Weibring 24 123,825 43. Jim McGovern 27 122,788 44. Tim O'Neal 25 120,722 45. Brandt Snedeker 24 119,288 46. Aaron Barber 22 113,332 47. Ken Duke 23 113,102 48. Steve LeBrun 20 112,268 49. Tim Wilkinson 25 109,275 50. Deane Pappas 25 108,735 51. Brendon de Jonge 25 108,553 52. Cliff Kresge 28 107,523 53. Doug LaBelle II 26 104,973 54. David Morland IV 27 102,985 55. Kevin Gessino-Kraft 24 100,955 56. David Peoples					
36. Johnson Wagner 27 138,353 37. Dicky Pride 25 131,757 38. Bubba Dickerson 25 130,642 39. Peter O'Malley 2 1 128,594 40. Scott Weatherly 26 127,158 41. Kevin Durkin 27 125,316 42. Matt Weibring 24 123,825 43. Jim McGovern 27 122,788 44. Tim O'Neal 25 120,722 45. Brandt Snedeker 24 119,288 46. Aaron Barber 22 113,332 47. Ken Duke 23 113,102 48. Steve LeBrun 20 112,268 49. Tim Wilkinson 25 109,275 50. Deane Pappas 25 108,735 51. Brendon de Jonge 25 108,553 52. Cliff Kresge 28 107,523 53. Doug LaBelle II 26 104,973 54. David Morland IV 27 102,985 55. Kevin Gessino-Kraft 24 100,955 56. David Peoples 9 100,361 57. Keoke Cotner 29				-	
37. Dicky Pride 25 131,757 38. Bubba Dickerson 25 130,642 39. Peter O'Malley 2 1 128,594 40. Scott Weatherly 26 127,158 41. Kevin Durkin 27 125,316 42. Matt Weibring 24 123,825 43. Jim McGovern 27 122,788 44. Tim O'Neal 25 120,722 45. Brandt Snedeker 24 119,288 46. Aaron Barber 22 113,332 47. Ken Duke 23 113,102 48. Steve LeBrun 20 112,268 49. Tim Wilkinson 25 109,275 50. Deane Pappas 25 108,735 51. Brendon de Jonge 25 108,553 52. Cliff Kresge 28 107,523 53. Doug LaBelle II 26 104,973 54. David Morland IV 27 102,985 55. Kevin Gessino-Kraft 24 100,955 56. David Peoples 9 100,361 57. Keoke Cotner 29 99,198 58. Andrew Johnson 22				1	
38. Bubba Dickerson 25 130,642 39. Peter O'Malley 2 1 128,594 40. Scott Weatherly 26 127,158 41. Kevin Durkin 27 125,316 42. Matt Weibring 24 123,825 43. Jim McGovern 27 122,788 44. Tim O'Neal 25 120,722 45. Brandt Snedeker 24 119,288 46. Aaron Barber 22 113,332 47. Ken Duke 23 113,102 48. Steve LeBrun 20 112,268 49. Tim Wilkinson 25 109,275 50. Deane Pappas 25 108,735 51. Brendon de Jonge 25 108,553 52. Cliff Kresge 28 107,523 53. Doug LaBelle II 26 104,973 54. David Morland IV 27 102,985 55. Kevin Gessino-Kraft 24 100,955 56. David Peoples 9 100,361 57. Keoke Cotner 29 99,198 58. Andrew Johnson 22 1 98,987 59. Jason Dufner					
39. Peter O'Malley 2 1 128,594 40. Scott Weatherly 26 127,158 41. Kevin Durkin 27 125,316 42. Matt Weibring 24 123,825 43. Jim McGovern 27 122,788 44. Tim O'Neal 25 120,722 45. Brandt Snedeker 24 119,288 46. Aaron Barber 22 113,332 47. Ken Duke 23 113,102 48. Steve LeBrun 20 112,268 49. Tim Wilkinson 25 109,275 50. Deane Pappas 25 108,735 51. Brendon de Jonge 25 108,553 52. Cliff Kresge 28 107,523 53. Doug LaBelle II 26 104,973 54. David Morland IV 27 102,985 55. Kevin Gessino-Kraft 24 100,955 56. David Peoples 9 100,361 57. Keoke Cotner 29 99,198 58. Andrew Johnson 22 1 98,987 59. Jason Dufner 28 97,435	37.	Dicky Pride			131,757
40. Scott Weatherly 26 127,158 41. Kevin Durkin 27 125,316 42. Matt Weibring 24 123,825 43. Jim McGovern 27 122,788 44. Tim O'Neal 25 120,722 45. Brandt Snedeker 24 119,288 46. Aaron Barber 22 113,332 47. Ken Duke 23 113,102 48. Steve LeBrun 20 112,268 49. Tim Wilkinson 25 109,275 50. Deane Pappas 25 108,735 51. Brendon de Jonge 25 108,755 52. Cliff Kresge 28 107,523 53. Doug LaBelle II 26 104,973 54. David Morland IV 27 102,985 55. Kevin Gessino-Kraft 24 100,955 56. David Peoples 9 100,361 57. Keoke Cotner 29 99,198 58. Andrew Johnson 22 1 98,987 59. Jason Dufner 28 97,435	38.	Bubba Dickerson	25		130,642
40. Scott Weatherly 26 127,158 41. Kevin Durkin 27 125,316 42. Matt Weibring 24 123,825 43. Jim McGovern 27 122,788 44. Tim O'Neal 25 120,722 45. Brandt Snedeker 24 119,288 46. Aaron Barber 22 113,332 47. Ken Duke 23 113,102 48. Steve LeBrun 20 112,268 49. Tim Wilkinson 25 109,275 50. Deane Pappas 25 108,735 51. Brendon de Jonge 25 108,755 52. Cliff Kresge 28 107,523 53. Doug LaBelle II 26 104,973 54. David Morland IV 27 102,985 55. Kevin Gessino-Kraft 24 100,955 56. David Peoples 9 100,361 57. Keoke Cotner 29 99,198 58. Andrew Johnson 22 1 98,987 59. Jason Dufner 28 97,435	39.	Peter O'Malley	2	1	128,594
41. Kevin Durkin 27 125,316 42. Matt Weibring 24 123,825 43. Jim McGovern 27 122,788 44. Tim O'Neal 25 120,722 45. Brandt Snedeker 24 119,288 46. Aaron Barber 22 113,332 47. Ken Duke 23 113,102 48. Steve LeBrun 20 112,268 49. Tim Wilkinson 25 109,275 50. Deane Pappas 25 108,735 51. Brendon de Jonge 25 108,755 52. Cliff Kresge 28 107,523 53. Doug LaBelle II 26 104,973 54. David Morland IV 27 102,985 55. Kevin Gessino-Kraft 24 100,955 56. David Peoples 9 100,361 57. Keoke Cotner 29 99,198 58. Andrew Johnson 22 1 98,987 59. Jason Dufner 28 97,435	40.	Scott Weatherly	26		127,158
42. Matt Weibring 24 123,825 43. Jim McGovern 27 122,788 44. Tim O'Neal 25 120,722 45. Brandt Snedeker 24 119,288 46. Aaron Barber 22 113,332 47. Ken Duke 23 113,102 48. Steve LeBrun 20 112,268 49. Tim Wilkinson 25 109,275 50. Deane Pappas 25 108,735 51. Brendon de Jonge 25 108,553 52. Cliff Kresge 28 107,523 53. Doug LaBelle II 26 104,973 54. David Morland IV 27 102,985 55. Kevin Gessino-Kraft 24 100,955 56. David Peoples 9 100,361 57. Keoke Cotner 29 99,198 58. Andrew Johnson 22 1 98,987 59. Jason Dufner 28 97,435					
43. Jim McGovern 27 122,788 44. Tim O'Neal 25 120,722 45. Brandt Snedeker 24 119,288 46. Aaron Barber 22 113,332 47. Ken Duke 23 113,102 48. Steve LeBrun 20 112,268 49. Tim Wilkinson 25 109,275 50. Deane Pappas 25 108,735 51. Brendon de Jonge 25 108,553 52. Cliff Kresge 28 107,523 53. Doug LaBelle II 26 104,973 54. David Morland IV 27 102,985 55. Kevin Gessino-Kraft 24 100,955 56. David Peoples 9 100,361 57. Keoke Cotner 29 99,198 58. Andrew Johnson 22 1 98,987 59. Jason Dufner 28 97,435	42.	Matt Weibring			
44. Tim O'Neal 25 120,722 45. Brandt Snedeker 24 119,288 46. Aaron Barber 22 113,332 47. Ken Duke 23 113,102 48. Steve LeBrun 20 112,268 49. Tim Wilkinson 25 109,275 50. Deane Pappas 25 108,735 51. Brendon de Jonge 25 108,553 52. Cliff Kresge 28 107,523 53. Doug LaBelle II 26 104,973 54. David Morland IV 27 102,985 55. Kevin Gessino-Kraft 24 100,955 56. David Peoples 9 100,361 57. Keoke Cotner 29 99,198 58. Andrew Johnson 22 1 98,987 59. Jason Dufner 28 97,435		-			
45. Brandt Snedeker 24 119,288 46. Aaron Barber 22 113,332 47. Ken Duke 23 113,102 48. Steve LeBrun 20 112,268 49. Tim Wilkinson 25 109,275 50. Deane Pappas 25 108,735 51. Brendon de Jonge 25 108,553 52. Cliff Kresge 28 107,523 53. Doug LaBelle II 26 104,973 54. David Morland IV 27 102,985 55. Kevin Gessino-Kraft 24 100,955 56. David Peoples 9 100,361 57. Keoke Cotner 29 99,198 58. Andrew Johnson 22 1 98,987 59. Jason Dufner 28 97,435					
46. Aaron Barber 22 113,332 47. Ken Duke 23 113,102 48. Steve LeBrun 20 112,268 49. Tim Wilkinson 25 109,275 50. Deane Pappas 25 108,735 51. Brendon de Jonge 25 108,553 52. Cliff Kresge 28 107,523 53. Doug LaBelle II 26 104,973 54. David Morland IV 27 102,985 55. Kevin Gessino-Kraft 24 100,955 56. David Peoples 9 100,361 57. Keoke Cotner 29 99,198 58. Andrew Johnson 22 1 98,987 59. Jason Dufner 28 97,435					
47. Ken Duke 23 113,102 48. Steve LeBrun 20 112,268 49. Tim Wilkinson 25 109,275 50. Deane Pappas 25 108,735 51. Brendon de Jonge 25 108,553 52. Cliff Kresge 28 107,523 53. Doug LaBelle II 26 104,973 54. David Morland IV 27 102,985 55. Kevin Gessino-Kraft 24 100,955 56. David Peoples 9 100,361 57. Keoke Cotner 29 99,198 58. Andrew Johnson 22 1 98,987 59. Jason Dufner 28 97,435					
48. Steve LeBrun 20 112,268 49. Tim Wilkinson 25 109,275 50. Deane Pappas 25 108,735 51. Brendon de Jonge 25 108,553 52. Cliff Kresge 28 107,523 53. Doug LaBelle II 26 104,973 54. David Morland IV 27 102,985 55. Kevin Gessino-Kraft 24 100,955 56. David Peoples 9 100,361 57. Keoke Cotner 29 99,198 58. Andrew Johnson 22 1 98,987 59. Jason Dufner 28 97,435					
49. Tim Wilkinson 25 109,275 50. Deane Pappas 25 108,735 51. Brendon de Jonge 25 108,553 52. Cliff Kresge 28 107,523 53. Doug LaBelle II 26 104,973 54. David Morland IV 27 102,985 55. Kevin Gessino-Kraft 24 100,955 56. David Peoples 9 100,361 57. Keoke Cotner 29 99,198 58. Andrew Johnson 22 1 98,987 59. Jason Dufner 28 97,435					
50. Deane Pappas 25 108,735 51. Brendon de Jonge 25 108,553 52. Cliff Kresge 28 107,523 53. Doug LaBelle II 26 104,973 54. David Morland IV 27 102,985 55. Kevin Gessino-Kraft 24 100,955 56. David Peoples 9 100,361 57. Keoke Cotner 29 99,198 58. Andrew Johnson 22 1 98,987 59. Jason Dufner 28 97,435					
51. Brendon de Jonge 25 108,553 52. Cliff Kresge 28 107,523 53. Doug LaBelle II 26 104,973 54. David Morland IV 27 102,985 55. Kevin Gessino-Kraft 24 100,955 56. David Peoples 9 100,361 57. Keoke Cotner 29 99,198 58. Andrew Johnson 22 1 98,987 59. Jason Dufner 28 97,435					
52. Cliff Kresge 28 107,523 53. Doug LaBelle II 26 104,973 54. David Morland IV 27 102,985 55. Kevin Gessino-Kraft 24 100,955 56. David Peoples 9 100,361 57. Keoke Cotner 29 99,198 58. Andrew Johnson 22 1 98,987 59. Jason Dufner 28 97,435					
53. Doug LaBelle II 26 104,973 54. David Morland IV 27 102,985 55. Kevin Gessino-Kraft 24 100,955 56. David Peoples 9 100,361 57. Keoke Cotner 29 99,198 58. Andrew Johnson 22 1 98,987 59. Jason Dufner 28 97,435					108,553
53. Doug LaBelle II 26 104,973 54. David Morland IV 27 102,985 55. Kevin Gessino-Kraft 24 100,955 56. David Peoples 9 100,361 57. Keoke Cotner 29 99,198 58. Andrew Johnson 22 1 98,987 59. Jason Dufner 28 97,435			28		107,523
54. David Morland IV 27 102,985 55. Kevin Gessino-Kraft 24 100,955 56. David Peoples 9 100,361 57. Keoke Cotner 29 99,198 58. Andrew Johnson 22 1 98,987 59. Jason Dufner 28 97,435			26		
55. Kevin Gessino-Kraft 24 100,955 56. David Peoples 9 100,361 57. Keoke Cotner 29 99,198 58. Andrew Johnson 22 1 98,987 59. Jason Dufner 28 97,435					
56. David Peoples 9 100,361 57. Keoke Cotner 29 99,198 58. Andrew Johnson 22 1 98,987 59. Jason Dufner 28 97,435					
57. Keoke Cotner 29 99,198 58. Andrew Johnson 22 1 98,987 59. Jason Dufner 28 97,435					
58. Andrew Johnson 22 1 98,987 59. Jason Dufner 28 97,435					
59. Jason Dufner 28 97,435				1	
ou. Scott retersen Zb 94,907					
	bU.	Scott Petersen	Zb		94,907

iciai ivativiiw	iuc	Tour Wio
Player E	vents	Money
61. Brian Henninger	20	\$87,952
62. Dan Olsen	26	84,915
63. Jeff Freeman	29	84,245
64. Jamie Broce	22	83,272
65. Craig Bowden	9	82,013
66. Dave Christensen	25	79,838
67. John Mallinger	9	77,521
68. Nick Cassini	26	76,968
69. Robert Garrigus	19	71,355
70. Brent Schwarzrock	23	70,937
71. Scott Gardiner	20	70,028
72. Erik Compton	19	69,347
73. Cameron Percy	20	68,658
74. Kyle Thompson	25	67,135
75. Jim Rutledge	22	66,463
76. Joel Kribel	21	65,659
77. Fran Quinn	22	65,455
78. Spike McRoy	15	64,348
79. Paul Gow	2	64,293
80. Andrew Pratt	7	62,454
81. Steven Alker	22	60.654
82. Ricky Barnes	15	60,014
83. Jeremy Anderson	26	58,822
84. Richard S. Johnson	7	58,568
85. Chris Wollmann	24	56,853
86. Kevin Johnson	17	56,589
87. Mario Tiziani	2	56,000
88. Sean O'Hair	1	54,000
89. Craig Carmichael	21	53,895
90. Jeff Quinney	24	52,981
91. Boo Weekley	22	50,846
92. Steve Larick	25	50,587
93. Rich Barcelo	19	50,468
94. Jeff Klauk	24	50,121
95. Ben Bates	27	48,422
96. Grant Waite	20	47,913
97. Chad Wilfong	16	45,999
98. Matthew Jones	14	44,976
99. Bryce Molder	25	44,365
100. Jason Caron	24	44,132
101. Pat Bates	24	43,694
102. Craig Lile	25	43,401
103. Jaxon Brigman	24	41,670
104. Keith Huber	22	41,654
105. Tom Johnson	16	41,502
106. Matt Bettencourt	16	41,500
107. Tom Carter	24	40,571
108. Doug Garwood	24	39,990
109. Bill Lunde	22	39,942
110. Joseph Alfieri	20	38,283
111. Scott Sterling	27	37,466
112. Scott Gump	23	37,034
113. Barry Cheesman	21	36,261
114. Craig Jones	2	35,999
115. Jason Enloe	23	35,133
116. Mathias Gronberg	7	34,860
117. Willie Wood	17	34,638
118. Wes Short, Jr.	7	34,259
119. Ahmad Bateman	11	33,360
120. Tjaart van der Walt	5	33,116
, and and trait		

Player	Events	Money
121. Brian Kortan	23	\$32,626
122. Tyler Williamson	22	31,685
123. Todd Demsey	20	31,567
124. Rick Fehr	20	29,744
125. Todd Pinneo	15	29,171
126. Gabriel Hjertstedt	20	29,015
127. Tripp Isenhour	17	28,904
128. Jason Buha	28	28,283
129. Wayne Grady	12	28,190
130. Robin Freeman	15	27,029
131. Steven Jeffress	2	26,836
132. David Hearn	3	26,805
133. Donnie Hammond	8	26,675
134. Brian Smock	23	25,811
135. James Nitties	6	25,778
136. Chris Nallen	24	25,527
137. Scott Dunlap	22	25,506
138. Anthony Painter	22	25,136
139. Justin Hicks	10	24,447
140. Keith Nolan	14	24,248
141. Michael Clark II	16	24,205
142. John Morse	19	23,754
143. Scott Parel	13	22,554
144. Peter Fowler	1	22,072
145. Jeff Burns	15	21,521
146. Andy Morse	10	21,302
147. Jess Daley	14	21,112
148. Steve Pleis	24	20,585
149. Matt Hendrix	4	20,450
150. Zoran Zorkic	24	20,058
151. Will MacKenzie	3	19,900
152. Guy Boros	22	19,400
153. Brad Fabel	20	19,221
154. Blaine McCallister		18,852
155. Stephen Gangluff	4	18,540
156. Martin Laird	19	18,488
157. Kris Blanks	17	18,483
158. Mike Heinen	12	18,097
159. Sean Pacetti	22	16,612
160. Chez Reavie	3	16,549
161. Carl Desjardins	6	16,350
162. David Smail	2	16,298
163. Kenneth Staton	14	16,092
164. Robin Byrd	12	16,089
165. Alan McLean	21	15,765
166. Jay Delsing	9	15,330
167. Mike Sposa	14	14,680
168. Mike Springer	11	14,153
169. Chris Baryla	3	14,050
170. Brett Wetterich	1	13,500
171. Jay Don Blake	11	13,282
172. Richie Coughlan	11	12,690
173. Matt Gallant	4	12,547
174. John E. Morgan	7	12,053
175. Michael Harris	1	11,700
176. Steve Runge	15	11,328
177. Jon Rusk	18	11,217
178. Tim Simpson	16	11,074
179. James H. McLean	9	10,808
180. Andy Sanders	20	10,708

2005 Official Nationwide Tour Money List (cont.)

			2005 01110
	Player	Events	Money
181.	Jimmy Walker	3	\$10,679
	Bradley Heaven	4	10,528
	James Oh	19	10,254
	Rich Morris	4	10,107
	Michael Letzig	2	10,003
	Steve Pate	9	9,762
	Jeff Overton	3	9,361
	Jon O'Sullivan	1	9,058
	Paul Sheehan	2	9,058
	Andrew Tschudin	2	8,656
	P.H. Horgan III	7	8,333
	Pete Jordan	21	8,200
193.	Steve Collins	9	7,936
194.	Anders Hultman	4	7,679
195.	David Sutherland	4	7,678
196.	Kelly Gibson	11	7,494
	John Merrick	6	7,444
198.	Joel Edwards	14	7,112
199.	John Engler	2	7,107
200.	David Edwards	6	6,891
201.	Mahal Pearce	2	6,832
202.	Chris Kamin	17	6,433
	Jarrod Lyle	2	6,274
	Ryan Haller	2	6,132
	Han Lee	4	6,129
	Ryan Howison	6	5,955
	Todd Tanner	2	5,932
	Per-Ulrik Johansso		5,839
	Chris Anderson	1	5,825
	Brenden Pappas	6	5,747
	Casey Wittenberg	7	5,737
	Alex Aragon	11	5,642
	Ewan Porter	17	5,567
	Matthew Ecob	3	5,382
	Thomas Aiken	2	5,361
	Wayne Perske Alex Rodger	12	5,158
		2	5,040
	Tony Christie Chris Botsford	2	5,027
	Hideto Tanihara	1	5,026 5,014
	Brian Guetz	3	5,004
	Kenny Knox	16	4,928
	Wil Collins	3	4,786
	Steve Friesen	4	4,770
	Anthony Estorga	1	4,697
	Kyle Gallo	7	4,697
	Matt Hansen	1	4,583
	Jaime Gomez	2	4,579
	David Faught	4	4,560
	B.J. Staten	3	4,530
	Kevin Hall	3	4,515
	Michael Wright	2	4,332
	Eduardo Herrera	6	4,313
	Andres Romero	1	4,305
	Chris Starkjohann	7	4,259
	Bryant Odom	7	4,163
	Mark Wurtz	18	4,136
	Tim Turpen	9	4,117
	Martin Doyle	2	4,099
	Scott Laycock	2	4,099

ai i	t ation wit	ic ioui	Mone
	Player	Events	Money
241.	Ted Tryba	10	\$4,084
	Jeff Brehaut	2	3,938
	Hunter Haas	1	3,938
	Patrick Damron	10	3,795
	Ned Michaels	3	3,791
	Chris Campbell	2	3,750
	Chris Downes	3	3,750
	Payton Osborn	9	3,731
	Matt McQuillan	3	3,720
	Jim Seki	2	3,720
	Chip Beck	6	3,546
	Brad Adamonis	1	3,531
	Dustin White	7	3,443
	Daniel Fox	3	3,395
	Chip Sullivan	1	3,345
	Dave Cunningham	15	3,283
	Bryant MacKellar	1	3,238
	Mike Standly	8	3,166
	John Elliott	7	3,122
	Brad Ott	8	3,114
	Bob Heintz	2	3,071
	Derek Lamely	1	2,900
	Boyd Summerhays		2,846
	Kurt Barnes	2	2,797
	Jin Park	2	2,750
	Sam Randolph	4	2,745
	Craig Taylor	1	2,745
	Garth Mulroy	4	2,700
	Scott Gutschewski		2,658
	Steve Haskins	12	2,655
	Mike Mezei	1	2,655
	Rob Rashell	2	2,655
	Jim Benepe	4	2,524
	Notah Begay III	4	2,423
	Casey DeVoll	1	2,423
	Chris Wiemers	1	2,406
	Trevor Dodds	14	2,382
	Henry Perks	2	2,382
	Brett Rumford	1	2,382
	Ricky Schmidt	2	2,382
	Nick Flanagan	2	2,340
	Robert Hamilton	2	2,250
	Ryan Dillon	1	2,220
	Marco Dawson	3	2,207
	Glen Day	1	2,207
	Bill Glasson	1	2,207
	John Ellis	1	2,205
	Vance Heafner	1	2,205
	Darron Stiles	2	2,205
	David Oh	1	2,200
	Michael Bradley	2	2,160
	Gary Hallberg	13	2,160
	Billy Judah	1	2,160
	Justin Bolli	2	2,119
	Robert Floyd	1	2,115
	Brendan Jones	2	2,031
	Dave Rummells	9	2,000
	Kevin Muncrief	4	1,948
	Ron Whittaker	2	1,948
	Casov Martin	0	1,340

	i (oont.)		
	Player	Events	Money
T301.	Parker McLachlin	1	\$1,888
T301.	Kelly Sellers	2	1,888
303.	Tommy Barber	1	1,853
	Jim Carter	2	1,850
	Jason Hill	9	1,762
	Anthony Rodriguez		1,751
	David Roesch	1	1,751
	Brad Andrews	2	1,732
	Matt Davidson	2	1,732
	Grover Justice	3	1,678
	Miguel Fernandez	1	1,667
	Michael Connell	1	1,654
	Wade Ormsby	1	1,632
	Jeff Gallagher	2	1,626
	Adam Short	2	1,626
	Jason Higton	1	1,615
		3	1,613
	Stephen Marino Franklin Hatchett	2	
			1,568
	Warren Schutte	5	1,568
	Brock Mackenzie	1	1,562
	Michael Mayer	1	1,556
	Dustin Wigington	1	1,544
	Andrew Dahl	3	1,520
	Rob Wilkin	1	1,515
	Simon Nash	3	1,509
	Javier Sanchez	1	1,508
	David Berganio, Jr		1,500
	Brad Westfall	1	1,500
	Don Yrene	1	1,485
	Jimmy Green	6	1,474
	Bruce McDonald	1	1,444
	Dustin Bray	1	1,440
	David Lebeck	2	1,440
	Michael Long	4	1,425
	Cody Freeman	1	1,401
	Jay Reynolds	1	1,401
	David Gossett	8	1,389
	Madalisto Muthlya	a 1	1,384
339.	Shaun Haberstroh	1	1,378
	Greg Bruckner	5	1,354
341.	Justin Walters	1	1,350
342.	Shane Tait	2	1,345
	Scott Gibson	1	1,339
344.	Dave Stockton, Jr.	2	1,330
345.	Adam Rubinson	1	1,318
346.	Darren Beck	2	1,314
347.	Jon Turcott	1	1,294
348.	Gavin Flint	2	1,288
	John Maginnes	6	1,283
	Ryan Ellis	1	1,271
	Euan Walters	4	1,271
T352.	Chris Cureton	2	1,260
	D.J. Fiese	1	1,260
	Derek Gillespie	2	1,260
	Derek Watson	1	1,249
	Brad Lardon	3	1,247
	Mike Grob	1	1,238
	Jay Morgan	4	1,226
	Tommy Tolles	2	1,204
	Emlyn Aubrey	7	1,193
. 555.	,		1,130

300. Casey Martin

1,934

2005 Tournament Summary							
Tournament	Course(s)	Winner	Score	Under-Par	Margin	Money	Runner(s)-Up
1. BellSouth Panama Championship	Panama GC Republica de Panama, Panama	Vance Veazey	272	8	1	\$94,500	Shane Bertsch Jim McGovern Jon Mills
2. Jacob's Creek Open Championship	Royal Adelaide GC Adelaide, South Australia	Steven Bowditch	277	11	5	\$141,894	Ryan Armour Nathan Green
3. ING New Zealand PGA Championship	Clearwater GC Christchurch, NZ	Peter O'Malley	274	14	Playoff	\$113,684	Steven Bowditch
4. Chitimacha Louisiana Open	Le Triomphe CC Broussard, LA	Ryan Hietala	270	18	1	\$90,000	Sean O'Hair
5. Virginia Beach Open	TPC of Virginia Beach Virginia Beach, VA	Troy Matteson	275	13	2	\$81,000	Chris Couch
6. BMW Charity Pro-Am at The Cliffs*	Cliffs Valley (Host) Cliffs at Keowee Vineyards Cliffs at Walnut Cove Travelers Rest, SC	Shane Bertsch	202	12	1	\$112,500	Bubba Watson Charley Hoffman
7. The Rex Hospital Open	TPC at Wakefield Plantation Raleigh, NC	Eric Axley	270	14	2	\$81,000	Troy Matteson
3. Rheem Classic	Hardscrabble CC Fort Smith, AR	Chris Couch	265	15	5	\$85,500	Troy Matteson
3. Henrico County Open	The Dominion Club Glen Allen, VA	Chad Collins	267	21	2	\$81,000	Tom Scherrer
10. Chattanooga Classic	Black Creek Club Chattanooga, TN	Jason Schultz	266	22	Playoff	\$81,000	Joe Daley Scott Weatherly Jerry Smith
11. LaSalle Bank Open	The Glen Club Glenview, IL	Chris Couch (2)	269	15	4	\$135,000	Kevin Durkin Paul Gow Mario Tiziani
12. Knoxville Open	Fox Den CC Knoxville, TN	Kim Felton	277	11	1	\$85,500	David Peoples
13. Northeast Pennsylvania Classic	Glenmaura National GC Moosic, PA	Greg Kraft	267	17	2	\$81,000	Tim O'Neal
14. Lake Erie Charity Classic at Peek'n Peak Resort	Peek'n Peak Resort (Upper) Findley Lake, NY	Esteban Toledo	274	14	2	\$81,000	Jeff Gove
5. National Mining Association Pete Dye Classic	Pete Dye GC Bridgeport, WV	Jason Gore	271	17	1	\$108,000	Doug LaBelle II
6. Scholarship America Showdown	Troy Burne GC Hudson, WI	Jason Gore (2)	266	14	4	\$94,500	Bill Haas
17. Canadian PGA Championship	Whistle Bear GC Cambridge, Ontario	Jon Mills	269	19	3	\$81,000	Ken Duke
18. Preferred Health Systems Wichita Open	Crestview CC Wichita, KS	Joe Daley	268	16	Playoff	\$85,500	Shane Bertsch
19. Cox Classic	Champions Run Omaha, NE	Jason Gore (3)	261	23	Playoff	\$112,500	Roger Tambellini
20. Price Cutter Charity Championship	Highland Springs CC Springfield, MO	Roger Tambellini	267	21	1	\$100,080	David Peoples Steven Bowditch Vance Veazey Troy Matteson
21. Xerox Classic	Irondequoit CC Rochester, NY	Rick Price	269	11	1	\$99,000	Andrew Pratt
Veather-shortened event	() Indicates num	ber of victories through t	hat event				

2005 Tournament Summary (cont.)

Tournament	Course(s)	Winner	Score	Under-Par	Margin	Money	Runner(s)-Up
22. Cleveland Open	StoneWater GC Highland Heights, OH	Andrew Johnson	270	14	3	\$81,000	Keoke Cotner
23. Alberta Classic	Redwood Meadows G&CC Bragg Creek, Alberta, Canada	Peter Tomasulo	275	9	2	\$81,000	Aaron Barber
24. Envirocare Utah Classic	Willow Creek CC Sandy, UT	Garrett Willis	275	13	1	\$85,500	Kris Cox Brian Henninger Mathew Goggin
25. Mark Christopher Charity Classic	Empire Lakes GC Rancho Cucamonga, CA	Troy Matteson (2)	271	13	2	\$85,500	Mathew Goggin Johnson Wagner Spike McRoy
26. Albertsons Boise Open	Hillcrest CC Boise, ID	Greg Chalmers	269	15	Playoff	\$117,000	Danny Ellis
27. Oregon Classic*	Shadow Hills CC Junction City, OR	Jeff Gove	201	15	3	\$81,000	Jamie Broce Kris Cox Esteban Toledo Tim Wilkinson
28. Gila River Golf Classic	Whirlwind GC (Cattail) Chandler, AZ	David McKenzie	268	20	1	\$81,000	Jon Mills
29. Permian Basin Charity Golf Classic	Midland CC Midland, TX	Kris Cox	270	18	2	\$85,500	Jerry Smith Craig Bowden Chris Tidland
30. Miccosukee Championship	Miccosukee G&CC Miami, FL	Canceled due to Hurricane Wilma					
31. Nationwide Tour Championship	Senator Course at Capitol Hill Prattville, AL	David Branshaw	276	12	2	\$117,000	Eric Axley

^{*} Weather-shortened event () Indicates number of victories through that event

2005 Facts and Figures

- 28 (8-under), Stephen Gangluff, Chattanooga Classic (first round/back nine)
- 28 (8-under), **Peter Tomasulo**, Alberta Classic (second round/front nine)
- 28 (7-under), **Jason Gore**, Cox Classic (second round/front nine)
- 28 (7-under), **Jason Gore**, Cox Classic (fourth round/front nine)

LOW 18:

- 59 (12-under), Jason Gore, Cox Classic (second round)
- 60 (11-under), Jon Mills, Cox Classic (second round)
- 60 (10-under), Chris Couch, Rheem Classic (fourth round)

LOW FIRST 18:

- 62 (9-under), **Deane Pappas**, Preferred Health Systems Wichita Open
- 63 (9-under), Matt Bettencourt, Canadian PGA Championship
- 63 (8-under), Chad Collins, Cox Classic
- 63 (8-under), Craig Bowden, The Rex Hospital Open
- 63 (7-under), Brandt Snedeker, Scholarship America Showdown

LOW FIRST 36:

- 126 (14-under), **Steve LeBrun** (65-61), Scholarship America Showdown
- 127 (15-under), **Jon Mills** (67-60), Cox Classic
- 128 (16-under), **Troy Matteson** (65-63), Price Cutter Charity Championship

LOW 36:

- 126 (14-under), Steve LeBrun (65-61), Scholarship America Showdown (first round, second round)
- 127 (15-under), Jon Mills (67-60), Cox Classic (first round, second round)
- 127 (15-under), **Jason Gore** (59-68), Cox Classic (first round, second round)

LOW FINAL 36 HOLES:

- 129 (13-under), **Andrew Johnson** (62-67), Cleveland Open
- 130 (14-under), **Dicky Pride** (68-62), Henrico County Open
- 130 (12-under), **Joe Daley** (65-65), Preferred Health Systems Wichita Open
- 130 (10-under), **Chris Couch** (70-60), Rheem Classic
- 130 (10-under), Danny Ellis (64-66), Rheem Classic

LOW FIRST 54:

- 194 (19-under), **Scott Petersen** (66-65-63), Cox Classic
- 196 (17-under), **Steve LeBrun** (67-66-63), Cox Classic
- 197 (16-under), Roger Tambellini (66-63-68), Cox Classic
- 197 (16-under), Greg Kraft (65-64-68), Northeast Pennsylvania Classic

LOW 54:

- 190 (23-under), Jason Gore (59-68-63), Cox Classic (second through fourth rounds)
- 194 (19-under), **Scott Petersen** (66-65-63), Cox Classic (first through third rounds)
- 194 (19-under), **John Mallinger** (63-66-65), Cox Classic (second through fourth rounds)

LARGEST 18-HOLE LEAD:

4 strokes, Craig Bowden, The Rex Hospital Open

LARGEST 36-HOLE LEAD:

- 5 strokes, Steven Bowditch, Jacob's Creek Open Championship
- 5 strokes, Greg Kraft, Northeast Pennsylvania Classic

LARGEST 54-HOLE LEAD:

7 strokes, Greg Kraft, Northeast Pennsylvania Classic

2005 Facts and Figures (cont.)

MOST TIED FOR 18-HOLE LEAD:

4, Cleveland Open

MOST TIED FOR 36-HOLE LEAD:

5, National Mining Association Pete Dye Classic

MOST TIED FOR 54-HOLE LEAD:

3, ING New Zealand PGA Championship, The Rex Hospital Open, Henrico County Open

LOW 36-HOLE CUT:

138 (4-under), Cox Classic

139 (5-under), Chattanooga Classic

139 (5-under), Price Cutter Charity Championship

139 (1-under), Xerox Classic

HIGH 36-HOLE CUT:

146 (2-over-par), Knoxville Open

144 (2-over-par), The Rex Hospital Open

143 (3-over-par), BellSouth Panama Championship

143 (1-over-par), Cleveland Open

143 (1-over-par), Alberta Classic

143 (1-under-par), Chitimacha Louisiana Open

143 (1-under-par), Virginia Beach Open

143 (1-under-par), National Mining Association Pete Dye Classic

LOW 54-HOLE CUT:

212 (2-under-par), BMW Charity Pro-Am at The Cliffs

FEWEST TO MAKE 36-HOLE CUT:

60 - Northeast Pennsylvania Classic, Cox Classic

MOST TO MAKE 36-HOLE CUT:

78 – Canadian PGA Championship

FEWEST TO MAKE 54-HOLE CUT:

60 - BMW Charity Pro-Am at The Cliffs

MOST CONSECUTIVE CUTS (current):

12 - Danny Ellis

LOW WINNING SCORE:

261 (23-under), Jason Gore, Cox Classic 265 (15-under), Chris Couch, Rheem Classic

HIGH WINNING SCORE:

277 (11-under), **Kim Felton**, Knoxville Open

277 (11-under), **Steven Bowditch**, Jacob's Creek Open Championship

275 (9-under), **Peter Tomasulo**, Alberta Classic

275 (13-under), **Troy Matteson**, Virginia Beach Open

275 (13-under), Garrett Willis, Envirocare Utah Classic

LARGEST WINNING MARGIN:

5 strokes, **Steven Bowditch**, Jacob's Creek Open Championship

MOST STROKES UNDER PAR BY A WINNER:

23 (261), Jason Gore, Cox Classic

22 (266), Jason Schultz, Chattanooga Classic

LOW START BY A WINNER:

64 (8-under), David McKenzie, Gila River Golf Classic

HIGH START BY A WINNER:

73 (2-over), Andrew Johnson, Cleveland Open 73 (2-over), **Peter Tomasulo**, Alberta Classic

LOW FINISH BY A WINNER:

60 (10-under), Chris Couch, Rheem Classic

HIGH FINISH BY A WINNER:

71 (1-under), Steven Bowditch, Jacob's Creek Open Championship

71 (1-under). **Esteban Toledo**. Lake Erie Charity Classic

71 (1-under), **Jon Mills**, Canadian PGA Championship

71 (1-under), **David Branshaw**, Nationwide Tour Championship

71 (1-over), Rick Price, Xerox Classic

BEST COME-FROM-BEHIND FINAL ROUND TO WIN:

6 strokes, Shane Bertsch, BMW Charity Pro-Am at The Cliffs

MULTIPLE TOURNAMENT WINNERS:

Chris Couch, Rheem Classic, LaSalle Bank Open

Jason Gore, National Mining Association Pete Dye Classic, Scholarship America Showdown, Cox Classic

Troy Matteson, Virginia Beach Open, Mark Christopher Charity Classic

FIRST TIME WINNERS (17):

Steven Bowditch, Jacob's Creek Open Championship

Rvan Hietala, Chitimacha Louisiana Open Troy Matteson, Virginia Beach Open

Eric Axley, The Rex Hospital Open

Chad Collins, Henrico County Open

Jason Schultz, Chattanooga Classic

Kim Felton, Knoxville Open

Greg Kraft, Northeast Pennsylvania Classic

Esteban Toledo, Lake Erie Charity Classic

Jon Mills, Canadian PGA Championship

Rick Price, Xerox Classic

Andrew Johnson, Cleveland Open

Peter Tomasulo, Alberta Classic

Garrett Willis, Envirocare Utah Classic

Greg Chalmers, Albertsons Boise Open

David McKenzie, Gila River Golf Classic

Kris Cox, Permian Basin Charity Golf Classic

CONSECUTIVE TOURNAMENT WINS:

Jason Gore, National Mining Association Pete Dye Classic, Scholarship America Showdown, Cox Classic (consecutive starts)

PLAYOFFS (5):

Peter O'Mallev def. Steven Bowditch, par-4 on the fourth extra hole, ING New Zealand PGA Championship

Jason Schultz def. Joe Daley, Scott Weatherly and Jerry Smith, birdie-3 on the sixth extra hole, Chattanooga Classic

Joe Daley def. Shane Bertsch, birdie-4 on the first extra hole, Preferred Health Systems Wichita Open

Jason Gore def. Roger Tambellini, birdie-3 on the second extra hole, Cox Classic Greg Chalmers def. Danny Ellis, birdie-3 on the first extra hole, Albertsons Boise Open

HOLES-IN-ONE (26):

Gabriel Hjertstedt (third round, No. 8) BellSouth Panama Championship Anthony Painter (fourth round, No. 16) Jacob's Creek Open Championship

Daniel Fox (first round, No. 11) Chitimacha Louisiana Open

Sean O'Hair (third round, No. 6) Chitimacha Louisiana Open

Ryan Armour (fourth round, No. 3) Virginia Beach Open Craig Bowden (fourth round, No. 17) Virginia Beach Open

Brian Henninger (first round, No. 14) The Rex Hospital Open

Will Moore (first round, No. 17) Rheem Classic

David Peoples (first round, No. 2) Rheem Classic

Zoran Zorkic (second round, No. 4) Rheem Classic

Robin Freeman (second round, No. 9) Henrico County Open

Chris Tidland (first round, No. 2) Knoxville Open

Brendan de Jonge (first round, No. 15) Northeast Pennsylvania Classic

Barry Cheesman (first round, No. 13) Lake Erie Charity Classic Jimmy Green (second round, No. 10) Lake Erie Charity Classic

Jerry Smith (third round, No. 4) Lake Erie Charity Classic

David Morland IV (second round, No. 15) Scholarship America Showdown Tom Johnson (second round, No. 8) Preferred Health Systems Wichita Open

Pat Bates (first round, No. 6) Xerox Classic

Mathew Goggin (second round, No. 17) Cleveland Open

Per-Ulrik Johansson (first round, No. 13) Alberta Classic

Chad Collins (first round, No. 13) Alberta Classic Scott Gump (second round, No. 5) Envirocare Utah Classic

Aaron Barber (first round, No. 17) Albertsons Boise Open

Rick Fehr (third round, No. 8) Albertsons Boise Open Aaron Price (second round, No. 10) Gila River Golf Classic

MOST HOLES-IN-ONE IN A SINGLE EVENT: 3, Rheem Classic, Lake Erie Charity Classic

MOST CONSECUTIVE BIRDIES:

2005 Facts and Figures (cont.)

8, Jason Gore, Cox Classic, fourth round (Nos. 3-10)

BEST BIRDIE/EAGLE STREAK:

6-under (B-B-B-E), **Deane Pappas**, Preferred Health Systems Wichita Open, first round (Nos. 14-18)

TWO EAGLES IN SAME ROUND (33):

Sean Pacetti, BellSouth Panama Championship (second round) **Bubba Watson**, Chitimacha Louisiana Open (first round) Tim O'Neal, BMW Charity Pro-Am (first round, Walnut Cove) **Donnie Hammond**, The Rex Hospital Open (third round)

Jason Enloe, Henrico County Open (first round) Nathan Green, Henrico County Open (first round) Jon Rusk, Henrico County Open (second round) Bubba Dickerson, Henrico County Open (second round)

Brad Fabel, Kevin Durkin, Joel Kribel, Robert Hamilton, Jon Rusk,

Chattanooga Classic (third round)

Rich Barcelo, Chattanooga Classic (fourth round) Chris Nallen, LaSalle Bank Open (fourth round)

Erik Compton, Northeast Pennsylvania Classic (first round)

Bubba Dickerson, National Mining Association Pete Dye Classic (third round) **Jason Dufner**, National Mining Association Pete Dye Classic (fourth round) Chad Wilfong, Preferred Health Systems Wichita Open (fourth round/double eagle/eagle)

Jason Gore, Cox Classic (second round)

Fran Quinn, Bubba Dickerson, Cox Classic (third round)

Troy Matteson. Cox Classic (fourth round)

Chip Beck, Jeff Klauk, Price Cutter Charity Championship (first round)

John Elliott, Price Cutter Charity Championship (second round) Patrick Damron, Envirocare Utah Classic (second round) Cameron Percy, Envirocare Utah Classic (second round) **John Mallinger**, Albertsons Boise Open (first round)

Rick Fehr, Albertsons Boise Open (second round) Rvan Hietala, Oregon Classic (second round)

Anthony Painter, Brent Schwarzrock, Permian Basin Charity Golf Classic (first round)

THREE EAGLES IN SAME ROUND (2):

Steve LeBrun, Cox Classic, third round (Nos. 4, 17, 18) Fran Quinn, Cox Classic, third round (Nos. 9, 10, 17)

BACK-TO-BACK EAGLES (4):

Donnie Hammond. The Rex Hospital Open, third round (Nos. 12-13) Jason Enloe, Henrico County Open, first round (Nos. 14-15) Steve LeBrun, Cox Classic, third round (Nos. 17-18) Fran Quinn, Cox Classic, third round (Nos. 9-10)

Nathan Green, Chattanooga Classic, third round (No. 14, driver-4-iron, 218 yards) Chad Wilfong, Preferred Health Systems Wichita Open (No. 14, driver-2-iron, 220 vards)

Charley Hoffman, Albertsons Boise Open (No.16, driver-7-iron, 203 yards)

WEATHER-SHORTENED EVENTS:

BMW Chairty Pro-Am at The Cliffs (Inclement weather cancels third round; 54-hole event)

Oregon Classic (Inclement weather cancels final round; 54-hole event)

COMPETITIVE COURSE RECORDS (no ties):

64 (6-under), Ryan Hietala, BellSouth Panama Championship (first round) 67 (5-under), Cliff Kresge, Jacob's Creek Open Championship (first round)

67 (4-under), **Scott Dunlap**, BMW Charity Pro-Am at The Cliffs (first round/Walnut Cove)

61 (9-under), Steve LeBrun, Scholarship America Showdown (second round)

63 (9-under). **Matt Bettencourt**. Canadian PGA Championship (first round)

62 (9-under), Deane Pappas, Preferred Health Systems Wichita Open (first round) 59 (13-under), Jason Gore, Cox Classic (second round)

62 (8-under), Todd Pinneo, Xerox Classic (second round)

62 (9-under), **Andrew Johnson**, Cleveland Open (third round)

61 (10-under). **Peter Tomasulo**. Alberta Classic (second round)

TOURNAMENT RECORDS:

272 (8-under), Vance Veazey, BellSouth Panama Championship 266 (14-under), **Jason Gore**, Scholarship America Showdown

269 (11-under), Rick Price, Xerox Classic

270 (14-under), **Andrew Johnson**, Cleveland Open

NATIONWIDE TOUR PLAYER OF THE MONTH:

February Steven Bowditch March-April Trov Matteson May **Troy Matteson** June **Chris Couch** Jason Gore July August Roger Tambellini September **Troy Matteson** October Kris Cox

Glossary of Statistics

Total Driving

Total Driving is computed by totaling a player's rank in driving distance and driving accuracy.

Driving Distance

The average number of yards per measured drive. Driving distance is measured on two holes per round. Care is taken to select holes which face in opposite directions to counteract the effects of wind. Drives are measured to the point they come to rest, regardless of whether they are in the fairway or not.

Driving Accuracy

The percentage of time a player is able to hit the fairway with his tee shot.

Greens in Regulation

The percentage of time a player was able to hit the green in regulation (greens hit in regulation/holes played). Note: A green is considered hit in regulation if any part of the ball is touching the putting surface and the number of strokes taken is two or less than par.

Putting Average

Measures putting performance on greens hit in regulation. For each green hit in regulation, the total number of putts is divided by the number of greens hit in regulation. By using greens hit in regulation, we are able to eliminate the affects of chipping close and one-putting in the computation.

Sand Saves Percentage

The percentage of time a player is able to get up and down once in a greenside sand bunker. Note: This up and down is computed regardless of score on the hole.

Eagles (holes per)

The average number of holes between each eagle.

Birdie Leaders

The average number of birdies made per round played.

All Around

This statistic is computed by totaling a player's rank in each of the following statistics: Scoring Leaders, Putting Leaders, Eagle Leaders, Birdie Leaders, Sand Saves, Greens in Regulation, Driving Distance and Driving Accuracy.

2005 Statistical Leaders

Driving Distance

	Name	Rounds	Avg.
1.	Bubba Watson	84	334.0
2.	Robert Garrigus	50	316.6
3.	Ryan Hietala	74	315.0
4.	Steven Bowditch	71	314.2
5.	Mike Heinen	35	313.0
6.	Camilo Villegas	95	312.0
7.	Jon Mills	80	311.2
8.	Jon Rusk	46	309.6
T9.	Steve LeBrun	56	309.5
T9.	Brent Schwarzrock	73	309.5
	TOUR AVG.		294.7

Putting Average

	•	•	
	Name	Rounds	Avg.
1.	Kim Felton	66	1.737
2.	Ricky Barnes	51	1.744
3.	David Morland IV	90	1.747
T4.	Shane Bertsch	82	1.748
T4.	Danny Ellis	48	1.748
6.	Kenny Knox	39	1.750
7.	Steven Bowditch	71	1.751
T8.	Jess Daley	40	1.753
T8.	Troy Matteson	100	1.753
T8.	Tim O'Neal	79	1.753
T8.	Jerry Smith	86	1.753
	TOUR AVG.		1.795

Birdie Average

	Name	Rounds	Avg.
1.	Steven Bowditch	71	4.39
2.	Jason Gore	43	4.35
3.	Chris Couch	61	4.33
4.	Troy Matteson	100	4.23
5.	Mathew Goggin	83	4.16
6.	Camilo Villegas	95	4.13
7.	Kris Cox	94	4.05
8.	Steve LeBrun	56	4.04
9.	Scott Weatherly	90	4.03
10.	Jon Mills	80	4.01
	TOUR AVG.		3.54

All-Around Ranking

			,
	Name	Starts	Total
1.	Jason Gore	12	170
2.	Mathew Goggin	24	193
3.	Tom Scherrer	23	227
4.	Danny Ellis	12	245
5.	Ricky Barnes	15	277
6.	Scott Weatherly	26	278
7.	Kim Felton	20	279
8.	David McKenzie	25	288
9.	Troy Matteson	27	295
10.	Jon Mills	24	303
	TOUR AVG.		581

Driving Accuracy Percentage

	•	-	
	Name	Rounds	Pct.
1.	Scott Gump	60	80.7
2.	John Morse	55	78.1
3.	Rick Price	77	75.2
4.	Joe Daley	67	73.9
5.	Spike McRoy	48	73.0
6.	Jaxon Brigman	74	72.6
7.	Doug LaBelle II	72	72.5
T8.	Steven Alker	75	72.3
T8.	Steve Runge	43	72.3
10.	David Morland IV	90	71.8
	TOUR AVG.		64.3

Total Driving

		•	
	Name	Starts	Total
1.	Jason Gore	12	27
2.	Martin Laird	19	56
3.	Boo Weekley	22	61
4.	Mathew Goggin	24	62
5.	Grant Waite	20	69
6.	Brent Schwarzrock	23	71
7.	Jeff Burns	15	72
8.	Chris Couch	21	75
9.	Tom Scherrer	23	79
10.	Michael Clark II	16	82
	TOUR AVG.		145

Sand Save Percentage

		_	
	Name	Rounds	Pct.
1.	Brad Fabel	54	61.9
2.	Bryce Molder	75	61.3
3.	Steven Alker	75	59.3
4.	Bill Haas	80	57.7
5.	Nathan Green	83	57.6
6.	Tripp Isenhour	46	56.6
7.	Craig Lile	67	54.7
8.	Kevin Johnson	50	54.2
9.	Jim McGovern	84	54.1
10.	Greg Chalmers	80	54.0
	TOUR AVG.		44.7

Greens In Regulation

Name	Rounds	Pct.
David Branshaw	87	72.5
Jason Gore	43	72.4
Tom Scherrer	80	72.2
Jeff Gove	88	71.8
Camilo Villegas	95	71.6
Grant Waite	58	71.4
Troy Matteson	100	71.3
Joe Daley	67	70.9
Scott Gump	60	70.4
Jim Rutledge	77	70.4
TOUR AVG.		66.8
	David Branshaw Jason Gore Tom Scherrer Jeff Gove Camilo Villegas Grant Waite Troy Matteson Joe Daley Scott Gump Jim Rutledge	David Branshaw 87 Jason Gore 43 Tom Scherrer 80 Jeff Gove 88 Camilo Villegas 95 Grant Waite 58 Troy Matteson 100 Joe Daley 67 Scott Gump 60 Jim Rutledge 77

Eagles (Holes Per)

	<u> </u>		
	Name	Rounds	Avg.
1.	Jason Gore	43	77.4
2.	Bubba Watson	84	79.6
3.	Jon Rusk	46	92.0
4.	Chad Wilfong	52	93.6
5.	Danny Ellis	48	96.0
6.	Steven Bowditch	71	98.3
7.	Bubba Dickerson	79	101.6
8.	Cameron Percy	63	103.1
9.	Guy Boros	52	104.0
10.	Brent Schwarzrock	73	109.5
	TOUR AVG.		199.2

Scoring Average

	Name	Rounds	Avg.
1.	Jason Gore	43	69.14
2.	Danny Ellis	48	69.67
3.	Troy Matteson	100	69.73
4.	Mathew Goggin	83	69.96
5.	Camilo Villegas	95	70.02
6.	Joe Daley	67	70.04
7.	Jerry Smith	86	70.06
8.	Tom Scherrer	80	70.08
9.	Bill Haas	80	70.10
10.	Jon Mills	80	70.13
	TOUR AVG.		71.23

2005 Nationwide Tour Statistical High/Low

Those with 35 rounds or more base	Highest	Average	Lowest
Dutation Distance	•	•	
Driving Distance	334.0	294.7	259.8
Driving Accuracy	80.7	64.3	49.2
Total Driving	27.0	145.0	
Greens In Regulation	72.5	66.8	56.4
Putting	1.737	1.795	1.912
Eagles	77.4	199.2	828.0
Birdies	4.39	3.54	2.65
Sand Saves	61.9	44.7	22.9
Scoring	69.14	71.23	74.07
All-Around	170.0	581.0	1,029.0

2005 Scoring Average (by event)

Tournament	Round 1	Round 2	Round 3	Round 4	Total
BellSouth Panama Championship	72.061	71.333	71.059	71.382	71.535
Jacob's Creek Open Championship	73.314	73.160	73.708	74.028	73.436
ING New Zealand PGA Championship	72.321	71.848	72.603	71.317	72.051
Chitimacha Louisiana Open	72.458	71.695	70.662	73.000	71.995
Virginia Beach Open	73.555	72.013	72.581	73.468	72.860
BMW Charity Pro-Am					
The Cliffs Valley	71.304	69.875	70.821		70.667
The Cliffs at Keowee Vineyards	71.518	71.518	72.296		71.771
Cliffs at Walnut Cove	72.661	71.786	75.873		73.425
The Rex Hospital Open	73.129	72.034	72.127	71.743	72.385
Rheem Classic	71.577	71.400	69.431	71.169	71.138
Henrico County Open	69.109	72.456	69.606	69.955	70.453
Chattanooga Classic	70.526	70.046	69.377	69.333	69.998
LaSalle Bank Open	71.052	71.968	70.753	71.013	71.300
Knoxville Open	74.129	73.342	71.649	71.973	73.112
Northeast Pennsylvania Classic	71.497	72.510	70.067	70.933	71.584
Lake Erie Charity Classic at Peek'n Peak Resort	71.878	73.084	72.101	72.812	72.472
National Mining Association Pete Dye Classic	72.115	72.760	70.915	71.329	72.018
Scholarship America Showdown	71.520	71.108	71.215	71.538	71.335
Canadian PGA Championship	71.819	71.477	70.731	72.727	71.673
Preferred Health Systems Wichita Open	70.271	70.776	69.908	69.662	70.302
Cox Classic	70.436	69.701	69.067	70.200	69.949
Price Cutter Charity Championship	69.942	70.897	69.925	68.672	70.081
Xerox Classic	70.833	70.523	69.984	71.242	70.658
Cleveland Open	72.480	72.203	71.130	71.265	71.984
Alberta Classic	72.287	72.259	72.000	73.821	72.476
Envirocare Utah Classic	72.526	72.586	73.013	72.092	72.554
Mark Christopher Charity Classic	71.981	71.413	70.262	71.400	71.441
Albertsons Boise Open	69.604	72.307	71.295	70.475	70.923
Oregon Classic	73.042	72.282	70.879		72.328
Gila River Golf Classic	70.903	70.471	71.211	71.000	70.830
Permian Basin Charity Golf Classic	71.671	70.206	69.870	70.594	70.717
Nationwide Tour Championship	72.288	73.220	73.000	73.390	72.975

Toughest Holes on the 2005 Nationwide Tour

_		#		w	PAR	ES	IES		SAS	BLE EYS	Ϋ́ Ϋ́	
RANK	GOLF COURSE	HOLE	PAR	AVG. SCORE	AVG. OVER	EAGLES	BIRDIES	PARS	BOGEYS	DOUBLE BOGEYS	TRIPLE BOGEY+	TOURNAMENT NAME
1.	Cliffs at Walnut Cove	7	4	4.449	.449		13	85	54	13	2	BMW Charity Pro-Am at The Cliffs
2.	Redwood Meadows G&CC	15	4	4.445	.445		31	227	119	33	10	Alberta Classic
3.	Royal Adelaide GC	17	4	4.428	.428		16	255	161	22	2	Jacob's Creek Open Championship
4.	The Cliffs at Keowee Vineyards	17	3	3.410	.410		12	98	39	13	4	BMW Charity Pro-Am at The Cliffs
5.	Cliffs at Walnut Cove	4	4	4.395	.395	1	11	94	47	11	3	BMW Charity Pro-Am at The Cliffs
6.	Crestview CC	6	4	4.389	.389		24	243	150	16	4	Preferred Health Systems Wichita Open
7.	Cliffs at Walnut Cove	5	3	3.383	.383		6	97	59	4	1	BMW Charity Pro-Am at The Cliffs
8.	StoneWater GC	2	4	4.355	.355		34	237	148	15	3	Cleveland Open
9.	Irondequoit CC	7	4	4.351	.351		35	237	142	21	1	Xerox Classic
10.	Hardscrabble CC	10	4	4.349	.349	1	34	246	133	24	3	Rheem Classic
T11.	TPC of Virginia Beach	10	4	4.347	.347		27	239	154	8	2	Virginia Beach Open
T11.	The Senator Course	12	4	4.347	.347		13	140	74	7	2	Nationwide Tour Championship
13.	The Cliffs Valley Course	2	3	3.345	.345		10	100	49	8	1	BMW Charity Pro-Am at The Cliffs
14.	Royal Adelaide GC	14	4	4.344	.344		43	244	145	19	5	Jacob's Creek Open Championship
15.	StoneWater GC	1	4	4.343	.343		38	257	105	28	9	Cleveland Open
16.	Troy Burne GC	12	4	4.342	.342	1	33	249	119	26	3	Scholarship America Showdown
17.	StoneWater GC Shadow Hills CC	17 14	3	3.341	.341	1	25 24	256	135 92	19	1 5	Cleveland Open Oregon Classic
18. T19.	TPC of Virginia Beach		4	4.339 4.337	.339		28	212 254	128	18 16	4	Virginia Beach Open
T19.	TPC of Virginia Beach	2 18	4	4.337	.337		20	276	108	23	3	Virginia Beach Open
21.	Cliffs at Walnut Cove	15	4	4.337	.335		12	93	57	4	1	BMW Charity Pro-Am at The Cliffs
22.	Cliffs at Walnut Cove	18	4	4.329	.329		15	98	40	13	1	BMW Charity Pro-Am at The Cliffs
23.	Champions Run	2	4	4.319	.319	1	41	246	111	24	7	Cox Classic
24.	Empire Lakes GC	6	4	4.318	.318		42	234	148	14	2	Mark Christopher Charity Classic
25.	Irondequoit CC	8	4	4.312	.312		33	258	124	18	3	Xerox Classic
26.	Willow Creek CC	4	4	4.307	.307		32	286	115	24	3	Envirocare Utah Classic
T27.	Hardscrabble CC	8	3	3.306	.306		25	267	139	9	1	Rheem Classic
T27.	Pete Dye GC	18	4	4.306	.306		39	282	92	24	10	National Mining Association Pete Dye Classic
T29.	The Glen Club	6	4	4.302	.302		44	254	147	17	1	LaSalle Bank Open
T29.	Pete Dye GC	16	3	3.302	.302		36	259	136	13	3	National Mining Association Pete Dye Classic
T31.	TPC at Wakefield Plantation	10	4	4.300	.300		25	270	140	9		The Rex Hospital Open
T31.	Redwood Meadows G&CC	16	4	4.300	.300		20	271	114	13	2	Alberta Classic
T31.	Willow Creek CC	8	4	4.300	.300		43	275	113	20	9	Envirocare Utah Classic
34.	Troy Burne GC	17	4	4.295	.295		46	247	106	27	4	Scholarship America Showdown
T35.	Cliffs at Walnut Cove	11	3	3.293	.293		13	94	58	2		BMW Charity Pro-Am at The Cliffs
T35.	Redwood Meadows G&CC	13	3	3.293	.293	2	23	257	128	8	2	Alberta Classic
T35.	Hillcrest CC	13	3	3.293	.293		29	257	127	12	1	Albertsons Boise Open
	TPC at Wakefield Plantation	5	4	4.291	.291		44	255	119	24	2	The Rex Hospital Open
T38.	StoneWater GC	3	3	3.291	.291		34	269	113	17	4	Cleveland Open
T40.	TPC at Wakefield Plantation	8	4	4.288	.288		43	264	106	28	3	The Rex Hospital Open
T40.	The Senator Course	1	4	4.288	.288	1	14	149	61	10	1	Nationwide Tour Championship
42.	Royal Adelaide GC	12	3	3.287	.287		28	283	132	12	1	Jacob's Creek Open Championship
43.	Willow Creek CC	2	3	3.280	.280		25	292	134	7	2	Envirocare Utah Classic
44.	The Cliffs at Keowee Vineyards	8	4	4.277	.277		13	107	33	13	C	BMW Charity Pro-Am at The Cliffs
45. 46.	Panama GC	10 17	4	4.273 4.271	.273 .271	1	37 35	246 271	87 100	20 15	6 5	BellSouth Panama Championship Xerox Classic
	Irondequoit CC Clearwater CC			4.271	.268		32	284	109 88	27		ING New Zealand PGA Championship
47. 48.	Whistle Bear GC	18 5	4	3.267	.267		32	276	138	6	2	Canadian PGA Championship
48. 49.	The Glen Club	11	3	3.267	.266		32	276	126	12	1	LaSalle Bank Open
T50.	Hardscrabble CC	5	4	4.265	.265		42	256	132	8	3	Rheem Classic
T50.	Troy Burne GC	9	4	4.265	.265		42	240	123	15	3	Scholarship America Showdown
100.	no, buille do	J	7	7.200	.200		70	470	120	10	J	Controller America Ollowadwii

How the Courses Played on the 2005 Nationwide Tour

RANK	GOLF COURSE	PAR	YARDAGE	AVG. SCORE	AVG. Over Par	EAGLES	BIRDIES	PARS	BOGEYS	DOUBLE BOGEYS	TRIPLE BOGEY+	TOURNAMENT NAME
1.	Cliffs at Walnut Cove	71	7,278	73.425	2.425	15	469	1,741	673	97	11	BMW Charity Pro-Am at The Cliffs
2.	Panama GC	70	6,937	71.535	1.535	18	1,108	4,486	1,327	152	37	BellSouth Panama Championship
3.	Redwood Meadows G&CC	71	7,224	72.476	1.476	17	1,186	4,799	1,325	193	40	Alberta Classic
4.	Royal Adelaide GC	72	7,113	73.436	1.436	40	1,331	5,012	1,620	174	31	Jacob's Creek Open Championship
5.	TPC at Wakefield Plantation		7,257	72.385	1.385	29	1,321	4,930	1,474	200	38	The Rex Hospital Open
6.	Troy Burne GC	70	7,003	71.335	1.335	12	1,296	4,791	1,418	197	26	Scholarship America Showdown
7.	Hardscrabble CC	70	6,783	71.138	1.138	41	1,269	4,970	1,489	147	22	Rheem Classic
8.	Fox Den CC	72	7,142	73.112	1.112	31	1,279	5,316	1,327	204	33	Knoxville Open
9.	StoneWater GC	71	7,045	71.984	.984	21	1,394	4,860	1,362	195	34	Cleveland Open
10.	The Senator Course	72	7,661	72.975	.975	20	730	2,603	810	69	16	Nationwide Tour Championship
11.	TPC of Virginia Beach	72	7,436	72.860	.860	32	1,266	4,947	1,319	154	22	Virginia Beach Open
12.	The Cliffs at Keowee Vineyards	71	7,006	71.771	.771	7	554	1,863	457	88	19	BMW Charity Pro-Am at The Cliffs
13.	Irondequoit CC	70	6,720	70.658	.658	36	1,398	4,858	1,383	148	25	Xerox Classic
14.	Glenmaura National GC	71	6,990	71.584	.584	28	1,494	4,725	1,234	218	41	Northeast Pennsylvania Classic
15.	Willow Creek CC	72	7,096	72.554	.554	50	1,523	5,068	1,439	167	33	Envirocare Utah Classic
16.	Peek'n Peak Resort (Upper)	72	7,025	72.472	.472	43	1,449	5,047	1,367	153	23	Lake Erie Charity Classic at Peek'n Peak Resort
17.	Empire Lakes GC	71	7,017	71.441	.441	19	1,429	5,010	1,293	142	27	Mark Christopher Charity Classic
18.	Shadow Hills CC	72	7,020	72.328	.328	37	1,191	3,931	972	159	28	Oregon Classic
19.	The Glen Club	71	7,241	71.300	.300	28	1,486	5,299	1,375	133	13	LaSalle Bank Open
20.	Clearwater CC	72	7,122	72.051	.051	14	1,443	5,055	1,094	169	19	ING New Zealand PGA Championship
21.	Pete Dye GC	72	7,309	72.018	.018	30	1,660	4,895	1,249	170	42	National Mining Association Pete Dye Classic
22.	Le Triomphe CC	72	7,061	71.995	.005-	26	1,378	4,836	1,155	115	14	Chitimacha Louisiana Open
23.	Hillcrest CC	71	6,769	70.923	.077-	48	1,485	4,727	1,280	116	12	Albertsons Boise Open
24.	Whistle Bear GC	72	7,702	71.673	.327-	27	1,682	5,006	1,303	124	12	Canadian PGA Championship
25.	Crestview CC	71	6,886	70.302	.698-	53	1,619	4,939	1,116	117	22	Preferred Health Systems Wichita Open
26.	Champions Run	71	7,145	69.949	1.051-	71	1,739	4,704	1,047	158	21	Cox Classic
27.	Whirlwind GC (Cattail)	72	7,356	70.830	1.170-	41	1,778	4,609	1,072	107	25	Gila River Golf Classic
28.	Midland CC	72	7,354	70.717	1.283-	50	1,589	4,841	913	102	11	Permian Basin Charity Golf Classic
29.	The Cliffs Valley Course	72	7,023	70.667	1.333-	14	687	1,898	369	46	10	BMW Charity Pro-Am at The Cliffs
30.	The Dominion Club	72	7,166	70.453	1.547-	59	1,851	4,801	1,041	94	20	Henrico County Open
31.	Highland Springs CC	72	7,057	70.081	1.919-	67	1,977	4,891	926	123	26	Price Cutter Charity Championship
32.	Black Creek Club	72	7,024	69.998	2.002-	77	1,994	4,844	890	143	26	Chattanooga Classic

N	lotes



All-Time Nationwide Tour Records

SCORING RECORDS (Individual):

72 holes:

- (63-65-64-66), Chris Smith, The Champions Club (par 71), Omaha, NE, in 258 winning the 1997 Omaha Classic (26-under par)
- (65-63-65-65), Daniel Chopra, The Dominion Club (par 72), Glen Allen, VA in winning the 2004 Henrico County Open (30-under par)
- (65-68-62-65), Mark Hensby, Hardscrabble CC (par 70), Fort Smith, AR, in 260
- winning the 1998 Fort Smith Classic (20-under par) (65-63-66-67), **Tim Conley**, Willow Creek GC (par 71), Knoxville, TN, in winning the 1993 Knoxville Open (23-under par) (66-67-64-64), **Todd Gleaton**, Missouri Bluffs GC (par 71), St. Charles, 261
- 261 MO, in winning the 1997 St. Louis Golf Classic (23-under par)
- (63-66-64-68), **Ben Crane**, Whirlwind GC (Devil's Claw), (par 71) Chandler, AZ, in winning the 2001 Gila River Golf Classic (23-under par) (63-66-65-67), **Bo Van Pelt**, Whirlwind GC (Devil's Claw), (par 71),
- 261 Chandler, AZ, in finishing second at the 2001 Gila River Golf Classic (23under par)
- 261 (65-67-65-64), **Jason Caron**, Whirlwind GC (Devil's Claw), (par 71), Chandler, AZ, in finishing second at the 2001 Gila River Golf Classic (23-
- 261 (71-59-68-63), **Jason Gore**, Champions Run (par 71), Omaha, NE, in winning the 2005 Cox Classic (23-under par)
- (66-63-68-64), Roger Tambellini, Champions Run (par 71), Omaha, NE, in finishing second at the 2005 Cox Classic (23-under par)

54 holes:

- (66-70-60), Jeff Woodland, Dakota Dunes CC (par 72), Sioux City, IA, in 196 winning the 1991 Dakota Dunes Open (20-under par)
- (67-64-65), P.H. Horgan III, Desert Hills GC (par 71), Yuma, AZ, in winning the 1991 Yuma Open (17-under par)
- (66-63-67), Michael Christie, Riverside CC (par 72), Provo, UT, in winning 196 the 1996 Utah Classic (20-under par)

First 54 holes (72-hole tournament):

- (65-61-64), David Branshaw, Whirlwind GC (Devil's Claw), (par 71), Chandler, AZ, 2002 Gila River Golf Classic (23-under par)
- (63-65-64), Chris Smith, The Champions Club (par 71), Omaha, NE, 1997 Omaha Classic (21-under par)
- (63-64-66), **Trevor Dodds**, Heatherwoode GC (par 71), Springboro, OH,
- 1997 Miami Valley Open (20-under par) (63-66-64), **Ben Crane**, Whirlwind GC (Devil's Claw), (par 71), Chandler, 193 AZ, 2001 Gila River Golf Classic (20-under par)
- (65-63-65), **Daniel Chopra**, The Dominion Club (par 72), Glen Allen, VA, 2004 Henrico County Open (23-under par)
- (60-66-67), Chris Nallen, Whirlwind GC (Cattail), (par 72), Chandler, AZ, 2004 Gila River Golf Classic (23-under par)
- (65-63-66), **Tim Conley**, Willow Creek GC (par 71), Knoxville, TN, 1993 Knoxville Open (19-under par)
- (62-68-64), Brett Wetterich, Le Triomphe CC (par 72), Broussard, LA, 2003 Chitimacha Louisiana Open (22-under par)
- (66-65-63), **Scott Petersen**, Champions Run (par 71), Omaha, NE, 2005 Cox Classic (19-under par)

36 holes (opening rounds):

- (64-61), Jason Gore, Whirlwind GC, (par 71), (Devil's Claw), Chandler, AZ, 2002 Gila River Golf Classic (17-under par)
- (65-61), David Branshaw, Whirlwind GC (Devil's Claw), (par 71), Chandler, 126 AZ, 2002 Gila River Golf Classic (16-under par)
- (60-66), Chris Nallen, Whirlwind GC (Cattail), (par 72), Chandler, AZ, 2004 Gila River Golf Classic (18-under par)
- (65-61), Steve LeBrun, Troy Burne GC (par 70), Hudson, WI, 2005 Scholarship America Showdown (14-under par)
- (62-65), Kim Young, Dakota Dunes CC (par 72), Sioux City, IA, 1990 Dakota Dunes Open (17-under par)
- (61-66), Eric Hoos, Reflection Ridge GC (par 72), Wichita, KS, 1991 Wichita Charity Classic (17-under par)
- (63-64), Trevor Dodds, Heatherwoode GC (par 71), Springboro, OH, 1997 Miami Valley Open (15-under par)
- (66-61), Emlyn Aubrey, Willowbend GC (par 72), Wichita, KS, 1998 Wichita Open (17-under par)
- (63-64), David Sutherland, Willow Creek CC (par 72), Sandy, UT, 2001 Utah Classic (17-under par)
- (66-61), Wes Short, Le Triomphe CC (par 72), Broussard, LA, 2003 Chitimacha Louisiana Open (17-under par)

- (65-62), D. A. Points, Pete Dye GC (par 72), Bridgeport, WV, 2004 Pete Dye
- West Virginia Classic (17-under par) (67-60), **Jon Mills**, Champions Run (par 71), Omaha, NE, 2005 Cox Classic 127 (15-under par)

36 holes (consecutive rounds):

- (60-65), Jeff Freeman, Hardscrabble CC (par 70), third and fourth rounds, Fort Smith, AR, 2001 Fort Smith Classic (15-under par)
- (64-61), Jason Gore, Whirlwind GC (Devil's Claw), (par 71), first and sec-
- ond rounds, Chandler, AZ, 2002 Gila River Golf Classic (17-under par) (61-64), **David Branshaw**, Whirlwind GC (Devil's Claw), (par 71), second
- and third rounds, Chandler, AZ, 2002 Gila River Golf Classic (17-under par) (59-67), **Doug Dunakey**, Heatherwoode GC (par 71), second and third rounds, Springboro, OH, 1998 Miami Valley Open (16-under par) (65-61), **David Branshaw**, Whirlwind GC (Devil's Claw), (par 71), first and
- 126 second rounds, Chandler, AZ, 2002 Gila River Golf Classic (16-under par)
- (65-61), Paul Gow, Glenmaura National GC (par 71), second and third
- rounds, Moosic, PA, 2003 Northeast Pennsylvania Classic (16-under par) (60-66), **Chris Nallen**, Whirlwind GC (Cattail), (par 72), first and second 126 rounds, Chandler, AZ, 2004 Gila River Golf Classic (18-under par)
- 126 (65-61), Steve LeBrun, Troy Burne GC (par 70) first and second rounds, Hudson, WI, 2005 Scholarship America Showdown

18 holes:

- Notah Begay III (27-32), The Dominion Club (par 72), Richmond, VA, sec-59 ond round, 1998 Dominion Open (13-under par), 2 eagles, 9 birdies. Began on back nine, was 12-under on final 13 holes. Made the turn and eagled the par-4 first and then had hole-in-one two holes later. Closed with consecutive birdies to break 60. Finished T6.
- Doug Dunakey (27-32), Heatherwoode GC (par 70), Springboro, OH, second round, 1998 Miami Valley Open (11-under par), 1 eagle, 1 bogey and 10 birdies. Began on front nine and was 10-under through 11 holes. Threeputted final hole from 25 feet for bogey. Finished T2.
- Jason Gore (28-31), Champions Run (par 71), Omaha, NE, second round, 2005 Cox Classic (11-under par). Began on back nine and was 4-under after a bogey on No. 1. Closed with four birdies and two eagles, the final one coming on the 315-yard, par-4 ninth hole. Drove the green and made a 20-foot eagle putt for his 59. Won the tournament in a playoff.
- Jeff Woodland, Dakota Dunes CC, Sioux City, IA, final round, 1991
- Dakota Dunes Open (12-under par)

 Clark Dennis, Missouri Bluffs GC, St. Charles, MO, final round, 1997 St. 60 Louis Golf Classic (11-under par)
- Jimmy Green, Raleigh CC, Raleigh, NC, first round, 1998 Carolina 60 Classic (11-under par)
- 60 Matthew Lane, Sedgefield CC, Greensboro, NC, second round, 1998 Greensboro Open (10-under par)
- 60 Jeff Freeman, Hardscrabble CC, Fort Smith, AR, third round, 2001 Fort Smith Classic (10-under par)
- Craig Lile, The Champions Club, Omaha, NE, second round, 2003 Omaha 60 Classic (12-under par)
- 60 Tyler Williamson, Highland Springs CC, Springfield, MO, fourth round, 2004 Price Cutter Charity Championship (12-under par)
- Chris Nallen, Whirlwind GC (Cattail), Chandler, AZ, first round, 2004 Gila 60 River Golf Classic (12-under par)
- Chris Couch, Hardscrabble CC, Fort Smith, AR, fourth round, 2005 Rheem
- Classic (10-under par) Jon Mills, Champions Run, Omaha, NE, second round, 2005 Cox Classic 60 (11-under par)

18 holes (by round):

- First round: 60, Jimmy Green, Raleigh CC, Raleigh, NC, 1998 Carolina Classic 11-under par); Chris Nallen, Whirlwind GC (Cattail), Chandler, AZ, 2004 Gila River Golf Classic (12-under par)
- Second round: 59, Notah Begay III, The Dominion Club, Richmond, VA, 1998 Dominion Open (13-under par); **Doug Dunakey**, Heatherwoode GC, Springboro, OH, 1998 Miami Valley Open (11-under par); Jason Gore, Champions Run, Omaha, NE, 2005 Cox Classic (12-under par)
- Third round: 60, Jeff Woodland, Dakota Dunes CC, Sioux City, IA, 1991 Dakota Dunes Open (12-under par); Jeff Freeman, Hardscrabble CC, Fort Smith, AR, 2001 Fort Smith Classic (10-under par)
- Fourth round: 60, Clark Dennis, Missouri Bluffs GC, St. Charles, MO, 1997 St. Louis Golf Classic (11-under par); Tyler Williamson, Highland Springs CC, Springfield, MO, 2004 Price Cutter Charity Championship (12-under par); Chris Couch, Hardscrabble CC, Fort Smith, AR, 2005 Rheem Classic (10under par)

9 holes:

- Notah Begay III, The Dominion Club, Richmond, VA, second round, 1998 Dominion Open (9-under par)
- 27 Doug Dunakey, Heatherwoode GC, Springboro, OH, second round, 1998 Miami Valley Open (8-under par)
- Jeff Woodland, Dakota Dunes GC, Sioux City, IA, final round, 1991 28 Dakota Dunes Open (8-under par)
- Tom Lehman, Northgate GC, Reno, NV, second round, 1991 Reno Open (8-
- 28 Tommy Tolles, Riverside CC, Provo, UT, final round, 1993 Utah Classic (8under par
- 28 Joey Snyder, The Champions Club, Omaha, NE, first round, 1999 Omaha Classic (8-under par)
- Chris Zambri, Hillcrest CC, Boise, ID, first round, 2000 Boise Open (7-28
- 28 David Lebeck, Le Triomphe CC, Lafayette, LA, first round, 2001 Louisiana Open (8-under par)
- Jay Hobby, The Cliffs Keowee Vineyards, Sunset, SC, second round, 2001 28 Charity Pro-Am (7-under par)
- 28 Doug Barron, Kemper Lakes GC, Long Grove, IL, third round, 2002 LaSalle Bank Open (8-under par)
- Tripp Isenhour, Hillcrest CC, Boise, ID, final round, 2003 Albertsons Boise 28 Open (7-under par)
- 28 Franklin Langham, Hardscrabble CC, Fort Smith, AR, second round, 2004 Rheem Classic (7-under par)
- Mike Springer, The Glen Club, Glenview, IL, second round, 2004 LaSalle 28 Bank Open (7-under par)
- Stephen Gangluff, Black Creek Club, Chattanooga, TN, first round, 2005 Chattanooga Classic (8-under par)
- Peter Tomasulo, Redwood Meadows G&CC, Bragg Creek, Alberta, 28 Canada, second round, 2005 Alberta Classic (8-under par)
- Jason Gore, Champions Run, Omaha, NE, second round, 2005 Cox Classic 28
- 28 Jason Gore, Champions Run, Omaha, NE, fourth round, 2005 Cox Classic (7-under par)

Most strokes under par – 72 holes:

- Daniel Chopra in winning the Henrico County Open (258)
- Chris Smith in winning the 1997 Omaha Classic (258)
- 26 Todd Barranger in winning the 2001 Dayton Open (262)
- Bo Van Pelt in winning the 2003 Omaha Classic (262) 26
- 26 Franklin Langham in finishing second at the 2004 Henrico County Open
- 26 Nathan Green in finishing second at the 2004 Henrico County Open (262)

Most strokes under par – 54 holes:

- David Branshaw, 2002 Gila River Golf Classic
- 23 Daniel Chopra, 2004 Henrico County Open
- Chris Nallen, 2004 Gila River Golf Classic

Most strokes under par - 36 holes:

Chris Nallen, 2004 Gila River Golf Classic

Most strokes under par - first 18 holes:

Chris Nallen, 2004 Gila River Golf Classic

Most birdies in a row:

- Omar Uresti, Southern Trace CC, Shreveport, LA, third round, 1994 Shreveport Open (holes 4-12)
- Franklin Langham, Hardscrabble CC, Fort Smith, AR, second round, 2004 Rheem Classic (holes 3-10)
- Jason Gore, Champions Run, Omaha, NE, fourth round, 2005 Cox Classic (holes 3-10)

Most birdies in a row to start a round:

Rocky Walcher, Willowbend CC, Wichita, KS, third round, 2000 Wichita Open

Most birdies in a row to finish a round:

- Robert Conrad, Empire Lakes GC, Rancho Cucamonga, CA, fourth round, 2003 Mark Christopher Charity Classic
- 6 Scott Petersen, Black Creek Club, Chattanooga, TN, third round, 2005 Chattanooga Classic
- Jay Don Blake, Crestview CC, Wichita, KS, second round, 2005 Preferred Health Systems Wichita Open

Most birdies in a row to finish a tournament:

Robert Conrad, Empire Lakes GC, Rancho Cucamonga, CA, 2003 Mark Christopher Charity Classic

Best birdie/eagle streak:

Ahmad Bateman (B,B,B,B,E,B,B,B), 1996 Utah Classic Tom Lehman (B,E,B,E,B,B), 1991 Reno Open 9-under 8-under 8-under Tommy Tolles (B,B,B,E,B,B,B), 1993 Utah Classic **Doug Barron** (B,B,E,B,B,B,B), 2002 LaSalle Bank Open 8-under

Most consecutive cuts made:

- **Chris Perry**, three events in 1993, 24 in 1994, one in 1995, three in 1996
- **Bob May**, 1993

Most consecutive bogey-free holes:

Heath Slocum, 2001 (began on the ninth hole of the final round, Greater Cleveland Open; includes 72 holes of the Dayton Open; ended on the seventh hole of the second round, Knoxville Open)

38 times, most recent: Charley Hoffman, second round, 2005 Albertsons Boise Open

Most eagles in a round:

- **Tom Lehman** in the second round of the 1991 Reno Open
- David Jackson in the fourth round of the 1997 Inland Empire Open
- 3 Harry Rudolph in the second round of the 1997 Monterrey Open
- Kevin Johnson in the final round of the 1999 Omaha Classic
- 3 Jason Tyska in the final round of the 1999 Utah Classic
- Jeff Freeman in the third round of the 2001 Omaha Classic
- **Arron Oberholser** in the second round of the 2002 Utah Classic
- 3
- 3 Jimmy Walker in the third round of the 2003 Chattanooga Classic
- 3 Steve LeBrun in the third round of the 2005 Cox Classic
- Fran Quinn in the third round of the 2005 Cox Classic

Back-to-back eagles:

27 times, most recent: Fran Quinn, third round, 2005 Cox Classic

Largest 18-hole lead:

6 strokes, Ron Philo, Jr., 1994 Pensacola Classic

Largest 36-hole lead:

6 strokes, Joe Durant, 1996 Shreveport Open 6 strokes, David Sutherland, 2001 Utah Classic 6 strokes, **D. A. Points**, 2004 Pete Dye West Virginia Classic



Arron Oberholser

Largest 54-hole lead:

strokes, Greg Kraft, 2005 Northeast Pennsylvania

VICTORY RECORDS

Most victories during career (see All-Time Tour Winners, pages 5.19-5.27):

- Sean Murphy (1992-1/1993-4/1995-1)
- Matt Gogel (1996-1/1997-1/1998-2/1999-2) 6
- 6 **Jason Gore** (2000-1/2002-2/2005-3)
- 5 **Chris Smith** (1995-2/1997-3)
- Pat Bates (1994-1/1997-1/2001-3)
- Chris Couch (2001-1/2003-2/2005-2)

Most victories in a calendar year:

- Sean Murphy (1993)
- 3 **Dick Mast** (1990)
- 3 Jim McGovern (1990)
- 3 Mike Springer (1990) **Tom Lehman** (1991)
- 3 **Brian Henninger** (1992)
- John Flannery (1992) Jerry Haas (1994)
- 3
- 3 Allen Doyle (1995)
- 3 Michael Christie (1996)
- 3 Stewart Cink (1996)
- 3 Chris Smith (1997)
- Heath Slocum (2001) Chad Campbell (2001)



Stewart Cink

- **Pat Bates** (2001)
- Patrick Moore (2002) 3
- Tom Carter (2003)
- Jason Gore (2005)

Most consecutive victories:

- **Jason Gore**, 2005 National Mining Association Pete Dye Classic, Scholarship America Showdown, Cox Classic (consecutive starts)
- Tommy Armour III, 1994 Miami Valley Open and Cleveland Open
- **Jerry Haas**, 1994 Tri-Cities Open and Sonoma County Open **Chris Smith**, 1997 Dakota Dunes Open and Omaha Classic
- Carl Paulson, 1999 Utah Classic and Boise Open (consecutive starts)
- Pat Bates, 2001 Shreveport Open and Tour Championship Jason Gore, 2002 Oregon Classic and Albertsons Boise Open
- Daniel Chopra, 2004 First Tee Arkansas Classic and Henrico County Open (consecutive starts)
- Charles Warren, 2004 Samsung Canadian PGA Championship and Cox Classic (consecutive starts)

Best defense of a title:

Michael Clark, lost in playoff, 1997 Puget Sound Open (Kevin Johnson, second extra hole)

Buddy Gardner, second, 1991 Panama City Beach Open (3 strokes back) Todd Barranger, T2, 2002 Dayton Open (3 strokes back)

Winning the same event twice: Chris Smith, 1995, 1997 Dakota Dunes Open Ryan Howison, 1997, 1999 Lakeland Classic Pat Bates, 1999, 2001 Dakota Dunes Open Peter O'Malley, 2002, 2005 ING New Zealand PGA Championship

Shane Bertsch, 2000, 2005 BMW Charity Pro-Am



Chris Smith

Most first-time winners during calendar year:

- 20 2002
- 19 2000
- 18 1998, 2004
- 2005

Youngest winners:

James Oh, 21 years, 5 months, 27 days, 2003 Mark Christopher Charity Classic Steven Bowditch, 21 years, 8 months, 12 days, 2005 Jacob's Creek Open Championship

David Duval, 21 years, 9 months, 1993 Wichita Open David Duval, 21 years, 11 months, 1993 Tour Championship Chris Nallen, 22 years, 6 months, 1 day, 2004 Gila River Golf Classic

Oldest winners:

Dick Mast, 48 years, 6 months, 17 days, 1999 New Mexico Classic Allen Doyle, 47 years, 3 months, 26 days, 1995 Tour Championship Allen Doyle, 47 years, 1 month, 1 day, 1995 Texarkana Open
Allen Doyle, 46 years, 8 months, 1995 Mississippi Gulf Coast Classic
Frank Conner, 45 years, 7 months, 1991 Tulsa Open

Youngest to play in an event:
Michelle Wie, 13 years, 11 months, 7 days, 2003 Albertsons Boise Open Gregory LaVoie, 15 years, 8 months, 2 days, 1999 Tri-Cities Open Sean Harlington, 16 years, 9 months, 13 days, 2003 Mark Christopher Charity

Michael Beard, 17 years, 1 month, 6 days, 1997 Inland Empire Open Sean O'Hair, 17 years, 1 month, 8 days, 1999 Fort Smith Classic

Most years between victories:

- 10 years, 8 months, 17 days, **Franklin Langham** (1993 Permian Basin Open-2004 Rheem Classic)
- 10 years, 3 months, 27 days, Scott Gump (1994 Greater Greenville Classic-2004 Albertsons Boise Open)
- 9 years, 3 months, 23 days, Dick Mast (1990 Fort Wayne Open-1999 New Mexico Classic)

Left-handed winners (4):

Vic Wilk, 1994 Knoxville Open Steve Flesch, 1997 Tour Championship Eric Axley, 2005 The Rex Hospital Open Greg Chalmers, 2005 Albertsons Boise Open

Largest winning margin:

Chris Smith, 1997 Omaha Classic Chris Nallen, 2004 Gila River Golf Classic 11 strokes 8 strokes 7 strokes **Jon Christian**, 1992 Connecticut Open 7 strokes Tim Conley, 1993 Knoxville Open 7 strokes Mike Brisky, 1994 Texarkana Open

7 strokes Charles Warren, 2004 Samsung Canadian PGA Championship

Best come-from-behind victory:

- John Flannery, 1991 Reno Open Gary Hallberg, 2002 Northeast Pennsylvania Classic 10
- **Stan Utley**, 1995 Louisiana Open
- Jimmy Walker, 2004 Chitimacha Louisiana Open

Won event after open-qualifying (18):

Tom Garner, 1990 Central New York Classic John Flannery, 1991 Reno Open Glen Hnatiuk, 1992 Mississippi Gulf Coast Classic John Dowdall, 1992 Hawkeye Open Perry Moss, 1992 Texarkana Open Sonny Skinner, 1993 Shreveport Open Angel Franco, 1993 Dominion Open Michael Christie, 1995 Carolina Classic

P.J. Cowan, 1996 Tallahassee Open Paul Gow. 1997 Permian Basin Open Darron Stiles, 1999 Dominion Open Ben Crane, 2000 Wichita Open Jace Bugg, 2002 Arkansas Classic

Patrick Moore, 2002 Richmond Open Andy Miller, 2002 State Farm Open James Oh, 2003 Mark Christopher Charity Classic

Chris Nallen, 2004 Gila River Golf Classic Eric Axley, 2005 The Rex Hospital Open



Victorious in first Nationwide Tour event (10):

Mike Springer, 1990 Bakersfield Open Buddy Gardner, 1990 Panama City Beach Classic Ted Tryba, 1990 Gateway Open

Lindy Miller, 1990 Amarillo Open P.H. Horgan III, 1991 Yuma Open Gary McCord, 1991 Gateway Open Angel Franco, 1993 Dominion Open Stuart Appleby, 1995 Monterrey Open Gavin Coles, 2002 Jacob's Creek Open Chris Nallen, 2004 Gila River Golf Classic



Quickest to win twice in fewest starts, single season: Daniel Chopra, two starts, 2004



Quickest to win twice in fewest starts, career: Kevin Stadler, four starts

Fewest starts needed to finish in top-20 and graduate to PGA TOUR:

Brendan Jones, eight starts, 2004

Most consecutive years with a victory:

- 4, Matt Gogel, 1996-99
- Ted Tryba, 1990-92
- 3, Mike Schuchart, 1993-95

Victorious in event after making the cut on the number:

Doug Martin, 1993 South Texas Open Stan Utley, 1995 Louisiana Open

Tripp Isenhour, 2000 Mississippi Gulf Coast Open Justin Bolli, 2004 Chattanooga Classic



Justin Bolli

International Winners:

Australia (22) Mark Hensby (3) Stuart Appleby (2) Gavin Coles (2) Mathew Goggin (2) Paul Gow (2) Peter O'Malley (2) Steven Bowditch **Greg Chalmers** Kim Felton **Bradley Hughes** Brendan Jones David McKenzie **Anthony Painter** Andre Stolz **Euan Walters**

Canada (14)
Glen Hnatiuk (4)
David Morland IV (2)
Rick Todd (2)
Jerry Anderson
Ahmad Bateman
David Hearn
lan Leggatt
Jon Mills
Richard Zokol

England (1) Edward Fryatt

Japan (2) Ryuji Imada

Malaysia (1) lain Steel

Mexico (2) Keoke Cotner Esteban Toledo

Namibia (1) Trevor Dodds

New Guinea (1) Jeff Woodland

New Zealand (4) Michael Long (2) Steven Alker Phil Tataurangi Paraguay (1) Angel Franco

South Africa (4) Tim Clark (2) Deane Pappas (2)

Sweden (2) Daniel Chopra

Trinidad and Tobago (1) Stephen Ames

Wales (1) Richard Johnson

Yugoslavia (1) Zoran Zorkic

Most playoff victories in a season:

2 Allen Doyle, 1995
2 Tom Lehman, 1991
2 David Toms, 1995
2 Matt Gogel, 1998
2 Robin Freeman, 1998
2 Cliff Kresge, 2002

Most playoff losses (season):

Franklin Langham, 1995

Kevin Stadler, 2004

3 **Paul Gow**, 2004



David Toms

Most playoff losses (career):
4 Tom Scherrer. (1-4)

Consecutive runner-up finishes:

Chris Smith, 2000 South Carolina Classic, Knoxville Open, Richmond Open Zach Johnson, 2003 The Reese's Cup Classic, Henrico County Open,

Dayton Open

Runner-up finishes (season): 5 Chris Smith, 2000

Runner-up finishes (career):

9 Chris Smith

MISCELLANEOUS RECORDS

Hole-in-one, Par-4:

Chip Beck, 2003 Omaha Classic, No. 9, 315 yards

Most Holes-in-One, Single Tournament:

4, 1994 Cleveland Open; 1999 Utah Classic

Low 36-hole cut:

137 7-under, 1991 Dakota Dunes Open

137 5-under, 2002 Gila River Golf Classic

137 3-under, 2000 Greensboro Open

7-under, 2004 Henrico County Open6-under, 1990 Dakota Dunes Open

38 6-under, 1990 Dakota Dunes Op 38 6-under, 2000 Wichita Open

38 6-under, 2001 Permian Basin Open

138 6-under, 2002 Louisiana Open

138 4-under, 2001 Gila River Golf Classic

138 6-under, 2003 Chitimacha Louisiana Open

138 4-under, 2005 Cox Classic

High 36-hole cut:

154 10-over, 1991 South Texas Open

153 9-over, 1990 New England Classic

Most players to make the 36-hole cut:

80 2001 Boise Open

80 2004 Cox Classic

Most players tied for the lead after 18 holes:

8 Jamie Rogers, Todd Barranger, Mike Grob, Brendan Pappas, Steve Runge, Sung Man Lee, Omar Uresti, lain Steel, 2001 Ozarks Open

Most players tied for the lead after 36 holes:

Lon Hinkle, Tim Loustalot, Jeff Gallagher, Rick Todd and Mike Warner, 1991 Tri-Cities Open

5 Chris Rule, Tom Garner, Jeff Gallagher, Jim Carter and Jim Furyk, 1993 Utah Classic

5 Richard Barcelo, Patrick Moore, Brian Wilson, Jimmy Walker and Dave Stockton, Jr., 2002 LaSalle Bank Open

Charles Warren, Doug Barron, Bill Lunde, David McKenzie and Kenneth Staton, 2004 Samsung Canadian PGA Championship
 Todd Demsey, Jason Gore, Cliff Kresge, Dan Olsen and Johnson

Todd Demsey, Jason Gore, Cliff Kresge, Dan Olsen and Johnson Wagner, 2005 National Mining Association Pete Dye Classic

Most players tied for the lead after 54 holes:

Jim Carter, R.W. Eaks, Tom Scherrer, David Jackson and Chris Perry, 1994 New Mexico Charity Classic

Longest sudden-death playoffs:

9 holes Eric Booker defeated Notah Begay III in the 1998 Lehigh Valley

8 holes Tom Lehman defeated John Wilson and Tim Straub in the 1991 Mississippi Gulf Coast Classic

8 holes Chris Anderson defeated Brendan Jones, Jason Buha and Paul

Gow in the 2004 SAS Carolina Classic

8 holes **Ben Bates** defeated **Paul Gow** in the 2004 Reese's Cup Classic

Most players in a sudden-death playoff:

4 1991 Reno Open, John Flannery defeated Esteban Toledo, Tom Lehman and Rob Boldt

4 1993 Utah Classic, Sean Murphy defeated Tommy Moore, Curt Byrum and Jim Carter

4 1994 Central Georgia Open, Rick Pearson defeated Danny Briggs, Bill Murchison and Charlie Rymer

4 1997 Wichita Open, Ben Bates defeated Jeff Brehaut, Carl Paulson and Chris Smith

4 2002 Hershey Open, Cliff Kresge defeated Joel Kribel, Steve Ford and Brian Claar

4 2002 State Farm Open, Andy Miller defeated Dave Stockton, Jr., John Restino and Doug Garwood

4 2004 SAS Carolina Classic, Chris Anderson defeated Brendan Jones, Jason Buha and Paul Gow

4 2004 Scholarship America Showdown, Kevin Stadler defeated Kyle Thompson, Chris Tidland and Mathew Goggin

4 2004 Preferred Health Systems Wichita Open, Bradley Hughes defeated Erik Compton, Scott Harrington and Hunter Haas

4 2005 Chattanooga Classic, Jason Schultz defeated Joe Daley, Jerry Smith and Scott Weatherly

Most playoffs (season):

13 1995

9 1991, 1998, 2004

Fewest playoffs (season):

2 1997

Most playoff appearances (season):

4 **Tom Lehman**, 1991 (2-2)

Most playoff appearances (career):

5 Tom Scherrer (1-4)

Most career playoff victories:

3 Matt Gogel

5-5

Best finish by an amateur:

Charles Howell III, 2000 Greensboro Open Third **Sergio Garcia**, 1998 Greensboro Open Fifth Michael Combs, 1991 Tri-Cities Open

Consecutive top-10 finishes:

Doug Martin, 1993

Most top-10 finishes in a single season:

Jerry Kelly, 1995 15 Stewart Cink, 1996 14

Players who competed in Nationwide Tour event after winning a Major Championship (total starts, first start):

Dave Stockton, 2, 1992 Sonoma County Open Andy North, 1, 1999 Dakota Dunes Open Wayne Grady, 21, 2001 Steamtown Classic Bob Charles, 1, 2002 Holden Clearwater Classic Scott Simpson, 3, 2003 Chitimacha Louisiana Open Jack Nicklaus, 2, 2003 BMW Charity Pro-Am Gary Player, 2, 2004 BMW Charity Pro-Am

Most starts in a career:

- **Steve Haskins**
- **Ben Bates**
- 285 John Elliott
- 272 **Sonny Skinner**
- R. W. Eaks

Most cuts made in a career:

- **Steve Haskins**
- 187 **Ben Bates**
- **Paul Claxton** 155
- 147 R. W. Eaks
- 146 **Matt Peterson**

Most consecutive starts:

Carl Paulson (1997-99) Jeff Gallagher (1990-92)

Most money won in a single season:

\$495,009	Troy Matteson , 2005 (27 events)
\$494,882	Zach Johnson, 2003 (23 events)
\$394,552	Chad Campbell, 2003 (23 events)
\$392,337	Joe Ogilvie, 2003 (23 events)
\$381,965	Patrick Moore, 2002 (20 events)
\$371,346	Jimmy Walker, 2004 (25 events)

Most money won in a single season without a victory:

\$306,573	Rod Pampling, 2001 (26 events)
\$267,757	Jerry Smith, 2005 (24 events)
\$248,175	Doug Barron, 2002 (19 events)
\$247,218	Paul Gow , 2004 (27 events)
\$239,010	Tim Petrovic , 2001 (23 events)
\$237,636	Jason Dufner, 2003 (26 events)

Most money won in a career:

\$984,975	Chris Couch
\$973,708	Jeff Gove
\$888,193	Pat Bates
\$850,743	Jason Gore
\$843,290	Shane Bertsch

Quickest to reach \$200,000 in earnings:

3 tournaments **Steven Bowditch**, 2005

Quickest to reach \$200,000 in earnings (fewest starts):

2 tournaments **Steven Bowditch**, 2005

Quickest to reach \$300,000 in earnings:

14 tournaments Joe Ogilvie, 2003

Quickest to reach \$300,000 in earnings (fewest starts):

10 tournaments Chris Couch, 2005

Quickest to reach \$400,000 in earnings:

22 tournaments Zach Johnson, 2003

Quickest to reach \$400,000 in earnings (fewest starts):

16 tournaments Zach Johnson, 2003

Number of \$100,000 winners in a single year:

OU	2004
56	2005
53	2000
47	2001
46	2002
44	2003
22	1999, 1998
16	1997
15	1995, 1994
11	1996
7	1993
6	1992
2	1991
1	1990

Number of \$200,000 winners in a season:

umb	er ot \$200,000
21	2005
18	2004
15	2003
12	2002
10	2000
8	2001
3	1999
1	1996, 1995

Number of \$300,000 winners in a season:

5	2004, 2005
4	2001, 2003
2	2002
1	2000

Number of \$400,000 winners in a season:

2003, 2005

Number of Nationwide Tour members gaining PGA TOUR cards:

1990	27 (5 graduates and 22 via qualifying tournament)
1991	19 (5 graduates and 14 via qualifying tournament)
1992	24 (10 graduates and 14 via qualifying tournament
1993	25 (10 graduates and 15 via qualifying tournament
1994	22 (10 graduates and 12 via qualifying tournament
	28 (10 graduates and 18 via qualifying tournament
	31 (10 graduates and 21 via qualifying tournament
	39 (15 graduates and 24 via qualifying tournament
	38 (15 graduates and 23 via qualifying tournament
	23 (15 graduates and 8 via qualifying tournament)
	26 (15 graduates and 11 via qualifying tournament
	(3
	41 (15 graduates and 26 via qualifying tournament
	43 (20 graduates and 23 via qualifying tournament
	43 (20 graduates and 23 via qualifying tournament
2005	42 (21 graduates and 21 via qualifying tournament

\$1 million or more earned on PGA TOUR by Nationwide Tour graduates the

ollowing season:				
\$2,718,766				
\$2,417,685	Zach Johnson (2004)			
\$1,956,565	John Rollins (2002)			
\$1,636,876	Ted Purdy (2004)			
\$1,592,344	Ryan Palmer (2004)			
\$1,553,825	Bo Van Pelt (2004)			
\$1,462,713	Jonathan Byrd (2002)			
\$1,443,363	Joe Ogilvie (2004)			
\$1,313,814	Dennis Paulson (1999)			
\$1,255,314	Notah Begay III (1999)			
\$1,176,434	Vaughn Taylor (2004)			
\$1,073,847	J.J. Henry (2001)			
\$1,007,276	Charles Warren (2005)			



Mark Hensby

Highest finish on the PGA TOUR money list by Nationwide Tour graduates

- the following season: 11th David Duval (1995)
 - 15th Mark Hensby (2004)
 - Zach Johnson (2004) 19th
 - 24th **Tom Lehman** (1992)
 - John Rollins (2002) 25th
 - 27th **Dennis Paulson** (1999)
 - Stewart Cink (1997)

Past Leading Money Winners

- 1990 **Jeff Maggert**, \$108,644 (22 events)
- 1991 **Jerr Maggert**, \$108,644 (22 events) 1991 **Tom Lehman**, \$141,934 (28 events) 1992 **John Flannery**, \$164,115 (28 events) 1993 **Sean Murphy**, \$166,293 (26 events) 1994 **Chris Perry**, \$167,148 (24 events) 1995 **Jerry Kelly**, \$188,878 (28 events) 1996 **Stewart Cink**, \$251,699 (21 events)

- Chris Smith, \$225,201 (17 events)
- 1998 **Bob Burns**, \$178,664 (23 events)

- 1999 **Carl Paulson**, \$223,051 (28 events) 2000 **Spike McRoy**, \$300,638 (28 events) 2001 **Chad Campbell**, \$394,552 (23 events)
- 2002 **Patrick Moore**, \$381,965 (20 events)
- 2003 Zach Johnson, \$494,882 (20 events)
- 2004 Jimmy Walker, \$371,346 (25 events) 2005 Troy Matteson, \$495,009 (27 events)

Three-Victory Promotion to PGA TOUR

- 1997 Chris Smith (Upstate Classic, Dakota Dunes Open, Omaha Classic)
- 2001 **Heath Slocum** (Greater Cleveland Open, Knoxville Open, Omaha Classic)
- 2001 Chad Campbell (Richmond Open, Permian Basin Open, Monterey Peninsula Classic)
- 2001 Pat Bates (Siouxland Open, Shreveport Open, Tour Championship)
- 2002 Patrick Moore (Richmond Open, Lake Erie Charity Classic, Tour Championship)
- 2003 **Tom Carter** (Samsung Canadian PGA Championship, Price Cutter Charity Championship, Alberta Calgary Classic)
- 2005 Jason Gore (National Mining Association Pete Dye Classic, Scholarship America Showdown, Cox Classic)

Single-Tournament Statistical Records (72 Hole Events Only)

Driving Distance				
373.0 yards	Victor Schwamkrug	2003 Omaha Classic		
Driving Accura	ісу			
55 of 56	Tom Scherrer	2005 National Mining Association Pete Dye Classic		
Greens In Regu	ılation			
66 of 72 66 of 72	Chad Campbell Mark Hensby	2001 Permian Basin Open 2003 Chattanooga Classic		
Putts	,	J		
95	Grant Waite	2003 Miccosukee Championship		
Birdies				
31	Craig Lile	2003 Omaha Classic		
Eagles	agles			
5	Chris Smith	1997 Omaha Classic		

Total Driving		
3	Joey Snyder	1998 Greensboro Open
3	Jonathan Byrd	2001 BMW Charity Pro-Am
3	Anthony Rodriguez	2002 Jacob's Creek Open
Longest Drive		
422 yards	Bubba Watson	2004 Gila River Golf Classic
Scrambling		
18 of 18	John Mallinger	2005 Cox Classic
Birdie Conversion		
58.5% (24 of 41)	Kevin Burton	2001 Wichita Open

Three-Victory Promotion to PGA TOUR



1997 Chris Smith (Upstate Classic, Dakota Dunes Open, Omaha Classic)



2001 Heath Slocum (Greater Cleveland Open, Knoxville Open, Omaha Classic)



2001 Chad Campbell (Richmond Open, Permian Basin Open, Monterey Peninsula Classic)



2001 Pat Bates (Siouxland Open, Shreveport Open, Tour Championship)



2002 Patrick Moore (Richmond Open, Lake Erie Charity Classic, Tour Championship)



2003 Tom Carter (Samsung Canadian PGA Championship, Price Cutter Charity Championship, Alberta Calgary Classic)



2005 Jason Gore (National Mining Association Pete Dye Classic, Scholarship America Showdown. Cox Classic)

The Last Time

WINNERS:

Last sponsor's exemption to win:

Kevin Stadler, 2004 Lake Erie Charity Classic (6/27/04)

Last to win back-to-back events:

Jason Gore, 2005 National Mining Association Pete Dye Classic (7/10/05) and Scholarship America Showdown (7/17/05)

Last to win back-to-back starts:

Jason Gore, 2005 Scholarship America Showdown (7/17/05) and Cox Classic

Last open-qualifier to win:

Eric Axley, 2005 The Rex Hospital Open (5/8/05)

Last lefthander to win:

Greg Chalmers, 2005 Albertsons Boise Open (9/25/05)

Last to win first Nationwide Tour start:

Chris Nallen, 2004 Gila River Golf Classic (10/10/04)

Last wire-to-wire winner (no ties):

Chris Nallen, 2004 Gila River Golf Classic (10/10/04)

Last player to win with over-par score:

Roger Salazar, 1991 South Texas Open (3/3/91, 3-over)

Last to win after gaining entry as top-25 qualifier:

Vaughn Taylor, 2003 Knoxville Open (6/29/03)

Last former PGA TOUR champion to win:

Greg Kraft, 2005 Northeast Pennsylvania Classic (6/26/05)

Last player to win using long putter:

Chris Couch, 2005 LaSalle Bank Open (6/12/05)

Last player to win first and last events of season:

Mike Springer, 1990 Bakersfield Open (2/4/90) and El Paso Open (10/21/90)

Last player to win by chipping in from off the green on 72nd hole:

Cliff Kresge, 2002 Virginia Beach Open (5/05/02)

Last player to win by chipping in from off the green in playoff:

John Maginnes, 1998 Dakota Dunes Open (8/2/98)

Last player to make the cut on the number and go on to victory:

Justin Bolli, 2004 Chattanooga Classic (70-75—145, 1-over)

Last player to make a hole-in-one in a tournament and go on to victory:

Chris Nallen, 2004 Gila River Golf Classic (10/10/04)

Last player to make a hole-in-one in final round of a tournament and go on to victory:

David Duval, 1993 Tour Championship (10/17/93)

Last player to make a hole-in-one on a par-4:

Chip Beck, 2003 Omaha Classic (7/7/03), first round, No. 9, 315 yards, driver

TOURNAMENT FINISHES:

Last 36-hole event:

2001 Ozarks Open (72-hole event, two rounds canceled)

Last 54-hole event:

2005 Oregon Classic (72-hole event, fourth round canceled)

Last 52-hole event:

1997 Puget Sound Open (72-hole event, one round canceled and course shortened to 17 holes for first two rounds)

Last Monday finish:

2001 Fort Smith Classic (playoff finished Monday, Jay Delsing def. Jeff Freeman)

Last 36-hole day:

2005 The Rex Hospital Open (third and fourth rounds on Sunday)

Last time tournament canceled:

2005 Miccosukee Championship (Hurricane Wilma)

WEATHER:

Last time two rounds rained out:

2001 Ozarks Open

Last time it hailed during tournament:

1993 Miami Valley Open (second round 5/21/93)

Last time course shortened to less than 18 holes:

1997 Puget Sound Open (17-hole course-flooding made first hole unplayable for first two rounds)

Last time tournament postponed and rescheduled later in season:

2003 Henrico County Open

DOUBLE EAGLES. ACES AND EAGLES:

Last double eagle:

Charley Hoffman, 2005 Albertsons Boise Open (second round, 9/23/05)

Last time two aces same round:

Per-Ulrik Johansson and Chad Collins, 2005 Alberta Classic (first round,

Last time four aces on four different holes in same event:

1999 Utah Classic (aces on Nos. 2, 7, 11 and 15)

Last back-to-back eagles:

Steve LeBrun, 2005 Cox Classic (third round, 8/6/05)

Last time three eagles same round:

Steve LeBrun, 2005 Cox Classic (third round, 8/6/05)

Last time double eagle and eagle same round:

Chad Wilfong, 2005 Preferred Health Systems Wichita Open (fourth round,

Last time hole-in-one, first swing of first tournament of season:

Lan Gooch, 1998 Lakeland Classic (first round, 1/8/98)

PLAYOFFS:

Last one-hole playoff:

2005 Albertsons Boise Open (Greg Chalmers def. Danny Ellis, 9/25/05)

Last two-hole playoff:

2002 Virginia Beach Open (Cliff Kresge def. Arron Oberholser, 5/05/02)

Last three-hole playoff:

2004 Permian Basin Charity Golf Classic (Charley Hoffman def. Jeff Gove and **Craig Lile**, 10/17/04)

Last four-hole playoff:

2005 ING New Zealand PGA Championship (Peter O'Malley def. Steven Bowditch, 2/27/05)

Last five-hole playoff:

2004 BMW Charity Pro-Am at The Cliffs (Ryuji Imada def. Paul Gow, 5/2/04)

2005 Chattanooga Classic (Jason Schultz def. Joe Daley, Jerry Smith and Scott Weatherly, 6/5/05)

Last seven-hole playoff:

2000 Carolina Classic (Mark Hensby def. Manny Zerman, 7/2/00)

Last eight-hole playoff:

2004 Reese's Cup Classic (Ben Bates def. Paul Gow, 7/4/04)

Last nine-hole playoff:

1998 Lehigh Valley Open (Eric Booker def. Notah Begay III, 6/21/98)

Last playoff won with eagle:

2002 Permian Basin Open (**Tag Ridings** def. **Mark Hensby**, 8/25/02)

Last playoff won with birdie:

2005 Albertsons Boise Open (Greg Chalmers def. Danny Ellis, 9/25/05)

Last playoff won with par:

2005 ING New Zealand PGA Championship (Peter O'Malley def. Steven **Bowditch**, 2/27/05)

Last two-man playoff:

2005 Albertsons Boise Open (Ben Bates def. Danny Ellis, 9/25/05)

Last three-man playoff:

2004 Permian Basin Charity Golf Classic (Charley Hoffman def. Jeff Gove and **Craig Lile, 10/17/04)**

Last four-man playoff:

2005 Chattanooga Classic (Jason Schultz def. Joe Daley, Jerry Smith and Scott Weatherly, 6/5/05)

MISCELLANEOUS:

Last bogey-free event (72 holes) by a player:

Heath Slocum, 2001 Dayton Open

Past Players Gaining Exempt PGA Tour Status/How Fared Next Year

	Name Natior	wide Tour	PGA TOUR
1990	Jeff Maggert	\$108,644*	\$240,940#
	Jim McGovern	99,841*	88,869
	Dick Mast	92,841*	17,274
	Mike Springer	82,906*	178,587#
	Ed Humenik	78,753*	124,497#
1991	Tom Lehman	141,934*	579,093#
	Olin Browne	106,406*	84,152
	P.H. Horgan III	84,432*	123,684#
	Jerry Anderson	77,919*	19,312
1002	Frank Conner John Flannery	77,450* 164,115*	74,785
1992	Brian Henninger	128,301*	161,234# 112,811
	Steve Lowery	114,553*	188,287#
	Ted Tryba	105,952*	136,670#
	David Jackson	104,222*	53,563
	Jeff Woodland	102,326	73,367
	Brian Kamm	88,608	183,185#
	Rick Dalpos	78,540	31,585
	Russell Beiersdorf	77,847	111,750
	Jaime Gomez	75,271	77,495
993	Sean Murphy	166,293*	97,597
	Doug Martin	147,003*	81,201
	Stan Utley	144,127*	63,345
	Bob May	132,656*	31,079
	John Morse	122,627*	146,137#
	Tommy Moore	102,004	12,601
	Olin Browne Larry Silveira	100,754	101,580
	Chris DiMarco	93,098 90,687	99,671 216,839#
	Curt Byrum	88,757	137,587
1994	Chris Perry	167,148*	113,632
	Scott Gump	161,035*	184,828#
	Pat Bates	155,469*	48,049
	Jim Carter	142,750*	180,664#
	Skip Kendall	131,067*	93,606
	Bruce Vaughan	129,617	77,561
	Tommy Armour III	126,620	134,407
	David Duval	126,430	881,436#
	Jerry Haas	116,583	78,769
1005	Emlyn Aubrey	113,919	137,020
1995	Jerry Kelly	188,878*	336,748#
	Allen Doyle	176,652*	136,789
	David Toms	174,892*	205,188# 83,632
	Franklin Langham	158,990* 144,419*	
	Stuart Appleby Tom Scherrer	143,404	164,483 136,323
	Chris Smith	143,404	41,112
	Sean Murphy	118,985	86,394
	Hugh Royer III	118,804	183,066#
	Brad Fabel	115,513	228,667#
1996	Stewart Cink ¹	251,699*	809,580#
	Michael Christie	193,971*	204,883#
	Joe Durant	159,386*	240,936#
	David Berganio, Jr	146,047*	118,290
	Brett Quigley	123,763*	172,023
	Dave Rummells	122,778	90,345
	P.H. Horgan III	120,760	226,249#
	Lee Porter	108,030	62,136
	Skip Kendall	107,396	320,800#
1007	Eric Johnson	103,929	92,091
1997	Chris Smith	225,201*	184,933
	Mark Carnevale	184,997	174,470
	Chris DiMarco Steve Flesch	135,513 133,190	260,334#
	Trevor Dodds 1	130,983	777,186# 791,340#
	ווטעטו שטעעט	100,000	, υ ι ,υ ι υπ

Name Nationwide Tour PGA TOUR Barry Cheesman \$120,033 \$310,535# J.L. Lewis 119,829 287,753# Brian Kamm 118,005 87,326 R.W. Eaks 117,665 199,499 Glen Hnatiuk 116,381 148,098 Joe Daley 105,297 42,092 Ben Bates 105,089 260,225# Harrison Frazar 104,023 461,633# Mike Small 102,079 112,336 Bobby Wadkins 101,717 171,854 1998 Bob Burns 178,664* 138,118 Robin Freeman 169,389 62,495 Joe Ogilvie 157,812 287,346 Eric Booker 153,526 320,753# John Maginnes 145,210 426,666# Dennis Paulson 145,210 426,666# Dennis Paulson 142,976 326,893# Woody Austin 140,955 338,045# Mike Sposa 140,139 255,408 Notah Begay III 2
Barry Cheesman \$120,033 \$310,535# J.L. Lewis 119,829 287,753# Brian Kamm 118,005 87,326 R.W. Eaks 117,665 199,499 Glen Hnatiuk 116,381 148,098 Joe Daley 105,297 42,092 Ben Bates 105,089 260,225# Harrison Frazar 104,023 461,633# Mike Small 102,079 112,336 Bobby Wadkins 101,717 171,854 1998 Bob Burns 178,664* 138,118 Robin Freeman 169,389 62,495 Joe Ogilvie 157,812 287,346 Eric Booker 153,526 320,753# John Maginnes 145,210 426,666# Dennis Paulson 145,065 1,313,814# Charles Raulerson 142,976 326,893# Woody Austin 140,955 338,045# Mike Sposa 140,139 255,408 Notah Begay III 2 136,289 1,255,314# Jimmy Green 131,942 152,091 Sean Murphy 130,030 185,299 Emlyn Aubrey 129,967 290,806 Tom Scherrer 129,134 427,849# Doug Dunakey 128,052 298,069 1999 Carl Paulson 223,051* 741,995# Joel Edwards 213,937 638,422# Marco Dawson 201,219 44,290 Mathew Goggin 187,894 414,123# Edward Fryatt 186,356 611,209# Bob Heintz 180,222 127,412 Matt Gogel 180,173 604,199# Glen Hnatiuk 176,085 482,744# Shaun Micheel 173,411 467,431# Ryan Howison 154,815 99,149 Brad Elder 146,263 700,738# Jeff Gove 129,692 153,753 Kelly Gibson 128,134 103,304 Casey Martin 122,742 143,248 Steve Gotsche 118,638 164,203 2000 Spike McRoy 300,638* 401,654 Mark Hensby 291,757 155,629 Tim Clark 288,056 21,750 Briny Baird 271,897 Iripp Isenhour 219,630 299,452
J.L. Lewis 119,829 287,753#
Brian Kamm 118,005 87,326 R.W. Eaks 117,665 199,499 Glen Hnatiuk 116,381 148,098 Joe Daley 105,297 42,092 Ben Bates 105,089 260,225# Harrison Frazar 104,023 461,633# Mike Small 102,079 112,336 Bobby Wadkins 101,717 171,854 1998 Bob Burns 178,664* 138,118 Robin Freeman 169,389 62,495 Joe Ogilvie 157,812 287,346 Eric Booker 153,526 320,753# John Maginnes 145,210 426,666# Dennis Paulson 145,065 1,313,814# Charles Raulerson 142,976 326,893# Woody Austin 140,955 338,045# Mike Sposa 140,139 255,408 Notah Begay III 2 136,289 1,255,314# Jimmy Green 131,942 152,091 Sean Murphy 130,030 185,299 Emlyn Aubrey 129,967 290,806 Tom Scherrer 129,134 427,849# Doug Dunakey 128,052 298,069 1999 Carl Paulson 223,051* 741,995# Joel Edwards 213,937 638,422# Marco Dawson 201,219 44,290 Mathew Goggin 187,894 414,123# Edward Fryatt 186,356 611,209# Bob Heintz 180,222 127,412 Matt Gogel 180,173 604,199# Glen Hnatiuk 176,085 482,744# Shaun Micheel 173,411 467,431# Ryan Howison 154,815 99,149 Brad Elder 146,263 700,738# Jeff Gove 129,692 153,753 Kelly Gibson 128,134 103,304 Casey Martin 122,742 143,248 Steve Gotsche 118,638 164,203 2000 Spike McRoy 300,638* 401,654 Mark Hensby 291,757 155,629 Tim Clark 288,056 21,750 Briny Baird 271,897 812,001# Ian Leggatt 259,724 368,862 Chris Smith 236,541 932,810# Kent Jones 220,081 87,308 Tripp Isenhour 219,630 299,452
Glen Hnatiuk Joe Daley Joe Daley Ben Bates Jo5,297 Harrison Frazar Jo4,023 Mike Small Jo2,079 Bobby Wadkins Joe Ogilvie Toric Booker Dennis Paulson John Maginnes Joe Spike Murphy Joe Murphy Joe Murphy Joe Murphy Joe Murphy Joe Sean Murphy Joe Daley Joe Ogilvie Joe Sean Murphy Joe Sean Murphy Joe Sean Murphy Joe Sean Murphy Joe Bobby Wadkins Joe Ogilvie
Joe Daley
Ben Bates 105,089 260,225# Harrison Frazar 104,023 461,633# Mike Small 102,079 112,336 Bobby Wadkins 101,717 171,854 1998 Bob Burns 178,664* 138,118 Robin Freeman 169,389 62,495 Joe Ogilvie 157,812 287,346 Eric Booker 153,526 320,753# John Maginnes 145,210 426,666# Dennis Paulson 145,065 1,313,814# Charles Raulerson 142,976 326,893# Woody Austin 140,955 338,045# Mike Sposa 140,139 255,408 Notah Begay III 2 136,289 1,255,314# Jimmy Green 131,942 152,091 Sean Murphy 130,030 185,299 Emlyn Aubrey 129,967 290,806 Tom Scherrer 129,134 427,849# Doug Dunakey 128,052 298,069 1999 Carl Paulson 223,051* 741,995# Joel Edwards 213,937 638,422# Marco Dawson 201,219 44,290 Mathew Goggin 187,894 414,123# Edward Fryatt 186,356 611,209# Bob Heintz 180,222 127,412 Matt Gogel 180,173 604,199# Glen Hnatiuk 176,085 482,744# Shaun Micheel 173,411 467,431# Ryan Howison 154,815 99,149 Brad Elder 146,263 700,738# Jeff Gove 129,692 153,753 Kelly Gibson 128,134 103,304 Casey Martin 122,742 143,248 Steve Gotsche 118,638 164,203 Spike McRoy 300,638* 401,654 Mark Hensby 291,757 155,629 Tim Clark 288,056 21,750 Briny Baird 271,897 812,001# lan Leggatt 259,724 368,862 Chris Smith 236,541 932,810# Kent Jones 220,081 87,308 Tripp Isenhour 219,630 299,452
Harrison Frazar Mike Small Bobby Wadkins Bob Bobby Wadkins Bob Wad, Bogoby Bobby
Mike Small 102,079 112,336 Bobby Wadkins 101,717 171,854 1998 Bob Burns 178,664* 138,118 Robin Freeman 169,389 62,495 Joe Ogilvie 157,812 287,346 Eric Booker 153,526 320,753# John Maginnes 145,210 426,666# Dennis Paulson 145,065 1,313,814# Charles Raulerson 142,976 326,893# Woody Austin 140,955 338,045# Mike Sposa 140,139 255,408 Notah Begay III 2 136,289 1,255,314# Jimmy Green 131,942 152,091 Sean Murphy 130,030 185,299 Emlyn Aubrey 129,967 290,806 Tom Scherrer 129,134 427,849# Doug Dunakey 128,052 298,069 1999 Carl Paulson 223,051* 741,995# Joel Edwards 213,937 638,422# Marco Dawson 201,219 44,290 Mathew Goggin 187,894 414,123# Edward Fryatt 186,356 611,209# Bob Heintz 180,222 127,412 Matt Gogel 180,173 604,199# Glen Hnatiuk 176,085 482,744# Shaun Micheel 173,411 467,431# Ryan Howison 154,815 99,149 Brad Elder 146,263 700,738# Jeff Gove 129,692 153,753 Kelly Gibson 128,134 103,304 Casey Martin 122,742 143,248 Steve Gotsche 118,638 164,203 Spike McRoy 300,638* 401,654 Mark Hensby 291,757 155,629 Tim Clark 288,056 21,750 Briny Baird 271,897 812,001# Ian Leggatt 259,724 368,862 Chris Smith 236,541 932,810# Kent Jones 220,081 87,308 Tripp Isenhour 219,630 299,452
Bobby Wadkins 101,717 171,854
1998 Bob Burns 178,664* 138,118 Robin Freeman 169,389 62,495 Joe Ogilvie 157,812 287,346 Eric Booker 153,526 320,753# John Maginnes 145,210 426,666# Dennis Paulson 145,065 1,313,814# Charles Raulerson 142,976 326,893# Woody Austin 140,955 338,045# Mike Sposa 140,139 255,408 Notah Begay III 2 136,289 1,255,314# Jimmy Green 131,942 152,091 Sean Murphy 130,030 185,299 Emlyn Aubrey 129,967 290,806 Tom Scherrer 129,134 427,849# Doug Dunakey 128,052 298,069 1999 Carl Paulson 223,051* 741,995# Joel Edwards 213,937 638,422# Marco Dawson 201,219 44,290 Mathew Goggin 187,894 414,123# Edward Fryatt 186,356 611,209#
Robin Freeman 169,389 62,495 Joe Ogilvie 157,812 287,346 Eric Booker 153,526 320,753# John Maginnes 145,210 426,666# Dennis Paulson 145,065 1,313,814# Charles Raulerson 142,976 326,893# Woody Austin 140,955 338,045# Mike Sposa 140,139 255,408 Notah Begay III 2 136,289 1,255,314# Jimmy Green 131,942 152,091 Sean Murphy 130,030 185,299 Emlyn Aubrey 129,967 290,806 Tom Scherrer 129,134 427,849# Doug Dunakey 128,052 298,069 1999 Carl Paulson 223,051* 741,995# Joel Edwards 213,937 638,422# Marco Dawson 201,219 44,290 Mathew Goggin 187,894 414,123# Edward Fryatt 186,356 611,209# Bob Heintz 180,222 127,412 Matt Gogel 180,173 604,199# Glen Hnatiuk 176,085 482,744# Shaun Micheel 173,411 467,431# Ryan Howison 154,815 99,149 Brad Elder 146,263 700,738# Jeff Gove 129,692 153,753 Kelly Gibson 128,134 103,304 Casey Martin 122,742 143,248 Steve Gotsche 118,638 164,203 Spike McRoy 300,638* 401,654 Mark Hensby 291,757 155,629 Tim Clark 288,056 21,750 Briny Baird 271,897 812,001# lan Leggatt 259,724 368,862 Chris Smith 236,541 932,810# Kent Jones 220,081 87,308 Tripp Isenhour 219,630 299,452
Joe Ogilvie 157,812 287,346 Eric Booker 153,526 320,753# John Maginnes 145,210 426,666# Dennis Paulson 145,065 1,313,814# Charles Raulerson 142,976 326,893# Woody Austin 140,955 338,045# Mike Sposa 140,139 255,408 Notah Begay III 2 136,289 1,255,314# Jimmy Green 131,942 152,091 Sean Murphy 130,030 185,299 Emlyn Aubrey 129,967 290,806 Tom Scherrer 129,134 427,849# Doug Dunakey 128,052 298,069 1999 Carl Paulson 223,051* 741,995# Joel Edwards 213,937 638,422# Marco Dawson 201,219 44,290 Mathew Goggin 187,894 414,123# Edward Fryatt 186,356 611,209# Bob Heintz 180,222 127,412 Matt Gogel 180,173 604,199# Glen Hnatiuk 176,085 482,744# Shaun Micheel 173,411 467,431# Ryan Howison 154,815 99,149 Brad Elder 146,263 700,738# Jeff Gove 129,692 153,753 Kelly Gibson 128,134 103,304 Casey Martin 122,742 143,248 Steve Gotsche 118,638 164,203 2000 Spike McRoy 300,638* 401,654 Mark Hensby 291,757 155,629 Tim Clark 288,056 21,750 Briny Baird 271,897 812,001# Ian Leggatt 259,724 368,862 Chris Smith 236,541 932,810# Kent Jones 220,081 87,308 Tripp Isenhour 219,630 299,452
Eric Booker 153,526 320,753# John Maginnes 145,210 426,666# Dennis Paulson 145,065 1,313,814# Charles Raulerson 142,976 326,893# Woody Austin 140,955 338,045# Mike Sposa 140,139 255,408 Notah Begay III 2 136,289 1,255,314# Jimmy Green 131,942 152,091 Sean Murphy 130,030 185,299 Emlyn Aubrey 129,967 290,806 Tom Scherrer 129,134 427,849# Doug Dunakey 128,052 298,069 1999 Carl Paulson 223,051* 741,995# Joel Edwards 213,937 638,422# Marco Dawson 201,219 44,290 Mathew Goggin 187,894 414,123# Edward Fryatt 186,356 611,209# Bob Heintz 180,222 127,412 Matt Gogel 180,173 604,199# Glen Hnatiuk 176,085 482,744# Shaun Micheel 173,411 467,431# Ryan Howison 154,815 99,149 Brad Elder 146,263 700,738# Jeff Gove 129,692 153,753 Kelly Gibson 128,134 103,304 Casey Martin 122,742 143,248 Steve Gotsche 118,638 164,203 2000 Spike McRoy 300,638* 401,654 Mark Hensby 291,757 155,629 Tim Clark 288,056 21,750 Briny Baird 271,897 812,001# lan Leggatt 259,724 368,862 Chris Smith 236,541 932,810# Kent Jones 220,081 87,308 Tripp Isenhour 219,630 299,452
John Maginnes 145,210 426,666# Dennis Paulson 145,065 1,313,814# Charles Raulerson 142,976 326,893# Woody Austin 140,955 338,045# Mike Sposa 140,139 255,408 Notah Begay III 2 136,289 1,255,314# Jimmy Green 131,942 152,091 Sean Murphy 130,030 185,299 Emlyn Aubrey 129,967 290,806 Tom Scherrer 129,134 427,849# Doug Dunakey 128,052 298,069 1999 Carl Paulson 223,051* 741,995# Joel Edwards 213,937 638,422# Marco Dawson 201,219 44,290 Mathew Goggin 187,894 414,123# Edward Fryatt 186,356 611,209# Bob Heintz 180,222 127,412 Matt Gogel 180,173 604,199# Glen Hnatiuk 176,085 482,744# Shaun Micheel 173,411 467,431# Ryan Howison 154,815 99,149 Brad Elder 146,263 700,738# Jeff Gove 129,692 153,753 Kelly Gibson 128,134 103,304 Casey Martin 122,742 143,248 Steve Gotsche 118,638 164,203 2000 Spike McRoy 300,638* 401,654 Mark Hensby 291,757 155,629 Tim Clark 288,056 21,750 Briny Baird 271,897 812,001# lan Leggatt 259,724 368,862 Chris Smith 236,541 932,810# Kent Jones 220,081 87,308 Tripp Isenhour 219,630 299,452
Dennis Paulson 145,065 1,313,814# Charles Raulerson 142,976 326,893# Woody Austin 140,955 338,045# Mike Sposa 140,139 255,408 Notah Begay III ² 136,289 1,255,314# Jimmy Green 131,942 152,091 Sean Murphy 130,030 185,299 Emlyn Aubrey 129,967 290,806 Tom Scherrer 129,134 427,849# Doug Dunakey 128,052 298,069 1999 Carl Paulson 223,051* 741,995# Joel Edwards 213,937 638,422# Marco Dawson 201,219 44,290 Mathew Goggin 187,894 414,123# Edward Fryatt 186,356 611,209# Bob Heintz 180,222 127,412 Matt Gogel 180,173 604,199# Glen Hnatiuk 176,085 482,744# Shaun Micheel 173,411 467,431# Ryan Howison 154,815 99,149 <td< th=""></td<>
Charles Raulerson 142,976 326,893# Woody Austin 140,955 338,045# Mike Sposa 140,139 255,408 Notah Begay III 2 136,289 1,255,314# Jimmy Green 131,942 152,091 Sean Murphy 130,030 185,299 Emlyn Aubrey 129,967 290,806 Tom Scherrer 129,134 427,849# Doug Dunakey 128,052 298,069 1999 Carl Paulson 223,051* 741,995# Joel Edwards 213,937 638,422# Marco Dawson 201,219 44,290 Mathew Goggin 187,894 414,123# Edward Fryatt 186,356 611,209# Bob Heintz 180,222 127,412 Matt Gogel 180,173 604,199# Glen Hnatiuk 176,085 482,744# Shaun Micheel 173,411 467,431# Ryan Howison 154,815 99,149 Brad Elder 146,263 700,738# Jeff Gove 129,692 153,753 Kelly Gibson 128,134 103,304 Casey Martin 122,742 143,248 Steve Gotsche 118,638 164,203 2000 Spike McRoy 300,638* 401,654 Mark Hensby 291,757 155,629 Tim Clark 288,056 21,750 Briny Baird 271,897 812,001# lan Leggatt 259,724 368,862 Chris Smith 236,541 932,810# Kent Jones 220,081 87,308 Tripp Isenhour 219,630 299,452
Woody Austin 140,955 338,045# Mike Sposa 140,139 255,408 Notah Begay III ² 136,289 1,255,314# Jimmy Green 131,942 152,091 Sean Murphy 130,030 185,299 Emlyn Aubrey 129,967 290,806 Tom Scherrer 129,134 427,849# Doug Dunakey 128,052 298,069 1999 Carl Paulson 223,051* 741,995# Joel Edwards 213,937 638,422# Marco Dawson 201,219 44,290 Mathew Goggin 187,894 414,123# Edward Fryatt 186,356 611,209# Bob Heintz 180,222 127,412 Matt Gogel 180,173 604,199# Glen Hnatiuk 176,085 482,744# Shaun Micheel 173,411 467,431# Ryan Howison 154,815 99,149 Brad Elder 146,263 700,738# Jeff Gove 129,692 153,753 Kelly Gibson </th
Mike Sposa 140,139 255,408 Notah Begay III 2 136,289 1,255,314# Jimmy Green 131,942 152,091 Sean Murphy 130,030 185,299 Emlyn Aubrey 129,967 290,806 Tom Scherrer 129,134 427,849# Doug Dunakey 128,052 298,069 1999 Carl Paulson 223,051* 741,995# Joel Edwards 213,937 638,422# Marco Dawson 201,219 44,290 Mathew Goggin 187,894 414,123# Edward Fryatt 186,356 611,209# Bob Heintz 180,222 127,412 Matt Gogel 180,173 604,199# Glen Hnatiuk 176,085 482,744# Shaun Micheel 173,411 467,431# Ryan Howison 154,815 99,149 Brad Elder 146,263 700,738# Jeff Gove 129,692 153,753 Kelly Gibson 128,134 103,304 Casey Martin 122,742 143,248 Steve Gotsche 118,638 164,203 2000 Spike McRoy 300,638* 401,654 Mark Hensby 291,757 155,629 Tim Clark 288,056 21,750 Briny Baird 271,897 812,001# Ian Leggatt 259,724 368,862 Chris Smith 236,541 932,810# Kent Jones 220,081 87,308 Tripp Isenhour 219,630 299,452
Notah Begay III 2 136,289 1,255,314# Jimmy Green 131,942 152,091 Sean Murphy 130,030 185,299 Emlyn Aubrey 129,967 290,806 Tom Scherrer 129,134 427,849# Doug Dunakey 128,052 298,069 1999 Carl Paulson 223,051* 741,995# Joel Edwards 213,937 638,422# Marco Dawson 201,219 44,290 Mathew Goggin 187,894 414,123# Edward Fryatt 186,356 611,209# Bob Heintz 180,222 127,412 Matt Gogel 180,173 604,199# Glen Hnatiuk 176,085 482,744# Shaun Micheel 173,411 467,431# Ryan Howison 154,815 99,149 Brad Elder 146,263 700,738# Jeff Gove 129,692 153,753 Kelly Gibson 128,134 103,304 Casey Martin 122,742 143,248 Steve Gotsche 118,638 164,203 2000 Spike McRoy 300,638* 401,654 Mark Hensby 291,757 155,629 Tim Clark 288,056 21,750 Briny Baird 271,897 812,001# lan Leggatt 259,724 368,862 Chris Smith 236,541 932,810# Kent Jones 220,081 87,308 Tripp Isenhour 219,630 299,452
Jimmy Green 131,942 152,091 Sean Murphy 130,030 185,299 Emlyn Aubrey 129,967 290,806 Tom Scherrer 129,134 427,849# Doug Dunakey 128,052 298,069 1999 Carl Paulson 223,051* 741,995# Joel Edwards 213,937 638,422# Marco Dawson 201,219 44,290 Mathew Goggin 187,894 414,123# Edward Fryatt 186,356 611,209# Bob Heintz 180,222 127,412 Matt Gogel 180,173 604,199# Glen Hnatiuk 176,085 482,744# Shaun Micheel 173,411 467,431# Ryan Howison 154,815 99,149 Brad Elder 146,263 700,738# Jeff Gove 129,692 153,753 Kelly Gibson 128,134 103,304 Casey Martin 122,742 143,248 Steve Gotsche 118,638 164,203 2000 Spike McRoy 300,638* 401,654 Mark Hensby 291,757 155,629 Tim Clark 288,056 21,750 Briny Baird 271,897 812,001# Ian Leggatt 259,724 368,862 Chris Smith 236,541 932,810# Kent Jones 220,081 87,308 Tripp Isenhour 219,630 299,452
Sean Murphy 130,030 185,299 Emlyn Aubrey 129,967 290,806 Tom Scherrer 129,134 427,849# Doug Dunakey 128,052 298,069 1999 Carl Paulson 223,051* 741,995# Joel Edwards 213,937 638,422# Marco Dawson 201,219 44,290 Mathew Goggin 187,894 414,123# Edward Fryatt 186,356 611,209# Bob Heintz 180,222 127,412 Matt Gogel 180,173 604,199# Glen Hnatiuk 176,085 482,744# Shaun Micheel 173,411 467,431# Ryan Howison 154,815 99,149 Brad Elder 146,263 700,738# Jeff Gove 129,692 153,753 Kelly Gibson 128,134 103,304 Casey Martin 122,742 143,248 Steve Gotsche 118,638 164,203 2000 Spike McRoy 300,638* 401,654 <
Emlyn Aubrey 129,967 290,806 Tom Scherrer 129,134 427,849# Doug Dunakey 128,052 298,069 1999 Carl Paulson 223,051* 741,995# Joel Edwards 213,937 638,422# Marco Dawson 201,219 44,290 Mathew Goggin 187,894 414,123# Edward Fryatt 186,356 611,209# Bob Heintz 180,222 127,412 Matt Gogel 180,173 604,199# Glen Hnatiuk 176,085 482,744# Shaun Micheel 173,411 467,431# Ryan Howison 154,815 99,149 Brad Elder 146,263 700,738# Jeff Gove 129,692 153,753 Kelly Gibson 128,134 103,304 Casey Martin 122,742 143,248 Steve Gotsche 118,638 164,203 Spike McRoy 300,638* 401,654 Mark Hensby 291,757 155,629 Tim Clark 288,056 21,750 Briny Baird 271,897 812,001# lan Leggatt 259,724 368,862 Chris Smith 236,541 932,810# Kent Jones 220,081 87,308 Tripp Isenhour 219,630 299,452
Doug Dunakey 128,052 298,069 1999 Carl Paulson 223,051* 741,995# Joel Edwards 213,937 638,422# Marco Dawson 201,219 44,290 Mathew Goggin 187,894 414,123# Edward Fryatt 186,356 611,209# Bob Heintz 180,222 127,412 Matt Gogel 180,173 604,199# Glen Hnatiuk 176,085 482,744# Shaun Micheel 173,411 467,431# Ryan Howison 154,815 99,149 Brad Elder 146,263 700,738# Jeff Gove 129,692 153,753 Kelly Gibson 128,134 103,304 Casey Martin 122,742 143,248 Steve Gotsche 118,638 164,203 2000 Spike McRoy 300,638* 401,654 Mark Hensby 291,757 155,629 Tim Clark 288,056 21,750 Briny Baird 271,897 812,001# Ian Leggatt
1999 Carl Paulson 223,051* 741,995# Joel Edwards 213,937 638,422# Marco Dawson 201,219 44,290 Mathew Goggin 187,894 414,123# Edward Fryatt 186,356 611,209# Bob Heintz 180,222 127,412 Matt Gogel 180,173 604,199# Glen Hnatiuk 176,085 482,744# Shaun Micheel 173,411 467,431# Ryan Howison 154,815 99,149 Brad Elder 146,263 700,738# Jeff Gove 129,692 153,753 Kelly Gibson 128,134 103,304 Casey Martin 122,742 143,248 Steve Gotsche 118,638 164,203 2000 Spike McRoy 300,638* 401,654 Mark Hensby 291,757 155,629 Tim Clark 288,056 21,750 Briny Baird 271,897 812,001# Ian Leggatt 259,724 368,862 Chris Smith
Joel Edwards 213,937 638,422# Marco Dawson 201,219 44,290 Mathew Goggin 187,894 414,123# Edward Fryatt 186,356 611,209# Bob Heintz 180,222 127,412 Matt Gogel 180,173 604,199# Glen Hnatiuk 176,085 482,744# Shaun Micheel 173,411 467,431# Ryan Howison 154,815 99,149 Brad Elder 146,263 700,738# Jeff Gove 129,692 153,753 Kelly Gibson 128,134 103,304 Casey Martin 122,742 143,248 Steve Gotsche 118,638 164,203 2000 Spike McRoy 300,638* 401,654 Mark Hensby 291,757 155,629 Tim Clark 288,056 21,750 Briny Baird 271,897 812,001# lan Leggatt 259,724 368,862 Chris Smith 236,541 932,810# Kent Jones 220,081 87,308 Tripp Isenhour 219,630 299,452
Marco Dawson Mathew Goggin 201,219 187,894 44,290 414,123# 414,123# 414,123# 414,123# 414,123# 414,123# 414,129# 816,356 412,094 611,209# 816,356 Bob Heintz 180,222 127,412 Matt Gogel 180,173 604,199# 842,744# 842,744# 842,744# 843,411 467,431# 87,431# 87,431 467,431# 89,149 Brad Elder 146,263 700,738# 700,738# 700,738# 700,738# 700,738# 700,738# 700,638 103,304 743,248 743,248 743,248 743,248 743,248 744,203 2000 Spike McRoy Mark Hensby 300,638* 291,757 401,654 75,629 71m Clark Briny Baird 271,897 271,897 812,001# 812,001# 1an Leggatt 259,724 368,862 259,724 368,862 368,862 37,308 37,308 37,308 37,308 Tripp Isenhour 219,630 299,452
Mathew Goggin 187,894 414,123# Edward Fryatt 186,356 611,209# Bob Heintz 180,222 127,412 Matt Gogel 180,173 604,199# Glen Hnatiuk 176,085 482,744# Shaun Micheel 173,411 467,431# Ryan Howison 154,815 99,149 Brad Elder 146,263 700,738# Jeff Gove 129,692 153,753 Kelly Gibson 128,134 103,304 Casey Martin 122,742 143,248 Steve Gotsche 118,638 164,203 2000 Spike McRoy 300,638* 401,654 Mark Hensby 291,757 155,629 Tim Clark 288,056 21,750 Briny Baird 271,897 812,001# Ian Leggatt 259,724 368,862 Chris Smith 236,541 932,810# Kent Jones 220,081 87,308 Tripp Isenhour 219,630 299,452
Edward Fryatt 186,356 611,209# Bob Heintz 180,222 127,412 Matt Gogel 180,173 604,199# Glen Hnatiuk 176,085 482,744# Shaun Micheel 173,411 467,431# Ryan Howison 154,815 99,149 Brad Elder 146,263 700,738# Jeff Gove 129,692 153,753 Kelly Gibson 128,134 103,304 Casey Martin 122,742 143,248 Steve Gotsche 118,638 164,203 2000 Spike McRoy 300,638* 401,654 Mark Hensby 291,757 155,629 Tim Clark 288,056 21,750 Briny Baird 271,897 812,001# lan Leggatt 259,724 368,862 Chris Smith 236,541 932,810# Kent Jones 220,081 87,308 Tripp Isenhour 219,630 299,452
Bob Heintz 180,222 127,412 Matt Gogel 180,173 604,199# Glen Hnatiuk 176,085 482,744# Shaun Micheel 173,411 467,431# Ryan Howison 154,815 99,149 Brad Elder 146,263 700,738# Jeff Gove 129,692 153,753 Kelly Gibson 128,134 103,304 Casey Martin 122,742 143,248 Steve Gotsche 118,638 164,203 2000 Spike McRoy 300,638* 401,654 Mark Hensby 291,757 155,629 Tim Clark 288,056 21,750 Briny Baird 271,897 812,001# lan Leggatt 259,724 368,862 Chris Smith 236,541 932,810# Kent Jones 220,081 87,308 Tripp Isenhour 219,630 299,452
Matt Gogel 180,173 604,199# Glen Hnatiuk 176,085 482,744# Shaun Micheel 173,411 467,431# Ryan Howison 154,815 99,149 Brad Elder 146,263 700,738# Jeff Gove 129,692 153,753 Kelly Gibson 128,134 103,304 Casey Martin 122,742 143,248 Steve Gotsche 118,638 164,203 2000 Spike McRoy 300,638* 401,654 Mark Hensby 291,757 155,629 Tim Clark 288,056 21,750 Briny Baird 271,897 812,001# Ian Leggatt 259,724 368,862 Chris Smith 236,541 932,810# Kent Jones 220,081 87,308 Tripp Isenhour 219,630 299,452
Glen Hnatiuk 176,085 482,744# Shaun Micheel 173,411 467,431# Ryan Howison 154,815 99,149 Brad Elder 146,263 700,738# Jeff Gove 129,692 153,753 Kelly Gibson 128,134 103,304 Casey Martin 122,742 143,248 Steve Gotsche 118,638 164,203 2000 Spike McRoy 300,638* 401,654 Mark Hensby 291,757 155,629 Tim Clark 288,056 21,750 Briny Baird 271,897 812,001# lan Leggatt 259,724 368,862 Chris Smith 236,541 932,810# Kent Jones 220,081 87,308 Tripp Isenhour 219,630 299,452
Shaun Micheel 173,411 467,431# Ryan Howison 154,815 99,149 Brad Elder 146,263 700,738# Jeff Gove 129,692 153,753 Kelly Gibson 128,134 103,304 Casey Martin 122,742 143,248 Steve Gotsche 118,638 164,203 2000 Spike McRoy 300,638* 401,654 Mark Hensby 291,757 155,629 Tim Clark 288,056 21,750 Briny Baird 271,897 812,001# Ian Leggatt 259,724 368,862 Chris Smith 236,541 932,810# Kent Jones 220,081 87,308 Tripp Isenhour 219,630 299,452
Ryan Howison 154,815 99,149 Brad Elder 146,263 700,738# Jeff Gove 129,692 153,753 Kelly Gibson 128,134 103,304 Casey Martin 122,742 143,248 Steve Gotsche 118,638 164,203 2000 Spike McRoy 300,638* 401,654 Mark Hensby 291,757 155,629 Tim Clark 288,056 21,750 Briny Baird 271,897 812,001# Ian Leggatt 259,724 368,862 Chris Smith 236,541 932,810# Kent Jones 220,081 87,308 Tripp Isenhour 219,630 299,452
Brad Elder 146,263 700,738# Jeff Gove 129,692 153,753 Kelly Gibson 128,134 103,304 Casey Martin 122,742 143,248 Steve Gotsche 118,638 164,203 2000 Spike McRoy 300,638* 401,654 Mark Hensby 291,757 155,629 Tim Clark 288,056 21,750 Briny Baird 271,897 812,001# lan Leggatt 259,724 368,862 Chris Smith 236,541 932,810# Kent Jones 220,081 87,308 Tripp Isenhour 219,630 299,452
Jeff Gove 129,692 153,753 Kelly Gibson 128,134 103,304 Casey Martin 122,742 143,248 Steve Gotsche 118,638 164,203 2000 Spike McRoy 300,638* 401,654 Mark Hensby 291,757 155,629 Tim Clark 288,056 21,750 Briny Baird 271,897 812,001# lan Leggatt 259,724 368,862 Chris Smith 236,541 932,810# Kent Jones 220,081 87,308 Tripp Isenhour 219,630 299,452
Casey Martin 122,742 143,248 Steve Gotsche 118,638 164,203 2000 Spike McRoy 300,638* 401,654 Mark Hensby 291,757 155,629 Tim Clark 288,056 21,750 Briny Baird 271,897 812,001# lan Leggatt 259,724 368,862 Chris Smith 236,541 932,810# Kent Jones 220,081 87,308 Tripp Isenhour 219,630 299,452
Steve Gotsche 118,638 164,203 2000 Spike McRoy 300,638* 401,654 Mark Hensby 291,757 155,629 Tim Clark 288,056 21,750 Briny Baird 271,897 812,001# Ian Leggatt 259,724 368,862 Chris Smith 236,541 932,810# Kent Jones 220,081 87,308 Tripp Isenhour 219,630 299,452
2000 Spike McRoy 300,638* 401,654 Mark Hensby 291,757 155,629 Tim Clark 288,056 21,750 Briny Baird 271,897 812,001# Ian Leggatt 259,724 368,862 Chris Smith 236,541 932,810# Kent Jones 220,081 87,308 Tripp Isenhour 219,630 299,452
Mark Hensby 291,757 155,629 Tim Clark 288,056 21,750 Briny Baird 271,897 812,001# Ian Leggatt 259,724 368,862 Chris Smith 236,541 932,810# Kent Jones 220,081 87,308 Tripp Isenhour 219,630 299,452
Tim Clark 288,056 21,750 Briny Baird 271,897 812,001# lan Leggatt 259,724 368,862 Chris Smith 236,541 932,810# Kent Jones 220,081 87,308 Tripp Isenhour 219,630 299,452
Briny Baird 271,897 812,001# Ian Leggatt 259,724 368,862 Chris Smith 236,541 932,810# Kent Jones 220,081 87,308 Tripp Isenhour 219,630 299,452
lan Leggatt 259,724 368,862 Chris Smith 236,541 932,810# Kent Jones 220,081 87,308 Tripp Isenhour 219,630 299,452
Chris Smith 236,541 932,810# Kent Jones 220,081 87,308 Tripp Isenhour 219,630 299,452
Kent Jones 220,081 87,308 Tripp Isenhour 219,630 299,452
Tripp Isenhour 219,630 299,452
John Riegger 200,904 342,221
David Berganio, Jr. 196,512 685,082#
Jeff Gallagher 193,811 20,984
J.J. Henry 192,287 1,073,847#
Kelly Grunewald 192,225 59,244
Jeff Hart 178,489 219,386
2001 Chad Campbell 394,552* 825,474#
Pat Bates 352,261* 537,284#
Heath Slocum 339,670* 864,615#
Rod Pampling 306,573 776,903#
Deane Pappas 271,169 494,404
John Rollins 1 242,841 1,956,565#
Tim Petrovic 239,010 797,206# Jonathan Byrd 1 222,244 1,462,713#
Jeff Gove 198,812 271,652
Brendan Pappas 188,152 83,519

	Name Nation	wide Tour	PGA TOUR
	Bo Van Pelt	\$175,947	\$139,357
	Matt Peterson	169,947	266,543
	Richard Zokol	167,192	53,437
	Jason Hill	166,899	150,860
	Michael Long	161,665	157,723
2002	Patrick Moore	381,965*	19,411^
2002	Arron Oberholser	319,883	619,865#
	Doug Barron	248,175	224,589
	Steven Alker	247,008	261,359
	Cliff Kresge	245,265	734,667#
	Jason Gore	241,940	208,801
	Todd Fischer	234,777	621,398#
	Marco Dawson	227,590	601,729#
	Darron Stiles	222,845	346,694
	Aaron Baddeley	216,536	989,168#
	Jason Buha	204,938	72,833
	Patrick Sheehan	201,231	618,019#
	Gavin Coles	189,745	55,350
	Tag Ridings	187,494	31,275^
	Todd Barranger	186,666	158,700
2003	Zach Johnson ¹	494,882*	2,417,685#
	Joe Ogilvie	392,337	1,443,363#
	Tom Carter	360,990	395,780
	Chris Couch	342,874	100,283
	Bo Van Pelt	289,248	1,553,825#
	Ryan Palmer ¹	286,066	1,592,344#
	Mark Hensby 1	276,519	2,718,766#
	Tripp Isenhour	262,646	90,699
	Jason Bohn	255,191	567,930
	Jason Dufner	237,637	317,770
	Vaughn Taylor 1	223,988	1,176,434#
	Blaine McCallister	- / -	162,700
	Andre Stolz 1	218,867	808,373#
	Guy Boros	210,461	130,783
	Ted Purdy	206,584	1,636,876#
	D. J. Brigman	195,941	356,943
	Lucas Glover	193,989	557,454
	David Morland IV	190,284	164,435
	Craig Bowden	180,238	494,568
	Tommy Tolles	79,963	151,852
2004	Jimmy Walker	371,346 *	155,850 ^
	D.A. Points	332,815	400,540
	Ryuji Imada	313,185	650,221 #
	Franklin Langham	312,896	380,436
	Nick Watney	301,988	605,369
	Brendan Jones	292,715	498,817
	James Driscoll	281,161	849,891 #
	Charles Warren	275,138	1,007,276 #
	Justin Bolli	273,387	207,400
	Brett Wetterich	253,637	576,029
	Paul Gow	247,218	324,459
	Bradley Hughes	233,968	76,819
	Kevin Stadler	228,001	367,775
	Euan Walters	213,554	46,365
	Darron Stiles	212,894	499,827
	Hunter Haas	212,034	
			371,925
	Scott Gutschewski	,	485,487
	Chris Anderson	203,794	270,347
	Michael Long	199,943	180,418
	Gavin Coles	198,683	359,523
* = ful	ly-exempt position		

^{* =} fully-exempt position

^{# =} retained card via money list

[^] limited playing appearances due to injury

^{1 =} one win

^{2 =} two wins

Individual Playoff Records

ALARCON, Rafael, (0-1)

1995: Lost to Stuart Appleby, Monterrey Open.

ALKER, Steve. (1-0)

2002: Defeated Mike Heinen, Louisiana Open.

ANDERSON, Chris (0-2)

1992: Lost to Russell Beiersdorf, Fort Wayne Open.

2004: Defeated Brendan Jones, Jason Buha and Paul Gow, SAS Carolina Classic.

1991: Lost to Bob Friend, Fort Wayne Open; defeated Fran Quinn, Texarkana Open

APPLEBY, Stuart (1-1)

1995: Defeated Rafael Alarcon, Monterrey Open; lost to Mike Schuchart, Ozarks

ARMOUR III, Tommy, (1-0)

1994: Defeated Scott Gump and Tom Scherrer, Cleveland Open.

AUSTIN, Woody, (0-1)

1998: Lost to Stiles Mitchell, Permian Basin Open.

BARLOW, Jeff, (0-1)

1998: Lost to Stiles Mitchell, Permian Basin Open.

BATEMAN, Ahmad, (0-1)

2000: Lost to David Berganio, Jr., Omaha Classic.

BATEMAN, Brian, (0-1)

1998: Lost to Matt Gogel, Tri-Cities Open.

BATES, Ben (2-0)

1997: Defeated Jeff Brehaut, Carl Paulson and Chris Smith, Wichita Open. 2004: Defeated Paul Gow, Reese's Cup Classic.

BATES, Pat, (0-2)

1994: Lost to Omar Uresti, Shreveport Open. 2000: Lost to Pat Perez, Ozarks

BAUGH, Beau, (0-1)

1991: Lost to Jeff Coston, Shreveport Open.

BEGAY, Notah III, (0-1)

1998: Lost to Eric Booker, Lehigh Valley Open.

BEIERSDORF, Russell, (2-0)

1991: Defeated Rich Parker, Boise Open. 1992: Defeated Chris Anderson, Fort Wayne Open.

BERGANIO, David, Jr., (1-0)

2000: Defeated Ahmad Bateman, Omaha Classic.

BERTSCH, Shane (0-2)

2004: Lost to Hunter Haas, Knoxville Open. 2005: lost to Joe Daley, Preferred Health Systems Wichita Open.

BOHN. Jason. (0-2)

2003: Lost to Tom Carter, Samsung Canadian PGA Championship; lost to Chris Couch, Oregon Classic.

BOLDT, Rob, (0-1)

1991: Lost to John Flannery, Reno Open.

BOLLI, Justin (0-1)

2004: Lost to Hunter Haas, Knoxville Open.

BOOKER, Eric, (1-0)

1998: Defeated Notah Begay III, Lehigh Valley Open.

BOROS, Guy, (0-1)

1993: Lost to Doug Martin, South Texas Open.

BOWDITCH, Steven, (0-1)

2005: Lost to Peter O'Malley, ING New Zealand PGA Championship

BREHAUT, Jeff, (0-1)

1997: Lost to Ben Bates, Wichita Open.

BRIGGS, Danny, (0-1)

1994: Lost to Rick Pearson, Central Georgia Open.

BROWNE, Olin, (0-1)

1990: Lost to Jeff Cook, Greater Ozarks Open.

BRUCKNER, Greg, (1-0)

1992: Defeated Ed Kirby, New England Classic.

BUHA, Jason (0-1)

2004: Lost to Chris Anderson, SAS Carolina Classic.

BURNS, Bob, (0-1)

1992: Lost to Brian Henninger, South Texas Open.

BYRUM, Curt, (1-1)

1993: Lost to Sean Murphy, Utah Classic. 1999: Defeated Stan Utley, South Florida Classic.

CARON, Jason, (0-1)

2001: Lost to Ben Crane, Gila River Golf Classic.

CARTER, Jim, (0-2)

1993: Lost to Sean Murphy, Utah Classic. 1994: Lost to Sonny Skinner, Dominion

CARTER, Tom, (1-0)

2003: Defeated Jason Bohn, Samsung Canadian PGA Championship.

CHALMERS, Greg, (1-0)

2005: Defeated Danny Ellis, Albertsons Boise Open.

CINK, Stewart, (1-1)

1996: Lost to Larry Silveira, San Jose Open; defeated R.W. Eaks, Ozarks Open.

CLAAR, Brian, (0-1)

2002: Lost to Cliff Kresge, Hershey Open.

CLARK, Michael, (0-1)

1997: Lost to Kevin Johnson, Puget Sound Open.

CLEMENTS. Lennie. (1-0)

1992: Defeated Tommy Tolles and Ted Tryba, Greater Ozarks Open.

COMPTON, Erik (0-1)

2004: Lost to Bradley Hughes, Preferred Health Systems Wichita Open.

CONLEY, Tim, (1-0)

1996: Defeated Javier Sanchez, Gateway Classic.

CONNER, Frank, (1-0)

1991: Defeated Tom Lehman, Tulsa Open.

COOK, Jeff, (1-0)

1990: Defeated Olin Browne, Greater Ozarks Open.

COOPER, Carl, (0-1)

1990: Lost to Jeff Maggert, Buffalo Open.

COSTON, Jeff, (1-1)

1991: Defeated Beau Baugh, Shreveport Open. 1992: Lost to Steve Lowery, Tulsa Open.

COUCH, Chris, (1-0)

2003: Defeated Jason Bohn, Oregon Classic.

COWAN, P.J., (1-0)

1996: Defeated P.H. Horgan III, Tallahassee Open.

CRANE, Ben, (1-0)

2001: Defeated Jason Caron and Bo Van Pelt, Gila River Golf Classic.

DALEY, Jess, (0-1)

2003: Lost to James Oh, Mark Christopher Charity Classic.

DALEY, Joe, (1-0)

2005: Defeated Shane Bertsch, Preferred Health Systems Wichita Open.

DALY, John, (0-1)

1990: Lost to Ted Tryba, Gateway Open.

DAWSON, Marco, (0-1)

1999: Lost to Bob Heintz, Tour Championship.

DELSING, Jay, (1-0)

2001: Defeated Jeff Freeman, Fort Smith Classic.

DENNIS, Clark, (1-0)

1993: Defeated Jim Furyk and Sonny Skinner, Bakersfield Open.

DIMARCO, Chris, (0-1)

1993: Lost to Ron Streck, Yuma Open.

DOYLE, Allen, (2-0)

1995: Defeated Franklin Langham, Mississippi Gulf Coast Classic; defeated John Maginnes, Tour Championship.

DRISCOLL, James (1-0)

2004: Lost to D.A. Points, Northeast Pennsylvania Classic.

EAKS, R.W., (0-1)

1996: Lost to Stewart Cink, Ozarks Open.

ELLIOTT, Bobby, (0-1)

1996: Lost to Larry Silveira, San Jose Open.

ELLIOTT, John, (1-0)

1994: Defeated Chris Perry, Mississippi Gulf Coast Classic.

ELLIS, Danny, (0-1)

2005: Lost to Greg Chalmers, Albertsons Boise Open.

FERGUS, Keith, (1-0)

1994: Defeated Bill Murchison, Boise Open.

Individual Playoff Records (cont.)

FLANNERY, John, (1-0)

1991: Defeated Tom Lehman, Rob Boldt and Esteban Toledo, Reno Open.

FLEISHER, Bruce, (0-1)

1990: Lost to Ted Tryba, Gateway Open.

FORD, Steve, (0-1)

2002: Lost to Cliff Kresge, Hershey Open.

FREEMAN, Jeff, (0-1)

2001: Lost to Jay Delsing, Fort Smith Classic.

FREEMAN, Robin, (2-0)

1998: Defeated Ryan Howison, Knoxville Open, defeated Tom Scherrer and Sean Murphy, San Jose Open.

FRIEND, Bob, (1-1)

1991: Defeated Jerry Anderson and Dennis Trixler, Fort Wayne Open. 1993: Lost to Jim Furyk, Mississippi Gulf Coast Classic.

FRYATT, Edward, (0-1)

1999: Lost to Ryan Howison, Ozarks Open,

FURYK, Jim, (1-1)

1993: Defeated Bob Friend, Mississippi Gulf Coast Classic; lost to Clark Dennis, Bakersfield Open.

GARDNER, Buddy, (0-1)

1995: Lost to Jerry Kelly, Alabama Classic.

GARWOOD, Doug, (0-1)

2002: Lost to Andy Miller, State Farm Open.

GOGEL, Matt, (3-0)

1998: Defeated Jay Williamson, Omaha Classic; defeated Brian Bateman, Tri-Cities Open. 1999: Defeated Casey Martin, Cleveland Open.

GOGGIN, Mathew (0-1)

2004: Lost to Kevin Stadler, Scholarship America Showdown.

GORE, Jason (1-0)

2005: Defeated Roger Tambellini, Cox Classic.

GOVE, Jeff (1-2)

1995: Defeated Franlin Langham, Tri-Cities Open. 1996: Lost to Jimmy Green, Buffalo Open. 2004: Lost to Charley Hoffman, Permian Basin Charity Golf Classic. **GOW. Paul** (0-3)

2004: Lost to Ryuji Imada, BMW Charity Pro-Am at The Cliffs; lost to Chris Anderson, SAS Carolina Classic; lost to Ben Bates, Reese's Cup Classic.

GREEN, Jimmy, (1-0)

1996: Defeated Jeff Gove, Buffalo Open.

GUMP, Scott, (0-1)

1994: Lost to Tommy Armour III, Cleveland Open.

HAAS, Hunter (1-1)

2004: Defeated Justin Bolli and Shane Bertsch, Knoxville Open; lost to Bradley Hughes, Preferred Health Systems Wichita Open.

HARRINGTON, Scott (0-1)

2004: Lost to Bradley Hughes, Preferred Health Systems Wichita Open.

HASKINS, Steve, (0-1)

2003: Lost to Zach Johnson, Rheem Classic.

HEINEN, Mike, (0-2)

2000: Lost to Pat Perez, Ozarks Open. 2002: Lost to Steven Alker, Louisiana Open **HEINTZ, Bob**, (1-0)

1999: Defeated Marco Dawson, Tour Championship.

HENNINGER, Brian, (1-0)

1992: Defeated Bob Burns, South Texas Open.

HENSBY, Mark, (2-1)

2000: Defeated Manny Zerman, Carolina Classic. 2002: Lost to Tag Ridings, Permian Basin Open. 2003: Defeated Zach Johnson, Henrico County Open.

HNATIUK, Glen, (2-1)

1995: Lost to Chris Smith, Gateway Classic; defeated Franklin Langham and Harry Rudolph, Utah Classic. 1996: Defeated Craig Perks, Carolina Classic.

HOFFMAN, Charley (1-0)

2004: Defeated Jeff Gove and Craig Lile, Permian Basin Charity Golf Classic

HORGAN, P.H. III (1-2)

1991: Defeated Mike Miles, Macon Open. 1995: Lost to Mike Schuchart, Ozarks Open. 1996: Lost to P.J. Cowan, Tallahassee Open.

HOWISON, Ryan, (1-3)

1998: Lost to Robin Freeman, Knoxville Open; lost to John Maginnes, Dakota Dunes Open. 1999: Lost to Fran Quinn, Dakota Dunes Open; defeated Edward Fryatt, Ozarks Open.

HUGHES, Bradley (1-0)

2004: Defeated Erik Compton, Scott Harrington and Hunter Haas, Preferred Health Systems Wichita Open.

IMADA, Ryuji (1-0)

2004: Defeated Paul Gow, BMW Charity Pro-Am at The Cliffs.

JACKSON, David, (0-1)

1992: Lost to Rick Todd, Dakota Dunes Open.

JOHNSON, Kevin, (1-0)

1997: Defeated Michael Clark and Steve Jurgensen, Puget Sound Open.

JOHNSON, Zach, (1-1)

2003: Defeated Steve Haskins, Rheem Classic; lost to Mark Hensby, Henrico County Open.

JONES, Brendan (0-1)

2004: Lost to Chris Anderson, SAS Carolina Classic.

JURGENSEN, Steve, (0-1)

1997: Lost to Kevin Johnson, Puget Sound Open.

KANADA, Craig, (0-1)

1999: Lost to Fran Quinn, Dakota Dunes Open.

KELLY, Jerry, (1-0)

1995: Defeated Buddy Gardner, Alabama Classic.

KIRBY, Ed. (0-1)

1992: Lost to Greg Bruckner, New England Classic.

KRESGE, Cliff, (2-0)

2002: Defeated Arron Oberholser, Virginia Beach Open; defeated Joel Kribel, Steve Ford, Brian Claar, Hershey Open.

LADEHOFF, Greg, (0-2)

1990: Lost to Jeff Maggert, Knoxville Open; lost to Jeff Maggert, Buffalo Open.

LANGHAM, Franklin, (1-3)

1993: Defeated Doug Martin, Permian Basin Open. 1995: Lost to Allen Doyle, Mississippi Gulf Coast Classic; lost to Glen Hnatiuk, Utah Open; lost to Jeff Gove, Tri-Cities Open.

LEGGATT, Ian, (1-0)

2000: Defeated Chris Smith, Dayton Open.

LEHMAN, Tom. (2-2)

1991: Defeated Tim Straub and John Wilson, Gulf Coast Classic: defeated Ray Pearce, South Carolina Classic; lost to Frank Conner, Tulsa Open; lost to John Flannery, Reno Open.

LILE, Craig (1-0)

2004: Lost to Charley Hoffman, Permian Basin Charity Golf Classic.

LOWERY, Steve, (1-0)

1992: Defeated Jeff Coston, Tulsa Open.

MAGEE, Chad, (0-1)

1996: Lost to Gary Webb, Dakota Dunes Open.

MAGGERT, Jeff, (2-1)

1990: Defeated Greg Ladehoff, Knoxville Open; lost to Dicky Thompson, Elizabethtown Open; defeated Greg Ladehoff and Carl Cooper, Buffalo Open.

MAGINNES, John, (1-1)

1995: Lost to Allen Doyle, Tour Championship. 1998: Defeated Ryan Howison and Sean Murphy, Dakota Dunes Open.

MARTIN, Casey, (0-1)

1999: Lost to Matt Gogel, Cleveland Open.

MARTIN, Doug, (1-1)

1993: Defeated Guy Boros, South Texas Open; lost to Franklin Langham, Permian Basin Open.

MAST, Dick, (1-0)

1990: Defeated Rick Pearson, Gulf Coast Classic.

MAY, Bob, (0-1)

1992: Lost to Jeff Woodland, Wichita Charity Classic.

MCGOVERN, Jim, (1-0)

1990: Defeated David Toms, Lake City Classic.

MILES, Mike, (0-1)

1991: Lost to P.H. Horgan III, Macon Open.

MILLER, Andv. (1-0)

2002: Defeated Dave Stockton, Jr., John Restino, Doug Garwood, State Farm Open.

MITCHELL, Stiles. (1-0)

1998: Defeated Woody Austin and Jeff Barlow, Permian Basin Open.

Individual Playoff Records (cont.)

MOORE, Tommy, (0-1)

1993: Lost to Sean Murphy, Utah Classic.

MURCHISON, Bill. (0-2)

1994: Lost to Rick Pearson, Central Georgia Open; lost to Keith Fergus, Boise Open.

MURPHY, Sean, (1-2)

1993: Defeated Tommy Moore, Curt Byrum and Jim Carter, Utah Classic. 1998: Lost to John Maginnes, Dakota Dunes Open; lost to Robin Freeman, San Jose Open.

OBERHOLSER, Arron, (0-1)

2002: Lost to Cliff Kresge, Virginia Beach Open.

OGILVIE, Joe, (0-1)

2003: Lost to Vaughn Taylor, Knoxville Open.

OH, James, (1-0)

2003: Defeated Jess Daley, Mark Christopher Charity Classic.

O'MALLEY, Peter, (1-0)

2005: Defeated Steven Bowditch, ING New Zealand PGA Championship.

PAMPLING, Rod, (0-2)

2001: Lost to John Rollins, Hershey Open; lost to D.A. Points, Inland Empire Open

PARKER, Rich, (0-1)

1991: Lost to Russell Beiersdorf, Boise Open.

PAULSON, Carl, (0-1)

1997: Lost to Ben Bates, Wichita Open.

PAULSON, Dennis, (1-0)

1998: Defeated Brent Schwarzrock, Huntsville Open.

PEARCE, Ray, (0-1)

1991: Lost to Tom Lehman, South Carolina Classic.

PEARSON, Rick, (1-0)

1994: Defeated Bill Murchison, Danny Briggs and Charlie Rymer, Central Georgia

PEREZ, Pat, (1-0)

2000: Defeated Mike Heinen and Pat Bates, Ozarks Open.

PERKS, Craig, (0-1)

1996: Lost to Glen Hnatiuk, Carolina Classic.

PERRY, Chris, (0-1)

1994: Lost to John Elliott, Mississippi Gulf Coast Classic.

PFISTER, E.J., (0-1)

1995: Lost to David Toms, Wichita Open.

POINTS, D.A. (2-0)

2001: Defeated Rod Pampling and Mark Wurtz, Inland Empire Open; 2004: Defeated James Driscoll, Northeast Pennsylvania Classic.

PURDY, Ted, (1-0)

2003: Defeated Chris Tidland, First Tee Arkansas Classic.

QUINN, Fran. (1-1)

1991: Lost to Jerry Anderson, Texarkana Open. 1999: Defeated Ryan Howison and Craig Kanada, Dakota Dunes Open.

RESTINO, John, (0-1)

2002: Lost to Andy Miller, State Farm Open.

RIDINGS, Tag, (1-0)

2002: Defeated Mark Hensby, Permian Basin Open.

ROLLINS, John, (1-0)

2001: Defeated Rod Pampling, Hershey Open.

ROYER, Hugh III, (1-0)

1995: Defeated Tom Scherrer, Dominion Open.

RUDOLPH, Harry, (0-1)

1995: Lost to Glen Hnatiuk, Utah Classic.

RUNGE, Steve, (1-0)

2000: Defeated Chris Smith, Richmond Open.

RYMER, Charlie, (0-1)

1994: Lost to Rick Pearson, Central Georgia Open.

SANCHEZ, Javier, (0-1)

1996: Lost to Tim Conley, Gateway Classic.

SCHERRER, Tom, (1-4)

1994: Lost to Tommy Armour III, Cleveland Open, 1995: Defeated Mike Sposa, Knoxville Open; lost to David Toms, Greater Greenville Classic; lost to Hugh Royer III, Dominion Open. 1998: Lost to Robin Freeman, San Jose Open.

SCHUCHART, Mike. (1-0):

1995: Defeated P.H. Horgan III and Stuart Appleby, Ozarks Open.

SCHULTZ, Jason, (1-0):

2005: Defeated Joe Daley, Jerry Smith and Scott Weatherly, Chattanooga Classic

SCHWARZROCK, Brent, (0-1)

1998: Lost to Dennis Paulson, Huntsville Open.

SILVEIRA, Larry, (1-1)

1995: Lost to Karl Zoller, Cleveland Open. 1996: Defeated Stewart Cink and Bobby Elliott, San Jose Open.

SKINNER, Sonny, (1-1)

1993: Lost to Clark Dennis, Bakersfield Open. 1994: Defeated Jim Carter, Dominion Open.

SMITH, Chris, (1-3)

1995: Defeated Glen Hnatiuk, Gateway Classic. 1997: Lost to Ben Bates, Wichita Open. 2000: Lost to Steve Runge, Richmond Open; lost to lan Leggatt, Dayton

SMITH, Jerry, (0-1)

2005: Lost to Jason Schultz, Chattanooga Classic.

SPOSA, Mike, (0-1)

2002: Lost to Andy Miller, State Farm Open.

STADLER, Kevin (2-0)

2004: Defeated Bubba Watson and Michael Long, Lake Erie Charity Classic. defeated Kyle Thompson, Chris Tidland and Mathew Goggin, Scholarship America Showdown.

STOCKTON, Dave Jr., (0-1)

1995: Lost to Tom Scherrer, Knoxville Open.

STRAUB, Tim, (0-1)

1991: Lost to Tom Lehman, Gulf Coast Classic.

STRECK, Ron, (1-0)

1993: Defeated Chris DiMarco, Yuma Open.

TAMBELLINI, Roger, (0-1)

2005: Lost to Jason Gore, Cox Classic.

TAYLOR, Vaughn, (1-0)

2003: Defeated Joe Ogilvie, Knoxville Open.

THOMPSON, Kyle (0-1)

2004: Lost to Kevin Stadler, Scholarship America Showdown.

TIDLAND, Chris, (0-2)

2003: Lost to Ted Purdy, First Tee Arkansas Classic. 2004: Lost to Kevin Stadler, Scholarship America Showdown.

TODD, Rick, (1-0)

1992: Defeated David Jackson, Dakota Dunes Open.

TOLEDO, Esteban, (0-1)

1991: Lost to John Flannery, Reno Open.

TOLLES, Tommy, (0-1)

1992: Lost to Lennie Clements, Greater Ozarks Open.

TOMS, David, (2-1)

1990: Lost to Jim McGovern, Lake City Classic. 1995: Defeated Tom Scherrer, Greater Greenville Classic; defeated E.J. Pfister, Wichita Open.

THOMPSON, Dicky, (1-0)

1990: Defeated Jeff Maggert, Elizabethtown Open.

TRIXLER, Dennis, (0-1)

1991: Lost to Bob Friend, Fort Wayne Open.

TRYBA, Ted, (1-1)

1990: Defeated John Daly and Bruce Fleisher, Gateway Open. 1992: Lost to Lennie Clements, Greater Ozarks Open.

UTLEY, Stan, (0-1)

1999: Lost to Curt Byrum, South Florida Classic.

URESTI, Omar, (1-0)

1994: Defeated Pat Bates, Shreveport Open.

VAN PELT, Bo, (0-1)

2001: Lost to Ben Crane, Gila River Golf Classic.

VEAZEY, Vance, (1-0)

1998: Defeated John Wilson, Shreveport Open.

WEATHERLY, Scott, (0-1)

2005: Lost to Jason Schultz, Chattanooga Classic.

WEBB, Gary, (1-0)

1996: Defeated Chad Magee, Dakota Dunes Open.

Individual Playoff Records (cont.)

WILLIAMSON, Jay, (0-1)

1998: Lost to Matt Gogel, Omaha Classic.

WILSON, John, (0-2)

1991: Lost to Tom Lehman, Mississippi Gulf Coast Classic. 1998: Lost to Vance Veazey, 1998 Shreveport Open.

WOODLAND, Jeff, (1-0)

1992: Defeated Bob May, Wichita Charity Classic.

WURTZ, Mark, (0-1)

2001: Lost to D.A. Points, Inland Empire Open.

ZERMAN, Manny, (0-1)

2000: Lost to Mark Hensby, Carolina Classic.

ZOLLER, Karl, (1-0)

1995: Defeated Larry Silveira, Cleveland Open.

Current Tournament Playoff Records

ING New Zealand PGA Championship

2005 Peter O'Malley def. Steven Bowditch with a par on the fourth playoff hole.

Chitimacha Louisiana Open presented by Dynamic Industries

2002 Steven Alker def. Mike Heinen with a par on the second playoff hole.

Rheem Classic presented by Times Record

- 2001 Jay Delsing def. Jeff Freeman with a par on the fourth playoff hole.
- 2003 Zach Johnson def. Steve Haskins with a par on the first playoff hole.

BMW Charity Pro-Am at The Cliffs

- 1995 David Toms def. Tom Scherrer with a birdie on the first playoff hole.
- 2004 Ryuji Imada def. Paul Gow with a birdie on the fifth playoff hole.

Henrico County Open presented by Saxon Capital, Inc.

- 1994 Sonny Skinner def. Jim Carter with a birdie on the first playoff hole.
- 1995 Hugh Royer III def. Tom Scherrer with a birdie on the first playoff hole.
- 2000 Steve Runge def. Chris Smith with a birdie on the first playoff hole.
- 2003 Mark Hensby def. Zach Johnson with a birdie on the first playoff hole.

The Rex Hospital Open

- 1996 Glen Hnatiuk def. Craig Perks with a par on the first playoff hole.
- 2000 Mark Hensby def. Manny Zerman with a par on the seventh playoff hole.
- 2004 Chris Anderson def. Brendan Jones, Jason Buha and Paul Gow with a par on the eighth playoff hole.

Chattanooga Classic

2005 Jason Schultz def. Joe Daley, Jerry Smith and Scott Weatherly with a birdie on the sixth playoff hole.

Knoxville Open presented by Food City

- 1990 Jeff Maggert def. Greg Ladehoff with an eagle on the first playoff hole.
- 1995 Tom Scherrer def. Mike Sposa with a birdie on the first playoff hole.
- 1998 Robin Freeman def. Ryan Howison with a birdie on the third playoff hole.
- 2003 Vaughn Taylor def. Joe Ogilvie with a birdie on the first playoff hole.
- 2004 Hunter Haas def. Justin Bolli and Shane Bertsch with a birdie on the first playoff hole.

Northeast Pennsylvania Classic

2004 D. A. Points def. James Driscoll with a par on the first playoff hole.

Lake Erie Charity Classic at Peek'n Peak Resort

2004 Kevin Stadler def. Bubba Watson and Michael Long with a par on the fourth playoff hole.

Scholarship America Showdown

2004 Kevin Stadler def. Kyle Thompson, Chris Tidland and Mathew Goggin with a birdie on the third playoff hole.

Preferred Health Systems Wichita Open

- 1992 Jeff Woodland def. Bob May with a birdie on the sixth playoff hole.
- 1995 David Toms def. E. J. Pfister with an eagle on the second playoff hole.
- 1997 Ben Bates def. Carl Paulson, Jeff Brehaut and Chris Smith with a birdie on the first playoff hole.
- 2004 Bradley Hughes def. Erik Compton, Scott Harrington and Hunter Haas with a birdie on the first playoff hole.
- 2005 Joe Daley def. Shane Bertsch with a birdie on the first playoff hole.

Cox Classic presented by Chevrolet

- 1998 Matt Gogel def. Jay Williamson with a par on the fourth playoff hole.
- 2000 David Berganio, Jr. def. Ahmad Bateman with a par on the second playoff
- 2005 Jason Gore def. Roger Tambellini with a birdie on the second playoff hole.

Price Cutter Charity Championship

- 1990 Jeff Cook def. Olin Browne with a birdie on the first playoff hole.
- 1992 Lennie Clements def. Tommy Tolles and Ted Tryba with a birdie on the first play off hole.
- 1995 Mike Schuchart def. Stuart Appleby and P. H. Horgan III with a birdie on the second playoff hole.
- 1996 Stewart Cink def. R. W. Eaks with a birdie on the third playoff hole.
- 1999 Ryan Howison def. Edward Fryatt with a par on the first playoff hole.
- 2000 Pat Perez def. Pat Bates and Mike Heinen with a birdie on the first playoff

Virginia Beach Open

2002 Cliff Kresge def. Arron Oberholser with an eagle on the second playoff hole.

Oregon Classic presented by Kendall Automotive Group

2003 Chris Couch def. Jason Bohn with a birdie on the first playoff hole.

Albertsons Boise Open presented by First Health

- 1991 Russsell Beiersdorf def. Rich Parker with a par on the third playoff hole.
- 1994 Keith Fergus def. Bill Murchison with a par on the second playoff hole.
- 2005 Greg Chalmers def. Danny Ellis with a birdie on the first playoff hole.

Mark Christopher Charity Classic

- 2001 D. A. Points def. Rod Pampling and Mark Wurtz with a birdie on the third playoff hole.
- 2002 Andy Miller def. Doug Garwood, John Restino and Dave Stockton, Jr. with a birdie on the first playoff hole.
- 2003 James Oh def. Jess Daley with a birdie on the third playoff hole.

Permian Basin Charity Golf Classic

- 1993 Franklin Langham def. Doug Martin with a birdie on the first playoff hole
- 1998 Stiles Mitchell def. Woody Austin and Jeff Barlow with a par on the first
- Tag Ridings def. Mark Hensby with an eagle on the first playoff hole.
- 2004 Charley Hoffman def. Jeff Gove and Craig Lile with a birdie on the third playoff hole.

Nationwide Tour Championship at the Houstonian

- 1995 Allen Doyle def. John Maginnes with a par on the first playoff hole.
- 1999 Bob Heintz def. Marco Dawson with a birdie on the first playoff hole.

5-13

Low 9:

- 1990 29 (5-under), Beau Baugh, Amarillo Open; (6-under), Roger Rowland, Mike Miles, Yuma Open; Dick Mast, Fort Wayne Open; (7-under), Mike Springer, JC Anderson, Dakota Dunes Open
- 1991 28 (8-under), **Jeff Woodland**, Dakota Dunes Open; **Tom Lehman**, Reno
- 29 (7-under), Rick Dalpos, Cleveland Open; (6-under), John Ross, Mississippi Gulf Coast Classic; Tommy Tolles, Knoxville Open
- 1993 28 (8-under), Tommy Tolles, Utah Classic
- 29 (7-under), Skip Kendall, Pensacola Classic; Bruce Vaughan, Cleveland Open; Barry Fabyan, Dominion Open
- 29 (7-under), Bobby Collins, Gary Rusnak, Texarkana Open; Stan Utley, Louisiana Open; Stan Utley, Miami Valley Open; (6-under), Stu Ingraham, Philadelphia Classic
- 1996 29 (7-under), **Joe Durant**, Shreveport Open; **Deane Pappas**, Knoxville Open; **Chad Campbell**, Permian Basin Open; **Matthew Lane**, Colorado Classic
- 1997 29 (7-under). **Brian Kamm**. Monterrey Open: **Mike Springer**. Dominion Open: Ron Philo, Miami Valley Open; Clark Dennis, St. Louis Golf Classic; Jim Estes, Wichita Open; Matt Peterson, Omaha Classic; J.L. Lewis, Colorado Classic; Dan Pelczarski, Boise Open; Mark Wurtz, Shreveport Open
- 27 (9-under), **Notah Begay III**, Dominion Open; **Doug Dunakey**, Miami
- 28 (8-under), Joey Snyder III, Omaha Classic
- 2000 28 (7-under), Chris Zambri, Boise Open
- 28 (8-under), David Lebeck, Louisiana Open; (7-under), Jay Hobby, Charity Pro-Am
- 2002 28 (8-under), **Doug Barron**, LaSalle Bank Open
- 2003 28 (7-under), **Tripp Isenhour**, Albertsons Boise Open
- 28 (7-under), Franklin Langham, Rheem Classic; Mike Springer, LaSalle Bank Open
- 2005 28 (8-under), Stephen Gangluff, Chattanooga Classic; Peter Tomasulo, Alberta Classic; (7-under), Jason Gore, Cox Classic, second round; Jason Gore, Cox Classic, fourth round

Low 18:

- 1990 62 (9-under), **Roger Rowland**, Yuma Open; **Jim McGovern**, Fort Wayne Open; (10-under), Kim Young, Dakota Dunes Open
- 60 (12-under), **Jeff Woodland**, Dakota Dunes Open
- 1992 62 (10-under), Rick Dalpos, Cleveland Open; (9-under), Tommy Tolles, Knoxville Open
- 1993 61 (11-under), **Sean Murphy**, Central Georgia Open
- 61 (10-under), Craig Kanada, Miami Valley Open; J.P. Hayes, Boise Open; Woody Austin, Boise Open
- 1995 61 (11-under), **John Connelly**, Ozarks Open
- 1996 62 (10-under), **J.P. Hayes**, Wichita Open; (9-under), **Tom Pernice**, Miami Valley Open; Matthew Lane, Colorado Classic; Stewart Cink, Boise Open
- 60 (11-under), Clark Dennis, St. Louis Golf Classic
- 59 (13-under), Notah Begay III, Dominion Open; (11-under), Doug **Dunakey**, Miami Valley Open
- 62 (10-under), Mike Grob, Lakeland Classic; Michael Clark, Dayton Open; Joel Edwards, Omaha Classic; Dicky Thompson, Permian Basin Open
- 2000 62 (10-under), **Guy Boros**, **Todd Barranger**, Permian Basin Open
- 2001 60 (10-under), Jeff Freeman, Fort Smith Classic; 61 (11-under), David **Lebeck**, Louisiana Open; (9-under), **Pete Morgan**, Fort Smith Classic
- 2002 61 (11-under), **Mike Heinen**, Louisiana Open; **Todd Barranger**, BMW Charity Pro-Am; (10-under), David Branshaw, Jason Gore, D. A. Points, Gila River Golf Classic
- 2003 60 (12-under), Craig Lile, Omaha Classic
- 2004 60 (12-under), **Tyler Williamson**, Price Cutter Charity Championship; Chris Nallen, Gila River Golf Classic
- 2005 59 (12-under), Jason Gore, Cox Classic

Low First 18:

- 1990 62 (9-under), Roger Rowland, Yuma Open; Jim McGovern, Fort Wayne Open
- 1991 61 (11-under), Eric Hoos, Wichita Charity Classic

- 1992 63 (9-under), **Tommy Tolles**, Texarkana Open; (8-under), **John Flannery**, Roger Gunn and Fred Wadsworth, Yuma Open
- 62 (10-under), **David Duval**, Wichita Open: **Mike Heinen**, Bakersfield Open; (9-under), Mike Foster, New Mexico Charity Classic
- 1994 62 (9-under), Ron Philo, Pensacola Classic
- 1995 61 (11-under), **John Connelly**, Ozarks Open
- 1996 62 (9-under), **J.P. Hayes**, Wichita Open
- 1997 61 (11-under), Pat Bates, Cleveland Open
- 1998 60 (11-under), **Jimmy Green**, Carolina Classic
- 62 (10-under), Joel Edwards, Omaha Classic; Dicky Thompson, Permian Basin Open
- 2000 63 (9-under), Mark Hensby, Utah Classic; (8-under), Chris Zambri, Boise Open; (7-under), Chris Starkjohann, Charles Howell (a), Greensboro Open
- 61 (11-under), David Lebeck, Louisiana Open; 62 (10-under), Steve Haskins, Inland Empire Open
- 2002 62 (10-under), Jason Buha, Arkansas Classic
- 2003 62 (10-under). **Brett Wetterich**. Chitimacha Louisiana Open: **Ken Duke**. Chitimacha Louisiana Open
- 2004 60 (12-under), Chris Nallen, Gila River Golf Classic
- 2005 62 (9-under), **Deane Pappas**, Preferred Health Systems Wichita Open

Low First 36:

- 127 (17-under), **Kim Young**, Dakota Dunes Open
 - 127 (17-under), Eric Hoos, Wichita Charity Classic
- 130 (14-under), Russell Beiersdorf, Fort Wayne Open; (12-under), Tommy 1992 Tolles, Knoxville Open
- 1993 128 (14-under). **Tim Conlev**. Knoxville Open
- 1994 130 (14-under), Keith Fergus, Panama City Beach Classic
- 130 (14-under), John Connelly, Ozarks Open 1995
- 129 (15-under), Michael Christie, Colorado Classic
- 127 (15-under), **Trevor Dodds**, Miami Valley Open
- 1998 127 (17-under), **Emlyn Aubrey**, Wichita Open
- 1999 129 (15-under), Edward Fryatt, Ozarks Open
- 128 (16-under), **Kevin Johnson**, Permian Basin Open
- 127 (17-under), David Sutherland, Utah Classic
- 2002 125 (17-under), **Jason Gore**, Gila River Golf Classic
- 127 (17-under), **Wes Short**, Chitimacha Louisiana Open
- 2004 126 (18-under), Chris Nallen, Gila River Golf Classic
- 2005 126 (14-under), Steve LeBrun, Scholarship America Showdown

Low 54 (First Three Rounds Only):

- 1990 197 (16-under), Dick Mast, Fort Wayne Open; (17-under), Kim Young, Dakota Dunes Open
- 196 (20-under), Jeff Woodland, Dakota Dunes Open; (17-under), P.H. Horgan III, Yuma Open
- 197 (19-under), Perry Moss, Texarkana Open 1992
- 194 (19-under), **Tim Conley**, Knoxville Open
- 199 (17-under), Mike Brisky, Texarkana Open; Omar Uresti, Shreveport Open
- 197 (17-under), Jeff Barlow, Central Georgia Open; E.J. Pfister, Wichita Open
- 1996 198 (18-under), **Sean Murphy**, Louisiana Open
- 1997 192 (21-under). Chris Smith. Omaha Classic
- 195 (15-under), **Doug Dunakey**, Miami Valley Open; **Mark Hensby**, Fort 1998 Smith Classic
- 196 (14-under), Gary Webb, Fort Smith Classic
- 195 (15-under), Jay Hobby, Greensboro Open
- 193 (20-under), **Ben Crane**, Gila River Golf Classic
- 2002 190 (23-under), David Branshaw, Gila River Golf Classic
- 194 (22-under), Brett Wetterich, Chitimacha Louisiana Open
- 193 (23-under), Daniel Chopra, Henrico County Open; Chris Nallen, Gila River Golf Classic
- 2005 194 (19-under), Scott Petersen, Cox Classic

Low 72:

1992 272 (16-under), Rick Dalpos, Pensacola Open; John Flannery, South Carolina Classic

1993	261 (23-under),	Tim	Conley,	Kno	wille ()pen
1001	000 (00 1)	8.611	D : 1			0

1994	266 (22-under), Mike Brisky , Texarkana Open; (18-under), Tommy
	Armour III. Miami Valley Open

1995 266 (22-under), Michael Christie, Carolina Classic

265 (23-under), Michael Christie, Greater Greenville Classic

258 (26-under), Chris Smith, Omaha Classic 1997

1998 260 (20-under), Mark Hensby, Fort Smith Classic

264 (24-under), Mathew Goggin, Omaha Classic; (16-under), Gary Webb, 1999 Fort Smith Classic

263 (25-under), Ben Crane, Wichita Open; (17-under), Kent Jones, Greensboro Open

261 (23-under), Ben Crane, Bo Van Pelt, Jason Caron, Gila River Golf Classic

262 (22-under), David Branshaw, Gila River Golf Classic 2002

262 (26-under), Bo Van Pelt, Omaha Classic

258 (30-under), Daniel Chopra, Henrico County Open

261 (23-under), **Jason Gore**, Cox Classic; **Roger Tambellini**, Cox Classic

Highest Winning Score:

1990	215 (1-under)	Brandel	Chamblee	New	England Classic	

219 (3-over), Roger Salazar, South Texas Open

213 (3-under), Steve Lowery, Tulsa Open; 277 (11-under), John Flannery, Quicksilver Open

208 (8-under), Mike Schuchart, Panama City Beach Classic; 287 (1-under), 1993 Doug Martin, South Texas Open

279 (9-under), Brad Fabel, Gateway Classic; 277 (7-under), Mike Schuchart, Tour Championship

1995 283 (1-under), Allen Doyle, Tour Championship

1996

273 (7-under), Brett Quigley, Philadelphia Classic; 281 (7-under), Stewart Cink, Tour Championship

1997 284 (4-under), Ahmad Bateman, Carolina Classic

283 (5-under), **Bob Burns**, Tour Championship 1998

283 (5-under), **Bob Heintz**, Shreveport Open, Tour Championship

285 (3-under), **Richard Johnson**, Monterey Peninsula Classic

284 (4-under), Pat Bates, Tour Championship

283 (5-under), Roland Thatcher, Bank of America Monterey Peninsula Classic

279 (5-under), Joe Ogilvie, Jacob's Creek Open

282 (6-under), Gavin Coles, New Zealand PGA Championship; Charley 2004 Hoffman, Permin Basin Charity Golf Classic

277 (11-under), **Steven Bowditch**, Jacob's Creek Open Championship; Kim Felton, Knoxville Open

Largest Winning Margin:

1990 3 strokes, Dick Mast, Fort Wayne Open

1991 5 strokes, Gary McCord, Gateway Open; Ricky Smallridge,

Elizabethtown Open

7 strokes, Jon Christian, Connecticut Open

1993 7 strokes, **Tim Conley**, Knoxville Open

1994 7 strokes, **Mike Brisky**, Texarkana Open

1995 5 strokes, **Bill Murchison**, Tallahassee Open

1996 6 strokes, **Phil Tataurangi**, Tri-Cities Open

1997 11 strokes, Chris Smith, Omaha Classic

1998 5 strokes, **John Wilson**, Louisiana Open

6 strokes, Carl Paulson, Utah Classic

2000 6 strokes, Tim Clark, Boise Open

2001 6 strokes, **Heath Slocum**, Knoxville Open

2002 5 strokes, **Peter O'Malley**, Holden Clearwater Classic

2003 6 strokes, **Roger Tambellini**, Albertsons Boise Open

2004 8 strokes, Chris Nallen, Gila River Golf Classic

2005 5 strokes, **Steven Bowditch**, Jacob's Creek Open Championship

Low Start by a Winner:

- 1990 62 (10-under), Kim Young, Dakota Dunes Open
- 61 (11-under), Eric Hoos, Wichita Charity Classic
- 64 (8-under), Sean Murphy, Louisiana Open; Brian Henninger, Macon Open; Russell Beiersdorf, Greater Greenville Classic, Fort Wayne Open

- 1993 62 (10-under), David Duval, Wichita Open
- 65 (7-under), Skip Kendall, Inland Empire Open; Omar Uresti, Shreveport Open; Skip Kendall, Carolina Classic
- 64 (7-under), Clarence Rose, Pensacola Classic; Brad Fabel, Shreveport Open
- 64 (7-under), J.P. Hayes, Tri-Cities Open; (6-under), Brett Quigley, Philadelphia Classic; 66 (6-under), Greg Twiggs, Cleveland Open; Stewart Cink, Tour Championship
- 62 (10-under), Joe Daley, Louisiana Open
- 1998 62 (10-under), **John Maginnes**, Dakota Dunes Open
- 1999 64 (8-under), David Berganio, Permian Basin Open
- 64 (8-under), **Kevin Johnson**, Permian Basin Open; **Andrew Morse**, Utah Classic; (7-under), Mark Hensby, Carolina Classic
- 63 (8-under), Ben Crane, Gila River Golf Classic; 64 (8-under), Heath **Slocum**, Greater Cleveland Open; (8-under), **Todd Barranger**, Dayton Open; (8-under), Heath Slocum, Knoxville Open; (8-under), Chad Campbell, Permian Basin Open
- 63 (9-under), Patrick Sheehan, Price Cutter Charity Championship
- 62 (10-under), Brett Wetterich, Chitimacha Louisiana Open
- 60 (12-under), Chris Nallen, Gila River Golf Classic
- 2005 64 (8-under), David McKenzie, Gila River Golf Classic

High Start by a Winner:

- 74 (2-over), Brad Bell, South Texas Open
- 1991 75 (3-over), Frank Conner, Tulsa Open
- 73 (1-over), Greg Bruckner, New England Classic 1992
- 74 (2-over), **Sonny Skinner**, Shreveport Open
- 74 (2-over), Pat Bates, Dakota Dunes Open
- 72 (even), Bill Murchison, Tallahassee Open; Matt Peterson, Central Georgia Open; Karl Zoller, Cleveland Open; Allen Doyle, Tour Championship; 71 (even.) Stan Utley, Miami Valley Open
- 73 (1-over), Tim Loustalot, Shreveport Open
- 1997 71 (1-under), Jeff Brehaut, Mississippi Gulf Coast Classic; (even), Pat Bates, Colorado Classic
- 76 (4-over), **Vance Veazey**, Shreveport Open
- 1999 73 (3-over), Dick Mast, New Mexico Classic; (2-over), Curt Byrum, South Florida Classic
- 2000 75 (3-over), Richard Johnson, Monterey Peninsula Classic
- 71 (1-under), Guy Boros, Tri-Cities Open; (1-under), Pat Bates, Tour Championship
- 71 (1-under), Gavin Coles, Jacob's Creek Open; Patrick Moore, Lake Erie Charity Classic; Darron Stiles, Knoxville Open; Marco Dawson, LaSalle Bank Open; Arron Oberholser, Utah Classic
- 72 (even), Michael Long, Virginia Beach Open
- 75 (3-over), **Daniel Chopra**, First Tee Arkansas Classic
- 73 (2-over), Andrew Johnson, Cleveland Open; Peter Tomasulo, Alberta Classic

Low Finish by a Winner:

- 63 (9-under). Jim McGovern, Lake City Classic
- 1991 60 (12-under), Jeff Woodland, Dakota Dunes Open
- 1992 63 (8-under), **Brian Henninger**, Knoxville Open
- 64 (7-under), **Tommy Moore**, Boise Open
- 64 (7-under), Keith Fergus, Boise Open
- 62 (10-under), **Stan Utley**, Louisiana Open
- 63 (9-under), Michael Christie, Greater Greenville Classic
- 1997 64 (7-under), Todd Gleaton, St. Louis Golf Classic
- 1998 63 (7-under), Chris Starkjohann, St. Louis Golf Classic
- 63 (7-under), Dick Mast, New Mexico Classic 1999
- 2000 64 (6-under), **Kent Jones**, Greensboro Open
- 64 (7-under), Chris Couch, Florida Classic; 65 (7-under), Todd Barranger, Dayton Open, 65 (7-under), Steve Haskins, Ozarks Open; 65 (7-under), Guy Boros, Tri-Cities Open; 65 (5-under), Jay Delsing, Fort Smith Classic
- 64 (8-under), Steven Alker, Louisiana Open; (7-under), Gary Hallberg, Northeast Pennsylvania Classic
- 62 (10-under), Bo Van Pelt, Omaha Classic

2004 63 (9-under), Jeff Quinney, Oregon Classic 2005 60 (10-under), Chris Couch, Rheem Classic

High Finish by a Winner:

- 75 (3-over), **Dicky Thompson**, Baton Rouge Open
- 1991 79 (7-over), **Roger Salazar**, South Texas Open
- 73 (1-over), Brian Henninger, South Texas Open; Steve Lowery, Tulsa Open
- 71 (1-under), Doug Martin, South Texas Open; Sean Murphy, Central Georgia Open; Dave Stockton, Jr., Connecticut Open
- 73 (2-over), **Mike Schuchart**, Tour Championship
- 1995 71 (1-under), Allen Doyle, Tour Championship
- 1996 74 (2-over), **P.J. Cowan**, Tallahassee Open
- 1997 73 (1-over), **Mark Wurtz**, Shreveport Open; **Steve Flesch**, Tour Championship
- 1998 76 (4-over), **Michael Allen**, Greater Austin Open
- 75 (3-over), **Kelly Gibson**, Oregon Classic
- 73 (1-over), J.J. Henry, Knoxville Open; Darron Stiles, Tri-Cities Open
- 2001 72 (even), David Sutherland, Utah Classic; 71 (1-under)
- 2002 74 (2-over), Roland Thatcher, Bank of America Monterey Peninsula Classic; 73 (2-over), **Jason Gore**, Albertsons Boise Open
- 2003 72 (1-over), Joe Ogilvie, Jacob's Creek Open; (even), Scott Gutschewski, Monterey Peninsula Classic
- 74 (2-over), Kevin Stadler, Lake Erie Charity Classic; 73 (2-over), Ben Bates, The Reese's Cup Classic
- 71 (1-under), **Steven Bowditch**, Jacob's Creek Open Championship; Esteban Toledo, Lake Erie Charity Classic; Jon Mills, Canadian PGA Championship; David Branshaw, Nationwide Tour Championship; (1over), Rick Price, Xerox Classic

Low Final 36 Holes:

- 1990 133 (11-under), Jim McGovern, Lake City Classic
- 1991 129 (13-under), **P.H. Horgan III**, Yuma Open
- 1992 129 (12-under), **Jon Christian**, Connecticut Open
- 1993 130 (12-under), **Ron Streck**, Yuma Open; **Dave Stockton, Jr.**, Hawkeye Open
- 131 (11-under), Tommy Armour III, Miami Valley Open; 132 (12-under), Skip Kendall, Inland Empire Open; Barry Fabyan, Dominion Open
- 1995 128 (16-under), Stan Utley, Louisiana Open
- 1996 130 (14-under), Craig Kanada, Wichita Open; Michael Christie, Utah Classic
- 1997 129 (15-under), Harrison Frazar, Permian Basin Open; 128 (14-under), Todd Gleaton, Clark Dennis, St. Louis Golf Classic
- 127 (13-under), Chris Starkjohann, St. Louis Golf Classic; Mark Hensby, Fort Smith Classic
- 1999 129 (11-under), Matt Peterson and Shaun Micheel, Fort Smith Classic
- 130 (14-under), Vance Veazey, Wichita Open; Jason Gore, New Mexico
- 2001 125 (15-under), Jeff Freeman, Fort Smith Classic; 129 (15-under), Bo Van Pelt, Dayton Open; (13-under), Chad Campbell, Richmond Open; (13under), Jason Caron, D. A. Points, Gila River Golf Classic
- 128 (14-under), **Arron Oberholser**, Samsung Canadian PGA Championship 129 (15-under), Mike Heinen, Wes Short, Louisiana Open; Anthony Painter, Omaha Classic
- 129 (15-under), Blaine McCallister, Omaha Classic; (13-under), Wil Collins, Wichita Open; Andre Stolz, Wichita Open
- 128 (16-under), Justin Bolli, Chattanooga Classic; James Driscoll, Henrico County Open
- 2005 129 (13-under), Andrew Johnson, Cleveland Open

Low Back-To-Back Rounds:

- 1990 62-65—127 (17-under), **Kim Young**, Dakota Dunes Open
- 61-66—127 (17-under), Eric Hoos, Wichita Charity Classic
- 63-69—129 (12-under), Jon Christian, Connecticut Open
- 1993 65-63—128 (14-under), **Tim Conley**, Knoxville Open
- 1994 66-64—130 (14-under), **Keith Fergus**, Panama City Beach Classic
- 66-62—128 (16-under), **Stan Utley**, Louisiana Open
 - 62-66—128 (14-under), Stan Utley, Miami Valley Open

- 64-63—127 (17-under), **Sean Murphy**, Louisiana Open
- 63-64—127 (15-under), **Trevor Dodds**, Miami Valley Open
- 1998 59-67—126 (14-under), **Doug Dunakey**, Miami Valley Open
- 66-63—129 (15-under), **Edward Fryatt**, Ozarks Open;
 - 64-65—129 (15-under), Carl Paulson, Utah Classic
- 2000 64-64—128 (16-under), **Pat Perez**, Wichita Open;
 - 64-64—128 (16-under), **Kevin Johnson**, Permian Basin Open
- 2001 60-65—125 (15-under), **Jeff Freeman**, Fort Smith Classic
- 2002 64-61—125 (17-under), **Jason Gore**, Gila River Golf Classic;
- 61-64—125 (17-under), David Branshaw, Gila River Golf Classic
- 65-61—126 (16-under). Paul Gow. Northeast Pennsylvania Classic:
- 66-61—127 (17-under), Wes Short, Chitimacha Louisiana Open
- 2004 60-66—126 (18-under), **Chris Nallen**, Gila River Golf Classic
- 2005 65-61—126 (14-under), Steve LeBrun, Scholarship America Showdown

Largest 18-Hole Lead:

- 1990 3 strokes, **Kim Young**, Dakota Dunes Open
 - 3 strokes. **Jeff Coston**. Shreveport Open: **Eric Hoos**. Wichita Charity Classic
- 1992 3 strokes, **Rick Dalpos**, Panama City Beach Classic
- 1993 4 strokes, **Michael Weeks**, Central Georgia Open
- 1994 6 strokes, Ron Philo, Pensacola Classic
- 2 strokes, Ryan Howison, Inland Empire Open, Rafael Alarcon, Monterrey Open, Jon Hough, Tallahassee Open, Tom Pernice, Jr., Philadelphia Classic, **Mike Sposa**, Wichita Open, **John Connelly**, Ozarks Open, **Tim Simpson**, Tri-Cities Open
- 3 strokes, Sam Randolph, Ozarks Open
- 4 strokes, Pat Bates, Cleveland Open
- 3 strokes, John Maginnes, Dakota Dunes Open
- 3 strokes, Kelly Gibson, Oregon Classic
- 2000 3 strokes, Chris Zambri, Boise Open
- 5 strokes, **David Lebeck**, Louisiana Open
- 2002 3 strokes, Jason Buha, Arkansas Classic
- 2003 3 strokes, **David Branshaw**, The Reese's Cup Classic
- 2004 2 strokes, **Jim Carter**, Rheem Classic; **Nathan Green**, Henrico County Open; Nick Watney, Pete Dye West Virginia Classic; Justin Bolli, Albertsons Boise Open
- 2005 4 strokes, Craig Bowden, The Rex Hospital Open

Largest 36-Hole Lead:

- 4 strokes, Ricky Smallridge, Boise Open
- 5 strokes, **Tom Lehman**, Reno Open
- 5 strokes, **John Flannery**, South Carolina Classic
- 4 strokes, **Tim Conley**, Knoxville Open
- 1994 4 strokes, **Keith Fergus**, Panama City Beach Classic
- 1995 3 strokes, **Lee Porter**, Cleveland Open
- 1996 6 strokes, Joe Durant, Shreveport Open
- 3 strokes, Trevor Dodds, Miami Valley Open; Chris Smith, Omaha Classic; Brian Kamm, Ozarks Open; Steve Flesch, Tour Championship
- 5 strokes, **Emlyn Aubrey**, Wichita Open
- 1999 5 strokes, **Edward Fryatt**, Ozarks Open
- 4 strokes, **Kevin Johnson**, Permian Basin Open; **Andrew Morse**, Utah Classic
- 6 strokes, David Sutherland, Utah Classic
- 4 strokes, Peter O'Malley, Jacob's Creek Open; David Morland IV, Hibernia Southern Open
- 2003 4 strokes, Ryan Palmer, Clearwater Classic; Zach Johnson, First Tee Arkansas Classic; 4 strokes, Guy Boros, Dayton Open
- 2004 6 strokes, **D.A. Points**, Pete Dye West Virginia Classic
- 2005 5 strokes, **Steven Bowditch**, Jacob's Creek Open Championship; **Greg** Kraft, Northeast Pennsylvania Classic

Largest 54-Hole Lead:

- 1992 6 strokes, **John Flannery**, South Carolina Classic
- 5 strokes, **Tim Conley**, Knoxville Open
- 1994 4 strokes, **Omar Uresti**, Shreveport Open

- 5 strokes, **Keith Fergus**, Louisiana Open; **Jeff Barlow**, Central Georgia Open
- 3 strokes, **Steve Rintoul**, Monterrey Open; **Stewart Cink**, Tour Championship
- 5 strokes, Chris Smith, Upstate Classic and Omaha Classic 1997
- 5 strokes, **John Wilson**, Louisiana Open
- 5 strokes, Carl Paulson, Utah Classic
- 2000 4 strokes, Guy Hill, Louisiana Open; Darron Stiles, Tri-Cities Open; Pat Perez, Monterey Peninsula Classic; Spike McRoy, Tour Championship
- 2001 4 strokes, **Brett Quigley**, Arkansas Classic; **Heath Slocum**, Knoxville Open
- 2002 5 strokes, **Patrick Sheehan**, Price Cutter Charity Championship; **Roland** Thatcher, Bank of America Monterey Peninsula Classic
- 4 strokes, Roger Tambellini, Albertsons Boise Open: Scott Gutschewski. Monterey Peninsula Classic; Chris Couch, Nationwide Tour Championship
- 6 strokes, **Robert Garrigus**, Chitimacha Louisiana Open; **D.A. Points**, Pete Dye West Virginia Classic; Chris Nallen, Gila River Golf Classic
- 2005 7 strokes, Greg Kraft, Northeast Pennsylvania Classic

Best Come From Behind:

- 1990 5 strokes, **Brad Bell**, South Texas Open
- 1991 10 strokes, **John Flannery**, Reno Open
- 1992 7 strokes, **Brian Henninger**, Knoxville Open
- 5 strokes, Olin Browne, Monterrey Open; Doug Martin, South Texas Open; Sonny Skinner, Shreveport Open
- 4 strokes, **Pat Bates**, Dakota Dunes Open; **Keith Fergus**, Boise Open
- 1995 8 strokes. **Stan Utley**. Louisiana Open
- 5 strokes, **Jimmy Green**, Buffalo Open
- 1997 5 strokes, **Mike Small**, Cleveland Open
- 1998 7 strokes, **Matt Gogel**, Tri-Cities Open
- 1999 5 strokes, Fran Quinn, Dakota Dunes Open
- 7 strokes, **Richard Johnson**, Monterey Peninsula Classic
- 5 strokes, Guy Boros, Tri-Cities Open 2001
- 10 strokes, Gary Hallberg, Northeast Pennsylvania Classic
- 2003 6 strokes, **Zach Johnson**, Rheem Classic
- 2004 8 strokes, **Jimmy Walker**, Chitimacha Louisiana Open
- 2005 6 strokes, Shane Bertsch, BMW Charity Pro-Am at The Cliffs

Low 36-Hole Cut:

- 1990 138 (6-under), Dakota Dunes Open
- 1991 137 (7-under), Dakota Dunes Open
- 140 (4-under), Louisiana Open, Fort Wayne Open
- 1993 138 (4-under), Knoxville Open, Dominion Open; 140 (4-under), Wichita Open, Texarkana Open
- 1994 140 (4-under), Wichita Open
- 140 (4-under), Louisiana Open
- 140 (4-under), Omaha Classic
- 138 (4-under), St. Louis Golf Classic; 140 (4-under), Upstate Classic 1997
- 138 (2-under), St. Louis Golf Classic, Fort Smith Classic 1998
- 1999 139 (3-under), Boise Open
- 2000 137 (3-under), Greensboro Open; 138 (6-under), Wichita Open
- 138 (6-under), Permian Basin Open; 138 (4-under), Gila River Golf Classic
- 137 (5-under), Gila River Golf Classic; 138 (6-under), Louisiana Open
- 2003 138 (6-under), Chitimacha Louisiana Open
- 2004 137 (7-under), Henrico County Open
- 2005 138 (4-under), Cox Classic

High 36-Hole Cut:

- 1990 153 (9-over). New England Classic
- 154 (10-over), South Texas Open 1991
- 1992 148 (4-over), New England Classic, Tulsa Open
- 148 (4-over), Mississippi Gulf Coast Classic 1993
- 148 (4-over), Sonoma County Open 1994
- 148 (4-over), Tallahassee Open
- 147 (3-over), Dakota Dunes Open
- 145 (3-over), Hershey Open, Tri-Cities Open 1997
- 150 (6-over), Louisiana Open
- 146 (4-over), South Florida Classic; 146 (2-over), Mississippi Gulf Coast Open, Shreveport Open, South Carolina Classic

- 150 (6-over), Tri-Cities Open
- 144 (4-over), Steamtown Classic; 148 (4-over), Monterey Peninsula Classic
- 150 (6-over), Bank of America Monterey Peninsula Classic
- 2003 147 (5-over), Jacob's Creek Open
- 148 (4-over), Permian Basin Charity Golf Classic; 144 (4-over), BellSouth Panama Championship
- 2005 146 (2-over), Knoxville Open

Fewest To Make The Cut:

- 1990 50 players, Baton Rouge Open, Buffalo Open
- 50 players, Quicksilver Open, Fort Wayne Open, Wichita Charity Classic, Dakota Dunes Open, Boise Open
- 50 players, Shreveport Open, Boise Open
- 50 players, South Texas Open, Sonoma County Open, Bakersfield Open
- 55 players, Carolina Classic, Texarakana Open, New Mexico Charity Classic
- 55 players, Louisiana Open, Utah Classic
- 55 players, South Carolina Classic, Tri-Cities Open, Olympia Open
- 55 players, Miami Valley Open, Laurel Creek Classic, Colorado Classic 1997
- 55 players, Cleveland Open, Hershey Open, Fort Smith Classic
- 55 players, Lehigh Valley Open, Wichita Open, Omaha Classic, New Mexico Classic
- 2000 56 players, Dakota Dunes Open
- 2001 61 players, Greater Cleveland Open
- 60 players, LaSalle Bank Open; State Farm Open
- 2003 61 players, First Tee Arkansas Classic
- 2004 60 players, Chattanooga Classic, Envirocare Utah Classic
- 2005 60 players, Northeast Pennsylvania Classic, Cox Classic

Most To Make The Cut:

- 69 players, Deer Creek Open
- 63 players, Cleveland Open
- 64 players, Utah Classic
- 67 players, Yuma Open
- 1994 70 players, Shreveport Open
- 1995 75 players, Pensacola Classic
- 1996 69 players, Mississippi Gulf Coast Classic
- 1997 73 players, Dakota Dunes Open
- 68 players, Louisiana Open, Ozarks Open
- 71 players, South Florida Classic, Louisiana Open
- 2000 73 players, Greensboro Open
- 2001 80 players, Boise Open [All-time Nationwide Tour record]
- 76 players, Richmond Open
- 2003 79 players, Oregon Classic
- 2004 80 players, Cox Classic
- 2005 78 players, Canadian PGA Championship

Most Consecutive Birdies:

- 6, **Scott Bess**, Dakota Dunes Open
- 6, Bruce Zabriski, Panama City Beach Classic; Jerry Foltz, Wichita Charity Classic; Montie Watson, Wichita Charity Classic; Greg Kraft, Dakota Dunes Open; Tim Loustalot, Dakota Dunes Open
- 1992 6, Franklin Langham, Macon Open; Mark Trauner, Macon Open
- 1993 5, by 16 players
- 1994 9, **Omar Uresti**, Shreveport Open
- 1995 6, Karl Zoller, Cleveland Open; Chris Smith, Buffalo Open; Brent Geiberger, Tri-Cities Open
- 7. **Joe Durant**. Shreveport Open
- 1997 6, Terry Price, Knoxville Open; Curt Byrum, Miami Valley Open; Carl Paulson, Ozarks Open; Tim Loustalot, Dakota Dunes Open
- 6, Tom Shaw, Jr., Lakeland Classic
- 7, **Dicky Thompson**, Permian Basin Open
- 2000 7, **Rocky Walcher**, Permian Basin Open
- 7, **Jay Hobby**, Charity Pro-Am 2001
- 6, Jeff Freeman, Price Cutter Charity Championship; Aaron Baddeley, Utah Classic; John Morse, Hibernia Southern Open

- 2003 6, Robert Conrad, Mark Christopher Charity Classic
- 2004 8, Franklin Langham, Rheem Classic
- 2005 8, **Jason Gore**, Cox Classic

Best Birdie/Eagle Streak:

- 1990 Kelly Gibson, Elizabethtown Open (E,B,B,B,B)
- Tom Lehman, Reno Open (B,E,B,E,B,B)
- 1992 Fred Wadsworth, Yuma Open (E,B,B,B,B); Fred Wadsworth, Macon Open (B,B,B,E,B); **Rick Dalpos**, Cleveland Open (B,B,E,B,B)
- Tommy Tolles, Utah Classic (B,B,B,E,B,B,B)
- Bill Murchison, Central Georgia Open (E,B,B,B,B); Charlie Rymer, Central Georgia Open (E,B,B,B,B)
- 1995 Robert Wrenn, Cleveland Open (E,B,B,B,B); Robert Wrenn, Utah Classic
- 1996 Ahmad Bateman, Utah Classic (B,B,B,B,E,B,B,B)
- Greg Twiggs, Lakeland Classic (B,B,E,B); Chris DiMarco, Monterrey Open 1997 (B,E,E); Harry Rudolph, Monterrey Open (E,B,E); Pat Bates, South Carolina Classic (B,B,E,B); Dick Mast, South Carolina Classic (E,B,B,B); Trevor **Dodds**, Miami Valley Open(E,B,B,B); **Ron Philo, Jr.**, Miami Valley Open (B,B,B,E); Pat Bates, Cleveland Open (B,B,E,B); Rob Moss, Tri-Cities Open (B,B,B,E)
- Jimmy Green, Carolina Classic (E,B,B,B,B,B); Notah Begay III, Dominion Open (B,B,E,B,E)
- Gary Nicklaus, Omaha Classic (B,B,B,E,B); Casey Martin, Omaha Classic (B.B.B.E.B)
- Kris Cox, Omaha Classic (B,B,E,B,B), (E,B,B,B,B); Garrett Willis, Wichita Open (B,B,B,B,E)
- 2001 Billy Judah, Samsung Canadian PGA (B,E,B,B,B,B)
- Doug Barron, LaSalle Bank Open (B,B,E,B,B,B,B)
- Ty Armstrong, LaSalle Bank Open (B-E-E-B); Guy Boros, Lake Erie Charity Classic (E-B-B-B); Fran Quinn, Henrico County Open (B-B-E-B-B); Zach Johnson, Price Cutter Charity Championship (B-B-B-B-E)
- Jason Schultz, Henrico County Open (B-B-B-B-E); Justin Bolli, Albertsons Boise Open (B-DE-B-B)
- 2005 Deane Pappas, Preferred Health Systems Wichita Open (B-B-B-E)

Double-Eagles:

- Greg Peterson, Bakersfield Open; Kel Devlin, Dakota Dunes Open
- R.W. Eaks, Louisiana Open; Croy Cochran, Pensacola Open
- Taylor Smith, New England Classic; Sam Randolph, White Rose Classic; Rocky Walcher, Mississippi Gulf Coast Classic
- Mike Brisky, Panama City Beach Classic; Ron Philo, Alabama Classic; Lance Ten Broeck, South Carolina Classic; Greg Whisman, New Mexico Charity Classic
- Dustin Phillips, Inland Empire Open; Rick Cramer, Shreveport Open; Pat Bates, Gateway Classic
- Steve Brodie, Cleveland Open; Joe Ogilvie, Greensboro Open
- Brian Tennyson, Dakota Dunes Open; Joey Snyder III, Omaha Classic; Joel Edwards, Omaha Classic
- Chris Smith, Dayton Open; Dennis Zinkon, Greensboro Open
- Travis Perkins, Charity Pro-Am; Ryuji Imada, Cleveland Open; Jay Hobby, Utah Classic; Tom Carter, Monterey Peninsula Classic
- **Pete Morgan**, Fort Smith Classic; **Kevin Durkin**, State Farm Open; Hunter Haas, Gila River Golf Classic
- 2003 Chip Beck, Omaha Classic; Jason Schultz, Miccosukee Championship
- 2004 Andy Doeden, Scholarship America Showdown; Dave Christensen, Samsung Canadian PGA Championship; Jeff Hart, Cox Classic; Michael **Letzig**, Price Cutter Charity Championship; **Justin Bolli**, Albertsons Boise
- Nathan Green, Chattanooga Classic; Chad Wilfong, Preferred Health Systems Wichita Open; Charley Hoffman, Albertsons Boise Open

Back-To-Back Eagles:

- Steve Rintoul, Shreveport Open; Kel Devlin Dakota Dunes Open
- Joey Rassett, South Carolina Classic; Russell Beiersdorf, Bakersfield Open
- Chris DiMarco, Monterrey Open

- Sebastin Fernandez, Cleveland Open; Gary Webb, Ozarks Open
- Tom Pernice, Ozarks Open; Martin Davis, Sonoma County Open
- 1997 Chris DiMarco, Pat Bates, Monterrey Open
- Orist Wells, Lehigh Valley Open; Arden Knoll, Ozarks Open; David Kirkpatrick, Fort Smith Classic
- Chris Couch, Dayton Open; Pete Morgan, Fort Smith Classic; Steve Sear, Inland Empire Open; Kelly Gibson, Monterey Peninsula Classic
- Michael Muehr, Rheem Classic; Ty Armstrong, LaSalle Bank Open; Lee Williamson, Lake Erie Charity Classic
- Warren Schutte, Chattanooga Classic; Chris Tidland; Albertsons Boise
- 2005 **Donnie Hammond**, The Rex Hospital Open; **Jason Enloe**, Henrico County Open; Steve LeBrun, Fran Quinn, Cox Classic

Three Eagles Same Round:

- Tom Lehman, Reno Open
- David Jackson, Inland Empire Open; Harry Rudolph, Monterrey Open
- 1999 Kevin Johnson, Omaha Classic; Jason Tyska, Utah Classic
- 2001 Jeff Freeman, Omaha Classic
- Arron Oberholser, Utah Classic
- 2003 Jimmy Walker, Chattanooga Classic
- 2005 Steve LeBrun, Fran Quinn, Cox Classic

Multiple Winners:

- 3 wins, **Dick Mast**, Mississippi Gulf Coast Classic, Pensacola Open, Fort Wayne Open; Jim McGovern, Lake City Classic, New Haven Open, Texarkana Open; Mike Springer, Bakersfield Open, Reno Open, El Paso Open. 2 wins, **Jeff Maggert**, Knoxville Open, Buffalo Open; **Dicky Thompson**, Baton Rouge Open, Elizabethtown Open; Ed Humenik, Macon Open, Santa Rosa Open.
- 3 wins, **Tom Lehman**, Mississippi Gulf Coast Classic, South Carolina Classic, Santa Rosa Open; 2 wins, P.H. Horgan III, Yuma Open, Macon Open; Olin Browne, Bakersfield Open, Hawkeye Open; Frank Conner, Knoxville Open, Tulsa Open
- 1992 3 wins, **Brian Henninger**, South Texas Open, Macon Open, Knoxville Open; John Flannery, South Carolina Classic, Quicksilver Open, Sonoma County Open; 2 wins, Russell Beiersdorf, Greater Greenville Classic, Fort Wayne Open; **Jeff Woodland**, Wichita Charity Classic, Utah Classic
- 1993 4 wins. **Sean Murphy**, Central Georgia Open, Greater Greenville Classic, Utah Classic, Sonoma County Classic; 2 wins, Dave Stockton, Jr., Central Georgia Open, Hawkeye Open; Hugh Royer III, South Carolina Classic, Texarkana Open; David Duval, Wichita Open, Tour Championship
- 3 wins, **Jerry Haas**, Ozarks Open, Tri-Cities Open, Sonoma County Open; 2 wins, Scott Gump, Monterrey Open, Greater Greenville Classic; Skip Kendall, Inland Empire Open, Carolina Classic; Tommy Armour III, Miami Valley Open, Cleveland Open; Bruce Vaughan, Pensacola Classic, Permian Basin Open; Keith Fergus, Panama City Beach Classic, Boise Open
- 1995 3 wins, **Allen Doyle**, Mississippi Gulf Coast Classic, Texarkana Open, Tour Championship; 2 wins, Stan Utley, Louisiana Open, Miami Valley Open; Jerry Kelly, Alabama Classic, Buffalo Open; David Toms, Greater Greenville Classic, Wichita Open; Chris Smith, Gateway Classic, Dakota Dunes Open; Hugh Royer III, Dominion Open, Permian Basin Open; Stuart Appleby, Monterrey Open, Sonoma County Open
- 3 wins, Michael Christie, Greater Greenville Classic, Permian Basin Open, Utah Classic; Stewart Cink, Ozarks Open, Colorado Classic, Tour Championship
- 3 wins, Chris Smith, Upstate Classic, Dakota Dunes Open, Omaha Classic; 2 wins, Mike Small, Monterrey Open, Cleveland Open; Todd Gleaton, St. Louis Golf Classic, Tri- Cities Open
- 1998 2 wins, Joe Ogilvie, Monterrey Open, Greensboro Open; Matt Gogel, Omaha Classic, Tri-Cities Open; Robin Freeman, Knoxville Open, San Jose Open; Charles Raulerson, Oregon Classic, Inland Empire Open; Bob Burns, Dominion Open, Tour Championship
- 1999 2 wins, Steve Gotsche, Monterrey Open, Upstate Classic; Matt Gogel, Louisiana Open, Cleveland Open; Mathew Goggin, Lehigh Valley Open, Omaha Classic; Ryan Howison, Lakeland Classic, Ozarks Open; Carl Paulson, Utah Classic, Boise Open; Brad Elder, Wichita Open, Inland Empire Open; Bob Heintz, Shreveport Open, Tour Championship

- 2 wins, Kent Jones, Shreveport Open, Greensboro Open; Tim Clark, Fort Smith Classic, Boise Open; Spike McRoy, Dakota Dunes Open, Tour Championship
- 3 wins, **Heath Slocum**, Greater Cleveland Open, Knoxville Open, Omaha Classic; Chad Campbell, Richmond Open, Permian Basin Open, Monterey Peninsula Classic; Pat Bates, Siouxland Open, Shreveport Open, Tour Championship
- 2002 3 wins, Patrick Moore, Richmond Open, Lake Erie Charity Classic, Tour Championship; 2 wins, **Cliff Kresge**, Virginia Beach Open, Hershey Open; Arron Oberholser, Samsung Canadian PGA Champioship, Utah Classic; Jason Gore, Oregon Classic, Albertsons Boise Open
- 3 wins, **Tom Carter**, Samsung Canadian PGA Championship, Price Cutter Charity Championship, Alberta Calgary Classic; 2 wins, Joe Oglivie, Jacob's Creek Open, The Reese's Cup Classic; Guy Boros Lake Erie Charity Classic, Dayton Open; Zach Johnson, Rheem Classic, Envirocare Utah Classic; Chris Couch, Oregon Classic, Nationwide Tour Championship
- 2004 2 wins, **Jimmy Walker**, BellSouth Panama Championship, Chitimacha Louisiana Open; Daniel Chopra, First Tee Arkansas Classic, Henrico County Open; Kevin Stadler, Lake Erie Charity Classic, Scholarship America Showdown; D.A. Points, Northeast Pennsylvania Classic, Pete Dye West Virginia Classic; Charles Warren, Samsung Canadian PGA Championship, Cox Classic
- 2005 3 wins, Jason Gore, National Mining Association Pete Dye Classic,

Scholarship America Showdown, Cox Classic; 2 wins, Chris Couch, Rheem Classic, LaSalle Bank Open; Troy Matteson, Virginia Beach Open, Mark Christopher Charity Classic

Wire-To-Wire Winners (No Ties):

- Kim Young, Dakota Dunes Open; Tom Lehman, Reflection Ridge Open.
- Jeff Gallagher, Cleveland Open; Eric Hoos, Wichita Charity Classic; P.H. Horgan III. Macon Open
- Tom Garner, Bakersfield Open
- Skip Kendall, Inland Empire Open; Keith Fergus, Panama City Beach Classic; Mike Brisky, Texarkana Open
- Brad Fabel, Shreveport Open (36 holes)
- Joe Daley, Louisiana Open (54 holes); Trevor Dodds, Miami Valley Open 1997
- Michael Clark, Hershey Open; John Maginnes, Dakota Dunes Open
- 1999 Kelly Gibson, Oregon Classic
- 2001 Brett Quigley, Arkansas Classic
- Patrick Sheehan, Price Cutter Charity Championship; Roland Thatcher, 2002 Bank of America Monterey Peninsula Classic
- Chris Nallen, Gila River Golf Classic

All-Time Nationwide Tour Winners

Player	Tournament(s)	Score	Money
Alker, Steven	2002 Louisiana Open (Le Triomphe CC)	264 +	\$81,000
Allen, Michael	1998 Greater Austin Open (The Hills CC)	280	40,500
Ames, Stephen	1991 Pensacola Open (Marcus Pointe CC)	204 #	20,000
Anderson, Chris	2004 SAS Carolina Classic (TPC at Wakefield Plantation)	271 +	94,500
Anderson, Jerry	1991 Texarkana Open (Texarkana CC)	201 #+	25,000
Appleby, Stuart (2)	1995 Monterrey Open (Club Campestre)	273 +	40,500
Appleby, Studit (2)	1995 Sonoma County Open (Windsor GC)	269	36,000
Armour Tommy III (2)	1994 Miami Valley Open (Heatherwoode GC)	266	36,000
Armour, Tommy III (2)	1994 Cleveland Open (Quail Hollow Resort-Devlin Course)	275 +	36,000
A I			·
Aubrey, Emlyn (2)	1993 Miami Valley Open (Heatherwood GC)	202 #	31,500
	1998 Wichita Open (Willowbend GC)	265	40,500
Axley, Eric	2005 The Rex Hospital Open (TPC at Wakefield Plantation)	270	81,000
Baird, Briny	2000 Monterrey Open (Club Campestre)	268	81,000
Barranger, Todd	2001 Dayton Open (The GC at Yankee Trace)	262	76,500
Bateman, Ahmad	1997 Carolina Classic (Prestonwood CC)	284	36,000
Bateman, Brian	1998 Carolina Classic (Raleigh CC)	266	40,500
Bates, Ben (2)	1997 Wichita Open (Willowbend GC)	269 +	36,000
	2004 The Reese's Cup Classic (CC of Hershey)	278 +	81,000
Bates, Pat (5)	1994 Dakota Dunes Open (Dakota Dunes CC)	276	36,000
	1997 Colorado Classic (Riverdale GC-Dunes Course)	267	36,000
	2001 Siouxland Open (Dakota Dunes CC)	273	76,500
	2001 Shreveport Open (Southern Trace CC)	268	76,500
	2001 Tour Championship (Senator Course at Capitol Hill)	284	108,000
Beiersdorf, Russell (3)	1991 Boise Open (Hillcrest CC)	202 #+	25,000
	1992 Greenville Classic (Verdae Greens GC)	133 *	30,000
	1992 Fort Wayne Open (Briarwood GC)	200 #+	25,000
Bell, Brad	1990 South Texas Open (NorthShore CC)	210 #	20,000
Berganio, David Jr. (3)	1996 Monterrey Open (Club Campestre)	272	36,000
	1999 Permian Basin Open (The Club at Mission Dorado)	269	40,500
	2000 Omaha Classic (The Champions Club)	268 +	90,000
Bertsch, Shane (2)	2000 Upstate Classic (Verdae Greens GC)	269	72,000
	2005 BMW Charity Pro-Am at The Cliffs (Cliffs Valley/Keowee Vineyards/Walnut Cove)	202 *	112,500
Bohn, Jason	2003 Chattanooga Classic (Black Creek Club)	265	81,000

* = Weather shortened ** = Unofficial win + = Playoff Kev: # = 54-hole tournament

Player	Tournament(s)	Score	Money
Bolli, Justin	2004 Chattanooga Classic (Black Creek Club)	267	\$81,000
Booker, Eric (2)	1997 Greater Austin Open (Hills CC)	140 *	36,000
	1998 Lehigh Valley Open (Center Valley Club)	271 +	40,500
Boros, Guy (3)	2001 Tri-Cities Open (Meadow Springs CC)	274	76,500
	2003 Lake Erie Charity Classic (Peek'n Peak Resort-Upper Course)	275	81,000
	2003 Dayton Open (The GC at Yankee Trace)	265	81,000
Bowden, Craig (2)	1998 Miami Valley Open (Heatherwoode GC)	264	40,500
serraen, eraig (2)	2003 Miccosukee Championship (Miccosukee G&CC)	270	90,000
Bowditch, Steven	2005 Jacob's Creek Open Championship (Royal Adelaide GC)	277	141,894
Branshaw, David (2)	2002 Gila River Golf Classic (Whirlwind GC)	262	76,500
Dianonaw, David (2)	2005 Nationwide Tour Championship (Senator Course at Capitol Hill)	276	117,000
Brehaut, Jeff (2)	1995 Inland Empire Open (Moreno Valley GC)	204 *	36,000
brondat, oon (2)	1997 Mississippi Gulf Coast Classic (MS National GC)	275	36,000
Brigman, D.J.	2003 Permian Basin Charity Golf Classic (Midland CC)	272	81,000
Brisky, Mike	1994 Texarkana Open (Texarkana CC)	266	36,000
	1991 Bakersfield Open (Bakersfield CC)	207 #	20,000
Browne, Olin (4)	1991 Hawkeye Open (Finkbine GC)	199 #	25,000
	1993 Monterrey Open (Club Campestre)	276	36,000
	1996 Dominion Open (The Dominion Club)	276	36,000
Bruckner, Greg	1992 New England Classic (Woodlands Club)	208 #+	25,000
Bugg, Jace	2002 Arkansas Classic (Vocudarius Club)	208 #+	81,000
Buha, Jason		265	76,500
	2002 Dayton Open (The GC at Yankee Trace) 1998 Dominion Open (The Dominion Club)	274	40,500
Burns, Bob (2)		283	63,000
Byrd, Jonathan	1998 Tour Championship (Magnolia Grove)	269	90,000
	2001 Charity Pro-Am (The Cliffs G&CC)	270	
Byrum, Curt (2)	1993 White Rose Classic (Honey Run G&CC)		36,000
Campball Chad (2)	1999 South Florida Classic (Palm-Aire CC & Resort-Oaks Course)	275 + 263	40,500
Campbell, Chad (3)	2001 Richmond Open (Stonehenge G&CC)		76,500
	2001 Permian Basin Open (The Club at Mission Dorado)	264 280	76,500
O	2001 Monterey Peninsula Classic (Bayonet GC)		81,000
Carnevale, Mark	1997 Inland Empire Open (Moreno Valley Ranch GC)	274	36,000
Carter, Jim	1994 New Mexico Charity Classic (University of New Mexico-Championship Course)	272 275 +	31,500
Carter, Tom (3)	2003 Samsung Canadian PGA Championship (DiamondBack GC)		81,000
	2003 Price Cutter Charity Championship (Highland Springs CC)	267	94,500
0	2003 Alberta Calgary Classic (The Links of GlenEagles)	263	81,000
Chalmers, Greg	2005 Albertsons Boise Open (Hillcrest CC)	269 +	117,000
Chamblee, Brandel	1990 New England Classic (Woodlands GC)	215 #	20,000
Cheesman, Barry (2)	1990 Quail Hollow Open (Quail Hollow GC)	207 #	20,000
OI D : 1 (0)	1997 Hershey Open (CC of Hershey)	278	36,000
Chopra, Daniel (2)	2004 First Tee Arkansas Classic (Diamante CC)	275	90,000
21	2004 Henrico County Open (The Dominion Club)	258	81,000
Christian, Jon	1992 Connecticut Open (Yale GC)	198 #	25,000
Christie, Michael (4)	1995 Carolina Classic (Prestonwood CC)	266	36,000
	1996 Greater Greenville Classic (Verdae Greens GC)	263	36,000
	1996 Permian Basin Open (Club at Mission Dorado)	270	36,000
0: 1 0:	1996 Utah Classic (Riverside CC)	196 #	36,000
Cink, Stewart (3)	1996 Ozarks Open (Highland Springs CC)	272 +	36,000
	1996 Colorado Classic (Riverdale GC-Dunes Course)	268	36,000
01 1 14: 1 1/0	1996 Tour Championship (Settindown Creek GC)	281	45,000
Clark, Michael (2)	1996 Olympia Open (Indian Summer G&CC)	273	36,000
	1998 Hershey Open (CC of Hershey)	273	40,500
Clark, Tim (2)	2000 Fort Smith Classic (Hardscrabble CC)	264	72,000
	2000 Boise Open (Hillcrest CC)	269	100,080
Claxton, Paul	2001 Louisiana Open (Le Triomphe CC)	271	81,000
Clements, Lennie	1992 Greater Ozarks Open (Highland Springs CC)	205 #	30,000
Coles, Gavin (2)	2002 Jacob's Creek Open Championship (Kooyonga GC)	279 #	91,194

Player	Tournament(s)	Score	Money
	2004 New Zealand PGA Championship (Clearwater GC)	282	\$139,248
Collins, Chad	2005 Henrico County Open (The Dominion Club)	267	81,000
Conley, Tim (2)	1993 Knoxville Open (Willow Creek GC)	261	31,500
,, , ,	1996 Gateway Classic (Lake Forest G&CC)	278 +	36,000
Conner, Frank (2)	1991 Knoxville Open (Willow Creek GC)	198 #	20,000
	1991 Tulsa Open (GC of Oklahoma)	210 #+	25,000
Cook, Jeff	1990 Greater Ozarks Open (Highland Springs CC)	207 #+	20,000
Coston, Jeff	1991 Shreveport Open (Southern Trace CC)	210 #+	25,000
Cotner, Keoke	2000 Oregon Classic (Shadow Hills CC)	272	72,000
Couch, Chris (5)	2001 Florida Classic (Gainesville CC)	269	76,500
000011, 011110 (0)	2003 Oregon Classic (Shadow Hills CC)	274 +	81,000
	2003 Nationwide Tour Championship (Senator Course at Capitol Hill)	270	112,500
	2005 Rheem Classic (Hardscrabble CC)	265	85,500
	2005 LaSalle Bank Open (The Glen Club)	269	135,000
Cowan, P.J.	1996 Tallahassee Open (Golden Eagle CC)	279 +	36,000
Cox, Kris	2005 Permian Basin Charity Golf Classic (Midland CC)	270	85,500
Cramer, Rick	1996 Wichita Open (Reflection Ridge GC)	269	36,000
Crane, Ben (2)	2000 Wichita Open (Willowbend GC)	263	72,000
Grane, Den (Z)	2001 Gila River Golf Classic (Whirlwind GC)	261 +	76,500
Daley, Joe (2)	1997 Louisiana Open (Le Triomphe CC)	198 *	54,000
Daley, Jue (2)	2005 Preferred Health Systems Wichita Open (Crestview CC)	268 +	85,500
Dalpos, Rick (2)	1991 Greater Ozarks Open (Highland Springs CC)	201 #	25,000
Daipus, Mick (2)	1992 Pensacola Open (Marcus Pointe GC)	272	25,000
Daly, John	1990 Utah Classic (Riverside CC)	203 #	20,000
		276	
Dawson, Marco	2002 LaSalle Bank Open (Kemper Lakes Golf Course)		81,000
Delsing, Jay (2)	2001 Fort Smith Classic (Hardscrabble CC)	263 +	76,500
D : 01 1	2002 Omaha Classic (The Champions Club)	267	90,000
Dennis, Clark	1993 Bakersfield Open (Seven Oaks CC)	202 #+	27,000
DiMarco, Chris	1997 Ozarks Open (Highland Springs CC)	204 *	36,000
Dodds, Trevor (3)	1990 Deer Creek Open (Deer Creek GC)	206 #	20,000
	1997 Miami Valley Open (Heatherwoode GC)	262	36,000
D 1 11 1 1	2001 Virginia Beach Open (TPC at Virginia Beach)	277	76,500
Dowdall, John	1992 Hawkeye Open (Finkbine GC)	134 *	25,000
Doyle, Allen (3)	1995 Mississippi Gulf Coast Classic (Windance G&CC)	273 +	36,000
	1995 Texarkana Open (Texarkana CC)	269	36,000
D: II I	1995 Tour Championship (Settindown Creek GC)	283+	45,000
Driscoll, James	2004 Virginia Beach Open (TPC of Virginia Beach)	273	81,000
Dufner, Jason	2001 Wichita Open (Crestview CC)	266	76,500
Dunakey, Doug	1998 Cleveland Open (Quail Hollow CC)	270	40,500
Dunlap, Scott	2004 Mark Christopher Charity Classic (Empire Lakes GC)	272	81,000
Durant, Joe	1996 Mississippi Gulf Coast Classic (MS National GC)	273	36,000
Duval, David (2)	1993 Wichita Open (Reflection Ridge GC)	271	27,000
F I D M (6)	1993 Tour Championship (Pumpkin Ridge GC)	277	36,000
Eaks, R.W. (3)	1990 Quicksilver Open (Quicksilver GC)	212 #	30,000
	1993 Louisiana Open (Le Triomphe CC)	273	27,000
F1 1 1 1	1997 San Jose Open (Almaden CC)	272	36,000
Edwards, Joel	1999 Mississippi Gulf Coast Open (The Oaks GC)	280	45,000
Elder, Brad (2)	1999 Wichita Classic (Willowbend CC)	268	40,500
	1999 Inland Empire Open (Moreno Valley Ranch GC)	267	40,500
Elliott, John (2)	1994 Mississippi Gulf Coast Classic (Windance G&CC)	276 +	31,500
	1997 Alabama Classic (Cherokee Ridge CC)	204 *	36,000
Estes, Jim	1996 Inland Empire Open (Moreno Valley Ranch GC)	272	36,000
Fabel, Brad (2)	1994 Gateway Classic (Lake Forest G&CC)	279	36,000
	1995 Shreveport Open (Southern Trace CC)	131 *	36,000
Felton, Kim	2005 Knoxville Open (Fox Den CC)	277	85,500
Fergus, Keith (2)	1994 Panama City Beach Classic (The Hombre)	202 #	31,500

Player	Tournament(s)	Score	Money
	1994 Boise Open (Hillcrest CC)	198 #+	\$36,000
Fischer, Todd	2002 Fort Smith Classic (Hardscrabble CC)	269	76,500
Flannery, John (4)	1991 Reno Open (Northgate GC)	211 #+	20,000
,, ,	1992 South Carolina Classic (CC of South Carolina)	272	30,000
	1992 Quicksilver Open (Quicksilver GC)	277	50,000
	1992 Sonoma County Open (Windsor GC)	199 #	25,000
Flesch, Steve	1997 Tour Championship (RTJ Golf Trail-Grand National)	278	54,000
Foltz, Jerry	1995 South Carolina Classic (CC of South Carolina)	279	36,000
Franco, Angel	1993 Dominion Open (The Dominion Club)	272	31,500
Frazar, Harrison	1997 South Carolina Classic (CC of South Carolina)	271	36,000
Freeman, Robin (2)	1998 Knoxville Open (Three Ridges GC)	270 +	40,500
rreeman, nobin (2)		270 +	
Friand Dah	1998 San Jose Open (Almaden CC)		40,500
Friend, Bob	1991 Fort Wayne Open (Orchard Ridge CC)	201 #+	20,000
Fryatt, Edward	1999 Hershey Open (CC of Hershey-East)	275	40,500
Furyk, Jim	1993 Mississippi Gulf Coast Classic (Windance G&CC)	206 #+	27,000
Gallagher, Jeff (2)	1991 Cleveland Open (Quail Hollow GC)	201 #	25,000
	2000 South Carolina Classic (CC of South Carolina)	278	72,000
Gardner, Buddy	1990 Panama City Beach Classic (Hombre GC)	209 #	20,000
Garner, Tom (2)	1990 Central NY Classic (Seven Oaks GC)	207 #	20,000
	1992 Bakersfield Open (Seven Oaks CC)	205 #	30,000
Gibson, Kelly (2)	1991 Tri-Cities Open (Meadow Springs CC)	205 #	25,000
	1999 Oregon Classic (Shadow Hills CC)	279	40,500
Gleaton, Todd (2)	1997 St. Louis Golf Classic (Missouri Bluffs GC)	261	36,000
	1997 Tri-Cities Open (Meadow Springs CC)	283	36,000
Glover, Lucas	2003 Gila River Golf Classic (Whirlwind GC)	270	85,500
Gogel, Matt (6)	1996 Boise Open (Hillcrest CC)	270	36,000
	1997 Laurel Creek Classic (Laurel Creek CC)	269	36,000
	1998 Omaha Classic (The Champions Club)	271 +	45,000
	1998 Tri-Cities Open (Meadow Springs CC)	276 +	40,500
	1999 Louisiana Open (Le Triomphe CC)	277	54,000
	1999 Cleveland Open (Quail Hollow CC)	273 +	40,500
Goggin, Mathew (2)	1999 Lehigh Valley Open (Center Valley Club)	270	40,500
	1999 Omaha Classic (Champions Club)	264	54,000
Gomez, Jaime	1992 Boise Open (Hillcrest CC)	202 #	30,000
Gore, Jason (6)	2000 New Mexico Classic (Santa Ana GC)	266	76,500
	2002 Oregon Classic (Shadow Hills CC)	270	76,500
	2002 Albertsons Boise Open (Hillcrest CC)	273	103,500
	2005 National Mining Association Pete Dye Classic (Pete Dye GC)	271	108,000
	2005 Scholarship America Showdown (Troy Burne GC)	266	94,500
	2005 Cox Classic (Champions Run)	261 +	112,500
Gotsche, Steve (2)	1999 Monterrey Open (Club Campestre)	270	49,500
. , ,	1999 Upstate Classic (Verdae Greens GC)	208 *	40,500
Gove, Jeff (3)	1995 Tri-Cities Open (Meadow Springs CC)	202 #+	36,000
-, \ - 1	1999 Knoxville Open (Fox Den CC)	277	45,000
	2005 Oregon Classic (Shadow Hills CC)	201 *	81,000
Gow, Paul (2)	1997 Permian Basin Open (Club at Mission Dorado)	267	36,000
	2000 Hershey Open (CC of Hershey)	281	72,000
Goydos, Paul	1992 Yuma Open (Obsert Springs GC)	201 #	25,000
Green, Jimmy	1996 Buffalo Open (Brierwood CC)	276 +	36,000
Gump, Scott (3)	1994 Monterrey Open (Club Campestre)	269	36,000
dump, ocott (a)	1994 Greater Greenville Classic (Verdae Greens GC)	272	31,500
Cutanhawaki Caatt	2004 Albertsons Boise Open (Hillcrest CC) 2003 Manterny Popingula Classia (Payanat & Plack Harra CC Payanat Course)	270	108,000
Gutschewski, Scott	2003 Monterey Peninsula Classic (Bayonet & Black Horse GC-Bayonet Course)	276	81,000
Haas, Hunter	2004 Knoxville Open (Fox Den CC)	275 +	85,500
Haas, Jerry (3)	1994 Ozarks Open (Highland Springs CC)	272	36,000
	1994 Tri-Cities Open (Meadow Springs CC)	203 #	31,500

Player	Tournament(s)	Score	Money
	1994 Sonoma County Open (Windsor GC)	277	\$31,500
Hallberg, Gary	2002 Northeast Pennsylvania Classic (Glenmaura National GC)	275	81,000
Hammond, Donnie	2000 Lakeland Classic (Grasslands G&CC)	272	72,000
Hart, Jeff	2000 Steamtown Classic (Glenmaura National GC)	275	81,000
Haskins, Steve	1991 New England Classic (Woodlands Club)	207 #	20,000
Haskins, otovo	2001 Ozarks Open (Highland Springs CC)**	131 *	81,000
Hayes, J.P.	1996 Miami Valley Open (Heatherwoode CC)	265	36,000
Hearn, David	2004 Alberta Classic (Redwood Meadows G&CC)	273	81,000
Heintz, Bob (2)	1999 Shreveport Open (Southern Trace CC)	283	40,500
neilitz, bob (z)		283 +	
Harriagas Drian (2)	1999 Tour Championship (RTJ Golf Trail-Highland Oaks)		72,000
Henninger, Brian (3)	1992 South Texas Open (NorthShore GC)	208 #+ 205 #	25,000
	1992 Macon Open (River North CC)		25,000
	1992 Knoxville Open (Willow Creek GC)	200 #	30,000
Henry, J.J.	2000 Knoxville Open (Fox Den CC)	273	72,000
Hensby, Mark (3)	1998 Fort Smith Classic (Hardscrabble CC)	260	40,500
	2000 Carolina Classic (Raleigh CC)	266 +	72,000
III . I D	2003 Henrico County Open (The Dominion Club)	268 +	81,000
Hietala, Ryan	2005 Chitimacha Louisiana Open (Le Triomphe CC)	270	90,000
Hill, Jason	2001 Steamtown Classic (Glenmaura National GC)	272	76,500
Hinkle, Lon	1991 Quicksilver Open (Quicksilver GC)	210 #	40,000
Hnatiuk, Glen (4)	1992 Mississippi Gulf Coast Classic (Windance G&CC)	207 #	25,000
	1995 Utah Classic (Riverside CC)	203 #+	36,000
	1996 Carolina Classic (Prestonwood CC)	205 *+	36,000
	1999 Tri-Cities Open (Meadow Springs CC)	278 +	40,500
Hoffman, Charley	2004 Permian Basin Charity Golf Classic (Midland CC)	282	81,000
Holland, Mike	1991 Connecticut Open (Yale GC)	199 #	20,000
Hoos, Eric	1991 Wichita Charity Classic (Reflection Ridge GC)	199 #	25,000
Horgan III, P.H. (3)	1991 Yuma Open (Desert Hills GC)	196 #	20,000
	1991 Macon Open (River North CC)	201 #+	25,000
	1996 Alabama Classic (Cherokee Ridge CC)	202 *	36,000
Howison, Ryan (3)	1997 Lakeland Classic (Grasslands G&CC)	269	36,000
	1999 Lakeland Classic (Grasslands G&CC)	275	40,500
	1999 Ozarks Open (Highland Springs CC)	270 +	45,000
Hughes, Bradley	2004 Preferred Health Systems Wichita Open (Crestview CC)	274 +	85,500
Humenik, Ed (2)	1990 Macon Open (River North CC)	205 #	20,000
	1990 Santa Rosa Open (Windsor GC)	204 #	20,000
Imada, Ryuji (2)	2000 Virginia Beach Open (TPC of Virginia Beach)	275	72,000
	2004 BMW Charity Pro-Am at The Cliffs (The Cliffs G&CC)	270 +	108,000
Isenhour, Tripp (2)	2000 Mississippi Gulf Coast Open (The Oaks GC)	279	72,000
	2003 BMW Charity Pro-Am at The Cliffs (The Cliffs G&CC-Valley, Keowee Vineyards)	269	103,500
Jackson, David	1992 Cleveland Open (Quail Hollow GC)	199 #	50,000
Johnson, Andrew	2005 Cleveland Open (StoneWater GC)	270	81,000
Johnson, Eric (2)	1996 Knoxville Open (Three Ridges GC)	272	36,000
	1998 South Forida Classic (Palm-Aire CC)	267	40,500
Johnson, Kevin (3)	1997 Puget Sound Open (Indian Summer GC)	198 [52 holes] +	36,000
	1999 South Carolina Classic (The CC of South Carolina)	279	40,500
	2000 Permian Basin Open (The Club at Mission Dorado)	268	72,000
Johnson, Richard (2)	1999 Florida Classic (Gainesville CC)	270	40,500
(-)	2000 Monterey Peninsula Classic (Bayonet GC)	285	81,000
Johnson, Zach (2)	2003 Rheem Classic (Hardscrabble CC)	272 +	85,500
- 1	2003 Envirocare Utah Classic (Willow Creek CC)	267	81,000
Jones, Brendan	2004 LaSalle Bank Open (The Glen Club)	272	117,000
Jones, Kent (2)	2000 Shreveport Open (Southern Trace CC)	273	72,000
	2000 Greensboro Open (Sedgefield CC)	263	72,000
	2000 Groundburg Opon (Codquillia OC)	200	12,000
Julian, Jeff	1997 Dominion Open (The Dominion Club)	277	36,000

Player	Tournament(s)	Score	Money
Kamm, Brian	1992 Panama City Beach Classic (Hombre GC)	210 #	\$25,000
Kelly, Jerry (2)	1995 Alabama Classic (Cherokee Ridge CC)	273 +	36,000
	1995 Buffalo Open (Brierwood CC)	274	36,000
Kendall, Skip (2)	1994 Inland Empire Open (Moreno Valley Ranch GC)	197 *	36,000
, , , ,	1994 Carolina Classic (Prestonwood CC)	276	36,000
Klauk, Jeff	2003 Preferred Health Systems Wichita Open (Crestview CC)	265	85,500
Kraft, Greg	2005 Northeast Pennsylvania Classic (Glenmaura National GC)	267	81,000
Kresge, Cliff (2)	2002 Virginia Beach Open (TPC of Virginia Beach)	277 +	76,500
	2002 Hershey Open (Hershey GC)	276 +	76,500
Langham, Franklin (2)	1993 Permian Basin Open (The Club at Mission Dorado)	202 #+	27,000
3 , , , , , , , ,	2004 Rheem Classic (Hardscrabble CC)	265	85,500
Leggatt, lan	2000 Dayton Open (The GC at Yankee Trace)	276 +	76,500
Lehman, Tom (4)	1990 Reflection Ridge Open (Reflection Ridge GC)	202 #	20,000
zoriman, rom (1)	1991 Mississippi Gulf Coast Classic (Windance G&CC)	137 *+	25,000
	1991 South Carolina Classic (CC of South Carolina)	202 #+	25,000
	1991 Santa Rosa Open (Windsor GC)	207 #	20,000
Lickliter, Frank	1995 Boise Open (Hillcrest CC)	200 #	45.000
Long, Michael (2)	2001 Boise Open (Hillcrest CC)	270	100,080
cong, whomas (2)	2003 Virginia Beach Open (TPC of Virginia Beach)	277	81,000
Loustalot, Tim	1992 Lake City Classic (Lake City CC)	206 #	25,000
Lowery, Steve	1992 Tulsa Open (GC of Oklahoma)	213 #+	30,000
Maggert, Jeff (2)	1990 Knoxville Open (Willow Creek GC)	202 #+	20,000
viaggori, oon (2)	1990 Buffalo Open (Brierwood CC)	204 #+	20,000
Maginnes, John (3)	1995 San Jose Open (Almaden CC)	277	36,000
viaginilos, oonii (o)	1998 Dakota Dunes Open (Dakota Dunes CC)	274 +	58,500
	2001 Carolina Classic (TPC at Wakefield Plantation)	269	81,000
Martin, Casey	1998 Lakeland Classic (The Grasslands G&CC)	269	40,500
Martin, Doug	1993 South Texas Open (NorthShore CC)	287 +	27,000
Mast, Dick (4)	1990 Mississippi Gulf Coast Classic (Windance CC)	137 *+	20,000
vidot, Dick (4)	1990 Pensacola Open (Pensacola CC)	205 #	20,000
	1990 Fort Wayne Open (Orchard Ridge GC)	197 #	20,000
	1999 New Mexico Classic (Santa Ana GC)	267	40,500
Matteson, Troy (2)	2005 Virginia Beach Open (TPC of Virginia Beach)	275	81,000
iviatiosoff, froy (2)	2005 Mark Christopher Charity Classic (Empire Lakes GC)	271	85,500
McCallister, Blaine	2003 Northeast Pennsylvania Classic (Glenmaura National GC)	265	81,000
McCord, Gary	1991 Gateway Open (Gateway GC)	205 #	20,000
McGovern, Jim (3)	1990 Lake City Classic (Lake City CC)	202 #+	20,000
vicdoverii, Jiiii (J)	1990 New Haven Open (Yale GC)	201 #	20,000
	1990 Texarkana Open (Texarkana CC)	200 #	20,000
McKelvey, Rob	2000 Louisiana Open (Le Triomphe G&CC)	274	81,000
McKenzie, David	2005 Gila River Golf Classic (Whirlwind GC-Cattail Course)	268	81,000
McRoy, Spike (2)	2000 Dakota Dunes Open (Dakota Dunes CC)	270	90,000
vicnuy, spike (2)	2000 Dakota Dulles Open (Dakota Dulles CC) 2000 Tour Championship (RTJ Golf Trail-Highland Oaks)	272	99,000
Micheel, Shaun	1999 Greensboro Open (Sedgefield CC)	269	40,500
Miller, Andy	1 1 5	272 +	81,000
	2002 State Farm Open (Empire Lakes GC) 1990 Amarillo Open (Amarillo CC)	200 #	20,000
Miller, Lindy	2005 Canadian PGA Championship (Whistle Bear GC)		
Mills, Jon		269	81,000
Mitchell, Stiles	1998 Permian Basin Open (Club at Mission Dorado)	276 +	40,500
Moore, Patrick (3)	2002 Richmond Open (The Dominion Club)	268	76,500
	2002 Lake Erie Charity Classic (Peek'n Peak Resort-Upper Course)	275	76,500
Maara Tagaas	2002 Tour Championship (Senator Course at Capitol Hill)	206 #	108,000
Moore, Tommy	1993 Boise Open (Hillcrest CC)	199	36,000
Morland IV, David (2)	2002 Hibernia Southern Open (Southern Trace CC)	197 #	76,500
Morse, Andy	2003 SAS Carolina Classic (TPC at Wakefield Plantation) 2000 Utah Classic (Willow Creek CC)	268 269	90,000 72,000
		/hU	// [[[] []

Player	Tournament(s)	Score	Money
Moss, Perry	1992 Texarkana Open (Texarkana CC)	197 #	\$30,000
Murchison, Bill	1995 Tallahassee Open (Golden Eagle CC)	276	36,000
Murphy, Sean (6)	1992 Louisiana Open (Le Triomphe CC)	200 #	25,000
	1993 Central Georgia Open (River North CC)	205 #	27,000
	1993 Greater Greenville Classic (Verdae Greens GC)	271	27,000
	1993 Utah Classic (Riverside CC)	204 #+	27,000
	1993 Sonoma County Open (Windsor GC)	274	27,000
	1995 Philadelphia Classic (Philmont CC)	267	36,000
Nallen, Chris	2004 Gila River Golf Classic (Whirlwind GC)	260	85,500
Oberholser, Arron (2)	2002 Samsung Canadian PGA Championship (DiamondBack GC)	268	81,000
05011101301, 7111011 (2)	2002 Utah Classic (Willow Creek CC)	202 #	76,500
Ogilvie, Joe (4)	1998 Monterrey Open (Club Campestre)	274	45,000
ogiivic, soc (+)	1988 Greensboro Open (Sedgefield CC)	266	40,500
	2003 Jacob's Creek Open Championship (Kooyonga GC)	279	115,006
	2003 The Reese's Cup Classic (Hershey GC)	274	81,000
Oh, James	2003 Mark Christopher Charity Classic (Empire Lakes GC)	268 +	81,000
O'Malley, Peter (2)	2002 Clearwater Classic (Clearwater CC)	271	94,590
o ivialicy, i etel (Z)	2005 ING New Zealand PGA Championship (Clearwater CC)	274 +	113,684
Ott, Brad	2004 Price Cutter Charity Championship (Highland Springs CC)	263	94,500
Painter, Anthony	1998 Ozarks Open (Highland Springs CC)	267	40,500
Palmer, Ryan	2003 Clearwater Classic (Clearwater Resort)	271	110,520
Pappas, Deane (2)	2000 Greater Cleveland Open (Quail Hollow CC)	273	72,000
і арраз, реане (2)	2001 Monterrey Open (Club Campestre)	271	81,000
Pate, Alan	1993 Dakota Dunes Open (Dakota Dunes CC)	260 [68 holes]	31,500
Patton, Chris	1993 New Mexico Charity Classic (Valle Grande GC)	262	31,500
Paulson, Carl (2)	1999 Utah Classic (Willow Creek CC)	266	67,500
rduisuii, Gdii (Z)	1999 Boise Open (Hillcrest CC)	266	58,500
Paulson, Dennis	1998 Huntsville Open (Hampton Cove GC)	279 +	40,500
	1990 Yuma Open (Desert Hills GC)	198 #	20,000
Pearson, Rick (3)		210 #	
	1992 Tri-Cities Open (Meadow Springs CC)	273 +	25,000
D D-+	1994 Central Georgia Open (River North CC)		31,500
Perez, Pat	2000 Ozarks Open (Highland Springs CC)	270 +	76,500
Perry, Chris	1994 Utah Classic (Riverside CC)	205 #	31,500
Petersen, Scott	2000 Inland Empire Open (Empire Lakes GC)	268	72,000
Peterson, Matt	1995 Central Georgia Open (River North CC)	268	36,000
Points, D.A. (3)	2001 Inland Empire Open (Empire Lakes GC)	267 +	76,500
	2004 Northeast Pennsylvania Classic (Glenmaura National GC)	266 +	81,000
D . D'II	2004 Pete Dye West Virginia Classic (Pete Dye GC)	265	108,000
Porter, Bill	1994 Louisiana Open (Le Triomphe GC)	276	31,500
Postlewait, Dennis	1994 Wichita Open (Reflection Ridge GC)	271	31,500
Price, Rick	2005 Xerox Classic (Irondequoit CC)	269	99,000
Purdy, Ted	2003 First Tee Arkansas Classic (Diamante CC)	275 +	85,500
Quigley, Brett (2)	1996 Philadelphia Classic (Philmont CC)	273	36,000
0 : 5 (0)	2001 Arkansas Classic (Diamante CC)	276	81,000
Quinn, Fran (2)	1999 Dakota Dunes Open (Dakota Dunes CC)	270 +	63,000
	2000 Florida Classic (Gainesville CC)	271	72,000
Quinney, Jeff	2004 Oregon Classic (Shadow Hills CC)	275	81,000
Raulerson, Charles (2)	1998 Oregon Classic (Shadow Hills CC)	272	40,500
	1998 Inland Empire Open (Moreno Valley Ranch GC)	268	40,500
Reese, Don	1991 Lake City Open (Lake City CC)	198 #	25,000
Ridings, Tag	2002 Permian Basin Open (Midland CC)	272 +	76,500
Rollins, John	2001 Hershey Open (CC of Hershey)	273 +	76,500
Rose, Clarence	1995 Pensacola Classic (The Moors G&CC)	201 *	36,000
Royer III, Hugh (4)	1993 South Carolina Classic (CC of South Carolina)	273	27,000
	1993 Texarkana Open (Texarkana CC)	267	27,000
	1995 Dominion Open (The Dominion Club)	270 +	36,000

Player	Tournament(s)	Score	Money
	1995 Permian Basin Open (The Club at Mission Dorado)	275	\$36,000
Rummells, Dave (2)	1996 South Carolina Classic (CC of South Carolina)	276	36,000
	1997 Knoxville Open (Three Ridges GC)	271	36,000
Runge, Steve	2000 Richmond Open (Stonehenge G&CC)	272 +	72,000
Rymer, Charlie	1994 South Carolina Classic (CC of South Carolina)	274	31,500
Salazar, Roger	1991 South Texas Open (NorthShore CC)	219 #	20,000
Sauers, Gene	1998 South Carolina Classic (CC of South Carolina)	280	40,500
Scherrer, Tom (2)	1995 Knoxville Open (Three Ridges GC)	275 +	36,000
Schener, form (2)	1998 Upstate Classic (Verdae Greens GC)	200 *	40,500
Schuchart, Mike (3)		208 #	
Schuchart, Mike (3)	1993 Panama City Beach Classic (Hombre GC)	208 #	27,000
	1994 Tour Championship (Pumpkin Ridge GC)		40,500
0.1.1.1	1995 Ozarks Open (Highland Springs CC)	271 +	36,000
Schultz, Jason	2005 Chattanooga Classic (Black Creek Club)	266 +	81,000
Sheehan, Patrick	2002 Price Cutter Charity Championship (Highland Springs CC)	269	85,500
Silveira, Larry	1996 San Jose Open (Almaden CC)	207 *+	36,000
Skinner, Sonny (2)	1993 Shreveport Open (Southern Trace CC)	278	27,000
	1994 Dominion Open (The Dominion Club)	271	36,000
Slocum, Heath (3)	2001 Greater Cleveland Open (Quail Hollow CC)	267	76,500
	2001 Knoxville Open (Fox Den CC)	265	76,500
	2001 Omaha Classic (The Champions Club)	266	94,500
Small, Mike (2)	1997 Monterrey Open (Club Campestre)	270	40,500
	1997 Cleveland Open (Quail Hollow Resort-Devlin Course)	270	36,000
Smallridge, Ricky (2)	1990 Boise Open (Hillcrest CC)	199 #	20,000
	1991 Elizabethtown Open (Pine Valley CC)	201 #	20,000
Smith, Chris (5)	1995 Gateway Classic (Lake Forest G&CC)	203 *+	36,000
	1995 Dakota Dunes Open (Dakota Dunes CC)	272	36,000
	1997 Upstate Classic (Verdae Greens GC)	267	36,000
	1997 Dakota Dunes Open (Dakota Dunes CC)	268	54,000
	1997 Omaha Classic (Champions Club)	258	36,000
Smith, Taylor	1992 Permian Basin Open (The Club at Mission Dorado)	204 #	30,000
Sposa, Mike	1998 Boise Open (Hillcrest CC)	265	54,000
Springer, Mike (4)	1990 Bakersfield Open (Bakersfield CC)	209 #	20,000
opinigoi, iviiko (1)	1990 Reno Open (Northgate GC)	202 #	20,000
	1990 El Paso Open (Coronado CC)	204 #	20,000
	1992 Fresno Open (Fort Washington CC)	206 #	30,000
Stadler, Kevin (2)	2004 Lake Erie Charity Classic (Peek'n Peak Resort-Upper Course)	279 +	81,000
Stauler, Kevill (2)	2004 Scholarship America Showdown (Troy Burne GC)	273 +	85,500
Stankovyaki Baul	1996 Louisiana Open (Le Triomphe CC)	266	
Stankowski, Paul			36,000
Starkjohann, Chris	1998 St. Louis Golf Classic (Missouri Bluffs GC)	263	40,500
Steel, lain	1997 Boise Open (Hillcrest CC)	267	36,000
Stiles, Darron (3)	1999 Dominion Open (The Dominion Club)	279	45,000
	2000 Tri-Cities Open (Meadow Springs CC)	282	72,000
	2002 Knoxville Open (Fox Den CC)	272	76,500
Stockton Jr., Dave (2)	1993 Connecticut Open (Yale GC)	204 #	27,000
	1993 Hawkeye Open (Finkbine GC)	200 *	27,000
Stolz, Andre	2003 LaSalle Bank Open (The Glen Club)	271	90,000
Streck, Ron	1993 Yuma Open (Desert Hills CC)	201 #+	27,000
Sutherland, David	2001 Utah Classic (Willow Creek CC)	272	76,500
Tambellini, Roger (2)	2003 Albertsons Boise Open (Hillcrest CC)	267	108,000
	2005 Price Cutter Charity Championship (Highland Springs CC)	267	100,080
Tataurangi, Phil	1996 Tri-Cities Open (Meadow Springs CC)	267	36,000
Taylor, Vaughn	2003 Knoxville Open (Fox Den CC)	268 +	85,500
Thatcher, Roland	2002 Bank of America Monterey Peninsula Classic (Bayonet GC)	283	81,000
Thompson, Dicky (2)	1990 Baton Rouge Open (CC of Louisiana)	209 #	20,000
, , ,	1990 Elizabethtown Open (Pine Valley CC)	205 #+	20,000
	1991 El Paso Open (Coronado CC)	202 #	25,000

Player	Tournament(s)	Score	Money
	1992 Dakota Dunes Open (Dakota Dunes CC)	207 #+	\$25,000
Toledo, Esteban	2005 Lake Erie Charity Classic (Peek'n Peak Resort-Upper Course)	274	81,000
Tolles, Tommy (2)	1993 Ozarks Open (Highland Springs CC)	271 3	31,500
, , , , , ,	1994 Alabama Classic (Cherokee Ridge CC)	274	36,000
Tomasulo, Peter	2005 Alberta Classic (Redwood Meadows G&CC)	275	81,000
Toms, David (2)	1995 Greater Greenville Classic (Verdae Greens GC)	267 +	36,000
	1995 Wichita Open (Reflection Ridge GC)	269 +	36,000
Trahan, D.J.	2004 Miccosukee Championship (Miccosukee G&CC)	268	90,000
Tryba, Ted (3)	1990 Gateway Open (Gateway GC)	209 #+	20,000
•	1991 Utah Classic (Riverside CC)	202 #	20,000
	1992 Shreveport Open (Southern Trace CC)	202 #	30,000
Twiggs, Greg	1996 Cleveland Open (Quail Hollow Resort-Devlin Course)	270	36,000
Uresti, Omar	1994 Shreveport Open (Southern Trace CC)	270 +	31,500
Utley, Stan (3)	1993 Cleveland Open (Quail Hollow Resort)	271	49,500
	1995 Louisiana Open (Le Triomphe CC)	268	36,000
	1995 Miami Valley Open (Heatherwoode GC)	264	36,000
Van Pelt, Bo	2003 Omaha Classic (The Champions Club)	262	99,000
Vaughan, Bruce (2)	1994 Pensacola Classic (The Moors G&CC)	271	36,000
	1994 Permian Basin Open (The Club at Mission Dorado)	269	31,500
Veazey, Vance (3)	1998 Shreveport Open (Southern Trace CC)	280 +	40,500
,, , , ,	1999 Carolina Classic (Raleigh CC)	269	40,500
	2005 BellSouth Panama Championship (Panama GC)	272	94,500
Walcher, Rocky	1996 Omaha Classic (Champions Club)	267	36,000
Walker, Jimmy (2)	2004 BellSouth Panama Championship (Panama GC)	273	90,000
, ,,,,	2004 Chitimacha Louisiana Open (LeTriomphe CC)	272	85,500
Walters, Euan	2004 Jacob's Creek Open (Kooyonga GC)	275	145,586
Warren, Charles (3)	2002 BMW Charity Pro-Am (The Cliffs G&CC/Valley, Keowee Vineyards)	264	94,500
	2004 Samsung Canadian PGA Championship (Whistle Bear GC)	269	81,000
	2004 Cox Classic (Champions Run GC)	267	108,000
Watney, Nick	2004 Nationwide Tour Championship (Capitol Hill GC)	273	112,500
Webb, Gary (2)	1996 Dakota Dunes Open (Dakota Dunes CC)	275 +	45,000
	1999 Fort Smith Classic (Hardscrabble CC)	264	45,000
Wetterich, Brett (2)	2003 Chitimacha Louisiana Open (Le Triomphe CC)	264	85,500
	2004 Envirocare Utah Classic (Willow Creek CC)	272	81,000
Wilk, Vic	1994 Knoxville Open (Willow Creek GC)	275	36,000
Williamson, Tyler	2002 Preferred Health Systems Wichita Open (Crestview CC)	272	76,500
Willis, Garrett	2005 Envirocare Utah Classic (Willow Creek CC)	275	85,500
Wilson, John (2)	1998 Louisiana Open (Le Triomphe CC)	274	54,000
	1999 Dayton Open (The GC at Yankee Trace)	268	45,000
Woodland, Jeff (3)	1991 Dakota Dunes Open (Dakota Dunes CC-Boat Course)	196 #	25,000
	1992 Wichita Charity Classic (Reflection Ridge GC)	204 #+	25,000
	1992 Utah Classic (Riverside CC)	202 #	25,000
Wurtz, Mark	1997 Shreveport Open (Southern Trace CC)	275	36,000
Young, Kim	1990 Dakota Dunes Open (Dakota Dunes CC-Boat Course)	197 #	20,000
Zabriski, Bruce	1991 Panama City Beach Classic (Hombre GC)	208 #	20,000
Zokol, Richard	2001 Samsung Canadian PGA Championship	271	81,000
Zoller, Karl	1995 Cleveland Open (Quail Hollow Resort)	274 +	36,000
Zorkic, Zoran	2002 SAS Carolina Classic (TPC at Wakefield Plantation)	274	81,000

All-Time Statistical Records

Scoring	
1. Zach Johnson (2003)	68.97
2. Scott Gutschewski (2003)	69.00
3. Jason Gore (2005)	69.14
T4. Stewart Cink (1996)	69.40
Chris Smith (1997)	69.40
Greens in Regulation	
1. Jeff Gove (2004)	74.3
2. Scott Gump (2003)	74.1
3. David Branshaw (2005)	72.5
T4. Matt Peterson (2001)	72.4
David Branshaw (2003)	72.4
Franklin Langham (2004)	70.4
Franklin Langham (2004)	72.4
Jason Gore (2005)	72.4 72.4
0 ,	,

P	utting	
1. 2. 3. 4.	Zach Johnson (2003) Bob Heintz (2003) Ahmad Bateman (2000) Aaron Baddeley (2002) Josh Broadaway (2003)	1.699 1.708 1.712 1.718 1.723
E	agles	
2. 3. 4.	Todd Rose (2001) Chris Couch (2003) Charlie Wi (1998) Tom Carter (2003) Iain Steel (2001)	61.4 64.4 64.8 67.0 68.4
D	riving Distance	
1. 2. 3.	Victor Schwamkrug (2003) Bubba Watson (2005) Victor Schwamkrug (2004) Victor Schwamkrug (2002) Bubba Watson (2004)	339.3 334.0 330.9 328.5 323.5

Driving Accuracy	
1. Scott Gump (2004)	81.4
2. Scott Gump (2005)	80.7
3. John Morse (2004)	78.8
4. Heath Slocum (2001)	77.5
5. Greg Gregory (2000)	77.0
Total Driving	
1. Jason Gore (2005)	27
T2. J. J. Henry (1999)	36
Jason Bohn (2003)	36
4. Garrett Willis (1999)	37
5. Edward Fryatt (1999)	42

Sand Saves				
1.	Spike McRoy (1999)	71.4		
2.	Morris Hatalsky (2001)	69.4		
3.	Jim Benepe (2001)	67.7		
4.	Brad Fabel (2001)	67.3		
5.	Eric Booker (1998)	67.2		

Driving Accuracy 1998 David McCampbell

Birdies	
1. Scott Gutschewski (2003)	4.81
2. Zach Johnson (2003)	4.77
3. Joe Ogilvie (2003)	4.55
4. Jason Dufner (2003)	4.53
5. Chris Couch (2003)	4.49
All-Around	
	444
1. Zach Johnson (2003)	111
2. Kelly Gibson (1999)	133
3. Bob Burns (1998)	141
4. Carl Paulson (1999)	148

152

5. Edward Fryatt (1999)

Statistical Records (Year by Year)

Scori	na	Avg.
1990	Jeff Maggert	70.02
1991	Tom Lehman	70.06
1992	Lennie Clements	70.15
1993	Doug Martin	69.58
1994	Chris Perry	69.77
1995	Allen Doyle	69.79
1996	Stewart Cink	69.40
1997	Chris Smith	69.40
1998 Woody Austin		69.61
1999	Marco Dawson	69.81
2000	Chris Smith	70.11
2001	Tim Petrovic	69.68
2002	Patrick Moore	69.86
2003	Zach Johnson	68.97
2004	Franklin Langham	69.80
2005	Jason Gore	69.14
C	as in Donulation	D-4
	ns in Regulation	Pct.
1998	Perry Moss	72.0
1998 1999	Perry Moss Matt Peterson	72.0 71.5
1998 1999 2000	Perry Moss Matt Peterson Briny Baird	72.0 71.5 71.8
1998 1999 2000 2001	Perry Moss Matt Peterson Briny Baird Matt Peterson	72.0 71.5 71.8 72.4
1998 1999 2000 2001 2002	Perry Moss Matt Peterson Briny Baird Matt Peterson Scott Gump	72.0 71.5 71.8 72.4 74.1
1998 1999 2000 2001 2002 2003	Perry Moss Matt Peterson Briny Baird Matt Peterson Scott Gump David Branshaw	72.0 71.5 71.8 72.4 74.1 72.4
1998 1999 2000 2001 2002 2003 2004	Perry Moss Matt Peterson Briny Baird Matt Peterson Scott Gump David Branshaw Jeff Gove	72.0 71.5 71.8 72.4 74.1 72.4 74.3
1998 1999 2000 2001 2002 2003 2004 2005	Perry Moss Matt Peterson Briny Baird Matt Peterson Scott Gump David Branshaw Jeff Gove David Branshaw	72.0 71.5 71.8 72.4 74.1 72.4 74.3 72.5
1998 1999 2000 2001 2002 2003 2004 2005	Perry Moss Matt Peterson Briny Baird Matt Peterson Scott Gump David Branshaw Jeff Gove David Branshaw	72.0 71.5 71.8 72.4 74.1 72.4 74.3 72.5 Avg.
1998 1999 2000 2001 2002 2003 2004 2005 Puttin 1998	Perry Moss Matt Peterson Briny Baird Matt Peterson Scott Gump David Branshaw Jeff Gove David Branshaw Gene Sauers	72.0 71.5 71.8 72.4 74.1 72.4 74.3 72.5 Avg.
1998 1999 2000 2001 2002 2003 2004 2005 Puttir 1998 1999	Perry Moss Matt Peterson Briny Baird Matt Peterson Scott Gump David Branshaw Jeff Gove David Branshaw Gene Sauers Marco Dawson	72.0 71.5 71.8 72.4 74.1 72.4 74.3 72.5 Avg. 1.728 1.747
1998 1999 2000 2001 2002 2003 2004 2005 Puttin 1998 1999 2000	Perry Moss Matt Peterson Briny Baird Matt Peterson Scott Gump David Branshaw Jeff Gove David Branshaw Ig Gene Sauers Marco Dawson Ahmad Bateman	72.0 71.5 71.8 72.4 74.1 72.4 74.3 72.5 Avg. 1.728 1.747
1998 1999 2000 2001 2002 2003 2004 2005 Puttir 1998 1999 2000 2001	Perry Moss Matt Peterson Briny Baird Matt Peterson Scott Gump David Branshaw Jeff Gove David Branshaw Gene Sauers Marco Dawson Ahmad Bateman Deane Pappas	72.0 71.5 71.8 72.4 74.1 72.4 74.3 72.5 Avg. 1.728 1.747 1.712 1.725
1998 1999 2000 2001 2002 2003 2004 2005 Puttin 1998 1999 2000	Perry Moss Matt Peterson Briny Baird Matt Peterson Scott Gump David Branshaw Jeff Gove David Branshaw Ig Gene Sauers Marco Dawson Ahmad Bateman	72.0 71.5 71.8 72.4 74.1 72.4 74.3 72.5 Avg. 1.728 1.747

2005 Kim Felton

1.737

Eagle	s	Avg.
1990	Not calculated	
1991	Kelly Gibson	76.9
1992	Joey Rassett	87.0
1993	Guy Boros	101.0
1994	David Duval	90.0
	David Jackson	90.0
1995	Len Mattiace	100.8
1996	Steve Gotsche	96.8
1997	Chris Couch	88.2
1998	Charlie Wi	64.8
1999	Mathew Goggin	85.8
2000	Richard Johnson	103.2
2001	Todd Rose	61.4
2002	Mike Perez	81.0
2003	Chris Couch	64.4
2004	Victor Schwamkrug	72.0
2005	Jason Gore	77.4
Drivi	ng Distance	Yds.
1998	Stiles Mitchell	306.7
1999	Stiles Mitchell	301.5
2000	Mike Heinen	304.8
2001	Tom Carter	312.0
2002	Victor Schwamkrug	328.5
2003	Victor Schwamkrug	g339.3
2004	Victor Schwamkrug	330.9
2005	Bubba Watson	334.0

- 5111011		
1998	David McCampbell	75.5
1999	Brian Tennyson	75.4
2000	Greg Gregory	77.0
2001	Heath Slocum	77.5
2002	Scott Gump	76.3
2003	Scott Gump	75.7
2004	Scott Gump	81.4
2005	Scott Gump	80.7
Total	Driving	Total
1998	David Berganio, Jr.	44
1999	J.J. Henry	36
2000	Charles Warren	54
2001	Chad Campbell	48
2002	Patrick Moore	59
2002	I dilitik ividdic	00
2003	Jason Bohn	36
2003	Jason Bohn	36
2003 2004 2005	Jason Bohn Jeff Gove	36 51
2003 2004 2005	Jason Bohn Jeff Gove Jason Gore	36 51 27
2003 2004 2005 Sand	Jason Bohn Jeff Gove Jason Gore Saves	36 51 27 Pct.
2003 2004 2005 Sand 1998	Jason Bohn Jeff Gove Jason Gore Saves Eric Booker	36 51 27 Pct. 67.2
2003 2004 2005 Sand 1998 1999	Jason Bohn Jeff Gove Jason Gore Saves Eric Booker Spike McRoy	36 51 27 Pct. 67.2 71.4
2003 2004 2005 Sand 1998 1999 2000	Jason Bohn Jeff Gove Jason Gore Saves Eric Booker Spike McRoy Michael Allen	36 51 27 Pct. 67.2 71.4 63.3
2003 2004 2005 Sand 1998 1999 2000 2001	Jason Bohn Jeff Gove Jason Gore Saves Eric Booker Spike McRoy Michael Allen Morris Hatalsky	36 51 27 Pct. 67.2 71.4 63.3 69.4
2003 2004 2005 Sand 1998 1999 2000 2001 2002	Jason Bohn Jeff Gove Jason Gore Saves Eric Booker Spike McRoy Michael Allen Morris Hatalsky John Morse	36 51 27 Pct. 67.2 71.4 63.3 69.4 66.7 64.9 61.3
2003 2004 2005 Sand 1998 1999 2000 2001 2002 2003	Jason Bohn Jeff Gove Jason Gore Saves Eric Booker Spike McRoy Michael Allen Morris Hatalsky John Morse David Morland IV	36 51 27 Pct. 67.2 71.4 63.3 69.4 66.7 64.9
2003 2004 2005 Sand 1998 1999 2000 2001 2002 2003 2004	Jason Bohn Jeff Gove Jason Gore Saves Eric Booker Spike McRoy Michael Allen Morris Hatalsky John Morse David Morland IV Paul Gow	36 51 27 Pct. 67.2 71.4 63.3 69.4 66.7 64.9 61.3

Birdi	es	Avg.
1990	Not calculated	
1991	P.H. Horgan III	4.18
	Olin Browne	4.18
1992	John Flannery	4.16
1993	Eric Hoos	4.13
1994	Tommy Tolles	4.23
1995	Tom Scherrer	4.23
1996	Stewart Cink	4.43
1997	Chris Smith	4.48
1998	Notah Begay III	4.16
1999	Marco Dawson	4.27
2000	Vaughn Taylor	4.13
2001	Todd Barranger	4.30
	01 1147:1:	4.00
	Chad Wright	4.30
2002	Aaron Baddeley	4.30
2002 2003	•	4.38
	Aaron Baddeley	4.38
2003	Aaron Baddeley Scott Gutschewsl	4.38 ci 4.81
2003 2004 2005	Aaron Baddeley Scott Gutschewsl D.A. Points	4.38 ki 4.81 4.38
2003 2004 2005	Aaron Baddeley Scott Gutschewsl D.A. Points Steven Bowditch	4.38 ki 4.81 4.38 4.39
2003 2004 2005	Aaron Baddeley Scott Gutschewsl D.A. Points Steven Bowditch round	4.38 ki 4.81 4.38 4.39
2003 2004 2005 AII-A 1998	Aaron Baddeley Scott Gutschewsl D.A. Points Steven Bowditch round Bob Burns	4.38 4.38 4.39 Total 141
2003 2004 2005 AII-A 1998 1999	Aaron Baddeley Scott Gutschewsl D.A. Points Steven Bowditch round Bob Burns Kelly Gibson	4.38 4.38 4.38 4.39 Total 141 133
2003 2004 2005 AII-A 1998 1999 2000	Aaron Baddeley Scott Gutschewsl D.A. Points Steven Bowditch round Bob Burns Kelly Gibson Michael Allen	4.38 4.38 4.39 Total 141 133 160
2003 2004 2005 AII-A 1998 1999 2000 2001	Aaron Baddeley Scott Gutschewsl D.A. Points Steven Bowditch round Bob Burns Kelly Gibson Michael Allen Rod Pampling	4.38 4.81 4.38 4.39 Total 141 133 160 214
2003 2004 2005 AII-A 1998 1999 2000 2001 2002	Aaron Baddeley Scott Gutschewsl D.A. Points Steven Bowditch round Bob Burns Kelly Gibson Michael Allen Rod Pampling Todd Barranger	4.38 4.81 4.38 4.39 Total 141 133 160 214 212

PGA TOUR Wins by Former Nationwide Tour Players

	1.	Bruce Fleisher	1991 New England Classic
		John Daly	1991 PGA Championship
		John Daly	1992 B.C. Open
		Jim McGovern	1993 Shell Houston Open
		Mike Standly	1993 Freeport-McMoRan Classic
		Jeff Maggert	1993 Walt Disney World/Oldsmobile Classic
		Mike Springer	1994 Kmart Greater Greensboro Open
		Mike Heinen	1994 Shell Houston Open
		John Daly	1994 BellSouth Classic
		Tom Lehman	1994 Memorial Tournament
		Ernie Els	1994 U.S. Open
		Brian Henninger	1994 Deposit Guaranty Classic
		Steve Lowery	1994 Sprint International
		Mike Springer	1994 Greater Milwaukee Open
		John Morse	1995 United Airlines Hawaiian Open
		Ernie Els	1995 GTE Byron Nelson Classic
		Tom Lehman	1995 Colonial National Invitation
			1995 Anheuser-Busch Golf Classic
		Ted Tryba	
		John Daly	1995 British Open
		Woody Austin	1995 Buick Open
		Jim Furyk	1995 Las Vegas Invitational
		Jim Furyk	1996 United Airlines Hawaiian Open
	٠.	Tim Herron	1996 Honda Classic
		Paul Goydos	1996 Bay Hill Invitational
		Steve Stricker	1996 Kemper Open
		Ernie Els	1996 Buick Classic
		Steve Stricker	1996 Motorola Western Open
		Tom Lehman	1996 British Open
		Willie Wood	1996 Deposit Guaranty Classic
		Clarence Rose	1996 Sprint International
		Guy Boros	1996 Greater Vancouver Open
		Tom Lehman	1996 TOUR Championship
		Stuart Appleby	1997 Honda Classic
3		Ernie Els	1997 U.S. Open
3	5.	Ernie Els	1997 Buick Classic
31	6.	David Toms	1997 Quad City Classic
3	7.	Stewart Cink	1997 Canon Greater Hartford Open
3	8.	Tim Herron	1997 LaCantera Texas Open
3	9.	David Duval	1997 Michelob Championship at Kingsmill
41	0.	David Duval	1997 Walt Disney World/Oldsmobile Classic
4	1.	David Duval	1997 TOUR Championship
4:	2.	David Duval	1998 Tucson Chrysler Classic
4:	3.	Ernie Els	1998 Bay Hill Invitational
4	4.	Trevor Dodds	1998 Greater Greensboro Chrysler Classic
4	5.	David Duval	1998 Shell Houston Open
41	6.	Stuart Appleby	1998 Kemper Open
		J.P. Hayes	1998 Buick Classic
		Joe Durant	1998 Motorola Western Open
	9.	Olin Browne	1998 Canon Greater Hartford Open
	0.	David Duval	1998 NEC World Series of Golf
	1.	Brandel Chamblee	1998 Greater Vancouver Open
		Chris Perry	1998 B.C. Open
	3.	David Duval	1998 Michelob Championship at Kingsmill
		Jim Furyk	1998 Las Vegas Invitational
	5.	David Duval	1999 Mercedes Championships
	6.	David Duval	1999 Bob Hope Chrysler Classic
	7.	Ernie Els	1999 Nissan Open
0	7.	LIME LIS	1000 INISSAII UPEII

58.	Jeff Maggert	1999 WGC-Accenture Match Play Championship
59.	Tim Herron	1999 Bay Hill Invitational
60.	David Duval	1999 PLAYERS Championship
61.	David Duval	1999 BellSouth Classic
62.	Stuart Appleby	1999 Shell Houston Open
63.	Olin Browne	1999 MasterCard Colonial
64.	Ted Tryba	1999 FedEx St. Jude Classic
65.	J.L. Lewis	1999 John Deere Classic
66.	Brent Geiberger	1999 Canon Greater Hartford Open
67.	Tom Pernice Jr.	1999 Buick Open
68.	David Toms	1999 Sprint International
69.	Notah Begay	1999 Reno-Tahoe Open
70.	David Toms	1999 Buick Challenge
71.	Notah Begay	1999 Michelob Championship at Kingsmill
72.	Jim Furyk	1999 Las Vegas Invitational
73.	Brian Henninger	1999 Southern Farm Bureau Classic
74.	Tom Lehman	2000 Phoenix Open
75.	Jim Carter	2000 Touchstone Energy Tucson Open
76.	Jim Furyk	2000 Doral-Ryder Open
77.	Stewart Cink	2000 MCI Classic
78.	Tom Scherrer	2000 Kemper Insurance Open
79.	Dennis Paulson	2000 Buick Classic
80.	Notah Begay	2000 FedEx St. Jude Classic
81.	Notah Begay	2000 Canon Greater Hartford Open
82.	Michael Clark	2000 John Deere Classic
83.	Ernie Els	2000 International
84.	Chris DiMarco	2000 SEI Pennsylvania Classic
85.	David Duval	2000 Buick Challenge
86.	David Toms	2000 Michelob Championship at Kingsmill
87.	Steve Lowery	2000 Southern Farm Bureau Classic
88.	Steve Stricker	2001 WGC-Accenture Match Play Championship
89.	Jim Furyk	2001 Mercedes Championships
90.	Garrett Willis	2001 Touchstone Energy Tucson Open
91.	Joe Durant	2001 Bob Hope Chrysler Classic
92.	Joe Durant	2001 Genuity Championship
93.	David Toms	2001 Compaq Classic of New Orleans
94.	Frank Lickliter	2001 Kemper Insurance Open
95.	David Duval	2001 Reinper insurance open 2001 British Open
	David Duvai David Gossett	2001 John Deere Classic
96.		2001 John Deere Classic 2001 International
97.	Tom Pernice Jr.	
98.	David Toms	2001 PGA Championship
99.	Joel Edwards	2001 Air Canada Championship
100.	David Toms	2001 Michelob Championship at Kingsmill
101.	Chris DiMarco	2001 Buick Challenge
102.	Cameron Beckman	2001 Southern Farm Bureau Classic
103.	Jerry Kelly	2002 Sony Open in Hawaii
104.	Chris DiMarco	2002 Phoenix Open
105.	Matt Gogel	2002 AT&T Pebble Beach National Pro-Am
106.	Len Mattiace	2002 Nissan Open
107.	Kevin Sutherland	2002 WGC-Accenture Match Play Championship
108.	lan Leggatt	2002 Touchstone Energy Tucson Open
109.	Ernie Els	2002 Genuity Championship
110.	Craig Perks	2002 PLAYERS Championship
111.	Jim Furyk	2002 Memorial
112.	Chris Smith	2002 Buick Classic
113.	Len Mattiace	2002 FedEx St. Jude Classic
114.	Jerry Kelly	2002 Advil Western Open

PGA TOUR Wins by Former Nationwide Tour Players

115. Ernie Els 2002 British Open 116. Spike McRoy 2002 B.C. Open 117. J.P. Hayes 2002 John Deere Classic 118. Chris Riley 2002 Reno-Tahoe Open 119. Gene Sauers 2002 Air Canada Championship 120. John Rollins 2002 Bell Canadian Open 121. Phil Tataurangi 2002 Invensys Classic at Las Vegas 122. Bob Burns 2002 Disney Golf Classic 123. Jonathan Byrd 2002 Buick Challenge 124. Ernie Els 2003 Mercedes Championships 125. Ernie Els 2003 Sony Open 126. Frank Lickliter 2003 Chrysler Classic of Tucson 127. Ben Crane 2003 Bell South Classic 128. Steve Flesch 2003 HP Classic of New Orleans 129. David Toms 2003 Wachovia Championship 130. Jim Furyk 2003 U.S. Open 131. David Toms 2003 FedEx St. Jude Classic 132. Jim Furyk 2003 Buick Open 133. Shaun Micheel 2003 PGA Championship 134. J.L. Lewis 2003 84 Lumber Classic of Pennsylvania 135. Tommy Armour III 2003 Valero Texas Open 136. Stuart Appleby 2004 Mercedes Championship 137. Chad Campbell 2003 TOUR Championship 138. Stuart Appleby 2004 Mercedes Championship 139. Ernie Els 2004 Sony Open 140. John Daly 2004 Buick Invitational 141. Heath Slocum 2004 Chrysler Classic of Tucson 142. Chad Campbell 2004 Bay Hill Invitational 143. Zach Johnson 2004 BellSouth Classic 144. Stewart Cink 2004 MCI Heritage 145. Steve Flesch 2004 Bank of America Colonial			
117. J.P. Hayes 2002 John Deere Classic 118. Chris Riley 2002 Reno-Tahoe Open 119. Gene Sauers 2002 Air Canada Championship 120. John Rollins 2002 Bell Canadian Open 121. Phil Tataurangi 2002 Invensys Classic at Las Vegas 122. Bob Burns 2002 Disney Golf Classic 123. Jonathan Byrd 2002 Buick Challenge 124. Ernie Els 2003 Mercedes Championships 125. Ernie Els 2003 Sony Open 126. Frank Lickliter 2003 Chrysler Classic of Tucson 127. Ben Crane 2003 BellSouth Classic 128. Steve Flesch 2003 HP Classic of New Orleans 129. David Toms 2003 Wachovia Championship 130. Jim Furyk 2003 U.S. Open 131. David Toms 2003 FedEx St. Jude Classic 132. Jim Furyk 2003 Buick Open 133. Shaun Micheel 2003 PGA Championship 134. J.L. Lewis 2003 84 Lumber Classic of Pennsylvania 135. Tommy Armour III 2003 Valero Texas Open 136. Stuart Appleby 2003 Las Vegas Invitational 137. Chad Campbell 2003 TOUR Championship 138. Stuart Appleby 2004 Mercedes Championship 139. Ernie Els 2004 Sony Open 140. John Daly 2004 Buick Invitational 141. Heath Slocum 2004 Chrysler Classic of Tucson 142. Chad Campbell 2004 Bay Hill Invitational 143. Zach Johnson 2004 BellSouth Classic 144. Stewart Cink 2004 MCI Heritage	115.	Ernie Els	2002 British Open
118. Chris Riley 2002 Reno-Tahoe Open 119. Gene Sauers 2002 Air Canada Championship 120. John Rollins 2002 Bell Canadian Open 121. Phil Tataurangi 2002 Invensys Classic at Las Vegas 122. Bob Burns 2002 Disney Golf Classic 123. Jonathan Byrd 2002 Buick Challenge 124. Ernie Els 2003 Mercedes Championships 125. Ernie Els 2003 Sony Open 126. Frank Lickliter 2003 Chrysler Classic of Tucson 127. Ben Crane 2003 Bell South Classic 128. Steve Flesch 2003 HP Classic of New Orleans 129. David Toms 2003 Wachovia Championship 130. Jim Furyk 2003 U.S. Open 131. David Toms 2003 FedEx St. Jude Classic 132. Jim Furyk 2003 Buick Open 133. Shaun Micheel 2003 PGA Championship 134. J.L. Lewis 2003 84 Lumber Classic of Pennsylvania 135. Tommy Armour III 2003 Valero Texas Open 136. Stuart Appleby 2003 Las Vegas Invitational 137. Chad Campbell 2003 TOUR Championship 138. Stuart Appleby 2004 Mercedes Championship 139. Ernie Els 2004 Sony Open 140. John Daly 2004 Buick Invitational 141. Heath Slocum 2004 Bell South Classic 142. Chad Campbell 2004 Bay Hill Invitational 143. Zach Johnson 2004 Bell South Classic 144. Stewart Cink 2004 MCI Heritage	116.	Spike McRoy	2002 B.C. Open
119. Gene Sauers 2002 Air Canada Championship 120. John Rollins 2002 Bell Canadian Open 121. Phil Tataurangi 2002 Invensys Classic at Las Vegas 122. Bob Burns 2002 Disney Golf Classic 123. Jonathan Byrd 2002 Buick Challenge 124. Ernie Els 2003 Mercedes Championships 125. Ernie Els 2003 Sony Open 126. Frank Lickliter 2003 Chrysler Classic of Tucson 127. Ben Crane 2003 Bell South Classic 128. Steve Flesch 2003 HP Classic of New Orleans 129. David Toms 2003 Wachovia Championship 130. Jim Furyk 2003 U.S. Open 131. David Toms 2003 FedEx St. Jude Classic 132. Jim Furyk 2003 Buick Open 133. Shaun Micheel 2003 PGA Championship 134. J.L. Lewis 2003 84 Lumber Classic of Pennsylvania 135. Tommy Armour III 2003 Valero Texas Open 136. Stuart Appleby 2003 Las Vegas Invitational 137. Chad Campbell 2003 TOUR Championship 138. Stuart Appleby 2004 Mercedes Championship 139. Ernie Els 2004 Sony Open 140. John Daly 2004 Buick Invitational 141. Heath Slocum 2004 By Hill Invitational 142. Chad Campbell 2004 Bell South Classic 144. Stewart Cink 2004 MCI Heritage	117.	J.P. Hayes	2002 John Deere Classic
120. John Rollins 2002 Bell Canadian Open 121. Phil Tataurangi 2002 Invensys Classic at Las Vegas 122. Bob Burns 2002 Disney Golf Classic 123. Jonathan Byrd 2002 Buick Challenge 124. Ernie Els 2003 Mercedes Championships 125. Ernie Els 2003 Sony Open 126. Frank Lickliter 2003 Chrysler Classic of Tucson 127. Ben Crane 2003 BellSouth Classic 128. Steve Flesch 2003 HP Classic of New Orleans 129. David Toms 2003 Wachovia Championship 130. Jim Furyk 2003 U.S. Open 131. David Toms 2003 FedEx St. Jude Classic 132. Jim Furyk 2003 Buick Open 133. Shaun Micheel 2003 PGA Championship 134. J.L. Lewis 2003 84 Lumber Classic of Pennsylvania 135. Tommy Armour III 2003 Valero Texas Open 136. Stuart Appleby 2003 Las Vegas Invitational 137. Chad Campbell 2003 TOUR Championship 138. Stuart Appleby 2004 Mercedes Championships 139. Ernie Els 2004 Sony Open 140. John Daly 2004 Buick Invitational 141. Heath Slocum 2004 Chrysler Classic of Tucson 142. Chad Campbell 2004 BellSouth Classic 143. Zach Johnson 2004 BellSouth Classic	118.	Chris Riley	2002 Reno-Tahoe Open
121. Phil Tataurangi 2002 Invensys Classic at Las Vegas 122. Bob Burns 2002 Disney Golf Classic 123. Jonathan Byrd 2002 Buick Challenge 124. Ernie Els 2003 Mercedes Championships 125. Ernie Els 2003 Chrysler Classic of Tucson 127. Ben Crane 2003 BellSouth Classic 128. Steve Flesch 2003 HP Classic of New Orleans 129. David Toms 2003 Wachovia Championship 130. Jim Furyk 2003 U.S. Open 131. David Toms 2003 FedEx St. Jude Classic 132. Jim Furyk 2003 Buick Open 133. Shaun Micheel 2003 PGA Championship 134. J.L. Lewis 2003 84 Lumber Classic of Pennsylvania 135. Tommy Armour III 2003 Valero Texas Open 136. Stuart Appleby 2003 Las Vegas Invitational 137. Chad Campbell 2003 TOUR Championship 138. Stuart Appleby 2004 Mercedes Championship 139. Ernie Els 2004 Sony Open 140. John Daly 2004 Buick Invitational 141. Heath Slocum 2004 Chrysler Classic of Tucson 142. Chad Campbell 2004 BellSouth Classic 144. Stewart Cink 2004 MCI Heritage	119.	Gene Sauers	2002 Air Canada Championship
122.Bob Burns2002 Disney Golf Classic123.Jonathan Byrd2002 Buick Challenge124.Ernie Els2003 Mercedes Championships125.Ernie Els2003 Sony Open126.Frank Lickliter2003 Chrysler Classic of Tucson127.Ben Crane2003 BellSouth Classic128.Steve Flesch2003 HP Classic of New Orleans129.David Toms2003 Wachovia Championship130.Jim Furyk2003 U.S. Open131.David Toms2003 FedEx St. Jude Classic132.Jim Furyk2003 Buick Open133.Shaun Micheel2003 PGA Championship134.J.L. Lewis2003 84 Lumber Classic of Pennsylvania135.Tommy Armour III2003 Valero Texas Open136.Stuart Appleby2003 Las Vegas Invitational137.Chad Campbell2003 TOUR Championship138.Stuart Appleby2004 Mercedes Championships139.Ernie Els2004 Sony Open140.John Daly2004 Buick Invitational141.Heath Slocum2004 Chrysler Classic of Tucson142.Chad Campbell2004 BellSouth Classic143.Zach Johnson2004 MCI Heritage	120.	John Rollins	2002 Bell Canadian Open
123. Jonathan Byrd 2002 Buick Challenge 124. Ernie Els 2003 Mercedes Championships 125. Ernie Els 2003 Sony Open 126. Frank Lickliter 2003 Chrysler Classic of Tucson 127. Ben Crane 2003 BellSouth Classic 128. Steve Flesch 2003 HP Classic of New Orleans 129. David Toms 2003 Wachovia Championship 130. Jim Furyk 2003 U.S. Open 131. David Toms 2003 FedEx St. Jude Classic 132. Jim Furyk 2003 Buick Open 133. Shaun Micheel 2003 PGA Championship 134. J.L. Lewis 2003 84 Lumber Classic of Pennsylvania 135. Tommy Armour III 2003 Valero Texas Open 136. Stuart Appleby 2003 Las Vegas Invitational 137. Chad Campbell 2003 TOUR Championship 138. Stuart Appleby 2004 Mercedes Championship 139. Ernie Els 2004 Sony Open 140. John Daly 2004 Buick Invitational 141. Heath Slocum 2004 Chrysler Classic of Tucson 142. Chad Campbell 2004 BellSouth Classic 143. Zach Johnson 2004 BellSouth Classic	121.	Phil Tataurangi	2002 Invensys Classic at Las Vegas
124.Ernie Els2003 Mercedes Championships125.Ernie Els2003 Sony Open126.Frank Lickliter2003 Chrysler Classic of Tucson127.Ben Crane2003 BellSouth Classic128.Steve Flesch2003 HP Classic of New Orleans129.David Toms2003 Wachovia Championship130.Jim Furyk2003 U.S. Open131.David Toms2003 FedEx St. Jude Classic132.Jim Furyk2003 Buick Open133.Shaun Micheel2003 PGA Championship134.J.L. Lewis2003 84 Lumber Classic of Pennsylvania135.Tommy Armour III2003 Valero Texas Open136.Stuart Appleby2003 Las Vegas Invitational137.Chad Campbell2003 TOUR Championship138.Stuart Appleby2004 Mercedes Championships139.Ernie Els2004 Sony Open140.John Daly2004 Buick Invitational141.Heath Slocum2004 Chrysler Classic of Tucson142.Chad Campbell2004 Bay Hill Invitational143.Zach Johnson2004 BellSouth Classic144.Stewart Cink2004 MCI Heritage	122.	Bob Burns	2002 Disney Golf Classic
125. Ernie Els 2003 Sony Open 126. Frank Lickliter 2003 Chrysler Classic of Tucson 127. Ben Crane 2003 BellSouth Classic 128. Steve Flesch 2003 HP Classic of New Orleans 129. David Toms 2003 Wachovia Championship 130. Jim Furyk 2003 U.S. Open 131. David Toms 2003 FedEx St. Jude Classic 132. Jim Furyk 2003 Buick Open 133. Shaun Micheel 2003 PGA Championship 134. J.L. Lewis 2003 84 Lumber Classic of Pennsylvania 135. Tormny Armour III 2003 Valero Texas Open 136. Stuart Appleby 2003 Las Vegas Invitational 137. Chad Campbell 2003 TOUR Championship 138. Stuart Appleby 2004 Mercedes Championships 139. Ernie Els 2004 Sony Open 140. John Daly 2004 Buick Invitational 141. Heath Slocum 2004 Chrysler Classic of Tucson 142. Chad Campbell 2004 BellSouth Classic 144. Stewart Cink 2004 MCI Heritage	123.	Jonathan Byrd	2002 Buick Challenge
126.Frank Lickliter2003 Chrysler Classic of Tucson127.Ben Crane2003 BellSouth Classic128.Steve Flesch2003 HP Classic of New Orleans129.David Toms2003 Wachovia Championship130.Jim Furyk2003 U.S. Open131.David Toms2003 FedEx St. Jude Classic132.Jim Furyk2003 Buick Open133.Shaun Micheel2003 PGA Championship134.J.L. Lewis2003 84 Lumber Classic of Pennsylvania135.Tommy Armour III2003 Valero Texas Open136.Stuart Appleby2003 Las Vegas Invitational137.Chad Campbell2003 TOUR Championship138.Stuart Appleby2004 Mercedes Championships139.Ernie Els2004 Sony Open140.John Daly2004 Buick Invitational141.Heath Slocum2004 Chrysler Classic of Tucson142.Chad Campbell2004 Bay Hill Invitational143.Zach Johnson2004 BellSouth Classic144.Stewart Cink2004 MCI Heritage	124.	Ernie Els	2003 Mercedes Championships
127.Ben Crane2003 BellSouth Classic128.Steve Flesch2003 HP Classic of New Orleans129.David Toms2003 Wachovia Championship130.Jim Furyk2003 U.S. Open131.David Toms2003 FedEx St. Jude Classic132.Jim Furyk2003 Buick Open133.Shaun Micheel2003 PGA Championship134.J.L. Lewis2003 84 Lumber Classic of Pennsylvania135.Tommy Armour III2003 Valero Texas Open136.Stuart Appleby2003 Las Vegas Invitational137.Chad Campbell2003 TOUR Championship138.Stuart Appleby2004 Mercedes Championships139.Ernie Els2004 Sony Open140.John Daly2004 Buick Invitational141.Heath Slocum2004 Chrysler Classic of Tucson142.Chad Campbell2004 Bay Hill Invitational143.Zach Johnson2004 BellSouth Classic144.Stewart Cink2004 MCI Heritage	125.	Ernie Els	2003 Sony Open
128. Steve Flesch 2003 HP Classic of New Orleans 129. David Toms 2003 Wachovia Championship 130. Jim Furyk 2003 U.S. Open 131. David Toms 2003 FedEx St. Jude Classic 132. Jim Furyk 2003 Buick Open 133. Shaun Micheel 2003 PGA Championship 134. J.L. Lewis 2003 84 Lumber Classic of Pennsylvania 135. Tommy Armour III 2003 Valero Texas Open 136. Stuart Appleby 2003 Las Vegas Invitational 137. Chad Campbell 2003 TOUR Championship 138. Stuart Appleby 2004 Mercedes Championships 139. Ernie Els 2004 Sony Open 140. John Daly 2004 Buick Invitational 141. Heath Slocum 2004 Chrysler Classic of Tucson 142. Chad Campbell 2004 BellSouth Classic 143. Zach Johnson 2004 BellSouth Classic 144. Stewart Cink 2004 MCI Heritage	126.	Frank Lickliter	2003 Chrysler Classic of Tucson
129. David Toms 2003 Wachovia Championship 130. Jim Furyk 2003 U.S. Open 131. David Toms 2003 FedEx St. Jude Classic 132. Jim Furyk 2003 Buick Open 133. Shaun Micheel 2003 PGA Championship 134. J.L. Lewis 2003 84 Lumber Classic of Pennsylvania 135. Tommy Armour III 2003 Valero Texas Open 136. Stuart Appleby 2003 Las Vegas Invitational 137. Chad Campbell 2003 TOUR Championship 138. Stuart Appleby 2004 Mercedes Championships 139. Ernie Els 2004 Sony Open 140. John Daly 2004 Buick Invitational 141. Heath Slocum 2004 Chrysler Classic of Tucson 142. Chad Campbell 2004 Bay Hill Invitational 143. Zach Johnson 2004 BellSouth Classic 144. Stewart Cink 2004 MCI Heritage	127.	Ben Crane	2003 BellSouth Classic
130. Jim Furyk 2003 U.S. Open 131. David Toms 2003 FedEx St. Jude Classic 132. Jim Furyk 2003 Buick Open 133. Shaun Micheel 2003 PGA Championship 134. J.L. Lewis 2003 84 Lumber Classic of Pennsylvania 135. Tommy Armour III 2003 Valero Texas Open 136. Stuart Appleby 2003 Las Vegas Invitational 137. Chad Campbell 2003 TOUR Championship 138. Stuart Appleby 2004 Mercedes Championship 139. Ernie Els 2004 Sony Open 140. John Daly 2004 Buick Invitational 141. Heath Slocum 2004 Chrysler Classic of Tucson 142. Chad Campbell 2004 Bay Hill Invitational 143. Zach Johnson 2004 BellSouth Classic 144. Stewart Cink 2004 MCI Heritage	128.	Steve Flesch	2003 HP Classic of New Orleans
131.David Toms2003 FedEx St. Jude Classic132.Jim Furyk2003 Buick Open133.Shaun Micheel2003 PGA Championship134.J.L. Lewis2003 84 Lumber Classic of Pennsylvania135.Tommy Armour III2003 Valero Texas Open136.Stuart Appleby2003 Las Vegas Invitational137.Chad Campbell2003 TOUR Championship138.Stuart Appleby2004 Mercedes Championships139.Ernie Els2004 Sony Open140.John Daly2004 Buick Invitational141.Heath Slocum2004 Chrysler Classic of Tucson142.Chad Campbell2004 Bay Hill Invitational143.Zach Johnson2004 BellSouth Classic144.Stewart Cink2004 MCI Heritage	129.	David Toms	2003 Wachovia Championship
132. Jim Furyk 2003 Buick Open 133. Shaun Micheel 2003 PGA Championship 134. J.L. Lewis 2003 84 Lumber Classic of Pennsylvania 135. Tommy Armour III 2003 Valero Texas Open 136. Stuart Appleby 2003 Las Vegas Invitational 137. Chad Campbell 2003 TOUR Championship 138. Stuart Appleby 2004 Mercedes Championships 139. Ernie Els 2004 Sony Open 140. John Daly 2004 Buick Invitational 141. Heath Slocum 2004 Chrysler Classic of Tucson 142. Chad Campbell 2004 Bay Hill Invitational 143. Zach Johnson 2004 BellSouth Classic 144. Stewart Cink 2004 MCI Heritage	130.	Jim Furyk	2003 U.S. Open
133. Shaun Micheel 2003 PGA Championship 134. J.L. Lewis 2003 84 Lumber Classic of Pennsylvania 135. Tommy Armour III 2003 Valero Texas Open 136. Stuart Appleby 2003 Las Vegas Invitational 137. Chad Campbell 2003 TOUR Championship 138. Stuart Appleby 2004 Mercedes Championships 139. Ernie Els 2004 Sony Open 140. John Daly 2004 Buick Invitational 141. Heath Slocum 2004 Chrysler Classic of Tucson 142. Chad Campbell 2004 Bay Hill Invitational 143. Zach Johnson 2004 BellSouth Classic 144. Stewart Cink 2004 MCI Heritage	131.	David Toms	2003 FedEx St. Jude Classic
134. J.L. Lewis 2003 84 Lumber Classic of Pennsylvania 135. Tommy Armour III 2003 Valero Texas Open 136. Stuart Appleby 2003 Las Vegas Invitational 137. Chad Campbell 2003 TOUR Championship 138. Stuart Appleby 2004 Mercedes Championships 139. Ernie Els 2004 Sony Open 140. John Daly 2004 Buick Invitational 141. Heath Slocum 2004 Chrysler Classic of Tucson 142. Chad Campbell 2004 Bay Hill Invitational 143. Zach Johnson 2004 BellSouth Classic 144. Stewart Cink 2004 MCI Heritage	132.	Jim Furyk	2003 Buick Open
135.Tommy Armour III2003 Valero Texas Open136.Stuart Appleby2003 Las Vegas Invitational137.Chad Campbell2003 TOUR Championship138.Stuart Appleby2004 Mercedes Championships139.Ernie Els2004 Sony Open140.John Daly2004 Buick Invitational141.Heath Slocum2004 Chrysler Classic of Tucson142.Chad Campbell2004 Bay Hill Invitational143.Zach Johnson2004 BellSouth Classic144.Stewart Cink2004 MCI Heritage	133.	Shaun Micheel	2003 PGA Championship
136.Stuart Appleby2003 Las Vegas Invitational137.Chad Campbell2003 TOUR Championship138.Stuart Appleby2004 Mercedes Championships139.Ernie Els2004 Sony Open140.John Daly2004 Buick Invitational141.Heath Slocum2004 Chrysler Classic of Tucson142.Chad Campbell2004 Bay Hill Invitational143.Zach Johnson2004 BellSouth Classic144.Stewart Cink2004 MCI Heritage	134.	J.L. Lewis	2003 84 Lumber Classic of Pennsylvania
137.Chad Campbell2003 TOUR Championship138.Stuart Appleby2004 Mercedes Championships139.Ernie Els2004 Sony Open140.John Daly2004 Buick Invitational141.Heath Slocum2004 Chrysler Classic of Tucson142.Chad Campbell2004 Bay Hill Invitational143.Zach Johnson2004 BellSouth Classic144.Stewart Cink2004 MCI Heritage	135.	Tommy Armour III	2003 Valero Texas Open
138.Stuart Appleby2004 Mercedes Championships139.Ernie Els2004 Sony Open140.John Daly2004 Buick Invitational141.Heath Slocum2004 Chrysler Classic of Tucson142.Chad Campbell2004 Bay Hill Invitational143.Zach Johnson2004 BellSouth Classic144.Stewart Cink2004 MCI Heritage	136.	Stuart Appleby	2003 Las Vegas Invitational
139.Ernie Els2004 Sony Open140.John Daly2004 Buick Invitational141.Heath Slocum2004 Chrysler Classic of Tucson142.Chad Campbell2004 Bay Hill Invitational143.Zach Johnson2004 BellSouth Classic144.Stewart Cink2004 MCI Heritage	137.	Chad Campbell	2003 TOUR Championship
140. John Daly 2004 Buick Invitational 141. Heath Slocum 2004 Chrysler Classic of Tucson 142. Chad Campbell 2004 Bay Hill Invitational 143. Zach Johnson 2004 BellSouth Classic 144. Stewart Cink 2004 MCI Heritage	138.	Stuart Appleby	2004 Mercedes Championships
 141. Heath Slocum 142. Chad Campbell 143. Zach Johnson 144. Stewart Cink 2004 Chrysler Classic of Tucson 2004 Bay Hill Invitational 140. Stewart Cink 2004 MCI Heritage 	139.	Ernie Els	2004 Sony Open
142.Chad Campbell2004 Bay Hill Invitational143.Zach Johnson2004 BellSouth Classic144.Stewart Cink2004 MCI Heritage	140.	John Daly	2004 Buick Invitational
143. Zach Johnson 2004 BellSouth Classic144. Stewart Cink 2004 MCI Heritage	141.	Heath Slocum	,
144. Stewart Cink 2004 MCI Heritage	142.		
<u> </u>	143.		
145. Steve Flesch 2004 Bank of America Colonial			•
	145.	Steve Flesch	2004 Bank of America Colonial

146.	David Toms	2004 FedEx St. Jude Classic
147.	Ernie Els	2004 Memorial Tournament
148.	Stephen Ames	2004 Cialis Western Open
149.	Mark Hensby	2004 John Deere Classic
150.	Jonathan Byrd	2004 B.C. Open
151.	Rod Pampling	2004 International
152.	Stewart Cink	2004 WGC-NEC Invitational
153.	Vaughn Taylor	2004 Reno-Tahoe Open
154.	Woody Austin	2004 Buick Championship
155.	Bart Bryant	2004 Valero Texas Open
156.	Ernie Els	2004 WGC-American Express Championship
157.	Andre Stolz	2004 Michelin Las Vegas Invitational
158.	Brent Geiberger	2004 Chrysler Classic of Greensboro
159.	Ryan Palmer	2004 FUNAI Classic at Walt Disney World Resort
160.	Stuart Appleby	2005 Mercedes Championships
161.	David Toms	2005 WGC-Accenture Match Play Championship
162.		2005 Zurich Classic of New Orleans
163.	Ted Purdy	2005 EDS Byron Nelson Championship
164.	Bart Bryant	2005 the Memorial Tournament
165.	Jim Furyk	2005 Cialis Western Open
166.	Sean O'Hair	2005 John Deere Classic
167.	Jason Bohn	2005 B.C. Open
168.	Ben Crane	2005 U.S. Bank Championship in Milwaukee
169.	Vaughn Taylor	2005 Reno-Tahoe Open
170.	Olin Browne	2005 Deutsche Bank Championship
171.	Jason Gore	2005 84 LUMBER Classic
	Wes Short, Jr.	2005 Michelin Championship at Las Vegas
	Lucas Glover	2005 FUNAI Classic at Walt Disney World Resort
174.	Heath Slocum	2005 Southern Farm Bureau Classic
175.	Bart Bryant	2005 THE TOUR Championship

Total PGA TOUR Wins by Former Nationwide Tour Players (80 Players)

15	Ernie Els	Brent Geiberger		Jim Carter	Ryan Palmer
13	David Duval	J.P. Hayes		Brandel Chamblee	Rod Pampling
11	David Toms		Brian Henninger	Michael Clark II	Dennis Paulson
10	Jim Furyk		Jerry Kelly	Trevor Dodds	Craig Perks
6	Stuart Appleby		J.L. Lewis	Joel Edwards	Chris Perry
5	John Daly		Frank Lickliter	Bruce Fleisher	Tim Petrovic
	Tom Lehman		Steve Lowery	Lucas Glover	Ted Purdy
4	Notah Begay		Jeff Maggert	Matt Gogel	Chris Riley
	Stewart Cink		Len Mattiace	Jason Gore	John Rollins
3	Olin Browne		Tom Pernice, Jr.	David Gossett	Clarence Rose
	Bart Bryant		Heath Slocum	Paul Goydos	Gene Sauers
	Chris DiMarco		Mike Springer	Mike Heinen	Tom Scherrer
	Joe Durant		Vaughn Taylor	Mark Hensby	Wes Short
	Tim Herron		Ted Tryba	Zach Johnson	Chris Smith
	Steve Stricker	1	Stephen Ames	lan Leggatt	Mike Standly
2	Woody Austin		Tommy Armour III	Jim McGovern	Andre Stolz
	Jonathan Byrd		Cameron Beckman	Spike McRoy	Kevin Sutherland
	Chad Campbell		Jason Bohn	Shaun Micheel	Phil Tataurangi
	Ben Crane		Guy Boros	John Morse	Garrett Willis
	Steve Flesch		Bob Burns	Sean O'Hair	Willie Wood

Champions Tour Wins by Former Nationwide Tour Players

1.	Bruce Fleisher	1999 Royal Caribbean Classic
2.	Bruce Fleisher	1999 American Express Invitational
3.	Allen Doyle	1999 ACE Group Classic
4.	Allen Doyle	1999 PGA Seniors' Championship
5.	Bruce Fleisher	1999 Home Depot Invitational
6.	Tom Jenkins	1999 Bell Atlantic Classic
7.	Allen Doyle	1999 Cadillac NFL Classic
8.	Bruce Fleisher	1999 BellSouth Senior Classic at Opryland
9.	Bruce Fleisher	1999 Lightpath Long Island Classic
10.	Allen Doyle	1999 TD Waterhouse Championship
11.	Bruce Fleisher	1999 Transamerica
12.	Bruce Fleisher	1999 EMC Kaanapali Classic
13.	Bruce Fleisher	2000 MasterCard Championship
14.	Bruce Fleisher	2000 GTE Classic
15.	Allen Doyle	2000 Toshiba Classic
16.	Bruce Fleisher	2000 Home Depot Invitational
17.	Bruce Fleisher	2000 Lightpath Long Island Classic
18.	Tom Jenkins	2000 AT&T Canada Senior Open Championship
19.	Bob Gilder	2001 Verizon Classic
20.	Mike McCullough	2001 Mexico Senior Classic
21.	Mike McCullough	2001 Emerald Coast Classic
22.	Bruce Fleisher	2001 Las Vegas Senior Classic
23.	Bruce Fleisher	2001 Home Depot Invitational
24.	John Schroeder	2001 NFL Golf Classic
25.	Bruce Fleisher	2001 U.S. Senior Open
26.	Allen Doyle	2001 FORD SENIOR PLAYERS Championship
27.	Allen Doyle	2001 State Farm Senior Classic

28.	Bobby Wadkins	2001 Lightpath Long Island Classic
29.	Bob Gilder	2001 SENIOR TOUR Championship
30.	Don Pooley	2002 U.S. Senior Open
31.	Tom Jenkins	2002 AT&T Canada Senior Open Championship
32.	Bob Gilder	2002 SBC Senior Open
33.	Bob Gilder	2002 FleetBoston Classic
34.	Morris Hatalsky	2002 Uniting Fore Care Classic
35.	Bob Gilder	2002 Allianz Championship
36.	Bob Gilder	2002 Kroger Senior Classic
37.	Bruce Fleisher	2002 RJR Championship
38.	Dave Barr	2003 Royal Caribbean Classic
39.	Bruce Fleisher	2003 Verizon Classic
40.	Bob Gilder	2003 Emerald Coast Classic
41.	Tom Jenkins	2003 Bruno's Memorial Classic
42.	Morris Hatalsky	2003 Columbus Southern Open
43.	Allen Doyle	2003 FleetBoston Classic
44.	Don Pooley	2003 Allianz Championship
45.	Bruce Fleisher	2004 Royal Caribbean Golf Classic
46.	Tom Jenkins	2004 Blue Angels Classic
47.	Bruce Fleisher	2004 Bruno's Memorial Classic
48.	Allen Doyle	2004 Bayer Advantage Celebrity Pro-Am
49.	Mark Johnson	2005 Toshiba Senior Classic
50.	Mike Reid	2005 Senior PGA Championship
51.	Tom Jenkins	2005 Allianz Championship
52.	Ron Streck	2005 Commerce Bank Championship
53.	Allen Doyle	2005 U.S. Senior Open
54.	Bob Gilder	2005 Constellation Energy Classic

Total Wins by Player (13 Players)

18	Bruce Fleisher
10	Allen Doyle
8	Bob Gilder
6	Tom Jenkins
2	Morris Hatalsky
	Mike McCullough
	Don Pooley

1	Dave Barr
	Mark Johnson
	Mike Reid
	John Schroeder
	Ron Streck
	Bobby Wadkins

PGA TOUR Wins by Former Nationwide Tour Players

1991	2	1999	19	
1992	1	2000	14	
1993	3	2001	15	
1994	8	2002	21	
1995	7	2003	14	
1996	11	2004	22	
1997	9	2005	16	
1998	13	Total	175	

Major Championships Won by Former Nationwide Tour Players

John Daly	1991 PGA Championship	David Duval	2001 British Open
Ernie Els	1994 U.S. Open	David Toms	2001 PGA Championship
John Daly	1995 British Open	Ernie Els	2002 British Open
Tom Lehman	1996 British Open	Jim Furyk	2003 U.S. Open
Ernie Els	1997 U.S. Open	Shaun Micheel	2003 PGA Championship

Major Championships Won by Former Nationwide Tour Players (Champions Tour)

Allen Doyle	1999 PGA Seniors' Championship	Don Pooley	2002 U.S. Senior Open
Bruce Fleisher	2001 U.S. Senior Open	Mike Reid	2005 Senior PGA Championship
Allen Doyle	2001 Ford Senior Players Championship	Allen Doyle	2005 U.S. Senior Open

Most Nationwide Tour Career Wins

- Sean Murphy (1993 Player of the Year) Matt Gogel Jason Gore (2005 Player of the Year) Pat Bates Chris Smith (1997 Player of the Year) Chris Couch Olin Browne
- Michael Christie
 - John Flannery (1992 Player of the Year)

Glen Hnatiuk

Tom Lehman (1991 Player of the Year)

Dick Mast Joe Ogilvie

Hugh Royer III Mike Springer Russel Beiersdorf David Berganio, Jr. **Guy Boros** Chad Campbell (2001 Player of the Year) Tom Carter Stewart Cink (1996 Player of the Year) Trevor Dodds Allen Doyle R.W. Eaks Jeff Gove Scott Gump Jerry Haas Brian Henninger Mark Hensby

Kevin Johnson John Maginnes Jim McGovern Patrick Moore (2002 Player of the Year) Rick Pearson D.A. Points Mike Schuchart Heath Slocum **Darron Stiles** Ted Tryba Stan Utley Vance Veazey Charles Warren Jeff Woodland

Ryan Howison

PGA TOUR Awards Won by Nationwide Tour Alumni

PGA TOUR PLAYER OF THE YEAR

The Jack Nicklaus Trophy is awarded annually to the PGA TOUR Player of the Year based on the balloting of the membership.

1996 Tom Lehman



P.H. Horgan III

ARNOLD PALMER AWARD

Awarded annually to the PGA TOUR's leading money-win-

1996 Tom Lehman \$1,780,159 1998 David Duval 2,591,031



BYRON NELSON AWARD

The Byron Nelson Award is based on each player's adjusted scoring average.

1996 Tom Lehman 69.32 1998 David Duval 69.13



PGA TOUR ROOKIE OF THE YEAR

1991	John Daly	1998	Steve Flesch
1994	Ernie Els	2000	Michael Clark II
1995	Woody Austin	2002	Jonathan Byrd
1997	Stewart Cink	2005	Sean O'Hair

VARDON TROPHY

The Vardon Trophy, named in honor of famed British golfer Harry Vardon, is awarded annually by the PGA of America to the player with the lowest scoring average on the PGA TOUR

1996 Tom Lehman 1998 David Duval

PGA PLAYER OF THE YEAR

The PGA Player of the Year Award is given by the PGA of America to the top PGA TOUR player based on a mathematical formula that weighs tournament wins, official money standing and scoring average.

1996 Tom Lehman

Former Nationwide Tour Presidents Cup and Ryder Cup Team Members

The Presidents Cup Team Members

Stuart Appleby* Stewart Cink Tim Clark* Mark Hensby* **David Toms** Jim Furyk Chris DiMarco

2003

Stuart Appleby* Tim Clark* Chris DiMarco Ernie Els* Jim Furyk Jerry Kelly **David Toms**

* International Team Member

Stuart Appleby* Notah Begay III Chad Campbell Stewart Cink David Duval Ernie Els* Jim Furyk Tom Lehman

1998

Stuart Appleby* David Duval Ernie Els* Jim Furyk

David Duval Ernie Els* Tom Lehman Steve Stricker

1994

Tom Lehman Jeff Maggert

Ryder Cup Team Members

2006

Tom Lehman (captain)

2004

Chad Campbell Stewart Cink Chris DiMarco Jim Furyk Chris Riley **David Toms**

2002

Stewart Cink David Duval Jim Furvk **David Toms**

1999

David Duval Jim Furyk Tom Lehman Jeff Maggert

1997

Jim Furyk Tom Lehman Jeff Maggert

1995

Tom Lehman Jeff Maggert

Nationwide Tour Players of the Month

A Nationwide Tour Player of the Month is chosen for each month of the season in a vote by a media panel. Each recipient gets a special medal commemorating his achievement. The previous winners, beginning in Aug. 1996 (the first time a Nationwide Tour Player of the Month Award was given)

1996

Michael Christie August September Stewart Cink October Stewart Cink

1997

Mark Carnevale February March Mark Carnevale April Jeff Brehaut May Ahmad Bateman June Trevor Dodds July Ben Bates August Chris Smith September lain Steel October Steve Flesch

1998

John Wilson March April Dennis Paulson May Gene Sauers June Doug Dunakey John Maginnes July Woody Austin August Notah Begay III September October Bob Burns

1999

January Curt Byrum February Joel Edwards March Matt Gogel **Bob Heintz** April May Glen Hnatiuk June Matt Gogel **Edward Fryatt** July

August Ryan Howison September Carl Paulson **Bob Heintz** October

2000

Donnie Hammond February Tripp Isenhour March Jeff Gallagher April May Chris Smith June Ian Leggatt Shane Bertsch July Ahmad Bateman August September Steve Haskins October Spike McRoy

2001

Chris Couch March April Tim Petrovic Mav Chad Campbell Heath Slocum June Jason Dufner July Heath Slocum August September Rod Pampling October Pat Bates

2002

April Steven Alker May Cliff Kresge Arron Oberholser June Todd Fischer July August Marco Dawson Jason Gore September October Aaron Baddeley

2003

Joe Ogilvie March April Zach Johnson May Tripp Isenhour Vaughn Taylor June July 7ach Johnson Tom Carter August Roger Tambellini September Chris Couch October

Euan Walters

2004 February

Jimmy Walker March April Franklin Langham May Chris Anderson D. A. Points June Charles Warren July **Brett Wetterich** August September Scott Gump October Nick Watney

2005

Steven Bowditch February March-April Troy Matteson Troy Matteson May June Chris Couch July Jason Gore August Roger Tambellini Troy Matteson September October Kris Cox

MULTIPLE PLAYERS OF THE MONTH

Stewart Cink (2) September-October 1996 Mark Carnevale (2) February-March 1997 Ahmad Bateman (2) May 1997, August 2000 Chris Smith (2) August 1997, May 2000 Matt Gogel (2) March 1999. June 1999 Bob Heintz (2) April 1999, October 1999

Heath Slocum (2) June 2001, August 2001 Chris Couch (3)

March 2001, October 2003, June 2005

Tripp Isenhour (2) March 2000, May 2003 Zach Johnson (2) April 2003, July 2003

Troy Matteson (3) March/April 2005, May 2005,

September 2005 Jason Gore (2)

September 2002, July 2005 Roger Tambellini (2)

September 2003, August 2005

2005 Nationwide Tour Player of the Year - Jason Gore

HIGHLIGHTS

- Three-time winner on the Tour in 2005
- Became the first player in Nationwide Tour history to win three consecutive starts
- Earned his fourth career win at the National Mining Association Pete Dye Classic in early July
- Earned his fifth career win the following week at the Scholarship America Showdown
- Earned his sixth career win three weeks later at the Cox Classic in Omaha
- Was a total of 54-under and had a scoring average of 66.50 during his three-week winning streak
- Tied the Nationwide Tour all-time victory mark with his sixth win, a mark originally set by Matt Gogel and Sean Murphy
- Tied the Nationwide Tour record for lowest 18-hole score with a 59 in the second round of the Cox Classic, joining Notah Begay III and Doug Dunakey
- Posted 7-under-par 28s in both the second and fourth rounds of the Cox Classic
- Matched the second-longest-consecutive birdie streak in Tour history, with eight in a row at the Cox Classic
- Finished the year No. 2 on the money list, with \$356,579
- Made the cut in 9 of 12 starts
- Had four top-10 finishes
- Had seven top-25 finishes
- Posted par-or-better scores in 33 of 43 rounds (76.74 percent)
- Posted par-or-better scores in 12 of 12 opening rounds
- Posted par-or-better scores in 16 of 19 weekend rounds (84.2
- In addition to finishing second on the money list, he also finished first in Scoring Average (69.14), first in All-Around (170), first in Total Driving (27), first in Par Breakers (25.5 percent), first in Par-4 Birdie Leaders (22.6 percent), first in Final-Round Scoring Average (69.10), second in Third-Round Scoring Average (68.70), second in Greens in Regulation (72.4 percent), fourth in Scoring Average Before the Cut (69.56), fourth in Par-3 Birdie Leaders (16.5 percent), fourth in Birdie Conversion (33.9 percent), 13th in Driving Accuracy (70.5 percent) and 14th in Driving Distance (308.9 yards)



RECIPIENTS OF NATIONWIDE TOUR PLAYER OF THE YEAR AWARD					
1990	Jeff Maggert	\$108,644 (2 wins, 13 top-10 finishes)	1998	Bob Burns	\$178,664 (2 wins, 4 top-10 finishes)
1991	Tom Lehman	\$141,934 (3 wins, 11 top-10 finishes)	1999	Carl Paulson	\$223,051 (2 wins, 8 top-10 finishes)
1992	John Flannery	\$164,115 (3 wins, 11 top-10 finishes)	2000	Spike McRoy	\$300,638 (2 wins, 5 top-10 finishes)
1993	Sean Murphy	\$166,293 (4 wins, 8 top-10 finishes)	2001	Chad Campbell	\$394,552 (3 wins, 8 top-10 finishes)
1994	Chris Perry	\$167,148 (1 win, 10 top-10 finishes)	2002	Patrick Moore	\$381,965 (3 wins, 9 top-10 finishes)
1995	Jerry Kelly	\$188,878 (2 wins, 15 top-10 finishes)	2003	Zach Johnson	\$494,882 (2 wins, 11 top-10 finishes)
1996	Stewart Cink	\$251,699 (3 wins, 14 top-10 finishes)	2004	Jimmy Walker	\$371,346 (2 wins, 7 top-10 finishes)
1997	Chris Smith	\$225,201 (3 wins, 8 top-10 finishes)	2005	Jason Gore	\$356,579 (3 wins, 4 top-10 finishes)
			1		

Nationwide Tour All-Time Roster

Acosta Jr., Joe (2003) Adamonis, Brad (2002-04) Acosta Jr., Joe (2003)
Adamonis, Brad (2002-04)
Adams, John (2002-03)
Adams, John (2002-03)
Adams, Slade (1998, 2001)
Adcock, Mitch (1991, 1994-95)
Alarcon, Rafael (1990, 1994-96)
Alfieri, Joseph (2005)
Allen, David (1990)
Allen, David (1990)
Allen, Mark (1994)
Allen, Mark (1994)
Allen, Michael (1997-2001, 2003)
Altenhof, Kevin (1997-2001, 2003)
Altenhof, Kevin (1997-2001, 2003)
Anderson, Billy (1999)
Anderson, Chris M. (1998, 2004)
Anderson, Chris T. (1992, 1996-97)
Anderson, JC (1990, 1992, 1994-98)
Anderson, Jeremy (2002, 2005)
Anderson, Jeremy (2002, 2005)
Anderson, Jerny (1991)
Appleby, Stuart (1995)
Aragon, Alex (2005)
Armour, Tommy III (1994)
Armstrong, Ty (1993)
Authery, Emlyn (1993-94, 1998, 2001-03, 2005)
Austin, Woody (1994, 1998)
Axley, Eric (2005)

Baddeley, Aaron (2002) Bailey, Todd (2002) Baird, Briny (1996-97, 2000) Baker, Angus (1993) Ball, Brad (2000) Banks, David (1990) Banks, David (1990)
Barber, Aaron (2004-05)
Barber, Larry (1996)
Barcelo, Rich (1999, 2002-03, 2005)
Barlow, Jeff (1994-98)
Barnes, Ricky (2004-05)
Barr, Dave (1999-2001)
Barr, Ray Jr. (1991)
Barranger, Todd (1997, 2000-02, 2004-05)
Barron, Doug (1995-96, 2002, 2004)
Bartman, David (1998)
Bateman, Ahmad (1997-2005) Bartman, David (1998)
Bartman, David (1998)
Bateman, Ahmad (1997-2005)
Bateman, Brian (1997-2001)
Bates, Ben (1990-97, 2001-05)
Bates, Pat (1994, 1996-2001, 2005)
Baugh, Beau (1990-91)
Beck, Chip (2001-03)
Beck, Kurt (1991)
Beckman, Cameron (1997)
Begay, Notah III (1998)
Beiersdorf, Russell (1990-92, 1994-96, 1998)
Belk, Bill (1991, 1993)
Belk, Bill (1991)
Bell, Brad (1990)
Bellflower, Jody (2000-01, 2004)
Benedetti, Camilo (2003)
Benepe, Jim (1992-93, 2001-03)
Benson, Dave (1995)
Benton, Fred (1997)
Berendt, Jorge (1994) Benton, Fred (1997)
Berendt, Jorge (1994)
Berens, Chris (1993)
Berganio, David Jr. (1996, 1998-2000)
Bertsch, Shane (1995, 1999-2005)
Bess, Scott (1990)
Bettencourt, Jon (1997)
Bettencourt, Matt (2004-05)
Biancalana, Roy (1999)
Biershenk, Tommy (2000-03)
Bietz, Rich (1991)
Bishop, Dave W. (1992)
Blair, James (2001)
Blake, Jay Don (2005)
Blanks, Kris (2005)
Blanton, Kevin (2000)
Blean, Bob (1997)
Blewett, Mike Jr. (1991-93) DIEWAIT, BOD (1997)
Blewett, Mike Jr. (1991-93)
Bloom, Jeff (1996)
Bogar, Eric (1998, 2003)
Bohn, Jason (2003)
Boldt, Rob (1991-93)

Bolli, Justin (2004)
Bolling, Charlie (1990)
Booker, Eric (1990, 1996-98, 2001)
Bordwell, Tony (1999)
Boros, Guy (1993, 1999-2003, 2005)
Bouchard, Remi (1993)
Bowden, Craig (1993, 1996, 1998-99, 2001-03, 2005)
Bowditch, Steven (2005)
Bowman, George (1993-94)
Boyd, Patrick (1998)
Bradley, Abickee (1990)
Bradley, Michael (2003)
Bradley, Rob (2000-04)
Branshaw, David (1997, 2002-03, 2005)
Bratton, Alan (2000)
Brehaut, Jeff (1993-98)
Bringer, Darrett (1999)
Briggs, Danny (1991, 1993-96, 1998, 2000-03)
Brigman, D.J. (2002-03)
Brigman, Jaxon (1995-96, 1998, 2000, 2002-03, 2005)
Brisky, Mike (1994, 2001-03)
Brito, Eric (1992)
Britton, Bill (1999)
Broadaway, Josh (2003)
Broce, Jamie (2005)
Brodie, Steve (1990-91, 1993, 1995, 1998)
Brown, Louis (1990-91, 1993, 1995) Browne, Clew (190-91, 1993, 1995, 1997, 1997, 1997, 1997, 1998, 1997, 1998, 1997, 1998, 2004)
Bryant, Bart (1993)
Bucek, Mark (1995)
Buchner, Dan (2004)
Budde, Ren (1999) Budde, Ren (1999) Bugg, Jace (2002) Buha, Jason (2001-02, 2004-05) Burke, Pat (1991, 2000-02) Burns, Bob (1992-93, 1996, 1998) Burns, Jeff (2005) Burroughs, Clark (1991, 1994-95) Burton, Kevin (1993, 1996, 2001) Butcher, Rod (1998) Butler, Jeffrey (1991) Buttner, Bill (1995)

C

Byrd, Jonathan (2001) Byrd, Robin (1999, 2004-05) Byrum, Curt (1992-93, 1998-2002) Byrum, Tom (1994-95)

Cadle, George (1990)
Caldwell, Rex (1994-95)
Campbell, Chad (2001)
Canete, Ariel (1996)
Carich, Dave (1991)
Carmichael, Craig (2005)
Carnevale, Mark (1996-97, 2000-01)
Carr, Tom (1994-95)
Carolan Tony (2004) Carr, Tom (1994-95)
Carolan, Tony (2004)
Caron, Jason (2001-02, 2004-05)
Carter, Jim (1991, 1993-94)
Carter, Tom (2001-03, 2005)
Caruso, Noel (1990)
Cassini, Nick (2003-05)
Cerulli, Greg (1990-91)
Cesario, Greg (1994)
Chaffee, Jon (1991)
Chalmers, Greg (2005)
Chamblee, Brandel (1990)
Chancev, Jim (1990) Chamblee, Brander (1990)
Chancey, Jim (1990)
Chapman, Walt (1994)
Cheesman, Barry (1990, 1997, 2001-05)
Chernock, Christian (1999)
Chill, Lee (1990-91)
Chinner, Ashley (1993, 1996-97, 1999)
Chitengwa, Lewis (2000) Chitengwa, Lewis (2000)
Chopra, Daniel (2002-03)
Christensen, Dave (2004-05)
Christian, Gary (1999)
Christian, Jon (1991-93)
Christie, Michael (1995-96, 2000, 2003)
Cink, Stewart (1996)
Cioe, Joe (1995-97) Claar, Brian (1999-2002) Clark, Michael II (1996-99, 2005) Clark, Tim (1999-2000) Claxton, Paul (1995-96, 1998-2001, 2003-04) Clearwater, Keith (2000, 2004)
Clements, Lennie (1992)
Cochran, Bobby (1995, 2001)
Cochran, Croy (1992, 1995, 1997)
Cochran, Russ (2003)
Coker, Trey (1998)
Cole, Bobby (1991, 2001)
Coles, Gavin (2002, 2004)
Collins, Bobby (1995)
Collins, Chad (2005)
Collins, Chad (2005)
Collins, Steve (2005)
Compton, Erik (2002, 2004-05)
Connely, Tim (1994-97, 1999-2000, 2003-04)
Connelly, John (1995, 2004)
Conner, Frank (1990-91, 1993-95)
Conrad, Robert (2003)
Conser, Barry (1997)
Cook, Jeff (1990-92, 1994-95, 1997, 2000)
Cookson, Chris (1992)
Coston, Jeff (1991-94)
Cotner, Kawika (1995-96)
Cotner, Kawika (1995-96)
Couch, Chris (1997-98, 2000-03, 2005)
Coughlan, Richie (2002, 2004-05)
Cowan, P.J. (1996-98, 2000, 2003)
Cox, Kris (1999-2000, 2005)
Cramer, Rick (1990, 1996-2001)
Crane, Ben (2000-01)
Cunningham, Dave (2004-05)
Curl, Rod (1990-91)
Curley, John Paul (2003-04)
Curry, Paul (2001)

D

Dal Corobbo, John (1994) Dal Corobbo, John (1994)
Daley, Jess (2003-05)
Daley, Joe (1997, 1999-2002, 2004-05)
Dalpos, Rick (1990-92, 1994)
Daly, John (1990)
Damron, Patrick (2004-05)
Dantzler, Marion (1995)
Dais Jewis Jewis (1995) Dantzler, Marion (1995)
Davis, Jay (1997)
Davis, Mark (1993)
Dawson, Marco (1990, 1999, 2002)
DeCorso, Bryan (2004)
DeJonge, Brenden (2004-05)
Delong, David (1991)
Delsing, Jay (2001-03, 2005)
Demsey, Todd (1995, 1999-2000, 2002-05)
Dennis, Clark (1993, 1996-97, 2000)
DeSperan, Scott (1993) Demsey, Todd (1995, 1999-2000, 2002-05)
Dennis, Clark (1993, 1996-97, 2000)
DeSerrano, Scott (1993)
Devlin, Kel (1991)
Dibble, Roger (1998)
Dickerson, Bubba (2005)
Dickinson, Paul (2003)
Dillard, Andy (1990-91, 1996, 2002)
Dillard, Andy (1990-91, 1996, 2002)
Dillard, Andy (1990-91, 1993, 1997)
DiPhillipo, Jerry (1995)
Dobbs, Frank J. (1993)
Dodds, Trevor (1992, 1997, 2001-03, 2005)
Doeden, Andy (2004)
Donald, Mike (1994-95, 1997, 1999-2004)
Doolittle, Bobby (1996)
Dowdall, John (1992-95)
Downes, Billy (1995-98)
Downes, Chris (2003)
Doyle, Allen (1995, 1998)
Driscoll, James (2003-04)
Dufner, Jason (2001-03, 2005)
Dunakey, Doug (1998, 2003-05)
Dunlavey, Tim (1996)
Durant, Joe (1991, 1998, 2003-05)
Durlavey, Tim (1996)
Durant, Joe (1991, 1993-96)
Durstin, Kevin (2002-05)
Duval, David (1993-94)
Dyer, David (1993-94)

Eaks, R.W. (1990-97, 1999-2001) Edmonds, Frank (1990) Edwards, Danny (1997-2000) Edwards, Joel (1992, 1999, 2005) Elder, Brad (1999, 2004)

Nationwide Tour All-Time Roster (cont.)

Elliott, Bobby (1996, 2001)
Elliott, John (1991, 1994-95, 1997-98, 2000-05)
Ellis, Danny (1996, 2005)
Els, Ernie (1991)
Emerson, Cam (1991)
Emery, Mike Jr. (1994, 1997, 2000)
Endres, Chris (1991)
Engler, John (2002)
Enloe, Jason (2004-05)
Epperson, Eric (1996)
Estes, Jim (1990, 1996-97, 1999-2001) Estes, Jim (1990, 1996-97, 1999-2001) Eubank, Tom (1991-92) Ewing, Ron (1999, 2003)

Fabel, Brad (1994-95, 2001, 2003-05)
Fabyan, Barry (1990, 1994-96)
Fanning, Todd (2002)
Fehr, Rick (2004-05)
Felton, Kim (2005)
Ferenz, Jack (1994, 2000)
Ferguson, Ben (1994, 1998-2000)
Ferguson, Ben (1993), 2002)
Fezler, Forrest (1991)
Finster, John (1993)
Fischer, Todd (2001-02)
Fitzimons, Pat (1996) Fischer, 100d (2001-02) Fitzsimons, Pat (1996) Flannery, John (1990-92, 1995-96) Fleischer, Greg (1990-91) Fleischer, Bruce (1991) Flesch, Steve (1997) Floyd, Robert (1998) Floyd, Robert (1998) Flynn, Michael (2002) Fogt, Brian (1995, 1998-2001) Foltz, Jerry (1991-99) Ford, Steve (1992-94, 1999-2000, 2003-04) Foster, Mike (1992-93) Franco, Angel (1993, 2000-01) Frazar, Ray Jr. (2000) Frazar, Harrison (1997) Freeman, Jeff (1994, 2001-05) Freeman, Ray Jr. (1990, 1993) Freeman, Robin (1997-98, 2003-05) Fretes, Raul (2002) Fretes, Raul (2002) Friend, Bob (1990-91, 1993-95, 1997, 2001-03) Frishette, Eric (1997, 2003) Fryatt, Edward (1995, 1999, 2003) Fujimoto, Jeff (1998) Fuller, Dale (1990) Furyk, Jim (1993)

Gage, Bobby (1993, 1995, 2001-04)
Gale, Chris (1992)
Gallagher, Brad (1991)
Gallagher, Jeff (1990-95, 1997, 2000, 2004)
Gallo, Kyle (2005)
Gangluff, Stephen (2003-04)
Gardiner, Scott (2005)
Gardner, Buddy (1994-97)
Gardner, Hank (1991)
Garner, Tom (1990-93, 1995-96)
Garrigus, Robert (2002, 2004-5)
Garwood, Doug (2002-05)
Gaus, Robert (1996-2001)
Gay, Brian (1998)
Geiberger, Brent (1995-96)
Gessino-Kraft, Kevin (2005)
Giancola, Kevin (1995)
Gibson, Kelly (1990-91, 1999, 2001-05)
Gilbert, Gibby III (1997, 1999-2000)
Gilchrist, Derek (1995)
Gilder, Bob (1997, 2000)
Gildersleeve, Ryan (2004)
Gilkey, Richard (1997)
Gilleon, James (1998) Gilkey, Hichard (1997)
Gilleon, James (1998)
Gilley, Steve (2002)
Ginn, Chad (1994-95, 1999)
Gioffre, Ryan (2004)
Glasson, Bill (2003)
Gleaton, Todd (1997-98, 2001)
Glover, Lucas (2002-03)
Goggel, Matt (1996-99) Goggin, Mathew (1999, 2004-05) Gomez, Jaime (1991-92, 1994-97)

Gomez, Rafael (2004)
Gonzalez, Ernie (2000-02)
Gonzalez, Firie (2000-02)
Gonzalez, Ricky (1994)
Gore, Jason (1998-2000, 2002, 2004-05)
Gorman, Bryan (1993, 1997)
Gortana, Marco (1996, 1998-2000)
Gossett, David (2001, 2005)
Gotsche, Steve (1996, 1999, 2001-02)
Gove, Jeff (1995-99, 2001, 2003-05)
Gow, Paul (1997-2000, 2004)
Goydos, Paul (1997-200, 2004)
Goydos, Paul (1991-92)
Grant, Olen (1991-92)
Green, Darmon (1995-96)
Green, Jimmy (1995-96, 1998, 2002-03)
Green, Ken (2000-02)
Green, Nathan (2002, 2004-05)
Greer, Brad (1991, 1995)
Gregory, Greg (2000, 2002)
Griffith, Jason H. (1993)
Griffiths, David (2003)
Grimes, Tony (1990, 1992, 1994-95)
Grisette, Uly (1993)
Grob, Mike (1999-2001, 2004)
Gronberg, Mathias (2005)
Grunewald, Kelly (2000)
Guetz, Brian (2004)
Gullion, Joey (1994-95, 1998-99)
Gump, Scott (1990, 1994, 2001-05)
Gunn, Roger (1990, 1992-93)
Gutschewski, Scott (2003-04)

н

Haas, Bill (2005)
Haas, Hunter (2002-04)
Haas, Jerry (1993-94, 1996-98)
Haberstroh, Shaun (2002)
Hallberg, Gary (1996, 2001-05)
Halldorson, Dan (1990)
Hamilton, Greg (1991, 1995)
Hammond, Donnie (1999-2000, 2005)
Hammond Hammond, Donnie (1999-2000, 2005)
Hammond, Johnny (1991)
Hamorski, Joseph Jr. (1994-95)
Han, Kyi Hla (1996)
Harding, Tom (1993, 1998)
Harrington, Dennis (1992, 1996)
Harrington, Scott (2004)
Harris, Michael (2004)
Hart, Jeff (1991-93, 1995, 2000, 2002-04)
Hart, Steve (1990-96, 1998-2005)
Hatalsky, Morris (1995-96)
Hatalsky, Morris (1995-96)
Hateh, Terry (2003)
Hayes, J.P. (1993-94, 1996)
Heafner, Vance (1993, 1995)
Hearn, David (2004)
Hearn, Tom (1996-97)
Heath, Skeeter (1993) Heath, Skeeter (1993) Hebert, Scott (2001) Hebert, Scott (2001)
Heim, Bill (1999)
Heinen, Mike (1993, 2001-02, 2005)
Heintz, Bob (1994, 1999, 2001, 2003-04)
Heintz, Bob (1994, 1999, 2001, 2003-04)
Henke, Nolan (2002-04)
Henninger, Brian (1991-92, 1994, 2004-05)
Henry, J.J. (1999-2000)
Hensby, Mark (1997, 1998-2000, 2002-03)
Hepler, Denny (1991)
Herrera, Eduardo (2003-04)
Herron, Tim (1995)
Hicks, Justin (2005)
Hiers, Dean (1994)
Hietala, Ryan (1999, 2003-05)
Hill, Guy (1999-2000)
Hill, Jason (2001, 2003, 2005)
Hill, Robert (1995) Hill, Jason (2001, 2003, 2005) Hill, Robert (1995) Hinkle, Lon (1991, 1993) Hjertstedt, Gabriel (2003-05) Hnatiuk, Glen (1992-97, 1999) Hobby, Jay (1999-2001) Hoffman, Charlie (2000-01, 2004-05) Holland, Mike (1991-92) Holland, Mike (1991-32) Holloway, Tad (1994) Holmes, Steve (2002) Hoos, Eric (1990-93, 1995) Horgan III, P.H. (1991, 1994-96, 2003-05)

Horne, John (1990) Hough, Jon (1995-96) Howe, Ralph III (1994) Howison, Ryan (1996-99, 2001-04) Huber, Keith (2004-05) Hughes, Bradley (2003-04) Hughes, John B. (1991, 1993) Hullbert, John (1992) Hull Brian (1998, 2001) Hull, Brian (1998, 2001) Humenik, Ed (1997, 1999) Hunsucker, Chris (1994-95, 1998) Hurst, Jon (1999)

Imada, Ryuji (2000-04) Inman, John (1997) Isasi, Esteban (2001) Isenhour, Tripp (1996, 1998-2000, 2003, 2005) Isley, Steve Jr. (1993-94)

J
Jackson, David (1991-92, 1994-98)
Jaeckel, Barry (1991, 1994-96)
Jarner, Ken (1994)
Jenkins, Tom (1992, 1994)
Johansson, Per-Ulrik (2005)
Johnson, Doug (1990-91)
Johnson, Eric (1993, 1995-96, 1998-2002)
Johnson, Jim (1999-2000)
Johnson, Jim (1997-98)
Johnson, Kevin (1990, 1996-2000, 2002-05)
Johnson, Mark (2001)
Johnson, Richard (1999-2004)
Johnson, Tom (2005)
Johnson, Zach (2000, 2003)
Johnston, Jimmy (1995-96, 1998, 2000) Jonnson, Zacn (2000, 2003) Johnston, Jimmy (1995-96, 1998, 2000) Jones, Brendan (2004) Jones, Kent (1996-97, 2000) Jones, Matt (2002, 2004-05) Jordan, Mark (1990) Jordan, Pete (1991-93, 2003-05) Jorgensen, Chris (2000) Judah, Billy (2001-02) Julian, Jeff (1990, 1997-2000) Jurgensen, Steve (1993-95, 1997) Justice, Grover (2002)

Kalinowski, Bobby (2001, 2004)
Kalinowski, Tom (1993, 1996, 2000-02)
Kamin, Chris (2005)
Kamm, Brian (1992, 1997, 1999-2003)
Kanada, Craig (1994-96, 1998-2000, 2002)
Kane, Jim (1993-94)
Kaufman, Chris (1993-94)
Kay, Jack Jr. (1993)
Kelly, Jerry (1993-95)
Kelly, Jerry (1993-95, 1994, 1996)
Kennaday, John (1994) Kennaday, John (1994) Kernohan, John (1990, 1998-2002) Kimball, Karl (1990, 1992-93) Kimball, Karl (1990, 1992-93)
King, Brad (1994)
Kirby, Eddie (1990, 1992)
Kirkpatrick, David (1994-95, 1998, 2001)
Kite, Chris (1990)
Klapprott, Brad (2001)
Klauk, Jeff (2002-05)
Klauk, John (2004) Klauk, John (2004)
Klein, Brooks (1997)
Klein, Jeff (1991-92, 1994, 1997, 1999, 2001)
Kluba, Kent (1990)
Knoll, Arden (1997-98)
Knox, Kenny (2004-05)
Knutzon, Jason (2001)
Korleski, Kelly (1995)
Kortan, Brian (2005) Kraft, Greg (1990-91, 2005) Kresge, Cliff (1997-98, 2002, 2005) Kribel, Joel (2001-02, 2005) Kroll, Tom (1997) Kulzer, Keith (1992-93) Kuniyashi, Kuni (2001)

Nationwide Tour All-Time Roster (cont.)

LaBelle II, Doug (2003-05)
Ladehoff, Greg (1990, 1992, 1996)
Laird, Martin (2005)
Lamontagne, Steve (1991, 1997- 99)
Lane, Matthew (1995-1998)
Langham, Franklin (1993-95, 1997, 2003-04)
Lankford, Jeffrey (2000)
Lardon, Brad (1990, 1993, 1996-97)
Larick, Steve (1996, 2005)
Larsson, Dean (1995-96)
Lasken, Bob (1992)
Leach, Kevin (1990) Leach, Kevin (1990) LeBrun, Steve (2004-05) Lebrun, Steve (2004-05) Lee, Jeff (1997) Lee, Patrick (1996-2000) Lee, Sung Man (2001, 2003) Leen, Randy (2000) Leggatt, Jan (2000) Lehman, Tom (1990-91) Lehmann, Brad (1995) Lehmann, Brad (1995) Lehmann, Ted (1992) Lemon, Jim (1994) Leonard, Jeff (1991) Lesher, Greg (1993, 1997-2000) Levitt, Jon (1998-99) Lewis, J.L. (1993, 1997) Lickliter, Frank (1995) Lickliter, Frank (1995)
Lile, Craig (2003-05)
Lohr, Bob (2000-01)
Long, Michael (1996, 2000-01, 2003-04)
Loustalot, Tim (1990-1998, 2000)
Lowery, Steve (1992)
Lu, Chien-Soon (1992)
Lucchesi, Dino (1996, 1999)
Lunde, Bill (2004-05)
Lydiatt, Chad (2003)

M Mack, George (1993) Magee, Chad (1995-97) Maggert, Jeff (1990) Maginnes, John (1994-95, 1998, 2001-02) Makoski, Bob (1990) Malizia, Mike (1995) Maginnes, John (1994-95, 1998, 2001-0 Makoski, Bob (1990)
Malizia, Mike (1995)
Malley, Bill (1995)
Malley, Bill (1995)
Mallinger, John (2005)
Malonson, Hicks (1992-95)
Manning, Eric (1990)
March, Gary (1999)
Martin, Casey (1998-99, 2001-05)
Martin, Doug (1991, 1993)
Massengale, Donnie (1992)
Massey, Richard (2004)
Mast, Dick (1990, 1995-2000)
Masters, Tommy (1994-95)
Matsuo, Hiroshi (2000)
Matteson, Troy (2004-05)
Matthew, Craig (1999)
Mattiace, Len (1992, 1995)
Maxon, Joey (2002)
May, Bob (1993)
Mayo, Rich Jr. (1996)
McCallister, Blaine (2003, 2005)
McCampbell, David (1998, 2000)
McCann, Brian (2004)
McCann, Ronnie (1993, 1995)
McClellan, Phil (1991)
McConnell, Miles (1992)
McCorkle, Todd (1991)
McConnell, Miles (1992)
McGovern, Jim (1990, 1999-2005)
McKelvey, Rob (1996-2004)
McKenzie, David (2001, 2003-05)
McLean, Alan (2005)
McLean, James (2002, 2005)
McMillan, Rob (2001, 2003)
McNeill, George (2003)
McRoy, Spike (1992, 1999-2000, 2005)
Meeks, Aaron (1992)
Meeks, Aaron (1992)
Meeks, Eric (1996, 2000-03)
Micheel, Shaun (1996, 1999)

Mielke, Mike (1994) Miles, Mike (1990-93) Miley, Dave (1992-93, 1995) Miller, Lindy (1991) Mills, Jon (2002, 2004-05) Mitchell, Stiles (1998-2004) Mitchum. Kelly (1995) Mixon, Jeff (2004) Mixon, Jeff (2004) Mogg, Brian (1990) Molder, Bryce (2003-05) Mollica, Tony (1990, 1995) Montgomery, Bill Jr. (1996) Moore, Patrick (2002) Moore, Tommy (1991-93) Moore, Will (2005) Morgan, John E. (2005) Morgan, Pete (1995, 2001-03) Morland IV, David (2002-03, 2005) Morse, Andrew (1990-93, 2000-05) Morse, Andrew (1990-93, 2000-05) Morse, John (1993, 2001-05) Moss, Perry (1992, 1994, 1998, 2001-02) Moss, Rob (1996, 1999-2000) Moss, Hob (1996, 1999-2000) Mudge, Todd (1993) Muehr, Michael (1997-2000, 2003) Mulcahy, Steve (1997) Muncrief, Kevin (2001, 2003) Munoz, Alex (1999) Murchison, Bill Jr. (1992, 1994-96) Murphy, Sean (1992-93, 1995, 1997-98, 2003-04)

Nakazaki, Tracy (1991) Nallen, Chris (2005) Nance, Travis (2002) Nanney, Pat Jr. (1999) Napolean, Nick (2001) Napoléan, Nick (2001) Neher, Jamie (2001) Nelford, Jim (1991, 1996) Nelson, Brian (1993) Nevil, Dwight (1990) Nicklaus, Gary (1995, 1999, 2003) Nicklaus, Jack II (1991) Nolan, Keith (1999, 2001-02, 2004-05) Norquist, Gerry (1993-94) Norton, Bryan (1992) Novarro, Steve (1996)

Oberholser, Arron (2002) Odom, Bryant (2004-05) Ogilvie, Joe (1998, 2003) Ogrin, David (1991, 2002-04) Oh, James (2003-05) Oh, Ted (1998-99) O'Hair, Sean (2001)
O'Keefe, Jack (1996)
Olsen, Dan (2005)
O'Neil, Hugh (1990-91) O'Neal, Tim (2001, 2005) Osborn, Payton (2005) Ott, Brad (2004-05) Overton, Jay (2000)

Pacetti, Sean (1990-92, 2005)
Padfield, Joel (1990)
Painter, Anthony (1998-2002, 2004-05)
Palmer, Ryan (2003)
Pampling, Rod (2000-01)
Pappas, Brenden (2001)
Pappas, Brenden (2001)
Pappas, Deane (1993, 1996-98, 2000-01, 2005)
Park, Jin (2002)
Parker, Greg (1993, 1995-96, 2000)
Parker, Perry (1993, 1995-96)
Parker, Rich (1990-91, 1994)
Parks, Todd (1994)
Pate, Alan (1990, 1993-94, 1996)
Patterson, John (2001)
Patton, Chris (1993-95)
Paulson, Carl (1997-99, 2004)
Paulson, Dennis (1997-98)
Pearce, Eddie (1992)
Pearce, Bibl (1900-05) Pearce, Ray (1991-92) Pearson, Rick (1990-95)

Peddicord, Chris (1991,1993-94) Pelczarksi, Dan (1990, 1997) Pena, Christian (1993-94) Pendley, Kevin (2000-01, 2003-04) Peoples, David (1999, 2005) Percy, Cameron (2005) Perez, Mike (2002, 2004) Perez, Mike (2002, 2004)
Perez, Pat (2000-01)
Perkins, Travis (2002)
Perks, Craig (1996-99)
Pernice, Tom Jr. (1990, 1992, 1995-96)
Perry, Chris (1993-94)
Persons, Peter (1994-96)
Petersen, Greg (1991, 1996)
Petersen, Scott (1996, 2000-05)
Petersen, Matt (1992, 1994-2001, 2003 Petersen, Scott (1996, 2000-05)
Peterson, Matt (1992, 1994-2001, 2003-04)
Petrovic, Tim (1993, 1999, 2001)
Petty, Mayson (2003)
Pfister, E.J. (1995-96)
Phillips, Dustin (1996)
Phillo, Ron (1994-97)
Pinneo, Todd (21005)
Pinns, Gary (1990)
Player, Wayne (1991)
Pleis, Steve (2005)
Plumb. David (1993) Pleis, Steve (2005) Plumb, David (1993) Pohl, Dan (2000) Points, D.A. (2001-04) Pooley, Don (2001) Pope, Steve (1999) Porter, Bill (1992-94, 1996) Porter, Ewan (2005) Porter, Lee (1992, 1995-96, 2000, 2003-04) Porter, Lee (1992, 1995-96, 2000, Postlewaite, Dennis (1994-95) Potter, Ted Jr. (2004) Powell, Dave (1991) Powers, Greg (1990-92, 1995) Pratt, Andrew (2005) Price, Andrew (2000) Price, Rick (1999-2001, 2003-05) Price, Terry (1992, 1997) Pride, Dicky (2005) Purdy, Ted (2000, 2002-03) Pursley, Derrick (2000) Putnam, Mike (1990, 1992)

Quigley, Brett (1992, 1996, 2000) Quinlivan, Sean (2001) Quinn, Fran (1991, 1998-2005) Quinney, Jeff (2002-05)

R

Raiford, Dan (1990) Ralston, Bob (1997) Randolph, Sam (1990, 1992-2002) Rassett, Joey (1991-92) Raulerson, Charles (1990, 1998, 2001-03) Ray, Conrad (1999-2000)
Raynor, Christian (1996)
Regalado, Victor (1991)
Reid, Mike (2003)
Rentz, Larry (1990, 1994)
Reese, Don (1990-94, 1997-2002)
Reeves, Jake (2004)
Restino, John (2002-03)
Riidings, Tag (2002)
Riegger, John (1991, 1994, 1999-2000)
Riley, Chris (1998)
Riley, Dale (1992)
Riley, Kevin (1998-99)
Rinker, Larry (1995-96, 2000-03)
Rinker, Larry (1995-96, 2000-01)
Rintoul, Steve (1991-93)
Robertson, Don (1990)
Robertson, John (1998)
Roddy, Tommy (1998)
Rodger, Alex (2005) Ray, Conrad (1999-2000) Roddy, Tommy (1998)
Rodger, Alex (2005)
Rodriguez, Anthony (1996, 1998, 2001-03)
Rogers, Jamie (2001)
Rollins, John (1999, 2001)
Rose, Clarence (1992-95, 2001)
Rose, Todd (2001-04)
Ross, John (1990-91, 1993-94)
Rowland, Roger (1990-93, 1995, 2000)
Royer, Hugh III (1991-95, 1999-2000)

Nationwide Tour All-Time Roster (cont.)

Rudd, Charlie (1992) Rudolph, Harry (1994, 1997) Rule, Christopher (1993-94) Rummells, Dave (1995-96, 1999-2005) Runge, Steve (1995-96, 2000-05) Rusk, Jon (2005) Rusnak, Gary (1990-91, 1993-95, 1998) Rustand, Eric (1999-2000) Rutledge, Jim (2001-05) Rymer, Charlie (1994, 1997-98)

S Sadowski, Joey (1992) Salazar, Roger (1991-94) Sanchez, Javier (1996-97) Sanday, Jeff (1999, 2001-02) Sanders, Andy (2002-05) Satterfied, Todd (1992) Satterfied, Todd (1992)
Sauers, Gene (1998-2002)
Schaeffer, Bobby (1991)
Schall, Ken (1992)
Scheinblum, Monte (1993-95)
Scherrer, Tom (1993-95, 1997-98, 2003-05)
Schiene, Marty (1992)
Schlagenhauf, Byron (2004)
Schneiter, Steve (1994, 1996-98, 2000)
Schreyer, Dave (1998-99, 2002)
Schreder, John (1995) Schreyer, Dave (1998-99, 2002) Schroeder, John (1995) Schuchart, Mike (1992, 1994-97, 2000-01) Schuller, Rick (2000) Schulte, Alan (1991-92) Schultz, Jason (1999, 2001, 2003-05) Schulz, Ted (1996-97) Schulz, Ted (1996-97)
Schuman, Jim (1990, 1992-94)
Schutte, Warren (2000, 2004)
Schwamkrug, Victor (2000, 2002-04)
Schwamkrug, Victor (2000, 2002-04)
Schwarzrock, Brent (1998, 2004-05)
Scott, Steve (2003)
Sear, Steve (2001)
Seawell, David (1997-98)
Sellers, Kelly (2003-04)
Serna, Oscar (1999, 2001, 2003)
Sessler, Chris (2004)
Shakespeare, Greg (2000)
Sharkey, Matt (2004)
Sharp, Brian (2002)
Shaw, Tom R. (1992, 1996-98)
Sheehan, Patrick (1997, 2001-02)
Sherfy, Brad (1991) Snaw, Iom K. (1992, 1996-98)
Sheehan, Patrick (1997, 2001-02)
Sherfy, Brad (1991)
Short, Wes (1998, 2002-03, 2005)
Sills, Tony (1993, 1997-98)
Silvaira, Larry (1992-93, 1995-96, 1999)
Simpson, Tim (1995-96, 2004-05)
Singh, Jeev (2003)
Sisk, Geoffrey (1991, 1998, 2000)
Skinner, Sonny (1993-96, 1999-2004)
Slocum, Heath (1997, 2001)
Small, Mike (1996-97, 1999)
Smallridge, Ricky (1990-93, 1995-96)
Smith, Brian K. (1994-95)
Smith, Chris (1995, 1997, 2000)
Smith, Ivan (1996, 1998)
Smith, Jerry (1999, 2003, 2005)
Smith, Mike (1994, 1996-97)
Smith, Richard (2001)
Smith, Taylor (1992-95, 1998) Smith, Richard (2001)
Smith, Taylor (1992-95, 1998)
Smock, Brian (1997, 2005)
Snedeker, Brandt (2004-05)
Snyder, Joey III (1998-99)
Sowards, Bob (1998, 2004)
Spence, Craig (1998, 2002)
Sposa, Mike (1994-96, 1998, 2004-05)
Splane, Cary (1990)
Springe, Adam (1998) Spring, Adam (1998)
Springer, Jerry (1995)
Springer, Mike (1990, 2001, 2003-05)
Stadler, Kevin (2004)
Stallings, Rick (1997)
Standly, Mike (1990, 1999-2000, 2003-05)
Stankowski, Tom (1995)
Stanovich, Marty (1994)
Starkjohann, Chris (1993, 1998-2003, 2005)
Staton, Kenneth (2004-05)
Steel, Iain (1997, 1999-2001, 2003-04)
Stein, Sam (1992) Steinicke, Jack (1996)
Stelten, Ron (1993, 1999, 2003)
Sterling, Scott (1999, 2002-05)
Stewart, Ray (1992, 1997)
Stiles, Darron (1997, 1999-2002, 2004)
Still, Bud (1997-98, 2001-02)
Stockton, Dave Jr. (1993, 2002, 2004)
Stolz, Andre (2003)
Stone, Dan (1997)
Stone, John (1998)
Straub, Tim (1992, 1996)
Straub, Tim (1992, 1996)
Streck, Ron (1990-94)
Streck, Ron (1990-94)
Stricker, Steve (1991)
Strickland, Jim (1990)
Strotle, Bobby (1990)
Stutts, Chris (1998, 2000)
Sugar, Michael (1994)
Sullivan, Mike (1998-2004)
Supple, Shane (1997, 1999)
Sutherland, Eevin (1991-92, 1995)
Swartz, Mike (1997)
Sweatt, Greg (2000)
Swilor, Milan (1990-91, 1993, 1995-96)
Synkelma, Jay (1997)
Sullivan, Mike (1998-2003)
Sulmerhays, Boyd (2005)

1

Tambellini, Roger (2002-03, 2005)
Tanigawa, Ken (2003)
Tanigawa, Ken (2003)
Taturangi, Phil (1995-96, 2001)
Taylor, Vaughn (2000, 2002-03)
Ten Broeck, Lance (1991, 1994-95, 1998)
Tennyson, Brian (1998-2000)
Tentis, David (1990, 1994)
Terry, Ron (1991-92)
Thatcher, Roland (2002-03)
Thaxton, Mark (1990)
Thelen, Tim (2000)
Thompson, Dicky (1990, 1999-2000)
Thompson, Dicky (1990, 1999-2000)
Thompson, Robert (1990, 1993, 1995)
Thomsen, Jeff (1997)
Tidland, Chris (1996, 1999, 2002-05)
Todd, Rick (1991-93)
Toledo, Esteban (1990-93, 1995, 1997, 2005)
Tolles, Tommy (1991-94, 2002-03)
Tomasulo, Peter (2005)
Toms, David (1990, 1995)
Towne, Greg (1992-93, 1995, 1997, 1999)
Trahan, D.J. (2004)
Trauner, Mark (1990-1992)
Trittler, Paul (1992)
Trixler, Dennis (1990-92, 2005)
Tryon, Ty (2004)
Tschetter, Mike (1991, 2001)
Tuck, Wes (1995, 1999, 2002)
Tucker, Chris (1990, 1993, 2000)
Tucker, Mark (1996)
Turpen, Tim (2005)
Tuten, Billy (1992)
Twigg, Greg (1992, 1995-2001)
Tyner, Tray (1990, 1993-94, 1996, 2000)
Tyska, Jason (1999)

U

Ulrich, Gus (1991-92) Uresti, Omar (1993-94, 2001-03) Utley, John (1992) Utley, Stan (1993, 1995-2003)

١

Van Der Walt, Tjaart (2000-03) Van Pelt, Bo (2000-01, 2003) Vaughan, Bruce (1992-94, 1996-98) Veazey, Vance (1995, 1999-2002, 2004-05) Vermeer, Ryan (2001) Villegas, Camilo (2005) Vomacka, Dean (1997)

W

Wadkins, Bobby (1997, 1999-2001) Wadsworth, Fred (1990-92, 1996-2000) Wadsworth, Fred (1990-92, 1996-2000)
Wagner, Bryan (1992)
Wagner, Johnson (2003-05)
Waite, Grant (2003, 2005)
Walcher, Rocky (1991-93, 1996-2000, 2002-03)
Walker, Andy (2002)
Walker, Jimmy (2002-04)
Walker, Mark (2001, 2003)
Walsh, Joe (1998)
Walsworth, Don (1990, 1992-93, 1995, 1997-2000)
Walters, Fuan (2004) Walters, Euan (2004) Walters, Euan (2004)
Walton, Michael (1990, 1998)
Walzel, Bobby (1997)
Wangrud, Curtis (2001)
Warren, Charles (1998, 2000-04)
Watney, Nick (2004)
Watson, Bubba (2003-05)
Watson, Denis (1998)
Watts, Brian (1990, 1992)
Wayment, Brett (1999)
Waytherly, Scott (2005) Wayment, Brett (1999)
Weatherly, Scott (2005)
Webb, Gary (1991, 1996-2001)
Wedzik, David (1998)
Weeden, James (1990)
Weekley, Boo (2003-05)
Weeks, Michael (1992-93) Weekley, Boo (2003-05)
Weeks, Michael (1992-93)
Weibring, Matt (2003, 2005)
Weston, Wesley (1990)
Wentworth, Kevin (1992, 2002)
Wetterich, Brett (2003-04)
Whisman, Greg (1990, 1993-98)
White, Dustin (2005)
Whittaker, Ron (1997-98)
Whittington, Charlie (1992)
Wi, Charlie (1996, 1998-2000)
Wiebe, Mark (2003-04)
Wilfong, Chad (2005)
Wilk, Vic (1994-96, 2000-03)
Wilk, Na (1991)
Wilkinson, Jeremy (2004)
Wilkinson, Jeremy (2004)
Wilkinson, Jeremy (2004)
Williams, Scott (1992)
Williams, Travis (2002)
Williamson, Jay (1995, 1998)
Williamson, Tyler (2001-05)
Wilson, Brian (2000, 2002-03)
Wilson, Deff (1997-2000, 2005)
Wilson, Jeff (1992, 1994)
Wilson, John (1992, 1998-2001)
Wilson, Jeff (1992, 1994)
Wilson, Jent (2002)
Winchip, Chris (1997)
Winston, Brent (2002)
Winston, Brent (2002)
Wisler, Chris (2002)
Witt, Mark (1991)
Wittenberg, Casey (2005)
Wolcott, Bob (1993-96) Wittenberg, Casey (2005) Wolcott, Bob (1993-96) Wollmann, Chris (2001, 2005) Wood, Dan (1992) Wood, Ball (1992) Wood, Jerry (1996) Wood, Willie (1995-96, 2001, 2005) Wood, Wille (1995-96, 2001, 2t Woodland, Jeff (1991-92, 1995) Woods, Steve (1999-2000) Woodson, Rick (2001) Work, Jade (1994) Wrenn, Robert (1995) Wright, Chad (2001-02) Wurtz, Mark (1996, 1999-2005)

Y

Yokoi, Mickey (1991) Young, Kim (1990-91, 1994) Young, Steve (1999)

Z

Zambri, Chris (1997-2000, 2003-04) Zerman, Manny (2000) Zimmerman, Al (2003) Zinkon, Dennis (1996-2000) Zokol, Richard (1999-2001) Zoller, Karl (1991-93, 1995-99) Zorkic, Zoran (2000, 2002-05)

Tournament Chronology

1990		Aug. 24-26	Ben Hogan Reflection Ridge Open; Reflection Ridge GC; Wichita, KS;
Feb. 2-4	Ben Hogan Bakersfield Open; Bakersfield, CC; Bakersfield, CA; \$100,000;		\$100,000; Tom Lehman , 202 (-14), \$20,000; One stroke over Greg Whisman.
	Mike Springer, 209 (-7), \$20,000; Two strokes over David Tentis.	Aug. 31-Sep. 2	Ben Hogan Texarkana Open; Texarkana CC; Texarkana, AR; \$100,000; Jim McGovern (3), 200 (-16), \$20,000; Two strokes over John Daly.
Feb. 9-11 Mar. 2-4	Ben Hogan Yuma Open; Desert Hills GC; Yuma, AZ; \$100,000; Rick Pearson , 198 (-15), \$20,000; Two strokes over Sean Pacetti and Sam Randolph. Ben Hogan South Texas Open; NorthShore CC; Portland, TX; \$100,000; Brad	Sept. 7-9	Ben Hogan Amarillo Open; Amarillo CC; Amarillo, TX; \$100,000; Lindy Miller , 200 (-10), \$20,000; Two strokes over John Daly, Andy Dillard, Kevin
IVIdi. Z-4	Bell , 210 (-6), \$20,000; One stroke over John Kernohan.		Leach and Brian Watts.
Mar. 9-11	Ben Hogan Baton Rouge Open; CC of Louisiana; Baton Rouge, LA; \$100,000; Dicky Thompson , 209 (-7), \$20,000; Two strokes over Carl Cooper, Dick	Sept. 14-16	Ben Hogan Utah Classic; Riverside CC; Provo, UT; \$100,000; John Daly , 203 (-13), \$20,000; One stroke over R.W. Eaks.
Mar. 16-18	Mast, Jim McGovern and Greg Whisman. Ben Hogan Mississippi Gulf Coast Classic; Windance CC; Gulfport, MS;	Sept. 21-23	Ben Hogan Boise Open; Hillcrest CC; Boise, ID; \$100,000; Ricky Smallridge , 199 (-14); \$20,000; Three strokes over Robert Thompson, Greg Whisman and David Hobby.
	\$100,000; Dick Mast , 137 (-7), \$20,000; Defeated Rick Pearson with par on fourth playoff hole.	Sept. 28-30	Ben Hogan Reno Open; Northgate GC; Reno, NV; \$100,000; Mike Springer (2), 202 (-14), \$20,000; Four strokes over Kelly Gibson and Rick Cramer.
Mar. 23-25	Ben Hogan Panama City Beach Classic; Hombre GC; Panama City Beach, FL; \$100,000; Buddy Gardner , 209 (-7), \$20,000; One stroke over Brad Fabel.	Oct. 5-7	Ben Hogan Santa Rosa Open; Windsor GC; Windsor, CA; \$100,000; Ed Humenik (2), 204 (-12), \$20,000; Three strokes over John Flannery.
Mar. 30-Apr. 1	Ben Hogan Lake City Classic; Lake City CC; Lake City, FL; \$100,000; Jim McGovern , 202 (-14), \$20,000; Defeated David Toms with par on fourth playoff hole.	Oct. 19-21	Ben Hogan El Paso Open; Coronado CC; El Paso, TX; \$100,000; Mike Springer (3), 204 (-6), \$20,000; Two strokes over Robert Friend.
Apr. 13-15	Ben Hogan Pensacola Classic; Pensacola CC; Pensacola, FL; \$100,000; Dick	1991	
	Mast (2), 205 (-11), \$20,000; One stroke over Len Mattiace and Dennis Trixler.	Feb. 1-3	Ben Hogan Bakersfield Open; Bakersfield CC; Bakersfield, CA; \$100,000; Olin Browne , 207 (-9), \$20,000; Four strokes over Robert Friend and Ron Streck.
Apr. 20-22	Ben Hogan Gateway Open; Gateway CC; Fort Myers, FL; \$100,000; Ted Tryba , 209 (-7), \$20,000; Defeated John Daly and Bruce Fleisher with eagle on first playoff hole.	Feb. 8-10	Ben Hogan Yuma Open; Desert Hills GC; Yuma, AZ; \$100,000; P.H. Horgan III , 196 (-17); \$20,000; Two strokes over Olin Browne and Steve Lowery.
Apr. 27-29	Ben Hogan Macon Open; River North CC; Macon, GA; \$100,000; Ed Humenik , 205 (-11), \$20,000; One stroke over Rick Pearson and Roger Rowland.	Mar. 1-3	Ben Hogan South Texas Open; NorthShore CC; Portland, TX; \$100,000; Roger Salazar , 219 (+3); \$20,000; Three strokes over Doug Martin and Sean Murphy.
May 11-13	Ben Hogan Knoxville Open; Willow Creek CC; Knoxville, TN; \$100,000; Jeff Maggert , 202 (-11), \$20,000; Defeated Greg Ladehoff with eagle on first playoff hole.	Mar. 8-10	Ben Hogan Shreveport Open; Southern Trace CC; Shreveport, LA; \$125,000; Jeff Coston , 210 (-6), \$25,000; Defeated Beau Baugh with birdie on fifth playoff hole.
May 18-20	Ben Hogan Elizabethtown Open; Pine Valley CC; Elizabethtown, KY; \$100,000; Dicky Thompson (2), 205 (-11), \$20,000; Defeated Jeff Maggert with par on second playoff hole.	Mar. 15-17	Ben Hogan Mississippi Gulf Coast Classic; Windance G&CC Gulfport, MS; \$125,000; Tom Lehman , 137 (-7); \$25,000; Defeated Tim Straub and John Wilson with birdie on eighth playoff hole.
June 1-3	Ben Hogan Quicksilver Open; Quicksilver GC; Midway, PA; \$150,000; R.W. Eaks , 212 (-4); \$30,000; Two strokes over Brandel Chamblee, Ed Humenik and Dick Mast.	Mar. 22-24	Ben Hogan Panama City Beach Classic; Hombre GC; Panama City Beach, FL; \$100,000; Bruce Zabriski , 208 (-8), \$20,000; Three strokes over Buddy Gardner.
June 8-10	Ben Hogan Quail Hollow Open; Quail Hollow Resort; Concord, OH; \$100,000; Barry Cheesman , 207 (-9), \$20,000; Two strokes over Kim Young.	Mar. 28-30	Ben Hogan Gateway Open; Gateway GC; Fort Myers, FL; \$100,000; Gary McCord , 205 (-11), \$20,000; Five strokes over Paul Trittler, Rocky Walcher and Tom Garner.
June 15-17	Ben Hogan Fort Wayne Open; Orchard Ridge GC; Fort Wayne, IN; \$100,000; Dick Mast (3), 197 (-16), \$20,000; Three strokes over Jim McGovern.	Apr. 5-7	Ben Hogan Lake City Classic; Lake City CC; Lake City, FL; \$125,000; Don Reese , 198 (-18); \$25,000; One stroke over Roger Rowland.
June 29-July 1	Ben Hogan Central New York Classic; Seven Oaks GC; Hamilton, NY; \$100,000; Tom Garner , 207 (-9), \$20,000; One stroke over Ed Humenik, Brian Watts and Andrew Morse.	Apr. 19-21	Ben Hogan Pensacola Open; Marcus Pointe GC; Pensacola, FL; \$100,000; Stephen Ames , 204 (-12), \$20,000; One stroke over Jerry Foltz.
July 6-8	Ben Hogan New Haven Open; Yale GC; New Haven, CT; \$100,000; Jim McGovern (2), 201 (-9), \$20,000; Three strokes over Tray Tyner.	Apr. 26-29	Ben Hogan Macon Open; River North CC; Macon, GA; \$100,000; P.H. Horgan III (2), 201 (-15), \$20,000; Defeated Mike Miles with par on first playoff hole.
July 13-15	Ben Hogan New England Classic; The Woodlands CC; Falmouth, ME; \$100,000; Brandel Chamblee , 215 (-1), \$20,000; One stroke over Jeff	May 3-5	Ben Hogan South Carolina Classic; CC of South Carolina; Florence, SC; \$125,000; Tom Lehman (2), 202 (-14); \$25,000; Defeated Ray Pearce with birdie on first playoff hole.
July 20-22	Maggert. Ben Hogan Buffalo Open; Brierwood CC; Hamburg, NY; \$100,000; Jeff	May 17-19	Ben Hogan Knoxville Open; Willow Creek GC; Knoxville, TN; \$100,000; Frank Conner , 198 (-15); \$20,000; One stroke over Perry Arthur and Paul Goydos.
	Maggert (2), 204 (-12), \$20,000; Defeated Carl Cooper and Greg Ladehoff with birdie on first playoff hole.	May 24-27	Ben Hogan Elizabethtown Open; Pine Valley CC; Elizabethtown, KY; \$100,000; Ricky Smallridge , 201 (-12); \$20,000; Five strokes over Jerry Foltz.
Aug. 3-5	Ben Hogan Dakota Dunes Open; Dakota Dunes CC (Boat Course); Dakota Dunes, SD; \$100,000; Kim Young , 197 (-19), \$20,000; One stroke over Mike Springer and Steve Stricker.	May 31-June 2	Ben Hogan Quicksilver Open; Quicksilver GC; Midway, PA; \$200,000; Lon Hinkle , 210 (-6), \$40,000; Two strokes over Joey Rassett, Andrew Morse and Rick Pearson.
Aug. 10-12	Ben Hogan Deer Creek Open; Deer Creek GC; Overland Park, KS; \$100,000; Trevor Dodds , 206 (-10), \$20,000; One stroke over Jeff Maggert, Eric Manning and Dennis Trixler.	June 6-9	Ben Hogan Cleveland Open; Quail Hollow GC; Concord, OH; \$125,000; Jeff Gallagher , 201 (-15), \$25,000; One stroke over Tom Lehman and Doug Martin.
Aug. 17-19	Ben Hogan Greater Ozarks Open; Highland Springs CC; Springfield, MO; \$100,000; Jeff Cook , 207 (-9), \$20,000; Defeated Olin Browne with birdie on first playoff hole.	June 23-25	Ben Hogan Fort Wayne Open; Orchard Ridge CC; Fort Wayne, IN; \$100,000; Robert Friend , 201 (-12), \$20,000; Defeated Jerry Anderson and Dennis Trixler with birdie on fourth playoff hole.
		June 28-30	Ben Hogan New England Classic; The Woodlands Club; Falmouth, ME; \$100,000; Steve Haskins , 207 (-9), \$20,000; One stroke over Jeff Gallagher.

July 5-7	Ben Hogan Connecticut Open; Yale GC; New Haven, CT; \$100,000; Mike Holland , 199 (-11), \$20,000; Four strokes over P.H. Horgan III.	May 15-17	Ben Hogan Knoxville Open; Willow Creek GC; Knoxville, TN; \$150,000; Brian Henninger (3), 200 (-13), \$30,000; Two strokes over Curt Byrum, Tom Shaw
July 19-21	Ben Hogan Hawkeye Open; Finkbine GC; Iowa City, IA; \$125,000; Olin Browne (2), 199 (-14); \$25,000; Two strokes over John Ross and Ted Tryba.	June 4-7	and Rick Todd. Ben Hogan Quicksilver Open; Quicksilver GC; Midway, PA; \$250,000; John Flannery (2), 277 (-11); \$50,000; Three strokes over Steve Lowery.
July 26-28	Ben Hogan Wichita Charity Classic; Reflection Ridge GC; Wichita, KS; \$125,000; Eric Hoos , 199 (-17); One stroke over Tom Garner and Pete Jordan.	June 12-14	Ben Hogan Cleveland Open; Quail Hollow Resort; Concord, OH; \$250,000; David Jackson ; 199 (-17), \$50,000; Three strokes over Dave Miley and Mike Putnam.
Aug. 2-4	Ben Hogan Dakota Dunes Open; Dakota Dunes CC; Dakota Dunes, SD; \$125,000; Jeff Woodland , 196 (-20); \$25,000; One stroke over Stephen Ames, Kel Devlin and Kelly Gibson.	June 19-21	Ben Hogan Connecticut Open; Yale GC; New Haven, CT; \$125,000; Jon Christian , 198 (-12), \$25,000; Seven strokes over Jeff Coston.
Aug. 9-11	Ben Hogan Tulsa Open; GC of Oklahoma; Tulsa, OK; \$125,000; Frank Conner (2), 210 (-6), \$25,000; Defeated Tom Lehman with birdie on second playoff hole.	June 25-28	Ben Hogan New England Classic; Woodlands CC; Falmouth, ME; \$125,000; Greg Bruckner , 208 (-8), \$25,000; Defeated Edward Kirby with par on first playoff hole.
Aug. 16-18	Ben Hogan Greater Ozarks Open; Highland Springs CC; Springfield, MO; \$125,000; Rick Dalpos , 201 (-15), \$25,000; Four strokes over Kevin Sutherland.	July 10-12	Ben Hogan Fort Wayne Open; Brookwood GC; Fort Wayne, IN; \$125,000; Russell Beiersdorf (2), 200 (-16), \$25,000; Defeated Chris Anderson with birdie on first playoff hole.
Aug. 23-25	Ben Hogan Texarkana Open; Texarkana CC; Texarkana, AR; \$125,000; Jerry Anderson , 201 (-15), \$25,000; Defeated Fran Quinn with par on first playoff hole.	July 16-19	Ben Hogan Dakota Dunes Open; Dakota Dunes CC; Dakota Dunes, SD; \$150,000; Rick Todd , 207 (-9); \$30,000; Defeated David Jackson with par on second playoff hole.
Sept. 6-8	Ben Hogan Reno Open; Northgate GC; Reno, NV; \$100,000; John Flannery , 211 (-5); \$20,000; Defeated Rob Boldt, Esteban Toledo and Tom Lehman with par on fourth playoff hole.	July 24-26	Ben Hogan Hawkeye Open; Finkbine GC; Iowa City, IA; \$125,000; John Dowdall , 134 (-8), \$25,000; One stroke over Kevin Sutherland.
Sept. 13-15	Ben Hogan Boise Open; Hillcrest CC; Boise, ID; \$125,000; Russell Beiersdorf , 202 (-11); \$25,000; Defeated Rich Parker with par on third playoff hole.	July 31-Aug. 1	Ben Hogan Greater Ozarks Open; Highland Springs CC; Springfield, MO; \$150,000; Lennie Clements , 205 (-11), \$30,000; Defeated Tommy Tolles and Ted Tryba with birdie on first playoff hole.
Sept. 20-22	Ben Hogan Utah Classic; Riverside CC; Provo, UT; \$100,000; Ted Tryba ; 202 (-14), \$20,000; One stroke over Webb Heintzelman.	Aug. 7-9	Ben Hogan Wichita Charity Classic; Reflection Ridge GC; Wichita, KS; \$125,000; Jeff Woodland , 204 (-12), \$25,000; Defeated Bob May with birdie on sixth playoff hole.
Sept. 27-29	Ben Hogan El Paso Open; Coronado CC; El Paso, TX; \$125,000; Rick Todd , 202 (-8), \$25,000; One stroke over Tom Eubank.	Aug. 14-16	Ben Hogan Texarkana Open; Texarkana CC; Texarkana, AR; \$150,000; Perry Moss , 197 (-19), \$30,000; Six strokes over Trevor Dodds and Marty Schiene.
Oct. 11-13	Ben Hogan Santa Rosa Open; Windsor GC, Windsor, CA; \$100,000; Tom Lehman (3), 207 (-9), \$20,000; One stroke over Mike Foster, Brad Greer, Webb Heintzelman and Jeff Woodland.	Aug. 21-23	Ben Hogan Tulsa Open; GC of Oklahoma; Broken Arrow, OK; \$150,000; Steve Lowery , 213 (-3), \$30,000; Defeated Jeff Coston with birdie on second playoff hole.
Oct. 18-20	Ben Hogan Tri-Cities Open; Meadow Springs CC; Richland, WA; \$125,000; Kelly Gibson , 205 (-11), \$25,000; Two strokes over Jerry Anderson.	Aug. 28-30	Ben Hogan Permian Basin Open; Club at Mission Dorado; Odessa, TX; \$150,000; Taylor Smith , 204 (-12), \$30,000; One stroke over Pete Jordan and Andrew Morse.
Feb. 14-16	Ben Hogan Yuma Open; Desert Hills GC; Yuma, AZ; \$125,000; Paul Goydos , 201 (-12), \$25,000; One stroke over Jeff Coston and Taylor Smith.	Sept. 11-13	Ben Hogan Tri-Cities Open; Meadow Springs CC; Richland, WA; \$125,000; Rick Pearson , 210 (-6), \$25,000; Two strokes over Curt Byrum and Mike Foster.
Feb. 28-Mar. 1	Ben Hogan South Texas Open; NorthShore CC; Portland, TX; \$125,000; Brian Henninger , 208 (-8), \$25,000; Defeated Bob Burns with birdie on first playoff hole.	Sept. 18-20	Ben Hogan Boise Open; Hillcrest CC; Boise, ID; \$150,000; Jaime Gomez , 202 (-11), \$30,000; One stroke over Sean Murphy.
Mar. 6-8	Ben Hogan Louisiana Open; Le Triomphe CC; Broussard, LA; \$125,000; Sean Murphy , 200 (-16), \$25,000; One stroke over Tony Grimes.	Sept. 25-27	Ben Hogan Utah Classic; Riverside CC; Provo, UT; \$125,000; Jeff Woodland , 202 (-14), \$25,000; Three strokes over David Jackson and Brian Kamm.
Mar. 13-15	Ben Hogan Lake City Classic; Lake City CC; Lake City, FL; \$125,000; Tim Loustalot , 206 (-10), \$25,000; One stroke over Jack Larkin.	Oct. 2-4	Ben Hogan Sonoma County Open; Windsor GC; Windsor, CA; \$125,000; John Flannery (3), 199 (-17), \$25,000; Three strokes over Mark Wurtz.
Mar. 19-22	Ben Hogan Panama City Beach Classic; Hombre GC; Panama City Beach, FL; \$125,000; Brian Kamm , 210 (-6), \$25,000; One stroke over Jeff Gallagher.	Oct. 9-11	Ben Hogan Bakersfield Open; Seven Oaks CC; Bakersfield, CA; \$150,000; Tom Garner , 205 (-11), \$30,000; Two strokes over Steve Lowery.
Mar. 27-29	Ben Hogan Mississippi Gulf Coast Classic; Windance CC; Gulfport, MS; \$125,000; Glen Hnatiuk , 207 (-9), \$25,000; One stroke over Bruce Zabriski, Mike Donald and John Flannery.	Oct. 16-18	Ben Hogan Fresno Open; Fort Washington CC; Fresno, CA; \$150,000; Mike Springer , 206 (-11), \$30,000; One stroke over Pete Jordan.
Apr. 2-5	Ben Hogan Pensacola Open; Marcus Pointe GC; Pensacola, FL; \$125,000; Rick Dalpos , 272 (-16), \$25,000; Four strokes over Roger Gunn.	Feb. 19-21	NIKE Yuma Open; Desert Hills GC; Yuma, AZ; \$150,000; Ron Streck , 201 (-12), \$27,000; Defeated Chris DiMarco with par on second playoff hole.
Apr. 17-19	Ben Hogan Shreveport Open; Southern Trace CC; Shreveport, LA; \$150,000; Ted Tryba , 202 (-14), \$30,000; Two strokes over Skip Kendall.	Mar. 4-7	NIKE Monterrey Open, Club Campestre; Monterrey, Mexico; \$200,000; Olin Browne , 276 (-12), \$36,000; One stroke over Lon Hinkle and Stan Utley.
Apr. 24-26	Ben Hogan Macon Open; River North CC; Macon, GA; \$125,000; Brian Henninger (2), 205 (-11), \$25,000; One stroke over Ted Tryba.	Mar. 18-21	NIKE Louisiana Open; Le Triomphe CC; Broussard, LA; \$150,000; R.W. Eaks , 273 (-15), \$27,000; Two strokes over Karl Kimball.
May 1-3	Ben Hogan South Carolina Classic; CC of South Carolina; Florence, SC; \$150,000; John Flannery , 272 (-16), \$30,000; Five strokes over Steve Rintoul.	Mar. 26-28	NIKE Panama City Beach Classic; Hombre GC; Panama City Beach, FL; \$150,000; Mike Schuchart , 208 (-8), \$27,000; Two strokes over Ron Streck.
May 8-10	Ben Hogan Greater Greenville Classic; Verdae Greens GC; Greenville, SC; \$150,000; Russell Beiersdorf, 133 (-11), \$30,000; Two strokes over Karl Kimball.	Apr. 1-4	NIKE South Texas Open; NorthShore GC; Portland, TX; \$150,000; Doug Martin , 287 (-1), \$27,000; Defeated Guy Boros with birdie on first playoff hole.

Tournament ontology (cont.)			
Apr. 15-18	NIKE Shreveport Open; Southern Trace CC; Shreveport, LA; \$150,000; Sonny Skinner , 278 (-10), \$27,000; One stroke over Bob May.	Oct. 14-17	NIKE Tour Championship; Pumpkin Ridge GC (Ghost Creek Course); Cornelius, OR; \$200,000; David Duval (2), 277 (-7); \$36,000; One stroke over Danny Briggs.
Apr. 23-25	NIKE Central Georgia Open; River North CC; Macon, GA; \$150,000; Sean Murphy , 205 (-11) , \$27,000; Two strokes over Don Walsworth.	1994	العن العن العن العن العن العن العن العن
Apr. 29-May 2	NIKE South Carolina Classic; CC of South Carolina; Florence, SC; \$150,000; Hugh Royer III, 273 (-15), \$27,000; One stroke over Chris DiMarco and Steve Haskins.	Feb. 3-6	NIKE Inland Empire Open; Moreno Valley Ranch GC (Mountain and Valley Nines); Moreno Valley, CA; \$200,000; Skip Kendall , 197 (-19), \$36,000; Six strokes over Emlyn Aubrey.
May 6-9	NIKE Greater Greenville Classic; Verdae Greens GC; Greenville, SC: \$150,000; Sean Murphy (2), 271 (-17), \$27,000; One stroke over Doug Martin.	Mar. 3-6	NIKE Monterrey Open; Club Campestre; Monterrey, Mexico; \$200,000; Scott Gump , 269 (-19), \$36,000; One stroke over Brian Henninger.
100th To	urnament	Mar. 24-27	NIKE Louisiana Open; Le Triomphe GC; Broussard, LA; \$175,000; Bill Porter , 276 (-12), \$31,500; Two strokes over Brad Fabel.
May 13-16	NIKE Knoxville Open; Willow Creek GC; Knoxville, TN; \$175,000; Tim Conley , 261 (-23), \$31,500; Seven strokes over Larry Silveira, Greg Whisman, Jerry Haas and Tommy Tolles.	Mar. 31-Apr. 3	NIKE Pensacola Open; The Moors GC; Milton, FL; \$200,000; Bruce Vaughan , 271 (-17); \$36,000; One stroke over Ron Philo, Jr.
May 21-23	NIKE Miami Valley Open; Heatherwoode GC; Springboro, OH; \$175,000; Emlyn Aubrey , 202 (-11), \$31,500; Four strokes over Larry Silveira.	Apr. 7-10	NIKE Mississippi Gulf Coast Classic; Windance G&CC Gulfport, MS; \$175,000; John Elliott , 276 (-12), \$31,500; Defeated Chris Perry with par on second playoff hole.
June 3-6	NIKE Dominion Open; The Dominion Club; Glen Allen, VA; \$175,000; Angel Franco , 272 (-16), \$31,500; Two strokes over Rocky Walcher.	Apr. 15-17	NIKE Panama City Beach Classic; Hombre GC; Panama City Beach, FL; \$175,000; Keith Fergus , 202 (-14), \$31,500; Two strokes over Tommy Armour III.
June 10-13	NIKE Cleveland Open; Quail Hollow Resort; Concord, OH; \$275,000; Stan Utley , 271 (-17), \$49,500; Three strokes over Jerry Kelly.	Apr. 21-24	NIKE Shreveport Open; Southern Trace CC; Shreveport, LA; \$175,000; Omar Uresti , 270 (-18), \$31,500; Defeated Pat Bates with par on sixth playoff hole.
June 18-20	NIKE Connecticut Open; Yale GC; New Haven, CT; \$150,000; Dave Stockton, Jr. , 204 (-6), \$27,000; One stroke over Jeff Coston.	Apr. 28-May 1	NIKE Alabama Classic; Cherokee Ridge CC; Union Grove, AL; \$200,000; Tommy Tolles , 274 (-14), \$36,000; One stroke over Clark Burroughs.
June 24-27	NIKE New England Classic; The Woodlands Club; Falmouth, ME; \$150,000; John Morse , 278 (-10), \$27,000; Four strokes over Emlyn Aubrey, Pete Jordan, Sam Randolph and Larry Silveira.	May 5-8	NIKE South Carolina Classic; CC of South Carolina; Florence, SC; \$175,000; Charlie Rymer , 274 (-14), \$31,500; One stroke over Pat Bates.
July 1-4	NIKE White Rose Classic; Honey Run G&CC York, PA; \$200,000; Curt Byrum , 270 (-18), \$36,000; One stroke over Morris Hatalsky, Esteban Toledo and Gary Rusnak.	May 12-15	NIKE Central Georgia Open; River North CC; Macon, GA; \$175,000; Rick Pearson , 273 (-15), \$31,500; Defeated Bill Murchison, Danny Briggs and Charlie Rymer with birdie on second playoff hole.
July 8-11	NIKE Hawkeye Open; Finkbine GC; Iowa City, IA; \$150,000; Dave Stockton, Jr. (2), 200 (-13), \$27,000; Four strokes over Mike Heinen.	May 19-22	NIKE Knoxville Open; Willow Creek GC; Knoxville, TN; \$200,000; Vic Wilk , 275 (-9), \$36,000; One stroke over Bill Murchison.
July 15-18	NIKE Dakota Dunes Open; Dakota Dunes CC; Dakota Dunes, SD; \$175,000; Alan Pate , 260 (-16), \$31,500; One stroke over Stan Utley.	May 26-29	NIKE Greater Greenville Classic; Verdae Greens GC; Greenville, SC; \$175,000; Scott Gump (2), 272 (-16), \$31,500; One stroke over Tim Conley.
July 22-25	NIKE Greater Ozarks Open; Highland Springs CC; Springfield, MO; \$175,000; Tommy Tolles , 271 (-17), \$31,500; Two strokes over Bob Burns and Bob	June 2-5	NIKE Miami Valley Open; Heatherwoode GC; Springboro, OH; \$200,000; Tommy Armour III , 266 (-18), \$36,000; Three strokes over Jim Carter.
July 30-Aug. 1	May. NIKE Mississippi Gulf Coast Classic; Windance CC; Gulfport, MS; \$150,000;	June 9-12	NIKE Cleveland Open; Quail Hollow Resort; Concord, OH; \$200,000; Tommy Armour III (2), 275 (-13), \$36,000; Defeated Scott Gump and Tom Scherrer with birdie on first playoff hole.
Aug. 6-8	Jim Furyk, 206 (-10), \$27,000; Defeated Bob Friend with birdie on first play- off hole. NIKE Permian Basin Open; The Club at Mission Dorado; Odessa, TX;	June 16-19	NIKE Dominion Open; The Dominion Club; Glen Allen, VA; \$200,000; Sonny Skinner , 271 (-17), \$36,000; Defeated Jim Carter with birdie on first playoff
Aug. 0 0	\$150,000; Franklin Langham , 202 (-14), \$27,000; Defeated Doug Martin with birdie on first playoff hole.	June 23-26	hole. NIKE Carolina Classic; Prestonwood CC; Cary, NC; \$200,000; Skip Kendall (2), 276 (-12), \$36,000; Two strokes over Pat Bates.
Aug. 12-15	NIKE New Mexico Charity Classic; Valle Grande GC; Santa Ana Pueblo; NM; \$175,000; Chris Patton , 262 (-22), \$31,500; Five strokes over Doug Martin and John Morse.	July 21-24	NIKE Gateway Classic; Lake Forest G&CC Lake Saint Louis, MO; \$200,000; Brad Fabel , 279 (-9), \$36,000; One stroke over Jim Carter and Chris Perry.
Aug. 19-22	NIKE Wichita Open; Reflection Ridge GC; Wichita, KS; \$150,000; David Duval , 271 (-17), \$27,000; One stroke over Jeff Lee and John Morse.	July 29-Aug. 1	NIKE Wichita Open; Reflection Ridge GC; Wichita, KS; \$175,000; Dennis Postlewait , 271 (-17), \$31,500; One stroke over Clark Burroughs.
Aug. 26-29	NIKE Texarkana Open; Texarkana CC; Texarkana, AR; \$150,000; Hugh Royer III (2), 267 (-21), \$27,000; Two strokes over Steve Rintoul.	Aug. 4-7	NIKE Dakota Dunes Open; Dakota Dunes CC; Dakota Dunes, SD; \$200,000; Pat Bates , 276 (-12), \$36,000; Two strokes over Rex Caldwell and Gary
Sept. 10-12	NIKE Tri-Cities Open; Meadow Springs CC; Richland, WA; \$150,000; Steve Jurgensen , 207 (-9), \$27,000; One stroke over Stan Utley.	Aug. 11-14	Webb. NIKE Ozarks Open; Highland Springs CC; Springfield, MO; \$200,000; Jerry Haas, 272 (-16), \$36,000; One stroke over Frank Conner.
Sept. 16-18	NIKE Utah Classic; Riverside CC; Provo, UT; \$150,000; Sean Murphy (3), 204 (-12), \$27,000; Defeated Curt Byrum, Jim Carter and Tommy Moore with birdie on third playoff hole.	Aug. 18-21	NIKE Texarakana Open; Texarkana CC; Texarkana, AR; \$200,000; Mike Brisky , 266 (-22), \$36,000; Seven strokes over Sonny Skinner.
Sept. 24-26	NIKE Boise Open; Hillcrest CC; Boise, ID; \$200,000; Tommy Moore , 199 (-14), \$36,000; Three strokes over Olin Browne.	Aug. 25-28	NIKE Permian Basin Open; The Club at Mission Dorado; Odessa, TX; \$175,000; Bruce Vaughan , 269 (-19), \$31,500; Four strokes over Gary
Sept. 30-Oct. 3	NIKE Sonoma County Open; Windsor GC; Windsor, CA; \$150,000; Sean Murphy (4), 274 (-14), \$27,000; One stroke over Joey Rassett.	Sept. 1-4	Rusnak and Bob Wolcott. NIKE New Mexico Charity Classic; University of New Mexico Championship
Oct. 8-10	NIKE Bakersfield Open; Seven Oaks CC; Bakersfield, CA; \$150,000; Clark Dennis, 202 (-14), \$27,000; Defeated Jim Furyk and Sonny Skinner with	обрі. 1-4	Course; Albuquerque, NM; \$175,000; Jim Carter , 272 (-16), \$31,500; One stroke over Emlyn Aubrey and Chad Ginn.
	birdie on first playoff hole.	Sept. 9-11	NIKE Utah Classic; Riverside CC; Provo, UT; \$175,000; Chris Perry , 205 (-11), \$31,500; One stroke over David Duval.

	Tournament of	3	, (comm)
Sept. 16-18	NIKE Boise Open; Hillcrest CC; Boise, ID; \$200,000; Keith Fergus (2), 198 (-15), \$36,000; Defeated Bill Murchison with par on second playoff hole.	July 20-23	NIKE Gateway Classic; Lake Forest G&CC Lake Saint Louis, MO; \$200,000; Chris Smith , 203 (-13), \$36,000; Defeated Glen Hnatiuk with birdie on first playoff hole.
Sept. 23-25	NIKE Tri-Cities Open; Meadow Springs CC; Richland, WA; \$175,000; Jerry Haas (2), 203 (-13), \$31,500; One stroke over Brad Fabel.	July 27-30	NIKE Wichita Open; Reflection Ridge GC; Wichita, KS; \$200,000; David Toms (2), 269 (-19), \$36,000; Defeated E.J. Pfister with eagle on second play-
Sept. 30-Oct. 2	NIKE Sonoma County Open; Windsor GC; Windsor, CA; \$175,000; Jerry Haas (3), 277 (-11), \$31,500; Two strokes over Woody Austin.		off hole.
Oct. 13-16	NIKE Tour Championship; Pumpkin Ridge GC (Ghost Creek Course); Cornelius, OR; \$225,000; Mike Schuchart , 277 (-11), \$40,500; One stroke over Emlyn Aubrey, Jeff Cook and Lee Rinker.	Aug. 3-6	NIKE Dakota Dunes Open; Dakota Dunes CC; Dakota Dunes, SD; \$200,000; Chris Smith (2), 272 (-16), \$36,000; One stroke over Greg Hamilton and Clarence Rose.
1995		Aug. 10-13	NIKE Ozarks Open; Highland Springs CC; Springfield, MO; \$200,000; Mike Schuchart , 271 (-17), \$36,000; Defeated Stuart Appleby and P.H. Horgan III with birdie on second playoff hole.
Feb. 23-26	NIKE San Jose Open; Almaden CC; San Jose, CA; \$200,000; John Maginnes , 277 (-11), \$36,000; Three strokes over Larry Silveira.	Aug. 17-20	NIKE Permian Basin Open; The Club at Mission Dorado; Odessa, TX;
Mar. 2-5	NIKE Inland Empire Open; Moreno Valley GC (Mountain and Valley Nines); Moreno Valley, CA; \$200,000; Jeff Brehaut , 204 (-12), One stroke over Danny Briggs and David Toms.	7 dg. 17 20	\$200,000; Hugh Royer III (2), 275 (-13), \$36,000; One stroke over Paul Claxton, Kawika Cotner, Chris Smith, Phil Tataurangi, Frank Conner, Franklin Langham and Dave Miley.
Mar. 16-19	NIKE Monterrey Open; Club Campestre, Monterrey, Mexico; \$225,000; Stuart Appleby , 273 (-15), \$40,500; Defeated Rafael Alarcon with birdie on seventh	Aug. 24-27	NIKE Texarkana Open; Texarkana CC; Texarkana, AR; \$200,000; Allen Doyle (2), 269 (-19), \$36,000; One stroke over Gary Rusnak.
Mar. 23-26	playoff hole. NIKE Louisiana Open; Le Triomphe G&CC Broussard, LA; \$200,000; Stan Utley , 268 (-20), \$36,000; Two strokes over Keith Fergus.	Sept. 8-10	NIKE Utah Classic; Riverside CC; Provo, UT; \$200,000; Glen Hnatiuk , 203 (-13), \$36,000; Defeated Franklin Langham and Harry Rudolph with birdie on first playoff hole.
Mar. 30-Apr. 2	NIKE Pensacola Classic; The Moors GC; Milton, FL; \$200,000; Clarence Rose , 201 (-12), \$36,000; Three strokes over Hicks Malonson, Bill Buttner and Joe Cioe.	Sept. 15-17	NIKE Tri-Cities Open; Meadow Springs CC; Richland, WA; \$200,000; Jeff Gove , 202 (-14), \$36,000; Defeated Franklin Langham with birdie on first playoff hole.
Apr. 6-9	NIKE Mississippi Gulf Coast Classic; Windance G&CC Gulfport, MS; \$200,000; Allen Doyle , 273 (-15), \$36,000; Defeated Franklin Langham with	Sept. 22-24	NIKE Boise Open; Hillcrest CC; Boise, ID; \$250,000; Frank Lickliter , 200 (-13), \$45,000; One stroke over Kevin Burton and Craig Kanada.
Apr. 13-16	par on second playoff hole. NIKE Tallahassee Open; Golden Eagle CC; Tallahassee, FL; \$200,000; Bill Murchison , 276 (-12), \$36,000; Five strokes over Olin Browne, Peter Persons	Sept. 28-Oct. 1	NIKE Sonoma County Open; Windsor GC; Windsor, CA; \$200,000; Stuart Appleby (2), 269 (-19), \$36,000; Four strokes over Jerry Kelly, Bobby Collins and Joe Durant.
Apr. 20-23	and Tom Byrum. NIKE Shreveport Open; Southern Trace CC; Shreveport, LA; \$200,000; Brad Fabel, 131 (-13), \$36,000; Four strokes over Chris Smtih.	Oct. 19-22	NIKE Tour Championship; Settindown Creek GC; Roswell, GA; \$250,000; Allen Doyle (3), 283 (-5), \$45,000; Defeated John Maginnes with par on first playoff hole.
Apr. 27-30	NIKE Alabama Classic; Cherokee Ridge CC; Union Grove, AL; \$200,000; Jerry	1996	
<i>А</i> рі. 27-30	Kelly , 273 (-15), \$36,000; Defeated Buddy Gardner with par on first playoff hole.	Feb. 22-26	NIKE San Jose Open; Almaden CC; San Jose, CA; \$200,000; Larry Silveira , 207 (-9), \$36,000; Defeated Stewart Cink and Bobby Elliott with birdie on first playoff hole. (Playoff held Monday, Feb. 26)
May 4-7	NIKE South Carolina Classic; CC of South Carolina; Florence, SC; \$200,000; Jerry Foltz , 279 (-9), \$36,000; One stroke over Morris Hatalsky, Tim Simpson and Robert Wrenn.	Feb. 29-Mar. 3	NIKE Inland Empire Open; Moreno Valley Ranch GC (Mountain and Valley Nines); Moreno Valley, CA; \$200,000; Jim Estes , 272 (-16), \$36,000; One stroke over Rob Moss.
May 11-14	NIKE Central Georgia Open; River North CC; Macon, GA; \$200,000; Matt Peterson , 268 (-20), \$36,000; Two strokes over Jeff Barlow.	Mar. 14-17	NIKE Monterrey Open; Club Campestre; Monterrey, Mexico; \$225,000; David Berganio, Jr. , 272 (-16), \$40,500; One stroke over Rafael Alarcon, Todd
May 18-21	NIKE Knoxville Open; Three Ridges GC; Knoxville, TN; \$200,000; Tom Scherrer , 275 (-13), \$36,000; Defeated Mike Sposa with birdie on first playoff hole.	Mar. 28-31	Demsey, Jack O'Keefe and Steve Rintoul. NIKE Louisiana Open; Le Triomphe CC; Broussard, LA; \$250,000; Paul Stankowski, 266 (-22), \$45,000; Four strokes over Greg Whisman.
May 25-28	NIKE Greater Greenville Classic; Verdae Greens GC; Greenville, SC; \$200,000; David Toms , 267 (-21), \$36,000; Defeated Tom Scherrer with birdie on first playoff hole.	Apr. 4-7	NIKE Tallahassee Open; Golden Eagle CC; Tallahassee, FL; \$200,000; P.J. Cowan , 279 (-9), \$36,000; Defeated P.H. Horgan III with birdie on first playofinole.
June 1-4	NIKE Dominion Open; The Dominion Club; Richmond, VA; \$200,000; Hugh Royer III , 270 (-18); \$36,000; Defeated Tom Scherrer with birdie on first playoff hole.	Apr. 11-14	NIKE South Carolina Classic; CC of South Carolina; Florence, SC; \$200,000; Dave Rummells , 276 (-12), \$36,000; Two strokes over Scott Petersen, P.H. Horgan III and Brad Ott.
June 8-11	NIKE Miami Valley Open; Heatherwoode GC; Springboro, OH; \$200,000; Stan Utley (2), 264 (-20), \$36,000; Four strokes over John Hough and Steve Jurgensen.	Apr. 18-21	NIKE Alabama Classic; Cherokee Ridge CC; Union Grove, AL; \$200,000; P.H. Horgan III , 202 (-14), \$36,000; One stroke over Jack O'Keefe.
l 45 40	NIKE Cleveland Open; Quail Hollow Resort; Concord, OH; \$200,000; Karl Zoller , 274 (-14), \$36,000; Defeated Larry Silveira with par on first playoff	Apr. 25-28	NIKE Shreveport Open; Southern Trace CC; Shreveport, LA; \$200,000; Tim Loustalot , 277 (-11), \$36,000; One stroke over Joe Durant.
June 15-18	hole	May 9-12	NIKE Mississippi Gulf Coast Classic; Mississippi National GC; Gautier, MS;
June 15-18 June 22-25	hole. NIKE Carolina Classic; Prestonwood CC; Cary, NC; \$200,000; Michael Christie , 266 (-22), \$36,000; Two strokes over Sean Murphy.	ividy 3-12	\$200,000; Joe Durant , 273 (-15), \$36,000; One stroke over Dave Rummells and Brett Quigley.
	NIKE Carolina Classic; Prestonwood CC; Cary, NC; \$200,000; Michael	May 16-19	\$200,000; Joe Durant , 273 (-15), \$36,000; One stroke over Dave Rummells

		· ·	
May 30-June 2	NIKE Dominion Open; The Dominion Club; Glen Allen, VA; \$200,000; Olin Browne , 276 (-12), \$36,000; One stroke over Michael Christie, Rob McKelvey, Carl Paulson and Tray Tyner.	Apr. 17-20	NIKE Mississippi Gulf Coast Classic; Mississippi National GC, Gautier, MS; \$200,000; Jeff Brehaut , 275 (-13), \$36,000; Six strokes over Ahmad Bateman and Tom Scherrer.
June 6-9	NIKE Cleveland Open; Quail Hollow Resort (Devlin Course); Concord, OH; \$200,000; Greg Twiggs , 270 (-18), \$36,000; One stroke over Jimmy Johnston.	Apr. 24-27	NIKE Alabama Classic; Cherokee Ridge CC, Union Grove, AL; \$200,000; John Elliott , 204 (-12), \$36,000; Two strokes over Tom Shaw.
June 13-16	NIKE Knoxville Open; Three Ridges GC; Knoxville, TN; \$200,000; Eric Johnson , 272 (-16), \$36,000; Two strokes over Patrick Lee and Matt	May 1-4	NIKE South Carolina Classic; CC of South Carolina, Florence, SC; \$200,000; Harrison Frazar , 271 (-17), \$36,000; Three strokes over R.W. Eaks.
June 20-23	Peterson. NIKE Ozarks Open; Highland Springs CC; Springfield, MO; \$200,000; Stewart	May 8-11	NIKE Carolina Classic; Prestonwood CC, Cary, NC; \$200,000; Ahmad Bateman , 284 (-4), \$36,000; One stroke over Dennis Paulson, Terry Price and Steve Flesch.
	Cink, 272 (-16), \$36,000; Defeated R.W. Eaks with birdie on third playoff hole.	May 15-18	NIKE Dominion Open; The Dominion Club, Glen Allen, VA; \$225,000; Jeff Julian , 277 (-11), \$40,500; One stroke over Bobby Wadkins.
June 27-30	NIKE Dakota Dunes Open; Dakota Dunes CC; Dakota Dunes, SD; \$250,000; Gary Webb , 275 (-13), \$45,000; Defeated Chad Magee with birdie on second playoff hole.	May 29-June 1	NIKE Upstate Classic; Verdae Greens GC, Greenville, SC; \$200,000; Chris Smith , 267 (-21), \$36,000; Three strokes over Terry Price.
July 11-14	NIKE Buffalo Open; Brierwood CC; Hamburg, NY; \$200,000; Jimmy Green , 276 (-12), \$36,000; Defeated Jeff Gove with par on first playoff hole.	June 5-8	NIKE Knoxville Open; Three Ridges GC, Knoxville, TN; \$200,000; Dave Rummells , 271 (-17), \$36,000; Two strokes over Matt Gogel and Terry Price.
July 18-21	NIKE Philadelphia Classic; Philmont CC; Huntingdon Valley, PA; \$200,000; Brett Quigley , 273 (-7), \$36,000; Two strokes over R.W. Eaks and Rocky Walcher.	June 12-15	NIKE Miami Valley Open; Heatherwoode GC, Springboro, OH; \$200,000; Trevor Dodds , 262 (-22), \$36,000; Six strokes over Joe Daley.
July 25-28	NIKE Miami Valley Open; Heatherwoode GC; Springboro, OH; \$200,000; J.P. Hayes , 265 (-19), \$36,000; Two strokes over Lee Porter and Greg Whisman.	June 19-22	NIKE Cleveland Open; Quail Hollow Resort (Devlin Course), Concord, OH; \$200,000; Mike Small (2), 270 (-18), \$36,000; One stroke over Patrick Sheehan.
Aug. 1-4	NIKE Gateway Classic; Lake Forest G&CC Lake Saint Louis, MO; \$200,000; Tim Conley , 278 (-10), \$36,000; Defeated Javier Sanchez with birdie on first playoff hole.	July 3-6	NIKE Hershey Open; CC of Hershey, Hershey, PA; \$200,000; Barry Cheesman , 278 (-6), \$36,000; One stroke over Greg Lesher and Billy Downes.
Aug. 8-11	NIKE Omaha Classic; The Champions Club; Omaha, NE; \$200,000; Rocky Walcher , 267 (-21), \$36,000; One stroke over Michael Christie and Steve	July 10-13	NIKE Laurel Creek Classic; Laurel Creek CC; Moorestown, NJ; \$200,000; Matt Gogel, 269 (-15), \$36,000; One stroke over Dennis Paulson.
	Larick.	July 17-20	NIKE St. Louis Golf Classic; Missouri Bluffs GC; St. Charles, MO; \$200,000; Todd Gleaton , 261 (-23), \$36,000; Three strokes over Arden Knoll.
200th Tot Aug. 15-18	Irnament NIKE Wichita Open; Reflection Ridge GC; Wichita, KS; \$200,000; Rick Cramer, 269 (-19), \$36,000; One stroke over J.P. Hayes, Jimmy Johnston and	July 24-27	NIKE Wichita Open; Willowbend GC; Wichita, KS; \$200,000; Ben Bates , 269 (-19), \$36,000; Defeated Jeff Brehaut, Carl Paulson and Chris Smith with birdie on first playoff hole.
Aug. 22-25	Craig Kanada. NIKE Permian Basin Open; The Club at Mission Dorado; Odessa, TX;	July 31-Aug. 3	NIKE Dakota Dunes Open; Dakota Dunes CC; Dakota Dunes, SD; \$300,000; Chris Smith (2), 268 (-20), \$54,000; Two strokes over Glen Hnatiuk.
0 . 50	\$200,000; Michael Christie (2), 270 (-18), \$36,000; Two strokes over Anthony Rodriguez.	Aug. 7-10	NIKE Omaha Classic; The Champions Club, Omaha, NE; \$200,000; Chris Smith (3), 258 (-26), \$36,000; 11 strokes over Barry Cheesman.
Sept. 5-8	NIKE Colorado Classic; Riverdale GC (Dunes Course); Brighton, CO; \$200,000; Stewart Cink (2), 268 (-16), \$36,000; One stroke over David Berganio, Jr. and Michael Christie.	Aug. 14-17	NIKE Ozarks Open; Highland Springs CC, Springfield, MO; \$200,000; Chris DiMarco , 204 (-12), \$36,000; One stroke over Robin Freeman.
Sept. 12-14	NIKE Utah Classic; Riverside CC; Provo, UT; \$200,000; Michael Christie (3), 196 (-20), \$36,000; Four strokes over R.W. Eaks.	Aug. 21-24	NIKE Permian Basin Open; The Club at Mission Dorado, Odessa, TX; \$200,000; Paul Gow , 267 (-21), \$36,000; Two strokes over Steve Lamontagne.
Sept. 19-22	NIKE Boise Open; Hillcrest CC; Boise, ID; \$250,000; Matt Gogel , 270 (-14), \$45,000; One stroke over David Berganio, Jr., Brett Quigley and Stewart Cink.	Sept. 4-7	NIKE Colorado Classic; Riverdale GC, Brighton, CO; \$200,000; Pat Bates , 267 (-17), \$36,000; One stroke over J.L. Lewis.
Sept. 26-29	NIKE Tri-Cities Open; Meadow Springs CC; Richland, WA; \$200,000; Phil Tataurangi , 267 (-21), \$36,000; Six strokes over Skip Kendall.	Sept. 11-14	NIKE San Jose Open; Almaden CC, San Jose, CA; \$200,000; R.W. Eaks , 272 (-16), \$36,000; Two strokes over Mark Carnevale, Chris DiMarco, Steve Lamontagne, Iain Steel and J.L. Lewis.
Oct. 3-6	NIKE Olympia Open; Indian Summer G&CC Olympia, WA; \$200,000; Michael Clark , 273 (-15), \$36,000; Four strokes over Eric Johnson.	Sept. 18-21	NIKE Boise Open; Hillcrest CC, Boise, ID; \$275,000; lain Steel , 267 (-17), \$49,500; Three strokes over Carl Paulson.
Oct. 17-20	NIKE Tour Championship; Settindown Creek GC; Roswell, GA; \$250,000; Stewart Cink (3), 281 (-7), \$45,000; Four strokes over David Berganio, Jr.	Sept. 25-28	NIKE Tri-Cities Open; Meadow Springs CC, Richland, WA; \$200,000: Todd Gleaton (2), 283 (-5), \$36,000; One stroke over Kent Jones, Ray Stewart, Tim
1997	ANI/FILL LOCAL CONTROL OF THE CONTRO		Loustalot, Rob Moss, Patrick Lee and Terry Price.
Jan. 30-Feb. 2	NIKE Lakeland Classic; Grasslands G&CC Lakeland, FL; \$200,000; Ryan Howison , 269 (-19), \$36,000; Three strokes over Mark Carnevale.	Oct. 2-5	NIKE Puget Sound Open; Indian Summer G&CC, Olympia, WA; \$200,000; Kevin Johnson , 198 (-8); \$36,000; Defeated Steve Jurgensen and Michael Clark with birdie on second playoff hole.
Feb. 20-23	NIKE Inland Empire Open; Moreno Valley Ranch GC; Moreno Valley, CA; \$200,000; Mark Carnevale , 274 (-14), \$36,000; Two strokes over David Jackson.	Oct. 9-12	NIKE Shreveport Open; Southern Trace CC, Shreveport, LA; \$200,000; Mark Wurtz , 273 (-13); \$36,000; One stroke over Brian Kamm. [Tournament rescheduled from April 10-13.]
Mar. 13-16	NIKE Monterrey Open; Club Campestre, Monterrey, Mexico; \$225,000; Mike Small , 270 (-18), \$40,500; One stroke over Mark Carnevale, Chris DiMarco and Brian Kamm.	Oct.16-19	NIKE Tour Championship; Grand National GC (Lake Course), Opelika, AL; \$300,000; Steve Flesch , 278 (-10); \$54,000; Four strokes over Chris Smith.
Mar. 27-30	NIKE Louisiana Open; Le Triomphe CC, Broussard, LA; \$300,000; Joe Daley,	1998	
	198 (-18), \$54,000; Three strokes over Bobby Wadkins.	Jan. 8-11	NIKE Lakeland Classic; Grasslands G&CC Lakeland, FL; \$225,000; Casey Martin , 269 (-19); \$40,500; One stroke over Steve Lamontagne.
Apr. 3-6	NIKE Greater Austin Open; The Hills CC, Austin, TX; \$200,000; Eric Booker , 140 (-4), \$36,000; One stroke over Brian Kamm.		


Jan. 15-18	NIKE South Florida Classic; Palm-Aire CC (Palm Course); Pompano Beach, FL; \$225,000; Eric Johnson , 267 (-13); \$40,500; Two strokes over Chris Riley.	Sept. 17-20	NIKE Boise Open; Hillcrest CC; Boise, ID; \$300,000; Mike Sposa ; 265 (-19); \$54,000; Two strokes over Dennis Paulson and Notah Begay III.
Feb. 5-8	NIKE Greater Austin Open; The Hills CC; Austin, TX; \$225,000; Michael Allen , 280 (-8); \$40,500; Two strokes over Gene Sauers and Chris Zambri.	Sept. 24-27	NIKE Oregon Classic; Shadow Hills CC; Junction City, OR; \$225,000; Charles Raulerson ; 272 (-16); \$40,500; Five strokes over Notah Begay III, Tom
Mar. 19-22	NIKE Monterrey Open; Club Campestre; Monterrey, Mexico; \$250,000; Joe Ogilvie , 274 (-14); \$45,000; Two strokes over Jaxon Brigman, John Elliott, Robin Freeman, Perry Moss, Chris Riley and John Wilson.	Oct. 1-4	Scherrer and John Elliott. NIKE San Jose Open; Almaden CC; San Jose, CA; \$225,000; Robin Freeman (2); 272 (-16); \$40,500; Defeated Tom Scherrer and Sean Murphy with with birdie on fourth playoff hole.
Mar. 26-29	NIKE Louisiana Open; Le Triomphe CC; Broussard, LA; \$300,000; John Wilson , 274 (-14); \$54,000; Five strokes over Steve Flesch.	Oct. 8-11	NIKE Inland Empire Open; Moreno Valley Ranch GC; \$225,000; Moreno
Apr. 9-12	NIKE Shreveport Open; Southern Trace CC; Shreveport, LA; \$225,000; Vance Veazey , 280 (-8); \$40,500; Defeated John Wilson with birdie on first playoff hole.	Oct. 22-25	Valley, CA; Charles Raulerson (2); 268 (-20); \$40,500; Three strokes over Jay Williamson. NIKE Tour Championship; Magnolia Grove (Crossings Course); Mobile, AL;
Apr. 16-19	NIKE Upstate Classic; Verdae Greens GC; Greenville, SC; \$225,000; Tom	061. 22-25	\$300,000; Bob Burns (2); 283 (-5); \$63,000; Three strokes over Jeff Gove.
лрі. 10 13	Scherrer, 200 (-16); \$40,500; One stroke over J.L. Lewis.	1999	
Apr. 23-26	NIKE Huntsville Open; Hampton Cove GC (Highlands); Huntsville, AL; \$225,000; Dennis Paulson , 279 (-9); \$40,500; Defeated Brent Schwarzrock with par on first playoff hole.	Jan. 7-10	NIKE South Florida Classic; Palm-Aire CC (Oaks Course); Pompano Beach, FL; \$225,000; Curt Byrum ; 275 (-9); \$40,500; Defeated Stan Utley with par on first playoff hole.
Apr. 30-May 3	NIKE South Carolina Classic; CC of South Carolina; Florence, SC; \$225,000; Gene Sauers , 280 (-8); \$40,500; One stroke over Craig Kanada and Sean Murphy.	Jan. 14-17	NIKE Lakeland Classic; Grasslands GC; Lakeland, FL; \$225,000; Ryan Howison ; 275 (-12); \$40,500; One stroke over Jim McGovern, Glen Hnatiuk and Shaun Micheel.
May 7-10	NIKE Carolina Classic; Raleigh CC; Raleigh, NC; \$225,000; Brian Bateman , 266 (-14); \$40,500; One stroke over Jimmy Green.	Feb. 4-7	NIKE Florida Classic; Gainesville CC; Gainesville, FL; \$225,000; Richard Johnson ; 270 (-14);\$40,500; Two strokes over Bobby Wadkins.
May 14-17	NIKE Dominion Open; The Dominion Club; Glen Allen, VA; \$225,000; Bob Burns , 274 (-14); \$40,500; Two strokes over Pat Bates, Eric Johnson, Perry	Feb. 18-21	NIKE Mississippi Gulf Coast Open; The Oaks GC; Pass Christian, MS; \$250,000; Joel Edwards ; 280 (-8); \$45,000; One stroke over John Riegger.
May 28-31	Moss and Mike Sullivan. NIKE Knoxville Open; Three Ridges GC; Knoxville, TN; \$225,000; Robin	Mar. 18-21	NIKE Monterrey Open; Club Campestre; Garza Garcia, N.L., Mexico; \$275,000; Steve Gotsche ; 270 (-18); Two strokes over Kelly Gibson.
	Freeman , 270 (-18); \$40,500; Defeated Ryan Howison with birdie on third playoff hole.	Mar. 25-28	NIKE Louisiana Open; Le Triomphe CC; Broussard, LA; \$300,000; Matt Gogel ; 277 (-11); \$54,000; One stroke over Kris Cox.
June 4-7	NIKE Miami Valley Open; Heatherwoode GC; Springboro, OH; \$225,000; Craig Bowden, 264 (-16); \$40,500; Two strokes over Doug Dunakey and Ryan Howison.	April 15-18	NIKE Shreveport Open; Southern Trace CC; Shreveport, LA; \$225,000; Bob Heintz ; 283 (-5); \$40,500; One stroke over Joel Edwards and Craig Bowden.
June 11-14	NIKE Cleveland Open; Quail Hollow Resort (Devlin Course); Concord, OH; \$225,000; Doug Dunakey , 270 (-18);\$40,500; One stroke over Dennis	April 22-25	NIKE South Carolina Classic; CC of South Carolina; Florence, SC; \$225,000; Kevin Johnson ; 279 (-9); \$40,500; One stroke over Bob Heintz.
June 18-21	Paulson. NIKE Lehigh Valley Open; Center Valley Club; Center Valley, PA; \$225,000; Eric Booker, 271 (-17); \$40,500; Defeated Notah Begay III with par on ninth	April 29-May 2	NIKE Upstate Classic; Verdae Greens GC; Greenville, SC; \$225,000; Steve Gotsche (2); 208 (-8); \$40,500; Two strokes over Sam Randolph, Jim Johnson and Jeff Gove.
June 25-28	playoff hole. NIKE Greensboro Open; Sedgefield CC; Greensboro, NC; \$225,000; Joe	May 6-9	NIKE Carolina Classic; Raleigh CC; Raleigh, NC; \$225,000; Vance Veazey ; 269 (-15); \$40,500; One stroke over Glen Hnatiuk and Steve Haskins.
July 2-5	Ogilvie (2), 266 (-14); \$40,500; Four strokes over Chris Zambri. NIKE Hershey Open; CC of Hershey (East); Hershey, PA; \$225,000; Michael	May 13-16	NIKE Dominion Open; The Dominion Club; Richmond, VA; \$250,000; Darron Stiles ; 279 (-8); \$45,000; One stroke over Dick Mast and Mathew Goggin.
July 16-19	Clark, 273 (-11); \$40,500; Two strokes over Bob Burns. NIKE St. Louis Golf Classic; The Missouri Bluffs; St. Charles, MO; \$225,000;	May 20-23	NIKE Knoxville Open; Fox Den CC; Knoxville, TN; \$225,000; Jeff Gove ; 277 (-11); \$40,500; One stroke over Carl Paulson, Marco Dawson and Glen Hnatiuk.
,	Chris Starkjohann, 263 (-17); \$40,500; One stroke over Notah Begay III.	June 10-13	NIKE Cleveland Open; Quail Hollow Resort; Concord, OH; \$225,000; Matt Gogel (2); 273 (-15); \$40,500; Defeated Casey Martin with eagle on the sec-
July 23-26	NIKE Wichita Open; Willowbend CC; Wichita, KS; \$225,000; Emlyn Aubrey , 265 (-23); \$40,500; One stroke over Anthony Rodriguez and Carl Paulson.	luna 17 20	ond playoff hole.
July 30-Aug. 2	NIKE Dakota Dunes Open; Dakota Dunes CC; Dakota Dunes, SD; \$325,000; John Maginnes , 274 (-14); \$58,500; Defeated Sean Murphy and Ryan Howison with birdie on second playoff hole.	June 17-20	NIKE Dayton Open; GC at Yankee Trace; Centerville, OH; \$250,000; John Wilson ; 268 (-20); \$45,000; One stroke over Brian Tennyson.
Aug. 6-9	NIKE Omaha Classic; The Champions GC; Omaha, NE; \$250,000; Matt Gogel , 271 (-13); \$45,000; Defeated Jay Williamson with par on fourth playoff hole.	June 24-27	NIKE Lehigh Valley Open; Center Valley Club; Center Valley, PA; \$225,000; Mathew Goggin; 270 (-18); \$40,500; Two strokes over Matt Gogel.
Aug. 13-16	NIKE Ozarks Classic; Highland Springs CC; Springfield, MO; \$225,000;	July 1-4	NIKE Hershey Open; CC of Hershey (East Course); Hershey, PA; \$225,000; Edward Fryatt ; 275 (-5); \$40,500; Three strokes over Brett Wayment.
Aug. 20-23	Anthony Painter, 267 (-21); \$40,500; One stroke over Scott Dunlap. NIKE Fort Smith Classic; Hardscrabble CC; Fort Smith, AR; \$225,000; Mark	July 8-11	NIKE Greensboro Open; Sedgefield CC; Greensboro, NC; \$225,00; Shaun Micheel ; 269 (-11); \$40,500; One stroke over Garrett Willis.
Aug. 27-30	Hensby, 260 (-20); \$40,500; Two strokes over Woody Austin. NIKE Permian Basin Open; The Club at Mission Dorado; Odessa, TX;	July 22-25	NIKE Wichita Open; Willowbend GC; Wichita, KS; \$225,000; Brad Elder ; 268 (-20); \$40,500; Two strokes over Mark Wurtz.
	\$225,000; Stiles Mitchell , 276 (-12); \$40,500; Defeated Woody Austin and Jeff Barlow with par on first playoff hole.	July 29-Aug. 1	NIKE Dakota Dunes Open; Dakota Dunes CC; Dakota Dunes, SD; \$350,000; Fran Quinn; 270 (-18); \$63,000; Defeated Ryan Howison and Craig Kanada with birdie on the first playoff hole.
Sept. 10-13	NIKE Tri-Cities Open; Meadow Springs CC; Richland, WA; \$225,000; Matt Gogel (2); 276 (-12); \$40,500; Defeated Brian Bateman with birdie on third playoff hole.	Aug. 5-8	NIKE Omaha Classic; The Champions Club; Omaha, NE; \$300,000; Mathew Goggin (2); 264 (-24); \$54,000; Four strokes over Casey Martin.

Aug. 12-15	NIKE Ozarks Open; Highland Springs CC; Springfield, MO; \$250,000; Ryan Howison (2); 270 (-18); \$45,000; Defeated Edward Fryatt with par on first playoff hole.	June 29-July 2	BUY.COM Carolina Classic; Raleigh CC; Raleigh, NC; \$400,000; Mark Hensby ; 266 (-18); \$72,000; Defeated Manny Zerman with par on seventh playoff hole.
Aug. 19-22	NIKE Fort Smith Classic; Hardscrabble CC; Fort Smith, AR; \$250,000; Gary Webb ; 264 (-16); \$45,000; One stroke over Matt Peterson.	July 6-9	BUY.COM Hershey Open; CC of Hershey (East Course); Hershey, PA; \$400,000; Paul Gow ; 281(-3); \$72,000; One stroke over Paul Claxton.
Aug. 26-29	NIKE Permian Basin Open; Club at Mission Dorado; Odessa, TX; \$225,000; David Berganio ; 269 (-19); \$40,500; Two strokes over Paul Gow and Dicky Thompson.	July 13-16	BUY.COM Upstate Classic; Verdae Greens GC; Greenville, SC; \$400,000; Shane Bertsch ; 269 (-19); \$72,000; Four strokes over Timothy Straub.
Sept. 2-5	NIKE Utah Classic; Willow Creek CC; Sandy, UT; \$375,000; Carl Paulson ; 266 (-22); \$67,500; Six strokes over Marco Gortana and Craig Bowden.	July 20-23	BUY.COM Wichita Open; Willowbend GC; Wichita, KS; \$400,000; Ben Crane ; 263 (-25); \$72,000; Three strokes over Kelly Grunewald and Vance Veazey.
Sept. 9-12	NIKE Tri-Cities Open; Meadow Springs CC; Richland, WA; \$225,000; Glen Hnatiuk ; 278 (-10); \$40,500; One stroke over Larry Silveira and J.J. Henry.	July 27-30	BUY.COM Dakota Dunes Open; Dakota Dunes CC; Dakota Dunes, SD; \$500,000; Spike McRoy ; 270 (-18); \$90,000; One stroke over Mike Schuchart.
Sept. 16-19	NIKE Boise Open; Hillcrest CC; Boise, ID; \$325,000; Carl Paulson (2); 266 (-18); \$57,500; Four strokes over Joel Edwards and Michael Muehr.	Aug. 3-6	BUY.COM Omaha Classic; The Champions Club; Omaha, NE; \$500,000; David Berganio , Jr. ; 268 (-20); \$90,000; Defeated Ahmad Bateman with par on second playoff hole.
Sept. 23-26	NIKE Oregon Classic; Shadow Hills CC; Junction City, OR; \$225,000; Kelly Gibson ; 279 (-9); \$40,500; One stroke over Craig Perks.	Aug. 10-13	BUY.COM Ozarks Open; Highland Springs CC; Springfield, MO; \$425,000; Pat Perez ; 270 (-18); \$76,500; Defeated Pat Bates and Mike Heinen with birdie
Sept. 30-Oct. 3	NIKE Inland Empire Open; Moreno Valley Ranch GC; Moreno Valley, CA; \$225,000; Brad Elder (2); 267 (-21); \$40,500; Three strokes over Dick Mast.	Aug. 17-20	on first playoff hole. BUY.COM Fort Smith Classic; Hardscrabble CC; Fort Smith, AR; \$400,000; Tim Clark; 264 (-16); \$72,000; Three strokes over Lee Rinker.
Oct. 7-10	NIKE New Mexico Classic; Santa Ana GC; Santa Ana Pueblo, NM; \$225,000; Dick Mast ; 267 (-13); \$40,500; Three strokes over Joel Edwards.	Aug. 24-27	BUY.COM Permian Basin Open; The Club at Mission Dorado; Odessa, TX; \$400,000; Kevin Johnson ; 268 (-20); \$72,000; Three strokes over Mark
Oct. 21-24	NIKE Tour Championship; Highland Oaks GC; Dothan, AL; \$400,000; Bob Heintz (2); 283 (-5); \$72,000; Defeated Marco Dawson with a birdie on first playoff hole.	Aug. 31-Sep. 3	Hensby. BUY.COM Utah Classic; Willow Creek CC; Salt Lake City, UT; \$400,000;
2000	p. 1979	g	Andrew Morse; 269 (-19); \$72,000; Two strokes over John Riegger.
Feb. 3-6	BUY.COM Florida Classic; Gainesville CC; Gainesville, FL; \$400,000; Fran Quinn ; 271 (-13); \$72,000; Three strokes over Mark Hensby.	Sept. 7-10	BUY.COM Tri-Cities Open; Meadow Springs CC; Richland, WA; \$400,000; Darron Stiles ; 282 (-6); \$72,000; Two strokes over John Kernohan.
Feb. 10-13	BUY.COM Lakeland Classic; Grasslands G&CC Lakeland, FL; \$400,000; Donnie Hammond ; 272 (-16); \$72,000; One stroke over Jeff Gallagher and Tom Kalinowski.	Sept. 14-17	BUY.COM Boise Open; Hillcrest CC; Boise, ID; \$556,000; Tim Clark (2); 269 (-15); \$100,080; Six strokes over Patrick Burke and Steve Haskins.
Mar. 2-5	BUY.COM Mississippi Gulf Coast Open; The Oaks GC; Pass Christian, MS; \$400,000; Tripp Isenhour ; 279 (-9); \$72,000; Two strokes over John Elliott.	Sept. 21-24	BUY.COM Oregon Classic; Shadow Hills CC; Junction City, OR; \$400,000; Keoke Cotner ; 272 (-16); \$72,000; Two strokes over Jody Bellflower and Tommy Biershenk.
300th Tou	urnament	Sept. 28-Oct. 1	BUY.COM Monterey Peninsula Classic; Bayonet GC; Seaside, CA; \$450,000; Richard Johnson; 285 (-3); \$81,000; One stroke over Michael Allen.
Mar. 16-19	BUY.COM Monterrey Open; Club Campestre; Garzia Garcia, N.L. Mexico; \$450,000; Briny Baird ; 268 (-20); \$81,000; Four strokes over Mark Hensby.	Oct. 5-8	BUY.COM New Mexico Classic; Santa Ana GC; Albuquerque, NM; \$425,000; Jason Gore; 266 (-14); \$76,500; Three strokes over Mike Grob.
Mar. 30-Apr. 2	BUY.COM Louisiana Open; Le Triomphe Golf & CC; Broussard, LA; \$450,000; Rob McKelvey ; 274 (-14); \$81,000; One stroke over Guy Hill and Ian Leggatt.	Oct. 12-15	BUY.COM Inland Empire Open; Empire Lakes GC; Rancho Cucamonga, CA; \$400,000; Scott Petersen ; 268 (-20); \$72,000; Four strokes over Craig
April 13-16	BUY.COM Shreveport Open; Southern Trace CC; Shreveport, LA; \$400,000; Kent Jones ; 273 (-15); \$72,000; One stroke over Tripp Isenhour and Keith		Kanada, Chris Smith, Keith Clearwater, Eric Johnson, Michael Muehr and Lee Porter.
April 27-30	Clearwater. BUY.COM South Carolina Classic; CC of South Carolina; Florence, SC; \$400,000; Jeff Gallagher ; 278 (-10); \$72,000; One stroke over Lee Porter	Oct. 26-29	BUY.COM Tour Championship; Alabama's Robert Trent Jones Golf Trail; Dothan, AL; \$550,000; Spike McRoy (2); 272 (-16); \$99,000; Five strokes over Briny Baird.
	and Chris Smith.	2001	
May 4-7	BUY.COM Knoxville Open; Fox Den CC; Knoxville, TN; \$400,000; J.J. Henry ; 273 (-15); \$72,000; One stroke over Tripp Isenhour, Chris Smith, Gene Sauers and Spike McRoy.	Mar. 8-11	BUY.COM Florida Classic; Gainesville CC; Gainesville, FL; \$425,000; Chris Couch ; 269 (-15); \$76,500; One stroke over Chad Campbell.
May 11-14	BUY.COM Richmond Open; Stonehenge Golf & CC; Richmond, VA; \$400,000; Steve Runge ; 272 (-8); \$72,000; Defeated Chris Smith with birdie on first playoff hole.	Mar. 15-18	BUY.COM Monterrey Open; Club Campestre; Garza Garcia, N.L., Mexico; \$450,000; Deane Pappas ; 271 (-17); \$81,000; One stroke over Keoke Cotner and Tim Petrovic.
May 18-21	BUY.COM Virginia Beach Open; TPC of Virginia Beach; Virginia Beach, VA; \$400,000; Ryuji Imada ; 275 (-13); \$72,000; Five strokes over Todd Demsey.	Mar. 29-Apr. 1	BUY.COM Louisiana Open; Le Triomphe CC; Broussard, LA; \$450,000; Paul Claxton ; 271 (-17); \$81,000; One stroke over Tim Petrovic and Steve Runge.
June 1-4	BUY.COM Steamtown Classic; Glenmaura National GC; Moosic, PA; \$450,000; Jeff Hart ; 275 (-5); \$81,000; One stroke over lan Leggatt.	April 19-22	BUY.COM Arkansas Classic; Diamante CC; Hot Springs Village, AR; \$450,000; Brett Quigley ; 276 (-12); \$81,000; Three strokes over John Elliott.
June 8-11	BUY.COM Dayton Open; The GC at Yankee Trace; Centerville, OH; \$425,000; lan Leggatt; 276 (-12); \$76,500; Defeated Chris Smith with birdie on first playoff hole.	April 26-29	BUY.COM Charity Pro-Am; The Cliffs G&CC Travelers Rest, SC; \$500,000; Jonathan Byrd ; 269 (-18); \$90,000; One stroke over Brenden Pappas.
June 15-18	BUY.COM Greater Cleveland Open; Quail Hollow CC (Devlin); Concord, OH; \$400,000; Deane Pappas ; 273 (-15); \$72,000; One stroke over Tjaart van der Walt.	May 3-6	BUY.COM Carolina Classic; TPC at Wakefield Plantation; Raleigh, NC; \$450,000; John Maginnes ; 269 (-15); \$81,000; Two strokes over Ryuji Imada.
June 22-25	BUY.COM Greensboro Open; Sedgefield CC; Greensboro, NC; \$400,000; Kent Jones (2); 263 (-17); \$72,000; Three strokes over Charles Howell (A) and Jay Hobby.	May 10-13	BUY.COM Virginia Beach Open; TPC of Virginia Beach; Virginia Beach, VA; \$425,000; Trevor Dodds ; 277 (-11); \$76,500; Three strokes over Deane Pappas.

May 17-20	BUY.COM Richmond Open; Stonehenge G&CC Richmond, VA; \$425,000; Chad Campbell ; 263 (-21); \$76,500; Three strokes over Kelly Gibson.	April 22-28	BMW Charity Pro-Am at The Cliffs; The Cliffs G&CC (Cliffs Valley/Keowee Vineyards); Travelers Rest, SC; \$525,000; Charles Warren ; 264 (-23); \$94,500; Four strokes over Todd Fischer.
May 31-June 3	BUY.COM Steamtown Classic; Glenmaura National GC; Moosic, PA; \$425,000; Jason Hill ; 272 (-8); \$76,500; Three strokes over Jonathan Byrd and Matt Peterson.	April 29-May 5	Virginia Beach Open; TPC of Virginia Beach; Virginia Beach, VA; \$425,000; Cliff Kresge; 277 (-11); \$76,500; Defeated Arron Oberholser with eagle on
June 7-10	Samsung Canadian PGA Championship; DiamondBack GC; Richmond Hill, Ontario, Canada; \$450,000; Richard Zokol ; 271 (-17); \$81,000; Three strokes over Gary Hallberg.	May 6-12	second playoff hole. Richmond Open; The Dominion Club; Glen Allen, VA; \$425,000; Patrick Moore ; 268 (-20); \$76,500; One stroke over John Maginnes.
June 14-17	BUY.COM Greater Cleveland Open; Quail Hollow CC; Concord, OH; \$425,000; Heath Slocum ; 267 (-21); \$76,500; One stroke over Ryuji Imada.	May 13-19	SAS Carolina Classic; TPC at Wakefield Plantation; Raleigh, NC; \$450,000; Zoran Zorkic ; 274 (-10); \$81,000; One stroke over Doug Barron.
June 21-24	BUY.COM Dayton Open; The GC at Yankee Trace; Centerville, OH; \$425,000; Todd Barranger ; 262 (-26); \$76,500; One stroke over Bo Van Pelt.	May 27-June 2	Northeast Pennsylvania Classic; Glenmaura National GC; Moosic, PA; \$450,000; Gary Hallberg ; 275 (-9); \$81,000; Three strokes over Roger Tambellini.
June 28-July 1	BUY.COM Knoxville Open; Fox Den CC; Farragut, TN; \$425,000; Heath Slocum (2); 265 (-23); \$76,500; Six strokes over Keoke Cotner and Joe Daley.	June 3-9	Samsung Canadian PGA Championship; DiamondBack GC; Ontario, Canada; \$450,000; Arron Oberholser ; 268 (-16); \$81,000; Two strokes over Doug Barron.
July 5-8	BUY.COM Hershey Open; CC of Hershey (East Course); Hershey, PA; \$425,000; John Rollins ; 273 (-11); \$76,500; Defeated Rod Pampling with birdie on first playoff hole.	June 17-23	Lake Erie Charity Classic; Peek 'n Peak Resort (Upper Course); Findley Lake, NY; \$425,000; Patrick Moore (2); 275 (-9); \$76,500; One stroke over Hunter Haas.
July 12-15	BUY.COM Wichita Open; Crestview CC; Wichita, KS; \$425,000; Jason Dufner ; 266 (-22); \$76,500; Three strokes over Todd Rose, David Gossett and Jeff Gove.	June 24-30	Knoxville Open; Fox Den CC; Knoxville, TN; \$425,000; Darron Stiles ; 272 (-16); \$76,500; One stroke over Aaron Baddeley, Steve Ford.
July 19-22	BUY.COM Siouxland Open; Dakota Dunes CC; Dakota Dunes, SD; \$425,000; Pat Bates ; 273 (-15); \$76,500; One stroke over Matt Kuchar and Eric Meeks.	July 1-7	Hershey Open; CC of Hershey (East Course); Hershey, PA; \$425,000; Cliff Kresge (2); 276 (-8); \$76,500; Defeated Brian Claar, Joel Kribel and Steve Ford with birdie on third extra hole.
July 26-29	BUY.COM Ozarks Open; Highland Springs CC; Springfield, MO; \$450,000; Steve Haskins ; 131 (-13); \$81,000; One stroke over Omar Uresti. [unofficial victory]	July 8-14	Dayton Open; The GC at Yankee Trace; Centerville, OH; \$425,000; Jason Buha ; 265 (-23); \$76,500; Three strokes over Todd Barranger and Marco Dawson.
Aug. 2-5	BUY.COM Omaha Classic; The Champions Club; Omaha, NE; \$525,000; Heath Slocum (3); 266 (-22); \$94,500; One stroke over Rod Pampling.	July 15-21	Fort Smith Classic; Hardscrabble CC; Fort Smith, AR; \$425,000; Todd Fischer ; 269 (-11); \$76,500; One stroke over Gavin Coles, Doug Barron and
Aug. 9-12	BUY.COM Fort Smith Classic; Hardscrabble CC; Fort Smith, AR; \$425,000; Jay Delsing ; 263 (-17); \$76,500; Defeated Jeff Freeman with par on fourth playoff hole.	July 22-28	Andy Sanders. Price Cutter Charity Championship; Highland Springs CC; Springfield, MO; \$475,000; Patrick Sheehan ; 269 (-19); \$85,500; Two strokes over Eric
Aug. 16-19	BUY.COM Permian Basin Open; The Club at Mission Dorado; Odessa, TX; \$425,000; Chad Campbell (2); 264 (-24); \$76,500; Four strokes over Todd Fischer.	July 29-Aug. 4	Meeks and Brian Wilson. Omaha Classic; The Champions Club; Omaha, NE; \$500,000; Jay Delsing;
Aug. 30-Sep. 2	BUY.COM Utah Classic; Willow Creek CC; Sandy, UT; \$425,000; David Sutherland ; 272 (-16); \$76,500; One stroke over Danny Briggs.	Aug. 5-11	267 (-19); \$90,000; One stroke over Anthony Painter. LaSalle Bank Open; Kemper Lakes GC; Long Grove, IL; \$425,000; Marco Dawson; 276 (-12); \$76,500; Three strokes over Darron Stiles.
Sept. 6-9	BUY.COM Tri-Cities Open; Meadow Springs CC; Richland, WA; \$425,000; Guy Boros ; 274 (-14); \$76,500; Two strokes over Jeff Gove.	Aug. 12-18	Preferred Health Systems Wichita Open; Crestview CC; Wichita, KS; \$425,000; Tyler Williamson; 272 (-8); \$76,500; One stroke over Keoke
Sept. 20-23	BUY.COM Boise Open; Hillcrest CC; Boise, ID; \$556,000; Michael Long ; 270 (-14); \$100,080; One stroke over Tjaart van der Walt.	Aug. 19-25	Cotner and Jeff Klauk. Permian Basin Open; Midland CC; Midland, TX; \$425,000; Tag Ridings ; 272
Sept. 27-30	BUY.COM Inland Empire Open; Empire Lakes GC; Rancho Cucamonga, CA; \$425,000; D.A. Points ; 267 (-21); \$76,500; Defeated Rod Pampling and Mark Wurtz with birdie on third playoff hole.	Sept. 2-8	(-16); \$76,500; Defeated Mark Hensby with eagle on first playoff hole. Utah Classic; Willow Creek CC; Sandy, UT; \$425,000; Arron Oberholser (2);
Oct. 4-7	BUY.COM Monterey Peninsula Classic; Bayonet GC; Seaside, CA; \$450,000; Chad Campbell (3); 280 (-8); \$81,000; One stroke over Deane Pappas.	Sept. 9-15	202 (-14); \$76,500; Two strokes over Doug Barron and Brian Claar. Oregon Classic; Shadow Hills CC; Junction City, OR; \$425,000; Jason Gore ; 270 (-18); \$76,500; Three strokes over Marco Dawson, Jeff Freeman, Patrick
Oct. 11-14	BUY.COM Gila River Golf Classic; Whirlwind GC; Chandler, AZ; \$425,000; Ben Crane ; 261 (-23); \$76,500; Defeated Jason Caron and Bo Van Pelt with birdie on fourth playoff hole.	Sept. 16-22	Moore, Arron Oberholser and Tag Ridings. Albertsons Boise Open; Hillcrest CC; Boise, ID; \$575,000; Jason Gore (2);
Oct. 18-21	BUY.COM Shreveport Open; Southern Trace CC; Shreveport, LA; \$425,000; Pat Bates (2); 268 (-20); \$76,500; One stroke over Brian Kamm.	Sept. 23-29	273 (-11); \$103,500; Two strokes over Emlyn Aubrey and Barry Cheesman. State Farm Open; Empire Lakes GC; Rancho Cucamonga, CA; \$450,000; Andy Miller ; 272 (-12); \$81,000; Defeated John Restino, Dave Stockton, Jr. and
Oct. 25-28	BUY.COM Tour Championship; Senator Course at Capitol Hill; Prattville, AL; \$600,000; Pat Bates (3); 284 (-4); \$108,000; Three strokes over Tom Carter and Brenden Pappas.	Sept. 30-Oct. 6	Doug Garwood with a birdie on the first playoff hole. Bank of America Monterey Peninsula Classic; Bayonet Course; Seaside, CA;
2002			\$450,000; Roland Thatcher ; 283 (-5); \$81,000; Two strokes over Aaron Baddelev.
Mar. 4-10	Jacob's Creek Open; Kooyonga GC; Adelaide, South Australia; \$500,000;	0-4 7 40	,
Mar. 11-17	Gavin Coles; 279 (-9); \$94,194; Two strokes over Bryce Molder. Holden Clearwater Classic; Clearwater CC; Christchurch, New Zealand;	Oct. 7-13	Gila River Golf Classic; Whirlwind GC; Chandler, AZ; \$425,000; David Branshaw ; 262 (-22); \$76,500; Four strokes over Aaron Baddeley and Charles Raulerson.
April 8-14	\$500,000; Peter O'Malley ; 271 (-17); \$94,590; Five strokes over Brad Ott. Louisiana Open; Le Triomphe CC; Lafayette, LA; \$450,000; Steven Alker ;	Oct. 14-20	Hibernia Southern Open; Southern Trace CC; Shreveport, LA; \$425,000; David Morland IV ; 197 (-19) \$76,500; Three strokes over Steven Alker and
·	264 (-24); \$81,000; Defeated Mike Heinen wih par on second playoff hole.		John Morse.
April 15-21	Arkansas Classic; Diamante CC; Hot Springs Village, AR; \$450,000; Jace Bugg ; 271 (-17); \$81,000; One stroke over Jason Caron.		

Oct. 21-27	Tour Championship; Senator Course at Capitol Hill; Prattville, AL; \$600,000; Patrick Moore (3); 206 (-10); \$108,000; Two strokes over Steven Alker, Mike Heinen and Jeff Klauk.	Sept. 11-14	Oregon Classic; Shadow Hills CC; Junction City, OR; \$450,000; Chris Couch ; 274 (-14); \$81,000; Defeated Jason Bohn with birdie on first playoff hole.
2003	Helleri dila deri kilauk.	Sept. 18-21	Albertsons Boise Open; Hillcrest CC; Boise, ID; \$600,000; Roger Tambellini ; 267 (-17); \$108,000; Six strokes over Charles Warren and Tripp Isenhour.
Feb. 27-Mar. 2	Jacob's Creek Open; Kooyonga GC; Adelaide, South Australia; \$614,000; Joe	0 . 05.00	•
Mar. 6-9	Ogilvie; 279 (-5); \$115,007; One stroke over Shane Tait. Clearwater Classic; Clearwater CC; Christchurch, New Zealand; \$583,287;	Sept. 25-28	Mark Christopher Charity Classic; Empire Lakes GC; Rancho Cucamonga, CA; \$450,000; James Oh ; 268 (-16); \$81,000; Defeated Jess Daley with birdie on third playoff hole.
Mar. 27-30	Ryan Palmer; 271 (-17); \$110,520; Three strokes over Andre Stolz. Chitimacha Louisiana Open; Le Triomphe CC; Broussard, LA; \$475,000; Brett	Oct. 2-5	Monterey Peninsula Classic; Bayonet GC; Seaside, CA; \$450,000; Scott Gutschewski ; 276 (-12); \$81,000; Four strokes over Michael Allen, Rich
	Wetterich; 264 (-24); \$85,500; Three strokes over Ken Duke.		Barcelo and Zach Johnson.
Apr. 17-20	First Tee Arkansas Classic; Diamante CC; Hot Springs Village, AR; \$475,000; Ted Purdy ; 275 (-13); \$85,500; Defeated Chris Tidland with birdie on third playoff hole.	Oct. 9-12	Gila River Golf Classic at Wild Horse Pass Resort; Whirlwind GC (Cattail Course); Chandler, AZ; \$475,000; Lucas Glover; 270 (-18); \$85,500; One stroke over John Elliott, Tommy Tolles and Robin Freeman.
Apr. 24-27	Rheem Classic; Hardscrabble CC; Fort Smith, AR; \$475,000; Zach Johnson ; 272 (-8); \$85,500; Defeated Steve Haskins with par on first playoff hole.	Oct. 16-19	Permian Basin Charity Golf Classic; Midland CC; Midland, TX; \$450,000; D.J. Brigman ; 272 (-16); \$81,000; One stroke over Jason Dufner, Mark Hensby and Jimmy Walker.
May 1-4	BMW Charity Pro-Am at The Cliffs; Cliffs Valley Course/Keowee Vineyards; Travelers Rest, SC; \$575,000; Tripp Isenhour ; 269 (-18); \$103,500; Two strokes over Kyle Thompson.	Oct. 23-26	Miccosukee Championship; Miccosukee G&CC Miami, FL; \$500,000; Craig Bowden ; 270 (-14); \$90,000; One stroke over Chris Couch.
May 15-18	Virginia Beach Open; TPC of Virginia Beach; Virginia Beach, VA; \$450,000; Michael Long : 277 (-11); \$81,000; Two strokes over Vaughn Taylor.	Oct. 30-Nov. 2	Nationwide Tour Championship; Robert Trent Jones Golf Trail (Senator Course at Capitol Hill); Prattville, AL; \$625,000; Chris Couch (2); 270 (-18); \$112,500; Three strokes over D.J. Brigman.
May 22-25	SAS Carolina Classic; TPC at Wakefield Plantation; Raleigh, NC; \$500,000;	2004	
	David Morland IV ; 268 (-16); \$90,000; One stroke over Rob Bradley and Vaughn Taylor.	Feb. 5-8	BellSouth Panama Championship; Panama GC; Republica de Panama,
June 5-8	LaSalle Bank Open; The Glen Club; Glenview, IL: \$500,000; Andre Stolz ; 271 (-17); \$90,000; Two strokes over Tommy Tolles.	5 1 40 00	Panama; \$500,000; Jimmy Walker ; 273 (-7); \$90,000; Five strokes over Tom Scherrer.
June 12-15	Northeast Pennsylvania Classic; Glenmaura National GC; Moosic, PA; \$450,000; Blaine McCallister ; 265 (-19); \$81,000; Three strokes over Bill Glasson.	Feb. 19-22	Jacob's Creek Open Championship; Kooyonga GC; Adelaide, South Australia; \$771,528; Euan Walters ; 275 (-9); \$145,587; Five strokes over Wayne Grady, Brendan Jones and Anthony Painter.
June 19-22	Lake Erie Charity Classic at Peek'n Peak Resort; Upper Course; Findley Lake, NY, \$450,000; Guy Boros ; 275 (-13); \$81,000; One stroke over Chris Couch and Bob Heintz.	Feb. 26-29	New Zealand PGA Championship; Clearwater Resort; Christchurch, New Zealand; \$730,263; Gavin Coles ; 282 (-6); \$139,248; Three strokes over Bradley Hughes, Brendan Jones and Bill Lunde.
June 26-29	Knoxville Open; Fox Den CC; Knoxville, TN; \$475,000; Vaughn Taylor ; 268 (-20); \$85,500; Defeated Joe Ogilvie with birdie on first playoff hole.	Mar. 25-28	Chitimacha Louisiana Open; Le Triomphe CC; Broussard, LA; \$475,000; Jimmy Walker (2) ; 272 (-16); \$85,500; One stroke over Rick Price.
July 3-6	Samsung Canadian PGA Championship; DiamondBack GC; Richmond Hill, ON, Canada; \$450,000; Tom Carter ; 275 (-9); \$81,000; Defeated Jason Bohn with	Apr. 15-18	First Tee Arkansas Classic; Diamante CC; Hot Springs Village, AR; \$500,000; Daniel Chopra ; 275 (-13); \$90,000; One stroke over John Elliott.
	par on first playoff hole.	Apr. 22-25	Rheem Classic; Hardscrabble CC; Fort Smith, AR; \$475,000; Franklin Langham ; 265 (-15); \$85,500; Two strokes over Keoke Cotner.
July 10-13	The Reese's Cup Classic; Hershey GC (East Course); Hershey, PA; \$450,000; Joe Ogilvie (2); 274 (-10); \$81,000; Three strokes over Paul Claxton, Zach Johnson, David McKenzie and Wes Short.	Apr. 29-May 2	Travelers Rest, SC; \$600,000; Ryuji Imada ; 270 (-17); \$108,000; Defeated Paul Gow with birdie on the fifth extra hole.
July 17-20	Henrico County Open; The Dominion Club; Glen Allen, VA; \$450,000; Mark Hensby ; 268 (-20); \$81,000; Defeated Zach Johnson with birdie on first playoff hole.	May 6-9	Chattanooga Classic; Black Creek Club; Chattanooga, TN; \$450,000; Justin Bolli ; 267 (-21); \$81,000; One stroke over Chris Anderson and Johnson
July 24-27	Dayton Open; The GC at Yankee Trace; Centerville, OH; \$450,000; Guy Boros (2); 265 (-23); \$81,000; Three strokes over Zach Johnson.	May 20-23	Wagner. Henrico County Open; The Dominion Club; Glen Allen, VA; \$450,000; Daniel Chopra (2) ; 258 (-30); \$81,000; Four strokes over Nathan Green and Franklin
400th Tou	ırnament		Langham.
July 31-Aug. 3	Chattanooga Classic; Black Creek Club; Chattanooga, TN; \$450,000; Jason Bohn ; 265 (-23); \$81,000; One stroke over Kyle Thompson.	May 27-30	SAS Carolina Classic; TPC at Wakefield Plantation; Raleigh, NC; \$525,000; Chris Anderson ; 271 (-13); \$94,500; Defeated Brendan Jones, Jason Buha and Paul Gow with par on the eighth extra hole.
Aug. 7-10	Omaha Classic; The Champions Club; Omaha, NE; \$550,000; Bo Van Pelt ; 262 (-26); \$99,000; Two strokes over Craig Lile.	June 3-6	Knoxville Open; Fox Den CC; Knoxville, TN; \$475,000; Hunter Haas ; 275 (-13); \$85,500; Defeated Justin Bolli and Shane Bertsch with birdie on the
Aug. 14-17	Price Cutter Charity Championship; Highland Springs CC; Springfield, MO; \$525,000; Tom Carter (2); 267 (-21); \$94,500; One stroke over Roland Thatcher and Doug LaBelle II.	June 10-13	first playoff hole. LaSalle Bank Open; The Glen Club; Glenview, IL: \$650,000; Brendan Jones ; 268 (-16); \$117,000; One stroke over D.A. Points.
Aug. 21-24	Preferred Health Systems Wichita Open; Crestview CC; Wichita, KS; \$475,000; Jeff Klauk ; 265 (-19); \$85,500; One stroke over Mark Hensby and Mike Brisky.	June 17-20	Northeast Pennsylvania Classic; Glenmaura National GC; Moosic, PA; \$450,000; D.A. Points ; 270 (-14); \$81,000; Defeated James Driscoll with par on the first extra hole.
Aug. 28-31	Alberta Calgary Classic; The Links at GlenEagles; Cochrane, Alberta, Canada; \$450,000; Tom Carter (3); 263 (-17); \$81,000; Five strokes over Nick Cassini.	June 24-27	Lake Erie Charity Classic at Peek'n Peak Resort; Upper Course; Findley Lake, NY; \$450,000; Kevin Stadler ; 279 (-9); \$81,000; Defeated Bubba Watson
Sept. 4-7	Envirocare Utah Classic; Willow Creek CC; Sandy, UT; \$450,000; Zach Johnson (2); 267 (-21); \$81,000; One stroke over Bobby Gage.	July 1-4	and Michael Long with par on the fourth extra hole. The Reese's Cup Classic; CC of Hershey (East Course); Hershey, PA; \$450,000; Ben Bates; 278 (-6); \$81,000; Defeated Paul Gow with par on the eighth playoff hole.

July 8-11	Scholarship America Showdown; Troy Burne GC; Hudson, WI; \$475,000; Kevin Stadler (2); 269 (-11); \$85,500; Defeated Kyle Thompson, Chris Tilload and Mathew Cognin with birding and the birding and Mathew Cognin with birding and Cognin with Co	May 12-15	Rheem Classic; Hardscrabble CC; Fort Smith, AR; \$475,000; Chris Couch ; 265 (-15); \$85,500; Five strokes over Troy Matteson.
July 15-18	Tidland and Mathew Goggin with birdie on the third extra hole. Pete Dye West Virginia Classic; Pete Dye GC; Bridgeport, WV; \$600,000; D.A. Points (2) ; 265 (-23); \$108,000; Five strokes over Nick Cassini.	May 19-22	Henrico County Open; The Dominion Club; Glen Allen, VA; \$450,000; Chad Collins ; 267 (-21); \$81,000; Two strokes over Tom Scherrer.
July 22-25	Samsung Canadian PGA Championship; Whistle Bear GC; Cambridge, ON, Canada; \$450,000; Charles Warren ; 269 (-19); \$81,000; Seven strokes over Dave Christensen and Doug Barron.	June 2-5	Chattanooga Classic; Black Creek Club; Chattanooga, TN; \$450,000; Jason Schultz ; 266 (-22); \$81,000; Defeated Joe Daley, Scott Weatherly and Jerry Smith with birdie on the sixth extra hole.
July 29-Aug. 1	Preferred Health Systems Wichita Open; Crestview CC; Wichita, KS; \$475,000; Bradley Hughes ; 270 (-14); \$85,500; Defeated Erik Compton,	June 9-12	LaSalle Bank Open; The Glen Club; Glenview, IL; \$750,000; Chris Couch (2); 269 (-15); \$135,000; Four strokes over Kevin Durkin, Paul Gow and Mario Tiziani.
Aug. 5-8	Scott Harrington and Hunter Haas with birdie on the first extra hole. Cox Classic; Champions Run; Omaha, NE; \$600,000; Charles Warren (2) ; 267 (-21): \$108,000: One stroke over John Elliott.	June 16-19	Knoxville Open; Fox Den CC; Knoxville, TN; \$475,000; Kim Felton ; 277 (-11); \$85,500; One stroke over David Peoples.
Aug. 12-15	Price Cutter Charity Championship; Highland Springs CC; Springfield, MO; \$525,000; Brad Ott ; 263 (-25); \$94,500; One stroke over Brandt Snedeker.	June 23-26	Northeast Pennsylvania Classic; Glenmaura National GC; Moosic, PA; \$450,000; Greg Kraft ; 267 (-17); \$81,000; Two strokes over Tim O'Neal.
Aug. 19-22	Alberta Classic; Redwood Meadows G&CC Calgary, Alberta, Canada; \$450,000; David Hearn ; 273 (-15); \$81,000; One stroke over David McKenzie.	June 30-July 3	Lake Erie Charity Classic at Peek'n Peak Resort; Upper Course; Findley Lake, NY; \$450,000; Esteban Toledo ; 274 (-14); \$81,000; Two strokes over Jeff Gove.
Aug. 26-29	Envirocare Utah Classic; Willow Creek CC; Sandy, UT; \$450,000; Brett Wetterich ; 272 (-16); \$81,000; One stroke over Ryuji Imada and Franklin Langham.	July 7-10	National Mining Association Pete Dye Classic; Pete Dye GC; Bridgeport, WV; \$600,000; Jason Gore ; 271 (-17); \$108,000; One stroke over Doug LaBelle II.
Sept. 9-12	Virginia Beach Open; TPC of Virginia Beach; Virginia Beach, VA; \$450,000; James Driscoll: 273 (-15); \$81,000; Four strokes over Jason Buha, Kyle	July 14-17	Scholarship America Showdown; Troy Burne GC; Hudson, WI; \$525,000; Jason Gore (2) ; 266 (-14); \$94,500; Four strokes over Bill Haas.
Sept. 16-19	Thompson and Jimmy Walker. Oregon Classic; Shadow Hills CC; Junction City, OR; \$450,000; Jeff	July 21-24	Canadian PGA Championship; Whistle Bear GC; Cambridge, ON, Canada; \$450,000; Jon Mills ; 269 (-19); \$81,000; Three strokes over Ken Duke.
	Quinney ; 275 (-13); \$81,000; Three strokes over Barry Cheesman and David McKenzie.	July 28-31	Preferred Health Systems Wichita Open; Crestview CC; Wichita, KS; \$475,000; Joe Daley ; 268 (-16); \$85,500; Defeated Shane Bertsch with birdie on the first extra hole.
Sept. 23-26	Albertsons Boise Open; Hillcrest CC; Boise, ID; \$600,000; Scott Gump ; 270 (-14); \$108,000; Two strokes over Jimmy Walker and Michael Long.	Aug. 4-7	Cox Classic; Champions Run; Omaha, NE; \$625,000; Jason Gore (3) ; 261 (-23); \$112,500; Defeated Roger Tambellini with birdie on the second extra
Sept. 30-Oct. 3	Mark Christopher Charity Classic; Empire Lakes GC; Rancho Cucamonga, CA; \$450,000; Scott Dunlap ; 272 (-12); \$81,000; Three strokes over Scott Gutschewski and Bubba Watson.	Aug. 11-14	hole. Price Cutter Charity Championship; Highland Springs CC; Springfield, MO;
Oct. 7-10	Gila River Golf Classic at Wild Horse Pass Resort; Whirlwind GC (Cattail Course); Chandler, AZ; \$475,000; Chris Nallen ; 264 (-24); \$85,500; Eight		\$566,000; Roger Tambellini ; 267 (-21); \$100,080; One stroke over David Peoples, Steven Bowditch, Vance Veazey and Troy Matteson.
Oct. 14-17	strokes over Troy Matteson. Permian Basin Charity Golf Classic; Midland CC; Midland, TX; \$450,000;	Aug. 18-21	Xerox Classic; Irondequoit CC; Rochester, NY; \$550,000; Rick Price ; 269 (-11); \$99,000; One stroke over Andrew Pratt.
	Charley Hoffman ; 282 (-6); \$81,000; Defeated Jeff Gove and Craig Lile with birdie on the third extra hole.	Aug. 25-28	Cleveland Open; StoneWater GC; Cleveland, OH; \$450,000; Andrew Johnson ; 270 (-14); \$81,000; Three strokes over Keoke Cotner.
Oct. 21-24	Miccosukee Championship; Miccosukee G&CC Miami, FL; \$500,000; D.J. Trahan ; 268 (-16); \$90,000; Two strokes over Nick Watney.	Sept. 1-4	Alberta Classic; Redwood Meadows G&CC Calgary, Alberta, Canada; \$450,000; Peter Tomasulo ; 275 (-9); \$81,000 Two strokes over Aaron Barber.
Oct. 28-31	Nationwide Tour Championship; Robert Trent Jones Golf Trail (Senator Course at Capitol Hill); Prattville, AL; \$625,000; Nick Watney ; 273 (-15); \$112,500; Three strokes over Brett Wetterich.	Sept. 8-11	Envirocare Utah Classic; Willow Creek CC; Sandy, UT; \$475,000; Garrett Willis ; 275 (-13); \$85,500; One stroke over Kris Cox, Brian Henninger and Mathew Gogqin.
2005 Jan. 27-30	BellSouth Panama Championship; Panama GC; Republica de Panama, Panama; \$525,000; Vance Veazey ; 272 (-8); \$94,500; One stroke over Shane Bertsch, Jim McGovern and Jon Mills.	Sept. 15-18	Mark Christopher Charity Classic; Empire Lakes GC; Rancho Cucamonga, CA; \$475,000; Troy Matteson (2) ; 271 (-13); \$85,500; Two strokes over Mathew Goggin, Johnson Wagner and Spike McRoy.
Feb. 17-20	Jacob's Creek Open Championship; Kooyonga GC; Adelaide, South Australia; \$757,918; Steven Bowditch ; 277 (-11); \$141,894; Five strokes over Ryan	Sept. 22-25	Albertsons Boise Open; Hillcrest CC; Boise, ID; \$650,000; Greg Chalmers ; 269 (-15); \$117,000; Defeated Danny Ellis with birdie on the first extra hole.
Feb. 24-27	Armour and Nathan Green. ING New Zealand PGA Championship; Clearwater Resort; Christchurch, New Zealand; \$600,000; Peter O'Malley ; 274 (-14); \$113,684; Defeated	Sept. 29-Oct. 2	Oregon Classic; Shadow Hills CC; Junction City, OR; \$450,000; Jeff Gove ; 201 (-15); \$81,000; Three strokes over Jamie Broce, Krix Cox, Esteban Toledo and Tim Wilkinson.
Mar. 24-27	Steven Bowditch with par on the fourth extra hole. Chitimacha Louisiana Open; Le Triomphe CC; Broussard, LA; \$500,000; Ryan	Oct. 6-9	Gila River Golf Classic; Whirlwind GC (Cattail Course); Chandler, AZ; \$450,000; David McKenzie ; 268 (-20); \$81,000; One stroke over Jon Mills.
Apr. 21-24	Hietala; 270 (-18); \$90,000; One stroke over Sean O'Hair. Virginia Beach Open; TPC of Virginia Beach; Virginia Beach, VA; \$450,000; Troy Matteson; 275 (-13); \$81,000; Two strokes over Chris Couch.	Oct. 13-16	Permian Basin Charity Golf Classic; Midland CC; Midland, TX; \$475,000; Kris Cox ; 270 (-18); \$85,500; Two strokes over Jerry Smith, Craig Bowden and Chris Tidland.
Apr. 28-May 1	BMW Charity Pro-Am at The Cliffs; Cliffs Valley Course/Keowee Vineyards/Walnut Cove; Travelers Rest, SC; \$625,000; Shane Bertsch ; 202 (-12); \$112,500; One stroke over Bubba Watson and Charley Hoffman.	Oct. 20-23	Miccosukee Championship; Miccosukee G&CC Miami, FL; \$500,000; Tournament Cancelled due to Hurricane Wilma.
May 5-8	The Rex Hospital Open; TPC at Wakefield Plantation; Raleigh, NC; \$450,000; Eric Axley; 270 (-14); \$81,000; Two strokes over Troy Matteson.	Oct. 27-30	Nationwide Tour Championship; Robert Trent Jones Golf Trail (Senator Course at Capitol Hill); Prattville, AL; \$650,000; David Branshaw ; 276 (-12); \$117,000; Two strokes over Eric Axley.



Charity: Giving Back...The Heart of the PGA TOUR



The smiles on faces and lives positively affected are sure signs that the charitable mission of the PGA TOUR is successful in giving back in the communities where we play.

This effort was celebrated in late 2005 when the PGA TOUR and its tournaments reached the Drive to a Billion milestone. The more than \$1 billion raised for charity since 1938 has allowed PGA TOUR, Champions Tour and Nationwide Tour events to annually help more than 2,000 charities and countless individuals worldwide.

"Thanks to the incredible generosity of the tournaments, players, fans, volunteers and business partners who support the PGA TOUR, our goal of giving a billion dollars to charity is a reality," PGA TOUR Commissioner Tim Finchem said. "We hope the focus on this event inspires a continued enthusiasm for giving that ensures more and more money is donated every year. Our goal is to give our next billion in less than 10 years."

Structure

Unlike any other professional sport, the PGA TOUR relies on 80,000 volunteers a year to run its events, and nearly all of its 100-plus tournaments are structured as non-profit organizations designed to donate 100 percent of net proceeds to local charities. Beneficiaries include a wide variety of local organizations such as hospitals, youth development organizations, growth-of-thegame programs and food banks.

The beneficiaries include programs such as the Evans Scholars Foundation (Cialis Western Open) and Miracle Camp of Sacred Heart Health System (Boeing Championship at San Destin) and the benefiting charities of the National Mining Association Pete Dye Classic, the 2004 PGA TOUR, Champions Tour and Nationwide Tour Charities of the Year, respectively. The impact is also made by volunteers such as Peggy Nelson (Byron's wife) at the EDS Byron Nelson Championship, Paul Ross of Birmingham, AL, and Sam Purdy at the Canadian PGA Championship, the 2004 PGA TOUR, Champions Tour and Nationwide Tour Volunteers of the Year, respectively.

Tournaments

Tournaments provide the leadership, led by the EDS Byron Nelson Championship on the PGA TOUR, the Toshiba Classic, 3M Championship and the Wal-Mart First Tee Open at Pebble Beach on the Champions Tour and the BMW Charity Pro-Am at The Cliffs on the Nationwide Tour, which provided the largest donations to charity in 2005 on each Tour.

"This effort is a tribute to the tournaments, thousands of volunteers and the players who make PGA TOUR events so successful," said Kym Hougham, president of the PGA TOUR Tournaments Association. "We look forward to the continuation of this worthy cause as we push to make a true difference in people's lives."

Disaster relief in 2005 was met with terrific support throughout the golf world. The U.S. Golf Hurricane Katrina Relief Fund expects to exceed its \$5-million goal, with the PGA TOUR's 84 LUMBER Classic, its fans and players giving approximately \$1.1 million in 2005. The U.S. Golf Tsunami Relief Fund effort earlier in the year, also among the leading golf organizations, raised more than \$2 million.

Players

Players also reach out to help considerably through charitable efforts in their home communities and across the nation. Billy Andrade and Brad Faxon have teamed over the years to raise more than \$5 million for Andrade-Faxon Charities for Children, assisting at-risk children in Rhode Island and southeastern Massachusetts. Phil Mickelson, Frank Lickliter II and Rory Sabbatini all contributed more than \$400,000 to three funds for injured soldiers during the year. Champions Tour player Jim Thorpe gave his first-place check of \$247,500 at the FedEx Kinko's Classic to his home church in Lake Mary, FL, for additional facilities. Champions Tour Player of the Year Dana Quigley gave his second-place earnings of \$500,000 in the Charles Schwab Cup to various charities. In early 2006, the Tiger Woods Foundation will open the Tiger Woods Learning Center in Anaheim, CA, a state-of-the-art educational facility built at the public course where Woods played his high school golf. Tim Clark gave his winner's share of approximately \$20,000 at the Nelson Mandela Invitational in South Africa to a deaf girl he had met before the tournament who needed ear surgery.

"It put into perspective what life is all about—and it's not about all those putts I'm able to put away or miss at the crucial stages of an event, but life in general," Clark said of his contribution.



In the communities where tournaments take place, giving back remains at the heart of the PGA TOUR.



Nationwide Tour Volunteer and Charity of the Year

Nationwide Tour Charity of the Year

The award is based on nominees submitted by individual tournaments to the PGA TOUR. The Charity of the Year receives \$25,000 from the Nationwide Tour.

1999	Nebraska Children's Home Society	Omaha Classic
2000	St. Joseph's Center	Steamtown Classic
2001	Utah Boys Ranch	Utah Classic
	Boys & Girls Clubs of Metropolitan Phoenix	Gila River Golf Classic at Wild Horse Pass Resort
2002	Various	Lake Erie Charity Classic at Peek'n Peak Resort
2003	Boys & Girls Clubs of the Tennessee Valley	Knoxville Open
2004	Various	Pete Dye West Virginia Classic
2005	Various	Xerox Classic
	Various	The Legend Group Golf Classic

Nationwide Tour Volunteer of the Year

The award is based on nominees submitted by individual tournaments to the PGA TOUR. Nationwide Tour events combined have approximately 30,000 volunteers.

1999	Judy Weekley	Ozarks Open
2000	Janet Madlock	Fort Smith Classic
2001	Joe Binsfeld	Gila River Golf Classic at Wild Horse Pass Resort
2003	Terry Mullins	Nationwide Tour Championship
2004	Sam Purdy	Samsung Canadian PGA Championship

The First Tee



The First Tee, in cooperation with local communities, develops affordable golf-learning facilities that provide young people of all backgrounds an opportunity to develop, through golf and character-education, life-enhancing values such as honesty, integrity and sportsmanship.

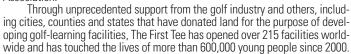
Key to The First Tee's success has been the development of The First Tee Life Skills Experience ™, which was created by a team of experts in the field of youth development. Through this Experience, participants learn valuable lessons, such as: the importance of maintaining a positive attitude; how to make decisions by thinking about the possible consequences; how to define and set goals; and how to transfer the inherently positive values of golf from the course to everyday life.

A recent study by the University of Florida and the University of Nevada-Las Vegas showed that The First Tee Life Skills Experience is having a positive impact on its participants. Multiple measures of research, including written tests and parental observations, revealed that The First Tee participants improved in their knowledge and use of life skills through exposure to the program. More than 74 percent of the parents whose children participated in The First Tee Life Skills Experience Research observed improvements in their child's communication skills, confidence and display of responsibility. More than half of the parents reported that the Life Skills Experience had a positive impact on their child's school grades and social abilities.

In furtherance of its mission to impact the lives of young people, The First Tee has created a Scholars Program that offers leadership and general scholarships to qualified participants. The young people who receive the designation of The First Tee Scholar have demonstrated outleadership scholastic achievement and commitment to their Chapters and communities.

The First Tee was established in 1997 with the support of five of the world's leading golf





The First Tee has a very bright and exciting future. The impact of The First Tee is assured because of the extraordinary commitment of the Chapter volunteers and staff, combined with the local businesses and political leaders in each community who have embraced it.

For more information about The First Tee and how you can get involved, please visit thefirsttee.org.



GOLF 20/20: Vision For the Future



In November 2000, senior members of the golf industry came together at World Golf Village for a conference called GOLF 20/20: Vision for the Future and embarked on an unprecedented collaborative effort to enhance the future of the game. The spirit of unity was so strong, and the commitment to make a difference so universal, that the decision was made to address some very specific issues and to make GOLF 20/20 an ongoing industry effort.

GOLF 20/20 is a World Golf Foundation initiative that was started with the following stated mission: To align the golf industry behind a plan that addresses the future of golf in a strategic manner, with an emphasis on accelerating growth and participation and creating new avenues of access into the game. The focus of the conference was not only on participation but also on interest.

Among the accomplishments of GOLF 20/20 over its first five years are the following:

Research—20/20 has undertaken a number of unprecedented research projects, including golf's largest segmentation study ever in 2001; a study quantifying golf's annual economy at \$62 billion; and in 2005 two studies focusing on golf's best customers.

Program Incubation – GOLF 20/20 has successfully piloted a number of programs. The first was Link Up 2 Golf in the summer of 2001; this adult player development program is now an integral part of the PGA of America's Play Golf America program. In 2003, 20/20 created the National School Golf Program, a unique approach to introducing elementary school kids to the game through the physical education structure; that program is now under the management of The First Tee. This past year 20/20 created Women's Golf Week, which took place in June at 230 facilities across the country and impacted 10,000 women; the 2006 goals are 500 facilities and 25,000 women.

Industry Alliances – GOLF 20/20 not only brings industry leaders together each fall to discuss relevant issues, but it has helped foster a number of important alliances within the industry. 20/20 partners with the USGA and its Foundation on the creation of juniorlinks.com, the ultimate junior golf website; it has partnered with the PGA of America on the creation and promotion of Play Golf America.

Communication—In June 2005, GOLF 20/20 relaunched its Web site, golf2020.com, with updated content including all research and report, and a new section that, in concert with the PGA and Play Golf America, presents best practices relating to the growth of the game. There is no shortage of creative ideas that can enhance a golf facility's ability to generate additional revenue while creating new players or encouraging more frequent play from existing players, and now there is one location where those ideas are available. The Web site also contains all GOLF 20/20 research and other information of value to those with an interest in ensuring the future vitality of golf.

The GOLF 20/20 Executive Board:

Leigh Bader, President, 3balls.com Joe Louis Barrow, Executive Director, The First Tee Carolyn Bivens, Commissioner, LPGA Cindy Davis, General Manager, Nike Golf Bob Dedman, Jr., Chairman and CEO, ClubCorp David Fay, Executive Director, United States Golf Association Tim Finchem, Commissioner, PGA TOUR Michael Hughes, Executive Director, National Golf Course Owners Association

Sara Hume, Executive Director, Executive Women's Golf Association David Manougian, COO, The Golf Channel Steve Mona, ČEO, Golf Course Superintendents Association of America Jim Nugent, Vice President and Publisher, GolfWeek

David Pillsbury, Chief Operating Officer, Golf Course Properties, Inc. Joe Steranka, CEO, PGA of America
Phil Tralies, CEO, Club Car

Wally Uihlein. President and CEO. Acushnet

PGA TOUR LINKS



The PGA TOUR Links program is the technological solution that brings together PGA TOUR, Champions Tour and Nationwide Tour members, PGA TOUR staff, player managers and tournament organizations. Along with IBM, the PGA TOUR's technology partner, the PGA TOUR and its players work together to design a solution that fits their communication needs.

As part of the TOUR Links program, each player receives a ThinkPad computer and access to the players-only intranet site from anywhere in the world.

Within the site, players are able to view vital PGA TOUR announcements, tournament information, tee times and conduct statistical analysis. Players are also able to commit to tournaments, make hotel reservations, reply to surveys and vote in player elections and annual awards.

To date, more than 700 players have participated in PGA TOUR Links. The players have cited the program as the most efficient form of communication. As the program enters its eighth year, it continues to evolve to meet changing technological advances and player needs.



Burton Christie PGA TOUR LINKS



Jodi Herb PGA TOUR LINKS



Randall Kato PGA TOUR LINKS



Chris Moser PGA TOUR LINKS

PGATOURIMAGES.COM

Your resource for Official PGA TOUR Photos and Logos

The PGA TOUR's official photography Web site, **pgatourimages.com**, presents a broad inventory of digital player and tournament photography taken at all PGA TOUR, Champions Tour and select Nationwide Tour events. Featured are thousands of photos including headshots and action shots of each active player on the PGA TOUR, Champions Tour and Nationwide Tour. Photos of the Tournament Players Club courses are also available.

Photos of the Tournament Players Club courses are also available.

Logos of the PGA TOUR, Champions Tour, Nationwide Tour, their tournaments and the Tournament Players Clubs are also downloadable in stan-

dard formats suitable for print, Internet and broadcast use.

The site was designed for media and commercial use in partnership with Wirelmage, one of the world's leading sports and entertainment photography sources and the Official Photography Provider of the PGA TOUR. Approved media and clients can quickly review and download player and tournament photography. Just log on to pgatourimages.com and follow the instructions. Account information is available from:

John Leikness (703) 669-6345 or john.leikness@wireimage.com

For more information on PGA TOUR photography, contact: Caryn Levy (904) 280-2431 or carynlevy@pgatourhq.com Deborah Carrillo (904) 280-2438 or dcarrillo@pgatourhq.com.

For logo information, contact: John Rice, (904) 280-2436 or irice@pgatourhq.com.

PGA TOUR Creative & Photographic Services is located at: 13000 Sawgrass Village Circle, Suite 23 Ponte Vedra Beach, FL 32082 Phone: (904) 280-2434 Fax: (904) 280-2441



PGA TOUR Productions



PGA TOUR Productions is the television, film and video production company of the PGA TOUR.

With more than 160 hours of PGA TOUR programming appearing on

ABC, CBS, NBC, ESPN, USA Network, The Golf Channel and Fox Sports Net, PGA TOUR Productions is the world's leading golf production company. Network shows have included "Jack Nicklaus—Golf's Greatest Champion," "PGA TOUR Fore Kids" and the second season of the reality series "PGA TOUR 18: Golf's Ultimate Road Trip". A special presentation honoring the TOUR's milestone of raising \$1 billion for charity titled "Thanks A Billion," presented by AstraZeneca, was hosted by actor/comedian George Lopez.

In addition to its network specials and popular weekly and monthly series, PGA TOUR Productions is an industry leader which also produces award-winning commercial advertising, infomercials and corporate, entertainment and sales videos.

This year, "Inside the PGA TOUR" enters its 22nd season, continuing its run as golf's longest-running weekly series. In its fifth season on The Golf Channel, "Inside the PGA TOUR" features players serving as show hosts who offer their own unique perspective into life on TOUR.

"PGA TOUR Sunday" on USA returns for its fourth successful season, with host Fran Charles, *Golf World's* Tim Rosaforte and various player analysts. In 2005 the show earned its first Emmy Award nomination. The live pre-game studio show combines in-depth analysis and lifestyle features that have highlighted Hollywood stars such as Will Smith, Kevin Dillon of HBO's "Entourage," Samuel L. Jackson and Shia LaBeouf who appeared in "The Greatest Game Ever Played."

In addition, the PGA TOUR Productions' studio will once again be the host-anchor location for all of USA Network's coverage of 31 early round tournament telecasts.

PGA TOUR Productions serves a worldwide clientele by producing, in conjunction with the networks, international telecasts of PGA TOUR events. The PGA TOUR international feed serves South and Central America, South Africa, Europe and Asia. Telecasts and other programming are distributed to more than 140 countries, translated into 32 languages and available to more than 200 million homes around the world.

PGA TOUR Productions is housed in a 32,000-square-foot digital facility adjacent to the World Golf Hall of Fame, just off Interstate 95 in St. Augustine, FL. Along with the latest in television and communications technology, Productions owns the world's most extensive golf-footage archive.







2006 Prize Money Distribution Charts (Top 20)

\$450,000					
Position Prize					
1	81,000.00				
2	48,600.00				
3	30,600.00				
4	21,600.00				
5	18,000.00				
6	16,200.00				
7	15,075.00				
8	13,950.00				
9	13,050.00				
10	12,150.00				
11	11,250.00				
12	10,350.00				
13	9,450.00				
14	8,550.00				
15	8,100.00				
16	7,650.00				
17	7,200.00				
18	6,750.00				
19	6,300.00				
20	5 850 00				

\$556,000				
Position	Prize			
1	100,080.00			
2	60,048.00			
3	37,808.00			
4	26,688.00			
5	22,240.00			
6	20,016.00			
7	18,626.00			
8	17,236.00			
9	16,124.00			
10	15,012.00			
11	13,900.00			
12	12,788.00			
13	11,676.00			
14	10,564.00			
15	10,008.00			
16	9,452.00			
17	8,896.00			
18	8,340.00			
19	7,784.00			
20	7,228.00			

\$700,000				
Position	Prize			
1	126,000.00			
2	75,600.00			
3	47,600.00			
4	33,600.00			
5	28,000.00			
6	25,200.00			
7	23,450.00			
8	21,700.00			
9	20,300.00			
10	18,900.00			
11	17,500.00			
12	16,100.00			
13	14,700.00			
14	13,300.00			
15	12,600.00			
16	11,900.00			
17	11,200.00			
18	10,500.00			
19	9,800.00			
20	9,100.00			

\$475,000			
Position	Prize		
1	85,500.00		
2	51,300.00		
3	32,300.00		
4	22,800.00		
5	19,000.00		
6	17,100.00		
7	15,912.50		
8	14,725.00		
9	13,775.00		
10	12,825.00		
11	11,875.00		
12	10,925.00		
13	9,975.00		
14	9,025.00		
15	8,550.00		
16	8,075.00		
17	7,600.00		
18	7,125.00		
19	6,650.00		
20	6,175.00		
\$600,000			

\$600,000					
Position Prize					
1	108,000.00				
2	64,800.00				
3	40,800.00				
4	28,800.00				
5	24,000.00				
6	21,600.00				
7	20,100.00				
8	18,600.00				
9	17,400.00				
10	16,200.00				
11	15,000.00				
12	13,800.00				
13	12,600.00				
14	11,400.00				
15	10,800.00				
16	10,200.00				
17	9,600.00				
18	9,000.00				
19	8,400.00				
20	7,800.00				

\$750,000			
Position	Prize		
1	135,000.00		
2	81,000.00		
3	51,000.00		
4	36,000.00		
5	30,000.00		
6	27,000.00		
7	25,125.00		
8	23,250.00		
9	21,750.00		
10	20,250.00		
11	18,750.00		
12	17,250.00		
13	15,750.00		
14	14,250.00		
15	13,500.00		
16	12,750.00		
17	12,000.00		
18	11,250.00		
19	10,500.00		
20	9,750.00		

\$500,000			
Position	Prize		
1	90,000.00		
2	54,000.00		
3	34,000.00		
4	24,000.00		
5	20,000.00		
6	18,000.00		
7	16,750.00		
8	15,500.00		
9	14,500.00		
10	13,500.00		
11	12,500.00		
12	11,500.00		
13	10,500.00		
14	9,500.00		
15	9,000.00		
16	8,500.00		
17	8,000.00		
18	7,500.00		
19	7,000.00		
20	6,500.00		

\$625,000			
Position	Prize		
1	112,500.00		
2	67,500.00		
3	42,500.00		
4	30,000.00		
5	25,000.00		
6	22,500.00		
7	20,937.50		
8	19,375.00		
9	18,125.00		
10	16,875.00		
11	15,625.00		
12	14,375.00		
13	13,125.00		
14	11,875.00		
15	11,250.00		
16	10,625.00		
17	10,000.00		
18	9,375.00		
19	8,750.00		
20	8,125.00		

\$550,000		
Position	Prize	
1	99,000.00	
2	59,400.00	
3	37,400.00	
4	26,400.00	
5	22,000.00	
6	19,800.00	
7	18,425.00	
8	17,050.00	
9	15,950.00	
10	14,850.00	
11	13,750.00	
12	12,650.00	
13	11,550.00	
14	10,450.00	
15	9,900.00	
16	9,350.00	
17	8,800.00	
18	8,250.00	
19	7,700.00	
20	7,150.00	

\$650,000				
Position	Prize			
1	117,000.00			
2	70,200.00			
3	44,200.00			
4	31,200.00			
5	26,000.00			
6	23,400.00			
7	21,775.00			
8	20,150.00			
9	18,850.00			
10	17,550.00			
11	16,250.00			
12	14,950.00			
13	13,650.00			
14	12,350.00			
15	11,700.00			
16	11,050.00			
17	10,400.00			
18	9,750.00			
19	9,100.00			
20	8,450.00			

Regulations - Media

The following regulations are to be followed by all members of the media:

- 1. A daily decal is necessary to walk inside the gallery ropes. All members of the media with such decal must remain not more than an arm's length from the ropes, so as to blend into the gallery and appear to be a part of the gallery at all times.

 2. Players are not to be distracted during play. Do not interview players or ask them to pose
- for photographs during their rounds.
- Do not interview players or ask them to pose for photographs during their practice sessions before a round, except by prior arrangement with the player.
- 4. If an interview is to be conducted in the practice areas, either the range or the putting green, it must be done by prior arrangement with the player, up against the ropes and not in the middle of the areas where it could be distracting to other players.
- 5. Do not disturb players at their 18th green and/or scoring tent until after they have checked, signed and returned their scorecards. Media are not allowed in the scoring tent.

WORKING PRESS REGULATIONS

To avoid embarrassment to you and distraction to the contestants:

- Do not walk or stand in playing areas.
- Follow directions of marshals and other officials.
- Do not interview during play. The leading players each day and others requested— will be interviewed following their rounds in the Press Room interview area.

TAPE RECORDER REGULATIONS

- 1. All audio recording device and/or video recorder work should be done in the proximity of the press room, media center and/or interview room.
- Video Recorders are not permitted in the locker room. Audio recording devices are permitted in the locker rooms subject to the following regulations:
 - Audio recorded interviews are intended to be one-on-one and not group interviews.
 - Audio recorded interviews are for reference only and the audio cannot be used for any other purpose.
 - The reporter must clearly ask a player, and permission must be granted, in order for the audio recording device to be used.
 - The reporter is responsible for making other players in the vicinity aware that an interview is being recorded.

- PGA TOUR staff may designate, depending upon need and availability, an area within the locker room for the purpose of conducting interviews that are recorded.
- Use of audio recorded interviews must be limited to the person being interviewed.
- Audio recording devices and/or video recorders are not permitted within the playing area of the golf course unless written permission has been granted from PGA TOUR.

WEATHER DELAY GUIDELINES

- During weather-delay situations, no one other than players and essential staff will be permitted in the locker room. This means the media are not permitted in the locker room in such situations. However, whenever possible, arrangements will be made to provide players for interviews during such situations.
- Fully accredited members of the news media will be welcome in the locker room at all other times to carry out their assigned duties. (Note: Cameras and tape recorders are not permitted in the locker room.)

The media person set forth below and the News Agency set forth below shall jointly and severally indemnify, defend and hold the Event, its host organizations and PGA TOUR and their respective officers, agents, representatives, successors and assigns harmless from and against any and all expenses, lawsuits, damages, costs and liabilities (including reasonable attorney's fees and expenses) incurred by, arising from, or in connection with, any actions of the media person set forth below.

The credentialed entity assumes all risk and danger incidental to the game of golf and releases PGA TOUR, Inc.-sanctioned tournaments and competitions and their host sites, title sponsors, host organizations, PGA TOUR, Inc., participating players, and all agents thereof from any and all liabilities resulting from such cases. The holders of the media credential grant permission to PGA TOUR, Inc., to utilize the holders' images or likenesses incidental to any live or recorded television or other transmission or reproduction in whole or in part of any PGA TOUR event they attend.

PGA TOUR MAY REVOKE CREDENTIALS AT ANY TIME FOR ANY REASON INCLUDING VIOLATIONS OF ANY OF THE FOREGOING REGULATIONS.

Regulations – Radio

PGA TOUR retains exclusive media rights (including, but not limited to, broadcast, cable, home video, Internet) to all events on the PGA TOUR, Champions Tour and Nationwide Tour. No live or tape-delayed broadcast of any portion of any PGA TOUR. Champions Tour or Nationwide Tour event is permitted without the prior written consent of PGA TOUR.

All radio media are permitted to broadcast highlights coverage of such events only under the following conditions, unless otherwise approved in writing by PGA TOUR:

- Coverage shall not be in excess of three minutes of highlights per day and may not purport to be live, play-by-play coverage from the course.
- All highlights coverage must be part of regularly scheduled news programs and may not be broadcast after 48 hours from the conclusion of the applicable tournament.
- Live coverage or reporting in excess of three minutes per day from a tournament site, including, without limitation, the course, media center, press room and interview room, is prohibited without the prior approval of PGA TOUR.
- As the exclusive rightsholder, PGA TOUR may request copies of any coverage of PGA TOUR, Champions Tour and Nationwide Tour events. Such coverage will be provided to PGA TOUR upon request (PGA TOUR will pay industry standard copying and shipping costs).
- The use of golf carts is prohibited at all times
- Only personnel with appropriate credentials will be permitted into the media center and locker room areas.
- Radio broadcasters are not permitted inside the gallery ropes at any time. Broadcasters are not permitted to talk to players during play or after the round until the player has signed his scorecard.
- Broadcasters shall not sell, distribute or syndicate any highlights coverage to any third party without PGA TOUR's prior approval.
- The credentialed entity has rights only with respect to radio broadcast and has no rights with respect to any other media (including, without limitation, audio via the Internet) without obtaining the proper and valid credentials for such media.

TAPE RECORDER REGULATIONS

- All audio recording device and/or video recorder work should be done in the proximity of the press room, media center and/or interview room.
- 2. Video Recorders are not permitted in the locker room. Audio recording devices are permitted in the locker rooms subject to the following regulations:
 - Audio recorded interviews are intended to be one-on-one and not group interviews.
 - Audio recorded interviews are for reference only and the audio cannot be used for any other purpose.
 - The reporter must clearly ask a player, and permission must be granted, in order for the audio recording device to be used.
 - The reporter is responsible for making other players in the vicinity aware that an interview is being recorded.
 - PGA TOUR staff may designate, depending upon need and availability, an area within the locker room for the purpose of conducting interviews that are recorded.
 - Use of audio recorded interviews must be limited to the person being interviewed.
- 3. Audio recording devices and/or video recorders are not permitted within the playing area of the golf course unless written permission has been granted from PGA TOUR.

The media person set forth below and the News Agency set forth below shall jointly and severally indemnify, defend and hold the Event, its host organizations and PGA TOUR and their respective officers, agents, representatives, successors and assigns harmless from and against any and all expenses, lawsuits, damages, costs and liabilities (including reasonable attorney's fees and expenses) incurred by, arising from, or in connection with, any actions of the media person set forth below.

The credentialed entity assumes all risk and danger incidental to the game of golf and releases PGA TOUR, Inc.-sanctioned tournaments and competitions and their host sites, title sponsors, host organizations, PGA TOUR, Inc., participating players, and all agents thereof from any and all liabilities resulting from such cases. The holders of the media cre-dential grant permission to PGA TOUR, Inc., to utilize the holders' images or likenesses incidental to any live or recorded television or other transmission or reproduction in whole or in part of any PGA TOUR event they attend.

PGA TOUR MAY REVOKE CREDENTIALS AT ANY TIME FOR ANY REASON INCLUDING VIOLATIONS OF ANY OF THE FOREGOING REGULATIONS.

Regulations – Photography

Photo credentials will be issued only to photographers on assignment from recognized and accredited publications, news services and other organizations approved in advance by the PGA TOUR. Requests for photo credentials must be made by the appropriate publisher, news agency or organization and not by the photographer. The credentialed entity has rights only with respect to photography and has no rights with respect to any other media without obtaining the proper and valid credentials for such media.

Photographs taken at any PGA TOUR, Champions Tour or Nationwide Tour tournament may not be commercially exploited in any manner without the prior written consent of the

PGÁ TOUR and the applicable course(s) and player(s).
Photographic likenesses of PGA TOUR, Champions Tour and Nationwide Tour players and tournament courses may be used for legitimate news coverage only unless approved by the PGA TOUR. Where appropriate, the credentialed publications and news services shall use reasonable efforts to use photographic likenesses of players and tournament courses containing current sponsors and endorsers.

Credentialed photographers will receive one of two types of photo credentials. A limited number of inside the ropes photo credentials will be issued daily by the PGA TOUR Media Official on site and will permit the wearer access inside the ropes. Photographers who do not have an inside the ropes photo credential must stay outside the gallery ropes but are still required to check in with the on site PGA TOUR Media Official to receive the proper outside the ropes photo credential. Photographic assistants will not be issued photo credentials of any type.

Professional grade cameras and lenses must be used and may be used only by accredited media representatives who have been issued photo credentials, and such use is subiect to the following conditions:

- 1. Photographers with inside the ropes photo credentials must stay within one arm's length of the ropes at all times. Photographers without inside the ropes photo credentials are not permitted inside the ropes at any time.
- 2. Photographers are not permitted on the teeing ground, as determined by PGA TOUR.

- 3. The use of carts is prohibited at all times.
- Photographers must not position themselves in the line of play. If requested to move by a player, his caddie or an official, the photographer will do so without delay or discussion.
- No photograph shall be taken until a player has completed his stroke.
- Players should not be asked to pose during a round.
- Noise-free equipment must be used at all times.
- Cameras are not permitted in the scoring tent or in the locker rooms.
- The credentialed entity has rights only with respect to photography and has no rights with respect to any other media without obtaining the proper and valid credentials for such media

The Photographer set forth below and the Requesting Organization set forth below shall jointly and severally indemnify, defend and hold the Event, its host organization and PGA TOUR and their respective officers, agents, representatives, successors and assigns harmless from and against any and all expenses, lawsuits, damages, costs and liabilities (including reasonable attorneys fees and expenses) incurred by, arising from, or in connection with, any actions of the Photographer set forth below or the use of any photographs other than as set forth in these Photography Regulations.

The credentialed entity assumes all risk and danger incidental to the game of golf and releases PGA TOUR, Inc.-sanctioned tournaments and competitions and their host sites, title sponsors, host organizations, PGA TOUR, Inc., participating players, and all agents thereof from any and all liabilities resulting from such cases. The holders of the media credential grant permission to PGA TOUR, Inc., to utilize the holders' images or likenesses incidental to any live or recorded television or other transmission or reproduction in whole or in part of any PGA TOUR event they attend.

PGA TOUR MAY REVOKE CREDENTIALS AT ANY TIME FOR ANY REASON INCLUDING VIOLATIONS OF ANY OF THE FOREGOING REGULATIONS.

Regulations – On-Line Services

Media credentials will be issued only to personnel on assignment from recognized golf or legitimate news Internet sites, as determined by PGA TOUR in its sole discretion. Coverage obtained in accordance with these regulations can only be used on the credentialed website. Individuals representing multiple interests (such as a recognized golf magazine and an internet site) must agree to be bound by all applicable media regulations.

PGA TOUR retains exclusive media rights (including but not limited to network, cable, Internet, home video) to all events on the PGA TOUR, Champions Tour and Nationwide Tour. No audio or video coverage of the event competition is permitted without the prior written consent of PGA TOUR. All other audio and video coverage must comply with the regulations below. Scores and statistics may be distributed only in accordance with these regulations.

- Coverage must be part of the news portion of the Internet site identified below (the Credentialed Site") and must not purport to be live, play-by-play or real-time coverage from the course.
- Audio and video coverage shall be limited to those areas designated by PGA TOUR (e.g., press room, media center and interview room) and shall not contain video footage or audio call of tournament play. Requests for expanded coverage must be submitted in writing to PGA TOUR for PGA TOUR's prior approval.

 Audio or video coverage from PGA TOUR designated areas shall not be in excess of
- three minutes per day from each Tour (and six minutes total for all three Tours).
- Audio and video coverage shall not be made available on the Credentialed Site until that day's live or tape-delayed coverage by the television network is concluded and shall not be used for any purpose after 48 hours following the conclusion of the applicable tournament.
- As the exclusive rights holder, PGA TOUR is the absolute owner of all video footage shot and audio recorded at the tournament site (golf action or other footage) and may request copies of any footage shot or audio recorded at PGA TOUR, Champions Tour and Nationwide Tour events. Such footage and audio will be provided electronically to PGA TOUR immediately upon request.
- Scoring and statistical information may only appear in the editorial news portion of the Credentialed Site and may be provided no sooner than 30 minutes after the actual occurrence of the shots, or after the time such information is legally available as public information if sooner than thirty minutes after the actual occurrence of the shots. Scoring and statistical information may not be archived on the Credentialed Site and cannot be used for any purpose after 48 hours following the conclusion of the applicable tournament unless such information is legally available as public information.
- No coverage, including, without limitation, scoring information, statistical information, video coverage and audio coverage may be used by, sold, given, distributed or otherwise transferred to any party other than the Credentialed Site in any manner whatsoever, without the prior written consent of PGA TOUR.
 Photographic images of PGA TOUR, Champions Tour and Nationwide Tour players
- may be used on the Credentialed Site for legitimate news coverage only, and may

be used together with news stories during the day's play, so long as such photographs are not used with other real-time or near-real-time information to create a "shot-byshot" account of the day's play. Commercial exploitation of these images without written consent of the players and PGA TOUR is prohibited.

The Credentialed Site has rights only with respect to website media and has no rights with respect to any other media (including, without limitation, cellular or wireless devices) without the prior approval of the PGA TOUR.

TAPE RECORDER REGULATIONS

- All audio recording device and/or video recorder work should be done in the proximity of the press room, media center and/or interview room.
- Video Recorders are not permitted in the locker room. Audio recording devices are permitted in the locker rooms subject to the following regulations:
 - Audio recorded interviews are intended to be one-on-one and not group interviews.
 - Audio recorded interviews are for reference only and the audio cannot be used for any other purpose.
 - The reporter must clearly ask a player, and permission must be granted, in order for the audio recording device to be used.
 - The reporter is responsible for making other players in the vicinity aware that an interview is being recorded.
 - PGA TOUR staff may designate, depending upon need and availability, an area within the locker room for the purpose of conducting interviews that are recorded.
 - Use of audio recorded interviews must be limited to the person being interviewed.
- Audio recording devices and/or video recorders are not permitted within the playing area of the golf course unless written permission has been granted from PGA TOUR

The media person set forth below and the Internet Site set forth below shall jointly and severally indemnify, defend and hold the Event, its host organizations and PGA TOUR and their respective officers, agents, representatives, successors and assigns harmless from and against any and all expenses, lawsuits, damages, costs and liabilities (including reasonable attorney's fees and expenses) incurred by, arising from, or in connection with, any actions of the media person set forth below.

The credentialed entity assumes all risk and danger incidental to the game of golf and releases PGA TOUR, Inc.-sanctioned tournaments and competitions and their host sites, title sponsors, host organizations, PGA TOUR, Inc., participating players, and all agents thereof from any and all liabilities resulting from such cases. The holders of the media credential grant permission to PGA TOUR, Inc., to utilize the holders' images or likenesses incidental to any live or recorded television or other transmission or reproduction in whole or in part of any PGA TOUR event they attend.

PGA TOUR MAY REVOKE CREDENTIALS AT ANY TIME FOR ANY REASON INCLUDING VIOLATIONS OF ANY OF THE FOREGOING REGULATIONS.

Regulations – Print

Media credentials will be issued only to personnel on assignment from recognized and accredited publications, as determined by PGA TOUR in its sole discretion. Individuals representing multiple interests (such as a recognized golf magazine and an Internet site) must agree to be bound by all applicable media regulations.

PGA TOUR retains exclusive media rights to all events on the PGA TOUR, Champions Tour and Nationwide Tour.

- Only personnel with appropriate credentials will be permitted into the media center and locker room areas.
- Players shall not be interviewed during play or after the round until the player has signed his scorecard.
- Coverage shall be only for the News Agency set forth below and may not be sold or distributed to any other entity or party.
- The use of golf carts is prohibited at all times.
- Only personnel with appropriate credentials will be allowed inside the gallery ropes, and they must stay within one arm's length of the ropes at all times. All support personnel must remain outside the ropes.
- The credentialed entity has rights only with respect to print publication media and has no rights with respect to any other media without obtaining the proper and valid credentials for such media.

TAPE RECORDER REGULATIONS

- All tape recorder work should be done in the proximity of the press room, media center and/or interview room.
- Video Recorders are not permitted in the locker room. Audio recording devices are permitted in the locker rooms subject to the following regulations:
 - Audio recorded interviews are intended to be one-on-one and not group interviews.
 - Audio recorded interviews are for reference only and the audio cannot be used for any other purpose.

- The reporter must clearly ask a player, and permission must be granted, in order for the audio recording device to be used.
- The reporter is responsible for making other players in the vicinity aware that an interview is being recorded.
- PGA TOUR staff may designate, depending upon need and availability, an area within the locker room for the purpose of conducting interviews that are recorded.
- Use of audio recorded interviews must be limited to the person being interviewed.
- Audio recording devices and/or video recorders are not permitted within the playing area of the golf course unless written permission has been granted from PGA TOUR.

The media person set forth below and the News Agency set forth below shall jointly and severally indemnify, defend and hold the Event, its host organizations and PGA TOUR and their respective officers, agents, representatives, successors and assigns harmless from and against any and all expenses, lawsuits, damages, costs and liabilities (including reasonable attorney's fees and expenses) incurred by, arising from, or in connection with, any actions of the media person set forth below.

The credentialed entity assumes all risk and danger incidental to the game of golf and releases PGA TOUR, Inc.-sanctioned tournaments and competitions and their host sites, title sponsors, host organizations, PGA TOUR, Inc., participating players, and all agents thereof from any and all liabilities resulting from such cases. The holders of the media credential grant permission to PGA TOUR, Inc., to utilize the holders' images or likenesses incidental to any live or recorded television or other transmission or reproduction in whole or in part of any PGA TOUR event they attend.

PGA TOUR MAY REVOKE CREDENTIALS AT ANY TIME FOR ANY REASON INCLUDING VIOLATIONS OF ANY OF THE FOREGOING REGULATIONS.

Regulations - Television

PGA TOUR retains exclusive media rights (including, but not limited to, broadcast, cable, home video, Internet) to all events on the PGA TOUR, Champions Tour and Nationwide Tour. No live or tape-delayed broadcast of any portion of any PGA TOUR, Champions Tour or Nationwide Tour event is permitted without the prior written consent of PGA TOUR. Coverage obtained by the credentialed entity below in accordance with these regulations can only be used by the credentialed entity for its television coverage and only with respect to television media. The credentialed entity has no rights with respect to any other media without obtaining the proper and valid credentials for such media.

All television media are permitted to broadcast highlights coverage of such events only under the following conditions unless otherwise approved in writing by PGA TOUR:

- Televised coverage shall not be in excess of three minutes of highlights daily from each Tour (and six minutes total for all three Tours) and may not purport to be live, play-by-play coverage from the course. Requests for expanded coverage must be submitted in writing to PGA TOUR.
- All highlights coverage must be part of regularly scheduled news programs. Highlights may not be sold, distributed, syndicated or provided in any manner to any other entity.
- 3. Highlights from any day's play may not be broadcast or used for any other purpose after 48 hours from the conclusion of the applicable tournament.
- No action footage of any day's play may be broadcast until that day's live or tapedelayed coverage by the television network is concluded.
- Live coverage or reporting in excess of three minutes per day from a tournament site, including, without limitation, the course, media center, press room and interview room, is prohibited without the prior approval of PGA TOUR.
- No footage may be used in any commercial manner or sold, distributed, syndicated or provided to any other entity or agency.
- 7. As the exclusive rights holder, PGA TOUR is the absolute owner of all footage shot at the tournament site (golf action or other footage) and may request copies of any footage shot at PGA TOUR, Champions Tour and Nationwide Tour events. Such footage will be provided to PGA TOUR upon request (PGA TOUR will pay industry standard copying and shipping costs).
- 8. The use of golf carts is prohibited at all times.
- Only personnel with appropriate credentials will be permitted into the media center and locker room areas.
- 10. Only personnel with appropriate credentials will be allowed inside the gallery ropes, and they must stay within one arm's length of the ropes at all times. All support personnel must remain outside the ropes.
- 11. All uses of footage hereunder shall be made with a courtesy credit to PGA TOUR.

TAPE RECORDER REGULATIONS

- All audio recording device and/or video recorder work should be done in the proximity
 of the press room, media center and/or interview room.
- Video Recorders are not permitted in the locker room. Audio recording devices are permitted in the locker rooms subject to the following regulations:
 - Audio recorded interviews are intended to be one-on-one and not group interviews.
 - Audio recorded interviews are for reference only and the audio cannot be used for any other purpose.
 - The reporter must clearly ask a player, and permission must be granted, in order for the audio recording device to be used.
 - The reporter is responsible for making other players in the vicinity aware that an interview is being recorded.
 - PGA TOUR staff may designate, depending upon need and availability, an area within the locker room for the purpose of conducting interviews that are recorded.
 Use of audio recorded interviews must be limited to the person being interviewed.
- Audio recording devices and/or video recorders are not permitted within the playing area of the golf course unless written permission has been granted from PGA TOUR.

The media person set forth below and the News Agency set forth below shall jointly and severally indemnify, defend and hold the Event, its host organizations and PGA TOUR and their respective officers, agents, representatives, successors and assigns harmless from and against any and all expenses, lawsuits, damages, costs and liabilities (including reasonable attorney's fees and expenses) incurred by, arising from, or in connection with, any actions of the media person set forth below.

The credentialed entity assumes all risk and danger incidental to the game of golf and releases PGA TOUR, Inc.-sanctioned tournaments and competitions and their host sites, title sponsors, host organizations, PGA TOUR, Inc., participating players, and all agents thereof from any and all liabilities resulting from such cases. The holders of the media credential grant permission to PGA TOUR, Inc., to utilize the holders' images or likenesses incidental to any live or recorded television or other transmission or reproduction in whole or in part of any PGA TOUR event they attend.

PGA TOUR MAY REVOKE CREDENTIALS AT ANY TIME FOR ANY REASON INCLUDING VIOLATIONS OF ANY OF THE FOREGOING REGULATIONS.

Tournament Players Clubs



The PGA TOUR's Tournament Players Club network has maintained a reputation for operating high-quality clubs since its inception 25 years ago. The TPC network continues to grow, with more than 30 facilities currently open or under construction.

TPCs encompass all forms of golf related operations resort facilities, corporate/private membership clubs and daily fee courses—and, as such, PGA TOUR Golf Course Properties, Inc. is able to match the type of

facility with the demands of each market in which a club operates.

The network represents the highest standard in the golf course industry, commensurate with the members of the organization it represents, the players of the PGA TOUR. Each Tournament Players Club embodies the trademark of excellence first established with the flagship TPC at Sawgrass, which opened its world-famous Stadium Course in the fall of 1980 in Ponte Vedra Beach, FL. This commitment to overall excellence serves as the foundation for the network's overall success.

The TPC network was born through former PGA TOUR Commissioner Deane Beman's desire to provide TOUR players with quality golf courses that also would offer spectators enhanced viewing areas. Beman also reasoned that development of quality facilities would alleviate the TOUR's dependency on the television dollar, while providing rent-free venues for tournaments. The savings in rent, in turn, would generate both increased purses and greater charitable contributions by the tournaments held at TPCs.

The TPC at Sawgrass was the first Tournament Players Club to hold a

PGA TOUR event, becoming the permanent home of THE PLAYERS Championship in 1982. In 2005, 16 tournaments were conducted on TPC courses, bringing the total number of PGA TOUR, Champions Tour and Nationwide Tour events held at TPC facilities to 252.

The TPC at Sawgrass will be refurbished in 2006, with the fairways being redone and the greens rebuilt to create a "fast, firm and fair" course in time for the 2007 PLAYERS. A new, larger clubhouse will also be built.

Many of the top golf course architects are connected with Tournament Players Club projects, including Pete Dye, Tom Fazio, Arnold Palmer, Jack Nicklaus, Gary Player, Arthur Hills, Jay Morrish, Tom Weiskopf, Greg Norman, Bob Von Hagge and D.A. Weibring. The Tournament Players Club of Boston, which opened in 2002, was the fourth TPC course designed by Palmer Course Design Co. Weiskopf has designed his second TPC course for the new Tournament Players Club at Craig Ranch near Dallas, TX, which opened in the fall of 2004.

Moreover, in recognizing the importance of player input for tournament courses, TOUR members have served as design consultants, working closely with the lead architect. Hal Sutton, for instance, is currently serving as the player design consultant on the Tournament Players Club at Treviso Bay (Naples, FL), which will open in early 2007, while Steve Elkington was the player consultant and Kelly Gibson the associate player consultant working with architect Pete Dye on the Tournament Players Club of Louisiana in New Orleans, which opened in April 2004.

The TPC of San Antonio, scheduled to break ground this year, will be a 36-hole facility. Pete Dye and Greg Norman will be the architects, and Sergio Garcia and Bruce Lietzke will be the player consultants of the course.

Tournament Players Club Network

	Club/Year Opened	General Manager	Architect	Consultant	Tournament
1.	TPC at Sawgrass/1980 Ponte Vedra Beach, FL	Bill Dettlaff	Pete Dye	_	THE PLAYERS Championship (PGA TOUR)
2.	TPC at Eagle Trace/1983 Coral Springs, FL	Perry Dickey	Arthur Hills	_	_
3.	TPC at River Highlands/1984 Cromwell, CT	Bill Whaley	Pete Dye/ DSI*	Howard Twitty/ Roger Maltbie	Buick Championship (PGA TOUR)
4.	TPC at Prestancia/1985 Sarasota, FL	Robert Norton	Ron Garl Von Hagge & Devlin	Mike Souchak	_
5.	TPC at Avenel/1986 Potomac, MD	Mike Sullivan	Ault, Clark & Associates	Ed Sneed	Booz Allen Classic (PGA TOUR)
6.	TPC of Scottsdale/1986 Scottsdale, AZ	Bill Grove	Jay Morrish/ Tom Weiskopf	Jim Colbert/ Howard Twitty	FBR Open (PGA TOUR)
7.	TPC at Southwind/1988 Memphis, TN	Blaine Merritt	Ron Prichard	Hubert Green/ Fuzzy Zoeller	FedEx St. Jude Classic (PGA TOUR)
8.	TPC at Piper Glen/1988 Charlotte, NC	Ronnie Parker	Arnold Palmer	_	_
9.	TPC of Michigan/1990 Dearborn, MI	Brad Williams	Jack Nicklaus	_	Ford Senior Players Championship (Champions Tour)
10.	TPC of Tampa Bay/1991 Lutz, FL	Brady Boyd	DSI*	Chi Chi Rodriguez	Outback Steakhouse Pro-Am (Champions Tour)
11.	TPC at Summerlin/1991 Las Vegas, NV	Chuck Bombard	DSI*	Fuzzy Zoeller	The Bose Championship at Las Vegas (PGA TOUR)
12.	TPC at Heron Bay/1996 Coral Springs, FL	lan Nicoll	Mark McCumber	_	_
13.	TPC at The Canyons/1996 Las Vegas, NV	Dan Hammell	DSI*	Raymond Floyd	The Bose Championship at Las Vegas (PGA TOUR)

Tournament Players Club Network (cont.)

	Club/Year Opened	General Manager	Architect	Consultant	Tournament
14.	TPC at Sugarloaf/1997 Duluth, GA	Doug Meredith	Greg Norman	_	BellSouth Classic (PGA TOUR)
15.	TPC at Jasna Polana/1998 Princeton, NJ	John Buser	Gary Player	_	_
16.	TPC of Myrtle Beach/1999 Murrell's Inlet, SC	Rick Shoemaker	Tom Fazio	Lanny Wadkins	_
17.	TPC of Virginia Beach/1999 Virginia Beach, VA	Chris Coleman	Pete Dye	Curtis Strange	Virginia Beach Open (Nationwide Tour)
18.	TPC at Deere Run/2000 Silvis, IL	Kirk Deneke	D.A. Weibring/DSI*	_	John Deere Classic (PGA TOUR)
19.	TPC of the Twin Cities/2000 Blaine, MN	Alan Cull	Arnold Palmer	Tom Lehman	3M Championship (Champions Tour)
20.	TPC at Wakefield Plantation/2000 Raleigh, NC	Todd Harbour	Hale Irwin	_	The Rex Hospital Open (Nationwide Tour)
21.	TPC at River's Bend/2001 Maineville, OH	Chris Wood	Arnold Palmer	_	_
22.	TPC of Boston/2002 Norton, MA	Jim O'Mara	Arnold Palmer	_	Deutsche Bank Championship (PGA TOUR)
23.	TPC of Louisiana/2004 New Orleans, LA	Bill Delayo	Pete Dye	Steve Elkington Kelly Gibson (Assoc.)	Zurich Classic of New Orleans (PGA TOUR) (2005)
24.	TPC at Craig Ranch/2004 Dallas, TX	Bill Hughes	Tom Weiskopf	D.A. Weibring	_
25.	TPC at Treviso Bay/2007 Naples, FL	_	Arthur Hills	Hal Sutton	_
26.	TPC of San Antonio/2008 San Antonio, TX (36 holes)	_	Pete Dye Greg Norman	Bruce Lietzke Sergio Garcia	_
Tour	Tournament Players Courses (Licensed Facilities — 5)				
1.	TPC Four Seasons Resort Las Co Irving, TX	olinas	Jay Morrish	Ben Crenshaw/ Byron Nelson	EDS Byron Nelson Championship (PGA TOUR)

1.	TPC Four Seasons Resort Las Colinas Irving, TX	Jay Morrish	Ben Crenshaw/ Byron Nelson	EDS Byron Nelson Championship (PGA TOUR)
2.	TPC at PGA West La Quinta, CA	Pete Dye	_	_
3.	TPC at Valencia Valencia, CA	DSI*	Mark O'Meara	_
4.	TPC at Snoqualmie Ridge Snoqualmie Ridge, WA	Jack Nicklaus	_	Boeing Greater Seattle Classic (Champions Tour)
5.	TPC of Cancun (2007) Cancun, Mexico (36 holes)	Tom Fazio Nick Price	Nick Price	_

Other PGA TOUR Licensed Golf Properties (2)

Colbert Hills** Manhattan, KS

David Gourlay

Falconhead Golf Club***

Austin, TX

Byron Cook

^{*} PGA TOUR Design Services, Inc. ** A PGA TOUR Preferred Collegiate Golf Course *** A PGA TOUR Signature Series Golf Course

ShotLink



The PGA TOUR has collaborated with IBM, the TOUR's Official Worldwide Information Technology Partner, on the PGA TOUR ShotLink System. The ShotLink System is a revolutionary

platform for collecting and disseminating scoring and statistical data on every shot by every player in real-time during every tournament round. This data asset creates improved live coverage and more meaningful analysis. The new data creates great potential to enhance entertainment and image of the sport across all platforms.

The development of ShotLink started in 1997 when the TOUR decided to update its current scoring system, which was based on 1987 technology. The TOUR, in conjunction with IBM, conducted an extensive review process to formulate its strategy for the development and implementation of ShotLink. Following an evaluation of more than 30 companies, additional technology and implementation partners were identified: Information and Display Systems (IDS), Palm, Electronic Arts, Daktronics and two mapping vendors: GeoGolf and Geodetic Services. IBM provided overall project management, consulting services and server and networking technologies. ShotLink was introduced during the 2001 Buick Classic and represents the TOUR's scoring system for the future.

The accumulation, packaging and presentation of expanded shot and course information provides the basis for numerous fan enhancements. Current uses of ShotLink data include:

- Enhanced graphics and statistics in television broadcasts
- Expanded information and statistics for use by media

- Powering on-site and PGATOUR.com tournament leaderboards
- Providing on-site media and hospitality access to live tournament information through Tournament Tracker, developed by IBM Powering the Emmy Award-winning TOURCast application on PGATOUR.com,
- which launched in 2003
- Powering PGA TOUR Mobile Link and TOURCast Mobile, the PGA TOUR's wireless application for use on PDAs and cell phones
- Analysis of how each golf course is played to assist in course setup and in design changes
- Increased data mining to create more interesting entertainment and insights on how the game is played across all platforms on PGATOUR.com today

In addition to current uses. ShotLink provides unlimited potential to develop fan enhancements and products over the next several years, including:

- Enhanced and interactive television
- On-site wireless and kiosk applications for tournament patrons
- Internet, PC and console games

Besides fan enhancements, ShotLink creates an ongoing historical archive of statistical information. This information is available to players through the PGA TOUR Links program, also built by IBM.

The ShotLink data is collected by volunteers utilizing a combination of Palm handheld devices and laser range finders. Each week a team of approximately 350 volunteers dedicate approximately three man years of effort to perform this data collection. In the course of the entire season, more than 10,000 volunteers contribute to the success of this program.

PGA TOUR Wives Association, Inc.



PGA TOUR Wives Association, Inc. is a Florida notfor-profit corporation organized to render support for and provide assistance to needy children and their families through the means of charitable events. The Association is comprised of the wives of professional golfers on the PGA TOUR and Nationwide Tour, as well as individuals and corporations that support the PGA TOUR Wives

Association, Inc.'s many charitable endeavors.

Since its incorporation in 1988, the PGA TOUR Wives Association, Inc. has supported children's charities across the country by raising money for childrelated charities and giving back much to the game of golf through personal and monetary contributions. In addition to the funds that are raised, the wives visit different charities in the communities where golf tournaments are held, spending time and playing with children supported by the charities.

The PGA TOUR Wives Association, Inc. conducts numerous fundraisers to support its charities. These include tasting events, concerts, live and silent auctions and other activities.

The Association's favorite (and longest-running) fundraiser is the biennial TOUR Wives Golf Classic, a nine-hole tournament where the wives play golf and their husbands caddie. The TOUR Wives Golf Classic, first played in 1987, has been held at different courses around the country.

While its membership varies from year to year, the commitment of the PGA TOUR Wives Association, Inc. to making a difference in the lives of needy children stands strong. The Association's dedicated members, past and present, have reached deep into their resources to balance the demands of family, work and travel and have given generously of themselves to realize their ideals. For information regarding the PGA TOUR Wives Association, please see their website at www.pgatourwives.org or contact Sara Moores at the PGA TOUR.

Weather Guidelines

The PGA TOUR Policy Board has approved these guidelines for use by tournament officials in case of bad weather:

- 1) Every effort should be made to finish each round as scheduled.
- When unplayable conditions occur, play will be suspended. Play will resume when conditions improve, even when that round cannot be completed that day.
 - Where daylight permits, play may resume the following day, to include completion of the next scheduled round.
 - Where daylight does not permit, the suspended round may be completed the next day. Thus, one round might be completed over a twoday period, depending on how many players had played from the starting tee(s).
- When the first or second or both rounds are canceled or suspended beyond the second scheduled day, with only one day remaining, every reasonable effort will be made to complete the next scheduled round (first round, or in the event it is the completion of the second round and daylight and conditions permit, determine the cut and complete the final round).
- In the event of a suspension during the final round, with the exception of the Nationwide Tour Championship, the round will be canceled if more than half of the field cannot complete the round. If more than half

- the field completes the round, play should be temporarily suspended and completed when conditions permit. No completion should extend past Monday. In no situation would play resume in order to have at least half the field complete play on Sunday so that play may be extended to Monday.
- For the Nationwide Tour Championship, play may be extended to Monday at the discretion of the Tournament Director if golf course conditions and weather permit. In the event of a suspension during a final round being played on Monday, when at least half the field has completed play, the final round will be completed when conditions permit, but no later than Tuesday. In no situation would play resume in order to have at least half the field complete play on Monday so that play may be extended to Tuesday.

Suspension of Play Due to Dangerous Situations

Play may be suspended for such dangerous situations as lightning, tornadoes, etc. If the players in a match or group are between two holes, they must not resume play until the Rules Committee so orders. Players who are playing a hole must discontinue immediately and not resume play until the Committee orders. The penalty for breach of this condition is disqualification.

All practice areas shall be closed during a suspension for a dangerous situation until the PGA TOUR Rules Committee has declared them open for use. Players who disregard such closing shall be subject to disciplinary action.

One prolonged siren or horn note signals suspension for a dangerous situation. Several short intermittent horn or siren notes signal all other types of

World Golf Foundation



World Golf Foundation, a not-for-profit, 501(c) 3 organization, was created in 1994 to unite the golf industry and those who love the game. The board supports initiatives that promote,

enhance the growth of, and provide access to the game of golf, while preserving golf's traditional values and passing them on to others.

There are four initiatives under the umbrella of the World Golf Foundation: the World Golf Hall of Fame, The First Tee, GOLF 20/20: Vision for the Future and the National Minority Golf Foundation. Each initiative has its own mission to enhance the game of golf's history, present and future.

World Golf Hall of Fame—Conceptualized in the late 1980s and open since 1998, it is committed to preserving golf's rich heritage, honoring the great players and contributors to the sport and setting the stage for future generations to learn about and enjoy the game. Members are honored in the 75,000 squarefoot museum located at the World Golf Village in St. Augustine, FL.

The First Tee—Announced in November 1997, The First Tee is dedicated to providing affordable access to golf and strives to instill in young people lifeenhancing values such as honesty, integrity, sportsmanship and respect. These values are seamlessly taught through The First Tee Life Skills Experience™, one of the unique features that differentiates The First Tee from many other successful junior golf programs. The intent is to offer opportunities for improvement in the quality of life and create a platform where children can increase their potential for success. The First Tee partners with local not-for-profit entities and municipalities to form The First Tee Chapters, which are responsible for developing The First Tee golf-learning facilities. Currently, there are more than 215 open facilities spanning 40 states and five countries, including Australia, Canada, Ireland, New Zealand and Singapore.

GOLF 20/20: Vision for the Future—Initiated in 1999, it is devoted to aligning the golf industry behind a plan that addresses the future of golf in a strategic manner, with an emphasis on accelerating growth and participation and creating new avenues of access into the game.

National Minority Golf Foundation—Coming under the World Golf Foundation umbrella in 2001, it is primarily focused on developing career opportunities in golf for individuals of all backgrounds.











World Golf Hall of Fame



Open since 1998, the World Golf Hall of Fame is the ultimate destination for the celebration and recognition of golf's greatest players and contributors and serves as an inspiration to golfers and fans worldwide. Supported by all of the world's leading golf organizations, the Hall of Fame combines historic artifacts and personal memorabilia with interactive exhibits to tell the stories of the Hall of Fame members and the history of the game. The World Golf Hall of Fame is located at World Golf Village in St. Augustine, FL.

The Museum

Guests of the World Golf Hall of Fame will be greeted with the fascinating and comprehensive tale of golf's history and its development from the cradle in Scotland through its growth to the far reaches of the world. An exhibit in this area focuses on the role of The Royal & Ancient, the history of the British Open, golf's longest-running major, and the Royal & Ancient Golf Club of St. Andrews.

The Hall of Fame members' stories are referenced throughout the museum, though their true home is in the center of the museum, Shell Hall, named for the Hall of Fame's founding partner, Shell Oil Company. An extraordinary "Wall of Fame" donning hand-crafted bronze relief plagues of each member extends an



Jack Peter Senior Vice President and Chief Operating Officer. World Golf Hall of Fame

entire wall, representing the current 109 members. And, guests can search for statistics, sound bites, photographs and video clips in a comprehensive database developed by our technology partner, IBM.

As a fitting tribute to the highest achievement in golf, significant tournament trophies, including men's and women's majors, are artfully displayed in the Hall of Fame Tower. A locker room showcases memorabilia from many of the members, and guests have the opportunity to sink a long putt on a modern tournament-style putting green under the lights and cameras of a Shell's Wonderful World of Golf match. Video is featured throughout the museum, including the multi-screen experience called "Spirit of the Game" and a theater offering great championship moment highlights.

Special Exhibits

The World Golf Hall of Fame opens various temporary exhibits throughout the year, many featuring its members. A major exhibit opens each spring, during THE PLAYERS Championship, and at each year's Fall Induction Ceremony, when special displays highlighting the current year's class is

Avenues for Induction

There are five avenues for a player or contributor to enter the World Golf Hall of Fame: PGA TOUR/Champions Tour ballot, International ballot, LPGA Point System, Lifetime Achievement category and Veteran's category.

Various criteria is set up for players to be eligible for the PGA TOUR/Champions Tour and International ballots, including an age requirement of at least 40 years old and a necessary performance that includes a substantial amount of regular tournament majors and victories.

The LPGA Point System requires a player to be an active member of the LPGA Tour for 10 years and to have won either an LPGA major tournament, Vare Trophy or Rolex Player of the Year honors, plus a number of other tournament victories.

Nominations for the Lifetime Achievement category are made by the international voting body members. The category is designed for any male or female supporter of the sport whose primary role in the game has come outside the playing arena. The World Golf Foundation Board of Directors' Selection Committee decides this category each year.

Any male or female professional or amateur whose career concluded at least 30 years ago is eligible for selection through the Veteran's category. The World Golf Foundation Board of Directors' Selection Committee also determines this category each year.

Founding Partner

As sole founding partner of World Golf Hall of Fame, Shell Oil Company provides financial support to the World Golf Foundation and supports its charitable initiatives aimed at introducing golf to young people, thereby promoting scholastic achievement, community service and those values intrinsic to the game of golf.

World Golf Hall of Fame Supporting Organizations

American Junior Golf Association American Society of Golf Course Architects Asian Tour Augusta National Golf Club Champions Tour Champions Tour Tournament Association Club Managers Association of America Golf Course Builders Association of America Golf Course Superintendents Association of America Golf Writers Association of America International Association of Golf Administrators Japan Golf Tour Organization Ladies Professional Golf Association

LPGA Tournament Sponsors Association National Golf Course Owners Association National Golf Foundation Nationwide Tour PGA of America PGA European Tour PGA TOUR PGA Tour of Australasia PGA TOUR Tournaments Association Royal & Ancient Golf Club of St. Andrews Royal Canadian Golf Association Sunshine Tour United States Golf Association

World Golf Hall of Fame Members (by year)

Inducted into the World Golf Hall of Fame in St. Augustine, FL

Class of 2005

Bernard Darwin Alister MacKenzie Ayako Okamoto Willie Park, Sr. Karrie Webb

Class of 2004

Isao Aoki Tom Kite Charlie Sifford Marlene Stewart Streit

Class of 2003

Leo Diegel Hisako "Chako" Higuchi Nick Price Annika Sorenstam

Class of 2002

Tommy Bolt Ben Crenshaw Marlene Hagge Tony Jacklin Harvey Penick

Class of 2001

Judy Bell Donna Caponi Greg Norman Allan Robertson Karsten Solheim Payne Stewart

Class of 2000

Deane Beman Sir Michael Bonallack Neil Coles Beth Daniel John Jacobs Judy Rankin Juli Inkster Jack Burke, Jr

Class of 1999

Amy Alcott Seve Ballesteros Lloyd Mangrum

Class of 1998

Nick Faldo Betty Jameson Johnny Miller

Via the former World Golf Hall of Fame in Pinehurst, NC

Willie Anderson (1975) Tommy Armour (1976) John Ball (1977) Severiano Ballesteros (1999) Jim Barnes (1989) Patty Berg (1974) Julius Boros (1982) Pat Bradley (1991) James Braid (1976) William C. Campbell (1990) Dorothy Campbell Hurd Howe (1978) JoAnné Carner (1985) Billy Casper (1978) Harry Cooper (1992) Fred Corcoran (1975) Henry Cotton (1980) Bing Crosby (1978) Jimmy Demaret (1983) Roberto De Vicenzo (1989) Joseph C. Dey (1975) Chick Evans (1975) Raymond Floyd (1989) Herb Graffis (1977)

Ralph Guldahl (1981)

Walter Hagen (1974)

Bob Harlow (1988) Sandra Haynie (1977) Harold Hilton (1978) Ben Hogan (1974) Bob Hope (1983) Hale Irwin (1992) Betty Jameson (1998) Robert Trent Jones, Sr. (1987) Robert Tyre Jones, Jr. (1974) Betsy King (1995) Lawson Little (1980) Gene Littler (1990) Bobby Locke (1977) Nancy Lopez (1989) Carol Mann (1977) Cary Middlecoff (1986) Tom Morris, Jr. (1975) Tom Morris, Sr. (1976) Byron Nelson (1974) Jack Nicklaus (1974) Francis Ouimet (1974) Arnold Palmer (1974) Gary Player (1974) Betsy Rawls (1987)

Clifford Roberts (1978)

Chi Chi Rodriguez (1992) Donald Ross (1977) Paul Runyan (1990) Gene Sarazen (1974) Patty Sheehan (1993) Dinah Shore (1994) Horton Smith (1990) Sam Snead (1974) Louise Suggs (1979) J. H. Taylor (1975) Peter Thomson (1988) Jerry Travers (1976) Walter Travis (1979) Lee Trevino (1981) Richard Tufts (1992) Harry Vardon (1974) Glenna Collette Vare (1975) Tom Watson (1988) Joyce Wethered (1975) Kathy Whitworth (1982) Mickey Wright (1976) Babe Zaharias (1974)



The 150-foot "Wall of Fame" shows hand-crafted bronze relief plaques of each member.

World Golf Hall of Fame Members

Includes induction year, in brackets, birthplace and birth and death dates, in parentheses:

Amy Alcott [1999]

Kansas City, Missouri (Feb. 22, 1956-) Captured the 1973 USGA Girls Junior as an amateur. Turned pro in 1975 and claimed 29 LPGA titles including five major championships.

Willie Anderson [1975]

Nothe Berwick, Scotland (1878-Oct. 25, 1910) Emigrated to U.S. at 15 and dominated early American golf. Won U.S. Open four times between 1901-1905. Has 11 top-5s in the national championship.

Isao Aoki [2004]

Abiko, Chiba, Japan (Aug. 31, 1942-) First Japanese player to triumph on the PGA TOUR. Owns 73 titles worldwide on six Tours. Hole-out for eagle won him the 1983 Hawaiian Open.

Tommy Armour [1976]

Edinburgh, Scotland (Sept. 24, 1894-Sept. 12, 1968) One of golf's most respected instructors and players. Won the U.S. Open, Western Open, PGA Championship and the British Open. Nicknamed the 'Silver Scot.'

John Ball [1977]

Hoylake, England (Dec. 24, 1861-Dec. 2 1940) Considered England's greatest amateur. Compiled eight British Amateur titles. Became the first Englishman and amateur to win the British Open.

Severiano Ballesteros [1999]

Pedrena, Spain (April 9, 1957-) Won first of three British Opens at age 22. Added a pair of Masters titles in 1980 and 1983. Played on eight Ryder Cup teams.

Jim Barnes [1989]

Lelant, Cornwall, England (1886-March 25, 1966) Englishman came to the U.S. at age 19. Won era's major tournaments at least once between 1916-1925: Western Open, PGA Championship, U.S. Open and the British Open.

Judy Bell [2001]

Wichita, Kansas (Sept. 23, 1936-) First woman elected USGA President. Member of USGA Women's and Executive Committees. Impressive amateur record included three straight Kansas State Amateurs.

Deane Beman [2000]

Washington, D.C. (April 22, 1938-) PGA TOUR Commissioner 1974-1994. Created Champions Tour, Nationwide Tour and stadium golf concept. Won two U.S. Amateurs, a British Amateur and four PGA TOUR events.

Patty Berg [1974]

Minneapolis, Minnesota (Feb. 3, 1918-) Claimed 28 amateur titles and won the first U.S. Women's Open. 60 career wins including LPGA record 15 majors. An original LPGA founder.

Tommy Bolt [2002]

Haworth, Oklahoma (March 31, 1918-) Won 1950 U.S. Open at age 40. Captured 12 senior titles in the U.S. and Australia. A Champions Tour founding member. Well known for personality and flair.

Sir Michael Bonallack [2000]

Chigwell, Essex, England (Dec. 31, 1934-)
Former Secretary of the Royal & Ancient Golf Club of St. Andrews. Won five
British Amateurs and five English Amateurs between 1961 and 1970.
Competed in nine Walker Cups.

Julius Boros [1982]

Fairfield, Connecticut (March 3, 1920-May 28, 1994) Won two U.S. Opens and, at age 48, PGA Championship. Named PGA Player of the Year in 1952.

Pat Bradley [1991]

Westford, Massachusetts (March 24, 1951-) Amassed 31 career LPGA victories including six majors. Winner of career Grand Slam, two Player of the Year Awards and two Vare Trophies.

James Braid [1976]

Earlsferry, Fifeshire, Scotland (Feb. 6, 1870-Nov. 27, 1950) Member of The Great Triumvirate with Harry Vardon and J.H. Taylor. Won five British Opens in 10 years. Known as Britain's professional match-play champion.

Jack Burke, Jr. [2000]

Fort Worth, Texas (Jan. 29, 1930-) Five-time U.S. Ryder Cup member. Captured 17 career titles, including 1956 Masters and PGA Championship. Won four straight tournaments in 1952.

William Campbell [1990]

Huntington, West Virginia (May 5, 1923-) Qualified for 37 U.S. Amateurs, winning in 1964. Two-time U.S. Senior Amateur champion. Eight-time Walker Cup member. USGA President 1982-85.

Donna Caponi [2001]

Detroit, Michigan (Jan. 29, 1945-) First win came at 1969 U.S. Women's Open. 24 LPGA titles include four majors. Won 10 times in two years beginning in 1980.

JoAnne Gunderson Carner [1985]

Kirkland, Washington (April 4, 1939-) Owns more than 40 career victories. Won five U.S. Women's Amateurs and two U.S. Women's Opens. Vare Trophy winner 1981-1983. Three-time LPGA Player of the Year.

Billy Casper [1978]

San Diego, California (June 24, 1931-) Winner of 60 titles, including three PGA TOUR majors. Claimed five Vardon Trophies. Eight-time Ryder Cup member. Won 1966 U.S. Open playoff after seven-shot comeback.

Neil Coles [2000]

London, England (Sept. 26, 1934-) Claimed 22 PGA European Tour victories and twice led its money list. Eighttime Ryder Cup member. Pioneered formation of the PGA European Tour.

Harry Cooper [1992]

Leatherhead, England (Aug. 4, 1904-Oct. 17, 2000) "Lighthorse Harry" won 31 professional tournaments from 1926-1942. Won nine times in 1937. Winner of first Vardon Trophy.

Fred Corcoran [1975]

Cambridge, Massachusetts (April 4, 1905-June 23, 1977) Instrumental in forming the LPGA Tour, World Cup and Golf Writers Association of America. PGA Tournament manager from 1936-1947. More than doubled the number of Tour events.

Henry Cotton [1980]

Holmes Chapel, Cheshire, England (Jan. 28, 1907-Dec. 22, 1987) Dominated European professional golf from mid-1930s to early-1950s. Captured 14 national championships in that span, including three British Opens.

Ben Crenshaw [2002]

Austin, Texas (Jan. 11, 1952-) Compiled 17 PGA TOUR victories, including two Masters. Captained victorious 1999 U.S. Ryder Cup team. Won three straight individual NCAA crowns at University of Texas.

Bing Crosby [1978]

Tacoma, Washington (May 2, 1904-Oct. 14, 1977) Crooner's golf interest began as pre-teen caddie. Formed 1937 pro-am at Pebble Beach. "The Clam Bake" remains a top PGA TOUR event.

Beth Daniel [1999]

Charleston, South Carolina (Oct. 14, 1956-) Counts 1990 LPGA Championship among 32 LPGA titles. Claimed Player of the Year and Vare Trophy on three occasions. U.S. Women's Amateur champ in 1975 and 1977.

Bernard Darwin [2005]

Downe, Kent, England (Sept. 7, 1876-0ct. 18, 1961) Credited with inventing daily golf writing. Covered golf for *The Times of London* (1907-53) and *Country Life* (1907-61). Respectable playing resume includes Walker Cup and British Amateur appearances.

Jimmy Demaret [1983]

Houston, Texas (May 24, 1910-Dec. 28, 1983) Colorful and popular golf figure won 1940 Masters after becoming a nightclub singer. Added Green Jackets in 1947 and 1950 following action in Navy during WW II.

Roberto De Vicenzo [1989]

Buenos Aires, Argentina (April 14, 1923-) Turned pro at 15 and won more than 200 tournaments worldwide. Has eight PGA TOUR titles and the 1967 British Open. Won inaugural U.S. Senior Open.

Joseph C. Dey [1975]

Norfolk, Virginia (Nov. 17, 1907-March 3, 1991) USGA's Executive Secretary for 34 years and the first PGA TOUR Commissioner. Second American to captain at the R&A.

Leo Diegel [2003]

Detroit, Michigan (April 27, 1899-May 8, 1951) Member of first four Ryder Cup teams from 1927-1933. Won consecutive PGA Championships in 1928 and 1929. 29 career titles include four Canadian Opens.

Chick Evans [1975]

Indianapolis, Indiana (July 8, 1890-Nov. 6, 1979) First player to win U.S. Open and U.S. Amateur in same year (1916). Played U.S. Amateur regularly from 1907-1962, winning twice. Established Evans Scholars Foundation for caddies, affiliated with Western Open.

Nick Faldo [1998]

Welwyn Garden City, Hertfordshire, England (July 18, 1957-) Won more than 40 worldwide tournaments, including three British Opens and three Masters. Competed in 11 Ryder Cups. First international player named PGA of America Player of the Year.

Raymond Floyd [1989]

Fort Bragg, North Carolina (Sept. 4, 1942-) Owner of more than 35 combined PGA TOUR and Champions Tour titles. Won 1986 U.S. Open at age 43 to claim fourth major.

Herb Graffis [1977]

Logansport, Indiana (May 31, 1893-Feb. 13, 1989) Journalist contributed widely to golf's growth. Founding member of the Golf Writers Association of America and co-formed National Golf Foundation.

Ralph Guldahl [1981]

Dallas, Texas (Nov. 22, 1911-June 11, 1987) Among few players to win successive U.S. Opens (1937-1938). Also won three consecutive Western Opens and the 1939 Masters.

Walter Hagen [1974]

Rochester, New York (Dec. 21, 1892-Oct. 5, 1969) First professional to make a living playing golf. Captained first six American Ryder Cup teams. Won two U.S. Opens, four British Opens and five PGAs. Marlene Bauer Hagge [2002]

Eureka, South Dakota (Feb. 16, 1934-) Founding member of the LPGA. Claimed first USGA Girls Junior in 1949. Youngest player to win an LPGA event. Resume includes 25 professional victories.

Bob Harlow [1988]

Newburyport, Massachusetts (Oct. 21, 1899-Nov. 15, 1954) Founded *Golf World*. Managed Walter Hagen and Joe Kirkwood and arranged exhibitions for both. Served as PGA tournament manager from 1930-1935.

Sandra Haynie [1977]

Fort Worth, Texas (June 4, 1943-) Won 39 tournaments in 16 years, including the U.S. Women's Open and the LPGA Championship in 1974. Captured the 1958 and 1959 Texas Women's Amateur

Hisako "Chako" Higuchi [2003]

Kawagoe City, Saitama Prefecture, Japan (Oct. 13, 1945-) Charter member of the LPGA of Japan. Counts 1977 LPGA Championship among her 72 worldwide victories. One of Japan's most successful athletes.

Harold Hilton [1978]

West Kirby, England (Jan. 14, 1869-March 5, 1942) Four-time British Amateur champion and two-time British Open winner. First Englishman to win the U.S. Amateur in 1911.

Ben Hogan [1974]

Dublin, Texas (Aug. 13, 1912-July 29, 1997) Claimed three majors prior to life-threatening auto accident in 1949. Returned to win three U.S. Opens, two Masters and a British Open. Owns 64 titles worldwide.

Bob Hope [1983]

Eltham, England (May 29, 1903-July 27, 2003) Revered personality united golf, entertainment and politics. This Presidential playing partner's namesake tournament was among first to make significant charitable donations.

Dorothy Campbell Hurd Howe [1978]

Edinburgh, Scotland (March 24,1883-March 20, 1945) Winner of more than 750 matches worldwide. Won British Ladies Championship twice and U.S. Women's Amateur thrice.

Juli Inkster [2000]

Santa Cruz, California (June 24, 1960-) Career highlighted by 26 LPGA wins, including six majors. Won three consecutive U.S. Women's Amateurs. Competed on 1982 U.S. Curtis Cup Team.

Hale Irwin [1992]

Joplin, Missouri (June 3, 1945-) Claimed three U.S. Opens and 17 other PGA TOUR titles. Dominated Champions Tour 1997-99, winning 21 times, and is the Champions Tour's alltime victories leader. Won 1967 NCAA Championship.

Tony Jacklin [2002]

Scunthorpe, England (July 7, 1944-) Won 1969 British Open. 1970 U.S. Open saw him become first British player to win event in 50 years. Captained victorious Ryder Cup teams in 1985, 1987 and 1989.

John Jacobs [2000]

Lindrick, Yorkshire, England (March 14, 1925-) Co-founder of the PGA European Tour. Played on 1955 Ryder Cup Team. Was captain in 1979 and 1981. Pioneer of Europe's approach to modern game.

Betty Jameson [1998]

Norman, Oklahoma (May 19, 1919-) Winner of Southern Amateur, two U.S. Women's Amateurs and two Western Amateurs. Captured 1942 Western Open and 1947 U.S. Women's Open as amateur. Founding LPGA member.

Robert Trent Jones, Sr. [1987]

Ince, Lancanshire, England (June 20, 1906-June 14, 2000) Most prolific golf course architect of modern era. Notable courses include Peachtree, Spyglass Hill, Firestone South, Sotogrande and the New Course at Ballybunion.

Bobby Jones [1974]

Atlanta, Georgia (March 17, 1902-Dec. 18, 1971) Won 1930 Grand Slam, then promptly retired from competitive golf. His five U.S. Amateurs, four U.S. Opens, three British Opens and British Amateur came in eight years. Established Augusta National Golf Club and the Masters.

Betsy King [1995]

Reading, Pennsylvania (Aug. 13, 1955-) 34 career victories, including six majors. Won three tournaments in 1984 and was leading money winner and Player of the Year.

Tom Kite [2004]

Austin, Texas (Dec. 9, 1949-) Won 18 PGA TOUR titles and 1992 U.S. Open. Played in seven Ryder Cups and captained 1997 U.S. Team. Two-time Vardon Trophy winner. Co-NCAA champ

Bernhard Langer [2002]

Anhausen, Germany (Aug. 27, 1957-) Most accomplished German golfer with more than 50 worldwide victories. Two-time Masters winner. Won German National Open record 12 times. Competed in 10 Ryder Cups.

Lawson Little [1980]

Newport, Rhode Island (June 23, 1910-Feb. 1, 1968) Captured both U.S. and British Amateurs in 1934 and '35. Won seven events as a pro, including 1940 U.S. Open.

Gene Littler [1990]

San Diego, California (July 21, 1930-) First PGA win came in 1954 as amateur. 37 total career titles. Won 1953 U.S. Amateur and 1961 U.S. Open.

Bobby Locke [1977]

Germiston, Transvaal, South Africa (Nov. 20, 1917-March 9, 1987) Won both South African Amateur and Open by age 18. Captured four British Opens between 1949 and 1957. Retired with more than 80 victories worldwide.

Nancy Lopez [1989]

Torrance, California (Jan. 6, 1957-) Won nine times in rookie year, including five consecutive. Named Rookie of the Year and Player of the Year in 1978. Amassed more than 50 career victories.

Alister MacKenzie [2005]

The Orchard, Normanton, England (Aug. 30, 1870-Jan. 6, 1934) Architect of many famed courses including Augusta National, Cypress Point, Royal Melbourne and Lahinch. His 1920 treatise Golf Architecture codified 13 features of an ideal golf course.

Lloyd Mangrum [1998]

Trenton, Texas (Aug. 1, 1914-Nov. 17, 1973) Captured more than 50 titles, including 1946 U.S. Open. Five-time Ryder Cup member and twice a captain. Won Vardon Trophy in 1951 and 1953.

Carol Mann [1977]

Buffalo, New York (Feb. 3, 1941-) Earned 38 career victories with two majors. Amassed 10 titles and won Vare Trophy in 1968. Only player to make Women's Western Open first LPGA title. Former LPGA President.

Cary Middlecoff [1986]

Halls. Tennessee (Jan. 6. 1921-Sept. 1. 1998) First amateur to win the North and South Open. 37 career victories included 1949 and 1956 U.S. Open and 1955 Masters.

Johnny Miller [1998]

San Francisco, California (April 29, 1947-) Dominated international golf in 1970s. Won 20 tournaments in six years. Finalround 63 secured 1973 U.S. Open. Won 1976 British Open and totaled 25 PGA TOUR titles.

Tom Morris, Jr. [1975] St. Andrews, Scotland (April 1851-Dec. 25, 1875) Won first tournament by age 16. Won first British Open at age 18 in 1868. Only player to claim four consecutive British Opens.

Tom Morris, Sr. [1976]

St. Andrews, Scotland (June 16, 1821-May 24, 1908) Most revered figure in Scottish golf history. Career greenskeeper captured four British Opens. Designed legendary courses Lahinch, Muirfield and Royal County Down.

Byron Nelson [1974]

Long Branch, Texas (Feb. 4, 1912-) Best remembered for 1945 record season, when he won 19 tournaments, including 11 consecutively. 52 career titles include two Masters, two PGAs and a U.S. Open.

Jack Nicklaus [1974]

Columbus, Ohio (January 21, 1940-) Arguably best golfer of modern era. Amassed 20 major championship victories (pro and amateur). Has more than 100 victories around the world. One of five players to win career Grand Slam.

Greg Norman [2001]

Mt. Īsa, Queensland, Australia (February 10, 1955-) Winner of three Arnold Palmer Awards and three Vardon Trophies. Owns nearly 90 titles worldwide. British Open winner in 1986 and 1993.

Ayako Okamoto [2005]

Hiroshima, Japan (April 2, 1951-) Compiled 62 worldwide titles, including 44 on the LPGA of Japan and 17 on the LPGA Tour. First international player to win LPGA Player of the Year Award

Francis Ouimet [1974]

Brookline. Massachusetts (May 8, 1893-Sept. 2, 1967) Brought golf to new levels in America. Former caddie defeated heralded British professionals Harry Vardon and Ted Ray at 1913 U.S. Open. Two-time U.S. Amateur champ.

Arnold Palmer [1974]

Latrobe, Pennsylvania (Sept. 10, 1929-) Game's most charismatic player. Generated unprecedented interest in the game. 80-plus professional victories include four Masters, two British Opens and a U.S. Open.

Willie Park, Sr. [2005]

(June 30, 1833-July 25, 1903) Wallyford, Scotland Winner of four British Opens, including the first one in 1860. Equally noted for his Challenge Match performances against Old Tom Morris. Prodigious driver and skilled putter he was also an instrumental ball and clubmaker.

Harvey Penick [2002]

Austin, Texas (Oct. 23, 1904-April 2, 1995) One of game's greatest teachers. Pupils included Tom Kite, Ben Crenshaw and Kathy Whitworth. Led University of Texas to 20 Southwest Conference titles and 19 individual crowns.

Gary Player [1974]

Johannesburg, South Africa (Nov. 1, 1935-) Victories number more than 120 worldwide. Winner of career Grand Slam. Rigorous fitness program helped him win in five different decades. Global ambassador for golf.

Nick Price [2003]

Durban, South Africa (Jan. 28, 1957-) Dominated international golf in the early 1990s. Has more than 40 tournament wins worldwide.1994 season saw him win six times, including the British Open and PGA Championship.

Judy Rankin [2000]

St. Louis, Missouri (Feb. 18, 1945-) Winner of 26 LPGA events. Two-time Player of the Year and three-time Vare Trophy winner. Former LPGA President and U.S. Solheim Cup captain.

Betsy Rawls [1987]

Spartanburg, South Čarolina (May 4, 1928-) Counts eight majors among 55 career LPGA victories. First player to win U.S. Women's Open four times. Claimed 1959 Vare Trophy. Former LPGA President.

Clifford Roberts [1978]

Morning Sun, Iowa (March 6, 1894-Sept. 29, 1977) Co-founded Augusta National Golf Club. Chairman of the Masters from its 1934 inception until his death in 1977.

Allan Robertson [2001]

St. Andrews, Scotland (Sept. 11, 1815-Sept. 1, 1859) Credited as game's first professional. First to break 80 on The Old Course at St. Andrews, shooting a 79 in 1858. Known as a premier feather ball maker.

Chi Chi Rodriguez [1992]

Rio Pledras, Puerto Rico (Oct. 23, 1935-) Owns more than 30 career titles. Two-time Byron Nelson Award winner as Champions Tour scoring leader. Arnold Palmer Award winner in 1987.

Donald Ross [1977]

Dornoch, Scotland (Nov. 23, 1872-April 26, 1948) Premier golf course architect in America during early 20th century. Directed over 500 design projects, including Pinehurst No. 2, Oak Hill, Inverness and Oakland Hills

Paul Runyan [1990]

Hot Springs, Arkansas (July 12, 1908-March 17, 2002) Won over 50 professional tournaments, including 16 in two years. Leading money winner in 1933 and 1934. Two-time PGA Championship winner.

Gene Sarazen [1974]

Harrison, New York (Feb. 27, 1902-May 3, 1999) First golfer to win all four major championships. Has seven majors in all. Remembered for 1935 Masters win that featured double-eagle on No. 15. Invented sand wedge.

Patty Sheehan [1993]

Middlebury, Vermont (Oct. 27, 1956-) First to capture the U.S. and British Women's Opens in same year. Won 35 tournaments, including six majors. 1983 Player of the Year. Winner of 1984 Vare Trophy.

Dinah Shore [1994]

Winchester, Tennessee (Feb. 29, 1916-Feb. 24, 1994) Famed entertainer became celebrity host of the Colgate-Dinah Shore Winners Circle. Her support of women's golf was critical to LPGA Tour's growth.

Charlie Sifford [2004]

Kingwood, Texas (June 2, 1922-) First African-American to play full time on PGA TOUR, winning twice. Claimed 1975 Senior PGA Championship. Original member of the Champions Tour in 1980.

Horton Smith [1990]

Detroit, Michigan (May 22, 1908-Oct. 15, 1963) Burst onto professional golf scene in 1929, winning eight times and finishing second four times. Claimed two Masters titles, including inaugural 1934 tournament.

Sam Snead [1974]

Hot Springs, Virginia (May 27, 1912-May 23, 2002) PGA TOUR's career victory leader with 82 victories. Winner of three PGA Championships and Masters and one British Open. Eight-time Ryder Cup member.

Karsten Solheim [2001]

Bergen, Norway (Sept. 15, 1911-Feb. 16, 2000) Initially known for PING putter. Developed concepts of heel-toe weighting and perimeter weighting. Founded The Solheim Cup to advance international women's golf.

Annika Sörenstam [2003]

Stockholm, Sweden (Oct. 10, 1970-) Won more than 60 LPGA titles, including 11 in 2002. Captured career Grand Slam in 2003. Multiple Player of the Year and Vare Trophy winner. Shot a 59 in 2001.

Payne Stewart [2001]

Springfield, Missouri (Jan. 30, 1957-Oct. 25, 1999) Won 11 PGA TOUR events and 18 victories worldwide. Claimed the 1989 PGA Championship and the 1991 and 1999 U.S. Opens. Five-time U.S. Ryder Cup member.

Marlene Stewart Streit [2004]

Cereal, Alberta, Canada (March 9, 1934-) Only golfer to have won Australian, British, Canadian and U.S. Women's Amateur championships. Owns 11 Canadian Ladies Open Amateurs, nine Canadian Ladies Close Amateurs.

Louise Suggs [1979]

Lithia Springs, Georgia (Sept. 7, 1923-) 50 professional victories include two U.S. Women's Opens, one LPGA Championship and four Titleholders. LPGA Founder and former President.

J. H. Taylor [1975]

Northam, North Devon, England (March 18, 1871-Feb. 10, 1963) Member of "Great Triumvirate" that dominated golf at the turn of the 20th century. Five-time British Open winner. Founded first professional golfers' association.

Peter Thomson [1998]

Melbourne, Australia (Aug. 23, 1929-) Captured five British Opens between 1954 and 1965. Won 11 Champions Tour titles and 1988 British Seniors Championship. Three-time International Team Presidents Cup captain.

Jerry Travers [1976]

New York, New York (May 19, 1887-March 29, 1951) From 1906-1915, won five Metropolitan Opens, four U.S. Amateurs and was second amateur to win U.S. Open.

Walter Travis [1979]

Malden, Victoria, Australia (Jan. 10, 1862-July 31, 1927)
Three-time U.S. Amateur champ and six-time medalist. First foreigner to capture the British Amateur. Founder and editor of American Golfer.

Lee Trevino [1981]

Dallas, Texas (Dec. 1, 1939-) Career victories totaled nearly 80, including six majors. Played on six Ryder Cups. Champions Tour career saw him win 29 times, three Jack Nicklaus Trophies, two Arnold Palmer Awards.

Richard Tufts [1992]

Medford, Massachusetts (March 16, 1896-Dec. 17, 1980) Managed Pinehurst Resort from 1930s to 1960s. Helped introduce modern handicap system, standardized course setup and worked to unify the Rules of Golf

Harry Vardon [1974]

Grouville, Isle of Jersey, England (May 9, 1870-March 20, 1937) Revolutionized and dominated the game for 25 years. Won a record six British Opens and a U.S. Open. Popularized the overlapping Vardon Grip.

Glenna Collett Vare [1975]

New Haven, Connecticut (June 20, 1903-Feb. 3, 1989) Won unprecedented six U.S. Women's Amateurs between 1922 and 1935. Represented U.S. on six Curtis Cup teams. LPGA's Vare Trophy named for her.

Tom Watson [1988]

Kansas City, Missouri (Sept. 4, 1949-) Player of the Year four consecutive years. Has 31 PGA TOUR victories, five British Opens, two Masters and a U.S. Open, where he had a dramatic chip-in at No. 17 at Pebble Beach.

Karrie Webb [2005]

Queensland, Australia (Dec. 21, 1974-) Counts six majors among nearly three dozen LPGA titles. Youngest winner of the LPGA career grand slam. First LPGA player to surpass \$1 million in singleseason earnings.

Joyce Wethered [1975]

Devon, England (Nov. 17, 1901-Nov. 18, 1997) Dominated women's golf in Britain in the 1920s. Won five consecutive English Championships and four British Ladies Championships.

Kathy Whitworth [1982]

Monohans, Texas (Sept. 27, 1939-) Record 88 LPGA titles, including six majors. Dominated LPGA in late 1960s and early 1970s. Awards include seven Players of the Year and Vare Trophies.

Mickey Wright [1976]

San Diego, California (Feb. 14, 1935-) Amassed 82 career LPGA victories, including 10 in 1961 and 13 in 1963. Winner of four U.S. Women's Opens. Won five Vare Trophies.

Mildred "Babe" Didrikson Zaharias [1974]

Port Arthur, Texas (June 26, 1914-Sept. 27, 1956) Olympic gold medalist turned exclusively to golf in 1934. Won 1946 U.S. Women's Amateur and three U.S. Women's Opens.

World Golf Village



The World Golf Hall of Fame is located at World Golf Village, a 6,300-acre golf resort and residential community located 10 minutes northwest of historic St. Augustine, FL, and 30 minutes south of Jacksonville. Named one of the "Top 75 Golf Resorts" in the United States by *Golf Digest*, World Golf Village draws guests from all over the United States and from around the world, offering a wide variety of recreational, entertainment, corporate meeting and residential options.

As the centerpiece of the Village, the World Golf Hall of Fame celebrates and recognizes the game's

greatest players and contributors and serves as an inspiration to fans world-wide. The Hall of Fame features personal memorabilia and special exhibits high-lighting its members, as well as historical and interactive displays that enable visitors to see and experience some of golf's most exciting aspects. Part of the Hall of Fame experience includes a round on the 18-hole natural grass putting course and a film at the adjacent IMAX® Theater, which offers a variety of films that are both educational and entertaining on an 80-foot-wide by 6-story-high screen.

World Golf Village championship golf courses include King & Bear, the only course co-designed by World Golf Hall of Fame members Arnold Palmer and Jack Nicklaus, and the Slammer & Squire, built by Bobby Weed with design consultants Sam Snead and Gene Sarazen, also World Golf Hall of Fame members. Both courses, which have hosted 10 nationally televised broadcasts, combine challenging obstacles with playability for all levels of golfers.

The PGA TOUR Golf Academy offers private lessons, clinics and golf schools by top-rated instructors, including Director of Instruction Scott Sackett, a *Golf Magazine* Top 100 Teacher, who incorporates three teaching and video analysis systems into the lessons.

PGA TOUR Spa Laterra—the first such facility to bear the PGA TOUR name—is located at the King & Bear, at World Golf Village and offers golf-enhancement services and fitness programs comparable to those used on TOUR. The full-service spa, part of the Laterra resort community, offers signature treatments and full, half and multi-day packages.

Dining options along the Walk of Champions include Murray Bros. Caddyshack, the flagship restaurant of actor-golfer Bill Murray and his five brothers, and Augustinos, an Italian steakhouse. PGA TOUR STOP, one of the largest golf stores in the country, anchors the retail area of World Golf Village. Also along the Walk of Champions, which is a halfmile track featuring engraved Hall of Fame member signatures in granite, guests can attempt to hit a ball 132 yards to the Challenge Hole's island green.


Accommodations at World Golf Village include the flagship Renaissance Resort at World Golf Village, a 10-story resort that features 301 guest rooms and the adjacent St. Johns County Convention Center. Grande Villas at World Golf Village, a Bluegreen Vacation Club resort, offers country club vacation homes that overlook the 17th and 18th holes of Slammer & Squire golf



A view of the World Golf Hall of Fame at World Golf Village

course. Laterra Resort & Spa offers 72 well-appointed condominiums with immediate access to the adjacent PGA TOUR Spa.

The Neighborhoods of World Golf Village offer distinctive residential communities that blend world-class amenities with the convenience of shopping, healthcare, entertainment, first-rate schools and incredible golf. Each neighborhood offers individual amenities such as pools and recreational facilities.



Office of the Commissioner



Edward L. Moorhouse Executive Vice President and Co-Chief Operating Officer

Edward L. Moorhouse is Executive Vice President and Co-Chief Operating Officer of the PGA TOUR. He previously served as the TOUR'S General Counsel and later as Chief Legal Officer.

Among his areas of responsibility are Legal Affairs, Business Development, Communications, Marketing, Retail Licensing, International

Federation of PGA Tours, Broadcasting, Television, PGATOUR.com, New

Media and PGA TOUR Productions. Business aspects of all three tours report directly to him.

A 1975 summa cum laude graduate of Georgetown University with a degree in government, Moorhouse received his law degree (JD) with high honors from the University of Florida in 1978.

Moorhouse was a member of the Jacksonville (FL) law firm Smith and Hulsey for six years before joining the TOUR as Senior Vice President and Counsel for PGA TOUR Golf Course Properties in 1985.



Charles L. Zink Executive Vice President and Co-Chief Operating Officer

Charles L. Zink joined the PGA TOUR staff in 1986. He is Executive Vice President and Co-Chief Operating Officer after previously serving as Chief Financial Officer.

Zink is responsible for Financial Strategies and Operations, Championship Management and World Golf Championships, Executive and Corporate

Affairs, Human Resources, Player/Employee Benefit Plans, Tournament

Players Clubs, World Golf Hall of Fame, The First Tee program and GOLF 20/20. A 1971 graduate of the University of Maryland in Finance and Business Management, Zink earned a second degree from Maryland in 1975. He is a

former member of Maryland's golf team.

Before joining the TOUR staff, Zink served four years as a Lieutenant in the United States Navy and had 11 years of experience with Price Waterhouse and Coopers & Lybrand in both Washington, D.C. and the United Kingdom in large and emerging business, financial management and audit.

Bill Calfee Senior Vice President and Chief of Operations

Bill Calfee is Senior Vice President of the PGA TOUR and Chief of Operations for the Nationwide Tour. A PGA TOUR player from 1976-85, Calfee is a 1971 economics graduate of the University of Maryland, where he was Scholar-Athlete of the Year as a senior. He left a successful financial planning and investment consulting busi-

ness in Tampa in 1991 to return to the PGA TOUR as Director of Player Benefits

and Services. Calfee became Vice President of Player Relations in 1993, and in 1995 was placed in charge of Competitions for all three TOURs. In 1999, he was named Chief of Operations of the Nationwide Tour. All elements of the day-to-day management of Nationwide Tour events are under his direction, including Nationwide Tour Agronomy. Specifically, the Rules, Administration, Operations and Tournament Business Affairs departments report directly to him. Calfee reports to the Office of the Commissioner.

COMMUNICATIONS



Bob Combs Senior Vice President **Public Relations** and Communications



Ana Leaird Vice President **Public Relations** PGA TOUR



Dave Lancer Director Information PGA TOUR/ Director **Public Relations** Nationwide Tour



Ward Clayton Director **Editorial Services**



Jeff Adams Director **Public Relations** Champions Tour



James Cramer Director **Public Relations** PGA TOUR



Chris Smith Director Public Relations/ **Business**



Denise Taylor Manager Media Relations



Laury Livsey Manager Corporate Communications



John Bush Media Official Nationwide Tour



Joe Chemycz Media Official Nationwide Tour

CORPORATE MARKETING

TOURNAMENT PLAYERS CLUBS



Vernon Kelly President **Golf Course Properties**



John Hugghins Vice President and Chief Operating Officer Tournament Players Clubs



David Pillsbury Chief Operating Officer **Golf Course Properties**

Mike Stevens Vice President Tournament Business Affairs and Sponsor Development



TOURNAMENT BUSINESS AFFAIRS

Bill Oakley Director Tournament Business Affairs and Sponsor Relations



Tim Benton Director Tournament Business Affairs and Sponsor Relations



Tom Wade Executive Vice President and Chief Marketing Officer



Rob Ohno Vice President Corporate Marketing

FINANCE AND ADMINISTRATION / LEGAL



Ron Price Senior Vice President and Chief Financial Officer



Rick Anderson Senior Vice President and General Counsel

BRAND DEVELOPMENT



Ric Clarson Senior Vice President **Brand Development** and Retail Licensing

PLAYER RELATIONS



Marty Caffey Director Player Relations

RETAIL LICENSING



Leo McCullagh Vice President Retail Licensing and

Consumer Marketing

BUSINESS DEVELOPMENT



Jon Podany Senior Vice President Business Development

Staff

COMPETITIONS AND RULES



Jim Duncan Tournament Director Wilmington, NC



Orlando Pope Tournament Director Flower Mound, TX



John Slater Tournament Director Heathrow, FL



Michael Combs Tournament Official Pinehurst, NC



Matt Delaney Tournament Official Jacksonville, FL



Jeff Thomas Director Tournament Operations Nationwide Tour



TOURNAMENT OPERATIONS

Chuck Walker Manager Tournament Operations Nationwide Tour



Bob Benson Tournament Operations



Vaughn Moise Tournament Official Kingwood, TX



David Donnelly Tournament Official St. Louis, MO



Michael Peterson Tournament Official McKinney, TX



Rich Pierson Tournament Official Plano, TX



Patrick Nichol Tournament Operations

TV / BROADCASTING / NEW MEDIA / PRODUCTIONS



Polo Escudero Tournament Operations

AGRONOMY



Jon Scott Vice President Agronomy



Dennis Leger Agronomist



Jeff Haley Agronomist



Tom Brown Agronomist



Gil Kerr Senior Vice President Broadcasting, Programming and Productions



Paul Johnson Vice President New Media



Tim Leisure Vice President International Television



Stu Nicol Vice President and **Executive Producer** PGA TOUR Productions



Harry Schuemann Agronomist



Jay Sporl Agronomist



Cal Roth Director TPC Golf Course Maintenance Operations



Collier Miller Regional Director TPC Golf Course Maintenance Operations



Chuck Green Regional Director TPC Golf Course Maintenance Operations



Chuck **Scoggins** Vice President Operations PGA TOUR Productions



Ashley Laughlin Director Programming



Lee Bushkell General Manager PGATOUR.com

Three TOUR Schedules

		PGA TOUR	
	DATE	TOURNAMENT	U.S. TV
Jan	2-8	Mercedes Championships‡	ESPN
	9-15	Sony Open in Hawaii‡	ESPN
	16-22	Bob Hope Chrysler Classic‡	USA/AB0
	23-29	Buick Invitational‡	USA/CBS
	30-Feb 5	FBR Open‡	USA/CBS
Feb	6-12	AT&T Pebble Beach National Pro-Am‡	USA/CBS
	13-19	Nissan Open‡	USA/AB0
	20-26	WGC-Accenture Match Play Champ‡	ESPN/AB0
	20-26	Chrysler Classic of Tucson‡	USA
	27-Mar 5	Ford Championship at Doral	USA/NB0
Mar	6-12	The Honda Classic	USA/NB0
	13-19	Bay Hill Invitational	USA/NB(
	20-26	THE PLAYERS Championship	ESPN/NB(
	27-Apr 2	BellSouth Classic	USA/NB(
Apr	3-9	The Masters#	USA/CBS
Aþi	10-16	MCI Heritage	
			USA/CBS
	17-23	Shell Houston Open	USA/CBS
	24-30	Zurich Classic of New Orleans	USA/CBS
May	1-7	Wachovia Championship	USA/CBS
	8-14	EDS Byron Nelson Championship	USA/CBS
	15-21	Bank of America Colonial	USA/CBS
	22-28	FedEx St. Jude Classic	USA/CBS
	29-Jun 4	the Memorial Tournament	ESPN/CBS
Jun	5-11	Barclays Classic	USA/AB
	12-18	U.S. Open#	ESPN/NB0
	19-25	Booz Allen Classic	USA/AB(
	26-Jul 2	Buick Championship	USA/AB(
Jul	3-9	Cialis Western Open	USA/AB
	10-16	John Deere Classic	USA/AB(
	17-23	British Open#	TNT/ABO
	17-23	B. C. Open	USA
	24-30	U. S. Bank Championship	USA/CBS
	31-Aug 6	Buick Open	USA/CBS
Λιια	7-13	The INTERNATIONAL	
Aug			USA/CBS
	14-20	PGA Championship#	TNT/CBS
	21-27	WGC-Bridgestone Invitational	ESPN/CBS
	21-27	Reno-Tahoe Open	
	28-Sep 4	Deutsche Bank Championship§	USA/AB
Sep	4-10	Bell Canadian Open§	ESPN
	11-17	84 LUMBER Classic§	ESPN
	18-24	Ryder Cup#	USA/NB(
	18-24	Valero Texas Open§	ESPN
	25-Oct 1	WGC-American Express Champ§	ESPN/ABO
	25-Oct 1	Southern Farm Bureau Classic§	TG
Oct	2-8	Chrysler Classic of Greensboro§	USA/ABC
	9-15	The Bose Championship at Las Vegas§	
	16-22		ESPN/ABC
	23-29	Chrysler Championship§	USA/ABC
	30-Nov 5		ESPN/ABC
Nov	6-7		
IVOV		Tommy Bahama Challenge*	CBS
	6-12	Shark Shootout*	USA/CBS
	18-19	Bard Capital Challenge	TG
	21-22	PGA Grand Slam of Golf*	TN
	25-26	The Skins Game*	ABO
	27-Dec 3	mbna WorldPoints Father-Son Challen	
	00 D 4	National Qualifying Tournament	TG
Dec	4-10	WGC-Barbados World Cup*	ESPN/AB
Dec		WGC-Barbados World Cup* Target World Challenge*	
Dec	4-10		USA/ABO ABO

hampions Tour	
DURNAMENT	U.S. TV
asterCard Championship at Hualala	i TGC
tle Bay Championship	TGC
endy's Champions Skins Game*	ESPN
e ACE Group Classic	TGC
tback Steakhouse Pro-Am	TGC
&T Classic	TGC
shiba Senior Classic‡	TGC
erto Vallarta Golf Classic	TGC
	ESPN/ABC
dEx Kinko's Classic	TGC
gions Charity Classic‡	TGC
eing Championship at Sandestin‡	TGC
	ESPN/NBC
ianz Championship	TGC
nk of America Championship‡	TGC
mmerce Bank Championship	TGC
eater Kansas City Golf Classic	TGC
S. Senior Open Championship#	ESPN/NBC
d Senior Players Championship	USA/CBS
-i D.iki-b O Chibi-#	TNIT /A DC
nior British Open Championship# 1 Championship	TNT/ABC
i Griampionsnip	Tuc
eing Greater Seattle Classic	TGC
LD-WEN Tradition	TGC
al-Mart First Tee Open at Pebble Beach	TGC/NBC
nstellation Energy Classic	TGC
eater Hickory Classic at Rock Barn	TGC
S Championship	TGC
ministaff Small Business Classic	TGC
&T Championship	TGC
arles Schwab Cup Championship	TGC
tional Qualifying Tournament*	
donal Qualitying Tournament	
na WorldPoints Father-Son Challeng	e* NBC
endy's 3-Tour Challenge*	ABC
	na WorldPoints Father-Son Challeng endy's 3-Tour Challenge*

		Nationwide Tour	
	DATE	TOURNAMENT U.S.	TV
Jan	23-29	Movistar Panama Championship	
oun	20 20	menotal ranama championomp	
Feb	13-19	Jacob's Creek Open Championship	TGC
	20-26	ING New Zealand PGA Championship	TGC
	20 20	The first Education of Conditional Control	
Mar	20-26	Chitimagha Lauigiana Onon	
IVIdI	27-Apr 2	Chitimacha Louisiana Open Livermore Valley Wine Country Champions	hin
	27 /tpi 2	Evermore variety ville obality champions.	ıııp
Apr	17-23	Athens Regional Foundation Classic	TOO
May	24-30 1-7	BMW Charity Pro-Am at The Cliffs Virginia Beach Open	TGC
iviay	8-14	Rheem Classic	TGC
	15-21	Henrico County Open	TGC
	29-Jun 4	The Rex Hospital Open	T00
Jun	5-11 12-18	LaSalle Bank Open Knoxville Open	TGC
	19-25	Chattanooga Classic	
	26-Jul 2	Lake Erie Charity Classic at Peek'n Peak Resort	TGC
		,	
Jul	10-16	Scholarship America Showdown	TGC
	17.00	Daise Courter Charity Characteristic	
	17-23 24-30	Price Cutter Charity Championship Preferred Health Systems Wichita Open	
		Cox Classic	TGC
Aug	7-13	Xerox Classic	TGC
	14-20	Northeast Pennsylvania Classic	
	21-27	National Mining Association Pete Dye Classic	TGC
	28-Sep 3	The Legend Group Golf Classic	TGC
Sep	4-10	Envirocare Utah Classic	100
ООР	11-17	Albertsons Boise Open	TGC
	18-24	Oregon Classic	
Oct	2-8	Mark Christopher Charity Classic	TGC
000	9-15	Permian Basin Charity Golf Classic	
	16-22	PalmettoPride Classic	
	23-29	Miccosukee Championship	TGC
Nov	6-12	Nationwide Tour Championship	TGC
. 101	5 1 <u>L</u>		100

- ‡ West Coast Swing presented by Allianz
- # Not PGA TOUR co-sponsored
- Fall Finish presented by PricewaterhouseCoopers
 Unofficial money
- Unofficial money

- * Challenge/Unofficial money events (4), plus National Qualifying Tournament ‡ Georgia-Pacific Grand Champions events (5),
- plus Championship (site TBD)
- # Events not co-sponsored by the PGA TOUR (3)

Index

Α	
About the Commissioner	
Adamonis, Brad	
Agronomy	
Alberta Classic	
Albertsons Boise Open	
Alfieri, Joseph	
Alker, Steven	
Allred, Jason	
All-Time Nationwide Tour Records	5-2/7
All-Time Nationwide Tour Roster	5-35/38
All-Time Nationwide Tour Winners	
Anderson, Chris	
Anderson, Jeremy	
Armour, Ryan	
Aubrey, Emlyn	2-/9
Awards, FdA 100h by Former Nationwide Tour Fig	ayers 5-32
В	
Baird, Briny	
Barber, Aaron	
Barcelo, Rich	
Barnes, Ricky	
Barranger, Todd	
Bates, Ben	
Bates, Pat	
Beckman, Cameron	
Begay, Notah III	2-7/8
BellSouth Panama Championship	3-2
Bingham, Brett	2-8
Blake, Jay Don	
BMW Charity Pro-Am at The Cliffs	
Board of Directors	
Bowden, Craig	
Briggs, Danny	
Brigman, D.J.	
Broadaway, Josh	2-10/11
Broce, Jamie	
Buchner, Dan	
Buckle, Andrew	
Buha, Jason	
Burns, Jeff	
Duris, seri	2 17
С	
Carmishael Craig	0.00
Caron, Jason	
Career Wins, Most Nationwide Tour	
Carter, Tom	
Casey, Paul	
Cassini, Nick	
Celusta, Nathan	2-85
Champions Tour Career Wins, by Former	
Nationwide Tour Player	
Charity, Nationwide Tour	
Charity of the Year, Nationwide Tour	
Cheesman, Barry	5-11 2-85
Chitimacha Louisiana Open	3-5
Christensen, Dave	2-85/86
Christian, Gary	2-86
Chronology, Tournaments	5-39/48
Claxton, Paul	
Cleveland Open	
Cocores, Roberto	
Coceres, Roberto	Z-14

Collins, Chad 2-16 Collins, Steve 2-87 Commissioner, PGA TOUR, Finchem, Timothy W. 1-12 Communications 7-3 Competitions and Rules 7-4 Compton, Erik 2-87/88 Cotner, Keoke 2-16/17 Courses Played, How the 4-11 Cox Classic 3-20 Current Tournament Playoff Records 5-13
D
Dahl, Andrew 2-88 Daley, Joe 2-17/18 Damron, Patrick 2-18 Day, Glen 2-19 Deason, Chip 2-88 De Jonge, Brendon 2-20 Delsing, Jay 2-88 Dottley, Will 2-89 Dufner, Jason 2-20/21 Duke, Ken 2-21/22 Dunlap, Scott 2-89 Durkin, Kevin 2-22
E
Edwards, Joel 2-23 Elder, Brad 2-89 Eligibility Requirements 2-2 Elliott, John 2-90 Enloe, Jason 2-90 Envirocare Utah Classic 3-25 Events No Longer on Schedule 3-35/38
F
Facts and Figures, 2005 Nationwide Tour .4-5/7 Facts and Figures, All-Time .5-14/19 Felton, Kim .2-24 Finchem, Timothy W .1-12 First Tee, The .6-3 Flanagan, Nick .2-90 Ford, Scott .2-24/25 Former Nationwide Tour Presidents Cup/Ryder Cup member .5-33 Forsman, Dan .2-25/26 Freeman, Jeff .2-91
G
Gage, Bobby 2-91 Gallo, Kyle 2-26 Gardiner, Scott 2/91 Gealy, Elliot 2-92 Gessino-Kraft, Kevin 2-27 Getson, Andrew 2-92 Gila River Golf Classic 3-29 Gillis, Tom 2-92 Gleaton, Todd 2-92 Glossary of Statistics 4-7 Gogel, Matt 2-27/28 GOLF 20/20 6-4 Gore, Jason, 2005 Nationwide Tour Player of the Year
5-34 Gow, Paul
Н
Haas, Hunter

Hendry, Joel 2-94 Hendrix, Matt 2-30 Henninger, Brian 2-31 Henrico County Open 3-10 Hicks, Justin 2-94 Hill, Jason 2-95 History, Nationwide Tour 1-9/10 History, Nationwide Tour Prize Money 1-7 Hnatiuk, Glen 2-32 Ho, S.K 2-33 Horgan II, P.H 2-95 How the Courses Played, 2005 4-11 Howison, Ryan 2-33/34 Hughes, Bradley 2-34/35
I
Individual Playoff Records5-10/13ING New Zealand PGA Championship
J
Jacob's Creek Open 3-3 Johansson, Per-Ulrik 2-95/96 Johnson, Andrew 2-36 Johnson, Kevin 2-37 Johnson, Richard 2-38 Johnson, Tom 2-38/39 Jones, Brendan 2-39 Jones, Gene 2-96 Jones, Matthew 2-96 Jordan, Pete 2-96
K
Kanada, Craig. 2-97 Kendall, Skip 2-40 Klapprott, Brad 2-97 Klauk, Jeff 2-41 Knoxville Open 3-13 Kresge, Cliff 2-42 Kribel, Joel 2-97 Kuchar, Matt 2-98
L
LaBelle II, Doug 2-43 Lake Erie Charity Classic 3-15 Langham, Franklin 2-98 Lardon, Brad 2-98/99 Larick, Steve 2-99 LaSalle Bank Open 3-12 Lashley, Nate 2-99 Last Time, The 5-8 Lavoie, Ryan 2-99 Lebrun, Steve 2-44 Lile, Craig 2-99/100 Lin, Wen-Tang 2-100 Longe, Michael 2-44/45
M
Maginnes, John

Index

McGovern, Jim	
McLachlin, Parker	
McLardy, Andrew	
Media Regulations	
Message to the Media	1-2
Miccosukee Championship	3-31
Merrick, John	
Miller, Andy	
Mitchell, Stiles	
Molder, Bryce	2-103
Money List, 2005 Official	4-2/3
Moore, Will	2-103
Morland IV, David	2-50
Morse, Andy	
Moss, Perry	2-104
Most Nationwide Tour Career Wins	
Murphy, Sean	2-104
NI.	
N	
Nallen, Chris	
National Mining Association Pete Dye Classic	
Nationwide	
Nationwide Tour Championship	
Nationwide Tour, Charity	
Nationwide Tour, Charity of the Year	
Nationwide Tour, History	
Nationwide Tour, Players of the Month	5-33
Nationwide Tour, Player of the Year	5-34
Nationwide Tour, Prize Money (Year-By-Year)	1-7
Nationwide Tour Records, All-Time	5-2/7
Nationwide Tour, 2006 Schedule	1-5/7
Nationwide Tour Tournament Chronology	5-39/48
Nationwide Tour, Volunteer of the Year	6-3
Nationwide Tour Winners, All-Time	
Northeast Pennsylvania Classic	3-14
0	
0	
•	
Office of the Commissioner	
Office of the CommissionerOfficial 2005 Nationwide Tour Money List	4-2/3
Office of the Commissioner Official 2005 Nationwide Tour Money List Oh, James	4-2/3 2-105
Office of the Commissioner Official 2005 Nationwide Tour Money List Oh, James Olsen, Dan	4-2/3 2-105 2-51
Office of the Commissioner Official 2005 Nationwide Tour Money List Oh, James Olsen, Dan O'Malley, Peter	4-2/3 2-105 2-51 2-52
Office of the Commissioner Official 2005 Nationwide Tour Money List Oh, James Olsen, Dan O'Malley, Peter O'Neal, Tim	4-2/3 2-105 2-51 2-52 2-53
Office of the Commissioner	4-2/3 2-105 2-51 2-52 2-53 3-28
Office of the Commissioner Official 2005 Nationwide Tour Money List Oh, James Olsen, Dan O'Malley, Peter O'Neal, Tim	4-2/3 2-105 2-51 2-52 2-53 3-28
Office of the Commissioner Official 2005 Nationwide Tour Money List Oh, James Olsen, Dan O'Malley, Peter O'Neal, Tim Oregon Classic Ott, Brad	4-2/3 2-105 2-51 2-52 2-53 3-28
Office of the Commissioner. Official 2005 Nationwide Tour Money List. Oh, James. Olsen, Dan O'Malley, Peter O'Neal, Tim Oregon Classic. Ott, Brad	4-2/3 2-105 2-51 2-52 2-53 3-28 2-53/54
Office of the Commissioner Official 2005 Nationwide Tour Money List Oh, James Olsen, Dan O'Malley, Peter O'Neal, Tim Oregon Classic Ott, Brad	4-2/3 2-105 2-51 2-52 3-28 2-53/54
Office of the Commissioner Official 2005 Nationwide Tour Money List Oh, James Olsen, Dan O'Malley, Peter O'Neal, Tim Oregon Classic Ott, Brad P Painter, Anthony Pappas, Brenden	4-2/3 2-105 2-51 2-52 3-28 2-53/54 2-105 2-106
Office of the Commissioner Official 2005 Nationwide Tour Money List Oh, James Olsen, Dan O'Malley, Peter O'Neal, Tim Oregon Classic Ott, Brad P Painter, Anthony Pappas, Brenden Pappas, Deane	4-2/3 2-105 2-51 2-52 3-28 2-53/54 2-105 2-106 2-54/55
Office of the Commissioner Official 2005 Nationwide Tour Money List Oh, James Olsen, Dan O'Malley, Peter O'Neal, Tim Oregon Classic Ott, Brad P Painter, Anthony Pappas, Brenden Pappas, Deane Parel, Scott	4-2/3 2-105 2-51 2-52 2-53 3-28 2-53/54 2-105 2-106 2-54/55 2-106
Office of the Commissioner Official 2005 Nationwide Tour Money List Oh, James Olsen, Dan O'Malley, Peter O'Neal, Tim Oregon Classic Ott, Brad P Painter, Anthony Pappas, Brenden Pappas, Deane Parel, Scott Park, Jin	4-2/3 2-105 2-51 2-52 2-53 3-28 2-53/54 2-106 2-106 2-54/55 2-106
Office of the Commissioner Official 2005 Nationwide Tour Money List Oh, James Olsen, Dan O'Malley, Peter O'Neal, Tim Oregon Classic Ott, Brad P Painter, Anthony Pappas, Brenden Pappas, Deane Parel, Scott Park, Jin Past Nationwide Player Performances on PGA TOI	4-2/3 2-105 2-51 2-52 2-53 3-28 2-53/54 2-106 2-106 2-106 2-106 JR5-9
Office of the Commissioner Official 2005 Nationwide Tour Money List Oh, James Olsen, Dan O'Malley, Peter O'Neal, Tim Oregon Classic Ott, Brad P Painter, Anthony Pappas, Brenden Pappas, Deane Parel, Scott Park, Jin Past Nationwide Player Performances on PGA TOI Paulson, Dennis	4-2/3 2-105 2-51 2-52 2-53 3-28 2-53/54 2-106 2-106 2-106 2-106 JR5-9
Office of the Commissioner Official 2005 Nationwide Tour Money List Oh, James Olsen, Dan O'Malley, Peter O'Neal, Tim Oregon Classic Ott, Brad P Painter, Anthony Pappas, Brenden Pappas, Deane Park, Jin Past Nationwide Player Performances on PGA TOI Paulson, Dennis Permian Basin Charity Golf Classic	4-2/32-1052-512-522-53/542-1062-1062-1062-1062-1062-1062-1062-1073-30
Office of the Commissioner Official 2005 Nationwide Tour Money List Oh, James Olsen, Dan O'Malley, Peter O'Neal, Tim Oregon Classic Ott, Brad P Painter, Anthony Pappas, Brenden Pappas, Deane Park, Jin Past Nationwide Player Performances on PGA TOI Paulson, Dennis Permian Basin Charity Golf Classic Percy, Cameron	4-2/32-1052-512-522-53/542-1062-1062-1062-1062-1062-1062-1062-107
Office of the Commissioner. Official 2005 Nationwide Tour Money List. Oh, James Olsen, Dan O'Malley, Peter O'Neal, Tim Oregon Classic Ott, Brad P Painter, Anthony Pappas, Brenden Pappas, Deane Parel, Scott Park, Jin Past Nationwide Player Performances on PGA TOI Paulson, Dennis Permian Basin Charity Golf Classic Percy, Cameron Peoples, David	4-2/32-1052-512-522-532-53/542-1062-1062-1062-1062-1062-1073-302-1072-55/56
Office of the Commissioner Official 2005 Nationwide Tour Money List Oh, James Olsen, Dan O'Malley, Peter O'Neal, Tim Oregon Classic Ott, Brad P Painter, Anthony Pappas, Brenden Pappas, Deane Parel, Scott Park, Jin Past Nationwide Player Performances on PGA TOI Paulson, Dennis Permian Basin Charity Golf Classic Percy, Cameron Peoples, David Perez, Mike	4-2/32-1052-512-522-53/542-1062-1062-1062-1062-1062-1072-1072-1072-107
Office of the Commissioner Official 2005 Nationwide Tour Money List Oh, James Olsen, Dan O'Malley, Peter O'Neal, Tim Oregon Classic Ott, Brad P Painter, Anthony Pappas, Brenden Pappas, Deane Parel, Scott Park, Jin Past Nationwide Player Performances on PGA TOI Paulson, Dennis Permian Basin Charity Golf Classic Percy, Cameron Peoples, David Perez, Mike Perkins, Travis	4-2/32-1052-512-522-53/542-1062-1062-106 JR5-92-1072-1072-107
Office of the Commissioner Official 2005 Nationwide Tour Money List Oh, James Olsen, Dan O'Malley, Peter O'Neal, Tim Oregon Classic Ott, Brad P Painter, Anthony Pappas, Brenden Pappas, Deane Parel, Scott Past Nationwide Player Performances on PGA TOI Paulson, Dennis. Permian Basin Charity Golf Classic Percy, Cameron Peoples, David Perez, Mike Perkins, Travis Petersen, Scott	4-2/32-1052-512-522-53/542-1052-1062-54/552-1062-1073-302-55/562-1072-55/562-1072-55/562-1072-55/56
Office of the Commissioner Official 2005 Nationwide Tour Money List Oh, James Olsen, Dan O'Malley, Peter O'Neal, Tim Oregon Classic Ott, Brad P Painter, Anthony Pappas, Brenden Pappas, Deane Park, Jin Past Nationwide Player Performances on PGA TOI Paulson, Dennis Permian Basin Charity Golf Classic Percy, Cameron Peoples, David Perez, Mike Perkins, Travis Petersen, Scott PGA TOUR Commissioner, Timothy W. Finchem	4-2/32-1052-512-522-53/542-53/542-1062-54/552-1062-1073-302-55/562-1072-55/562-1072-55/562-107
Office of the Commissioner. Official 2005 Nationwide Tour Money List. Oh, James Olsen, Dan O'Malley, Peter O'Neal, Tim Oregon Classic Ott, Brad P Painter, Anthony Pappas, Brenden Pappas, Deane Parel, Scott Park, Jin Past Nationwide Player Performances on PGA TOI Paulson, Dennis Permian Basin Charity Golf Classic Percy, Cameron Peoples, David Perez, Mike Perkins, Travis Petersen, Scott PGA TOUR Commissioner, Timothy W. Finchem PGA TOURIMAGES.COM.	4-2/32-1052-512-522-533-282-53/542-1062-54/552-106 JR5-92-1073-302-1072-55/562-1072-561-12
Office of the Commissioner. Official 2005 Nationwide Tour Money List. Oh, James Olsen, Dan O'Malley, Peter O'Neal, Tim Oregon Classic Ott, Brad P Painter, Anthony Pappas, Brenden Parplas, Deane Parel, Scott Park, Jin Past Nationwide Player Performances on PGA TOI Paulson, Dennis Permian Basin Charity Golf Classic Percy, Cameron Peoples, David Perez, Mike Perkins, Travis Petersen, Scott PGA TOUR Commissioner, Timothy W. Finchem PGA TOUR Commissioner, Timothy W. Finchem PGA TOUR Links.	4-2/32-1052-512-522-53/542-1062-1062-1062-1062-1073-302-1072-55/562-1072-1072-1072-1072-6-5
Office of the Commissioner. Official 2005 Nationwide Tour Money List. Oh, James Olsen, Dan O'Malley, Peter O'Neal, Tim Oregon Classic Ott, Brad P Painter, Anthony Pappas, Brenden Pappas, Deane Parel, Scott Park, Jin Past Nationwide Player Performances on PGA TOI Paulson, Dennis Permian Basin Charity Golf Classic Percy, Cameron Peoples, David Perez, Mike Perkins, Travis Petersen, Scott PGA TOUR Commissioner, Timothy W. Finchem PGA TOUR Links PGA TOUR Links PGA TOUR Links PGA TOUR Links	4-2/32-1052-512-522-53/542-1062-1062-1062-1062-1073-302-1072-55/562-1072-561072-562-1072-562-107
Office of the Commissioner. Official 2005 Nationwide Tour Money List. Oh, James Olsen, Dan O'Malley, Peter O'Neal, Tim Oregon Classic Ott, Brad P Painter, Anthony Pappas, Brenden Pappas, Deane Parel, Scott Park, Jin Past Nationwide Player Performances on PGA TOI Paulson, Dennis Permian Basin Charity Golf Classic Percy, Cameron Peoples, David Perez, Mike Perkins, Travis Petersen, Scott PGA TOUR Commissioner, Timothy W. Finchem PGA TOUR Links PGA TOUR Links PGA TOUR Staff PGA TOUR Staff PGA TOUR Awards, Won by Nationwide Tour Alur	4-2/32-1052-512-522-53/542-1062-1062-1062-1062-1073-302-1072-55/562-1072-561072-562-1072-562-107
Office of the Commissioner Official 2005 Nationwide Tour Money List Oh, James Olsen, Dan O'Malley, Peter O'Neal, Tim Oregon Classic Ott, Brad P Painter, Anthony Pappas, Brenden Pappas, Deane Parel, Scott Park, Jin Past Nationwide Player Performances on PGA TOU Paulson, Dennis Permian Basin Charity Golf Classic Percy, Cameron Peoples, David Perez, Mike Perkins, Travis Petersen, Scott PGA TOUR Commissioner, Timothy W. Finchem PGA TOUR Links PGA TOUR Nawards, Won by Nationwide Tour Alur PGA TOUR Career Wins, By Former Players,	4-2/32-1052-512-522-53/542-1062-1062-1062-1062-1062-1072-1072-1072-1072-1072-1072-1072-1072-562-1072-1072-55/56
Office of the Commissioner Official 2005 Nationwide Tour Money List Oh, James Olsen, Dan O'Malley, Peter O'Neal, Tim Oregon Classic Ott, Brad P Painter, Anthony Pappas, Brenden Pappas, Deane Parel, Scott Park, Jin Past Nationwide Player Performances on PGA TOI Paulson, Dennis Permian Basin Charity Golf Classic Percy, Cameron Peoples, David Perez, Mike Perkins, Travis Petersen, Scott PGA TOUR Commissioner, Timothy W. Finchem PGA TOUR Links PGA TOUR Staff PGA TOUR Awards, Won by Nationwide Tour Alur PGA TOUR Career Wins, By Former Players, Nationwide Tour	4-2/32-1052-512-522-53/542-1062-1062-1062-1073-302-1072-55/562-107
Office of the Commissioner Official 2005 Nationwide Tour Money List Oh, James Olsen, Dan O'Malley, Peter O'Neal, Tim Oregon Classic Ott, Brad P Painter, Anthony Pappas, Brenden Pappas, Deane Part Nationwide Player Performances on PGA TOU Paulson, Dennis Permian Basin Charity Golf Classic Percy, Cameron Peoples, David Perez, Mike Perkins, Travis Petersen, Scott PGA TOUR Commissioner, Timothy W. Finchem PGA TOUR Links PGA TOUR Staff PGA TOUR Awards, Won by Nationwide Tour Alur PGA TOUR Career Wins, By Former Players, Nationwide Tour PGA TOUR, Wins by Former Nationwide Tour Play	4-2/32-1052-512-522-53/542-1062-1062-1062-1062-107
Office of the Commissioner. Official 2005 Nationwide Tour Money List. Oh, James Olsen, Dan O'Malley, Peter O'Neal, Tim Oregon Classic Ott, Brad P Painter, Anthony Pappas, Brenden Pappas, Deane Parel, Scott Park, Jin Past Nationwide Player Performances on PGA TOI Paulson, Dennis Permian Basin Charity Golf Classic Percy, Cameron Peoples, David Perez, Mike Perkins, Travis Petersen, Scott PGA TOUR Commissioner, Timothy W. Finchem PGA TOUR Unks. PGA TOUR Links. PGA TOUR Staff PGA TOUR Career Wins, By Former Players, Nationwide Tour Play PGA TOUR, Wins by Former Nationwide Tour Play PGA TOUR, Wins by Former Nationwide Tour Play	4-2/32-1052-512-523-282-53/542-1062-1062-106 JR5-92-1072-55/562-1072-55/562-1072-56/562-1072-55/562-1072-55/562-1072-56/562-107
Office of the Commissioner. Official 2005 Nationwide Tour Money List. Oh, James Olsen, Dan O'Malley, Peter O'Neal, Tim Oregon Classic Ott, Brad P Painter, Anthony Pappas, Brenden Pappas, Deane Parel, Scott Park, Jin Past Nationwide Player Performances on PGA TOI Paulson, Dennis Permian Basin Charity Golf Classic Percy, Cameron Peoples, David Perez, Mike Perkins, Travis Petersen, Scott PGA TOUR Commissioner, Timothy W. Finchem PGA TOUR Unks. PGA TOUR Staff PGA TOUR Career Wins, By Former Players, Nationwide Tour Play PGA TOUR, Wins by Former Nationwide Tour Play PGA TOUR, Wins by Former Nationwide Tour Play	4-2/32-1052-512-523-282-53/542-1062-1062-106 JR5-92-1072-55/562-1072-55/562-1072-56/562-1072-56/562-1072-56/562-1072-56/562-1072-56/562-1072-56/562-1072-56/562-1072-56/562-1072-56/562-1072-56/562-1072-56/562-1072-56/562-1072-56/562-1072-56/562-106
Office of the Commissioner. Official 2005 Nationwide Tour Money List. Oh, James Olsen, Dan O'Malley, Peter O'Neal, Tim Oregon Classic Ott, Brad P Painter, Anthony Pappas, Brenden Pappas, Deane Parel, Scott Park, Jin Past Nationwide Player Performances on PGA TOI Paulson, Dennis Permian Basin Charity Golf Classic Percy, Cameron Peoples, David Perez, Mike Perkins, Travis Petersen, Scott PGA TOUR Commissioner, Timothy W. Finchem PGA TOUR Unks. PGA TOUR Links. PGA TOUR Staff PGA TOUR Career Wins, By Former Players, Nationwide Tour Play PGA TOUR, Wins by Former Nationwide Tour Play PGA TOUR, Wins by Former Nationwide Tour Play	4-2/32-1052-512-522-53/542-1062-1062-1062-1062-1062-1073-302-1072-55/563-33/34

Playoff Records, Individual5-10/13	
Playoff Records, Current Tournament5-13	
Player of the Year, 20055-34	
Players of the Month, Nationwide Tour5-33 Players of the Month, All-Time5-33) 2
Players of the Month, Multiple5-33	
Players, All-Time Roster5-35/38	3
Player Relations7-3	3
Pope, Jeremy2-108	
Pratt, Andrew2-108	
Preferred Health Systems Wichita Open3-19 Presidents Cup/Ryder Cup members, Former	j
Nationwide Tour5-33	2
Price Cutter Charity Championship3-21	,
Price, Phillip2-108	
Price, Rick2-57	
Pride, Dicky2-58	
Prize Money, Distribution Charts6-6	
Purse Growth (Year-By-Year)1-7 Putnam, Michael2-108/109	
i utilalii, iviicilaei2-100/103)
0	
Qualifying Tournament, PGA TOUR3-33/34	1
Quinn, Fran2-59	}
Quinney, Jeff2-109	}
n	
R	
Reavie, Chez2-109 Records, All-Time5-2/7	
Records, Single-Tournament5-2/7	
Results of Events No Longer on Schedule3-35/38	3
Rex Hospital Open, The3-8	
Rheem Classic3-9	}
Rinker, Lee2-109/110	
Roeschi, David2-110	
Rossetti, Todd2-110 Runge, Steve2-110	
Rutledge, Jim2-60	
Ryder Cup/Presidents Cup members, Former	
N · · · · · · · · · · · · · · · · · · ·	
Nationwide Tour5-33	}
	}
S	
S Schedule, 2005 Nationwide Tour1-5/7	7
S Schedule, 2005 Nationwide Tour1-5/7 Schedules, Three TOUR7-E	7
S Schedule, 2005 Nationwide Tour	7
S Schedule, 2005 Nationwide Tour1-5/7 Schedules, Three TOUR7-E	7
S Schedule, 2005 Nationwide Tour	7 5 1 7
S Schedule, 2005 Nationwide Tour 1-5/7 Schedules, Three TOUR 7-5 Scherrer, Tom 2-61 Schneiter, Steve 2-111 Scholarship America Showdown 3-17 Schwarzrock, Brent 2-111 Scoring Average, by event 4-5	7 5 1 7
S Schedule, 2005 Nationwide Tour	7 5 1 7 1 9 2
S Schedule, 2005 Nationwide Tour	7 5 1 7 1 7 7
S Schedule, 2005 Nationwide Tour	7 5 1 7 2 7 2
S Schedule, 2005 Nationwide Tour	7 5 1 9 2 7
S Schedule, 2005 Nationwide Tour	7 5 1 9 2 7 2 2 2 2 2 2 2 2 2 2 2 2 2 2 2 2 2
S Schedule, 2005 Nationwide Tour 1-5/7 Schedules, Three TOUR 7-5 Scherrer, Tom 2-61 Schneiter, Steve 2-111 Scholarship America Showdown 3-17 Schwarzrock, Brent 2-111 Scoring Average, by event 4-9 ShotLink 6-12 Single-Tournament Statistical Records 5-7 Skinner, Sonny 2-111/112 Smith, Chris 2-112 Snedeker, Brandt 2-63 Stadler, Kevin 2-63 Staff 7-3/4	7 5 1 7 1 9 2 7 2 3 1
S Schedule, 2005 Nationwide Tour 1-5/7 Schedules, Three TOUR 7-5 Scherrer, Tom 2-61 Schoneiter, Steve 2-111 Scholarship America Showdown 3-17 Schwarzrock, Brent 2-111 Scoring Average, by event 4-9 ShotLink 6-12 Single-Tournament Statistical Records 5-7 Skinner, Sonny 2-111/112 Smith, Chris 2-112 Snedeker, Brandt 2-62 Stadler, Kevin 2-63 Staff 7-3/4 Starkjohann, Chris 2-112	7 5 1 7 7 2 2 3 1 2
S Schedule, 2005 Nationwide Tour 1-5/7 Schedules, Three TOUR 7-5 Scherrer, Tom 2-61 Schoneiter, Steve 2-111 Scholarship America Showdown 3-17 Schwarzrock, Brent 2-111 Scoring Average, by event 4-5 ShotLink 6-12 Single-Tournament Statistical Records 5-7 Skinner, Sonny 2-111/112 Smith, Chris 2-112 Snedeker, Brandt 2-62 Stadler, Kevin 2-62 Staff 7-3/4 Starkjohann, Chris 2-112 Statistical Leaders, 2005 4-8	77 77 77 77 77 77 77 77 77 77 77 77 77
S Schedule, 2005 Nationwide Tour 1-5/7 Schedules, Three TOUR 7-5 Scherrer, Tom 2-61 Scholariter, Steve 2-111 Scholarship America Showdown 3-17 Schwarzrock, Brent 2-111 Scoring Average, by event 4-6 ShotLink 6-12 Single-Tournament Statistical Records 5-7 Skinner, Sonny 2-111/112 Smith, Chris 2-112 Snedeker, Brandt 2-62 Stadler, Kevin 2-63 Staff 7-3/4 Starkjohann, Chris 2-112 Statistical Leaders, 2005 4-8 Statistical Records, All-Time 5-28	77 77 77 77 77 77 77 77 77 77 77 77 77
S Schedule, 2005 Nationwide Tour	77
Schedule, 2005 Nationwide Tour	777777777777777777777777777777777777777
S Schedule, 2005 Nationwide Tour 1-5/7 Schedules, Three TOUR 7-5 Scherrer, Tom 2-61 Schneiter, Steve 2-111 Scholarship America Showdown 3-17 Schwarzrock, Brent 2-111 Scoring Average, by event 4-9 ShotLink 6-12 Single-Tournament Statistical Records 5-7 Skinner, Sonny 2-111/112 Smith, Chris 2-112 Snedeker, Brandt 2-62 Stadler, Kevin 2-63 Staff 7-3/4 Startistical Leaders, 2005 4-8 Statistical Records, All-Time 5-26 Statistical Records, Single Tournament 5-7 Statistical Records, Year-By-Year 5-26 Steel, Iain 2-112/113 Stockton, Dave Jr. 2-113	777777777777777777777777777777777777777
S Schedule, 2005 Nationwide Tour 1-5/7 Schedules, Three TOUR 7-5 Scherrer, Tom 2-61 Schneiter, Steve 2-111 Scholarship America Showdown 3-17 Schwarzrock, Brent 2-111 Scoring Average, by event 4-9 ShotLink 6-12 Single-Tournament Statistical Records 5-7 Skinner, Sonny 2-111/112 Smith, Chris 2-112 Smedeker, Brandt 2-62 Stadler, Kevin 2-63 Staff 7-3/4 Starkjohann, Chris 2-112 Statistical Leaders, 2005 4-8 Statistical Records, All-Time 5-28 Statistical Records, Single Tournament 5-7 Statistical Records, Year-By-Year 5-28 Steel, Iain 2-112/113 Stockton, Dave Jr 2-113 Stricker, Steve 2-63/64	777777777777777777777777777777777777777
S Schedule, 2005 Nationwide Tour 1-5/7 Schedules, Three TOUR 7-5 Scherrer, Tom 2-61 Schneiter, Steve 2-111 Scholarship America Showdown 3-17 Schwarzrock, Brent 2-111 Scoring Average, by event 4-9 ShotLink 6-12 Single-Tournament Statistical Records 5-7 Skinner, Sonny 2-111/112 Smith, Chris 2-112 Snedeker, Brandt 2-62 Stadler, Kevin 2-63 Staff 7-3/4 Startistical Leaders, 2005 4-8 Statistical Records, All-Time 5-26 Statistical Records, Single Tournament 5-7 Statistical Records, Year-By-Year 5-26 Steel, Iain 2-112/113 Stockton, Dave Jr. 2-113	777777777777777777777777777777777777777
S Schedule, 2005 Nationwide Tour 1-5/7 Schedules, Three TOUR 7-5 Scherrer, Tom 2-61 Schoneiter, Steve 2-111 Scholarship America Showdown 3-17 Schowarzock, Brent 2-111 Scoring Average, by event 4-8 ShotLink 6-12 Single-Tournament Statistical Records 5-7 Skinner, Sonny 2-111/112 Smith, Chris 2-112 Snedeker, Brandt 2-62 Stadler, Kevin 2-63 Staff 7-3/4 Staff 7-3/4 Staff 7-3/4 Statistical Leaders, 2005 4-8 Statistical Records, All-Time 5-26 Statistical Records, Single Tournament 5-7 Statistical Records, Year-By-Year 5-28 Steel, Iain 2-112/113 Stockton, Dave Jr. 2-112/113 Stricker, Steve 2-63/64 Sutherland, David 2-64/65	777777777777777777777777777777777777777
S Schedule, 2005 Nationwide Tour 1-5/7 Schedules, Three TOUR 7-5 Scherrer, Tom 2-61 Schneiter, Steve 2-111 Scholarship America Showdown 3-17 Schowarzock, Brent 2-111 Scoring Average, by event 4-8 ShotLink 6-12 Single-Tournament Statistical Records 5-7 Skinner, Sonny 2-111/112 Smith, Chris 2-112 Snedeker, Brandt 2-62 Stadler, Kevin 2-63 Staff 7-3/4 Staff 7-3/4 Staff 7-3/4 Staff 7-3/4 Statistical Leaders, 2005 4-8 Statistical Records, All-Time 5-28 Statistical Records, Single Tournament 5-7 Statistical Records, Year-By-Year 5-28 Steel, Iain 2-112/113 Strockton, Dave Jr. 2-113 Stricker, Steve 2-63/64 Sutherland, David 2-64/65	77
S Schedule, 2005 Nationwide Tour 1-5/7 Schedules, Three TOUR 7-5 Scherrer, Tom 2-61 Schneiter, Steve 2-111 Scholarship America Showdown 3-17 Schwarzrock, Brent 2-111 Scoring Average, by event 4-5 ShotLink 6-12 Single-Tournament Statistical Records 5-7 Skinner, Sonny 2-111/112 Smith, Chris 2-112 Snedeker, Brandt 2-62 Stadler, Kevin 2-63 Staff 7-3/4 Staff 7-3/4 Starkjohann, Chris 2-112 Statistical Leaders, 2005 4-8 Statistical Records, All-Time 5-28 Statistical Records, Single Tournament 5-7 Statistical Records, Year-By-Year 5-28 Steel, Iain 2-112/113 Strockton, Dave Jr. 2-112/113 Stricker, Steve 2-63/64 Sutherland, David 2-64/65 T Table of Contents 1-4	77 55 1 1 1 2 2 2 2 2 2 3 3 3 3 3 3 3 3 3 3 3
S Schedule, 2005 Nationwide Tour 1-5/7 Schedules, Three TOUR 7-5 Scherrer, Tom 2-61 Schneiter, Steve 2-111 Scholarship America Showdown 3-17 Schowarzock, Brent 2-111 Scoring Average, by event 4-8 ShotLink 6-12 Single-Tournament Statistical Records 5-7 Skinner, Sonny 2-111/112 Smith, Chris 2-112 Snedeker, Brandt 2-62 Stadler, Kevin 2-63 Staff 7-3/4 Staff 7-3/4 Staff 7-3/4 Staff 7-3/4 Statistical Leaders, 2005 4-8 Statistical Records, All-Time 5-28 Statistical Records, Single Tournament 5-7 Statistical Records, Year-By-Year 5-28 Steel, Iain 2-112/113 Strockton, Dave Jr. 2-113 Stricker, Steve 2-63/64 Sutherland, David 2-64/65	77 77 77 77 77 77 77 77 77 77 77 77 77

The Rex Hospital Open	3-8
Fhompson, Kyle	2-113
Three TOUR Schedules	
Fidland, Chris	2-66/67
「iziani, Mario	2-114
「oledo, Esteban	
Tolles, Tommy	
Fomasulo, Peter	
oughest Holes, 2005	4-10
Toughest Courses, 2005	4-11
Tournament Business Affairs	
Tournament Chronology, Nationwide Tour	
Tournament Winners, All-Time	5-19/2
Tournament Operations	/-/
Tournament Playoff Records, Current	5-13
Fournament Players Clubs, NetworkFournament Summary, 2005	b-1U/1
ournament Summary, 2005	4-4/5
U	
Jresti, Omar	2-70
V	
/irginia Beach Open	3-6
/olunteer of the Year	6-3
W	
W	
Vackerly, Paul	
Wagner, Johnson	
Vaite, Grant	2-/2
Waldorf, Duffy	2-114
Walters, Euan2	
Weatherly, Scott	
Weather Guidelines	
Ne Are the PGA TOUR Neekley, Boo	3-1 111 ص
Weibring, Matt	۲۱۱۰-۲ اد ک
Wheatcroft, Steve	
Vi, Charlie	2-115 2 - 115
Wilfong, Chad	
Wilkinson, Tim	2-7
Villis, Garrett	2-76
Villiamson, Tyler	
Vilson, John	2-116
Ninners, All-Time Nationwide Tour	
Vins, by Former Nationwide Tour Players, Champi	
Vins, by Former Nationwide Tour Players, PGA TO	UR
	5-29/30
Vins, Most Nationwide Tour Career	5-32
Vollmann, Chris2	-116/117
Norld Golf Foundation	
World Golf Hall of Fame	6-14
Norld Golf Hall of Fame, PGA TOUR Pioneers/Mer	
Norld Calf Hall of Famo Cupporting Organizations	b-15/2l
Norld Golf Hall of Fame, Supporting Organizations	b-14
Norld Golf Village Nurtz, Mark	ا2-0 11 و
/ear-By-Year Leaders	2-11 <i>1</i> 5 - 28
Todi by Todi Educato	0 20
X	
Kerox Classic	3-22
Z	
_	2 11
Zorkic, Zoran	Z-11 <i>i</i>

Frequently Used Phone Numbers and Web Sites

Asian PGA	603-7625-0088	asianpgatour.com
Golf 20/20	904-280-4829	golf2020.com
Golf Course Superintendents Association of America	785-841-2240	gcsaa.org
Japan Golf Tour Organization	813-3566-0003	jgto.org
LPGA	386-274-6200	lpga.com
National Golf Foundation	561-744-6006	ngf.org
PGA European Tour	44-1344-840-400	europeantour.com
PGA of America	561-624-8400	pga.com
PGA TOUR	904-285-3700	pgatour.com
PGA Tour of Australasia	61-2-9956-0000	pgatour.com.au
PGA TOUR Creative & Photographic Services	904-280-2438	pgatourimages.com
PGA TOUR Productions	904-940-7000	pgatourinages.com
PGA TOUR Tournaments Association	904-285-4222	
PGA TOUR Travel	904-285-4001	
PGA TOUR Wives Association	904-273-3285	ngataurwiyoo arg
		pgatourwives.org
Royal & Ancient Golf Club Southern Africa Tour	44-1334-460-000	randa.org sunshinetour.com
	27-21-850-6500	
The First Tee	904-940-4300	thefirsttee.org
THE PLAYERS Championship	904-285-7888	pgatour.com
THE TOUR Championship	404-378-8687	pgatour.com
Tournament Players Club at Avenel	301-469-3700	tpcatavenel.com
Tournament Players Club of Boston	508-285-3200	thetpcofboston.com
Tournament Players Club at The Canyons	702-256-2500	tpc.com
Tournament Players Club at Craig Ranch	972-747-9005	tpcatcraigranch.com
Tournament Players Club at Deere Run	309-796-6000	tpc.com
Tournament Players Club at Eagle Trace	954-753-7222	tpcateagletrace.com
Tournament Players Club at Heron Bay	954-796-2010	tpc.com
Tournament Players Club at Jasna Polana	609-688-0500	tpcatjasnapolana.com
Tournament Players Club of Michigan	313-436-3000	tpcmichigan.com
Tournament Players Club of Myrtle Beach	843-357-3399	tpc-mb.com
Tournament Players Club at Piper Glen	704-846-1212	tpcpiperglen.com
Tournament Players Club at Prestancia	941-922-2800	tpcprestancia.com
Tournament Players Club at River Highlands	860-635-5000	tpcriverhighlands.com
Tournament Players Club at River's Bend	513-677-0550	tpcriversbend.com
Tournament Players Club at Sawgrass	904-273-3230	tpc.com
Tournament Players Club of Scottsdale	480-585-4334	tpc.com
Tournament Players Club at Southwind	901-748-0330	tpcsouthwind.com
Tournament Players Club at Sugarloaf	770-418-1113	tpc.com
Tournament Players Club at Summerlin	702-256-0111	tpcsummerlin.com
Tournament Players Club of Tampa Bay	813-949-0090	tpc.com
Tournament Players Club of the Twin Cities	763-795-0800	tpctwincities.com
Tournament Players Club at Valencia	661-288-1995	tpc.com
Tournament Players Club of Virginia Beach	757-563-9440	tpc.com
Tournament Players Club at Wakefield Plantation	919-488-5100	tpcwakefieldplantation.com
Tournament Players Course at Las Colinas	972-717-0700	fourseasons.com/dallas
Tournament Players Course at PGA West	760-564-7170	pgawest.com
Tournament Players Course at Snoqualmie Ridge	425-396-6000	tpcsnoqualmieridge.com
USGA	908-234-2300	usga.org
World Golf Foundation	904-940-4000	2094.019
World Golf Hall of Fame	904-940-4000	wgv.com
World Golf Village	904-940-4000	Wqv.com
vvonu don vinage	JU4-J4U-4UUU	wyv.com

For up-to-date 2006 statistics, player biographies and tournament information, visit:

PGATOUR.com

PGA TOUR, Champions Tour, the swinging golfer logo, The Presidents Cup, THE PLAYERS Championship, THE TOUR Championship and the Tournament Players Clubs are proprietary trademarks. Copyright 2006, PGA TOUR, Inc.
All rights reserved. No portion of this book may be reproduced — electronically, mechanically or by any other means, including photocopying — without the written permission of PGA TOUR.

2006 NATIONWIDE TOUR SCHEDULE

	DATE	TOURNAMENT	TV	LOCATION
January	23-29	Movistar Panama Championship		Panama City, Panama
February	13-19	Jacob's Creek Open Championship	TGC	Adelaide, South Australia
	20-26	ING New Zealand PGA Championship	TGC	Christchurch, New Zealand
March	20-26	Chitimacha Louisiana Open		Broussard, LA (Lafayette)
	27-Apr 2	Livermore Valley Wine Country Championship		Livermore, CA (San Francisco Bay area)
April	17-23	Athens Regional Foundation Classic		Athens, GA
	24-30	BMW Charity Pro-Am at The Cliffs	TGC	Greenville, SC
May	1-7	Virginia Beach Open		Virginia Beach, VA
	8-14	Rheem Classic	TGC	Fort Smith, AR
	15-21	Henrico County Open	TGC	Richmond, VA
	29-Jun 4	The Rex Hospital Open		Raleigh, NC
June	5-11	LaSalle Bank Open	TGC	Glenview, IL (Chicago)
	12-18	Knoxville Open		Knoxville, TN
	19-25	Chattanooga Classic		Chattanooga, TN
	26-Jul 2	Lake Erie Charity Classic at Peek'n Peak Resort	TGC	Findley Lake, NY (Erie, PA)
July	10-16	Scholarship America Showdown	TGC	Byron, MN (Rochester)
	17-23	Price Cutter Charity Championship		Springfield, MO
	24-30	Preferred Health Systems Wichita Open		Wichita, KS
	31-Aug 6	Cox Classic	TGC	Omaha, NE
August	7-13	Xerox Classic	TGC	Rochester, NY
	14-20	Northeast Pennsylvania Classic		Scranton, PA
	21-27	National Mining Association Pete Dye Classic	TGC	Bridgeport, WV
	28-Sep 3	The Legend Group Golf Classic	TGC	Highland Heights, OH (Cleveland)
September	4-10	Envirocare Utah Classic		Sandy, UT (Salt Lake City)
	11-17	Albertsons Boise Open	TGC	Boise, ID
	18-24	Oregon Classic		Junction City, OR (Eugene)
October	2-8	Mark Christopher Charity Classic	TGC	Rancho Cucamonga, CA (Los Angeles)
	9-15	Permian Basin Charity Golf Classic		Midland, TX
	16-22	PalmettoPride Classic		Charleston, SC
	23-29	Miccosukee Championship	TGC	Miami, FL
November	6-12	Nationwide Tour Championship at The Houstonian	TGC	Richmond, TX (Houston)