

# OFFICIAL 2018 Childinal 2018



**PGATOUR.**COM

# **Contents**

Web.com Tour General Information	2
Player Biographies	28
Tournaments Summaries/History	273
Statistics	353

### **PGATOUR Overview**

The name of our organization is the PGA TOUR, a tax-exempt membership group of professional golfers that plays approximately 100 official-money tournaments on five tours—the PGA TOUR, Champions Tour, Web.com Tour, PGA TOUR Latinoamérica and PGA TOUR Canada. Our headquarters are located in Ponte Vedra Beach. Fla., southeast of Jacksonville.

We should be referred to as the PGA TOUR or TOUR (on second reference), but not the PGA, as we are a different organization than the PGA of America.

The PGA is the Professional Golfers' Association of America, a membership organization for the nation's club professionals. The PGA runs the PGA Championship, Senior PGA Championship and Ryder Cup Matches, among other championships. The PGA headquarters are located in Palm Beach Gardens, Fla.

The PGA TOUR and PGA of America were affiliated until 1968, when the tournament players, a small subset of the total PGA membership, broke away to form the Tournament Players Division and gain more control of their finances and tournament schedule. The Tournament Players Division was renamed the PGA TOUR in 1975.

Two other American golf organizations are involved in men's professional tournament play, independent of the tour but with their marquee events included on the TOUR schedule as non-Tour co-sponsored tournaments. The United States Golf Association (USGA), with headquarters in Far Hills, N.J., oversees the national championships (U.S. Open, U.S. Senior Open, U.S. Amateur, U.S. Women's Amateur, etc.) and administers the Rules of Golf, among other duties. The Augusta (Ga.) National Golf Club plays host to the Masters Tournament. The Royal and Ancient Golf Club of St. Andrews, Scotland, oversees the British Open and administers the world's golf rules jointly with the USGA.



The PGA TOUR is the world's foremost golf Tour, with official money events from January through November. This year is the sixth in a new era for the PGA TOUR with the continuation of the FedExCup, a season-long points competition culminating with the PGA TOUR Playoffs for the FedExCup.

Membership: 82 international players, 20 countries

TV: CBS. NBC. Golf Channel. ESPN. TNT

Competition Awards: FedExCup (season-long points), Jack Nicklaus Award (Player of

the Year), Arnold Palmer Award (leading money-winner), Byron Nelson Award (scoring average), Rookie of the Year, Comeback

Player of the Year.



The Champions Tour continues to combine extremely competitive golf for champions of the game age 50 and older with a fan-friendly platform that promotes "inside the ropes" and game-improvement for its fans. The Charles Schwab Cup, a season-long, points-based competition, enters its 12th season.

Membership: 23 international players, 15 countries

TV: CBS, NBC, Golf Channel, ESPN/ESPN2

Competition Awards: Charles Schwab Cup (Season-long points), Jack Nicklaus Award (Player of the Year), Amold Palmer Award (leading money-winner),

Byron Nelson Award (scoring average), Rookie of the Year,

Comeback Player of the Year.



The Web.com Tour is the official proving ground of the PGA TOUR. It enters its 24th season in 2013. Through 2012, 345 PGA TOUR titles have been won by former Web.com Tour players. Three out of four PGA TOUR members in 2013 have Web.com Tour roots. Beginning in 2013, all 50 PGA TOUR cards for the following season will be awarded through the Web.com Tour.

Membership: 68 international players, 16 countries

TV: Golf Channel

Competition Awards: 50 PGA TOUR cards, Jack Nicklaus Award (Player of the Year)



**LATINOAMÉRICA** 

# PGA TOUR Latinoamérica

PGA TOUR Latinoamérica is a professional golf tour created in 2012 by the PGA TOUR in collaboration with the Tour de Las Americas, promoters and National Golf Federations. The inaugural 2012 season featured 11 tournaments between September and December in seven countries in the Latin American region: Mexico, Colombia, Brazil, Argentina, Peru, the Dominican Republic and Puerto Rico. The top-five money-winners from the PGA TOUR Latinoamérica order of merit earn Web.com Tour status for the following season.

Competition Award: Roberto De Vicenzo Award (leading money-winner)



CANADA

### **PGA TOUR Canada**

PGA TOUR Canada (formerly known as the Canadian Tour) is a professional golf Tour played across Canada. Since its inception as the Peter Jackson Tour, in 1971, the Canadian Tour has evolved into a high-caliber, coast-to-coast training ground for professionals. Its alumni include not only the game's Canadian legends but also many prominent, international players who have collectively won 113 PGA TOUR titles through 2012. A minimum of eight 72-hole stroke play events, with purses of at least \$150,000, will take place across the country beginning in June 2013.

Date	Tournament / Tournament Director	Course(s)/Par/Yards/Architect(s)	Prize Money/ First Place	ΤV	Defending Champion
February 18-24	Panama Claro Championship Roberto Duran, Jr 011 507 270-4111 rduran@consultenos.net	Panama Golf Club (70/7,163) Apartado 0834-00911 Panama, Republica de Panama Jay Reviere/1976	\$600,000/ \$108,000		Edward Loar
February 25-March 3	Colombia Championship Germán Calle, Jr. 011-571-623-5277 gecagolf@hotmail.com	Bogotá Country Club (71/7,237) Calle 127c No. 15-02 Bogotá, Colombia 1917 (original) John Van Kleek (current site)/1946	\$700,000/ \$126,000		Skip Kendall
March 4-10	Chile Classic Alejandro Peric 011 56 2 697-4364 aperic@podium.d	Prince of Wales Country Club (72/,6,711) LasAranas 1901, La Reina Santiago, Chile	\$650,000/ \$117,000		Paul Haley II
March 18-24	Chitimacha Louisiana Open Danny Jones 337-593-8000 djones@aopen.com	Le Triomphe Country Club (71/7,006) 100 Club Boulevard Broussard, Louisiana 70518 Robert Trent Jones, Jr./1985	\$550,000/ \$99,000		Casey Wittenberg
April 1-7	Brasil Champions presented by HSBC Enio Ribeiro 55 11 3045.5935 enio.ribeiro@mx.com.br	São Paulo Golf Club Praca Dom Francisco Souza 540 Santo Amaro São Paulo 04745-050 Brazil Stanley Thompson	\$675,000/ \$121,500		New Event
April 8-14	WNB Golf Classic Scotty Niemann 432-620-0149 scotty.niemann@gmail.com	Midland Country Club (72/7,380) 6101 North Highway 349 Midland, Texas 79705 Ralph Plummer/1954	\$600,000/ \$108,000		Luke Guthrie
April 22-28	South Georgia Classic presented by First State Bank and Trust Company Joerdan Simpson 229-242-8455 JSimpson@kinderlou.com	Kinderlou Forest Golf Club (72/7,781) 4005 Bear Lake Road Valdosta, Georgia 31601 Davis Love III/2004	\$650,000/ \$117,000		Luke List
April 29-May 5	Stadion Classic at UGA Dave Cousart 706-369-5743 dcousart@uga.edu	University of Georgia Golf Course (71/7,237) 2600 Riverbend Road Athens, Georgia 30605 Robert Trent Jones, Sr./1968 Redesign: Davis Love III/2006	\$600,000/ \$108,000		Hudson Swafford
May 13-19	BMW Charity Pro-Am presented by SYNNEX Corporation Darin MacDonald 864-297-1660 dmacdonald@sccharities.org	Thomblade Qub (Host) (71/7,024) 1275 Thomblade Boulevard Greer, South Carolina 29650 Tom Fazio/1990 Greenville Country Qub (Chanticleer) (72/6,664) Greenville, South Carolina 29605 Robert Trent Jones/1970 Redesign: Rees Jones/2001 The Reserve at Lake Keowee (72/7,112) Sunset, South Carolina 29685 Jack Nicklaus/2002	\$650,000/ \$117,000	GOLF	<b>Ni</b> ck Flanagan
May 20-26	TBD Femando Horgan 011 54 911-5183-6176 fhorgan@og-m.com.ar	El Bosque Country Club (72/7,708) Av. Country Club Gran Jardin No. 104 Leon, GTO, Mexico C.P. 37000 Steve Newgent/2009	\$700,000/ \$126,000		Lee Williams
May 27-June 2	Mid-Atlantic Championship Teo Sodeman 301-440-2479 teo_sodeman@hotmail.com	TPC Potomac at Avenel Farm (70/7,124) 10000 Oaklyn Drive Potomac, Maryland 20854 Ed Ault, Tom Clark and Ed Sneed/1986 Redesign: Stephen Wenzloff and Jim Hardy/2007	\$600,000/ \$108,000		David Lingmerth
June 10-16	Preferred Health Systems Wichita Open Roy Tumer 316-219-9046 golf@phswichitaopen.com	Crestview Country Club (71/6,959) 1000 North 127th Street East Wchita, Kansas 67206 Robert Trent Jones, Sr./Robert Trent Jones, Jr. (1969)	\$600,000/ \$108,000		Casey Wittenberg
June 17-23	Rex Hospital Open Carson Gilbert 919-784-4718 carson.gilbert@exhealth.com	TPC Wakefield Plantation (71/7,257) 2201 Wakefield Plantation Drive Raleigh, North Carolina 27614 Hale Irwin/2000	\$625,000/ \$112,500		James Hahn
June 24-30	Uhited Leasing Championship Becky Kasha 812-774-2325 beckykasha@yahoo.com	Victoria National Golf Club (72/7,239) 2000 Victoria National Boulevard Newburgh, Indiana 47630 Tom Fazio/1998	\$600,000/ \$108,000	GOLF	Peter Tomasulo
July 8-14	Utah Championship presented by Utah Sports Commission Mike Smith 801-495-4653 mike@utahchampionship.com	Willow Creek Country Club (71/6,953) 8505 Willow Creek Drive Sandy, Utah 84093 William Howard Neff/1981	\$625,000/ \$112,500	GOLF	Doug LaBelle II
July 15-21	Midwest Classic presented by Cadillac Don Hall dhall@midwestclassic.com	Nicklaus Golf Club at LionsGate (71/7,237) 14425 Dearborn Avenue Overland Park, Kansas 66223 Jack Nicklaus/2001	\$600,000/ \$108,000		Shawn Stefani
July 22-28	Albertsons Boise Open presented by Kraft David Babcock 503-207-5647	Hillcrest Country Club (71/6,807) 4610 Hillcrest Drive Boise, Idaho 83705 A. Vernon Macan/1940	\$775,000/ \$139,500	GOLF	Luke Guthrie

	davidb@jspgolf.com	Redesign: Robert Muir Graves/1968			
July 29-August 4	Mylan Classic Chase McClain 724-579-6050 cmcdain@mylandassic.com	Southpointe Golf Club (71/6,951) 360 Southpointe Boulevard Canonsburg, Pennsylvania 15317 Arthur Hills'1994	\$650,000/ \$117,000	GOLF	Robert Streb
August 5-11	Price Cutter Charity Championship presented by Dr Pepper Jerald Andrews 417-887-3400 jerald@mosportshalloffame.com	Highland Springs Country Club (72/7,115) 5400 Highland Springs Boulevard Springfield, Missouri 65809 Robert Trent Jones, Jr./1987	\$675,000/ \$121,500		Chris Wilson
August 12-18	News Sentinel Open presented by Pilot Patrick Nichol 904-910-2690 pnichol @tourvisionpromotions.com	Fox Den Country Club (72/7,110) 12284 North Fox Den Drive Farragut, Tennessee 37922 William Byrd/1969	\$550,000/ \$99,000		Darron Stiles
August 19-25	Cox Classic presented by Lexus of Omaha Chad Mardesen 402-399-1800 cmardesen@coxclassic.com	Champions Run (71/7,161) 13800 Eagle Run Drive Omaha, Nebraska 68164 Jeffrey Brauer/1992	\$800,000/ \$144,000	GOLF	Ben Kohles
August 26-September 1	Hotel Fitness Championship Duke Butler IV butler@wgaesf.com	Sycamore Hills Golf Club (72/7,240) 11836 Covington Road Fort Wayne, Indiana 46814 Jack Nicklaus/1989	\$1,000,000/ \$180,000	GOLF	New Event
September 2-8	Chiquita Classic Thomas Federl 513-417-4422 tfederl@chiquitaclassic.com	River Run Country Club (72/7,208) 19125 River Falls Drive, Davidson, North Carolina 28036 Robert C. Walker/2008	\$1,000,000/ \$180,000	GOLF	Russell Henley
September 9-15	Nationwide Children's Hospital Championship Kip McBride 614-764-4653 kipm@hnssports.com	Ohio State University Golf Club (Scarlet) (71/7,455) 3605 Tremont Road Columbus, Ohio 43221 Alister MacKenzie/1938 Redesign: Jack Nicklaus/2005	\$1,000,000/ \$180,000	GOLF	Ben Kohles
September 23-29	Web.com Tour Championship Chandler Kaplan 904-543-5142 ChandlerKaplan@pgatourhq.com	TPC Sawgrass (Dye's Valley) (70/6,864) 110 Championship Way Ponte Vedra Beach, Florida 32082 Pete Dye, Jerry Pate, Bobby Weed/1987	\$1,000,000/ \$180,000	GOLF	Justin Bolli

KEY: \* = Playoff; @ = Weather-shortened

Note: Par/Yardages are 2012 figures.

# Events/Prize Money

1990       30       \$3,050,000       \$101,667         1991       30       3,450,000       115,000         1992       30       4,300,000       143,333         1993       30       4,975,000       165,833         1994       28       5,300,000       189,286         1995       30       6,125,000       204,167         1996       29       6,025,000       207,759         1997       29       6,225,000       214,655         1998       30       7,175,000       239,167         1999       30       7,625,000       254,167         2000       31       13,180,000       425,161         2001       29       12,556,000       448,429         2002       28       12,775,000       456,250         2003       30       14,700,000       490,000         2004       31       15,976,792       515,380         2005       31       15,713,918       523,797         2006       31       16,893,240       544,943         2007       32       18,081,000       565,031         2008       30       18,991,094       633,036         2009	æ	Average Purse	Official Prize Money	Total Events	Year
1992       30       4,300,000       143,333         1993       30       4,975,000       165,833         1994       28       5,300,000       189,286         1995       30       6,125,000       204,167         1996       29       6,025,000       207,759         1997       29       6,225,000       214,655         1998       30       7,175,000       239,167         1999       30       7,625,000       254,167         2000       31       13,180,000       425,161         2001       29       12,556,000       448,429         2002       28       12,775,000       456,250         2003       30       14,700,000       490,000         2004       31       15,976,792       515,380         2005       31       15,713,918       523,797         2006       31       16,893,240       544,943         2007       32       18,081,000       565,031         2008       30       18,991,094       633,036         2009       29       18,500,099       637,934         2010       29       18,500,099       631,899         2011		\$101,667	\$3,050,000	30	1990
1993       30       4,975,000       165,833         1994       28       5,300,000       189,286         1995       30       6,125,000       204,167         1996       29       6,025,000       207,759         1997       29       6,225,000       214,655         1998       30       7,175,000       239,167         1999       30       7,625,000       254,167         2000       31       13,180,000       425,161         2001       29       12,556,000       448,429         2002       28       12,775,000       456,250         2003       30       14,700,000       490,000         2004       31       15,976,792       515,380         2005       31       15,713,918       523,797         2006       31       16,893,240       544,943         2007       32       18,081,000       565,031         2008       30       18,991,094       633,036         2009       29       18,500,099       637,934         2010       29       18,325,099       631,899         2011       26       16,007,000       618,269         2012 <td></td> <td>115,000</td> <td>3,450,000</td> <td>30</td> <td>1991</td>		115,000	3,450,000	30	1991
1994       28       5,300,000       189,286         1995       30       6,125,000       204,167         1996       29       6,025,000       207,759         1997       29       6,225,000       214,655         1998       30       7,175,000       239,167         1999       30       7,625,000       254,167         2000       31       13,180,000       425,161         2001       29       12,556,000       448,429         2002       28       12,775,000       456,250         2003       30       14,700,000       490,000         2004       31       15,976,792       515,380         2005       31       15,713,918       523,797         2006       31       16,893,240       544,943         2007       32       18,081,000       565,031         2008       30       18,991,094       633,036         2009       29       18,500,099       637,934         2010       29       18,325,099       631,899         2011       26       16,075,000       618,269         2012       27       16,600,000       614,814		143,333	4,300,000	30	1992
1995       30       6,125,000       204,167         1996       29       6,025,000       207,759         1997       29       6,225,000       214,655         1998       30       7,175,000       239,167         1999       30       7,625,000       254,167         2000       31       13,180,000       425,161         2001       29       12,556,000       448,429         2002       28       12,775,000       456,250         2003       30       14,700,000       490,000         2004       31       15,976,792       515,380         2005       31       15,713,918       523,797         2006       31       16,893,240       544,943         2007       32       18,081,000       565,031         2008       30       18,991,094       633,036         2009       29       18,500,099       637,934         2010       29       18,325,099       631,899         2011       26       16,075,000       618,269         2012       27       16,600,000       614,814		165,833	4,975,000	30	1993
1996       29       6,025,000       207,759         1997       29       6,225,000       214,655         1998       30       7,175,000       239,167         1999       30       7,625,000       254,167         2000       31       13,180,000       425,161         2001       29       12,556,000       448,429         2002       28       12,775,000       456,250         2003       30       14,700,000       490,000         2004       31       15,976,792       515,380         2005       31       15,713,918       523,797         2006       31       16,893,240       544,943         2007       32       18,081,000       565,031         2008       30       18,991,094       633,036         2009       29       18,500,099       637,934         2010       29       18,325,099       631,899         2011       26       16,0075,000       618,269         2012       27       16,600,000       614,814		189,286	5,300,000	28	1994
1997       29       6,225,000       214,665         1998       30       7,175,000       239,167         1999       30       7,625,000       254,167         2000       31       13,180,000       425,161         2001       29       12,556,000       448,429         2002       28       12,775,000       456,250         2003       30       14,700,000       490,000         2004       31       15,976,792       515,380         2005       31       15,713,918       523,797         2006       31       16,893,240       544,943         2007       32       18,081,000       565,031         2008       30       18,991,094       633,036         2009       29       18,500,099       637,934         2010       29       18,325,099       631,899         2011       26       16,0075,000       618,269         2012       27       16,600,000       614,814		204,167	6,125,000	30	1995
1998       30       7,175,000       239,167         1999       30       7,625,000       254,167         2000       31       13,180,000       425,161         2001       29       12,556,000       448,429         2002       28       12,775,000       456,250         2003       30       14,700,000       490,000         2004       31       15,976,792       515,380         2005       31       15,713,918       523,797         2006       31       16,893,240       544,943         2007       32       18,081,000       565,031         2008       30       18,991,094       633,036         2009       29       18,500,099       637,934         2010       29       18,325,099       631,899         2011       26       16,075,000       618,269         2012       27       16,600,000       614,814		207,759	6,025,000	29	1996
1999       30       7,625,000       254,167         2000       31       13,180,000       425,161         2001       29       12,556,000       448,429         2002       28       12,775,000       456,250         2003       30       14,700,000       490,000         2004       31       15,976,792       515,380         2005       31       15,713,918       523,797         2006       31       16,893,240       544,943         2007       32       18,081,000       565,031         2008       30       18,991,094       633,036         2009       29       18,500,099       637,934         2010       29       18,325,099       631,899         2011       26       16,075,000       618,269         2012       27       16,600,000       614,814		214,655	6,225,000	29	1997
2000       31       13,180,000       425,161         2001       29       12,556,000       448,429         2002       28       12,775,000       456,250         2003       30       14,700,000       490,000         2004       31       15,976,792       515,380         2005       31       15,713,918       523,797         2006       31       16,893,240       544,943         2007       32       18,081,000       565,031         2008       30       18,991,094       633,036         2009       29       18,500,099       637,934         2010       29       18,325,099       631,899         2011       26       16,075,000       618,269         2012       27       16,600,000       614,814		239,167	7,175,000	30	1998
2001       29       12,556,000       448,429         2002       28       12,775,000       456,250         2003       30       14,700,000       490,000         2004       31       15,976,792       515,380         2005       31       15,713,918       523,797         2006       31       16,893,240       544,943         2007       32       18,081,000       565,031         2008       30       18,991,094       633,036         2009       29       18,500,099       637,934         2010       29       18,325,099       631,899         2011       26       16,075,000       618,269         2012       27       16,600,000       614,814		254,167	7,625,000	30	1999
2002       28       12,775,000       456,250         2003       30       14,700,000       490,000         2004       31       15,976,792       515,380         2005       31       15,713,918       523,797         2006       31       16,893,240       544,943         2007       32       18,081,000       565,031         2008       30       18,991,094       633,036         2009       29       18,500,099       637,934         2010       29       18,325,099       631,899         2011       26       16,075,000       618,269         2012       27       16,600,000       614,814		425,161	13,180,000	31	2000
2003       30       14,700,000       490,000         2004       31       15,976,792       515,380         2005       31       15,713,918       523,797         2006       31       16,893,240       544,943         2007       32       18,081,000       565,031         2008       30       18,991,094       633,036         2009       29       18,500,099       637,934         2010       29       18,325,099       631,899         2011       26       16,075,000       618,269         2012       27       16,600,000       614,814		448,429	12,556,000	29	2001
2004       31       15,976,792       515,380         2005       31       15,713,918       523,797         2006       31       16,893,240       544,943         2007       32       18,081,000       565,031         2008       30       18,991,094       633,036         2009       29       18,500,099       637,934         2010       29       18,325,099       631,899         2011       26       16,075,000       618,269         2012       27       16,600,000       614,814		456,250	12,775,000	28	2002
2005       31       15,713,918       523,797         2006       31       16,893,240       544,943         2007       32       18,081,000       565,031         2008       30       18,991,094       633,036         2009       29       18,500,099       637,934         2010       29       18,325,099       631,899         2011       26       16,075,000       618,269         2012       27       16,600,000       614,814		490,000	14,700,000	30	2003
2006       31       16,893,240       544,943         2007       32       18,081,000       565,031         2008       30       18,991,094       633,036         2009       29       18,500,099       637,934         2010       29       18,325,099       631,899         2011       26       16,075,000       618,269         2012       27       16,600,000       614,814		515,380	15,976,792	31	2004
2007       32       18,081,000       565,031         2008       30       18,991,094       633,036         2009       29       18,500,099       637,934         2010       29       18,325,099       631,899         2011       26       16,075,000       618,269         2012       27       16,600,000       614,814		523,797	15,713,918	31	2005
2008       30       18,991,094       633,036         2009       29       18,500,099       637,934         2010       29       18,325,099       631,899         2011       26       16,075,000       618,269         2012       27       16,600,000       614,814		544,943	16,893,240	31	2006
2009       29       18,500,099       637,934         2010       29       18,325,099       631,899         2011       26       16,075,000       618,269         2012       27       16,600,000       614,814		565,031	18,081,000	32	2007
2010       29       18,325,099       631,899         2011       26       16,075,000       618,269         2012       27       16,600,000       614,814		633,036	18,991,094	30	2008
2011     26     16,075,000     618,269       2012     27     16,600,000     614,814		637,934	18,500,099	29	2009
2012 27 16,600,000 614,814		631,899	18,325,099	29	2010
		618,269	16,075,000	26	2011
004.0		614,814	16,600,000	27	2012
2013 25 17,475,000" 699,000		699,000	17,475,000*	25	2013
Total 705 280,092,242			280,092,242	705	Total

<sup>\*</sup> Subject to change

# A Few Facts You May Not Know

- The Web.com Tour is owned and operated by the PGA TOUR.
- Beginning in 2013, the Web.com Tour becomes the path to the PGA TOUR with all 50 PGA TOUR cards awarded through the Web.com Tour and the season culminating at the four-event Web.com Tour Finals in September.
- As the official proving ground of the PGA TOUR, three out of four PGA TOUR members played on the Web.com Tour.
- There are 68 international members from 16 countries outside the U.S. on Tour in 2013.
- Through 2012, Web.com Tour alumni had won 345 titles on the PGA TOUR.
- Web.com Tour players have won 17 major championships, and each of the four at least once, most recently Emie Els at the 2012 British Open. David Duval, Craig Perks, Stephen Ames, Tim Clark and Matt Kuchar have all won THE PLAYERS Championship.
- Eighty of the 125 players who qualified for the 2012 FedExCup Playoffs on the PGA TOUR are former Web.com Tour members.
- Eighty-nine of the 145 contestants in the 2012 PLAYERS Championship once played the Web.com Tour.
- Eleven Web.com Tour alums competed in the 2011 Presidents Cup for either the U.S. or International teams (vs. nine in 2009).
- Nine members of the 2012 U.S. Ryder Cup team formerly played on the Web.com Tour (vs. seven in 2010 and five in 2008).
- The total prize money in 2013 is \$17,475,000 over 25 tournaments. The average purse is a record \$699,000. The largest purse is \$1 million, available at all four Web.com Tour Finals events.
- Seven events raised a minimum of \$500,000 for charity in 2012, with the Winn-Dixie Jacksonville Open raising the most, \$2,008,000.
- Golf Channel will air 10 Web.com Tour events in 2013.
- Web.com became the Tour's new umbrella sponsor on June 27, 2012, replacing Nationwide Insurance. A 10-year agreement is in place (through 2021).

# Key Stats/Facts (1990 - present)

### 680

Number of Web.com Tour events played since the first tournament (February 2-4, 1990 Bakersfield Open)

# 387

Number of different Web.com Tour winners

### 383

Number of graduates who have earned PGA TOUR cards via the Web.com Tour money list (through Class of 2012)

### 1,313

Number of players on Web.com Tour's All-Time Alumni Roster (through 2012)

# \$280,092,242

Amount of money competed for on the Web.com Tour (through 2013)

### \$84,900,000

Amount of money donated to charity by the Web.com Tour and its tournaments, benefiting almost 3,000 organizations (through 2012)


### 255,000

Approximate number of volunteers who have contributed time to Web.com Tour events (through 2012)

# Web.com Tour Alumni

Since the Web.com Tour's inception in 1990, it has graduated 383 players to the PGA TOUR, with hundreds of other PGA TOUR-bound players having also gained experience by way of the TOUR's official proving ground. Once on the PGA TOUR, these same players have produced 345 TOUR victories, including 17 majors and five PLAYERS Championships (through the 2012 season). More than three out of four PGA TOUR members have Web.com Tour roots.

The following are just a handful of the many Web.com Tour alumni who have achieved success on the PGA TOUR (with year last played on Tour listed):



# The 50

### A NEW ERA BEGINS

In 2013, the most significant change ever in how a professional golfer qualifies for the PGATOUR will debut. In the new system, the Web.com Tour will serve as the path to the PGATOUR, with all 50 available PGATOUR cards for the 2013-14 season coming through the Web.com Tour.

### SEASON-LONG PERFORMANCE MATTERS

With 21 Regular Season events, followed by the four-tournament Web.com Tour Finals, every tournament from February through September is critical. On the Web.com Tour, the 25 leading money-winners will be guaranteed TOUR cards at the end of the Regular Season, with the top 75 securing a spot in the Finals. The Web.com Tour members will be joined there by Nos. 126-200 off the PGATOUR's FedExCup points list, seeking their last shot at redemption.

### THE FINALS: BRING YOUR GAME

The quest to earn a PGATOUR card will end in dramatic fashion over the last four events of the season, at the Web.com Tour Finals in September in Fort Wayne, Ind., Columbus, Ohio, Charlotte, N.C. and Ponte Vedra Beach, Fla. Not only will there be 25 additional cards on the line, competitors will be playing to either improve or hurt their status in the all-important priority ranking, which is used to form PGATOUR fields.

150 players 50 PGATOUR Cards One Dream


For complete details about the revamped PGATOUR qualifying system, see "Qualifying System Restructure" in the first section of the Web.com Tour Official Guide or visit the "General Information" section of the Web.com Tour's digital guide.

# Final 2012 Standings

Pos.	Name	Money	Residence
1.	Casey Wittenberg	\$433,453	Memphis, Tennessee
2.	Luke Guthrie	\$410,593	Champaign, Illinois
3.	Russell Henley	\$400,116	St. Simons Island, Georgia
4.	Luke List	\$363,206	Nashville, Tennessee
5.	James Hahn	\$337,530	Alameda, California (South Korea)
6.	Shawn Stefani	\$307,371	Houston, Texas
7.	Robert Streb	\$305,591	Edmond, Oklahoma
8.	Ben Kohles	\$303,977	Cary, North Carolina
9.	Justin Bolli	\$300,924	Simpsonville, South Carolina
10.	David Lingmerth	\$287,148	Fayetteville, Ark. (Sweden)
11.	Justin Hicks	\$277,159	Royal Palm Beach, Florida
12.	Paul Haley II	\$263,841	Dallas, Texas
13.	Cameron Percy	\$256,238	Raleigh, North Carolina (Australia)
14.	Andres Gonzales	\$235,505	Olympia, Washington
15.	Scott Gardiner	\$234,145	Farmington, Arkansas (Australia)
16.	Lee Williams	\$223,468	Alexander City, Alabama
17.	Darron Stiles	\$213.031	Pinehurst, North Carolina
18.	Brad Fritsch	\$212,168	Holly Springs, North Carolina (Canada)
19.	Morgan Hoffmann	\$207,540	Jupiter, Florida
20.	Brian Stuard	\$205,711	Jackson, Michigan
21.	Andrew Svoboda	\$203,717	Larchmont, New York
22.	Nicholas Thompson	\$192,751	Coral Springs, Florida
23.	Alistair Presnell	\$190,567	Melbourne, Australia
24.	Doug LaBelle II	\$186,320	Scottsdale, Arizona
25.	Jim Herman	\$182,001	Port St. Lucie, Florida

Note: Native country in parentheses if not currently residing there





- 1 ... Casey Wittenberg
- 2 ... Luke Guthrie
- 3 ... Russell Henley
- 4 ... Luke List
- 5 ... James Hahn
- 6 ... Shawn Stefani
- 7 ... Robert Streb
- 8 ... Ben Kohles
- 9 ... Justin Bolli 10 ... David Lingmerth
- 11 ... Justin Hicks
- 12 ... Paul Haley II
- 13 ... Cameron Percy

- 14 ... Andres Gonzales
- 15 ... Scott Gardiner
- 16 ... Lee Williams
- 17 ... Darron Stiles
- 18 ... Brad Fritsch
- 19 ... Morgan Hoffmann
- 20 ... Brian Stuard
- 21 ... Andrew Svoboda
- 22 ... Nicholas Thompson 23 ... Alistair Presnell
- 24 ... Doug LaBelle II
- 25 ... Jim Herman

# 2012 Player of the Year/Jack Nicklaus Award - Casey Wittenberg



Casey Wittenberg

- Finished No. 1 on the Web.com Tour money list, with \$433,453
- Was No. 1 on the money list for nine different weeks in 2012
- Collected his first two Web.com Tour titles, in March and June
- First win came at the Chitimacha Louisiana Open, where he shot 66-66-63-65-260 (24-under) to win by a tournament-record eight shots, the fourth-largest winning margin in Web.com Tour history
- Second win came in searing 100-degree heat at the Preferred Health Systems Wichita Open, where he opened with a 63 and then pulled away from Jim Herman and Justin Hicks for a two-shot victory
- Had one runner-up finish. That came in October (Neediest Kids Championship). He added a third-place finish in July (Nationwide Children's Hospital Invitational)
- Had eight top-10 finishes and 12 top-25 finishes
- Made 24 starts, making 17 cuts
- Scoring average of 69.45 was second best on Tour in 2012 Low 18-hole round was 63, which he recorded three times, all on par-71 courses
- Of his 82 rounds played, 61 were par or better (74.4 percent), with 53 being under par (64.6 percent)
- Finished the year a cumulative 133-under par
- Tied for 10th at the U.S. Open at The Olympic Club in San Francisco before going on to win in Wichita the following weekend
- Turned 28 on November 30, 2012

### Recipients of Web.com Tour Player of the Year Award/Jack Nicklaus Award

1990	Jeff Maggert	\$108,644 (2 wins, 13 top-10 finishes)
1991	Tom Lehman	\$141,934 (3 wins, 11 top-10 finishes)
1992	John Flannery	\$164,115 (3 wins, 11 top-10 finishes)
1993	Sean Murphy	\$166,293 (4 wins, 8 top-10 finishes)
1994	Chris Perry	\$167,148 (1 win, 10 top-10 finishes)
1995	Jerry Kelly	\$188,878 (2 wins, 15 top-10 finishes)
1996	Stewart Cink	\$251,699 (3 wins, 14 top-10 finishes)
1997	Chris Smith	\$225,201 (3 wins, 8 top-10 finishes)
1998	Bob Burns	\$178,664 (2 wins, 4 top-10 finishes)
1999	Carl Paulson	\$223,051 (2 wins, 8 top-10 finishes)
2000	Spike McRoy	\$300,638 (2 wins, 5 top-10 finishes)
2001	Chad Campbell	\$394,552 (3 wins, 8 top-10 finishes)
2002	Patrick Moore	\$381,965 (3 wins, 9 top-10 finishes)
2003	Zach Johnson	\$494,882 (2 wins, 11 top-10 finishes)
2004	Jimmy Walker	\$371,346 (2 wins, 7 top-10 finishes)
2005	Jason Gore	\$356,579 (3 wins, 4 top-10 finishes)
2006	Ken Duke	\$382,443 (1 win, 9 top-10 finishes)
2007	Nick Flanagan	\$369,951 (3 wins, 5 top-10 finishes)
2008	Brendon de Jonge	\$437,035 (1 win, 9 top-10 finishes)
2009	Michael Sim	\$644,142 (3 wins, 9 top-10 finishes)
2010	Jamie Lovemark	\$452,951 (1 win, 9 top-10 finishes)
2011	J.J. Killeen	\$414,273 (2 wins, 7 top-10 finishes)
2012	Casey Wittenberg	\$433,453 (2 wins, 8 top-10 finishes)



### UMBRELLA SPONSOR HISTORY

1990 - 1992	Ben Hogan Tour
1993 - 1999	Nike Tour
2000 - 2002	Buy.com Tour
2003 - 2012	Nationwide Tour

2012 - present Web.com Tour (announced 6/27/12)

Even the most optimistic person couldn't have foreseen the success the Web.com Tour would have when it kicked off its inaugural season on Thursday, Feb. 2, 1990 at 7:30 a.m. PST at Bakersfield Country Club in Bakersfield, Calif.

The Web.com Tour began under corporate sponsorship of the Ben Hogan Company as the Ben Hogan Tour. The idea of former PGA TOUR Commissioner Deane R. Beman, the Web.com Tour was designed as a proving ground for up-and coming golfers, as well as a place for PGA TOUR veterans to hone their skills as they prepared for the Champions Tour. It has become so much more than that.

For the first two years of the Tour, the top-five money winners were awarded PGA TOUR membership. Beginning in 1992, the PGA TOUR Policy Board voted that, due to the success graduating players were having on the PGA TOUR, the number of cards available would be increased to 10; and in 1997 the number was increased to 15. In 2003, 20 players earned their 2004 TOUR cards, and that number increased to 25 in 2007.

That first event in **1990** was won by Mike Springer, who went on to win two more times that year and finish fourth on the money list. He was joined in the first graduating class by Jim McGovern, Dick Mast, Ed Humenik and Jeff Maggert, who was leading money winner and Player of the Year

However, the player who made the biggest impact on the PGA TOUR from the 1990 Tour was John Daly, winner of the only Ben Hogan Tour Qualifying Tournament. Daly won the 1991 PGA Championship as a rookie and went on to finish 17th on the PGA TOUR money list. Since then, he has added four more victories, including another major championship, the 1995 British Open.

Tom Lehman first established himself as a top-flight player on the Tour in **1991**. After two nondescript years on the PGA TOUR in the early 1980s, Lehman won a tournament on Tour in 1990. But 1991 was the breakthrough season in his comeback. He won three times and was the circuit's leading money-winner.

Californian John Flannery was the Player of the Year in 1992, winning three times and leading the Tour in earnings with \$164,114.

On August 26, 1992 Nike, Inc., took over sponsorship of the Tour,

In 2002, the Tour added tournaments in Australia and New Zealand for the first time. In addition, tournaments were allowed to sell individual title sponsorships for the first time. Patrick Moore won three times and was named Player of the Year. A record 12 players earned \$200,000 or more, and alums continued to excel winning a single season record 21 times on the PGA TOUR.

The season ended on a high note with the announcement of a new umbrella sponsor in Nationwide Insurance. The five-year agreement would start with the **2003** season and coincided with an increase in PGA TOUR cards awarded to 20.

Carter became only the sixth player to earn a three-win promotion to the PGA TOUR, yet did not win Player of the Year. That honor went to Zach Johnson, who set a Tour record for earnings with \$494,882. He had two wins and nine top-three finishes in 20 starts while setting a new Tour scoring record of 68.97.

Jimmy Walker was the **2004** Player of the Year and leading money winner, as well as one of five multiple winners during the season. Alums continued to excel, winning a record 22 PGA TOUR titles, while the Class of 2003 made history with five members winning on TOUR, with seven earning at least \$1 million and eight finishing in the top 125.

In May, Daniel Chopra set a Tour record when he shot 30-under at the Henrico County Open. Tyler Williamson and Chris Nallen each fired 60s during the year, one shot off the Tour record.

Jason Gore was the lead story in 2005 when he captured the hearts of golf fans everywhere at the U.S. Open. He followed that performance with a record-setting three straight wins on the Web.com Tour and shot 59 in capturing the last one. He completed his season with a September victory on the PGA TOUR and was named Web.com Tour Player of the Year. Any other year, Troy Matteson would have walked off with that honor as he won twice, finished in the top 10 a dozen times and set a new single-season earnings record of \$495,009.

The **2006** season featured a slate of 31 tournaments and \$17 million. Ken Duke and Johnson Wagner battled throughout the year for top honors, with Duke emerging as the leading money winner and Player of the Year.

Five players won twice—Wagner, Tripp Isenhour, Craig Kanada, Brandt Snedeker and Kevin Stadler—with a record 10 players earning more than \$300,000 and 22 collecting \$200,000 or more.

The Class of 2005 made its mark on the PGA TOUR in 2006 with 12 of the

beginning with the **1993** season. Sean Murphy was the star that year, setting records for wins in a season with four, career victories with five, and single-season earnings with \$166,293. He added a sixth title in 1995.

While Murphy was busy setting records, his fellow Tour alumni were busy making names for themselves on the PGA TOUR. Daly collected his second career win in the 1992 B.C. Open, and others were beginning to earn their own hardware. McGovern, Mike Standly and Maggert all collected PGA TOUR titles in 1993, while Springer and Greg Kraft grabbed unofficial wins. The Tour Championship also was established in 1993 as a climax to the season. Rookie David Duval won the first Tour Championship, which featured only the year's top-50 money winners.

In 1994, Chris Perry showed that consistency has its own rewards. Although six players collected multiple victories that year, Perry's lone title in the Utah Classic, 10 top-10 finishes and no missed cuts earned him Player of the Year honors. He set a single-season earnings record with \$167,148.

There were a number of firsts in 1994. In June, Tommy Armour III became the first player to win back-to-back tournaments—the Miami Valley Open and Cleveland Open. During the second round of the 1994 Shreveport Open, Omar Uresti set a record with nine consecutive birdies, setting a standard not only for the Web.com Tour but the PGA TOUR, Champions Tour and European Tour.

In May, Vic Wilk became the first left-hander to win an event, the Knoxville Open. Jerry Kelly continued the trend of the leading moneywinner setting an earnings record in **1995** when he collected \$188,878 to better Perry's year-old mark. Besides winning twice, Kelly posted 15 top-10 finishes.

Stewart Cink was the top story in **1996**. The 1995 College Player of the Year became the first player in Web.com Tour history to earn more than \$200,000 in a single season with \$251,699. He won three times, including the season-ending Tour Championship, and collected 14 top-10 finishes in only 21 events.

The **1997** season marked the first year of the three-win promotion, which grants immediate PGA TOUR access to any player who wins three Web.com Tour events in a season. Chris Smith was the first to do so winning that year's Upstate Classic as well as the Dakota Dunes Open and Omaha Classic in back-to-back weeks.

In October, Steve Flesch joined Wilk as the only left-handed champions. Flesch won the season-ending Tour Championship. That victory vaulted him from 24th on the money list to fourth, earning him 1998 PGA TOUR membership.

The **1998** season saw more of the kind of action for which the Web.com Tour has become known. During a three-week period late in the spring, Notah Begay III and Doug Dunakey caught the attention of the golf world when each posted 59. Begay's 13-under-par 59 came in the second round of the Dominion Open. Dunakey could have had the record all to himself were it not for a three-putt bogey on his final hole.

Bob Burns was named 1998 Player of the Year after leading in earnings with \$178,664 and winning the Dominion Open and Tour Championship.

The **1999** season saw Carl Paulson establish a new record for consecutive starts with 83. The 83rd was particularly significant as Paulson recorded his first-ever Web.com Tour victory at the Utah Classic. That win, and another two weeks later in Boise, Idaho, vaulted Paulson to the top of the money list. His peers would later vote him Player of the Year. Seven players won twice on the Tour in 1999, and a record 22 earned more than \$100,000.

The season-ending Tour Championship featured a thrilling finale at the Robert Trent Jones Trail Highland Oaks Golf Club in Dothan, AL. Bob Heintz won his second event of the season defeating Marco Dawson in a playoff to take home the largest check in Tour history—\$72,000.

In late October, internet superstore Buy.com was announced as the new umbrella sponsor of the Tour. With Buy.com's financial commitment, purses rose to a record \$13.1 million in 2000, with the minimum purse jumping from \$225,000 to \$400,000. On the course, the **2000** season saw Spike McRoy earn Player of the Year honors after winning twice and earning a record \$300,638. He was one of 53 players to earn \$100,000 or more.

21 graduates finishing among the top 125 on the money list. Chris Couch, Eric Axley and Troy Matteson each won on TOUR. They were among eight 2005 graduates whose earnings exceeded \$1 million.

On-course success was exceeded only by the good news that Nationwide and the PGA TOUR had reached a new five-year extension of Nationwide's umbrella sponsorship of the Tour through 2012.

In 2007, the Tour played for a record \$18 million in prize money and a record 25 PGA TOUR cards were awarded at season's end. Australia's Nick Flanagan earned a three-win promotion to the PGA TOUR in August and later earned Player of the Year honors. Richard Johnson won the season-ending Tour Championship at Barona Creek to capture the money title. Another Aussie, Jason Day, 19, became the youngest winner in Web.com Tour history when he won in Cleveland in July. Five of the topseven money winners were international members, and eight players surpassed \$300,000 in earnings. Brandt Snedeker, a 2006 graduate, was voted PGA TOUR Rookie of the Year. Zach Johnson, the 2003 Player of the Year, won the Masters.

The **2008** season featured record prize money of nearly \$19 million. Brendon de Jonge of Zimbabwe earned Player of the Year honors. Matt Bettencourt finished the year with a flurry to capture the money title. Bettencourt and three other players, Jarrod Lyle, Scott Piercy and Colt Knost, won two events. The Tour added an event in Mexico and one in Canada featuring hockey legend Wayne Gretzky, and played its first two \$1-million events, the Tour Players Cup in West Virginia and the Tour Championship.

The Web.com Tour celebrated its 20th year in 2009. Four cities, which have hosted tournaments every year since 1990 (Boise, Knoxville, Springfield and Wichita), were highlighted. Despite facing the most challenging economic time in decades, the Web.com Tour maintained a strong foundation, playing 29 tournaments—in the U.S. and in five countries abroad. Australian Michael Sim was the year's headliner as he rewrote the Tour's record book, earning a battlefield promotion to the PGA TOUR by August and pocketing \$644,142. Alumni on the PGA TOUR racked up a record 23 titles, including majors by Lucas Glover (U.S. Open) and Cink (British Open), upping the TOUR alumni win total to 260 at season's end since the Tour's inception.

An array of young talent led the charge in **2010**, highlighted by 22-year-old Jamie Lovemark, who became the youngest player in Tour history to capture the money title. Thirteen of "The 25" graduates were age 27 or younger when they received their cards in October. The Tour visited a record six countries outside the U.S. over 29 events, making new stops in Bogota, Colombia, Cincinnati, Pittsburgh and the PGA TOUR's home base of Ponte Vedra Beach, Fla. The year also featured tournament celebrity hosts in Camilo Villegas, Jerry Rice, Wayne Gretzky, Anthony Munoz, Arnold Palmer, Chip Beck, Gary Williams and Jim Furyk. On the PGA TOUR, alumni added a record 28 TOUR titles in 2010, raising the total win count to 288. Furyk became the second Web.com Tour alumnus to be voted PGA TOUR Player of the Year by his peers.

In 2011, four players—J.J. Killeen, Ted Potter, Jr., Mathew Goggin and Jason Kokrak—won two times and finished 1-4, respectively, on the money list, with Killeen capturing Player of the Year honors. Two of the most memorable wins came when Steve Wheatcroft set a 72-hole scoring record (255/29-under) and won by a record 12 shots at the Melwood Prince George's County Open and two-time heart transplant recipient Erik Compton won his first Tour event, at the Mexico Open. The Midwest Classic near Kansas City joined the schedule of 26 events. On the PGA TOUR, a record 32 of 45 official events were won by Tour alumni, raising the total to 320 wins since 1990. The 32 wins included seven by six players who competed on the Web.com Tour in 2010, highlighted by two Keegan Bradley wins, which included the PGA Championship. Bill Haas became the second alumni in a row (Jim Furyk) to capture the FedExCup.

The 2012 season was a significant one both on and off the golf course. Casey Wittenberg won twice, captured the money title and was named Player of the Year. Four promising young players joined him in winning twice—Ben Kohles and Luke Guthrie, both 22, Shawn Stefani, 31, and Russell Henley, 23. Kohles and Guthrie were college students before turning pro in June and had no Web.com Tour status. On the PGA TOUR, three alumni won majors, Bubba Watson (Masters), Webb Simpson (U.S. Open) and Ernie Els (British Open), while fellow alum, Matt Kuchar, captured THE PLAYERS. For the third year in a row, a former Web.com Tour player, Brandt Snedeker, claimed the FedExCup. In late June, Web.com came on board as the Tour's new umbrella sponsor (through 2021), and a fave weeks later the PGA TOUR paper need that all 50 PGA

Tim Clark made history of his own in 2000 when he collected the first \$100,000 payday on Tour by winning the Boise Open. The 2000 season was also notable for the emergence of international players who captured nine titles and claimed four of the top-15 spots on the money list.

The **2001** season was memorable when, for the second time, three players earned three-win promotions in one season. Heath Slocum was the first to do so, followed by Chad Campbell and Pat Bates, who won back-to-back tournaments to end the year. Todd Barranger tied the scoring mark by winning the Dayton Open with a 26-under-par effort, while Campbell set a single-season earnings record with \$394,552 to capture Player of the Year. He also finished second at the PGA TOUR's season-ending Southern Farm Bureau Classic.

TOUR cards would be awarded through the Web.com Tour, beginning in 2013, establishing the Web.com Tour as the path to the PGA TOUR. The Tour added successful new events in Chile and Evansville, Ind., to the schedule. Bill Clinton became the first sitting or former President of the United States to attend a Web.com Tour event when he traveled to Bogota, Colombia, in February. The final class of 25 graduates was determined in dramatic fashion at the season-ending Web.com Tour Championship when a James Hahn up and down on the 72nd hole triggered a series of movements around the 25th spot, with Jim Herman the ultimate beneficiary. He grabbed the final spot by just \$940. Justin Bolli won the tournament itself and also advanced to the PGA TOUR.

# Chronology

### 1990 30 Events

- Feb. 2-4 Ben Hogan Bakersfield Open; Bakersfield, CC; Bakersfield, Calif; \$100,000; Mike Springer, 209 (-7), \$20,000; Two strokes over David Tentis.
- Feb. 9-11 Ben Hogan Yuma Open; Desert Hills GC; Yuma, Ariz; \$100,000; Rick Pearson, 198 (-15), \$20,000; Two strokes over Sean Pacetti and Sam Randolph.
- Mar. 2-4 Ben Hogan South Texas Open; NorthShore CC; Portland, Texas; \$100,000; Brad Bell, 210 (-6), \$20,000; One stroke over John Kemohan.
- Mar. 9-11 Ben Hogan Baton Rouge Open; CC of Louisiana; Baton Rouge, La; \$100,000; Dicky Thompson, 209 (-7), \$20,000; Two strokes over Carl Cooper, Dick Mast, Jim McGovern and Greg Whisman
- Mar. 16-18 Ben Hogan Mississippi Gulf Coast Classic; Windance CC; Gulfport, Miss; \$100,000; Dick Mast, 137 (-7), \$20,000; Defeated Rick Pearson with par on fourth playoff hole.
- Mar. 23-25 Ben Hogan Panama City Beach Classic; Hombre GC; Panama City Beach, Fla; \$100,000; Buddy Gardner, 209 (-7), \$20,000; One stroke over Brad Fabel.
- Mar. 30-Apr. 1 Ben Hogan Lake City Classic; Lake City CC; Lake City, Fla; \$100,000; Jim McGovern, 202 (-14), \$20,000; Defeated David Toms with par on fourth playoff hole.
- Apr. 13-15 Ben Hogan Pensacola Classic; Pensacola CC; Pensacola, Fla; \$100,000; Dick Mast (2), 205 (-11), \$20,000; One stroke over Len Mattiace and Dennis Trixler.
- Apr. 20-22 Ben Hogan Gateway Open; Gateway CC; Fort Myers, Fla; \$100,000; Ted Tryba, 209 (-7), \$20,000; Defeated John Daly and Bruce Fleisher with eagle on first playoff hole.
- Apr. 27-29 Ben Hogan Macon Open; River North CC; Macon, Ga; \$100,000; Ed Humenik, 205 (-11), \$20,000; One stroke over Rick Pearson and Roger Rowland.
- May 11-13 Ben Hogan Knoxville Open; Willow Creek CC; Knoxville, Tenn; \$100,000; Jeff Maggert, 202 (-11), \$20,000; Defeated Greg Ladehoff with eagle on first playoff hole.
- May 18-20 Ben Hogan Elizabethtown Open; Pine Valley CC; Elizabethtown, Ken; \$100,000; Dicky Thompson (2), 205 (-11), \$20,000; Defeated Jeff Maggert with par on second playoff hole.
- June 1-3 Ben Hogan Quicksilver Open; Quicksilver GC; Midway, Pa; \$150,000; R.W. Eaks, 212 (-4); \$30,000; Two strokes over Brandel Chamblee, Ed Humenik and Dick Mast.
- June 8-10 Ben Hogan Quail Hollow Open; Quail Hollow Resort; Concord, Ohio; \$100,000; Barry Cheesman, 207 (-9), \$20,000; Two strokes over Kim Young.
- June 15-17 Ben Hogan Fort Wayne Open; Orchard Ridge GC; Fort Wayne, Ind; \$100,000; Dick Mast (3), 197 (-16), \$20,000; Three strokes over Jim McGovern.
- June 29-July 1 Ben Hogan Central New York Classic; Seven Oaks GC; Hamilton, N.Y.; \$100,000; Tom Garner, 207 (-9), \$20,000; One stroke over Ed Humenik, Brian Watts and Andrew Morse.
- July 6-8 Ben Hogan New Haven Open; Yale GC; New Haven, Conn; \$100,000; Jim McGovern (2), 201 (-9), \$20,000; Three strokes over Tray Tyner.
- July 13-15 Ben Hogan New England Classic; The Woodlands CC; Falmouth, Maine; \$100,000; Brandel Chamblee, 215 (-1), \$20,000; One stroke over Jeff Maggert.
- July 20-22 Ben Hogan Buffalo Open; Brierwood CC; Hamburg, N.Y.; \$100,000; Jeff Maggert (2), 204 (-12), \$20,000; Defeated Carl Cooper and Greg Ladehoff with birdie on first playoff hole.
- Aug. 3-5 Ben Hogan Dakota Dunes Open; Dakota Dunes CC (Boat Course); Dakota Dunes, S.D.; \$100,000; Kim Young, 197 (-19), \$20,000; One stroke over Mike Springer and Steve Stricker.
- Aug. 10-12 Ben Hogan Deer Creek Open; Deer Creek GC; Overland Park, Kan; \$100,000; Trev or Dodds, 206 (-10), \$20,000; One stroke over Jeff Maggert, Eric Manning and Dennis Trixler.
- Aug. 17-19 Ben Hogan Greater Ozarks Open; Highland Springs CC; Springfield, Mo; \$100,000; Jeff Cook, 207 (-9), \$20,000; Defeated Olin Browne with birdie on first playoff hole.
- Aug. 24-26 Ben Hogan Reflection Ridge Open; Reflection Ridge GC; Wichita, Kan; \$100,000; Tom Lehman, 202 (-14), \$20,000; One stroke over Greg Whisman.
- Aug. 31-Sep. 2 Ben Hogan Texarkana Open; Texarkana CC; Texarkana, Ark; \$100,000; Jim McGovern (3), 200 (-16), \$20,000; Two strokes over John Daly.
- Sept. 7-9 Ben Hogan Amarillo Open; Amarillo CC; Amarillo, Texas; \$100,000; Lindy Miller, 200 (-10), \$20,000; Two strokes over John Daly, Andy Dillard, Kevin Leach and Brian Watts.
- Sept. 14-16 Ben Hogan Utah Classic; Riverside CC; Provo, Utah; \$100,000; John Daly, 203 (-13), \$20,000; One stroke over R.W. Eaks.
- Sept. 21-23 Ben Hogan Boise Open; Hillcrest CC; Boise, Idaho \$100,000; Ricky Smallridge, 199 (-14); \$20,000; Three strokes over Robert Thompson, Greg Whisman and David Hobby.
- Sept. 28-30 Ben Hogan Reno Open; Northgate GC; Reno, Nev; \$100,000; Mike Springer (2), 202 (-14), \$20,000; Four strokes over Kelly Gibson and Rick Cramer.
- Oct. 5-7 Ben Hogan Santa Rosa Open; Windsor GC; Windsor, Calif; \$100,000; Ed Humenik (2), 204 (-12), \$20,000; Three strokes over John Flannery.
- Oct. 19-21 Ben Hogan El Paso Open; Coronado CC; El Paso, Texas; \$100,000; Mike Springer (3), 204 (-6), \$20,000; Two strokes over Robert Friend.

- Feb. 1-3 Ben Hogan Bakersfield Open; Bakersfield CC; Bakersfield, Calif; \$100,000; Olin Browne, 207 (-9), \$20,000; Four strokes over Robert Friend and Ron Streck
- Feb. 8-10 Ben Hogan Yuma Open; Desert Hills GC; Yuma, Ariz; \$100,000; P.H. Horgan III, 196 (-17); \$20,000; Two strokes over Olin Browne and Steve Lowery.
- Mar. 1-3 Ben Hogan South Texas Open; NorthShore CC; Portland, Texas; \$100,000; Roger Salazar, 219 (+3); \$20,000; Three strokes over Doug Martin and Sean Murphy.
- Mar. 8-10 Ben Hogan Shreveport Open; Southern Trace CC; Shreveport, La; \$125,000; Jeff Coston, 210 (-6), \$25,000; Defeated Beau Baugh with birdie on fifth playoff hole.
- Mar. 15-17 Ben Hogan Mississippi Gulf Coast Classic; Windance G&CC; Gulfport, Miss; \$125,000; Tom Lehman, 137 (-7); \$25,000; Defeated Tim Straub and John Wilson with birdie on eighth playoff hole.
- Mar. 22-24 Ben Hogan Panama City Beach Classic; Hombre GC; Panama City Beach, Fla; \$100,000; Bruce Zabriski, 208 (-8), \$20,000; Three strokes over Buddy Gardner.
- Mar. 28-30 Ben Hogan Gateway Open; Gateway GC; Fort Myers, Fla; \$100,000; Gary McCord, 205 (-11), \$20,000; Five strokes over Paul Trittler, Rocky Walcher and Tom Gamer.
- Apr. 5-7 Ben Hogan Lake City Classic; Lake City CC; Lake City, Fla; \$125,000; Don Reese, 198 (-18); \$25,000; One stroke over Roger Rowland.
- Apr. 19-21 Ben Hogan Pensacola Open; Marcus Pointe GC; Pensacola, Fla; \$100,000; Stephen Ames, 204 (-12), \$20,000; One stroke over Jerry Foltz.
- Apr. 26-28 Ben Hogan Macon Open; River North CC; Macon, Ga; \$100,000; P.H. Horgan III (2), 201 (-15), \$20,000; Defeated Mike Miles with par on first playoff hole.
- May 3-5 Ben Hogan South Carolina Classic; CC of South Carolina; Florence, S.C.; \$125,000; Tom Lehman (2), 202 (-14); \$25,000; Defeated Ray Pearce with birdie on first playoff hole.
- May 17-19 Ben Hogan Knoxville Open; Willow Creek GC; Knoxville, Tenn; \$100,000; Frank Conner, 198 (-15); \$20,000; One stroke over Peny Arthur and Paul Goydos.
- May 24-26 Ben Hogan Elizabethtown Open; Pine Valley CC; Elizabethtown, Ken; \$100,000; Ricky Smallridge, 201 (-12); \$20,000; Five strokes over Jerry Foltz.
- May 31-June 2 Ben Hogan Quicksilver Open; Quicksilver GC; Midway, Pa; \$200,000; Lon Hinkle, 210 (-6), \$40,000; Two strokes over Joey Rassett, Andrew Morse and Rick Pearson.
- June 7-9 Ben Hogan Cleveland Open; Quail Hollow GC; Concord, Ohio; \$125,000; Jeff Gallagher, 201 (-15), \$25,000; One stroke over Tom Lehman and Doug Martin.
- June 21-23 Ben Hogan Fort Wayne Open; Orchard Ridge CC; Fort Wayne, Ind; \$100,000; Robert Friend, 201 (-12), \$20,000; Defeated Jerry Anderson and Dennis Trixler with birdie on fourth playoff hole.
- June 28-30 Ben Hogan New England Classic; The Woodlands Club; Falmouth, Maine; \$100,000; Steve Haskins, 207 (-9), \$20,000; One stroke over Jeff Gallagher.
- July 5-7 Ben Hogan Connecticut Open; Yale GC; New Haven, Conn; \$100,000; Mike Holland, 199 (-11), \$20,000; Four strokes over P.H. Horgan III.
- July 19-21 Ben Hogan Hawkeye Open; Finkbine GC; Iowa City, IA; \$125,000; Olin Browne (2), 199 (-14); \$25,000; Two strokes over John Ross and Ted Tryba.
- July 26-28 Ben Hogan Wichita Charity Classic; Reflection Ridge GC; Wichita, Kan; \$125,000; Eric Hoos, 199 (-17); One stroke over Tom Gamer and Pete Jordan.
- Aug. 24 Ben Hogan Dakota Dunes Open; Dakota Dunes CC; Dakota Dunes, S.D.; \$125,000; Jeff Woodland, 196 (-20); \$25,000; One stroke over Stephen Ames, Kel Devlin and Kelly Gibson.
- Aug. 9-11 Ben Hogan Tulsa Open; GC of Oklahoma; Tulsa, Okla; \$125,000; Frank Conner (2), 210 (-6), \$25,000; Defeated Tom Lehman with birdie on second playoff hole.
- Aug. 16-18 Ben Hogan Greater Ozarks Open; Highland Springs CC; Springfield, Mo; \$125,000; Rick Dalpos, 201 (-15), \$25,000; Four strokes over Kevin Sutherland.
- Aug. 23-25 Ben Hogan Texarkana Open; Texarkana CC; Texarkana, Ark; \$125,000; Jerry Anderson, 201 (-15), \$25,000; Defeated Fran Quinn with par on first playoff hole.
- Sept. 6-8 Ben Hogan Reno Open; Northgate GC; Reno, Nev; \$100,000; John Flannery, 211 (-5); \$20,000; Defeated Rob Boldt, Esteban Toledo and Tom Lehman with par on fourth playoff hole.
- Sept. 13-15 Ben Hogan Boise Open; Hillcrest CC; Boise, Idaho; \$125,000; Russell Beiersdorf, 202 (-11); \$25,000; Defeated Rich Parker with par on third playoff hole.
- Sept. 20-22 Ben Hogan Utah Classic; Riverside OC; Provo, Utah; \$100,000; Ted Tryba; 202 (-14), \$20,000; One stroke over Webb Heintzelman.

- Sept. 27-29 Ben Hogan El Paso Open; Coronado CC; El Paso, Texas; \$125,000; Rick Todd, 202 (-8), \$25,000; One stroke over Tom Eubank
- Oct. 11-13 Ben Hogan Santa Rosa Open; Windsor GC, Windsor, Calif; \$100,000; Tom Lehman (3), 207 (-9), \$20,000; One stroke over Mike Foster, Brad Greer, Webb Heintzelman and Jeff Woodland.
- Oct. 18-20 Ben Hogan Tri-Cities Open; Meadow Springs CC; Richland, Wash; \$125,000; Kelly Gibson, 205 (-11), \$25,000; Two strokes over Jerry Anderson.

### 1992 30 Events

- Feb. 14-16 Ben Hogan Yuma Open; Desert Hills GC, Yuma, Ariz; \$125,000; Paul Goydos, 201 (-12), \$25,000; One stroke over Jeff Coston and Taylor Smith.
- Feb. 28-Mar. 1 Ben Hogan South Texas Open; NorthShore CC; Portland, Texas; \$125,000; Brian Henninger, 208 (-8), \$25,000; Defeated Bob Burns with birdie on first playoff hole.
- Mar. 6-8 Ben Hogan Louisiana Open; Le Triomphe CC; Broussard, La; \$125,000; Sean Murphy, 200 (-16), \$25,000; One stroke over Tony Grimes.
- Mar. 13-15 Ben Hogan Lake City Classic; Lake City CC; Lake City, Fla; \$125,000; Tim Loustalot, 206 (-10), \$25,000; One stroke over Jack Larkin.
- Mar. 19-22 Ben Hogan Panama City Beach Classic; Hombre GC; Panama City Beach, Fla; \$125,000; Brian Kamm, 210 (-6), \$25,000; One stroke over Jeff Gallagher.
- Mar. 27-29 Ben Hogan Mississippi Gulf Coast Classic; Windance CC; Gulfport, Miss; \$125,000; Glen Hnatiuk, 207 (-9), \$25,000; One stroke over Bruce Zabriski, Mike Donald and John Flannery.
- Apr. 2-5 Ben Hogan Pensacola Open; Marcus Pointe GC; Pensacola, Fla; \$125,000; Rick Dalpos, 272 (-16), \$25,000; Four strokes over Roger Gunn.
- Apr. 17-19 Ben Hogan Shreveport Open; Southern Trace CC; Shreveport, La; \$150,000; Ted Tryba, 202 (-14), \$30,000; Two strokes over Skip Kendall.
- Apr. 24-26 Ben Hogan Macon Open; River North CC; Macon, Ga; \$125,000; Brian Henninger (2), 205 (-11), \$25,000; One stroke over Ted Tryba.
- May 1-3 Ben Hogan South Carolina Classic; CC of South Carolina; Florence, S.C.; \$150,000; John Flannery, 272 (-16), \$30,000; Five strokes over Steve Rintoul.
- May 8-10 Ben Hogan Greater Greenville Classic; Verdae Greens GC; Greenville, S.C.; \$150,000; Russell Beiersdorf, 133 (-11), \$30,000; Two strokes over Karl Kimball.
- May 15-17 Ben Hogan Knoxville Open; Willow Creek GC, Knoxville, Tenn; \$150,000; Brian Henninger (3), 200 (-13), \$30,000; Two strokes over Curt Byrum, Tom Shaw and Rick Todd.
- June 4-7 Ben Hogan Quicksilver Open; Quicksilver GC; Midway, Pa; \$250,000; John Flannery (2), 277 (-11); \$50,000; Three strokes over Steve Lowery.
- June 12-14 Ben Hogan Cleveland Open; Quail Hollow Resort; Concord, Ohio; \$250,000; David Jackson; 199 (-17), \$50,000; Three strokes over Dave Miley and Mike Putnam.
- June 19-21 Ben Hogan Connecticut Open; Yale GC; New Haven, Conn; \$125,000; Jon Christian, 198 (-12), \$25,000; Seven strokes over Jeff Coston.
- June 25-28 Ben Hogan New England Classic; Woodlands CC; Falmouth, Maine; \$125,000; Greg Bruckner, 208 (-8), \$25,000; Defeated Edward Kirby with par on first playoff hole.
- July 10-12 Ben Hogan Fort Wayne Open; Brookwood GC; Fort Wayne, Ind; \$125,000; Russell Beiersdorf (2), 200 (-16), \$25,000; Defeated ChrisAnderson with birdie on first playoff hole.
- July 17-19 Ben Hogan Dakota Dunes Open; Dakota Dunes CC; Dakota Dunes, S.D.; \$150,000; Rick Todd, 207 (-9); \$30,000; Defeated David Jackson with par on second playoff hole.
- July 24-26 Ben Hogan Hawkeye Open; Finkbine GC; Iowa City, IA; \$125,000; John Dowdall, 134 (-8), \$25,000; One stroke over Kevin Sutherland.
- July 31-Aug. 2 Ben Hogan Greater Ozarls Open; Highland Springs CC; Springfield, Mo; \$150,000; Lennie Clements, 205 (-11), \$30,000; Defeated Tommy Tolles and Ted Tryba with birdie on first playoff hole.
- Aug. 7-9 Ben Hogan Wichita Charity Classic; Reflection Ridge GC; Wichita, Kan; \$125,000; Jeff Woodland, 204 (-12), \$25,000; Defeated Bob May with birdie on sixth playoff hole.
- Aug. 14-16 Ben Hogan Texarkana Open; Texarkana CC; Texarkana, Ark; \$150,000; Perry Moss, 197 (-19), \$30,000; Six strokes over Trevor Dodds and Marty Schiene.
- Aug. 21-23 Ben Hogan Tulsa Open; GC of Oklahoma; Broken Arrow, Okla; \$150,000; Steve Lowery, 213 (-3), \$30,000; Defeated Jeff Coston with birdie on second playoff hole.
- Aug. 28-30 Ben Hogan Permian Basin Open; Club at Mission Dorado; Odessa, Texas; \$150,000; Taylor Smith, 204 (-12), \$30,000; One stroke over Pete Jordan and Andrew Morse.
- Sept. 11-13 Ben Hogan Tri-Cities Open; Meadow Springs CC; Richland, Wash; \$125,000; Rick Pearson, 210 (-6), \$25,000; Two strokes over Curt Byrum and Mike Foster.
- Sept. 18-20 Ben Hogan Boise Open; Hillcrest CC; Boise, Idaho \$150,000; Jaime Gomez, 202 (-11), \$30,000; One stroke over Sean Murphy.
- Sept. 25-27 Ben Hogan Utah Classic; Riverside CC; Provo, Utah; \$125,000; Jeff Woodland, 202 (-14), \$25,000; Three strokes over David Jackson and Brian Kamm.
- Oct. 24 Ben Hogan Sonoma County Open; Windsor GC; Windsor, Calif; \$125,000; John Flannery (3), 199 (-17), \$25,000; Three strokes over Mark Wurtz.
- Oct. 9-11 Ben Hogan Bakersfield Open; Seven Oaks CC; Bakersfield, Calif; \$150,000; Tom Garner, 205 (-11), \$30,000; Two strokes over Steve Lowery.
- Oct. 16-18 Ben Hogan Fresno Open; Fort Washington CC; Fresno, Calif; \$150,000; Mike Springer, 206 (-11), \$30,000; One stroke over Pete Jordan.

- Feb. 19-21 NIKE Yuma Open; Desert Hills GC; Yuma, Ariz; \$150,000; Ron Streck, 201 (-12); \$27,000; Defeated Chris DiMarco with par on second playoff hole.
- Mar. 4-7 NIKE Monterrey Open, Club Campestre; Monterrey, Mexico; \$200,000; Olin Browne, 276 (-12), \$36,000; One stroke over Lon Hinkle and Stan Utley.
- Mar. 18-21 NIKE Louisiana Open; Le Triomphe CC; Broussard, La; \$150,000; R.W. Eaks, 273 (-15), \$27,000; Two strokes over Karl Kimball.
- Mar. 26-28 NIKE Panama City Beach Classic; Hombre GC; Panama City Beach, Fla; \$150,000; Mike Schuchart, 208 (-8), \$27,000; Two strokes over Ron Streck
- Apr. 1-4 NIKE South Texas Open; NorthShore GC; Portland, Texas; \$150,000; Doug Martin, 287 (-1), \$27,000; Defeated Guy Boros with birdie on first playoff hole.
- Apr. 15-18 NIKE Shreveport Open; Southern Trace CC; Shreveport, La; \$150,000; Sonny Skinner, 278 (-10), \$27,000; One stroke over Bob May.
- Apr. 23-25 NIKE Central Georgia Open; River North CC; Macon, Ga; \$150,000; Sean Murphy, 205 (-11), \$27,000; Two strokes over Don Walsworth.
- Apr. 29-May 2 NIKE South Carolina Classic; CC of South Carolina; Florence, S.C.; \$150,000; Hugh Royer III, 273 (-15), \$27,000; One stroke over Chris DiMarco and Steve Haskins
- May 6-9 NIKE Greater Greenville Classic; Verdae Greens GC; Greenville, SC: \$150,000; Sean Murphy (2), 271 (-17), \$27,000; One stroke over Doug Martin.
- May 13-16 NIKE Knoxville Open; Willow Creek GC; Knoxville, Tenn; \$175,000; Tim Conley, 261 (-23), \$31,500; Seven strokes over Larry Silveira, Greg Whisman, Jerry Haas and Tommy Tolles.
   (100th Event)
- May 21-23 NIKE Miami Valley Open; Heatherwoode GC; Springboro, Ohio; \$175,000; Emlyn Aubrey, 202 (-11), \$31,500; Four strokes over Larry Silveira.
- June 3-6 NIKE Dominion Open; The Dominion Club; Glen Allen, Va; \$175,000; Angel Franco, 272 (-16), \$31,500; Two strokes over Rocky Walcher.
- June 10-13 NIKE Cleveland Open; Quail Hollow Resort; Concord, Ohio; \$275,000; Stan Utley, 271 (-17), \$49,500; Three strokes over Jerry Kelly.
- June 18-20 NIKE Connecticut Open; Yale GC; New Haven, Conn; \$150,000; Dave Stockton, Jr., 204 (-6), \$27,000; One stroke over Jeff Coston.
   June 24-27 NIKE New England Classic; The Woodlands Club; Falmouth, Maine; \$150,000; John Morse, 278 (-10), \$27,000; Four strokes over Emlyn Aubrey, Pete Jordan, Sam Randolph and
- June 24-27 NIKE New England Classic; The Woodlands Club; Falmouth, Maine; \$150,000; John Morse, 278 (-10), \$27,000; Four strokes over Emlyn Aubrey, Pete Jordan, Sam Randolph and Larry Silveira.
- July 1-4 NIKE White Rose Classic; Honey Run G&CC; York, Pa; \$200,000; Curt Byrum, 270 (-18), \$36,000; One stroke over Morris Hatalsky, Esteban Toledo and Gary Rusnak
- July 8-11 NIKE Hawkeye Open; Finkbine GC; Iowa City, IA; \$150,000; Dave Stockton, Jr., (2), 200 (-13), \$27,000; Four strokes over Mike Heinen.
- July 15-18 NIKE Dakota Dunes Open; Dakota Dunes CC; Dakota Dunes, S.D.; \$175,000; Alan Pate, 260 (-16), \$31,500; One stroke over Stan Utley.
- July 22-25 NIKE Greater Ozarks Open; Highland Springs CC; Springfield, Mo; \$175,000; Tommy Tolles, 271 (-17), \$31,500; Two strokes over Bob Burns and Bob May.
- July 30-Aug. 1 NIKE Mississippi Gulf Coast Classic; Windance CC; Gulfport, Miss; \$150,000; Jim Furyk, 206 (-10), \$27,000; Defeated Bob Friend with birdie on first playoff hole.
- Aug. 6-8 NIKE Permian Basin Open; The Club at Mission Dorado; Odessa, Texas; \$150,000; Franklin Langham, 202 (-14), \$27,000; Defeated Doug Martin with birdie on first playoff hole.
- Aug. 12-15 NIKE New Mexico Charity Classic; Valle Grande GC; Santa Ana Pueblo; N.M; \$175,000; Chris Patton, 262 (-22), \$31,500; Five strokes over Doug Martin and John Morse.
- Aug. 19-22 NIKE Wichita Open; Reflection Ridge GC; Wichita, Kan; \$150,000; David Duval, 271 (-17), \$27,000; One stroke over Jeff Lee and John Morse.
- Aug. 26-29 NIKE Texarkana Open; Texarkana CC; Texarkana, Ark; \$150,000; Hugh Royer III (2), 267 (-21), \$27,000; Two strokes over Steve Rintoul.
- Sept. 10-12 NIKE Tri-Cities Open; Meadow Springs CC; Richland, Wash; \$150,000; Steve Jurgensen, 207 (-9), \$27,000; One stroke over Stan Utley.

- Sept. 17-19 NIKE Utah Classic; Riverside CC; Provo, Utah; \$150,000; Sean Murphy (3), 204 (-12), \$27,000; Defeated Curt Byrum, Jim Carter and Tommy Moore with birdie on third playoff hole.
- Sept. 24-26 NIKE Boise Open; Hillcrest CC; Boise, Idaho \$200,000; Tommy Moore, 199 (-14), \$36,000; Three strokes over Olin Browne.
- Sept. 30-Oct. 3 NIKE Sonoma County Open; Windsor GC; Windsor, Calif; \$150,000; Sean Murphy (4), 274 (-14), \$27,000; One stroke over Joey Rassett.
- Oct. 8-10 NIKE Bakersfield Open; Seven Oaks CC; Bakersfield, Calif; \$150,000; Clark Dennis, 202 (-14), \$27,000; Defeated Jim Furyk and Sonny Skinner with birdie on first playoff hole.
- Oct. 14-17 NIKE Tour Championship; Pumpkin Ridge GC (Ghost Creek Course); Comelius, Ore; \$200,000; David Duval (2), 277 (-7); \$36,000; One stroke over Danny Briggs.

### 1994 28 Events

- Feb. 3-6 NIKE Inland Empire Open; Moreno Valley Ranch GC (Mountain and Valley Nines); Moreno Valley, Calif; \$200,000; Skip Kendall, 197 (-19), \$36,000; Six strokes over Emlyn Aubrey.
- Mar. 3-6 NIKE Monterrey Open; Club Campestre; Monterrey, Mexico; \$200,000; Scott Gump, 269 (-19), \$36,000; One stroke over Brian Henninger.
- Mar. 24-27 NIKE Louisiana Open; Le Triomphe GC; Broussard, La; \$175,000; Bill Porter, 276 (-12), \$31,500; Two strokes over Brad Fabel.
- Mar. 31-Apr. 3 NIKE Pensacola Open; The Moors GC; Milton, Fla; \$200,000; Bruce Vaughan, 271 (-17); \$36,000; One stroke over Ron Philo, Jr.
- Apr. 7-10 NIKE Mississippi Gulf Coast Classic; Windance G&CC; Gulfport, Miss; \$175,000; John Elliott, 276 (-12), \$31,500; Defeated Chris Perry with par on second playoff hole.
- Apr. 15-17 NIKE Panama City Beach Classic; Hombre GC, Panama City Beach, Fla; \$175,000; Keith Fergus, 202 (-14), \$31,500; Two strokes over Tommy Armour III.
- Apr. 21-24 NIKE Shreveport Open; Southern Trace CC; Shreveport, La; \$175,000; Omar Uresti, 270 (-18), \$31,500; Defeated Pat Bates with par on sixth playoff hole.
- Apr. 28-May 1 NIKE Alabama Classic; Cherokee Ridge CC; Union Grove, Ala; \$200,000; Tommy Tolles, 274 (-14), \$36,000; One stroke over Clark Burroughs.
- May 5-8 NIKE South Carolina Classic; CC of South Carolina; Florence, S.C.; \$175,000; Charlie Rymer, 274 (-14), \$31,500; One stroke over Pat Bates.
- May 12-15 NIKE Central Georgia Open; River North CC; Macon, Ga; \$175,000; Rick Pearson, 273 (-15), \$31,500; Defeated Bill Murchison, Danny Briggs and Charlie Rymer with birdie on second playoff hole.
- May 19-22 NIKE Knoxville Open; Willow Creek GC; Knoxville, Tenn; \$200,000; Vic Wilk, 275 (-9), \$36,000; One stroke over Bill Murchison.
- May 26-29 NIKE Greater Greenville Classic; Verdae Greens GC; Greenville, S.C.; \$175,000; Scott Gump (2), 272 (-16), \$31,500; One stroke over Tim Conley.
- June 2-5 NIKE Miami Valley Open; Heatherwoode GC; Springboro, Ohio; \$200,000; Tommy Armour III, 266 (-18), \$36,000; Three strokes over Jim Carter.
- June 9-12 NIKE Cleveland Open; Quail Hollow Resort; Concord, Ohio; \$200,000; Tommy Armour III (2), 275 (-13), \$36,000; Defeated Scott Gump and Tom Scherrer with birdie on first playoff hole
- June 16-19 NIKE Dominion Open; The Dominion Club; Glen Allen, Va; \$200,000; Sonny Skinner, 271 (-17), \$36,000; Defeated Jim Carter with birdie on first playoff hole.
- June 23-26 NIKE Carolina Classic; Prestonwood CC; Cary, N.C.; \$200,000; Skip Kendall (2), 276 (-12), \$36,000; Two strokes over Pat Bates.
- July 21-24 NIKE Gateway Classic; Lake Forest G&CC; Lake Saint Louis, Mo; \$200,000; Brad Fabel, 279 (-9), \$36,000; One stroke over Jim Carter and Chris Perry.
- July 29-Aug. 1 NIKE Wichita Open; Reflection Ridge GC; Wichita, Kan; \$175,000; Dennis Postlewait, 271 (-17), \$31,500; One stroke over Clark Burroughs.
- Aug. 4-7 NIKE Dakota Dunes Open; Dakota Dunes CC; Dakota Dunes, S.D.; \$200,000; Pat Bates, 276 (-12), \$36,000; Two strokes over Rex Caldwell and Gary Webb.
- Aug. 11-14 NIKE Ozarks Open; Highland Springs CC; Springfield, Mo; \$200,000; Jerry Haas, 272 (-16), \$36,000; One stroke over Frank Conner.
- Aug. 18-21 NIKE Texarakana Open; Texarkana OC; Texarkana, Ark, \$200,000; Mike Brisky, 266 (-22), \$36,000; Seven strokes over Sonny Skinner.
- Aug. 25-28 NIKE Permian Basin Open; The Club at Mission Dorado; Odessa, Texas; \$175,000; Bruce Vaughan, 269 (-19), \$31,500; Four strokes over Gary Rusnak and Bob Wolcott.
- Sept. 1-4 NIKE New Mexico Charity Classic; University of New Mexico (Championship Course); Albuquerque, N.M; \$175,000; Jim Carter, 272 (-16), \$31,500; One stroke over Emlyn Aubrey and Chad Ginn.
- Sept. 9-11 NIKE Utah Classic; Riverside CC; Provo, Utah; \$175,000; Chris Perry, 205 (-11), \$31,500; One stroke over David Duval.
- Sept. 16-18 NIKE Boise Open; Hillcrest CC; Boise, Idaho \$200,000; Keith Fergus (2), 198 (-15), \$36,000; Defeated Bill Murchison with par on second playoff hole.
- Sept. 23-25 NIKE Tri-Cities Open; Meadow Springs CC; Richland, Wash; \$175,000; Jerry Haas (2), 203 (-13), \$31,500; One stroke over Brad Fabel.
- Sept. 30-Oct. 2 NIKE Sonoma County Open; Windsor GC; Windsor, Calif; \$175,000; Jerry Haas (3), 277 (-11), \$31,500; Two strokes over Woody Austin.
- Oct. 13-16 NIKE Tour Championship; Pumpkin Ridge GC (Ghost Creek Course); Cornelius, Ore; \$225,000; Mike Schuchart, 277 (-11), \$40,500; One stroke over Emlyn Aubrey, Jeff Cook and Lee Rinker.

- Feb. 23-26 NIKE San Jose Open; Almaden CC; San Jose, Calif; \$200,000; John Maginnes, 277 (-11), \$36,000; Three strokes over Larry Silveira.
- Mar. 2-5 NIKE Inland Empire Open; Moreno Valley GC (Mountain and Valley Nines); Moreno Valley, Calif; \$200,000; Jeff Brehaut, 204 (-12), One stroke over Danny Briggs and David Toms.
- Mar. 16-19 NIKE Monterrey Open; Club Campestre, Monterrey, Mexico; \$225,000; Stuart Appleby, 273 (-15), \$40,500; Defeated Rafael Alarcon with birdie on seventh playoff hole
- Mar. 23-26 NIKE Louisiana Open; Le Triomphe G&CC; Broussard, La; \$200,000; Stan Utley, 268 (-20), \$36,000; Two strokes over Keith Fergus.
- Mar. 30-Apr. 2 NIKE Pensacola Classic; The Moors GC, Milton, Fla; \$200,000; Clarence Rose, 201 (-12), \$36,000; Three strokes over Hicks Malonson, Bill Buttner and Joe Cioe.
- Apr. 6-9 NIKE Mississippi Gulf Coast Classic; Windance G&CC; Gulfport, Miss; \$200,000; Allen Doyle, 273 (-15), \$36,000; Defeated Franklin Langham with par on second playoff hole.
- Apr. 13-16 NIKE Tallahassee Open; Golden Eagle CC; Tallahassee, Fla; \$200,000; Bill Murchison, 276 (-12), \$36,000; Five strokes over Olin Browne, Peter Persons and Tom Byrum.
- Apr. 20-23 NIKE Shreveport Open; Southern Trace CC; Shreveport, La; \$200,000; Brad Fabel, 131 (-13), \$36,000; Four strokes over Chris Smtih.
- Apr. 27-30 NIKE Alabama Classic; Cherokee Ridge CC; Union Grove, Ala; \$200,000; Jerry Kelly, 273 (-15), \$36,000; Defeated Buddy Gardner with par on first playoff hole.
- May 4-7 NIKE South Carolina Classic: CC of South Carolina: Florence. S.C.: \$200.000: Jerry Foltz. 279 (-9). \$36.000: One stroke over Morris Hatalsky. Tim Simpson and Robert Wrenn.
- May 11-14 NIKE Central Georgia Open; River North CC; Macon, Ga; \$200,000; Matt Peterson, 268 (-20), \$36,000; Two strokes over Jeff Barlow.
- May 18-21 NIKE Knoxville Open; Three Ridges GC; Knoxville, Tenn; \$200,000; Tom Scherrer, 275 (-13), \$36,000; Defeated Mike Sposa with birdie on first playoff hole.
- May 25-28 NIKE Greater Greenville Classic; Verdae Greens GC; Greenville, S.C.; \$200,000; David Toms, 267 (-21), \$36,000; Defeated Tom Scherrer with birdie on first playoff hole.
- June 1-4 NIKE Dominion Open; The Dominion Club; Richmond, Va; \$200,000; Hugh Royer III, 270 (-18); \$36,000; Defeated Tom Scherrer with birdie on first playoff hole.
- June 8-11 NIKE Miami Valley Open; Heatherwoode GC; Springboro, Ohio; \$200,000; Stan Utley (2), 264 (-20), \$36,000; Four strokes over John Hough and Steve Jurgensen.
- June 15-18 NIKE Cleveland Open; Quail Hollow Resort; Concord, Ohio; \$200,000; Karl Zoller, 274 (-14), \$36,000; Defeated Larry Silveira with par on first playoff hole.
   June 22-25 NIKE Carolina Classic; Prestonwood CC; Cary, N.C.; \$200,000; Michael Christie, 266 (-22), \$36,000; Two strokes over Sean Murphy.
- June 29-July 2 NIKE Philadelphia Classic; Philmont CC; Huntingdon Valley, Pa; \$200,000; Sean Murphy, 267 (-13), \$36,000; One stroke over Allen Doyle.
- July 13-16 NIKE Buffalo Open; Brierwood CC; Hamburg, N.Y.; \$200,000; Jerry Kelly (2), 274 (-14), \$36,000; One stroke over Tim Simpson.
- July 20-23 NIKE Gateway Classic; Lake Forest G&CC; Lake Saint Louis, Mo; \$200,000; Chris Smith, 203 (-13), \$36,000; Defeated Glen Hnatiuk with birdie on first playoff hole.
- July 27-30 NIKE Wichita Open; Reflection Ridge GC; Wichita, Kan; \$200,000; David Toms (2), 269 (-19), \$36,000; Defeated E.J. Pfister with eagle on second playoff hole.
- Aug. 3-6 NIKE Dakota Dunes Open; Dakota Dunes CC; Dakota Dunes, S.D.; \$200,000; Chris Smith (2), 272 (-16), \$36,000; One stroke over Greg Hamilton and Clarence Rose.
- Aug. 10-13 NIKE Ozarks Open; Highland Springs CC; Springfield, Mo; \$200,000; Mike Schuchart, 271 (-17), \$36,000; Defeated Stuart Appleby and P.H. Horgan III with birdie on second playoff hole.
- Aug. 17-20 NIKE Permian Basin Open; The Club at Mission Dorado; Odessa, Texas, \$200,000; Hugh Royer III (2), 275 (-13), \$36,000; One stroke over Paul Claxton, Kawika Cotner, Chris Smith,

Phil Tataurangi, Frank Conner, Franklin Langham and Dave Miley.

- Aug. 24-27 NIKE Texarkana Open; Texarkana CC; Texarkana, Ark, \$200,000; Allen Doyle (2), 269 (-19), \$36,000; One stroke over Gary Rusnak
- Sept. 8-10 NIKE Utah Classic; Riverside CC; Provo, Utah; \$200,000; Glen Hnatiuk, 203 (-13), \$36,000; Defeated Franklin Langham and Harry Rudolph with birdie on first playoff hole.
- Sept. 15-17 NIKE Tri-Cities Open; Meadow Springs CC; Richland, Wash; \$200,000; Jeff Gove, 202 (-14), \$36,000; Defeated Franklin Langham with birdie on first playoff hole.
- Sept. 22-24 NIKE Boise Open; Hillcrest CC; Boise, Idaho \$250,000; Frank Lickliter II, 200 (-13), \$45,000; One stroke over Kevin Burton and Craig Kanada.
- Sept. 28-Oct. 1 NIKE Sonoma County Open; Windsor GC; Windsor, Calif; \$200,000; Stuart Appleby (2), 269 (-19), \$36,000; Four strokes over Jerry Kelly, Bobby Collins and Joe Durant.
- Oct. 19-22 NIKE Tour Championship; Settindown Oreek GC; Roswell, Ga; \$250,000; Allen Doyle (3), 283 (-5), \$45,000; Defeated John Maginnes with par on first playoff hole.

### 1996 29 Events

- Feb. 22-26 NIKE San Jose Open; Almaden CC; San Jose, Calif; \$200,000; Larry Silveira, 207 (-9), \$36,000; Defeated Stewart Cink and Bobby Elliott with birdie on first playoff hole. (Playoff held Monday, Feb. 26)
- Feb. 29-Mar. 3 NIKE Inland Empire Open; Moreno Valley Ranch GC (Mountain and Valley Nines); Moreno Valley, Calif; \$200,000; Jim Estes, 272 (-16), \$36,000; One stroke over Rob Moss
- Mar. 14-17 NIKE Monterrey Open; Club Campestre; Monterrey, Mexico; \$225,000; David Berganio, Jr., 272 (-16), \$40,500; One stroke over Rafael Alarcon, Todd Demsey, Jack O'Keefe and Steve Rintoul
- Mar. 28-31 NIKE Louisiana Open; Le Triomphe CC; Broussard, La; \$250,000; Paul Stankowski, 266 (-22), \$45,000; Four strokes over Greg Whisman.
- Apr. 4-7 NIKE Tallahassee Open; Golden Eagle CC; Tallahassee, Fla; \$200,000; P.J. Cowan, 279 (-9), \$36,000; Defeated P.H. Horgan III with birdie on first playoff hole.
- Apr. 11-14 NIKE South Carolina Classic; CC of South Carolina; Florence, S.C.; \$200,000; Dave Rummells, 276 (-12), \$36,000; Two strokes over Scott Petersen, P.H. Horgan III and Brad Ott.
- Apr. 18-21 NIKE Alabama Classic; Cherokee Ridge CC; Union Grove, Ala; \$200,000; P.H. Horgan III, 202 (-14), \$36,000; One stroke over Jack O'Keefe.
- Apr. 25-28 NIKE Shreveport Open; Southern Trace CC; Shreveport, La; \$200,000; Tim Loustalot, 277 (-11), \$36,000; One stroke over Joe Durant.
- May 9-12 NIKE Mississippi Gulf Coast Classic; Mississippi National GC; Gautier, Miss; \$200,000; Joe Durant, 273 (-15), \$36,000; One stroke over Dave Rummells and Brett Quigley.
- May 16-19 NIKE Carolina Classic; Prestonwood CC; Cary, N.C.; \$200,000; Glen Hnatiuk, 205 (-11), \$36,000; Defeated Craig Perks with par on first playoff hole.
- May 23-26 NIKE Greater Greenville Classic; Verdae Greens GC, \$200,000; Greenville, S.C.; Michael Christie, 265 (-23), \$36,000; Six strokes over Danny Ellis.
- May 30-June 2 NIKE Dominion Open; The Dominion Club; Glen Allen, Va; \$200,000; Olin Browne, 276 (-12), \$36,000; One stroke over Michael Christie, Rob McKelvey, Carl Paulson and Tray
  Tyner.
- June 6-9 NIKE Cleveland Open; Quail Hollow Resort (Devlin Course); Concord, Ohio; \$200,000; Greg Twiggs, 270 (-18), \$36,000; One stroke over Jimmy Johnston.
- June 13-16 NIKE Knoxville Open; Three Ridges GC; Knoxville, Tenn; \$200,000; Eric Johnson, 272 (-16), \$36,000; Two strokes over Patrick Lee and Matt Peterson.
- June 20-23 NIKE Ozarks Open; Highland Springs CC; Springfield, Mo; \$200,000; Stewart Cink, 272 (-16), \$36,000; Defeated R.W. Eaks with birdie on third playoff hole.
- June 27-30 NIKE Dakota Dunes Open; Dakota Dunes CC; Dakota Dunes, S.D.; \$250,000; Gary Webb, 275 (-13), \$45,000; Defeated Chad Magee with birdie on second playoff hole.
- July 11-14 NIKE Buffalo Open; Brierwood CC; Hamburg, N.Y.; \$200,000; Jimmy Green, 276 (-12), \$36,000; Defeated Jeff Gove with par on first playoff hole.
- July 18-21 NIKE Philadelphia Classic; Philmont CC; Huntingdon Valley, Pa; \$200,000; Brett Quigley, 273 (-7), \$36,000; Two strokes over R.W. Eaks and Rocky Walcher.
- July 25-28 NIKE Miami Valley Open; Heatherwoode GC; Springboro, Ohio; \$200,000; J.P. Hayes, 265 (-19), \$36,000; Two strokes over Lee Porter and Greg Whisman.
- Aug. 1-4 NIKE Gateway Classic; Lake Forest G&CC; Lake Saint Louis, Mo; \$200,000; Tim Conley, 278 (-10), \$36,000; Defeated Javier Sanchez with birdie on first playoff hole.
- Aug. 8-11 NIKE Omaha Classic; The Champions Club; Omaha, Neb; \$200,000; Rocky Walcher, 267 (-21), \$36,000; One stroke over Michael Christie and Steve Larick
- Aug. 15-18 NIKE Wichita Open; Reflection Ridge GC; Wichita, Kan; \$200,000; Rick Cramer, 269 (-19), \$36,000; One stroke over J.P. Hayes, Jimmy Johnston and Craig Kanada. (200th Event)
- Aug. 22-25 NIKE Permian Basin Open; The Club at Mission Dorado; Odessa, Texas; \$200,000; Michael Christie (2), 270 (-18), \$36,000; Two strokes over Anthony Rodriguez.
- Sept. 5-8 NIKE Colorado Classic; Riverdale GC (Dunes Course); Brighton, Colo; \$200,000; Stewart Cink (2), 268 (-16), \$36,000; One stroke over David Berganio, Jr. and Michael Christie.
- Sept. 12-14 NIKE Utah Classic; Riverside CC; Provo, Utah; \$200,000; Michael Christie (3), 196 (-20), \$36,000; Four strokes over R.W. Eaks.
- Sept. 19-22 NIKE Boise Open; Hillcrest CC; Boise, Idaho \$250,000; Matt Gogel, 270 (-14), \$45,000; One stroke over David Berganio, Jr., Brett Quigley and Stewart Cink
- Sept. 26-29 NIKE Tri-Cities Open; Meadow Springs CC; Richland, Wash; \$200,000; Phil Tataurangi, 267 (-21), \$36,000; Six strokes over Skip Kendall.
- Oct. 3-6 NIKE Olympia Open; Indian Summer G&CC; Olympia, Wash; \$200,000; Michael Clark, 273 (-15), \$36,000; Four strokes over Eric Johnson.
- Oct. 17-20 NIKE Tour Championship; Settindown Creek GC; Roswell, Ga; \$250,000; Stewart Cink (3), 281 (-7), \$45,000; Four strokes over David Berganio, Jr.

### 1997 29 Events

- Jan. 30-Feb. 2 NIKE Lakeland Classic; Grasslands G&CC; Lakeland, Fla; \$200,000; Ryan Howison, 269 (-19), \$36,000; Three strokes over Mark Camevale.
- Feb. 20-23 NIKE Inland Empire Open; Moreno Valley Ranch GC; Moreno Valley, Calif; \$200,000; Mark Carnevale, 274 (-14), \$36,000; Two strokes over David Jackson.
- Mar. 13-16 NIKE Monterrey Open; Club Campestre, Monterrey, Mexico; \$225,000; Mike Small, 270 (-18), \$40,500; One stroke over Mark Camevale, Chris DiMarco and Brian Kamm.
- Mar. 27-30 NIKE Louisiana Open; Le Triomphe CC, Broussard, La; \$300,000; Joe Daley, 198 (-18), \$54,000; Three strokes over Bobby Wadkins.
- Apr. 3-6 NIKE Greater Austin Open; The Hills CC, Austin, Texas, \$200,000; Eric Booker, 140 (-4), \$36,000; One stroke over Brian Kamm.
- Apr. 17-20 NIKE Mississippi Gulf Coast Classic; Mississippi National GC, Gautier, Miss; \$200,000; Jeff Brehaut, 275 (-13), \$36,000; Six strokes over Ahmad Bateman and Tom Scherrer.
- Apr. 24-27 NIKE Alabama Classic; Cherokee Ridge CC, Union Grove, Ala; \$200,000; John Elliott, 204 (-12), \$36,000; Two strokes over Tom Shaw.
- May 1-4 NIKE South Carolina Classic; CC of South Carolina, Florence, S.C.; \$200,000; Harrison Frazar, 271 (-17), \$36,000; Three strokes over R.W. Eaks
- May 8-11 NIKE Carolina Classic; Prestonwood CC, Cary, N.C.; \$200,000; Ahmad Bateman, 284 (-4), \$36,000; One stroke over Dennis Paulson, Terry Price and Steve Flesch.
- May 15-18 NIKE Dominion Open; The Dominion Club, Glen Allen, Va; \$225,000; Jeff Julian, 277 (-11), \$40,500; One stroke over Bobby Wadkins
- May 29-June 1 NIKE Upstate Classic; Verdae Greens GC, Greenville, S.C.; \$200,000; Chris Smith, 267 (-21), \$36,000; Three strokes over Terry Price.
- June 5-8 NIKE Knoxville Open; Three Ridges GC, Knoxville, Tenn; \$200,000; Dave Rummells, 271 (-17), \$36,000; Two strokes over Matt Gogel and Terry Price.
- June 12-15 NIKE Miami Valley Open; Heatherwoode GC, Springboro, Ohio; \$200,000; Trev or Dodds, 262 (-22), \$36,000; Six strokes over Joe Daley.
- June 19-22 NIKE Cleveland Open; Quail Hollow Resort (Devlin Course), Concord, Ohio; \$200,000; Mike Small (2), 270 (-18), \$36,000; One stroke over Patrick Sheehan.
- July 3-6 NIKE Hershey Open; CC of Hershey, Hershey, Pa; \$200,000; Barry Cheesman, 278 (-6), \$36,000; One stroke over Greg Lesher and Billy Downes.
- July 10-13 NIKE Laurel Creek Classic; Laurel Creek CC; Moorestown, N.J; \$200,000; Matt Gogel, 269 (-15), \$36,000; One stroke over Dennis Paulson.
- July 17-20 NIKE St. Louis Golf Classic; Missouri Bluffs GC; St. Charles, Mo; \$200,000; Todd Gleaton, 261 (-23), \$36,000; Three strokes over Arden Knoll.
- July 24-27 NIKE Wichita Open; Willowbend GC, Wichita, Kan; \$200,000; Ben Bates, 269 (-19), \$36,000; Defeated Jeff Brehaut, Carl Paulson and Chris Smith with birdie on first playoff hole.
- July 31-Aug. 3 NIKE Dakota Dunes Open; Dakota Dunes CC; Dakota Dunes, S.D.; \$300,000; Chris Smith (2), 268 (-20), \$54,000; Two strokes over Glen Hnatiuk
- Aug. 7-10 NIKE Omaha Classic; The Champions Club, Omaha, Neb; \$200,000; Chris Smith (3), 258 (-26), \$36,000; 11 strokes over Barry Cheesman.
- Aug. 14-17 NIKE Ozarks Open; Highland Springs CC, Springfield, Mo; \$200,000; Chris DiMarco, 204 (-12), \$36,000; One stroke over Robin Freeman.
- Aug. 21-24 NIKE Permian Basin Open; The Club at Mission Dorado, Odessa, Texas; \$200,000; Paul Gow, 267 (-21), \$36,000; Two strokes over Steve Lamontagne.
- Sept. 4-7 NIKE Colorado Classic; Riverdale GC, Brighton, Colo; \$200,000; Pat Bates, 267 (-17), \$36,000; One stroke over J.L. Lewis

- Sept. 11-14 NIKE San Jose Open; Almaden CC, San Jose, Calif; \$200,000; R.W. Eaks, 272 (-16), \$36,000; Two strokes over Mark Camevale, Chris DiMarco, Steve Lamontagne, Iain Steel and
- Sept. 18-21 NIKE Boise Open; Hillcrest CC, Boise, Idaho \$275,000; Iain Steel, 267 (-17), \$49,500; Three strokes over Carl Paulson.
- Sept. 25-28 NIKE Tri-Cities Open; Meadow Springs CC, Richland, Wash; \$200,000: Todd Gleaton (2), 283 (-5), \$36,000; One stroke over Kent Jones, Ray Stewart, Tim Loustalot, Rob Moss, Patrick Lee and Terry Price.
- Oct. 2-5 NIKE Puget Sound Open; Indian Summer G&CC, Olympia, Wash; \$200,000; Kevin Johnson, 198 (-8); \$36,000; Defeated Steve Jurgensen and Michael Clark with birdie on second playoff hole.
- Oct. 9-12 NIKE Shreveport Open; Southern Trace CC, Shreveport, La; \$200,000; Mark Wurtz, 273 (-13); \$36,000; One stroke over Brian Kamm.^
- Oct.16-19 NIKE Tour Championship; Grand National GC (Lake Course), Opelika, Ala; \$300,000; Steve Flesch, 278 (-10); \$54,000; Four strokes over Chris Smith.
  - ^ Tournament rescheduled from April 10-13

### 1998 30 Events

- Jan. 8-11 NIKE Lakeland Classic; Grasslands G&CC; Lakeland, Fla; \$225,000; Casey Martin, 269 (-19); \$40,500; One stroke over Steve Lamontagne.
- Jan. 15-18 NIKE South Florida Classic; Palm-Aire CC (Palm Course); Pompano Beach, Fla; \$225,000; Eric Johnson, 267 (-13); \$40,500; Two strokes over Chris Riley.
- Feb. 5-8 NIKE Greater Austin Open; The Hills CC; Austin, Texas; \$225,000; Michael Allen, 280 (-8); \$40,500; Two strokes over Gene Sauers and Chris Zambri.
- Mar. 19-22 NIKE Monterrey Open; Club Campestre; Monterrey, Mexico; \$250,000; Joe Ogilvie, 274 (-14); \$45,000; Two strokes over Jaxon Brigman, John Elliott, Robin Freeman, Perry Moss, Chris Riley and John Wilson.
- Mar. 26-29 NIKE Louisiana Open; Le Triomphe CC; Broussard, La; \$300,000; John Wilson, 274 (-14); \$54,000; Five strokes over Steve Flesch.
- Apr. 9-12 NIKE Shreveport Open; Southern Trace CC; Shreveport, La; \$225,000; Vance Veazey, 280 (-8); \$40,500; Defeated John Wilson with birdie on first playoff hole.
- Apr. 16-19 NIKE Upstate Classic; Verdae Greens GC; Greenville, S.C.; \$225,000; Tom Scherrer, 200 (-16); \$40,500; One stroke over J.L. Lewis.
- Apr. 23-26 NIKE Huntsville Open; Hampton Cove GC (Highlands); Huntsville, Ala; \$225,000; Dennis Paulson, 279 (-9); \$40,500; Defeated Brent Schwarzrock with par on first playoff hole.
- Apr. 30-May 3 NIKE South Carolina Classic; CC of South Carolina; Florence, S.C.; \$225,000; Gene Sauers, 280 (-8); \$40,500; One stroke over Craig Kanada and Sean Murphy.
- May 7-10 NIKE Carolina Classic; Raleigh CC; Raleigh, N.C.; \$225,000; Brian Bateman, 266 (-14); \$40,500; One stroke over Jimmy Green.
- May 14-17 NIKE Dominion Open; The Dominion Club; Glen Allen, Va; \$225,000; Bob Burns, 274 (-14); \$40,500; Two strokes over Pat Bates, Eric Johnson, Perry Moss and Mike Sullivan.
- May 28-31 NIKE Knoxville Open; Three Ridges GC, Knoxville, Tenn; \$225,000; Robin Freeman, 270 (-18); \$40,500; Defeated Ryan Howison with birdie on third playoff hole.
- June 4-7 NIKE Miami Valley Open; Heatherwoode GC; Springboro, Ohio; \$225,000; Craig Bowden, 264 (-16); \$40,500; Two strokes over Doug Dunakey and Ryan Howison.
- June 11-14 NIKE Cleveland Open; Quail Hollow Resort (Devlin Course); Concord, Ohio; \$225,000; Doug Dunakey, 270 (-18),\$40,500; One stroke over Dennis Paulson.
- June 18-21 NIKE Lehigh Valley Open; Center Valley Club; Center Valley, Pa; \$225,000; Eric Booker, 271 (-17); \$40,500; Defeated Notah Begay III with par on ninth playoff hole.
- June 25-28 NIKE Greensboro Open; Sedgefield CC; Greensboro, N.C.; \$225,000; Joe Ogilvie (2), 266 (-14); \$40,500; Four strokes over Chris Zambri.
- July 2-5 NIKE Hershey Open; CC of Hershey (East); Hershey, Pa; \$225,000; Michael Clark, 273 (-11); \$40,500; Two strokes over Bob Burns
- July 16-19 NIKE St. Louis Golf Classic; The Missouri Bluffs; St. Charles, Mo; \$225,000; Chris Starkjohann, 263 (-17); \$40,500; One stroke over Notah Begay III.
- July 23-26 NIKE Wichita Open; Willowbend CC; Wichita, Kan; \$225,000; Emlyn Aubrey, 265 (-23); \$40,500; One stroke over Anthony Rodriguez and Carl Paulson.
- July 30-Aug. 2 NIKE Dakota Dunes Open; Dakota Dunes CC; Dakota Dunes, S.D.; \$325,000; John Maginnes, 274 (-14); \$58,500; Defeated Sean Murphy and Ryan Howison with birdie on second playoff hole.
- Aug. 6-9 NIKE Omaha Classic; The Champions GC; Omaha, Neb; \$250,000; Matt Gogel, 271 (-13); \$45,000; Defeated Jay Williamson with par on fourth playoff hole.
- Aug. 13-16 NIKE Ozarks Open; Highland Springs CC; Springfield, Mo; \$225,000; Anthony Painter, 267 (-21); \$40,500; One stroke over Scott Dunlap.
- Aug. 20-23 NIKE Fort Smith Classic; Hardscrabble CC; Fort Smith, Ark; \$225,000; Mark Hensby, 260 (-20); \$40,500; Two strokes over Woody Austin.
- Aug. 27-30 NIKE Permian Basin Open; The Club at Mission Dorado; Odessa, Texas; \$225,000; Stiles Mitchell, 276 (-12); \$40,500; Defeated Woody Austin and Jeff Barlow with par on first playoff hole
- Sept. 10-13 NIKE Tri-Cities Open; Meadow Springs CC; Richland, Wash; \$225,000; Matt Gogel (2); 276 (-12); \$40,500; Defeated Brian Bateman with birdie on third playoff hole.
- Sept. 17-20 NIKE Boise Open; Hillcrest CC; Boise, Idaho \$300,000; Mike Sposa; 265 (-19); \$54,000; Two strokes over Dennis Paulson and Notah Begay III.
- Sept. 24-27 NIKE Oregon Classic; Shadow Hills CC; Junction City, Ore; \$225,000; Charles Raulerson; 272 (-16); \$40,500; Five strokes over Notah Begay III, Tom Scherrer and John Elliott.
- Oct. 1-4 NIKE San Jose Open; Almaden CC; San Jose, Calif; \$225,000; Robin Freeman (2); 272 (-16); \$40,500; Defeated Tom Scherrer and Sean Murphy with a birdie on fourth playoff hole.
- Oct. 8-11 NIKE Inland Empire Open; Moreno Valley Ranch GC; \$225,000; Moreno Valley, Calif; Charles Raulerson (2); 268 (-20); \$40,500; Three strokes over Jay Williamson.
- Oct. 22-25 NIKE Tour Championship; Magnolia Grove (Crossings Course); Mobile, Ala; \$300,000; Bob Burns (2); 283 (-5); \$63,000; Three strokes over Jeff Gove.

- Jan. 7-10 NIKE South Florida Classic; Palm-Aire CC (Oaks Course); Pompano Beach, Fla; \$225,000; Curt Byrum; 275 (-9); \$40,500; Defeated Stan Utley with par on first playoff hole.
- Jan. 14-17 NIKE Lakeland Classic; Grasslands GC; Lakeland, Fla; \$225,000; Ryan Howison; 275 (-12); \$40,500; One stroke over Jim McGovern, Glen Hhatiuk and Shaun Michael.
- Feb. 4-7 NKE Florida Classic; Gainesville CC; Gainesville, Fla; \$225,000; Richard Johnson; 270 (-14); \$40,500; Two strokes over Bobby Wadkins.
- Feb. 18-21 NIKE Mississippi Gulf Coast Open; The Oaks GC; Pass Christian, Miss; \$250,000; Joel Edwards; 280 (-8); \$45,000; One stroke over John Riegger.
- Mar. 18-21 NIKE Monterrey Open; Club Campestre; Garza Garcia, N.L., Mexico; \$275,000; Steve Gotsche; 270 (-18); Two strokes over Kelly Gibson.
- Mar. 25-28 NIKE Louisiana Open; Le Triomphe CC; Broussard, La; \$300,000; Matt Gogel; 277 (-11); \$54,000; One stroke over Kris Cox.
- April 15-18 NIKE Shreveport Open; Southern Trace CC; Shreveport, La; \$225,000; Bob Heintz; 283 (-5); \$40,500; One stroke over Joel Edwards and Craig Bowden.
- April 22-25 NIKE South Carolina Classic; CC of South Carolina; Florence, S.C.; \$225,000; Kevin Johnson; 279 (-9); \$40,500; One stroke over Bob Heintz.
- April 29-May 2 NIKE Upstate Classic; Verdae Greens GC; Greenville, S.C.; \$225,000; Steve Gotsche (2); 208 (-8); \$40,500; Two strokes over Sam Randolph, Jim Johnson and Jeff Gove.
- May 6-9 NIKE Carolina Classic; Raleigh CC; Raleigh, N.C.; \$225,000; Vance Veazey; 269 (-15); \$40,500; One stroke over Glen Hnatiuk and Steve Haskins.
- May 13-16 NIKE Dominion Open; The Dominion Club; Richmond, Va; \$250,000; Darron Stiles; 279 (-8); \$45,000; One stroke over Dick Mast and Mathew Goggin.
- May 20-23 NIKE Knoxville Open; Fox Den CC; Knoxville, Tenn; \$225,000; Jeff Gove; 277 (-11); \$40,500; One stroke over Carl Paulson, Marco Dawson and Glen Hhatiuk
- June 10-13 NIKE Cleveland Open; Quail Hollow Resort; Concord, Ohio; \$225,000; Matt Gogel (2); 273 (-15); \$40,500; Defeated Casey Martin with eagle on the second playoff hole.
- June 17-20 NIKE Dayton Open; GC at Yankee Trace; Centerville, Ohio; \$250,000; John Wilson; 268 (-20); \$45,000; One stroke over Brian Tennyson.
- June 24-27 NIKE Lehigh Valley Open; Center Valley Club; Center Valley, Pa; \$225,000; Mathew Goggin; 270 (-18); \$40,500; Two strokes over Matt Gogel.
- July 1-4 NIKE Hershey Open; CC of Hershey (East Course); Hershey, Pa; \$225,000; Edward Fryatt; 275 (-5); \$40,500; Three strokes over Brett Wayment.
- July 8-11 NIKE Greensboro Open; Sedgefield CC; Greensboro, N.C.; \$225,00; Shaun Micheel; 269 (-11); \$40,500; One stroke over Garrett WIIIis
- July 22-25 NIKE Wichita Open; Willowbend GC; Wichita, Kan; \$225,000; Brad Elder; 268 (-20); \$40,500; Two strokes over Mark Wurtz.

- July 29-Aug. 1 NIKE Dakota Dunes Open; Dakota Dunes CC; Dakota Dunes, S.D.; \$350,000; Fran Quinn; 270 (-18); \$63,000; Defeated Ryan Howison and Craig Kanada with birdie on the first playoff hole.
- Aug. 5-8 NIKE Omaha Classic; The Champions Club; Omaha, Neb; \$300,000; Mathew Goggin (2); 264 (-24); \$54,000; Four strokes over Casey Martin.
- Aug. 12-15 NIKE Ozarks Open; Highland Springs CC; Springfield, Mo; \$250,000; Ryan Howison (2); 270 (-18); \$45,000; Defeated Edward Fryatt with par on first playoff hole.
- Aug. 19-22 NIKE Fort Smith Classic; Hardscrabble CC; Fort Smith, Ark \$250,000; Gary Webb; 264 (-16); \$45,000; One stroke over Matt Peterson.
- Aug. 26-29 NIKE Permian Basin Open; Club at Mission Dorado; Odessa, Texas, \$225,000; David Berganio, Jr.; 269 (-19); \$40,500; Two strokes over Paul Gow and Dicky Thompson.
- Sept. 2-5 NIKE Utah Classic; Willow Creek CC; Sandy, Utah; \$375,000; Carl Paulson; 266 (-22); \$67,500; Six strokes over Marco Gortana and Craig Bowden.
- Sept. 9-12 NIKE Tri-Cities Open; Meadow Springs CC; Richland, Wash; \$225,000; Glen Hnatiuk; 278 (-10); \$40,500; One stroke over Larry Silveira and J.J. Henry.
- Sept. 16-19 NIKE Boise Open; Hillorest CC; Boise, Idaho \$325,000; Carl Paulson (2); 266 (-18); \$57,500; Four strokes over Joel Edwards and Michael Muehr.
- Sept. 23-26 NIKE Oregon Classic; Shadow Hills CC; Junction City, Ore; \$225,000; Kelly Gibson; 279 (-9); \$40,500; One stroke over Craig Perks
- Sept. 30-Oct. 3 NIKE Inland Empire Open; Moreno Valley Ranch GC; Moreno Valley, Calif; \$225,000; Brad Elder (2); 267 (-21); \$40,500; Three strokes over Dick Mast.
- Oct. 7-10 NIKE New Mexico Classic; Santa Ana GC; Santa Ana Pueblo, N.M; \$225,000; Dick Mast; 267 (-13); \$40,500; Three strokes over Joel Edwards.
- Oct. 21-24 NIKE Tour Championship; Highland Oaks GC; Dothan, Ala; \$400,000; Bob Heintz (2); 283 (-5); \$72,000; Defeated Marco Dawson with a birdie on first playoff hole.

### 2000 31 Events

- Feb. 3-6 BUY.COM Florida Classic; Gainesville CC; Gainesville, Fla; \$400,000; Fran Quinn; 271 (-13); \$72,000; Three strokes over Mark Hensby.
- Feb. 10-13 BUY.COM Lakeland Classic; Grasslands G&CC; Lakeland, Fla; \$400,000; Donnie Hammond; 272 (-16); \$72,000; One stroke over Jeff Gallagher and Tom Kalinowski.
- Mar. 2-5 BUY.COM Mississippi Gulf Coast Open; The Oaks GC; Pass Christian, Miss; \$400,000; Tripp Isenhour; 279 (-9); \$72,000; Two strokes over John Elliott.
- Mar. 16-19 BUY.COM Monterrey Open; Club Campestre; Garzia Garcia, N.L. Mexico; \$450,000; Briny Baird; 268 (-20); \$81,000; Four strokes over Mark Hensby. (300th Event)
- Mar. 30-Apr. 2 BUY.COM Louisiana Open; Le Triomphe G&CC; Broussard, La; \$450,000; Rob McKelvey; 274 (-14); \$81,000; One stroke over Guy Hill and Ian Leggatt.
- April 13-16 BUY.COM Shreveport Open; Southern Trace CC; Shreveport, La; \$400,000; Kent Jones; 273 (-15); \$72,000; One stroke over Tripp Isenhour and Keith Clearwater.
- April 27-30 BUY.COM South Carolina Classic; CC of South Carolina; Florence, S.C.; \$400,000; Jeff Gallagher; 278 (-10); \$72,000; One stroke over Lee Porter and Chris Smith.
- May 4-7 BUY.COM Knoxville Open; Fox Den CC; Knoxville, Tenn; \$400,000; J.J. Henry; 273 (-15); \$72,000; One stroke over Tripp Isenhour, Chris Smith, Gene Sauers and Spike McRoy.
- May 11-14 BUY.COM Richmond Open; Stonehenge G&CC; Richmond, Va; \$400,000; Steve Runge; 272 (-8); \$72,000; Defeated Chris Smith with birdie on first playoff hole.
- May 18-21 BUY.COM Virginia Beach Open; TPC Virginia Beach, Virginia Beach, Va; \$400,000; Ryuji Imada; 275 (-13); \$72,000; Five strokes over Todd Demsey.
- June 1-4 BUY.COM Steamtown Classic; Glenmaura National GC; Moosic, Pa; \$450,000; Jeff Hart; 275 (-5); \$81,000; One stroke over lan Leggatt.
- June 8-11 BUY.COM Dayton Open; The GC at Yankee Trace; Centerville, Ohio; \$425,000; Ian Leggatt; 276 (-12); \$76,500; Defeated Chris Smith with birdie on first playoff hole.
- June 15-18 BUY.COM Greater Cleveland Open; Quail Hollow CC (Devlin); Concord, Ohio; \$400,000; Deane Pappas; 273 (-15); \$72,000; One stroke over Tjaart van der Walt.
- June 22-25 BUY.COM Greensboro Open; Sedgefield CC; Greensboro, N.C.; \$400,000; Kent Jones (2); 263 (-17); \$72,000; Three strokes over Charles Howell (A) and Jay Hobby.
- June 29-July 2 BUY.COM Carolina Classic; Raleigh CC; Raleigh, N.C.; \$400,000; Mark Hensby, 266 (-18); \$72,000; Defeated Manny Zerman with par on seventh playoff hole.
- July 6-9 BUY.COM Hershey Open; CC of Hershey (East Course); Hershey, Pa; \$400,000; Paul Gow; 281(-3); \$72,000; One stroke over Paul Claxton.
- July 13-16 BUY.COM Upstate Classic; Verdae Greens GC; Greenville, S.C.; \$400,000; Shane Bertsch; 269 (-19); \$72,000; Four strokes over Timothy Straub.
- July 20-23 BUY.COM Wichita Open; Willowbend GC; Wichita, Kan; \$400,000; Ben Crane; 263 (-25); \$72,000; Three strokes over Kelly Grunewald and Vance Veazey.
- July 27-30 BUY.COM Dakota Dunes Open; Dakota Dunes CC; Dakota Dunes, S.D.; \$500,000; Spike McRoy; 270 (-18); \$90,000; One stroke over Mike Schuchart.
- Aug. 3-6 BUY.COM Omaha Classic; The Champions Club; Omaha, Neb; \$500,000; David Berganio, Jr.; 268 (-20); \$90,000; Defeated Ahmad Bateman with par on second playoff hole.
- Aug. 10-13 BUY.COM Ozarks Open; Highland Springs CC; Springfield, Mo; \$425,000; Pat Perez; 270 (-18); \$76,500; Defeated Pat Bates and Mike Heinen with birdie on first playoff hole
- Aug. 17-20 BUY.COM Fort Smith Classic; Hardsorabble CC; Fort Smith, Ark; \$400,000; Tim Clark; 264 (-16); \$72,000; Three strokes over Lee Rinker.
- Aug. 24-27 BUY.COM Permian Basin Open; The Club at Mission Dorado; Odessa, Texas; \$400,000; Kevin Johnson; 268 (-20); \$72,000; Three strokes over Mark Hensby.
- Aug. 31-Sep. 3 BUY.COM Utah Classic; Willow Creek CC; Salt Lake City, Utah; \$400,000; Andrew Morse; 269 (-19); \$72,000; Two strokes over John Riegger.
- Sept. 7-10 BUY.COM Tri-Cities Open; Meadow Springs CC; Richland, Wash; \$400,000; Darron Stiles; 282 (-6); \$72,000; Two strokes over John Kemohan.
- Sept. 14-17 BUY.COM Boise Open; Hillcrest OC; Boise, Idaho \$556,000; Tim Clark (2); 269 (-15); \$100,080; Six strokes over Patrick Burke and Steve Haskins
- Sept. 21-24 BUY.COM Oregon Classic; Shadow Hills CC; Junction City, Ore; \$400,000; Keoke Cotner; 272 (-16); \$72,000; Two strokes over Jody Bellflower and Tommy Biershenk
- Sept. 28-Oct. 1 BUY.COM Monterey Peninsula Classic; Bayonet GC; Seaside, Calif; \$450,000; Richard Johnson; 285 (-3); \$81,000; One stroke over Michael Allen.
- Oct. 5-8 BUY.COM New Mexico Classic; Santa Ana GC; Albuquerque, N.M; \$425,000; Jason Gore; 266 (-14); \$76,500; Three strokes over Mike Grob.
- Oct. 12-15 BUY.COM Inland Empire Open; Empire Lakes GC; Rancho Qucamonga, Calif; \$400,000; Scott Petersen; 268 (-20); \$72,000; Four strokes over Craig Kanada, Chris Smith, Keith Clearwater, Eric Johnson, Michael Muehr and Lee Porter.
- Oct. 26-29 BUY.COM Tour Championship; Alabama's Robert Trent Jones Golf Trail; Dothan, Ala; \$550,000; Spike McRoy (2); 272 (-16); \$99,000; Five strokes over Briny Baird.

### 2001 29 Events

- Mar. 8-11 BUY.COM Florida Classic; Gainesville CC; Gainesville, Fla; \$425,000; Chris Couch; 269 (-15); \$76,500; One stroke over Chad Campbell.
- Mar. 15-18 BUY.COM Monterrey Open; Club Campestre; Garza Garcia, N.L., Mexico; \$450,000; Deane Pappas; 271 (-17); \$81,000; One stroke over Keoke Cotner and Tim Petrovic.
- Mar. 29-Apr. 1 BUY.COM Louisiana Open; Le Triomphe CC; Broussard, La; \$450,000; Paul Claxton; 271 (-17); \$81,000; One stroke over Tim Petrovic and Steve Runge.
- April 19-22 BUY.COM Arkansas Classic; Diamante CC; Hot Springs Village, Ark; \$450,000; Brett Quigley; 276 (-12); \$81,000; Three strokes over John Elliott.
- April 26-29 BUY.COM Charity Pro-Am; The Cliffs G&CC; Travelers Rest, S.C.; \$500,000; Jonathan Byrd; 269 (-18); \$90,000; One stroke over Brenden Pappas.
- May 3-6 BUY.COM Carolina Classic; TPC Wakefield Plantation; Raleigh, N.C.; \$450,000; John Maginnes; 269 (.15); \$81,000; Two strokes over Ryuji Imada.
   May 10-13 BUY.COM Virginia Beach Open; TPC Virginia Beach; Virginia Beach, Va; \$425,000; Trev or Dodds; 277 (-11); \$76,500; Three strokes over Deane Pappas.
- May 17-20 BUY.COM Richmond Open; Stonehenge G&CC; Richmond, Va; \$425,000; Chad Campbell; 263 (-21); \$76,500; Three strokes over Kelly Gibson.
- May 31-June 3 BUY.COM Steamtown Classic; Glenmaura National GC, Moosic, Pa; \$425,000; Jason Hill; 272 (-8); \$76,500; Three strokes over Jonathan Byrd and Matt Peterson.
- June 7-10 Samsung Canadian PGA Championship; DiamondBack GC; Richmond Hill, Ontario, Canada; \$450,000; Richard Zokol; 271 (-17); \$81,000; Three strokes over Gary Hallberg.
- June 14-17 BUY.COM Greater Cleveland Open; Quail Hollow CC; Concord, Ohio; \$425,000; Heath Slocum; 267 (-21); \$76,500; One stroke over Ryuji Imada.
- June 21-24 BUY.COM Dayton Open; The GC at Yankee Trace; Centerville, Ohio; \$425,000; Todd Barranger; 262 (-26); \$76,500; One stroke over Bo Van Pelt.
- June 28-July 1 BUY.COM Knoxville Open; Fox Den CC; Farragut, Tenn; \$425,000; Heath Slocum (2); 265 (-23); \$76,500; Six strokes over Keoke Cotner and Joe Daley.
- July 5-8 BUY.COM Hershey Open; CC of Hershey (East Course); Hershey, Pa; \$425,000; John Rollins; 273 (-11); \$76,500; Defeated Rod Pampling with birdie on first playoff hole.
- July 12-15 BUY.COM Wichita Open; Crestview CC; Wichita, Kan; \$425,000; Jason Dufner; 266 (-22); \$76,500; Three strokes over Todd Rose, David Gossett and Jeff Gove.
- July 19-22 BUY.COM Siouxland Open; Dakota Dunes CC; Dakota Dunes, S.D.; \$425,000; Pat Bates; 273 (-15); \$76,500; One stroke over Matt Kuchar and Eric Meeks
- July 26-29 BLY.COM Ozarks Open; Highland Springs CC; Springfield, Mo; \$450,000; Steve Haskins; 131 (-13); \$81,000; One stroke over Omar Uresti. [unofficial victory]

- Aug. 2-5 BUY.COM Omaha Classic; The Champions Club; Omaha, Neb; \$525,000; Heath Slocum (3); 266 (-22); \$94,500; One stroke over Rod Pampling.
- Aug. 9-12 BUY.COM Fort Smith Classic; Hardscrabble CC; Fort Smith, Ark; \$425,000; Jay Delsing; 263 (-17); \$76,500; Defeated Jeff Freeman with par on fourth playoff hole.
- Aug. 16-19 BUY.COM Permian Basin Open; The Club at Mission Dorado; Odessa, Texas; \$425,000; Chad Campbell (2); 264 (-24); \$76,500; Four strokes over Todd Fischer.
- Aug. 30-Sep. 2 BUY.COM Utah Classic; Willow Creek CC; Sandy, Utah; \$425,000; David Sutherland; 272 (-16); \$76,500; One stroke over Danny Briggs.
- Sept. 6-9 BUY.COM Tri-Cities Open; Meadow Springs OC; Richland, Wash; \$425,000; Guy Boros; 274 (-14); \$76,500; Two strokes over Jeff Gove.
- Sept. 13-16 BUY.COM Oregon Classic; Shadow Hills CC; Junction City, Ore; \$425,000 ^^
- Sept. 20-23 BUY.COM Boise Open; Hillcrest CC; Boise, Idaho \$556,000; Michael Long; 270 (-14); \$100,080; One stroke over Tjaart van der Walt.
- Sept. 27-30 BUY.COM Inland Empire Open; Empire Lakes GC; Rancho Cucamonga, Calif; \$425,000; D.A. Points; 267 (-21); \$76,500; Defeated Rod Pampling and Mark Wurtz with birdie on third playoff hole.
- Oct. 4-7 BUY.COM Monterey Peninsula Classic; Bayonet GC; Seaside, Calif; \$450,000; Chad Campbell (3); 280 (-8); \$81,000; One stroke over Deane Pappas.
- Oct. 11-14 BUY.COM Gila River Golf Classic; Whirlwind GC; Chandler, Ariz; \$425,000; Ben Crane; 261 (-23); \$76,500; Defeated Jason Caron and Bo Van Pelt with birdie on fourth playoff hole.
- Oct. 18-21 BUY.COM Shreveport Open; Southern Trace CC; Shreveport, La; \$425,000; Pat Bates (2); 268 (-20); \$76,500; One stroke over Brian Kamm.
- Oct. 25-28 BUY.COM Tour Championship; Senator Course at Capitol Hill; Prattville, Ala; \$600,000; Pat Bates (3); 284 (-4); \$108,000; Three strokes over Tom Carter and Brenden Pappas.
  - ^^ Tournament canceled due to terrorist activities of September 11

### 2002 28 Events

- Mar. 4-10 Jacob's Creek Open; Kooyonga GC; Adelaide, South Australia; \$500,000; Gavin Coles; 279 (-9); \$94,194; Two strokes over Bryce Molder.
- Mar. 11-17 Holden Clearwater Classic; Clearwater CC; Christchurch, New Zealand; \$500,000; Peter O'Malley; 271 (-17); \$94,590; Five strokes over Brad Ott.
- April 8-14 Louisiana Open; Le Triomphe CC; Lafayette, La; \$450,000; Steven Alker; 264 (-24); \$81,000; Defeated Mike Heinen wih par on second playoff hole.
- April 15-21 Arkansas Classic; Diamante CC; Hot Springs Village, Ark, \$450,000; Jace Bugg; 271 (-17); \$81,000; One stroke over Jason Caron.
- April 22-28 BMW Charity Pro-Am at The Cliffs G&CC (Cliffs Valley/Keowee Vineyards); Travelers Rest, S.C.; \$525,000; Charles Warren; 264 (-23); \$94,500; Four strokes over Todd
  Fischer.
- April 29-May 5 Virginia Beach Open; TPC Virginia Beach; Virginia Beach, Va; \$425,000; Cliff Kresge; 277 (-11); \$76,500; Defeated Arron Oberholser with eagle on second playoff hole.
- May 6-12 Richmond Open; The Dominion Club; Glen Allen, Va; \$425,000; Patrick Moore; 268 (-20); \$76,500; One stroke over John Maginnes.
- May 13-19 SAS Carolina Classic; TPC Wakefield Plantation; Raleigh, N.C.; \$450,000; Zoran Zorkic; 274 (-10); \$81,000; One stroke over Doug Barron.
- May 27-June 2 Northeast Pennsylvania Classic; Glenmaura National GC; Moosic, Pa; \$450,000; Gary Hallberg; 275 (-9); \$81,000; Three strokes over Roger Tambellini.
- June 3-9 Samsung Canadian PGA Championship; DiamondBack GC; Ontario, Canada; \$450,000; Arron Oberholser; 268 (-16); \$81,000; Two strokes over Doug Barron.
- June 17-23 Lake Erie Charity Classic; Peek 'n Peak Resort (Upper Course); Findley Lake, N.Y.; \$425,000; Patrick Moore (2); 275 (-9); \$76,500; One stroke over Hunter Haas.
- June 24-30 Knoxville Open; Fox Den CC; Knoxville, Tenn; \$425,000; Darron Stiles; 272 (-16); \$76,500; One stroke over Aaron Baddeley, Steve Ford.
- July 1-7 Hershey Open; CC of Hershey (East Course); Hershey, Pa; \$425,000; Cliff Kresge (2); 276 (-8); \$76,500; Defeated Brian Claar, Joel Kribel and Steve Ford with birdie on third extra hole.
- July 8-14 Dayton Open; The GC at Yankee Trace; Centerville, Ohio; \$425,000; Jason Buha; 265 (-23); \$76,500; Three strokes over Todd Barranger and Marco Dawson.
- July 15-21 Fort Smith Classic; Hardscrabble CC; Fort Smith, Ark; \$425,000; Todd Fischer; 269 (-11); \$76,500; One stroke over Gavin Coles, Doug Barron and Andy Sanders.
- July 22-28 Price Outter Charity Championship; Highland Springs CC, Springfield, Mo; \$475,000; Patrick Sheehan; 269 (-19); \$85,500; Two strokes over Eric Meeks and Brian Wilson.
- July 29-Aug. 4 Omaha Classic; The Champions Club; Omaha, Neb; \$500,000; Jay Delsing; 267 (-19); \$90,000; One stroke over Anthony Painter.
- Aug. 5-11 LaSalle Bank Open; Kemper Lakes GC, Long Grove, IL; \$425,000; Marco Dawson; 276 (-12); \$76,500; Three strokes over Darron Stiles
- Aug. 12-18 Preferred Health Systems Wichita Open; Crestview CC; Wichita, Kan; \$425,000; Tyler Williamson; 272 (-8); \$76,500; One stroke over Keoke Cotner and Jeff Klauk
- Aug. 19-25 Permian Basin Open; Midland CC; Midland, Texas; \$425,000; Tag Ridings; 272 (-16); \$76,500; Defeated Mark Hensby with eagle on first playoff hole.
- Sept. 2-8 Utah Classic; Willow Creek CC; Sandy, Utah; \$425,000; Arron Oberholser (2); 202 (-14); \$76,500; Two strokes over Doug Barron and Brian Claar.
- Sept. 9-15 Oregon Classic; Shadow Hills CC; Junction City, Ore; \$425,000; Jason Gore; 270 (-18); \$76,500; Three strokes over Marco Dawson, Jeff Freeman, Patrick Moore, Arron Oberholser and Tao Ridinos.
- Sept. 16-22 Albertsons Boise Open; Hillcrest CC; Boise, Idaho \$575,000; Jason Gore (2); 273 (-11); \$103,500; Two strokes over Emlyn Aubrey and Barry Cheesman.
- Sept. 23-29 State Farm Open; Empire Lakes GC; Rancho Cucamonga, Calif; \$450,000; Andy Miller; 272 (-12); \$81,000; Defeated John Restino, Dave Stockton, Jr. and Doug Garwood with a birdie on the first playoff hole.
- Sept. 30-Oct. 6 Bank of America Monterey Peninsula Classic; Bayonet Course; Seaside, Calif; \$450,000; Roland Thatcher; 283 (-5); \$81,000; Two strokes over Aaron Baddeley.
- Oct. 7-13 Gila River Golf Classic; Whirlwind GC; Chandler, Ariz; \$425,000; David Branshaw; 262 (-22); \$76,500; Four strokes over Aaron Baddeley and Charles Raulerson.
- Oct. 14-20 Hibemia Southern Open; Southern Trace CC; Shreveport, La; \$425,000; David Morland IV; 197 (-19) \$76,500; Three strokes over Steven Alker and John Morse.
- Oct. 21-27 Tour Championship; Senator Course at Capitol Hill; Prattville, Ala; \$600,000; Patrick Moore (3); 206 (-10); \$108,000; Two strokes over Steven Alker, Mike Heinen and Jeff Klauk

- Feb. 27-Mar. 2 Jacob's Creek Open: Koovonga GC: Adelaide. South Australia: \$614,000: Joe Ogilvie: 279 (-5): \$115,007: One stroke over Shane Tait.
- Mar. 6-9 Clearwater Classic; Clearwater CC; Christchurch, New Zealand; \$583,287; Ryan Palmer; 271 (-17); \$110,520; Three strokes over Andre Stolz.
- Mar. 27-30 Chitimacha Louisiana Open; Le Triomphe CC; Broussard, La; \$475,000; Brett Wetterich; 264 (-24); \$85,500; Three strokes over Ken Duke.
- Apr. 17-20 First Tee Arkansas Classic; Diamante CC; Hot Springs Village, Ark, \$475,000; Ted Purdy; 275 (-13); \$85,500; Defeated Chris Tidland with birdie on third playoff hole.
- Apr. 24-27 Rheem Classic; Hardscrabble CC; Fort Smith, Ark; \$475,000; Zach Johnson; 272 (-8); \$85,500; Defeated Steve Haskins with par on first playoff hole.
- May 1-4 BMW Charity Pro-Am at The Cliffs; Cliffs Valley Course/Keowee Vineyards; Travelers Rest, S.C.; \$575,000; Tripp Isenhour; 269 (-18); \$103,500; Two strokes over Kyle Thompson.
- May 15-18 Virginia Beach Open; TPC Virginia Beach; Virginia Beach, Va; \$450,000; Michael Long: 277 (-11); \$81,000; Two strokes over Vaughn Taylor.
- May 22-25 SAS Carolina Classic; TPC Wakefield Plantation; Raleigh, N.C.; \$500,000; David Morland IV; 268 (-16); \$90,000; One stroke over Rob Bradley and Vaughn Taylor.
- June 5-8 LaSalle Bank Open; The Glen Club; Glenview, III: \$500,000; Andre Stotz; 271 (-17); \$90,000; Two strokes over Tommy Tolles.
- June 12-15 Northeast Pennsylvania Classic; Glenmaura National GC; Moosic, Pa; \$450,000; Blaine McCallister; 265 (-19); \$81,000; Three strokes over Bill Glasson.
- June 19-22 Lake Erie Charity Classic at Peek'n Peak Resort; Upper Course; Findley Lake, N.Y.; \$450,000; Guy Boros; 275 (-13); \$81,000; One stroke over Chris Couch and Bob Heintz.
- June 26-29 Knoxville Open; Fox Den CC; Knoxville, Tenn; \$475,000; Vaughn Taylor; 268 (-20); \$85,500; Defeated Joe Ogilvie with birdie on first playoff hole.
- July 3-6 Samsung Canadian PGA Championship; DiamondBack GC; Richmond Hill, Ontario, Canada; \$450,000; Tom Carter; 275 (-9); \$81,000; Defeated Jason Bohn with par on first playoff hole.
- July 10-13 The Reese's Cup Classic; Hershey GC (East Course); Hershey, Pa; \$450,000; Joe Ogilvie (2); 274 (-10); \$81,000; Three strokes over Paul Claxton, Zach Johnson, David McKenzie and Wes Short.

- July 17-20 Henrico County Open; The Dominion Club; Glen Allen, Va; \$450,000; Mark Hensby; 268 (-20); \$81,000; Defeated Zach Johnson with birdie on first playoff hole.
- July 24-27 Dayton Open; The GC at Yankee Trace; Centerville, Ohio; \$450,000; Guy Boros (2); 265 (-23); \$81,000; Three strokes over Zach Johnson. (400th Event)
- July 31-Aug. 3 Chattanooga Classic; Black Creek Club; Chattanooga, Tenn; \$450,000; Jason Bohn; 265 (-23); \$81,000; One stroke over Kyle Thompson.
- Aug. 7-10 Omaha Classic; The Champions Club; Omaha, Neb; \$550,000; Bo Van Pelt; 262 (-26); \$99,000; Two strokes over Craig Lile.
- Aug. 14-17 Price Cutter Charity Championship; Highland Springs CC; Springfield, Mo; \$525,000; Tom Carter (2); 267 (-21); \$94,500; One stroke over Roland Thatcher and Doug LaBelle II.
- Aug. 21-24 Preferred Health Systems Wichita Open; Crestview CC; Wichita, Kan; \$475,000; Jeff Klauk; 265 (-19); \$85,500; One stroke over Mark Hensby and Mike Brisky.
- Aug. 28-31 Alberta Calgary Classic; The Links at GlenEagles, Cochrane, Alberta, Canada; \$450,000; Tom Carter (3); 263 (-17); \$81,000; Five strokes over Nick Cassini.
- Sept. 4-7 Envirocare Utah Classic; Willow Creek CC; Sandy, Utah; \$450,000; Zach Johnson (2); 267 (-21); \$81,000; One stroke over Bobby Gage.
- Sept. 11-14 Oregon Classic; Shadow Hills CC; Junction City, Ore; \$450,000; Chris Couch; 274 (-14); \$81,000; Defeated Jason Bohn with birdie on first playoff hole.
- Sept. 18-21 Albertsons Boise Open; Hillcrest CC; Boise, Idaho \$600,000; Roger Tambellini; 267 (-17); \$108,000; Six strokes over Charles Warren and Tripp Isenhour.
- Sept. 25-28 Mark Christopher Charity Classic; Empire Lakes GC; Rancho Cucamonga, Calif; \$450,000; James Oh; 268 (-16); \$81,000; Defeated Jess Daley with birdie on third playoff hole.
- Oct. 2-5 Monterey Peninsula Classic; Bayonet GC; Seaside, Calif; \$450,000; Scott Gutschewski; 276 (-12); \$81,000; Four strokes over Michael Allen, Rich Barcelo and Zach Johnson.
- Oct. 9-12 Gila River Golf Classic at Wild Horse Pass Resort; Whirlwind GC (Cattail Course); Chandler, Ariz; \$475,000; Lucas Glover; 270 (-18); \$85,500; One stroke over John Elliott, Tommy Tolles and Robin Freeman.
- Oct. 16-19 Permian Basin Charity Golf Classic; Midland CC; Midland, Texas; \$450,000; D.J. Brigman; 272 (-16); \$81,000; One stroke over Jason Dufner, Mark Hensby and Jimmy Walker.
- Oct. 23-26 Miccosukee Championship; Miccosukee G&CC; Miami, Fla; \$500,000; Craig Bowden; 270 (-14); \$90,000; One stroke over Chris Couch.
- Oct. 30-Nov. 2 Nationwide Tour Championship; Robert Trent Jones Golf Trail (Senator Course at Capitol Hill); Prattville, Ala; \$625,000; Chris Couch (2); 270 (-18); \$112,500; Three strokes over D.J. Brigman.

### 2004 31 Events

- Feb. 5-8 BellSouth Panama Championship; Panama GC; Republica de Panama, Panama; \$500,000; Jimmy Walker; 273 (-7); \$90,000; Five strokes over Tom Scherrer.
- Feb. 19-22 Jacob's Creek Open Championship; Kooyonga GC; Adelaide, South Australia; \$771,528; Euan Walters; 275 (-9); \$145,587; Five strokes over Wayne Grady, Brendan Jones and Anthony Painter.
- Feb. 26-29 New Zealand PGA Championship; Clearwater Resort; Christchurch, New Zealand; \$730,263; Gavin Coles; 282 (-6); \$139,248; Three strokes over Bradley Hughes, Brendan Jones and Bill Lunde.
- Mar. 25-28 Chitimacha Louisiana Open; Le Triomphe CC; Broussard, La; \$475,000; Jimmy Walker (2); 272 (-16); \$85,500; One stroke over Rick Price.
- Apr. 15-18 First Tee Arkansas Classic; Diamante CC; Hot Springs Village, Ark, \$500,000; Daniel Chopra; 275 (-13); \$90,000; One stroke over John Elliott.
- Apr. 22-25 Rheem Classic; Hardscrabble CC; Fort Smith, Ark; \$475,000; Franklin Langham; 265 (-15); \$85,500; Two strokes over Keoke Cotner.
- Apr. 29-May 2 BMW Charity Pro-Am at The Cliffs; Cliffs Valley Course/Keowee Vineyards; Travelers Rest, S.C.; \$600,000; Ryuji Imada; 270 (-17); \$108,000; Defeated Paul Gow with birdie on the fifth extra hole.
- May 6-9 Chattanooga Classic; Black Creek Club; Chattanooga, Tenn; \$450,000; Justin Bolli; 267 (-21); \$81,000; One stroke over Chris Anderson and Johnson Wagner.
- May 20-23 Henrico County Open; The Dominion Club; Glen Allen, Va; \$450,000; Daniel Chopra (2); 258 (-30); \$81,000; Four strokes over Nathan Green and Franklin Langham.
- May 27-30 SAS Carolina Classic; TPC Wakefield Plantation; Raleigh, N.C.; \$525,000; Chris Anderson; 271 (-13); \$94,500; Defeated Brendan Jones, Jason Buha and Paul Gow with par on the eighth extra hole.
- June 3-6 Knoxville Open; Fox Den CC; Knoxville, Tenn; \$475,000; Hunter Haas; 275 (-13); \$85,500; Defeated Justin Bolli and Shane Bertsch with birdie on the first playoff hole.
- June 10-13 LaSalle Bank Open; The Glen Club; Glenview, III: \$650,000; Brendan Jones; 268 (-16); \$117,000; One stroke over D.A. Points.
- June 17-20 Northeast Pennsylvania Classic; Glenmaura National GC; Moosic, Pa; \$450,000; D.A. Points; 270 (-14); \$81,000; Defeated James Driscoll with par on the first extra hole.
- June 24-27 Lake Erie Charity Classic at Peekn Peak Resort; Upper Course; Findley Lake, N.Y.; \$450,000; Kev in Stadler; 279 (-9); \$81,000; Defeated Bubba Watson and Michael Long with par on the fourth extra hole.
- July 1-4 The Reese's Cup Classic; CC of Hershey (East Course); Hershey, Pa; \$450,000; Ben Bates; 278 (-6); \$81,000; Defeated Paul Gow with par on the eighth playoff hole.
- July 8-11 Scholarship America Showdown; Troy Burne GC, Hudson, Wi; \$475,000; Kev in Stadler (2); 269 (-11); \$85,500; Defeated Kyle Thompson, Chris Tidland and Mathew Goggin with birdie on the third extra hole.
- July 15-18 Pete Dye West Virginia Classic; Pete Dye GC; Bridgeport, WV; \$600,000; D.A. Points (2); 265 (-23); \$108,000; Five strokes over Nick Cassini.
- July 22-25 Samsung Canadian PGA Championship; Whistle Bear GC; Cambridge, Ontario, Canada; \$450,000; Charles Warren; 269 (-19); \$81,000; Seven strokes over Dave Christensen and Doug Barron
- July 29-Aug. 1 Preferred Health Systems Wichita Open; Crestview CC; Wichita, Kan; \$475,000; Bradley Hughes; 270 (-14); \$85,500; Defeated Erik Compton, Scott Harrington and Hunter Haas with birdie on the first extra hole.
- Aug. 5-8 Cox Classic; Champions Run; Omaha, Neb; \$600,000; Charles Warren (2); 267 (-21); \$108,000; One stroke over John Elliott.
- Aug. 12-15 Price Cutter Charity Championship; Highland Springs CC; Springfield, Mo; \$525,000; Brad Ott; 263 (-25); \$94,500; One stroke over Brandt Snedeker.
- Aug. 19-22 Alberta Classic; Redwood Meadows G&CC; Calgary, Alberta, Canada; \$450,000; David Hearn; 273 (-15); \$81,000; One stroke over David McKenzie.
- Aug. 26-29 Envirocare Utah Classic; Willow Creek CC; Sandy, Utah; \$450,000; Brett Wetterich; 272 (-16); \$81,000; One stroke over Ryuji Imada and Franklin Langham.
- Sept. 9-12 Virginia Beach Open; TPC Virginia Beach; Virginia Beach, Va; \$450,000; James Driscoll: 273 (-15); \$81,000; Four strokes over Jason Buha, Kyle Thompson and Jimmy Walker.
- Sept. 16-19 Oregon Classic; Shadow Hills CC; Junction City, Ore; \$450,000; Jeff Quinney; 275 (-13); \$81,000; Three strokes over Barry Cheesman and David McKenzie.
- Sept. 23-26 Albertsons Boise Open; Hillcrest CC; Boise, Idaho \$600,000; Scott Gump; 270 (-14); \$108,000; Two strokes over Jimmy Walker and Michael Long.
- Sept. 30-Oct. 3 Mark Christopher Charity Classic; Empire Lakes GC; Rancho Cucamonga, Calif; \$450,000; Scott Dunlap; 272 (-12); \$81,000; Three strokes over Scott Gutschewski and Bubba Watson
- Oct. 7-10 Gila River Golf Classic at Wild Horse Pass Resort; Whirlwind GC (Cattail Course); Chandler, Ariz; \$475,000; Chris Nallen; 264 (-24); \$85,500; Eight strokes over Troy Matteson.
- Oct. 14-17 Permian Basin Charity Golf Classic; Midland CC; Midland, Texas; \$450,000; Charley Hoffman; 282 (-6); \$81,000; Defeated Jeff Gove and Craig Lile with birdie on the third extra hole.
- Oct. 21-24 Miccosukee Championship; Miccosukee G&CC; Miami, Fla; \$500,000; D.J. Trahan; 268 (-16); \$90,000; Two strokes over Nick Watney.
- Oct. 28-31 Nationwide Tour Championship; Robert Trent Jones Golf Trail (Senator Course at Capitol Hill); Prattville, Ala; \$625,000; Nick Watney; 273 (-15); \$112,500; Three strokes over Brett Wetterich.

# 2005 31 Events

- Jan. 27-30 BellSouth Panama Championship; Panama GC; Republica de Panama, Panama; \$525,000; Vance Veazey, 272 (-8); \$94,500; One stroke over Shane Bertsch, Jim McGovern and Jon Mills.
- Feb. 17-20 Jacob's Creek Open Championship; Kooyonga GC; Adelaide, South Australia; \$757,918; Steven Bowditch; 277 (-11); \$141,894; Five strokes over Ryan Armour and Nathan Green.

- Feb. 24-27 ING New Zealand PGA Championship; Clearwater Resort; Christchurch, New Zealand; \$600,000; Peter O'Malley, 274 (-14); \$113,684; Defeated Steven Bowditch with par on the fourth extra hole.
- Mar. 24-27 Chitimacha Louisiana Open; Le Triomphe CC; Broussard, La; \$500,000; Ryan Hietala; 270 (-18); \$90,000; One stroke over Sean O'Hair.
- Apr. 21-24 Virginia Beach Open; TPC Virginia Beach; Virginia Beach, Va; \$450,000; Troy Matteson; 275 (-13); \$81,000; Two strokes over Chris Couch.
- Apr. 28-May 1 BMW Charity Pro-Am at The Qiffs, Qiffs Valley Course/Keowee Vineyards/Walnut Cove; Travelers Rest, S.C.; \$625,000; Shane Bertsch; 202 (-12); \$112,500; One stroke over Bubba Watson and Charley Hoffman.
- May 5-8 The Rex Hospital Open; TPC Wakefield Plantation; Raleigh, N.C.; \$450,000; Eric Axley; 270 (-14); \$81,000; Two strokes over Troy Matteson.
- May 12-15 Rheem Classic; Hardscrabble CC; Fort Smith, Ark, \$475,000; Chris Couch; 265 (-15); \$85,500; Five strokes over Troy Matteson.
- May 19-22 Henrico County Open; The Dominion Club; Glen Allen, Va; \$450,000; Chad Collins; 267 (-21); \$81,000; Two strokes over Tom Scherrer.
- June 2-5 Chattanooga Classic; Black Creek Club; Chattanooga, Tenn; \$450,000; Jason Schultz; 266 (-22); \$81,000; Defeated Joe Daley, Scott Weatherly and Jerry Smith with birdie on the sixth extra hole
- June 9-12 LaSalle Bank Open; The Glen Club; Glenview, Ill; \$750,000; Chris Couch (2); 269 (-15); \$135,000; Four strokes over Kevin Durkin, Paul Gow and Mario Tiziani.
- June 16-19 Knoxville Open; Fox Den CC; Knoxville, Tenn; \$475,000; Kim Felton; 277 (-11); \$85,500; One stroke over David Peoples.
- June 23-26 Northeast Pennsylvania Classic; Glenmaura National GC; Moosic, Pa; \$450,000; Greg Kraft; 267 (-17); \$81,000; Two strokes over Tim O'Neal.
- June 30-July 3 Lake Erie Charity Classic at Peek'n Peak Resort; Upper Course; Findley Lake, N.Y.; \$450,000; Esteban Toledo; 274 (-14); \$81,000; Two strokes over Jeff Gove.
- July 7-10 National Mining Association Pete Dye Classic; Pete Dye GC; Bridgeport, WV; \$600,000; Jason Gore; 271 (-17); \$108,000; One stroke over Doug LaBelle II.
- July 14-17 Scholarship America Showdown; Troy Burne GC; Hudson, W; \$525,000; Jason Gore (2); 266 (-14); \$94,500; Four strokes over Bill Haas.
- July 21-24 Canadian PGA Championship; Whistle Bear GC; Cambridge, Ontario, Canada; \$450,000; Jon Mills; 269 (-19); \$81,000; Three strokes over Ken Duke.
- July 28-31 Preferred Health Systems Wichita Open; Crestview CC; Wichita, Kan; \$475,000; Joe Daley; 268 (-16); \$85,500; Defeated Shane Bertsch with birdie on the first extra hole.
- Aug. 4-7 Cox Classic; Champions Run; Omaha, Neb; \$625,000; Jason Gore (3); 261 (-23); \$112,500; Defeated Roger Tambellini with birdie on the second extra hole.
- Aug. 11-14 Price Cutter Charity Championship; Highland Springs CC; Springfield, Mo; \$566,000; Roger Tambellini; 267 (-21); \$100,080; One stroke over David Peoples, Steven Bowditch, Vance Veazev and Troy Matteson.
- Aug. 18-21 Xerox Classic; Irondequoit CC; Rochester, N.Y.; \$550,000; Rick Price; 269 (-11); \$99,000; One stroke over Andrew Pratt.
- Aug. 25-28 Cleveland Open; StoneWater GC; Cleveland, Ohio; \$450,000; Andrew Johnson; 270 (-14); \$81,000; Three strokes over Keoke Cotner.
- Sept. 1-4 Alberta Classic; Redwood Meadows G&CC; Calgary, Alberta, Canada; \$450,000; Peter Tomasulo; 275 (-9); \$81,000 Two strokes over Aaron Barber.
- Sept. 8-11 Envirocare Utah Classic; Willow Creek CC; Sandy, Utah; \$475,000; Garrett Willis; 275 (-13); \$85,500; One stroke over Kris Cox, Brian Henninger and Mathew Goggin.
- Sept. 15-18 Mark Christopher Charity Classic; Empire Lakes GC; Rancho Cucamonga, Calif; \$475,000; Troy Matteson (2); 271 (-13); \$85,500; Two strokes over Mathew Goggin, Johnson Wagner and Spike McRov.
- Sept. 22-25 Albertsons Boise Open; Hillcrest CC; Boise, Idaho \$650,000; Greg Chalmers; 269 (-15); \$117,000; Defeated Danny Ellis with birdie on the first extra hole.
- Sept. 29-Oct. 2 Oregon Classic; Shadow Hills CC; Junction City, Ore; \$450,000; Jeff Gove; 201 (-15); \$81,000; Three strokes over Jamie Broce, Krix Cox, Esteban Toledo and Tim Wilkinson.
- Oct. 6-9 Gila River Golf Classic; Whirlwind GC (Cattail Course); Chandler, Ariz; \$450,000; David McKenzie; 268 (-20); \$81,000; One stroke over Jon Mills
- Oct. 13-16 Permian Basin Charity Golf Classic; Midland CC; Midland, Texas, \$475,000; Kris Cox; 270 (-18); \$85,500; Two strokes over Jerry Smith, Oraig Bowden.
- Oct. 20-23 Miccosukee Championship; Miccosukee G&CC; Miami, Fla; \$500,000;
- Oct. 27-30 Nationwide Tour Championship; Robert Trent Jones Golf Trail (Senator Course at Capitol Hill); Prattville, Ala; \$650,000; David Branshaw; 276 (-12); \$117,000; Two strokes over Eric Axley.
  - ^^^ Tournament canceled due to Hurricane Wilma

# 2006 31 Events

- Jan. 26-29 Movistar Panama Championship; Panama GC; Republica de Panama, Panama; \$550,000; Tripp Isenhour; 269 (-11); \$99,000; Three strokes over Kevin Gessino-Kraft, Parker
   McLachlin and Brenden Pappas
- Feb. 16-19 Jacob's Creek Open Championship; Royal Adelaide GC; Adelaide, South Australia; \$702,240; Paul Sheehan; 281 (-7); \$134,195; Defeated Michael Sim with a bogey on the second extra hole.
- Feb. 23-26 ING New Zealand PGA Championship; Clearwater Resort; Christchurch, New Zealand; \$606,063; Jim Rutledge; 279 (-9); \$113,684; One stroke over Jarrod Lyle and Brett Rumford.
- Mar. 23-26 Chitimacha Louisiana Open; Le Triomphe CC; Broussard, La; \$500,000; Johnson Wagner; 272 (-12); \$90,000; One stroke over Chad Collins.
- Mar. 30-Apr. 2 Livermore Valley Wine Country Championship; The Course at Wente Vineyards, Livermore, Calif; \$600,000; Tripp Isenhour (2); 279 (-9); \$108,000; Three strokes over Paul Sheehan.
- Apr. 20-23 Athens Regional Foundation Classic; Jennings Mill CC; Athens, Ga; \$500,000; Paul Gow; 267 (-21); \$90,000; Three strokes over Oraig Lile.
- Apr. 27-30 BMW Charity Pro-Am at The Cliffs; Cliffs Valley Course/Keowee Vineyards/Walnut Cove; Travelers Rest, S.C.; \$625,000; Ken Duke; 273 (-13); \$112,500; One stroke over Jess Daley.
- May 4-7 Virginia Beach Open; TPC Virginia Beach; Virginia Beach, Va; \$450,000; Andrew Buckle; 268 (-20); \$81,000; Five strokes over Justin Bolli.
- May 11-14 Rheem Classic; Hardscrabble CC; Fort Smith, Ark, \$500,000; Darron Stiles; 267 (-13); \$90,000; Defeated Michael Putnam with a par on the first extra hole.
- May 18-21 Henrico County Open; The Dominion Club; Glen Allen, Va; \$450,000; Matt Kuchar; 279 (-9); \$81,000; Defeated Paul Claxton with a birdie on the third extra hole.
- June 1-4 The Rex Hospital Open; TPC Wakefield Plantation; Raleigh, N.C.; \$450,000; Brenden Pappas; 268 (-16); \$81,000; One stroke over Charlie WI.
- June 8-11 LaSalle Bank Open; The Glen Club; Glenview, III; \$750,000; Jason Dufner; 279 (-5); \$135,000; One stroke over Cliff Kresge.
- June 15-18 Knoxville Open; Fox Den CC; Knoxville, Tenn; \$475,000; Hunter Haas; 269 (-19); \$85,500; Five strokes over Gary Christian and Parker McLachlin.
- June 22-25 Chattanooga Classic; Black Creek Club; Chattanooga, Tenn; \$475,000; Kyle Reifers; 262 (-26); \$85,500; Defeated Brandt Snedeker with a birdie on the first extra hole.
- June 29-July 2 Peek'n Peak Classic; Upper Course; Findley Lake, N.Y.; \$560,000; John Merrick; 277 (-11); \$100,800; Defeated Gavin Coles with a par on the third extra hole.
- July 13-16 Scholarship America Showdown at Somerby; Somerby GC; Byron, Minn; \$550,000; Brandt Snedeker; 272 (-16); \$99,000; Defeated Jeff Quinney with a birdie on the second extra
  hole.
- July 20-23 Price Cutter Charity Championship; Highland Springs CC; Springfield, Mo; \$556,000; Doug LaBelle II; 261 (-27); \$100,080; Two strokes over Nick Flanagan.
- July 27-30 Preferred Health Systems Wichita Open; Crestview CC; Wichita, Kan; \$500,000; Kevin Johnson; 266 (-18); \$90,000; One stroke over Matt Kuchar.
- Aug. 3-6 Cox Classic; Champions Run; Omaha, Neb; \$650,000; Johnson Wagner (2); 263 (-21); \$117,000; Four strokes over Craig Bowden.
- Aug. 10-13 Xerox Classic; Irondequoit CC; Rochester, N.Y.; \$575,000; Kev in Stadler; 271 (-9); \$103,500; One stroke over Glen Day.
- Aug. 17-20 Northeast Pennsylvania Classic; Glenmaura National GC; Moosic, Pa; \$475,000; Craig Bowden; 268 (-16); \$85,500; Defeated Jess Daley with a par on the first extra hole.
- Aug. 24-27 National Mining Association Pete Dye Classic; Pete Dye GC; Bridgeport, WV; \$600,000; Jason Enloe; 274 (-14); \$108,000; Defeated Boo Weekley with a par on the first extra hole.
- Aug. 31-Sept. 3 Legend Financial Group Classic; StoneWater GC; Cleveland, Ohio; \$500,000; Gavin Coles; 274 (-10); \$90,000; One stroke over Bradley Hughes.

- Sept. 7-10 Utah EnergySolutions Championship; WIllow Creek CC; Sandy, Utah; \$475,000; Craig Kanada; 272 (-16); \$85,500; One stroke over Gavin Coles, Ken Duke, Bryce Molder and Michael Putnam. (500th Event)
- Sept. 14-17 Albertsons Boise Open; Hillcrest OC; Boise, Idaho \$650,000; Kevin Stadler (2); 264 (-20); \$117,000; One stroke over Glen Day.
- Sept. 21-24 Oregon Classic; Shadow Hills CC; Junction City, Ore; \$450,000; Cliff Kresge; 271 (-17); \$81,000; Defeated Ricky Barnes with a par on the third extra hole.
- Oct. 5-8 Mark Christopher Charity Classic; Empire Lakes GC; Rancho Qucamonga, Calif; \$500,000; Kevin Na; 268 (-16); \$90,000; Three strokes over Jeff Quinney and Chris Tidland.
- Oct. 12-15 Permian Basin Charity Golf Classic; Midland CC, Midland, Texas; \$475,000; Brandt Snedeker (2); 272 (-16); \$85,500; Defeated Aron Price with a birdie on the first extra hole.
- Oct. 19-22 PalmettoPride Classic; Daniel Island Club (Ralston Creek Course); Charleston, S.C.; \$500,000; Michael Sim; 276 (-12); \$90,000; Defeated Ken Duke with a birdie on the first extra
- Oct. 26-29 Miccosukee Championship; Miccosukee G&CC; Miami, Fla; \$500,000; Bryce Molder; 270 (-14); \$90,000; One stroke over Boo Weekley.
- Nov. 9-12 Nationwide Tour Championship at The Houstonian; Houstonian G&CC; Richmond, Texas; \$750,000; Craig Kanada (2); 275 (-13); \$135,000; One stroke over Matt Kuchar and Andrew Burdle

### 2007 32 Events

- Jan. 25-28 Movistar Panama Championship; Panama GC; Republica de Panama, Panama; \$550,000; Miguel Carballo; 274 (-6); \$99,000; Two strokes over Jim McGovern, Hunter Haas and Patrick Sheehan.
- Feb. 15-18 Jacob's Creek Open Championship; Kooyonga GC; Adelaide, South Australia; \$600,000; Scott Sterling; 276 (-12); \$113,685; One stroke over David Lutterus.
- Feb. 22-25 HSBC New Zealand PGA Championship; Clearwater Resort; Christchurch, New Zealand; \$600,000; Nicholas Thompson; 280 (-8); \$ 113,685; Defeated David Morland IV with a par on the first extra hole.
- Mar. 22-25 Chitimacha Louisiana Open; Le Triomphe CC; Broussard, La; \$500,000; Skip Kendall; 268 (-16); \$90,000; Defeated Paul Claxton with a birdie on the third extra hole.
- Mar. 29-Apr. 1 Livermore Valley Wine Country Championship; The Course at Wente Vineyards, Livermore, Calif; \$625,000; Omar Uresti; 288 (Even); \$112,500; Two strokes over Aron Price and Skip Kendall.
- Apr. 12-15 South Georgia Classic; Kinderlou Forest GC; Valdosta, Ga; \$600,000; John Kimbell; 278 (-10); \$108,000; One stroke over Matthew Jones.
- Apr. 19-22 Athens Regional Foundation Classic; Jennings Mill CC; Athens, Ga; \$500,000; Martin Laird; 272 (-16); \$90,000; One stroke over Jeremy Anderson and Justin Bolli.
- Apr. 26-29 Henrico County Open; The Dominion Club; Glen Allen, Va; \$450,000; Nick Flanagan; 275 (-13); \$81,000; Defeated Bryn Parry, Chris Baryla and Roland Thatcher with a birdle on the
  third extra hole.
- May 3-6 Fort Smith Classic; Hardscrabble CC; Fort Smith, Ark, \$525,000; Jay Williamson; 264 (-16); \$94,500; One stroke over Garrett Willis and Justin Bolli.
- May 17-20 BMW Charity Pro-Am at The Cliffs, Cliffs Valley Course/Keowee Vineyards/Walnut Cove; Travelers Rest, S.C.; \$650,000; Nick Flanagan (2); 271 (-15); \$117,000; One stroke over Nicholas Thompson.
- May 24-27 Melwood Prince George's County Open; The CC at Woodmore; Mitchellville, Md; \$600,000; Paul Claxton; 270 (-18); \$108,000; One stroke over Jaco Van Zyl and James Driscoll.
- May 31-June 3 LaSalle Bank Open; The Glen Club; Glenview, III; \$750,000; John Riegger; 271 (-17); \$135,000; One stroke over B.J. Staten.
- June 7-10 The Rex Hospital Open; TPC Wakefield Plantation; Raleigh, N.C.; \$450,000; Kyle Thompson; 268 (-16); \$81,000; Two strokes over Bob Burns.
- June 14-17 Rochester Area Charities Showdown at Somerby; Somerby GC; Byron, Minn; \$500,000; Chris Riley; 272 (-16); \$90,000; Defeated Jamie Lovemark (a) with a par on the second extra
  hole.
- June 21-24 Knoxville Open; Fox Den CC; Knoxville, Tenn; \$475,000; Chez Reavie; 271 (-17); \$85,000; Three strokes over Kyle McCarthy.
- June 28-July 1 Peek'n Peak Classic; Upper Course; Findley Lake, N.Y.; \$600,000; Roland Thatcher; 273 (-15); \$108,000; Three strokes over Paul Claxton.
- July 5-8 Legend Financial Group Classic; StoneWater GC; Highland Heights, Ohio; \$525,000; Jason Day; 268 (-16); \$94,500; One stroke over Scott Gardiner.
- July 12-15 Nationwide Children's Hospital Invitational; Ohio State University/Scarlet GC; Columbus, Ohio; \$700,000; Daniel Summerhays (a); 278 (-6); Two strokes over Chad Collins and Chris Nallen.
- July 19-22 Price Cutter Charity Championship; Highland Springs CC; Springfield, Mo; \$556,000; Tom Scherrer; 262 (-26); \$100,080; Four strokes over Franklin Langham.
- July 26-29 Cox Classic; Champions Run; Omaha, Neb; \$650,000; Roland Thatcher (2); 260 (-24); \$117,000; One stroke over Jason Day.
- Aug. 2-5 Preferred Health Systems Wichita Open; Crestview CC; Wichita, Kan; \$500,000; Brad Elder; 265 (-19); \$90,000; Four strokes over Fabian Gomez.
- Aug. 9-12 Northeast Pennsylvania Classic; Glenmaura National GC; Moosic, Pa; \$500,000; Justin Bolli; 270 (-14); \$90,000; One stroke over Richard Johnson and Patrick Sheehan.
- Aug. 16-19 Xerox Classic; Irondequoit CC; Rochester, N.Y.; \$600,000; Nick Flanagan (3); 270 (-10); \$108,000; One stroke over James Driscoll.
- Aug. 23-26 National Mining Association Pete Dye Classic; Pete Dye GC; Bridgeport, WV; \$600,000; Jimmy Walker; 273 (-15); \$108,000; One stroke over Justin Hicks and Matthew Jones.
- Sept. 6-9 Utah EnergySolutions Championship; Willow Creek CC; Sandy, Utah; \$500,000; Franklin Langham; 264 (-20); \$90,000; Two strokes over Richard Johnson.
- Sept. 13-16 Oregon Classic; Shadow Hills CC; Junction City, Ore; \$475,000; Kyle Thompson (2); 271 (-17); \$85,500; Defeated Matthew Jones and Jon Turcott with a birdie on the second extra
  hole.
- Sept. 20-23 Albertsons Boise Open; Hillcrest CC; Boise, Idaho \$675,000; Jon Mills; 263 (-21); \$121,500; Three strokes over D.A. Points.
- Oct. 4-7 Mark Christopher Charity Classic; Empire Lakes GC; Rancho Cucamonga, Calif; \$525,000; Richard Johnson; 273 (-11); \$94,500; Defeated Jeremy Anderson and Matthew Jones with a birdie on the first extra hole.
- Oct. 11-14 WNB Golf Classic; Midland CC; Midland, Texas; \$475,000; Brad Adamonis; 278 (-10); \$85,500; Defeated Tjaart van der Walt, Vance Veazey and Ron Whittaker with a par on the eighth extra hole.
- Oct. 18-21 Chattanooga Classic; Black Creek Club; Chattanooga, Tenn; \$475,000; Ron Whittaker; 271 (-17); \$85,500; One stroke over David McKenzie.
- Oct. 25-28 Microsukee Championship; Microsukee G&CC; Miami, Fla; \$575,000; Marc Turnesa; 269 (-15); \$103,500; One stroke over David Mathis and Jon Mills.
- Nov. 1-4 Nationwide Tour Championship at Barona Creek Barona Creek GC, Lakeside, Calif; \$775,000; Richard Johnson (2); 264 (-20); \$139,500; One stroke over Michael Letzig.

- Jan. 24-27 Panama Movistar Championship; Panama GC; Republica de Panama, Panama; \$600,000; Scott Dunlap; 277 (-3); \$108,000; One stroke over Arjun Atwal and Jeff Klauk.
- Jan. 31-Feb. 3 Mexico Open; Tres Marias GC; Morelia, Mexico; \$625,000; Jarrod Lyle; 267 (-17); \$112,000; Five strokes over Matt Every.
- Feb. 14-17 HSBC New Zealand PGA Championship; Clearwater Resort; Christchurch, New Zealand; \$650,000; Darron Stiles; 134 (-10); \$122,964; One stroke over David Smail.[unofficial victory]
- Feb. 21-24 Moonah Classic; Moonah Links; Fingal, Victoria, Australia; \$750,000; Ewan Porter; 275 (-13); \$148,249; Seven strokes over D.J. Brigman and Tee McCabe.
- Mar. 27-30 Chitimacha Louisiana Open; Le Triomphe CC; Broussard, La; \$525,000; Gavin Coles; 272 (-12); \$94,500; One stroke over Kyle Thompson.
- Apr. 3-6 Livermore Valley Wine Country Championship; The Course at Wente Vineyards, Livermore, Calif; \$600,000; Aron Price; 283 (-5); \$108,000; Defeated J.J. Killeen with a par on the second extra hole.
- Apr. 17-20 Athens Regional Foundation Classic; Jennings Mill CC; Athens, Ga; \$525,000; Robert Damron; 277 (-11); \$94,500; Defeated Greg Owen with a birdie on the first extra hole.
- Apr. 24-27 Henrico County Open; The Dominion Club; Glen Allen, Va; \$500,000; Greg Chalmers; 274(-14); \$90,000; Defeated Henrik Bjornstad with a bogey on the second extra hole.

- May 1-4 South Georgia Classic; Kinderlou Forect CC; Valdosta, Ga; \$625,000; Bryan DeCorso; 274 (-14); \$112,500; Four strokes over Greg Owen and Bryce Molder.
- May 8-11 Fort Smith Classic; Hardscrabble CC; Fort Smith, Ark; \$550,000; Colt Knost; 268 (-12); \$99,000; One stroke over Darron Stiles.
- May 15-18 BMW Charity Pro-Am; Thomblade Club/Bright's Creek GC/Carolina CC; Greer, S.C.; \$675,000; David Mathis; 266 (-20); \$121,500; Three strokes over Roger Tambellini.
- May 22-25 Melwood Prince George's County Open; The CC at Woodmore; Mitchellville, Md; \$650,000; Jeff Klauk; 276 (-12); \$117,000; One stroke over Jeff Brehaut and David Mathis.
- May29-June 1 Bank of America Open; The Glen Club; Glenview, III; \$750,000; Kris Blanks; 272 (-16); \$135,000; One stroke over Bob May.
- June 5-8 The Rex Hospital Open; TPC Wakefield Plantation; Raleigh, N.C.; \$500,000; Scott Gutschewski; 270 (-14); \$90,000; Two strokes over Chad Ginn and Esteban Toledo.
- June 19-22 Knoxville Open; Fox Den CC; Knoxville, Tenn; \$500,000; Jarrod Lyle (2); 269 (-19); \$90,000; Defeated Chris Kirkwith a birdie on the first extra hole.
- June 26-29 Ford Wayne Gretzky Classic; Georgian Bay/Raven Club; Clarksburg, Ontario, Canada; \$800,099; Justin Hicks; 269 (-16); \$144,018; Defeated Casey Wittenberg with a par on the first extra hole.
- July 10-13 Nationwide Tour Players Cup; Pete Dye GC; Bridgeport, WV; \$1,000,000; Rick Price; 273 (-15); \$180,000; Defeated Chris Anderson with a bogey on the first extra hole.
- July 17-20 Price Outter Charity Championship; Highland Springs OC; Springfield, Mo; \$600,000; Colt Knost (2); 262 (-26); \$108,000; Four strokes over Webb Simpson.
- July 24-27 Nationwide Children's Hospital Invitational; Ohio State University/Scarlet GC; Columbus, Ohio; \$750,000; Bill Lunde; 279 (-5); \$135,000; One stroke over Dustin Bray.
- July 31-Aug. 3 Cox Classic; Champions Run; Omaha, Neb; \$700,000; Ryan Hietala; 265 (-19); \$126,000; Defeated David Branshaw with a par on the first extra hole.
- Aug. 7-10 Preferred Health Systems Wichita Open; Crestview CC; Wichita, Kan; \$525,000; Scott Piercy; 262 (-22); \$94,500; Two strokes over Hunter Haas, Spencer Levin and Daniel Summerhays.
- Aug. 14-17 Xerox Classic: Irondequoit CC: Rochester, N.Y.: \$600.000: Brendon de Jonge: 267 (-13): \$108.000: Four strokes over Jarrod Lyle.
- Aug. 21-24 Northeast Pennsylvania Classic; Elmhurst CC; Moscow, Pa; \$525,000; Scott Piercy (2); 267 (-13); \$94,500; Two strokes over Brendon de Jonge and Cameron Percy.
- Sept. 4-7 Utah Championship; WIIlow Creek CC; Sandy, Utah; \$550,000; Brendon Todd; 262 (-22); \$99,000; Six strokes over Jeff Klauk, Won Joon Lee, Ryan Hietela, Marc Leishman, Brain Smock and Kyle Thompson.
- Sept. 11-14 Albertsons Boise Open; Hillcrest CC; Boise, Idaho \$725,000; Chris Tidland; 264 (-20); \$130,500; Four strokes over Scott Piercy.
- Sept. 18-21 Oregon Classic; Shadow Hills CC; Junction City, Ore; \$500,000; Matt Bettencourt; 269 (-19); \$90,000; Two strokes over Bubba Dickerson.
- Oct. 9-12 WNB Golf Classic; Midland CC; Midland, Texas; \$525,000; Marc Leishman; 267 (-21); \$94,500; Eleven strokes over Keoke Cotner.
- Oct. 16-19 Chattanooga Classic; Black Creek CC; Chattanooga, Tenn; \$500,000; Arjun Atwal; 264 (-24); \$90,000; Defeated Webb Simpson with a birdie on the first extra hole.
- Oct. 23-26 Microsukee Championship; Microsukee G&CC, Miami, Fla; \$625,000; D.A. Points; 272 (-12); \$112,500; Defeated Matt Bettencourt with a birdie on the first extra hole.
- Nov. 6-9 Nationwide Tour Championship at TPC Craig Ranch; TPC Craig Ranch; McKinney, Texas; \$1,000,000; Matt Bettencourt (2); 267 (-17); \$180,000; One stroke over Jeff Klauk.

### 2009 29 Events

- Feb. 5-8 Panama Digicel Championship; Panama GC; Republica de Panama, Panama; \$600,000; Vance Veazey; 273 (-7); \$108,000; Defeated Garrett Willis with a par on the second extra hole.
- Feb. 26-Mar. 1 Moonah Classic; Moonah Links; Fingal, Victoria, Australia; \$631,577; Alistair Presnell; 279 (-9); \$113,684; One stroke over Peter O'Malley.
- Mar. 5-8 HSBC New Zealand PGA Championship; Clearwater Resort; Christchurch, New Zealand; \$600,000; Steven Alker; 273 (-15); \$108,000; Two strokes over Josh Geary and David Smail.
- Mar. 12-15 Michael Hill New Zealand Open; The Hills GC; Arrowtown, New Zealand; \$600,000; Alex Prugh; 269 (-19); \$108,000; Three strokes over Martin Piller.
- Mar. 26-29 Chitimacha Louisiana Open; Le Triomphe CC; Broussard, La; \$550,000; Bubba Dickerson; 274 (-10); \$99,000; Defeated Brian Vranesh with a birdie on the first extra hole.
- Apr. 2-5 Stonebrae Classic; TPC San Francisco Bay, Hayward, Calif; \$600,000; Michael Sim; 266 (-18); \$108,000; Six strokes over John Kimbell and Cameron Percy.
- Apr. 17-20 Athens Regional Foundation Classic; Jennings Mill CC, Athens, Ga; \$550,000; Patrick Sheehan; 274 (-14); \$99,000; Defeated Michael Sim with a birdie on the first extra hole.
- Apr. 23-26 South Georgie Classic; Kinderlou Forectt CC; Valdosta, Ga; \$625,000; Garth Mulroy; 275 (-13); \$112,500; One stroke over Chris Tidland.
- May 14-17 BMW Charity Pro-Am; Thomblade Club/Bright's Creek GC/Carolina CC; Greenville, S.C.; \$700,000; Michael Sim; 264 (-22); \$126,000; Defeated Fabian Gomez with a par on the first extra hole.
- May 28-31 The Rex Hospital Open; TPC Wakefield Plantation; Raleigh, N.C.; \$525,000; Kevin Johnson; 266 (-18); \$94,500; Defeated Jeff Gallagher with a birdie on the first extra hole.
- June 4-7 Melwood Prince George's County Open; The CC at Woodmore; Mitchellville, Md; \$675,000; Mathias Gronberg; 269 (-19); \$121,500; Six strokes over Justin Bolli and Robert Damron.
- June 11-14 Knoxville Open; Fox Den CC; Knoxville, Tenn; \$525,000; Kevin Johnson; 268 (-20); \$94,500; Defeated Bradley lles with a birdie on the second extra hole.
- June 18-21 Fort Smith Classic; Hardscrabble CC; Ft. Smith, Ark, \$550,000; Jason Enloe; 265 (-15); \$99,000; Defeated Chris Tidland with a par on the first extra hole.
- June 25-28 Nationwide Tour Players Cup; Pete Dye GC; Bridgeport, WV; \$600,000; Tom Gillis; 273 (-15); \$108,000; Three strokes over Cameron Percy and Roger Tambellini.
- July 9-12 Ford Wayne Gretzky Classic; Georgian Bay/Raven Club; Clarksburg, Ontario, Canada; \$800,099; Roger Tambellini; 265 (-20); \$144,018; Four strokes over Blake Adams.
- July 23-26 Cox Classic; Champions Run; Omaha, Neb; \$750,000; Rich Barcelo; 264 (-20); \$130,500; One stroke over Tom Gillis
- July 30-Aug. 2 Nationwide Children's Hospital Invitational; Ohio State University/Scarlet GC; Columbus, Ohio; \$775,000; Derek Lamely; 273 (-11); \$139,500; Defeated Rickie Fowler (a) with a par on the second extra hole.
- Aug. 6-9 Preferred Health Systems Wichita Open; Crestview CC; Wichita, Kan; \$550,000; Chris Tidland; 268 (-20); \$99,00; One stroke over Chad Collins and Dave Schultz.
- Aug. 13-16 Price Cutter Charity Championship; Highland Springs CC; Springfield, Mo; \$625,000; Justin Bolli; 267 (-21); \$112,500; One stroke over Chad Collins and Derek Lamely.
- Aug. 20-23 Christmas In October Classic; Nicklaus GC at Lionsgate; Overland Park, Kan; \$625,000; Michael Sim; 264 (-20); \$112,500; Two strokes over Josh Teater.
- Aug. 27-30 Northeast Pennsylvania Classic; Elmhurst CC; Moscow, Pa; \$525,000; Gary Christian; 265 (-15); \$94,500; Defeated Mathias Gronberg with a birdie on the ninth extra hole.
- Sept. 4-7 Mexico Open; El Bosque GC; Leon, Guanajuato, Mexico; \$650,000; Troy Merritt; 273 (-15); \$117,000; Defeated Adam Bland with a birdie on the first extra hole.
- Sept. 10-13 Utah Championship; Willow Creek CC; Sandy, Utah; \$550,000; Josh Teater; 264 (-20); \$99,000; Four strokes over Tyler Aldridge.
- Sept. 17-20 Albertsons Boise Open; Hillcred CC; Boise, Idaho \$725,000; Fran Quinn; 270 (-14); \$130,500; One stroke over Blake Adams.
- Sept. 24-27 WNB Golf Classic; Midland CC; Midland, Texas; \$525,000; Garrett Willis; 268 (-20); \$94,500; One stroke over Chad Collins.
- Oct. 1-4 Soboba Classic; CC at Soboba Springs; San Jacinto, Calif; \$1,000,000; Jerod Turner; 269 (-15); \$180,000; Two strokes over Derek Lamely.
- Oct. 8-11 Chattanooga Classic; Black Creek CC; Chattanooga, Tenn; \$500,000; Chris Baryla; 269 (-19); \$90,000; One stroke over Troy Kelly.
- Oct. 15-18 Microsukee Championship; Microsukee G&CC; Miami, Fla; \$625,000; Chad Collins; 274 (-10); \$112,500; Two strokes over Won Joon Lee, Brian Smock and Justin Smith.
- Oct. 22-25 Nationwide Tour Championship at Daniel Island; Daniel Island Club (Ralston Creek Course); Charleston, S.C.; \$1,000,000; Matt Every; 267 (-21); \$180,000; Three strokes over Michael Sim.

# 2010 29 Events

- Jan. 28-31 Michael Hill New Zealand Open; The Hills GC; Arrowtown, New Zealand; \$600,000: Bobby Gates; 274 (-14); \$108,000; One stroke over Andrew Dodt.
- Feb.. 4-7 Moonah Classic; Moonah Links, Fingal, Victoria, Australia; \$700,000; Jim Herman; 277 (-11); \$126,000; Defeated Chris Kirk with a birdie on the first extra hole. (600th Event)
- Feb. 25-28 Panama CLARO Championship; Panama GC; Republica de Panama, Panama; \$550,000; Fran Quinn; 265 (-15); \$99,000; Two strokes over Brian Smock
- Mar. 4-7 Pacific Rubiales Bogotá Open; Bogotá CC; Bogotá, Colombia; \$600,000; Steve Pate; 273 (-11); \$108,000; Defeated Aaron Watkins with a par on the second extra hole.
- Mar. 25-28 Chitimacha Louisiana Open; Le Triomphe CC; Broussard, La; \$550,000; Fabian Gomez; 269 (-15); \$99,000; Six strokes over Kyle Riefers, Brian Vranesh and Scott Gutschewski.

- Apr. 15-18 Fresh Express Classic at TPC Stonebrae; TPC San Francisco Bay; Hayward, Calif; \$600,000; Kev in Chappell; 264 (-20); \$108,000; One stroke over David Hearn.
- Apr. 22-25 South Georgia Classic; Kinderlou Forest CC; Valdosta, Ga; \$625,000; Ewan Porter; 277 (-11); \$112,500; One stroke over Jhonattan Vegas.
- Apr. 29-May 2 Stadion Athens Classic at UGA; University of Georgia GC, Athens, Ga; \$550,000; Martin Piller; 272 (-12); \$99,000; One stroke over Daniel Summerhays.
- May 13-16 BMW Charity Pro-Am; Thomblade Club/Bright's Creek GC/Carolina CC; Greenville, S.C.; \$600,000; Justin Hicks; 266 (-20); \$108,000; Two strokes over Kevin Chappell, Tommy Gainev. Chris Kirk and Jamie Lovemark
- May 20-23 The Rex Hospital Open; TPC Wakefield Plantation; Raleigh, N.C.; \$550,000; John Riegger; 193 (-20); \$99,000; Five strokes over Chris Nallen.
- June 3-6 Melwood Prince George's County Open; University of Maryland GC, College Park, Md; \$600,000; Tommy Gainey; 267 (-17); \$108,000; One stroke over Frank Lickliter II and Jin Park.
- June 17-20 Fort Smith Classic; Hardscrabble CC; Fort Smith, Ark, \$525,000; Chris Kirk; 264 (-16); \$94,500; One stroke over Kyle Thompson.
- June 24-27 Mexico Open; El Bosque GC; Leon, Guanajuato, Mexico; \$600,000; Jamie Lovemark; 276 (-13); \$108,000; Defeated B.J. Staten with an eagle on the first extra hole.
- July 8-11 Ford Wayne Gretzky Classic; Georgian Bay/Raven Club; Clarksburg, Ontario, Canada; \$800,099; Peter Tomasulo; 261 (-24); \$144,018; One stroke over Keegan Bradley.
- July 15-18 Chiquita Classic; TPC River's Bend; Maineville, Ohio; \$550,000; Tommy Gainey; 261 (-27); \$99,000; Three strokes over Joe Affrunti.
- July 22-25 Nationwide Children's Hospital Invitational; Ohio State University GC (Scarlet Course); Columbus, Ohio; \$800,000; D.J. Brigman; 274 (-10); \$144,00; One stroke over Jamie Lovemark
- July 29-Aug. 1 Cox Classic; Champions Run; Omaha, Neb; \$725,000; Martin Piller 261 (-23); \$130,500; Two strokes over Dicky Pride.
- Aug. 5-8 Preferred Health Systems Wichita Open; Crestview CC; Wichita, Kan; \$625,000; Jhonattan Vegas; 264 (-20); \$112,500; One stroke over Roberto Castro.
- Aug. 12-15 Price Outter Charity Championship; Highland Springs CC; Springfield, Mo; \$625,000; Hunter Haas; 262 (-26); \$112,500; Six strokes over Jonas Blixt, Jamie Lovemark and Jason Schultz.
- Aug. 26-29 Knoxville News Sentinel Open; Fox Den CC; Knoxville, Tenn; \$500,000; Chris Kirk; 268 (-20); \$90,000; Two strokes over Travis Bertoni.
- Sept. 2-5 Mylan Classic; Southpointe GC; Canonsburg, Pa; \$600,000; Kev in Kisner; 271 (-13); \$108,000; One stroke over Geoffrey Sisk
- Sept. 9-12 Utah Championship; Willow Creek CC; Sandy, Utah; \$550,000; Michael Putnam; 266 (-18); \$99,000; Three strokes over Bradley Iles and Jhonattan Vegas.
- Sept. 16-19 Albertsons Boise Open; Hillcrest OC; Boise, Idaho \$725,000; Hunter Haas; 263 (-21); \$130,500; One stroke over Daniel Summerhays.
- Sept. 23-26 WNB Golf Classic; Midland CC; Midland, Texas; \$525,000; Nate Smith; 270 (-18); \$94,500; Two strokes over Fabian Gomez, Brandt Jobe and Alistair Presnell.
- Sept. 30-Oct. 3 Soboba Classic; CC at Soboba Springs; San Jacinto, Calif; \$1,000,000; Steven Bowditch; 265 (-19); \$180,000; Three strokes over Daniel Summerhays.
- Oct. 7-10 Chattanooga Classic; Black Creek CC; Chattanooga, Tenn; \$500,000; Scott Gardiner; 269 (-19); \$90,000; Defeated Joe Affrunti and David Branshaw with a birdie on the fourth extra
  hole
- Oct. 14-17 Miccosukee Championship; Miccosukee G&CC; Miami, Fla; \$600,000; Jason Gore; 268 (-16); \$108,000; Four strokes over Scott Gutschewski and Kevin Kisner.
- Oct. 21-24 Winn-Dixie Jacksonville Open; TPC Sawgrass (Dye's Valley Course); Ponte Vedra Beach, Fla; \$600,000; David Mathis; 272 (-8); \$108,000; One stroke over Jeff Curl and Won Joon Lee.
- Oct. 28-31 Nationwide Tour Championship at Daniel Island; Daniel Island Club (Ralston Creek Course); Charleston, S.C.; \$1,000,000; Brendan Steele; 275 (-13); \$180,000; Defeated Colt Knost with a birdie on the fourth extra hole.

### 2011 26 Events

- Feb. 24-27 Panama Claro Championship; Panama GC; Republica de Panama, Panama; \$550,000; Mathew Goggin; 269 (-11); \$99,000; Two strokes over Alistair Presnell and Darron Stiles
- Mar. 3-6 Pacific Rubiales Bogotá Open; Bogotá CC; Bogotá, Colombia; \$600,000; \*Brenden Pappas; 133 (-9); \$108,000; One stroke over Matt Every.
- Mar. 24-27 Chitimacha Louisiana Open; Le Triomphe CC; Broussard, La; \$500,000; Brett Wetterich; 271 (-13); \$90,000; One stroke over Andres Echavamia.
- Apr. 14-17 Fresh Express Classic at TPC Stonebrae; TPC Stonebrae; Hayward, Calif; \$600,000; Daniel Chopra; 198 (-12); \$108,000; One stroke over Russell Knox and Luke List.
- Apr. 28-May1 South Georgia Classic; Kinderlou Forest GC; Valdosta, Ga.; \$625,000; Ted Potter, Jr.; 272 (-16); \$112,500; Three strokes over Mathew Goggin.
- May 5-8 Stadion Classic at UGA; University of Georgia GC; Athens, Ga; \$550,000; Russell Henley (a); 272 (-12); Two strokes over Troy Kelly.
- May 19-22 BMW Charity Pro-Am; Thomblade Club/Bright's Creek GC/Carolina CC; Greenville, S.C.; \$600,000; Garth Mulroy; 268 (-18); \$108,000; Defeated Sung Kang with par on the first extra
  hole.
- June 2-5 Melwood Prince George's County Open; University of Maryland GC; College Park, Md; \$600,000; Steve Wheatcroft; 255 (-29); \$108,000; Twelve strokes over Ryan Armour and Jon Mills
- June 9-12 The Rex Hospital Open; TPC Wakefield Plantation; Raleigh, N.C.; \$550,000; Kyle Thompson; 270 (-14); \$99,000; One stroke over Scott Brown, Troy Kelly and Martin Flores.
- June 16-19 Preferred Health Systems Wichita Open; Crestview CC; Wichita, Kan; \$600,000; Mathew Goggin; 266 (-18); \$108,000: One stroke over Kyle Thompson.
- June 23-26 Mexico Open; El Bosque GC; Leon, Guanajuato, Mexico; \$700,000; Erik Compton; 217 (-17); \$126,000; Two strokes over Richard H. Lee.
- July 14-17 Chiquita Classic; TPC River's Bend; Maineville, Ohio; \$550,000; Russell Knox; 263 (-25); \$99,000; Three strokes over Billy Hurley III.
- July 21-24 Nationwide Children's Hospital Invitational; Ohio State University GC (Scarlet Course); Columbus, Ohio: \$800,000; Harris English (a); 270 (-14); One stroke over John Peterson (a) and Kyle Reifers.
- July 28-31 Utah Championship; Willow Creek CC: Sandy, Utah; \$550,000; J.J. Killeen; 262 (-22);\$99,000; Four strokes over Jeff Gove.
- Aug. 4-7 Cox Classic; Champions Run; Omaha, Neb; \$725,000; J.J. Killeen; 262 (-22); \$130,500; One stroke over Jonas Blixt, Gary Christian, Ken Duke and Danny Lee.
- Aug. 11-14 Price Cutter Charity Championship; Highland Springs CC; Springfield, Mo; \$625,000; Steve Friesen; 262 (-26); \$112,500; Five strokes over Gavin Coles.
- Aug. 18-21 Midwest Classic; Nicklaus GC at LionsGate; Overland Park, Kan; \$550,000; James Nitties; 258 (-26); \$99,000; Five strokes over Jonas Blixt and Nick Flanagan.
- Aug. 25-28 News Sentinel Open; Fox Den CC; Knoxville, Tenn; \$500,000; Kirk Triplett; 267 (-21); \$90,000; Two strokes over Marco Dawson.
- Sept. 1-4 Mylan Classic; Southpointe GC; Canonsburgy, Pa; \$600,000; Gary Christian; 267 (-17); \$108,000; One stroke over John Mallinger.
- Sept. 15-18 Albertsons Boise Open; Hillcrest CC; Boise, Idaho \$725,000: Jason Kokrak: 266 (-18); \$130,500; Two strokes over John Mallinger.
- Sept. 22-25 Soboba Golf Classic; The CC at Soboba Springs; San Jacinto, Calif; \$750,000; Ted Potter, Jr.; 270 (-14); \$135,000; Defeated Andres Gonzales and Miguel Carballo with a birdie on the second playoff hole.
- Sept. 29-Oct. 2 WNB Golf Classic; Midland CC; Midland, Texas; \$525,000; Danny Lee; 270 (-18); \$94,500; Defeated Harris English with a par on the first playoff hole.
- Oct. 6-9 Children's Hospital Classic; Black Creek Club; Chattanooga, Tenn; \$500,000; Miguel Carballo; 264 (-20); \$90,000; Two strokes over Brice Gamett.
- Oct. 13-16 Miccosukee Championship: Miccosukee G&CC; Miami, Fla; \$600,000; Jason Kokrak; 264 (-20); \$108,000; Seven strokes over MarkAnderson.
- Oct. 20-23 Winn-Dixie Jacksonville Open; TPC Sawgrass (Dye's Valley Course); Ponte Vedra Beach, Fla; \$600,000; Gavin Coles; 274 (-6); \$108,000; One stroke over Jonas Blixt.
- Oct. 27-30 Nationwide Tour Championship at Daniel Island; Daniel Island Club; Charleston, S.C.; \$1,000,000; Ken Duke; 278 (-10); \$180,000; Two strokes over Scott Brown.

### 2012 27 Events

- Feb. 16-19 Pacific Rubiales Colombia Championship; Bogota CC; Bogota, Colombia; \$600,000; Skip Kendall; 274 (-10); \$108,000; One stroke over Andres Gonzales and Andrew Soboda.
- March 1-4 Panama Claro Championship; Panama GC; Panama City, Panama; \$550,000; Edward Loar; 276 (-4); \$99,000; One stroke over Ryan Armour, Luke List, Cameron Percy and Brian Smock
- March 8-11 Chile Classic; Prince of Wales CC; Santiago, Chile; \$600,000; Paul Haley II; 266 (-22); \$108,000; Three strokes over Joseph Bramlett.
- March 19-25 Chitimacha Louisiana Open; Le Triomphe CC; Broussard, La; \$500,000; Casey Wittenberg; 260 (-24); \$90,000; Eight strokes over Fabian Gomez, Chris Riley and Paul Claxton

- April 2-8 Soboba Golf Classic; The CC at Soboba Springs; San Jacinto, Calif; \$750,000; Andres Gonzales; 276 (-8); \$135,000; Two strokes over Andrew Svoboda.
- April 9-15 TPC Stonebrae Championship; TPC Stonebrae; Hayward, Calif; \$600,000; Alex Aragon; 270 (-10); \$108,000; One stroke over Paul Haley II, Matt Harmon and Duffy Waldorf.
- April 23-29 South Georgia Classic; Kinderlou Forest GC; Valdosta, Ga; \$625,000: Luke List: 272 (-16); \$112,500; Two strokes over Brian Stuard.
- April 30 May 6 Stadion Classic at UGA; University of Georgia GC; Athens GA: \$550,000; Hudson Swafford 267 (-9); \$99,000, One stroke over Luke List and Lee Janzen.
- May 14-20 BMW Charity Pro-Am; Thronblade Club/Greenville CC/Carolina CC; Greenville, S.C.; \$600,000; Nick Flanagan; 271 (-15); \$108,000; Defeated Cameron Percy with par on the third extra hole.
- May 28 June 3 The Rex Hospital Open; TPC Wakefield Plantation; Raleigh, N.C.; \$550,000; James Hahn; 271 (-13); \$99,000, Defeated Scott Parel with birdie on the second extra hole.
- June 4 10 Mexico Open; El Bosque CC; Leon, Guanajuato, Mexico; \$625,000; Lee Williams; 274 (-14); \$112,500; One stroke over Paul Haley II.
- June 18-24 Preferred Health Systems Wichita Open; Crestview CC, Wichita, Kan; \$600,000; Casey Wittenberg; 266 (-18); \$108,000; Two strokes over Justin Hicks and Jim Herman.
- June 25 July 1 United Leasing Championship; Victoria National GC, Newburgh, Ind; \$550,000; Peter Tomasulo; 277 (-11); \$99,000; Defeated David Lingmerth with par on fourth extra hole.
- July 9-15 Utah Championship; WIllow Creek CC; Sandy, Utah; \$550,000; Doug Labelle II; 269 (-15); \$99,000; One stroke over Scott Gutschewski, James Hahn, Michael Putnam and Sam Saunders
- July 23-29 Nationwide Children's Hospital Invitational; Ohio State University GC (Scarlet Course); Columbus, Ohio: \$800,000; Ben Kohles; 272 (-12); \$144,000; Defeated Luke Guthrie with birdie on the first extra hole.
- July 30 Aug. 5 Cox Classic; Champions Run; Omaha, Neb; \$650,000; Ben Kohles; 260 (-24); \$117,000; Three strokes over Dawie van der Walt.
- Aug. 6-12 Price Outter Charity Championship; Highland Springs CC; Springfield, Mo; \$625,000; Chris Wilson 267 (-21); \$112,500; Defeated Scott Harrington with birdie on the first extra hole.
- Aug. 13-19 Midwest Classic; Nicklaus GC at LionsGate; Overland Park, Kan; \$550,000; Shawn Stefani 267 (-17); \$99,000; Two strokes over Luke List and Russell Henley.
- Aug. 20-26; News Sentinel Open; Fox Den CC; Farragut, Tenn; \$500,000; Darron Stiles; 266 (-18); \$90,000; One stroke over Scott Gardiner, D.J. Brigman and Nicholas Thompson.
- Aug. 27 September 2; Mylan Classic; Southpointe GC; Canonsburg, Pa; \$600,000; Robert Streb; 266 (-18); \$108,000; Four strokes over Brad Fritsch, Cliff Kresge and Matt Weibring.
- Sept. 10-16; Albertsons Boise Open; Hillcrest CC; Boise, Idaho; \$725,000; Luke Guthrie 262 (-22); \$130,500; Four strokes over Scott Gardiner, Richard H. Lee, Michael Putnam and Steve Wheatcroft
- Sept. 17-24; WNB Golf Classic; Midland CC; Midland, Texas; \$500,00; Luke Guthrie 271 (-17); \$99,000; One stroke over Danny Lee and Cameron Percy.
- Sept. 24-30; Chiquita Classic; The Club at Longview, Weddington, N.C.; \$500,000; Russell Henley 266 (-22); \$99,000; Defeated Patrick Cantlay and Morgan Hoffmann with a par on the first extra hole
- Oct. 1-7; Neediest Kids Championship; TPC Potomac at Avenel Farm; Potomac, Md; \$600,000; David Lingmerth 272 (-8); \$108,000; One stroke over Casey Wittenberg.
- Oct. 8-14; Miccosukee Championship; Miccosukee G&CC; Miami, Fla; \$600,000; Shawn Stefani 269 (-15); \$108,000; Five strokes over Alistair Presnell.
- Oct. 15-21 Wnn-Dixie Jacksonville Open; TPC Sawgrass/Dye's Valley Course; Ponte Vedra Beach, Fla.; \$600,000; Russell Henley 270 (-10); \$108,000; Defeated B.J. Staten with a par on the first extra hole.
- October 22-28 Web.com Tour Championship; TPC Craig Ranch; McKinney, Texas; \$1,000,000; Justin Bolli 268 (-16); \$180,000; Two strokes over James Hahn.

<sup>\* =</sup> Unofficial Win

# Brad Adamonis (AD-uh-moan-us)



EXEMPT STATUS: Conditionally Exempt: Web.com Tour - Past FAMILY: Wife, Stacey; Grace Olivia (9/9/05), Nicholas Christian

Champion / 2004-2009

HEIGHT: 6-2 WEIGHT: 215

BIRTHDATE: January 16, 1973

BIRTHPLACE: Cumberland, Rhode Island

RESIDENCE: Hallandale, Florida

(5/24/07)

SPECIAL INTERESTS: Spending time with family, all sports, beach **EDUCATION:** Miami (Ohio) University (1996, Sports Management)

TURNED PRO: 1996 JOINED TOUR: 2002

# **WEB.COM TOUR VICTORIES (1):**

2007 WNB Golf Classic

### **BEST 2012 WEB.COM TOUR FINISHES:**

T16-The Rex Hospital Open.

### 2012 HIGHLIGHTS:

Made the cut in 14 of 26 starts, but did not have a top-10 finish. Best week was a T16 at The Rex

Hospital Open. Also had a T19 performance at the Panama Claro Championship.

### **PERSONAL:**

Grandfather and father introduced him to golf. Father, Dave, who died from cancer in 2009, was the golf coach at Johnson and Wales University in North Miami, Fla., leading the team to the 2005 NAIA national championship. Brother, Dave, oversees the United States Challenge Cup of the Junior Golf Organization (uschallengecup.org). Lists his parents as his heroes.

### **PLAYER STATISTICS:**

Driving Distance	295.5	(53)
Driving Accuracy Percentage	61.39%	(105)
Greens in Regulation Percentage	68.01%	(68)
Putting Average	1.791	(72)

### MISC STATISTICS:

LARGEST WEB.COM TOUR PAYCHECK \$85,500-2007 WNB Golf Classic/1

# **WEB.COM TOUR CAREER SUMMARY**

Year	Events Played	Cuts Made	1st	2nd	3rd	Top 10	Top 25	Earnings	Money Rank
2012	26	14					3	46,963	110
2011	23	11					2	39,724	106
2010	15	5						10,752	176
2007	26	15	1			2	7	169,146	33
2006	28	12			1	3	3	81,599	71
2005	1	1						3,531	252
2004	28	11				1	1	34,097	113
2003	9	7					1	14,286	173
2002	26	11					4	33,181	107
1999	5								
Total	187	87	1		1	6	21	433,279	205

Year	Events Played	Cuts Made	1st	2nd	3rd	Top 10	Top 25	FedExCup Pts	FedExCup Rank	Earnings	Money Rank
2011	1										
2010	4	1						999	999	12,060	
2009	25	11				1	2	157	157	333,971	163
2008	29	14		1		3	4	121	121	862,413	124
2007	2										
2005	2										
2004	1	1								9,713	
2003	1										
2002	1										
Total	67	27		1		4	6			1,218,156	

# Steven Alker



EXEMPT STATUS: Conditionally Exempt: Web.com Tour - Past FAMILY: Wife, Tanya; Ben (6/23/04), Skye Ailena Marie (7/7/06)

Champion / 2004-2009

HEIGHT: 5-11 WEIGHT: 150

BIRTHDATE: July 28, 1971

TURNED PRO: 1995 BIRTHPLACE: Hamilton, New Zealand JOINED TOUR: 2002 RESIDENCE: Gillingham, England; Fountain Hills, Arizona

### **WEB.COM TOUR VICTORIES (2):**

2002 Louisiana Open. 2009 HSBC New Zealand PGA Championship Pres'd by Christchurch

### **BEST 2012 WEB.COM TOUR FINISHES:**

T4-Chile Classic Presented by Pacific Rubiales.

### **INTERNATIONAL VICTORIES:**

(6): 1995 Fiji Open. 1996 Tahiti Open, Queensland Open [Aus]. 1997 South Australian Open [Aus]. 2000 McDonald's PEI Challenge [Can], Bayer Championship [Can].

### 2012 HIGHLIGHTS:

Made the cut in eight of 22 starts on Tour. Finished T4 at the inaugural Chile Classic, thanks to bogeyfree rounds three of the four days. Wound up six strokes back of winner Paul Haley II...Final-round 64 at the Stadion Classic at UGA moved him up in the standings to a T16 finish.

### PERSONAL:

Non-golf related jobs include working as a petroleum engineer and a carpet cleaner...Lists John Griffin and Paul Parlane as instructors he's worked with...Biggest thrill in golf has been representing New Zealand as both an amateur and a professional along with winning the 2009 New Zealand PGA Championship in Christchurch. Biggest thrill outside of golf is the birth of his children...Never travels without his ice pack and heat rack...Favorite courses he's played are St. Andrews and Harbour Town GL and would like to play Augusta National one day. Favorite college team is Arizona State and pro team is the Arizona Cardinals. Robin Williams is his favorite entertainer and "Old School" is his favorite movie. Favorite TV show is "Two and a Half Men" and favorite magazine is Men's Journal. Roger Federer is his favorite athlete to watch. New Zealand lamb is his favorite food. New York and Stockholm are favorite cities to visit and Queenstown, New Zealand, is his favorite vacation spot...Superstitions include never using a ball with the No. 5 on it...Would have Jack Nicklaus, David Feherty and Peter Jacobsen round out his dream foursome...Bucket list includes visiting Venice and Paris with his wife...Suffered with reactive arthritis from 1999-2002...Supports The First Tee programs and Breast Cancer Awareness.

SPECIAL INTERESTS: Golf course architecture, all sports, movies,

**EDUCATION:** New Zealand education, college, 7th form

home improvement

### **PLAYER STATISTICS:**

Driving Distance	275.5	(136)
Driving Accuracy Percentage	75.98%	(2)
Greens in Regulation Percentage	67.82%	(71)
Putting Average	1.819	(121)

### **MISC STATISTICS:**

### LARGEST WEB.COM TOUR PAYCHECK

\$113,684-2009 HSBC New Zealand PGA Championship Pres'd by Christchurch/1

# **WEB.COM TOUR CAREER SUMMARY**

Year	Events Played	Cuts Made	1st	2nd	3rd	Top 10	Top 25	Earnings	Money Rank
2012	22	8				1	3	53,149	102
2011	13	3					1	16,904	153
2010	21								
2009	19	5	1			1	3	132,602	48
2008	1								
2007	1	1						1,295	336
2006	25	12			1	1	1	62,070	86
2005	22	16				1	4	60,654	81
2004	22	18				3	7	101,331	60
2002	24	17	1	2		5	10	247,008	4
2001	3	2						4,080	211
1996	1								
Total	174	82	2	2	1	12	29	679,092	102

Year	Events Played	Cuts Made	1st	2nd	3rd	Top 10	Top 25	FedExCup Pts	FedExCup Rank	Earnings	Money Rank
2012	1	1					1			79,277	
2007	1										
2005	1										
2003	30	13					3			261,359	163
2001	1	1								8,550	
2000	2	1								8,160	
1998	1										
Total	38	16					4			357,346	

# Steve Allan



**EXEMPT STATUS:** Conditionally Exempt: 21st qualifier from Quali-

fying Tournament, Money List 61-100

HEIGHT: 5-11 WEIGHT: 180

BIRTHDATE: October 18, 1973 BIRTHPLACE: Melbourne, Australia RESIDENCE: Melbourne, Australia

**FAMILY:** Wife, Bridget; Liam (10/23/06), Joey (5/22/08)

SPECIAL INTERESTS: Photography, course design

TURNED PRO: 1996 Q-SCHOOL: 2000, 2006 Web.com Tour Alumnus JOINED TOUR: 2003

### **WEB.COM TOUR BEST FINISHES:**

T3-2003 Chitimacha Louisiana Open

### **BEST 2012 WEB.COM TOUR FINISHES:**

T13-Cox Classic Presented by Lexus of Omaha. T13-Miccosukee Championship.

### **INTERNATIONAL VICTORIES:**

(2): 1998 German Open. 2002 Holden Australian Open.

### 2012 HIGHLIGHTS:

Among the top 25 in five events over 24 starts on the Web.com Tour, highlighted by T13 at both the Cox Classic and the Miccosukee Championship...Had a rare double eagle during the first round of the United Leasing Championship. Used a 5-iron from 219 yards to make a two at the par-5 15th hole. Shot a 1-under 71 and wound up T41 for the week...Late in the season, played in the Emirates Australian Open and finished T28.

### **PERSONAL:**

Communicates long distance with his coach, Dale Lynch, by e-mailing videos of his swing to Australia | \$30,000-2006 LaSalle Bank Open/5

for assessment once a week. Parents emigrated from Edinburgh, Scotland, to Australia in 1970.

### **PLAYER STATISTICS:**

Driving Distance	297.3	(43)
Driving Accuracy Percentage	59.34%	(115)
Greens in Regulation Percentage	67.46%	(80)
Putting Average	1.795	(80)

### MISC STATISTICS:

LARGEST WEB.COM TOUR PAYCHECK

### **WEB.COM TOUR CAREER SUMMARY**

Year	Events Played	Cuts Made	1st	2nd	3rd	Top 10	Top 25	Earnings	Money Rank
2012	24	12					5	59,235	95
2010	3	1				1	1	16,100	
2009	8	3					2	24,389	149
2008	3	2						6,589	206
2007	1	1					1	10,286	208
2006	25	17				3	9	125,203	46
2003	5	3			1	1	2	32,336	113
Total	69	39			1	5	20	274,137	331

### **PGA TOUR CAREER SUMMARY**

Year	Events Played	Cuts Made	1st	2nd	3rd	Top 10	Top 25	FedExCup Pts	FedExCup Rank	Earnings	Money Rank
2011	1	1								13,380	
2010	2	1					1			42,000	
2009	17	1						243	243	13,671	247
2008	21	9			1	4	5	199	199	743,970	139
2007	18	13				1	5	121	121	568,059	141
2005	32	18				1	3			418,428	158
2004	33	18		1		1	5			648,480	121
2003	18	8		1		2	4			616,325	105
2002	30	16					5			359,655	149
2001	31	12					1			156,686	185
1999	2	2								26,343	247
1998	1										
1996A	1										
Total	207	99		2	1	9	29			3,606,997	

# **AUSTRALIAN TOUR 2012 SUMMARY**

Year	Played	Made	1st	Earnings	Money Rank
2012	2	1		7,932	138

# **Jason Allred**



EXEMPT STATUS: Conditionally Exempt: 23rd qualifier from Quali-

fying Tournament, Money List 61-100

HEIGHT: 6-2 WEIGHT: 180

BIRTHDATE: April 6, 1980 BIRTHPLACE: Ashland, Oregon RESIDENCE: Scottsdale, Arizona

**FAMILY:** Wife, Kimberly; Annie (12/12/2008), Zane (12/19/2010)

SPECIAL INTERESTS: Christian faith, rafting, fishing, backpacking,

spending time with family

EDUCATION: Pepperdine University (2002, Speech Communica-

tions)

TURNED PRO: 2002 Q-SCHOOL: 2004

JOINED TOUR: 2006

# **WEB.COM TOUR BEST FINISHES:**

3-2006 National Mining Association Pete Dye Classic. 3-2006 Albertsons Boise Open Pres'd by First

Health

### **BEST 2012 WEB.COM TOUR FINISHES:**

T12-Mylan Classic.

### 2012 HIGHLIGHTS:

Was among the top 15 in four of his 25 Web.com Tour starts, highlighted by a T12 at the Mylan Classic. Shot 65 in the third round and found himself just two strokes off the lead after 54 holes, before an even-par 71 on Sunday dropped him back...Started the season with a T13 at the Pacific Rubiales Colombia Championship...Was the first-round leader at the Miccosukee Championship after posting a 7-under 64 Thursday. Eventually finished T57 in the event.

### **PERSONAL:**

Attended Ashland High School in Oregon...Both brothers were national whitewater rafting champions...Worked as a whitewater raft guide after college...Golf instructors include Mike Bender, Pia Nilsson and Lynn Marriott...Biggist thrills in golf include winning the 1997 U.S. Junior and competing in the British Open and U.S. Open...Biggest thrill outside of golf is the birth of son and daughter...Favorite golf courses he's played include Royal County Down (Ireland), Pebble Beach and St. Andrews...Course he would most like to play but never has is Augusta National...Never travels without a good book, computer and the Bible...Only real superstition is that he uses the same coin to mark the ball...Currently drives a Honda Accord...Favorite websites include pgatour.com, espn.com, southwest.com and priceline.com...Favorite college teams are the Pepperdine Waves and the Oregon Ducks...Favorite TV show is "Jeopardy!"...Favorite movie is "Chariots of Fire" and "Courageous."...Favorite food is pasta, pizza and barbecue...Favorite cities to visit are Carmel, Calif., and Greenville, S.C...Favorite gadget is his iPhone...Oldest club in his bag is a 3-wood (six years)...Is extremely scared of heights...Bucket list includes taking a mission trip with his kids, adopting a child and winning on the PGA TOUR...Charities he supports include Compassion International (third world child sponsorship program), Young Life (Christian Youth Ministry) and College Golf Fellowship.

### **PLAYER STATISTICS:**

Driving Distance	300.2	(32)
Driving Accuracy Percentage	59.15%	(116)
Greens in Regulation Percentage	64.99%	(112)
Putting Average	1.790	(70)

### **MISC STATISTICS:**

### LARGEST WEB.COM TOUR PAYCHECK

\$44,200-2006 Albertsons Boise Open Pres'd by First Health/3

# **WEB.COM TOUR CAREER SUMMARY** A...

F....

Year	Events Played	Cuts Made	1st	2nd	3rd	Top 10	Top 25	Earnings	Money Rank
2012	25	12					6	70,367	81
2011	2	1					1	6,694	194
2010	3								
2009	1	1						3,375	253
2008	5	2						5,938	215
2007	29	13				3	5	81,071	74
2006	23	12			2	3	6	147,540	38
2005	1	1						1,104	365
2004	2	1						1,406	350
2003	1								
1998A	1								
Total	93	43			2	6	18	317,495	276

Year	Events Played	Cuts Made	1st	2nd	3rd	Top 10	Top 25	FedExCup Pts	FedExCup Rank	Earnings	Money Rank
2010	1	1								23,385	
2008	23	7						220	220	100,596	221
2006	2	1					1			52,500	
2005	29	8					1			176,436	204
2003	2										
Total	57	17					2			352,918	

# **Chris Anderson**



EXEMPT STATUS: Conditionally Exempt: Web.com Tour - Past FAMILY: Wife, Jennifer; Madeline Grace (9/22/99), Molly Christine

Champion / 2004-2009

HEIGHT: 5-9 WEIGHT: 165

BIRTHDATE: December 11, 1970 BIRTHPLACE: West Covina, California RESIDENCE: Windermere, Florida

(11/25/03), Jack Christopher (2/2/05)

SPECIAL INTERESTS: Hockey, poker, fishing, reading, movies

EDUCATION: Mount San Antonio College

TURNED PRO: 1992 Q-SCHOOL: 2002 Web.com Tour Alumnus

# **WEB.COM TOUR VICTORIES (1):**

2004 SAS Carolina Classic

# 2012 HIGHLIGHTS:

Has made only one start on the Web.com Tour in the past three years and none on the PGA TOUR.

### **PERSONAL:**

After two years of college, left school to work at family-owned Industry Lift, Inc., a forklift company his grandfather founded more than 40 years ago. After working there for a year, he realized his heart was not in the business and his father convinced him to pursue a career as a professional golfer. He continued to work there in mornings and practice in afternoons when money was tight...Member of high school wrestling and football team.

# MISC STATISTICS:

LARGEST WEB.COM TOUR PAYCHECK \$108,000-2008 Nationwide Tour Players Cup/2

### **WEB.COM TOUR CAREER SUMMARY**

Year	Events Played	Cuts Made	1st	2nd	3rd	Top 10	Top 25	Earnings	Money Rank
2010	1								
2009	23	8			1	3	4	88,370	69
2008	24	11		1		2	2	152,263	43
2007	25	19					3	56,423	98
2006	24	8				2	2	34,962	127
2005	1	1					1	5,825	209
2004	25	17	1	1		3	8	203,794	18
2003	1	1						1,473	320
2002	2	1					1	5,910	209
1998	28	14				1	6	23,824	84
Total	154	80	1	2	1	11	27	572,843	132

Year	Events Played	Cuts Made	1st	2nd	3rd	Top 10	Top 25	FedExCup Pts	FedExCup Rank	Earnings	Money Rank
2005	25	9				1	3			270,347	181
2003	31	16				1	2			342,028	152
2001	1										
Total	57	25				2	5			612,375	

# Mark Anderson



EXEMPT STATUS: Fully Exempt: # Nearest 50 - 9th Web.com Tour SPECIAL INTERESTS: Fishing, hunting, boating, running, anything

qualifier at 2012 PGA TOUR Qualifying Tournament

HEIGHT: 6-1 WEIGHT: 180

BIRTHDATE: February 14, 1986 BIRTHPLACE: Annapolis, Maryland RESIDENCE: Beaufort, South Carolina

FAMILY: Wife, Meredith

outdoors

EDUCATION: University of South Carolina (2008, Business Man-

agement)

TURNED PRO: 2009

Web.com Tour Graduate (2011)

JOINED TOUR: 2010

# **WEB.COM TOUR BEST FINISHES:**

2-2011 Miccosukee Championship

### **BEST 2012 WEB.COM TOUR FINISHES:**

T38-Chiquita Classic.

### 2012 HIGHLIGHTS:

Failed to crack the top 200 in the FedExCup standings on the PGA TOUR, finishing the season with 13 made cuts in 25 starts. Started strong, making the cut in eight of his first nine starts but finished the regular season by missing the cut in 10 of his last 12 starts. Finished T9 at the Children's Miracle Network Hospitals Classic for his then-best finish of the season. Only other top-25 finishes came at the RBC Heritage (T13) and Mayakoba Golf Classic (T16). Made two cuts in two starts on the Web.com Tour. Tied for 32nd at the PGA TOUR Qualifying

Tournament after stumbling with a double bogey on his final hole at PGA West Stadium Course. After a double bogey on his ninth hole, he rebounded with four birdies on the back nine, including one at No. 17 to reach 17-under par, which turned out to be the number he needed.

### PERSONAL:

Began playing with a plastic club at age 4. Cites winning the 2009 NEC Master of Amateurs Championship in Melbourne, Australia and getting PGA TOUR card at Nationwide Tour Championship as his biggest thrills in golf. Favorite golf courses are Secession Golf Club, Southern Hills and Snee Farm. Course he'd most like to play is the Old Course at St. Andrews and Cypress...Never travels without a good book...Lists his favorite professional team as the Carolina Panthers and Baltimore Orioles...Superstitions include if playing well, keeping the same nightly routine...Favorite TV shows are "Entourage" and "SportsCenter," and favorite movie is "Gladiator." Says his favorite book is Pillars of the Earth. Other favorites include seafood and vacationing in Australia...Dream foursome is Jessica Biel, Jessica Alba and Halle Berry. Among the items on his bucket list are skydiving learning to play the guitar...His brother Ben is a member of the U.S. Coast Guard...Non-golf related jobs held include working part time for a local attorney... Typically carries chicken tenders in his golf bag for a snack... Twitter account name is @mark andersonsc...Motto is "Finish strong."

### **PLAYER STATISTICS:**

Driving Distance	289.5	(N/A)
Driving Accuracy Percentage	53.57%	(N/A)
Greens in Regulation Percentage	76.39%	(N/A)
Putting Average	1.745	(N/A)

### MISC STATISTICS:

LARGEST WEB.COM TOUR PAYCHECK \$64,800-2011 Miccosukee Championship/2

### **WEB.COM TOUR CAREER SUMMARY**

Year	Events Played	Cuts Made	1st	2nd	3rd	Top 10	Top 25	Earnings	Money Rank
2012	2	2						4,166	214
2011	25	15		1		4	7	188,550	22
2010	26	17				3	8	116,183	60
Total	54	35		1		7	15	311,209	284

Year	Events Played	Cuts Made	1st	2nd	3rd	Top 10	Top 25	FedExCup Pts	FedExCup Rank	Earnings	Money Rank
2012	25	13				1	3	164	164	441,019	155
2011	1										
2010	1	1								10,203	
2009A	1										
Total	29	15				1	3			464,046	

# **Alex Aragon**



**EXEMPT STATUS:** Fully Exempt: 2012 Tournament Winner

**HEIGHT:** 6-0 **WEIGHT:** 185

BIRTHDATE: March 11, 1979

BIRTHPLACE: Mexico City, Mexico

RESIDENCE: San Diego, California

FAMILY: Single

SPECIAL INTERESTS: All sports, movies, reading

EDUCATION: Stanford University (2001, Industrial Engineering)

TURNED PRO: 2001
Q-SCHOOL: 2005
JOINED TOUR: 2009

### **WEB.COM TOUR VICTORIES (1):**

2012 TPC Stonebrae Championship

### **BEST 2012 WEB.COM TOUR FINISHES:**

1-TPC Stonebrae Championship.

### 2012 HIGHLIGHTS:

Made the cut in 11 of 27 starts and wound up No. 33 on the money list, thanks mainly to a pair of early top-five finishes. Was one of four players to play in all scheduled tournaments...Earned his first career win with a come-from-behind victory at the weather-delayed TPC Stonebrae Championship. Fired a 4-under 66 in the final round to finish at 10-under 270, one better than Matt Harmon, Duffy Waldorf and Paul Haley. Survived a crazy week in Northern California, which saw the tournament delayed by fog and

rain three of the four days. He also locked his keys in his car early Thursday morning on the way to the course and then left his wallet at a gas station Friday, but when he returned to retrieve it it was gone. Says he played "smart golf" Sunday as third-round leader Tyrone Van Aswegen faltered, and none of the nearest challengers were able to make a move. Hit 14 of 18 greens on the last day and finished the week No. 2 in Total Putts. Victory was worth \$108,000 and moved him to No. 4 on the money list at the time...Was T4 at the inaugural Chile Classic. Failed to muster a charge on the final day and wound up six strokes back of winner Paul Haley II...Had only one other top-25 finish, a T12 at the Price Cutter Charity Championship in mid-August.

### PERSONAL:

His younger sister also attended Stanford University. Got his start in golf from his father, Enrique, who "loves golf more than anyone loves

golf in the world." Attended Torrey Pines (Calif.) High School...Never travels without his neck pillow...Currently drives a Ford Explorer...Favorite Website is espn.com. Favorite college team is the Stanford Cardinal. Favorite pro team is his fantasy team. Favorite movies are "The Princess Bride," "Tombstone," and "Get Him to the Greek." Favorite city to visit is Las Vegas. Favorite gadget is his iPhone. Favorite app is ESPN Radio...Oldest club in his bag is a 3-wood (six years).

### **PLAYER STATISTICS:**

Driving Distance	300.6	(30)
Driving Accuracy Percentage	56.82%	(128)
Greens in Regulation Percentage	65.93%	(103)
Putting Average	1.806	(101)

### **MISC STATISTICS:**

LARGEST WEB.COM TOUR PAYCHECK \$108,000-2012 TPC Stonebrae Championship/1

### WEB.COM TOUR CAREER SUMMARY

Year	Events Played	Cuts Made	1st	2nd	3rd	Top 10	Top 25	Earnings	Money Rank
2012	27	11	1			2	3	161,544	33
2010	1	1						4,500	222
2009	16	6					2	21,800	157
2007	1								
2006	1								
2005	11	3						5,642	212
2004	1								
2002	3								
2001	1								
Total	63	21	1			2	5	193,487	449

Year	Events Played	Cuts Made	1st	2nd	3rd	Top 10	Top 25	FedExCup Pts	FedExCup Rank	Earnings	Money Rank
2012	1	1								10,725	
2011	2	1								5,760	
2009	2										
2008	2										
2007	1										
2006	26	6								94,504	219
Total	34	8								110,989	

# **Connor Arendell**



**EXEMPT STATUS:** Conditionally Exempt: 32nd qualifier from Quali-

fying Tournament, Money List 61-100

**HEIGHT:** 5-10 **WEIGHT:** 185

BIRTHDATE: March 30, 1990

BIRTHPLACE: Cape Coral, Florida

da **JOINED TOUR:** 2013 starts on the eGolf Tour, finishing T7 at The Chamlets t

NGA Hooters Tour and was T8 at the Kandy Waters Memorial Classic.

WEB.COM TOUR BEST FINISHES:

T41-2012 The Rex Hospital Open

**BEST 2012 WEB.COM TOUR FINISHES:** 

T41-The Rex Hospital Open.

2012 HIGHLIGHTS:

Open-qualified for The Rex Hospital Open and finished T41 in his debut on the circuit...Earned conditional status for 2013 season after placing T118 at the PGA TOUR Qualifying Tournament...Made two

### **PERSONAL:**

Favorite golf memory was making the middle school golf team without having played much golf...Says he would work as a mechanic on high-end cars if he were not a professional golfer...Favorite sports teams as a kid were the Boston Red Sox and Green Bay Packers...Never travels without anxiety pills for flying...Favorite food is pizza and ribs...Favorite ath-

pionship at St. James Plantation and T10 at the Pal-

metto Hall Championship...Played five events on the

letes to watch are Michael Jordan and Floyd Mayweather...Not many people know he has a large tattoo of his last name across his back.

### **PLAYER STATISTICS:**

RESIDENCE: Orlando, Florida

SPECIAL INTERESTS: Jet skiing, playing pool

**EDUCATION:** University of Central Florida

FAMILY: Single

TURNED PRO: 2011

Driving Distance	276.5	(N/A)
Driving Accuracy Percentage	76.79%	(N/A)
Greens in Regulation Percentage	68.06%	(N/A)
Putting Average	1.816	(N/A)

### **MISC STATISTICS:**

**LARGEST WEB.COM TOUR PAYCHECK \$2,321**–2012 The Rex Hospital Open/T41

### **WEB.COM TOUR CAREER SUMMARY**

Year	Events Played	Cuts Made	1st	2nd	3rd	Top 10	Top 25	Earnings	Money Rank
2012	1	1						2,321	239
Total	1	1						2,321	

# Arjun Atwal (AR-jin AT-wall)



EXEMPT STATUS: Conditionally Exempt: 167th on 2012 PGA FAMILY: Wife, Ritika; Krishen (5/14/04), Shiva (12/10/07)

**TOUR Money List** 

HEIGHT: 6-1 WEIGHT: 185

BIRTHDATE: March 20, 1973 BIRTHPLACE: Asansol, India

RESIDENCE: Windermere, Florida

EDUCATION: Nassau Community College (Liberal Arts)

TURNED PRO: 1995 Q-SCHOOL: 2003

Web.com Tour Graduate (2008)

JOINED TOUR: 2007

#### **WEB.COM TOUR VICTORIES (1):**

2008 Chattanooga Classic Presented by Black Creek

# **INTERNATIONAL VICTORIES:**

(9): 1995 DCM Open [Asia]. 1997 Classic Southern India Open. 1999 Wills Indian Open [Asia]. 2000 Hero Honda Masters [Asia], Star Alliance Open [Asia]. 2002 Carlsberg Malaysian Open [Eur]. 2003 Hero Honda Masters [Asia], Caltex Singapore Masters [Eur]. 2008 Maybank Malaysian Open [Eur].

#### **NATIONAL TEAMS:**

World Cup (1), 2005.

# 2012 HIGHLIGHTS:

Failed to make the FedExCup Playoffs for the fourth time in five years. Missed the cut in 11 of his first 13 starts but rebounded by making the cut in 10 of his last 11 starts...Recorded his first top-10 finish of the season, at The McGladrey Classic (T10), topping his previous-best finish of the year at the FedEx St. Jude Classic (T19). Rounds of 67-63 led to a onestroke lead through two rounds in Sea Island, with the 7-under 63 the second-best round of his career. Closed with rounds of 69-71 to finish six strokes behind Tommy Gainey.

#### PERSONAL:

Lists Greg Norman, Arnold Palmer and Jack Nicklaus as heroes in golf...Started playing golf at Royal Calcutta after being encouraged to take up the game by his father, Bindi, at age 14. Went to high school in America to study liberal arts for two years.

#### MISC STATISTICS:

# LARGEST WEB.COM TOUR PAYCHECK

\$90,000-2008 Chattanooga Classic Presented by Black Creek/1

#### **WEB.COM TOUR CAREER SUMMARY**

Year	Events Played	Cuts Made	1st	2nd	3rd	Top 10	Top 25	Earnings	Money Rank
2012	1								
2010	4	2				1	2	19,194	147
2009	2	1						2,888	261
2008	23	17	1	1		5	11	259,186	17
2007	17	11			1	2	7	101,824	60
2001	4	4					3	16,047	148
2000	1								
Total	53	35	1	1	1	8	23	399,139	223

Year	Events Played	Cuts Made	1st	2nd	3rd	Top 10	Top 25	FedExCup Pts	FedExCup Rank	Earnings	Money Rank
2012	27	12				1	3	171	171	348,770	167
2011	29	18				1	5	109	109	690,237	123
2010	13	11	1		1	3	4	174	174	1,507,143	58
2009	12	4						210	210	76,676	209
2007	12	6					1	210	210	135,015	207
2006	33	15				1	6			550,535	140
2005	17	16		1		4	5			963,768	82
2004	30	12				1	4			486,052	146
2003	1	1									
2002	1										
1999	2										
1996	2	1								3,506	337
Total	180	96	1	1	1	11	28			4,761,703	239

# **Woody Austin**



**EXEMPT STATUS:** Fully Exempt / Former Fully Exempt

**HEIGHT:** 6-0 **WEIGHT:** 190

**BIRTHDATE**: January 27, 1964 **BIRTHPLACE**: Tampa, Florida **RESIDENCE**: Derby, Kansas FAMILY: Wife, Shannon; Parker, Peyton

EDUCATION: University of Miami (1986, Business Administration)

TURNED PRO: 1986

Q-SCHOOL: 1994, 2002

JOINED TOUR: 1994

# **WEB.COM TOUR BEST FINISHES:**

2–1994 NIKE Sonoma County Open. 2–1998 NIKE Fort Smith Classic. T2–1998 NIKE Permian Basin Open

#### **BEST 2012 WEB.COM TOUR FINISHES:**

3-South Georgia Classic Presented by First State Bank and Trust Company.

# 2012 HIGHLIGHTS:

Split time on the Web.com Tour and the PGA TOUR, making the cut in two of seven starts through the end of the PGA TOUR Regular Season, with top-20 finishes in two of his last three starts (T13 at the True South Classic and T19 at the FedEx St. Jude Classic). On the Web.com Tour, made the cut

in nine of his 18 starts and wound up No. 60 on the money list. Had three top-10 finishes, but all of them came in his first four starts...Finished T5 at the Web.com Tour's Chitimacha Louisiana Open after leading the field in Driving Accuracy. Held steady on the leaderboard during the week, closing with a 3-under 68... Vaulted into contention with an 8-under 64 in the third round of the South Georgia Classic. Grabbed a share of the 54-hole lead with Luke List but failed to muster a charge, shooting a 1-over 73 to wind up T4, five off the pace set by List, the tournament winner...Followed that performance the next week with a T7 at the Stadion Classic at UGA. Was just one shot off the pace after 54 holes at the University of Georgia GC but managed only an even-par 71 and finished five back of winner Hudson Swafford. Moved to No. 13 on the money list at the time...Best finish in his next 14 events was a T19 at the Albertsons Boise Open.

#### **PERSONAL:**

Tore tendons and cartilage in left knee during 1987 Qualifying Tournament. Injury sidelined him for two years. Originally injured knee as 11-year old playing Little League baseball...Worked for years as creditunion teller during offseason. Also worked in supplies department at Eckerd Drug.

#### **PLAYER STATISTICS:**

Driving Distance	286.3	(106)
Driving Accuracy Percentage	69.78%	(20)
Greens in Regulation Percentage	68.38%	(57)
Putting Average	1.784	(58)

# **MISC STATISTICS:**

### **LARGEST WEB.COM TOUR PAYCHECK \$42,500**–2012 South Georgia Classic Presented by First State Bank and Trust Company/3

#### **WEB.COM TOUR CAREER SUMMARY**

Year	Events Played	Cuts Made	1st	2nd	3rd	Top 10	Top 25	Earnings	Money Rank
2012	18	9			1	3	5	98,433	60
2011	4	4						11,082	173
1999	1	1				1	1	8,250	135
1998	23	17		2	2	9	15	140,955	8
1995	1								
1994	26	18		1	1	6	10	72,206	23
1993	1	1						383	274
1990	1								
Total	76	50		3	4	19	31	331,308	267

Year	Events Played	Cuts Made	1st	2nd	3rd	Top 10	Top 25	FedExCup Pts	FedExCup Rank	Earnings	Money Rank
2012	7	2					2	200	200	122,472	203
2011	18	11				1	2	159	159	354,042	161
2010	29	16				3	6	123	123	727,352	129
2009	24	18				3	7	65	65	1,137,331	82
2008	30	24		1	1	6	11	58	58	2,146,431	33
2007	27	20	1	2		3	6	17	17	2,887,596	15
2006	31	23				4	9			1,179,321	78
2005	30	21			1	4	7			1,177,095	64
2004	29	18	1			3	8			1,495,980	45
2003	31	23		1		4	10			1,518,707	44
2002	36	14				1	3			307,348	156
2001	34	14				2	5			406,352	125
2000	32	19				3	5			485,589	100
1999	30	20				1	5			338,045	121
1998	10	5					1			56,028	203
1997	35	7				1	2			75,151	180
1996	35	26			1	5	15			539,397	32
1995	34	22	1			7	12			736,497	24
1992	1										
Total	504	303	3	4	3	51	116			15,690,734	64

# **Briny Baird**



EXEMPT STATUS: Conditionally Exempt: 196th on 2012 PGA SPECIAL INTERESTS: Fishing

TOUR Money List

**HEIGHT:** 5-11 **WEIGHT:** 185

BIRTHDATE: May 11, 1972

BIRTHPLACE: Miami Beach, Florida

Brody Gray (12/3/07)

**RESIDENCE:** Jupiter, Florida

FAMILY: Wife, Laura; Madison Kaye (3/10/03), Taylor Rae (2/1/05),

Of EGIAL INTERESTS: TISHING

**EDUCATION:** Valdosta State University (1995, Communications)

**TURNED PRO: 1995** 

**Q-SCHOOL**: 1998

Web.com Tour Graduate (2000)

JOINED TOUR: 1996

# **WEB.COM TOUR VICTORIES (1):**

2000 BUY.COM Monterrey Open

#### 2012 HIGHLIGHTS:

Made the cut in just six of 13 starts on the PGA TOUR, with a T12 at the Mayakoba Golf Classic his lone top-25 finish. Withdrew with a shoulder injury during THE PLAYERS Championship, missed the cut the following week at the HP Byron Nelson Championship and did not play the rest of the season...Underwent surgery on both shoulders, the first on September 20, with surgeons shaving between five to seven millimeters off both near the AC joints to alleviate pain...Will have 14 events in the 2013 season to earn \$493,399, which coupled with 2012

earnings of \$154,111 would equal No. 125 from the 2012 money list...Did not make a start on the Web.com Tour in 2012.

#### **PERSONAL:**

Beginning in 2003, in cooperation with the National Center for Missing & Exploited Children, placed a photo of a local missing child on his golf bag at every PGA TOUR event to raise awareness of missing children in the United States. As an additional component of Canon4Kids, for each birdie registered by Baird, Canon donated \$100 to NCMEC, with additional donations for eagles and aces...Was MVP of high school soccer team...Has an unusual putting style he adopted from his teacher in 1999. Keeps most of his weight on his left foot, which is placed

decidedly forward, to encourage remaining still over putts...On May 19, 2009, he hit a 230-yard shot from the top of the Omni San Diego Hotel to a bullseye in the center of Petco Park in order to give everyone a free chicken wrap at P.F. Chang's China Bistro...Did a similar promotion in 2010, hitting shots from the roof of the 40-story Waterside Plaza in New York to a floating target in the East River. Participated in the event with World Golf Hall of Fame member Annika Sorenstam and Don Vickery, the first and only double-amputee Class A member of the PGA of America.

#### **MISC STATISTICS:**

LARGEST WEB.COM TOUR PAYCHECK \$81,000-2000 BUY.COM Monterrey Open/1

#### WEB.COM TOUR CAREER SUMMARY

Year	Events Played	Cuts Made	1st	2nd	3rd	Top 10	Top 25	Earnings	Money Rank
2011	2	1						1,754	282
2000	26	19	1	1		9	14	271,897	4
1997	23	11				2	7	33,433	58
1996	22	8					2	11,369	115
Total	74	39	1	1		11	23	318,453	275

Year	Events Played	Cuts Made	1st	2nd	3rd	Top 10	Top 25	FedExCup Pts	FedExCup Rank	Earnings	Money Rank
2012	13	6					1	196	196	154,111	196
2011	19	11		1		3	3	151	151	942,286	95
2010	28	15				1	6	111	111	753,577	127
2009	28	16		1		3	6	80	80	1,186,982	78
2008	30	26				3	14	27	27	2,039,808	37
2007	31	26				1	7	101	101	985,453	100
2006	25	16				3	8			844,547	102
2005	33	18				2	5			624,191	126
2004	30	21		1		3	9			1,156,517	69
2003	33	24		1	1	7	16			2,202,519	22
2002	33	22			1	2	6			817,514	82
2001	31	22		1		2	6			812,001	63
1999	28	12								115,357	186
Total	362	235		5	2	30	87			12,634,862	100

# Rich Barcelo (BAR-suh-lo)



EXEMPT STATUS: Conditionally Exempt: Web.com Tour - Past FAMILY: Wife, Teresa; Milan (5/21/2005), Macy (12/23/08)

Champion / 2004-2009

BIRTHPLACE: Long Beach, California

BIRTHDATE: July 12, 1975

RESIDENCE: Reno, Nevada

SPECIAL INTERESTS: Movies, dining, spending time with family,

good wine

EDUCATION: University of Nevada (1998, Communications)

TURNED PRO: 1998 Q-SCHOOL: 2003, 2006

Web.com Tour Graduate (2009)

# **WEB.COM TOUR VICTORIES (1):**

2009 Cox Classic Presented by Lexus of Omaha

HEIGHT: 6-4

WEIGHT: 195

# 2012 HIGHLIGHTS:

Made six starts on the Web.com Tour but did not make a cut.

# PERSONAL:

Was an all-city basketball player during high school. Played in the 1986 Little League World Series as a member of the Tucson team that lost 12-0 to Taiwan in the finals. Brother, Marc, played in junior college and College World Series before going on to a six-year professional career as a pitcher in the Minnesota Twins' and Chicago Cubs' organizations.

# **PLAYER STATISTICS:**

Driving Distance	285.7	(N/A)
Driving Accuracy Percentage	49.48%	(N/A)
Greens in Regulation Percentage	55.56%	(N/A)
Putting Average	1.843	(N/A)

#### **MISC STATISTICS:**

#### LARGEST WEB.COM TOUR PAYCHECK

\$130,500-2009 Cox Classic Presented by Lexus of Omaha/1

#### **WEB.COM TOUR CAREER SUMMARY**

Year	Events Played	Cuts Made	1st	2nd	3rd	Top 10	Top 25	Earnings	Money Rank
2012	6								_
2011	21	7				1	2	46,650	97
2010	3	2						7,060	197
2009	22	11	1			3	5	199,975	21
2008	25	13				3	8	100,468	66
2007	2	1				1	1	16,250	185
2006	8	4					2	28,230	133
2005	19	8				2	5	50,468	93
2004	1	1						1,980	297
2003	27	16		1		3	5	98,146	45
2002	25	16			1	2	6	92,547	50
2001	2	2						2,724	234
1999	27	12				1	5	37,126	74
Total	188	93	1	1	1	16	39	681,623	101

Year	Events Played	Cuts Made	1st	2nd	3rd	Top 10	Top 25	FedExCup Pts	FedExCup Rank	Earnings	Money Rank
2011	1										
2010	25	10					1	176	176	188,892	189
2009	1	1								10,500	
2007	26	13				1	2	164	164	334,244	170
2006	1										
2005	3	1								6,945	
2004	26	8					2			223,597	186
2001	1										
Total	84	33				1	5			764,178	

# **Doug Barron**



HEIGHT: 5-9 WEIGHT: 170

BIRTHDATE: July 24, 1969

BIRTHPLACE: Memphis, Tennessee RESIDENCE: Memphis, Tennessee

FAMILY: Wife, Leslie; John William (3/6/01); Wiley Stephan (8/29/06)

Web.com Tour Alumnus

JOINED TOUR: 1995

TURNED PRO: 1992

Q-SCHOOL: 1996, 2004

#### **WEB.COM TOUR BEST FINISHES:**

2-2002 SAS Carolina Classic. 2-2002 Samsung Canadian PGA Championship. T2-2002 Fort Smith Classic. T2-2002 Utah Classic. T2-2004 Samsung

Canadian PGA Championship

#### PERSONAL:

Biggest thrill in golf was being paired with Fred Couples and Craig Stadler in the final round of his first event of the 1997 PGA TOUR season...Father introduced him to golf at age 3.

#### **PLAYER STATISTICS:**

SPECIAL INTERESTS: Movies, college basketball, snow skiing

EDUCATION: Mississippi State University (1992, Marketing)

Driving Distance	286.4	(105)
Driving Accuracy Percentage	56.21%	(130)
Greens in Regulation Percentage	67.27%	(82)
Putting Average	1.808	(106)

#### **MISC STATISTICS:**

LARGEST WEB.COM TOUR PAYCHECK \$48,600-2002 Samsung Canadian PGA Championship/2

# **BEST 2012 WEB.COM TOUR FINISHES:**

T13-Miccosukee Championship.

#### **WEB.COM TOUR CAREER SUMMARY**

Year	Events Played	Cuts Made	1st	2nd	3rd	Top 10	Top 25	Earnings	Money Rank
2012	15	6					2	26,334	139
2011	12	4						8,360	187
2009	4								
2008	17	5				1	2	33,446	127
2004	25	16		1	1	7	8	175,591	29
2002	19	14		4	2	7	11	248,175	3
1996	24	12			1	3	8	43,433	47
1995	21	11					4	14,773	103
Total	137	68		5	4	18	35	550,111	143

Year	Events Played	Cuts Made	1st	2nd	3rd	Top 10	Top 25	FedExCup Pts	FedExCup Rank	Earnings	Money Rank
2009	1										
2006	28	10				2	2			388,226	164
2005	24	11			1	2	5			731,990	110
2004	1	1								23,291	
2003	32	12					2			224,589	168
2002	6	2								14,368	
2001	25	8								77,837	204
2000	27	16				3	7			461,981	108
1999	32	14				1	7			334,995	123
1998	30	16				2	5			268,952	109
1997	31	21				2	5			198,051	116
1996	1										
Total	238	111			1	12	33			2,724,280	

# Chris Baryla (buh-RILL-uh)



**EXEMPT STATUS:** Conditionally Exempt: Web.com Tour - Past **FAMILY:** Wife, Amelie

Champion / 2004-2009 SPECIAL INTERESTS: Reading, running

**HEIGHT:** 6-0 WEIGHT: 180

BIRTHDATE: October 24, 1982

BIRTHPLACE: Calgary, Alberta, Canada

RESIDENCE: El Paso, Texas

EDUCATION: University of Texas-El Paso (2004, Business)

TURNED PRO: 2004

Web.com Tour Graduate (2009)

JOINED TOUR: 2007

# WEB.COM TOUR VICTORIES (1):

2009 Chattanooga Classic Presented by Black

Creek

# **PLAYER STATISTICS:**

LARGEST WEB.COM TOUR PAYCHECK

\$90,000-2009 Chattanooga Classic Presented by

Black Creek/1

**MISC STATISTICS:** 

BEST 2012 WEB.COM	TOUR FINISHES:
-------------------	----------------

T68-Soboba Golf Classic Presented by Hub International.

Driving Distance	296.8	(N/A)
Driving Accuracy Percentage	55.03%	(N/A)
Greens in Regulation Percentage	57.58%	(N/A)
Putting Average	1.825	(N/A)

# **WEB.COM TOUR CAREER SUMMARY**

Year	Events Played	Cuts Made	1st	2nd	3rd	Top 10	Top 25	Earnings	Money Rank
2012	8	1						1,894	261
2011	5	2						6,028	206
2010	4	1						6,120	207
2009	14	13	1			5	7	217,680	19
2008	7	1						1,713	285
2007	26	12		1		1	8	81,417	73
2006	18	12				4	8	120,229	51
2005	3	2					2	14,050	169
Total	85	44	1	1		10	25	449,130	195

Year	Events Played	Cuts Made	1st	2nd	3rd	Top 10	Top 25	FedExCup Pts	FedExCup Rank	Earnings	Money Rank
2011	20	1					1	219	219	68,000	219
2010	7	2						240	240	24,254	231
2009	3	1				1	1			123,038	
2007	1	1								9,800	
2003A	2	1									
Total	33	6				1	2			225,092	

# **Ben Bates**



**EXEMPT STATUS:** Conditionally Exempt: Veteran Member

HEIGHT: 6-0 WEIGHT: 195

BIRTHDATE: June 12, 1961 BIRTHPLACE: Quincy, Florida

RESIDENCE: Havana, Florida

**WEB.COM TOUR VICTORIES (2):** 2012 HIGHLIGHTS:

1997 NIKE Wichita Open. 2004 The Reese's Cup Classic

Made nine starts on the Champions Tour, with his best finish a T29 at the Toshiba Classic. Did not play

on the Web.com Tour.

FAMILY: Wife, Melissa; Payton (9/10/93), Graeson (6/24/96), Ben-

jamin Angus (8/13/01)

SPECIAL INTERESTS: Football, fishing **EDUCATION:** Troy State University

TURNED PRO: 1984 JOINED TOUR: 1990

**MISC STATISTICS:** 

LARGEST WEB.COM TOUR PAYCHECK **\$81,000**–2004 The Reese's Cup Classic/1

# **WEB.COM TOUR CAREER SUMMARY**

Year	Events Played	Cuts Made	1st	2nd	3rd	Top 10	Top 25	Earnings	Money Rank
2011	2								
2010	10	3					1	14,816	159
2009	17	5					1	18,470	163
2008	26	13				1	3	49,642	102
2007	27	13					1	40,724	118
2006	23	5						10,335	183
2005	27	13				1	3	48,422	95
2004	27	20	1			2	9	162,095	34
2003	21	11				1	2	33,239	111
2002	26	14				4	5	71,804	63
2001	10	6						12,675	160
2000	1	1					1	8,800	182
1998	3	2				1	2	6,310	147
1997	29	23	1			8	15	105,089	12
1996	27	15				1	4	27,754	69
1995	27	18				4	10	52,263	41
1994	26	12					3	12,383	97
1993	29	20			1	3	12	46,943	40
1992	7	2					2	3,185	159
1991	15	9				2	6	15,480	69
1990	30	21			1	3	13	29,349	32
Total	410	226	2		2	31	93	769,777	71

# **PGA TOUR CAREER SUMMARY**

Year	Events Played	Cuts Made	1st	2nd	3rd	Top 10	Top 25	FedExCup Pts	FedExCup Rank	Earnings	Money Rank
2010	1										
2001	18	8					3			197,191	172
2000	35	18				1	2			248,087	149
1999	35	16				1	1			176,919	165
1998	31	22				1	7			260,225	112
1986	1	1								432	299
1985	1										
Total	122	65				3	13			882,854	

# **CHAMPIONS TOUR CAREER SUMMARY**

Year	Events Played	Cuts Made	1st	2nd	3rd	Top 10	Top 25	Earnings	Money Rank
2012	9	8						48,851	100
2011	1	1						1,593	198
Total	10	9						50,444	463

# Cameron Beckman



EXEMPT STATUS: Fully Exempt: Former Fully-Exempt PGA TOUR SPECIAL INTERESTS: Art, movies, time with friends

Member HEIGHT: 6-2

WEIGHT: 215

BIRTHDATE: February 15, 1970 BIRTHPLACE: Minneapolis, Minnesota

RESIDENCE: San Antonio, Texas

FAMILY: Wife, Jennifer; Hannah Reid (10/16/02), Luke Michael

(10/20/05)

EDUCATION: Texas Lutheran University (1993, Art)

TURNED PRO: 1993

Q-SCHOOL: 1998, 1999, 2000, 2006

Web.com Tour Alumnus

JOINED TOUR: 1997

#### **WEB.COM TOUR BEST FINISHES:**

T3-2006 LaSalle Bank Open

### 2012 HIGHLIGHTS:

Made the cut in 11 of 22 starts during the Regular Season on the PGA TOUR, failing to advance to the FedExCup Playoffs. Ended the year with 14 made cuts in 26 starts, with top-25 finishes at the Children's Miracle Network Hospitals Classic (T15) and the RBC Heritage (T24).

#### **PERSONAL:**

On the relief of making it into the top 125 on the money list after going to the PGA TOUR Qualifying Tournament 10 times previously: "I could take a nap sitting here right now," Beckman said at the 2007 Children's Miracle Network Classic, the final event of the season, where he sewed up his 2008 PGA TOUR card.

# **MISC STATISTICS:**

LARGEST WEB.COM TOUR PAYCHECK \$43,500-2006 LaSalle Bank Open/T3

# **WEB.COM TOUR CAREER SUMMARY**

Year	Events Played	Cuts Made	1st	2nd	3rd	Top 10	Top 25	Earnings	Money Rank
2006	8	7			1	4	4	102,977	62
2000	4	3						6,948	190
1999	1								
1998	3								
1997	23	8				1	2	11,089	117
1995	3	2					1	2,416	198
Total	42	20			1	5	7	123,430	551

Year	Events Played	Cuts Made	1st	2nd	3rd	Top 10	Top 25	FedExCup Pts	FedExCup Rank	Earnings	Money Rank
2012	26	14					2	181	181	287,506	173
2011	25	11					4	130	130	455,085	144
2010	25	9	1			3	4	118	118	1,158,485	77
2009	26	17				2	5	98	98	726,705	116
2008	29	16	1			2	4	166	166	1,312,837	82
2007	29	19			1	3	7	149	149	902,258	112
2006	16	8				1	4			288,427	176
2005	31	16				1	4			474,107	152
2004	30	20				2	4			779,189	107
2003	26	18				1	6			608,981	106
2002	26	18			1	3	9			907,740	72
2001	29	23	1			4	7			1,071,343	50
2000	26	14					6			291,515	139
1999	28	12					3			147,036	172
1998	1										
1997	1	1								5,185	305
1993	1										
Total	377	216	3		2	22	69			9,416,399	139

# Lee Bedford



**EXEMPT STATUS:** Fully Exempt: # Nearest 50 - 27th Web.com Tour

qualifier at 2012 PGA TOUR Qualifying Tournament

**HEIGHT:** 5-11

WEIGHT: 175

BIRTHDATE: May 24, 1990

BIRTHPLACE: Raleigh, North Carolina

arolina JOINED TOUR: 2013
a Monday qualifier. Has not made a start in a PGA PLAY

TOUR event.

**WEB.COM TOUR BEST FINISHES:** 

T46-2012 Neediest Kids Championship

**BEST 2012 WEB.COM TOUR FINISHES:** 

T46-Neediest Kids Championship.

2012 HIGHLIGHTS:

In his first career Web.com Tour start, he was T46 at the Neediest Kids Championship, where he was

PERSONAL:

If he were not a golfer, he would be a trader on Wall Street...Favorite college teams are Wake Forest and North Carolina State...Twitter account is @LeeBedford1...Carries pecans in his golf bag...Not many people know he was a good baseball player.

**PLAYER STATISTICS:** 

**EDUCATION:** Wake Forest University (2012, Finance)

RESIDENCE: Cary, North Carolina

SPECIAL INTERESTS: Pool, ping-pong

FAMILY: Single

TURNED PRO: 2012

Driving Distance 264.5 (N/A)
Driving Accuracy Percentage 64.29% (N/A)
Greens in Regulation Percentage 59.72% (N/A)

Putting Average

1.837 (N/A)

MISC STATISTICS:

LARGEST WEB.COM TOUR PAYCHECK

\$2,160-2012 Neediest Kids Championship/T46

# **WEB.COM TOUR CAREER SUMMARY**

Year	Events Played	Cuts Made	1st	2nd	3rd	Top 10	Top 25	Earnings	Money Rank
2012	1	1						2,160	246
Total	2	1						2,160	

# Rich Beem



EXEMPT STATUS: Conditionally Exempt: 186th on 2012 PGA FAMILY: Wife, Sara; Michael Waide (7/23/03), Bailee Tennent

**TOUR Money List** 

HEIGHT: 5-8 WEIGHT: 165

BIRTHDATE: August 24, 1970 BIRTHPLACE: Phoenix, Arizona RESIDENCE: Austin, Texas

(6/23/05)

SPECIAL INTERESTS: Music, water sports, cooking

**EDUCATION:** New Mexico State University (1993, Marketing)

**TURNED PRO: 1994** Q-SCHOOL: 1998

#### 2012 HIGHLIGHTS:

Split time between the PGA TOUR and European Tour, making the cut in four of 10 starts on TOUR. Failed to crack the top 10 in any event, with T12 at the Mayakoba Golf Classic and T19 at the HP Byron Nelson Championship his best finishes.

PERSONAL:

Won a Nissan Altima Coupe with a hole-in-one at the 2007 Nissan Open on the par-3 14th hole during the third round. Immediately after the ace with a 7-iron from 176 yards, dove onto the car on display next to the tee box and eventually found his way onto a Nissan television commercial with the antic. Beem had watched Peter Jacobsen dive into a car after his ace in the Nissan Open 13 years ago. "I wish I could take full credit for making a fool of myself, but I stole that (from Peter Jacobsen). Jake had a convertible and hopped into it. I will never forget that. Today, I just saw the car and thought, might as well. I'll tell you the top of that hood was pretty warm, and the back is a little scratched up from my shoes."...Quit the game temporarily in 1995 and

sold cellular phones and car stereo systems in Seattle. Watched fellow El Paso, Texas, resident J.P. Hayes win 1998 Buick Classic and gained renewed interest... Worked in pro shop at El Paso CC prior to joining TOUR...Father, Larry, retired as golf coach at New Mexico State in 2004.

#### **MISC STATISTICS:**

LARGEST WEB.COM TOUR PAYCHECK \$1,995-2013 Panama Claro Championship/T52

# **WEB.COM TOUR CAREER SUMMARY**

Year	Events Played	Cuts Made	1st	2nd	3rd	Top 10	Top 25	Earnings	Money Rank
2010	2								
Total	3	1						1,995	

#### **PGA TOUR CAREER SUMMARY**

Year	Events Played	Cuts Made	1st	2nd	3rd	Top 10	Top 25	FedExCup Pts	FedExCup Rank	Earnings	Money Rank
2012	10	4					2	188	188	200,049	186
2011	21	5					1	216	216	135,225	207
2010	11	4					1	206	206	128,877	198
2009	26	14				1	6	128	128	676,899	122
2008	29	17			1	1	5	111	111	730,001	140
2007	29	17				2	7	110	110	868,658	119
2006	27	15				1	5			658,225	126
2005	26	8		1	1	2	4			701,242	113
2004	28	14								230,499	183
2003	26	14		1		2	5			1,013,950	71
2002	30	19	2	1		5	8			2,938,365	7
2001	31	15				2	5			460,565	109
2000	29	13					2			249,881	146
1999	24	9	1			2	3			610,555	67
Total	347	168	3	3	2	18	54			9,602,992	134

#### **EUROPEAN TOUR 2012 SUMMARY**

Year	Events Played	Cuts Made	1st	Earnings	Money Rank
2012	17	7		87,213	169

#### **SUNSHINE TOUR 2012 SUMMARY**

Year	Events Played	Cuts Made	1st	Earnings	Money Rank
2012	1				

# Camilo Benedetti (ben-uh-DEBT-ee)



EXEMPT STATUS: Fully Exempt: Top Finisher from Prior Year RESIDENCE: Windermere, Florida

Money List (26-60)

**FAMILY:** Wife, Maria; Isabella (2/8/10)

HEIGHT: 6-0

SPECIAL INTERESTS: Family, ping-pong, movies

WEIGHT: 157

SPECIAL INTERESTS. Talling, ping-polig, movies

BIRTHDATE: May 2, 1979

**EDUCATION:** University of Florida (2002, Business Administration)

BIRTHPLACE: Medellin, Colombia

TURNED PRO: 2002

JOINED TOUR: 2007

### **WEB.COM TOUR BEST FINISHES:**

T3-2011 Albertsons Boise Open Pres'd by Kraft

# BEST 2012 WEB.COM TOUR FINISHES:

T4-Price Cutter Charity Championship Presented by Dr Pepper.

#### 2012 HIGHLIGHTS:

Made the cut in 14 of 25 starts and had six top-10 finishes to wind up No. 26 on the final money list...Was T9 at the inaugural Chile Classic to reach No. 31 on the money list. Would not fall below that number for the remainder of the year...Was T5 at the Chitimacha Louisiana Open, where he held the second-round lead. Rounds of 66-63 put him at 13-under after two days at Le Triomphe for a one-shot lead. It was the first time in his career he had held/shared the lead after any single round. Failed to mount a charge on the weekend, shooting consecutive rounds of 1-under 70 to finish at 15-

under par and nine shots back of winner Casey Wittenberg...Had another T5 the following week at the Soboba Classic after opening with 75...Opened 66-69-68 at the Utah Championship, shot a final-round, 1-under 70 at Willow Creek CC to T9, four strokes behind winner Doug LaBelle II...Added his fifth top-10, with a T4 at the Price Cutter Charity Championship and moved up two spots to No. 19 on the money list...In late September, fell out of the top 25 for the first time since March...A T10 at the Winn-Dixie Jacksonville Open moved him up three spots to No. 25, entering the season-ending Web.com Tour Championship...Finished T19 at that season-ending event at TPC Craig Ranch but fell to No. 26 in the standings and missed his 2013 PGA TOUR card by \$940.

#### **PERSONAL:**

Biggest thrill in golf is coming down the 18th hole knowing he's going to win. Biggest thrill outside of golf is watching his daughter grow up...First car was a Chevrolet Sprint...Never travels without his vitamins...Favorite course is Bay Hill Club and would like

to play Augusta National. Favorite college team is the Florida Gators. Favorite TV shows are "Criminal Minds" and "Burn Notice." Favorite athlete to watch is Roger Federer. Favorite food is Colombian. Favorite city to visit is Paris and favorite vacation spot is Aruba...Dream foursome would include his father...Says not many people know he used to be a very good tennis player growing up...Favorite gadget is his GPS...Keeps peanut butter and jelly sandwiches, protein bars and bananas in his golf bag for spacks

### **PLAYER STATISTICS:**

Driving Distance	293.5	(69)
Driving Accuracy Percentage	67.77%	(34)
Greens in Regulation Percentage	71.32%	(15)
Putting Average	1.775	(40)

#### **MISC STATISTICS:**

#### LARGEST WEB.COM TOUR PAYCHECK

**\$37,700**–2011 Albertsons Boise Open Pres'd by Kraft/T3

### **WEB.COM TOUR CAREER SUMMARY**

Year	Events Played	Cuts Made	1st	2nd	3rd	Top 10	Top 25	Earnings	Money Rank
2012	25	14				6	11	181,061	26
2011	23	18			1	2	8	151,654	35
2010	21	13				2	4	105,854	63
2009	19	8				1	5	69,553	84
2008	12	5					1	20,853	146
2007	23	10				2	4	62,308	93
2006	1								
2003	8	1						1,211	354
Total	133	69			1	13	33	592,494	125

Year	Events Played	Cuts Made	1st	2nd	3rd	Top 10	Top 25	FedExCup Pts	FedExCup Rank	Earnings	Money Rank
2005	1	1								9,600	
2003	1										
Total	2	1								9,600	

# Shane Bertsch (BIRCH)



EXEMPT STATUS: Fully Exempt: # Nearest 50 - 8th Web.com Tour SPECIAL INTERESTS: Fly fishing, skiing

qualifier at 2012 PGA TOUR Qualifying Tournament

HEIGHT: 6-2 WEIGHT: 185

BIRTHDATE: March 30, 1970 BIRTHPLACE: Denver, Colorado RESIDENCE: Parker, Colorado

FAMILY: Wife, Monica; Brianna Dakota (3/28/02), Stella Rose

(7/5/06)

EDUCATION: New Mexico Junior College, Texas A&M University

(1994, Parks and Recreation)

**TURNED PRO: 1994** 

Q-SCHOOL: 1995, 1996, 2009

Web.com Tour Graduate (2005)

JOINED TOUR: 2003

# **WEB.COM TOUR VICTORIES (2):**

2000 BUY.COM Upstate Classic. 2005 BMW Charity Pro-Am at The Cliffs

#### **BEST 2012 WEB.COM TOUR FINISHES:**

T10-The Rex Hospital Open.

# 2012 HIGHLIGHTS:

Made the cut 12 times in 24 combined starts on the PGA TOUR and the Web.com Tour. Did not have any top-25 finishes in his 17 starts on the PGA

TOUR...Made six of seven cuts on the Web.com Tour and posted par-or-better scores in 23 of 26 rounds. Best finish was a T10 at The Rex Hospital Open. He followed that up by qualifying the next day for the U.S. Open...His appearance in San Francisco was his second career Open start. His first came in 1998, also at The Olympic Club.

#### PERSONAL:

A promising junior tennis player, he gave up the game to concentrate on golf after losing a big match to future No. 1-ranked Andre Agassi...One of biggest thrills in golf was first tournament win in 1994, the Southwest Kansas Pro-Am...Favorite sports team is the Denver Broncos...Not many people know that he loves Led Zeppelin.

### **PLAYER STATISTICS:**

Driving Distance	284.6	(N/A)
Driving Accuracy Percentage	67.60%	(N/A)
Greens in Regulation Percentage	67.31%	(N/A)
Putting Average	1.724	(N/A)

#### MISC STATISTICS:

# LARGEST WEB.COM TOUR PAYCHECK

\$112,500-2005 BMW Charity Pro-Am at The Cliffs/1

### **WEB.COM TOUR CAREER SUMMARY**

Year	Events Played	Cuts Made	1st	2nd	3rd	Top 10	Top 25	Earnings	Money Rank
2012	7	6				1	2	27,550	134
2011	5	1						2,157	258
2010	5	2				1	1	22,620	137
2009	4	3					1	7,971	207
2005	26	16	1	2		5	8	263,373	8
2004	28	17		1	2	4	13	189,046	25
2003	26	16				2	8	85,558	56
2002	20	12				1	2	37,354	96
2001	24	11				2	6	60,900	68
2000	28	18	1		1	3	6	148,940	24
1999	27	13					3	19,724	97
1998	3	1						1,140	234
1997	1	1				1	1	8,833	129
1996	1								
1995	24	10				3	4	26,099	72
1994	2	1					1	2,323	176
1993	3								
1992	1								
Total	236	128	2	3	3	23	56	903,588	42

Year	Events Played	Cuts Made	1st	2nd	3rd	Top 10	Top 25	FedExCup Pts	FedExCup Rank	Earnings	Money Rank
2012	17	6						211	211	73,795	215
2011	20	11				2	3	168	168	488,584	143
2010	4	3					1	215	215	57,108	219
2009	2										
2008	29	20				1	8	128	128	841,248	126
2007	4	2						224	224	39,760	233
2006	34	19				1	6			697,059	123
2002	1										
1998	2										
1997	30	11					2			73,480	182
1996	28	8				1	1			65,517	188
1993	1	1								2,548	300
Total	173	82				5	22			2,451,099	

# **Matt Bettencourt**



**HEIGHT:** 5-11 **WEIGHT:** 180

**BIRTHDATE:** April 12, 1975 **BIRTHPLACE:** Alameda, California

RESIDENCE: Duncan, South Carolina

FAMILY: Wife, Kelly

tion)
TURNED PRO: 2002

Web.com Tour Graduate (2008)

JOINED TOUR: 2004

the FedExCup Playoffs for the first time in four years...Making his fourth career start at the RBC gol

Heritage, followed an opening-round 2-over 73 with rounds of 69-68-69 to finish T6, his only top-10 in 31

starts during the year.

Stewart and his dad as his heroes. Got his start in golf from his father. Has a twin sister, Michelle.

# Craig Ranch

2012 HIGHLIGHTS:

Finished the PGA TOUR Regular Season No. 173

on the FedExCup points list, failing to advance to

2008 Oregon Classic Pres'd by Kendall Automotive

Group. 2008 Nationwide Tour Championship at TPC

**WEB.COM TOUR VICTORIES (2):** 

# PERSONAL:

Biggest thrill in golf was winning the 2008 Web.com Tour Championship...Lists Michael Jordan, Payne

# **MISC STATISTICS:**

SPECIAL INTERESTS: Music, traveling, all sports

EDUCATION: Modesto Junior College (1997, Business Administra-

LARGEST WEB.COM TOUR PAYCHECK

**\$180,000**–2008 Nationwide Tour Championship at TPC Craig Ranch/1

#### **WEB.COM TOUR CAREER SUMMARY**

Year	Events Played	Cuts Made	1st	2nd	3rd	Top 10	Top 25	Earnings	Money Rank
2012	2								
2010	1								
2009	1	1			1	1	1	23,513	150
2008	29	18	2	1		6	9	447,863	1
2006	3	2					1	10,058	185
2005	16	7			1	1	2	41,500	106
2004	26	7				1	4	45,004	95
2003	3	2					2	8,865	204
1994	1								
Total	83	37	2	1	2	9	19	576,802	131

Year	Events Played	Cuts Made	1st	2nd	3rd	Top 10	Top 25	FedExCup Pts	FedExCup Rank	Earnings	Money Rank
2012	31	10				1	2	173	173	335,076	171
2011	30	14				2	3	108	108	692,545	122
2010	32	14	1			1	4	106	106	855,901	114
2009	31	17				2	4	106	106	740,037	111
Total	125	55	1			6	13			2,623,559	318

# **Craig Bowden**



EXEMPT STATUS: Conditionally Exempt: Web.com Tour - Past FAMILY: Quinley (6/8/05), Kirin (5/12/08)

Champion / 2004-2009

HEIGHT: 5-9 WEIGHT: 160

BIRTHDATE: June 18, 1968

BIRTHPLACE: Bedford, Indiana RESIDENCE: Bloomington, Indiana

SPECIAL INTERESTS: Spending time with his children, fishing

**EDUCATION:** University of Indianapolis

TURNED PRO: 1989 Q-SCHOOL: 1996, 1999

Web.com Tour Graduate (2003, 2006, 2009)

JOINED TOUR: 1998

# **WEB.COM TOUR VICTORIES (3):**

1998 NIKE Miami Valley Open. 2003 Miccosukee Championship. 2006 Northeast Pennsylvania Clas-

# **BEST 2012 WEB.COM TOUR FINISHES:**

6-Utah Championship Presented by Utah Sports Commission.

#### **OTHER VICTORIES:**

(2): 1994 Indiana Open. 1995 Indiana Open.

#### 2012 HIGHLIGHTS:

Made the cut in six of 23 starts on Tour and picked up his only top-10 of the season, shooting four underpar rounds at Willow Creek CC for a sixth-place finish at the Utah Championship in mid-July...Was T13 at the Miccosukee Championship, where he was a winner in 2003...Second-round 65 moved him into contention at the WNB Golf Classic but he faltered on the weekend and did not finish in the top 25.

#### **PLAYER STATISTICS:**

Driving Distance	267.4	(141)
Driving Accuracy Percentage	76.74%	(1)
Greens in Regulation Percentage	61.69%	(136)
Putting Average	1.797	(86)

### **MISC STATISTICS:**

LARGEST WEB.COM TOUR PAYCHECK \$90,000-2003 Miccosukee Championship/1

#### **WEB.COM TOUR CAREER SUMMARY**

Year	Events Played	Cuts Made	1st	2nd	3rd	Top 10	Top 25	Earnings	Money Rank
2012	23	6				1	2	37,088	121
2011	21	11			1	2	7	105,027	58
2010	3								
2009	25	16				5	11	198,208	22
2008	23	9				2	4	78,607	88
2007	2	1							
2006	28	22	1	1	1	6	13	334,671	4
2005	9	7		1		3	4	82,013	65
2003	19	17	1			2	9	180,238	19
2002	25	11					3	31,267	112
2001	22	10				1	3	36,190	100
1999	27	15		2		3	8	99,960	23
1998	29	22	1			4	9	86,954	27
1997	4	2				1	2	10,833	120
1996	25	18				5	6	46,288	44
1995	1								
1993	9	3					1	4,223	148
1992	1								
1991	2								
1990	4	1						710	245
Total	302	171	3	4	2	35	82	1,332,277	8

Year	Events Played	Cuts Made	1st	2nd	3rd	Top 10	Top 25	FedExCup Pts	FedExCup Rank	Earnings	Money Rank
2011	4	1						999	999	11,864	
2010	20	8					1	207	207	140,935	196
2009	1										
2007	25	13				1	1	166	166	333,970	171
2005	15	6					2			199,911	194
2004	30	12				1	5			494,568	143
2003	2										
2002	2	1								16,294	
2001	4	1								6,107	
2000	25	4								34,280	221
1999	1										
1997	21	8					1			40,118	218
Total	150	54				2	10			1,278,048	

# **Joseph Bramlett**



EXEMPT STATUS: Fully Exempt: Top Finisher from Prior Year RESIDENCE: Saratoga, California

Money List (26-60) FAMILY: Single

HEIGHT: 6-4 SPECIAL INTERESTS: Basketball, music

WEIGHT: 195 EDUCATION: Stanford University (2010, Communications)
BIRTHDATE: April 7, 1988 TURNED PRO: 2010

BIRTHDATE: April 7, 1988 TURNED PRO: 2010
BIRTHPLACE: Stanford, California JOINED TOUR: 2012

#### **WEB.COM TOUR BEST FINISHES:**

2-2012 Chile Classic Presented by Pacific Rubiales

#### **BEST 2012 WEB.COM TOUR FINISHES:**

2-Chile Classic Presented by Pacific Rubiales.

#### 2012 HIGHLIGHTS:

Made the cut in 19 of 26 starts during his rookie season and ended the year No. 28 on the money list, thanks to seven top-25 finishes. His 19 made cuts was tied for the second most on Tour...Finished runner-up at the inaugural Chile Classic, thanks to course record-matching, 8-under 64 on the final day. Started the last round 10 strokes back of leader and eventual winner Paul Haley but closed the gap to two with a birdie at No. 17. Haley, playing 70 minutes behind, added two more birdies down the stretch to earn the win. The second-place showing was his career-best performance on either the PGA TOUR

or the Web.com Tour...On his first visit to Kansas, found himself two strokes off Jim Herman's 36-hole lead at the Preferred Health Systems Wichita Open and eventually finished T4 at Crestview CC after weekend rounds of 71-68...Entered the final week of the season No. 24 on the money list, but a T31 finish at the Web.com Tour Championship near Dallas dropped him four spots in the standings, and he missed out on his 2013 PGA TOUR card by about \$4,000...Made one PGA TOUR start, a T40 finish at the AT&T Pebble Beach National Pro-Am. Tournament was memorable for his double eagle at Spyglass Hill GC on the 11th hole in the third round. Shot a 1-over 73, with pars (nine), birdies (three), bogeys (three), double bogeys (two) and a double eagle on his scorecard.

# **PERSONAL:**

Graduated from St. Francis High School in Mountain View, Calif...Lists Butch Harmon and Bill Johnson as his instructors...Biggest thrill in golf was

playing in the 2010 U.S. Open one week after graduating from Stanford...Favorite course is Pebble Beach and would like to play Augusta National...Favorite teams are Stanford and the Miami Heat...Favorite athletes to watch are LeBron James and Rafael Nadal...Favorite entertainer is Li'l Wayne...Favorite TV show is "Wheel of Fortune" and favorite movie is "Moneytrain"... Favorite vacation spot is Hawaii...Dream foursome includes his father, Tiger Woods and President Barack Obama.

# **PLAYER STATISTICS:**

Driving Distance	297.5	(41)
Driving Accuracy Percentage	66.38%	(55)
Greens in Regulation Percentage	69.01%	(46)
Putting Average	1.778	(46)

#### MISC STATISTICS:

#### LARGEST WEB.COM TOUR PAYCHECK

**\$64,800**–2012 Chile Classic Presented by Pacific Rubiales/2

# **WEB.COM TOUR CAREER SUMMARY**

Year	Events Played	Cuts Made	1st	2nd	3rd	Top 10	Top 25	Earnings	Money Rank
2012 2011	26 1	19		1		3	7	177,973	28
Total	28	20		1		3	8	187,948	459

Year	Events Played	Cuts Made	1st	2nd	3rd	Top 10	Top 25	FedExCup Pts	FedExCup Rank	Earnings	Money Rank
2012	1	1								21,850	
2011	25	12					2	199	199	178,728	196
2010A	1										
2010	1										
Total	28	13					2			200,577	

# **David Branshaw**



EXEMPT STATUS: Conditionally Exempt: Web.com Tour - Past FAMILY: Wife, Catherine Glenn

Champion / 2004-2009

**HEIGHT:** 5-10 WEIGHT: 175

BIRTHDATE: September 25, 1969 BIRTHPLACE: Oswego, New York

RESIDENCE: Tampa, Florida

SPECIAL INTERESTS: Boating, piano **EDUCATION:** Bridgewater College

TURNED PRO: 1991 Q-SCHOOL: 2003

Web.com Tour Graduate (2005)

JOINED TOUR: 1997

### **WEB.COM TOUR VICTORIES (2):**

2002 Gila River Classic at Wild Horse Pass Resort. 2005 Nationwide Tour Championship

# **INTERNATIONAL VICTORIES:**

(1): 2000 NewTel Atlantic Cup [with Mark Brown]

#### 2012 HIGHLIGHTS:

Missed the cut in his only start of the year at the Chitimacha Louisiana Open, where he was an open qualifier.

#### PERSONAL:

Graduated Bishop Cunningham High School in Oswego, N.Y...Has two brothers and one sister.

# **PLAYER STATISTICS:**

Driving Distance	276.8	(N/A)
Driving Accuracy Percentage	73.08%	(N/A)
Greens in Regulation Percentage	63.89%	(N/A)
Putting Average	1.783	(N/A)

#### **MISC STATISTICS:**

LARGEST WEB.COM TOUR PAYCHECK \$117,000-2005 Nationwide Tour Championship/1

# **WEB.COM TOUR CAREER SUMMARY**

Year	Events Played	Cuts Made	1st	2nd	3rd	Top 10	Top 25	Earnings	Money Rank
2012	1								
2011	24	9					4	41,776	103
2010	25	14		1		2	8	140,909	47
2009	25	18			1	4	8	151,368	41
2008	24	17		1	1	3	7	215,320	26
2005	25	18	1		1	4	14	266,724	7
2004	1	1						1,388	354
2003	26	17				4	8	120,808	39
2002	26	13	1			2	2	111,731	39
2000	1								
1998	2	1						1,589	216
1997	10	3						1,926	193
1996	1								
Total	191	111	2	2	3	19	51	1,053,538	23

Year	Events Played	Cuts Made	1st	2nd	3rd	Top 10	Top 25	FedExCup Pts	FedExCup Rank	Earnings	Money Rank
2007	30	10				1	2	211	211	323,407	172
2006	29	20				2	7			706,346	119
2004	30	11					2			293,617	169
Total	89	41				3	11			1,323,370	

# Jeff Brehaut (BRAY-hoe)



**EXEMPT STATUS:** Conditionally Exempt: Veteran Member

**HEIGHT:** 6-0 **WEIGHT:** 170

BIRTHDATE: June 13, 1963

**BIRTHPLACE:** Mountain View, California **RESIDENCE:** Los Altos, California

FAMILY: Wife, Hilary; Riley Harrison, Natalie Bailey

SPECIAL INTERESTS: Landscaping, home renovations, stock mar-

ket, San Francisco 49ers football

EDUCATION: University of the Pacific (1986, Communications)

TURNED PRO: 1986

**Q-SCHOOL:** 1998, 1999, 2001, 2002, 2004

Web.com Tour Alumnus

# **WEB.COM TOUR VICTORIES (2):**

1995 NIKE Inland Empire Open. 1997 NIKE Mississippi Gulf Coast Classic

# **BEST 2012 WEB.COM TOUR FINISHES:**

T52-Preferred Health Systems Wichita Open.

#### **OTHER VICTORIES:**

(1): 2004 Callaway Golf Pebble Beach Invitational.

#### 2012 HIGHLIGHTS:

Made only two starts during the year. Missed the cut at the Mexico Open and advanced to the weekend at the Preferred Healths Systems Wichita Open.

#### PERSONAL:

Enjoys working around the house, gardening, the stock market and following the San Francisco 49ers. Is handy with tools. Lists Cypress Point GL and Pine Valley among his favorite courses he's played. Would like to play Augusta National in the future...Never travels without his computer. Favorite college team is the University of Southern California. Favorite pro team is the San Francisco 49ers. Favorite movie is "Gladiator." Favorite books are those

by Vince Flynn. Favorite athlete to watch is Tiger Woods. Favorite vacation spots are the beach and the mountains. Dream foursome would include Ben Hogan, Jack Nicklaus and Woods.

# **PLAYER STATISTICS:**

Driving Distance	296.5	(N/A)
Driving Accuracy Percentage	51.79%	(N/A)
Greens in Regulation Percentage	72.22%	(N/A)
Putting Average	1.808	(N/A)

#### **MISC STATISTICS:**

#### LARGEST WEB.COM TOUR PAYCHECK

**\$57,200**–2008 Melwood Prince George's County Open/T2

#### WEB.COM TOUR CAREER SUMMARY

Year	Events Played	Cuts Made	1st	2nd	3rd	Top 10	Top 25	Earnings	Money Rank
2012	2	1						1,995	257
2011	21	9				1	3	47,083	96
2010	27	20				3	8	133,376	51
2009	24	13					4	58,903	96
2008	26	16		1		3	5	155,029	42
2007	3	1						1,700	310
2005	2	1					1	3,938	242
2002	1								
2000	6	3						5,031	205
1998	27	18				3	5	52,853	50
1997	26	16	1	1		4	12	82,910	24
1996	26	15				3	7	41,488	51
1995	26	12	1			3	5	58,928	34
1994	24	11			1	2	4	36,598	45
1993	26	18				4	9	41,864	45
1992	4	2					2	3,439	152
1991	1	1						603	294
1990	1								
Total	273	157	2	2	1	26	65	725,738	88

Year	Events Played	Cuts Made	1st	2nd	3rd	Top 10	Top 25	FedExCup Pts	FedExCup Rank	Earnings	Money Rank
2009	1	1								20,630	_
2007	21	8					2	189	189	202,389	194
2006	33	16				2	4			558,594	139
2005	23	13			1	5	8			1,271,061	61
2004	34	17				1	4			448,914	149
2003	32	23				2	4			650,019	99
2002	29	14				1	1			274,335	161
2001	26	14					2			175,046	181
2000	1										
1999	28	12				1	1			126,353	180
Total	228	118			1	12	26			3,727,340	

# **Danny Briggs**



**EXEMPT STATUS:** Conditionally Exempt: Veteran Member

**HEIGHT:** 5-9 **WEIGHT:** 175

BIRTHDATE: November 30, 1960
BIRTHPLACE: Abilene, Texas
RESIDENCE: Franklin, Tennessee

FAMILY: Wife, Kim; Sierra (12/31/86), Bailey (3/10/89), twins Alexa

and Emma (6/28/91), Dallas (9/25/95)

SPECIAL INTERESTS: Music, family

EDUCATION: Texas A&M University (1984, Parks and Recreation)

TURNED PRO: 1985

Q-SCHOOL: 1985, 1987, 1998, 2003, 2004

Web.com Tour Alumnus

JOINED TOUR: 1993

# **WEB.COM TOUR BEST FINISHES:**

2–1993 NIKE TOUR Championship. T2–1994 NIKE Central Georgia Open. T2–1995 NIKE Inland Empire Open. 2–2001 BUY.COM Utah Classic

# **OTHER VICTORIES:**

(1): 1995 Arizona Open.

#### 2012 HIGHLIGHTS:

Missed the cut at the BMW Charity Pro-Am, his only start of the season.

#### PERSONAL:

Hosted golf tips segment on "Golf & Paradise" TV program...Had a hole-on-one on No. 17 during the first round of the Movistar Panama Championship.

#### **PLAYER STATISTICS:**

Driving Distance	268.3	(N/A)
Driving Accuracy Percentage	63.41%	(N/A)
Greens in Regulation Percentage	55.56%	(N/A)
Putting Average	1.867	(N/A)

### **MISC STATISTICS:**

**LARGEST WEB.COM TOUR PAYCHECK \$45,900**–2001 BUY.COM Utah Classic/2

# **WEB.COM TOUR CAREER SUMMARY**

Year	Events Played	Cuts Made	1st	2nd	3rd	Top 10	Top 25	Earnings	Money Rank
2012	1								_
2011	1								
2010	1								
2009	1								
2008	1	1						1,772	276
2007	21	8				1	3	36,772	121
2006	17	6				1	2	25,436	138
2005	1								
2004	1	1						2,600	280
2003	16	11				2	5	75,550	66
2002	21	14				1	6	62,986	69
2001	23	11		1		3	6	109,696	44
2000	7	5				1	2	28,075	115
1998	22	13				3	10	39,682	59
1997	3	2						1,380	215
1996	15	4					1	5,656	149
1995	22	17		1		4	10	64,703	29
1994	24	15		1		2	8	44,145	39
1993	22	13		1	1	5	9	72,437	15
1991	13	7				1	5	11,630	81
Total	233	128		4	1	24	67	582,519	130

Year	Events Played	Cuts Made	1st	2nd	3rd	Top 10	Top 25	FedExCup Pts	FedExCup Rank	Earnings	Money Rank
2008	1										
2005	29	7				1	1			148,836	208
2004	28	15				1	4			397,606	157
2003	1	1								11,712	
2001	1										
2000	18	7					1			72,354	205
1999	24	15				1	2			182,245	161
1997	1										
1996	3	1								3,720	334
1995	4	3				1	2			46,415	207
1992	2	1								2,265	293
1991	1										
1988	25	5								11,417	211
1987	5	4								4,713	228
1986	28	13			1	1	4			35,308	156
1985	2										
Total	173	72			1	5	14			916,591	

# **CHAMPIONS TOUR CAREER SUMMARY**

Year	Events Played	Cuts Made	1st	2nd	3rd	Top 10	Top 25	Earnings	Money Rank
2012	2	1						8,280	154
Total	2	1						8,280	763

# D.J. Brigman



EXEMPT STATUS: Conditionally Exempt: Web.com Tour - Past SPECIAL INTERESTS: Working out, cooking, fishing, extreme

Champion / 2010, 2011

sports, bungee jumping

**EDUCATION:** University of New Mexico (1999, Human Resources)

TURNED PRO: 1999

Q-SCHOOL: 2004, 2006

Web.com Tour Graduate (2003, 2010)

BIRTHDATE: May 3, 1976

BIRTHPLACE: Clovis, New Mexico

RESIDENCE: Albuquerque, New Mexico

FAMILY: Delaney (11/16/01), Sasha (9/27/04), Pierce (10/12/06) JOINED TOUR: 2002

### **WEB.COM TOUR VICTORIES (2):**

2003 Permian Basin Charity Golf Classic. 2010 Nationwide Children's Hospital Invitational

HEIGHT: 6-4

WEIGHT: 195

# **BEST 2012 WEB.COM TOUR FINISHES:**

T2-News Sentinel Open Presented by Pilot.

#### 2012 HIGHLIGHTS:

Was elected chairman of the Web.com Tour's Player Advisory Council prior to the start of the season and re-elected to that same position at the conclusion of the campaign. Was afforded the honor of playing with former President Bill Clinton in the Pacific Rubiales Colombia Championship pro-am to start the season. Opened with a pair of 69s and finished T33 in Bogota...His first top 10 of the year (T8) came in May at the BMW Charity Pro-Am...In August, he shot

four rounds in the 60s at the News Sentinel Open, including a Sunday 63 that led to a T2 finish, his best since he won the Nationwide Children's Hospital Invitational in July 2010.

#### **PERSONAL:**

Lists "Top Gun" as his favorite movie and considered accepting an appointment to the Air Force Academy. "Based on commitments after graduation, I knew it would hamper my golf gameflying F-16s and then trying to find time to practice."...Biggest thrill in golf was making a 15-foot putt at the Web.com Tour Championship in 2003 to secure his PGA TOUR card...Favorite golf course is Pebble Beach GL. Would most like to play St. Andrews. First car was a Jeep Cherokee...Favorite professional team is the Dallas Cowboys...Superstitions include eating Lucky Charms cereal... Enjoys watching shows on the Food Network...Other favorites include the band U2, the book The Shack and Michael Jordan...Favorite city to visit is Queenstown, New Zealand, and he likes to vacation in Cabo San Lucas...Would round out his dream foursome with Ben Hogan, Jesus Christ and Mother Teresa...Not many people realize that he cuts out recipes when on the road and then cooks them while at home. Bucket list includes winning a major championship, becoming a grandfather, driving fast around a speedway and reading the entire Bible.

#### **PLAYER STATISTICS:**

Driving Distance	288.0	(98)
Driving Accuracy Percentage	63.28%	(88)
Greens in Regulation Percentage	70.02%	(31)
Putting Average	1.806	(101)

# MISC STATISTICS:

#### LARGEST WEB.COM TOUR PAYCHECK

\$144,000-2010 Nationwide Children's Hospital Invitational/1

# **WEB.COM TOUR CAREER SUMMARY**

Year	Events Played	Cuts Made	1st	2nd	3rd	Top 10	Top 25	Earnings	Money Rank
2012	24	11		1		2	3	82,526	66
2011	2	1						1,613	290
2010	25	15	1			4	9	246,769	18
2009	22	11			1	3	4	121,802	53
2008	21	12		1	1	4	8	197,513	30
2007	2	1				1	1	22,000	158
2006	24	15					2	43,994	111
2003	23	9	1	1		3	6	195,941	16
2002	19	10				1	3	47,098	83
1999	1								
Total	164	85	2	3	2	18	36	959,256	34

Year	Events Played	Cuts Made	1st	2nd	3rd	Top 10	Top 25	FedExCup Pts	FedExCup Rank	Earnings	Money Rank
2011	23	10					1	185	185	191,491	190
2008	1										
2007	22	11					2	192	192	268,205	183
2005	26	12					3			294,849	177
2004	27	12					3			356,943	160
Total	99	45					9			1,111,489	

# **Josh Broadaway**



**EXEMPT STATUS:** Conditionally Exempt: 17th qualifier from Quali-

fying Tournament, Money List 61-100

**HEIGHT:** 6-1 **WEIGHT:** 175

**BIRTHDATE:** July 14, 1978 **BIRTHPLACE:** Albany, Georgia

**EDUCATION:** Troy State University (2000, Business) **TURNED PRO:** 2000

RESIDENCE: Albany, Georgia

SPECIAL INTERESTS: Hunting, fishing

JOINED TOUR: 2003 onship...Also had five other starts, which resulted in hande

onship...Also had five other starts, which resulted in top-25 finishes, including a T13 at the Cox Classic and a T14 at the News Sentinel Open.

handed golfer to win a major championship. Lists winning the first annual Truck Cup in Fort Smith, Ark., among his highlights in golf.

### **WEB.COM TOUR BEST FINISHES:**

T3–2008 Miccosukee Championship. T3–2010 Fort Smith Classic. T3–2011 Price Cutter Charity Championship Presented by Dr Pepper

#### **BEST 2012 WEB.COM TOUR FINISHES:**

T9-TPC Stonebrae Championship.

#### 2012 HIGHLIGHTS:

Played a full season on the Web.com Tour and made 12 cuts in 24 starts...Only top-10 finish came in April when he was T9 at the TPC Stonebrae Champi-

#### PERSONAL:

Cut the grass at his home course during high school to make extra money. Credits his grandfather for giving him his start in golf...Lists Fred Couples as his hero. Named Albany's Athlete of the Year in 1995 and 1996 for baseball, basketball and golf. Is perhaps best known for playing golf cross-handed and putting left-handed. Began using the unorthodox style of play when he was age 5 and says it is a product of playing youth baseball and batting left-handed. Career goal is to become the first cross-

# **PLAYER STATISTICS:**

FAMILY: Wife, Tina; Alexander Thomas (10/4/05), Samuel Tanner

Driving Distance	293.6	(67)
Driving Accuracy Percentage	64.60%	(74)
Greens in Regulation Percentage	65.84%	(104)
Putting Average	1.773	(36)

#### **MISC STATISTICS:**

#### LARGEST WEB.COM TOUR PAYCHECK

**\$70,400**–2011 Nationwide Children's Hospital Invitational/T4

#### **WEB.COM TOUR CAREER SUMMARY**

Year	Events Played	Cuts Made	1st	2nd	3rd	Top 10	Top 25	Earnings	Money Rank
2012	24	12				1	7	74,929	75
2011	19	13			1	4	6	169,293	28
2010	24	10			1	1	2	50,345	98
2009	24	7				3	5	83,876	72
2008	26	14			1	5	9	172,881	36
2007	21	10					3	36,273	124
2006	29	12				1	5	57,112	91
2003	20	7					3	23,729	132
Total	187	85			3	15	40	668,439	104

Year	Events Played	Cuts Made	1st	2nd	3rd	Top 10	Top 25	FedExCup Pts	FedExCup Rank	Earnings	Money Rank
2011	1	1								17,357	
Total	1	1								17,357	

# **Andrew Buckle**



**EXEMPT STATUS:** Conditionally Exempt: Web.com Tour - Past RESIDENCE: Scottsdale, Arizona

Champion / 2004-2009

HEIGHT: 5-9

WEIGHT: 180

BIRTHDATE: September 24, 1982

BIRTHPLACE: Brisbane, Queensland, Australia

FAMILY: Single

SPECIAL INTERESTS: Movies, sleeping

TURNED PRO: 2002

Web.com Tour Graduate (2006)

# **WEB.COM TOUR VICTORIES (1):**

2006 Virginia Beach Open

# **PERSONAL:**

Lists Greg Norman as his hero...Using a cut-down putter, got his start in golf by following his older brother to golf clinics.

# **PLAYER STATISTICS:**

Driving Distance	287.8	(99)
Driving Accuracy Percentage	57.14%	(126)
Greens in Regulation Percentage	59.75%	(140)
Putting Average	1.825	(125)

# **MISC STATISTICS:**

**LARGEST WEB.COM TOUR PAYCHECK \$81,000**–2006 Virginia Beach Open/1

# BEST 2012 WEB.COM TOUR FINISHES:

T11–South Georgia Classic Presented by First State Bank and Trust Company.

# **WEB.COM TOUR CAREER SUMMARY**

Year	Events Played	Cuts Made	1st	2nd	3rd	Top 10	Top 25	Earnings	Money Rank
2012	22	6					1	26,710	135
2011	24	14				1	7	92,388	64
2010	27	14				2	8	94,511	72
2009	26	20			1	5	8	161,106	32
2008	11	6					3	34,273	124
2006	18	12	1	1	2	6	6	277,976	13
2005	2								
2004	2	1						1,618	328
2003	2	1						4,000	249
Total	134	74	1	1	3	14	33	692,581	98

Year	Events Played	Cuts Made	1st	2nd	3rd	Top 10	Top 25	FedExCup Pts	FedExCup Rank	Earnings	Money Rank
2008	15	8					2	194	194	170,264	202
2007	26	12				1	4	142	142	513,630	146
2006	2	1								18,497	
2004	1										
Total	44	21				1	6			702,391	

# Ariel Canete (odd-ee-UN conn-yay-TAY)



EXEMPT STATUS: Fully Exempt: PGA TOUR Latinoamérica, Lead-

ing Money Winner

**HEIGHT:** 5-7 **WEIGHT:** 160

BIRTHDATE: July 2, 1975

BIRTHPLACE: Santa Teresita, Argentina

RESIDENCE: Santa Teresita, Argentina

FAMILY: Wife, Lorena; Mia (3/30/10)

SPECIAL INTERESTS: Boca Juniors soccer

TURNED PRO: 1995

JOINED TOUR: 2013

# **WEB.COM TOUR BEST FINISHES:**

T35-1996 NIKE Inland Empire Open

#### **INTERNATIONAL VICTORIES:**

(3): 2003 Cordoba Open [Arg]. 2007 Joburg Open [Eur]. 2012 Abierto Norpatagonico [Arg].

#### 2012 HIGHLIGHTS:

Finished the season ranked first on the PGA TOUR Latinoamérica's order of merit to become the first recipient of the Roberto De Vicenzo Award. As the Tour's No. 1 player, he earned full status on the 2013

Web.com Tour. Earned \$91,395 in prize money. Collected two wins, six top fives, seven top 10s, 10 top 25s and missed only one cut in 11 starts... Won the TransAmerican Open presented by Corona in September at the La Herradura GC in Monterrey, Mexico. Shot 68-67-67-68 to win by two strokes and collect the first-place check of \$27,000... Won the Olivos Golf Classic-Copa Personal in early December at Olivos GC in Buenos Aires, Argentina. Claimed the tournament's trophy and blue jacket by posting rounds of 71-70-67-67 to win by two shots. The winner's check for \$22,500 secured his place atop the order of merit with one tournament to play...Finished T2 at the Roberto De Vicenzo Invitational Copa NEC...Had third-place showings at the Mundo Maya Open and the Dominican Republic Open...Was T5 at the 65th Arturo Calle Colombian Open. Earned his PGA TOUR Latinoamérica card by finishing ninth on the 2012 Tour de las Americas' order of merit, with five top 15s in as many starts...Won the Abierto Norpatagónico in March to record his third career Argentine Tour win.

# PERSONAL:

Started playing at the age of 12 at his hometown's Santa Teresita GC. His wife, Lorena, has caddied for him several times throughout his career...Is a big fan of Boca Juniors on the Argentine football league.

# **MISC STATISTICS:**

LARGEST WEB.COM TOUR PAYCHECK \$2,256-2004 BellSouth Panama Championship/T38

# **WEB.COM TOUR CAREER SUMMARY**

Year	Events Played	Cuts Made	1st	2nd	3rd	Top 10	Top 25	Earnings	Money Rank
2004	1	1						2,256	290
1996	7	1						980	233
1995	1	1						440	269
Total	10	3						3,676	

# **PGA TOUR CAREER SUMMARY**

Year	Events Played	Cuts Made	1st	2nd	3rd	Top 10	Top 25	FedExCup Pts	FedExCup Rank	Earnings	Money Rank
2008	1	1								33,267	
Total	1	1								33,267	

# **SUNSHINE TOUR 2012 SUMMARY**

Year	Events Played	Cuts Made	1st	Earnings	Money Rank	
2012	4	1		6,673	149	

# **Patrick Cantlay**



**EXEMPT STATUS:** Conditionally Exempt: 8th qualifier from Qualify-

ing Tournament, Money List 61-100

**HEIGHT:** 5-10 **WEIGHT:** 160

BIRTHDATE: March 17, 1992
BIRTHPLACE: Long Beach, California

RESIDENCE: Los Alamitos, California

FAMILY: Single

SPECIAL INTERESTS: Ping-pong, watching movies

TURNED PRO: 2012

JOINED TOUR: 2012

#### **WEB.COM TOUR BEST FINISHES:**

T2-2012 Chiquita Classic

#### **BEST 2012 WEB.COM TOUR FINISHES:**

TP2-Chiquita Classic.

#### **NATIONAL TEAMS:**

Walker Cup (1), 2011; Palmer Cup (1), 2011.

#### 2012 HIGHLIGHTS:

Made three starts as an amateur before turning professional in June...Played in 10 PGA TOUR events,

with his best showing a T31 at the Wyndham Championship in August...Played in the Masters Tournament as an amateur and made the cut, finishing T47...Also competed as an amateur in the Northern Trust Open (missed the cut) and the U.S. Open (T41)...Missed the cut in his professional debut, at the Travelers Championship...Finished T95 at the PGA TOUR National Qualifying Tournament...Enjoyed four Web.com Tour starts and contended in two, at the Chiquita Classic in September and the Winn-Dixie Jacksonville Open in October. At the Chiquita Classic in North Carolina, shot weekend rounds of 65-65 to force a playoff with Russell Henley, an extra session Henley won...At TPC Sawgrass' Dye's Valley Course, home of the Winn-Dixie Jacksonville Open, was tied for second through 54 holes, a stroke behind leader B.J. Staten. Eventually shot an 2-over 72 on the final day to drop into a T5...Finished the year 79th in earnings in four starts.

#### PERSONAL:

Started playing golf at age 3...Attended UCLA even though both his parents are USC grads...Has three younger siblings.

# **PLAYER STATISTICS:**

Driving Distance	293.5	(N/A)
Driving Accuracy Percentage	67.86%	(N/A)
Greens in Regulation Percentage	66.67%	(N/A)
Putting Average	1.762	(N/A)

#### **MISC STATISTICS:**

LARGEST WEB.COM TOUR PAYCHECK \$48,400-2012 Chiquita Classic/T2

#### **WEB.COM TOUR CAREER SUMMARY**

Year	Events Played	Cuts Made	1st	2nd	3rd	Top 10	Top 25	Earnings	Money Rank
2012	4	3		1		2	2	72,460	79
Total	5	4		1		2	2	74,770	674

Year	Events Played	Cuts Made	1st	2nd	3rd	Top 10	Top 25	FedExCup Pts	FedExCup Rank	Earnings	Money Rank
2012A	3	2									
2012	7	6								105,526	
2011A	5	5				1	4				
Total	19	14				2	5			281,026	

# Miguel Angel Carballo (car-BY-oh)



EXEMPT STATUS: Conditionally Exempt: 176th on 2012 PGA RESIDENCE: Bahia Blanca, Argentina

**TOUR Money List** 

**HEIGHT:** 5-10

WEIGHT: 176

BIRTHDATE: March 22, 1979

BIRTHPLACE: Bahia Blanca, Argentina

FAMILY: Wife, Maria Laura

SPECIAL INTERESTS: Fishing, movies, watching TV

TURNED PRO: 2002

Web.com Tour Graduate (2011)

# **WEB.COM TOUR VICTORIES (2):**

2007 Movistar Panama Championship. 2011 Children's Hospital Classic

#### **BEST 2012 WEB.COM TOUR FINISHES:**

T28-Soboba Golf Classic Presented by Hub International.

#### **INTERNATIONAL VICTORIES:**

(2): 2006 Guatemala Open. 2007 Panama Open.

# 2012 HIGHLIGHTS:

Finished his rookie season on the PGA TOUR No. 162 in the standings, failing to advance to the FedEx-Cup Playoffs. Finished T24 at the Valero Texas Open for the best of his two top-25 finishes.

#### **PERSONAL:**

Got his start in golf as a caddie at age 11. Learned to swing with a tree branch and earned money by selling golf balls he retreived from ponds...Lists Tiger Woods as his hero...Cites winning a playoff in his first professional tournament as his biggest thrill in golf...Called on his girlfriend as his caddie that week because money wasn't available to pay for another. Received his first set of clubs at age 13...Is the fifth of eight children.

### **PLAYER STATISTICS:**

Driving Distance	302.1	(N/A)
Driving Accuracy Percentage	62.50%	(N/A)
Greens in Regulation Percentage	63.89%	(N/A)
Putting Average	1.804	(N/A)

#### **MISC STATISTICS:**

LARGEST WEB.COM TOUR PAYCHECK \$99,000-2007 Movistar Panama Championship/1

# **WEB.COM TOUR CAREER SUMMARY**

Year	Events Played	Cuts Made	1st	2nd	3rd	Top 10	Top 25	Earnings	Money Rank
2012	2	2						8,533	182
2011	25	18	1	1		4	9	258,833	10
2010	26	12				1	5	66,291	86
2009	23	9					5	47,600	108
2008	27	14					5	62,049	95
2007	25	17	1		1	3	5	177,711	31
Total	129	73	2	1	1	8	29	624,770	111

Year	Events Played	Cuts Made	1st	2nd	3rd	Top 10	Top 25	FedExCup Pts	FedExCup Rank	Earnings	Money Rank
2012	25	13					2	162	162	269,980	176
Total	25	13					2			269,980	

# **Jason Caron**

**EXEMPT STATUS:** Conditionally Exempt / Minor Medical

**PERSONAL:** 

Began playing golf at age 8.

**HEIGHT:** 5-11 **WEIGHT:** 170

BIRTHDATE: July 25, 1972

**BIRTHPLACE:** Hyannis, Massachusetts

RESIDENCE: Jupiter, Florida

**WEB.COM TOUR BEST FINISHES:** 

T2–2001 Gila River Classic at Wild Horse Pass Development. 2–2002 Arkansas Classic

FAMILY: Single

SPECIAL INTERESTS: Wine collecting, fishing

EDUCATION: Charleston Southern University (1994, Business Man-

agement)

TURNED PRO: 1994

**Q-SCHOOL:** 1999, 2002

MISC STATISTICS:

LARGEST WEB.COM TOUR PAYCHECK

**\$48,600**–2002 Arkansas Classic/2

# **WEB.COM TOUR CAREER SUMMARY**

Year	Events Played	Cuts Made	1st	2nd	3rd	Top 10	Top 25	Earnings	Money Rank
2010	1								_
2009	7	4						9,094	197
2008	8	3						10,443	180
2007	28	21					7	81,490	72
2006	22	10			1	4	5	92,922	64
2005	24	9				1	4	44,132	100
2004	27	18			2	5	12	177,629	28
2002	22	17		1		6	10	155,044	20
2001	26	17		1		4	7	116,147	38
2000	1								
1999	2								
Total	168	99		2	3	20	45	686,899	99

Year	Events Played	Cuts Made	1st	2nd	3rd	Top 10	Top 25	FedExCup Pts	FedExCup Rank	Earnings	Money Rank
2010	1										
2009	1										
2006	1	1								29,260	
2004	1										
2003	29	9					1			172,292	183
2002	1	1								35,639	
2000	29	10					1			87,110	200
Total	63	21					2			324,300	

# Clodomiro Carranza (GLOW-doe-me-roe gaw-RUN-suh)



**EXEMPT STATUS:** Conditionally Exempt:

noamérica, Nos. 2-5 Money List

**HEIGHT:** 5-10 WEIGHT: 170

BIRTHDATE: April 26, 1982

PGA TOUR Lati-BIRTHPLACE: Rio Cuarto, Cordoba, Argentina

RESIDENCE: Rio Cuarto, Cordoba, Argentina

TURNED PRO: 2002

JOINED TOUR: 2013

# **WEB.COM TOUR BEST FINISHES:**

T13-2009 Panama CLARO Championship

#### **BEST 2012 WEB.COM TOUR FINISHES:**

T56-Panama Claro Championship.

#### **INTERNATIONAL VICTORIES:**

(3): 2008 Carlos Franco Invitational [Para]. 2012 Abierto de la Rioja [Arg], Abierto Termas de Rio Hondo [Arg].

#### 2012 HIGHLIGHTS:

Finished the season ranked third on the PGA TOUR Latinoamérica's order of merit to earn status to play the 2013 season on the Web.com Tour. Collected a win, two runner-up finishes, six top-10s and 10 top-25s while missing only one cut in 11 starts. Won the 59th Brazil Open presented by Credit Suise Hedging-Griffo in October at the Sao Fernando GC in Sao Paulo. Defeated Mexico's José de Jesús Rodríguez in a playoff hole after carding a finalround, 6-under 65 to tie for first at 15-under par 269...Earned his PGA TOUR Latinoamérica card by finishing as the 15th-ranked player on the Tour de | \$10,600-2009 Panama CLARO Championship/T13

las Americas order of merit...Won the Abierto de la Rioja and the Abierto Termas de Rio Hondo to finish first on the Argentine Tour's ranking.

#### PERSONAL:

As a child, his relatives and friends shortened his name to "Miri" and the nickname has stuck.

#### MISC STATISTICS:

LARGEST WEB.COM TOUR PAYCHECK

# **WEB.COM TOUR CAREER SUMMARY**

Year	Events Played	Cuts Made	1st	2nd	3rd	Top 10	Top 25	Earnings	Money Rank
2009	2	2					1	12,667	181
Total	3	3					1	14,542	

Year	Events Played	Cuts Made	1st	2nd	3rd	Top 10	Top 25	FedExCup Pts	FedExCup Rank	Earnings	Money Rank
2003	1										
Total	1										

# Alex Cejka (CHAY-kuh)



**EXEMPT STATUS:** Fully Exempt: # Nearest 50 - 6th Web.com Tour

qualifier at 2012 PGA TOUR Qualifying Tournament

**HEIGHT:** 5-10 **WEIGHT:** 170

BIRTHDATE: December 2, 1970

**BIRTHPLACE:** Marienbad, Czech Republic (of German nationality)

**RESIDENCE:** Las Vegas, Nevada

FAMILY: Fiancee, Alyssa

SPECIAL INTERESTS: Fishing, motorcycles, boating

TURNED PRO: 1989

Q-SCHOOL: 2002, 2005, 2006

JOINED TOUR: 2013

#### **WEB.COM TOUR BEST FINISHES:**

4-2002 Holden Clearwater Classic

#### **BEST 2012 WEB.COM TOUR FINISHES:**

T57-Stadion Classic at UGA.

#### 2012 HIGHLIGHTS:

Played out of a Major Medical Extension but failed to earn \$323,264 in first five PGA TOUR starts to extend his exemption. Ended the year with 12 starts,

a T18 at the Zurich Classic of New Orleans his best outing...Made two Web.com Tour starts, making the cut at the Stadion Classic at UGA and finishing T57 in Athens, Ga. Shot a bogey-free 66 in the final round of the PGA TOUR Qualifying Tournament at PGA West Stadium Course but his 15-under total came up two strokes short of what he needed to regain his Tour card.

# **PERSONAL:**

Fled Communist Czechoslovakia (now Czech Republic) at age 9 as a refugee, traveling by foot and train, by swimming and biking with his father to \$25,224-2002 Holden Clearwater Classic/4

Yugoslavia, Italy and Switzerland before settling in Frankfurt, Germany. Has fulfilled his life-long dream of playing on the PGA TOUR from the hardships he and his family suffered under Communism to enjoy the freedom of opportunity in America... Was a great ice hockey and soccer player but saw Bernhard Langer play and switched to golf...Fiancee, Alyssa, played college golf, and his brother-in-law played on the Web.com Tour.

#### **MISC STATISTICS:**

LARGEST WEB.COM TOUR PAYCHECK

#### **WEB.COM TOUR CAREER SUMMARY**

Year	Events Played	Cuts Made	1st	2nd	3rd	Top 10	Top 25	Earnings	Money Rank
2012	2	1						1,691	270
2011	1								
2007	1								
2002	5	3				1	2	33,967	104
Total	10	4				1	2	35,658	863

### **PGA TOUR CAREER SUMMARY**

Year	Events Played	Cuts Made	1st	2nd	3rd	Top 10	Top 25	FedExCup Pts	FedExCup Rank	Earnings	Money Rank
2012	12	7					2	177	177	218,117	183
2011	21	11					2	134	134	344,902	163
2010	28	13			1	4	6	103	103	904,253	108
2009	25	16				3	9	116	116	953,664	95
2008	25	13				4	5	120	120	893,998	117
2007	25	17				4	6	124	124	868,303	120
2006	30	16			1	2	3			525,484	145
2005	31	15					5			510,082	140
2004	24	16		1		3	7			1,313,483	54
2003	30	20		1		4	7			1,182,883	60
2002	1										
2001	1	1					1			57,310	
2000	1										
1999	2	2								6,800	304
1997	1										
1996	10	5				1	2			134,961	143
Total	268	152		2	2	25	55			7,914,240	165

# **EUROPEAN TOUR 2012 SUMMARY**

Year	Events Played	Cuts Made	1st	Earnings	Money Rank	
2012	9	6		71,521	183	

#### **ASIAN TOUR 2012 SUMMARY**

Year	Events Played	Cuts Made	1st	Earnings	Money Rank
2012	2	2		18,800	200

# **Barry Cheesman**



**EXEMPT STATUS:** Conditionally Exempt: Veteran Member

HEIGHT: 6-1
WEIGHT: 230

**BIRTHDATE:** August 29, 1959 **BIRTHPLACE:** Galesburg, Illinois

RESIDENCE: Sarasota, Florida

FAMILY: Wife, Kerry; Aaron (9/25/81)

SPECIAL INTERESTS: Family, baseball

TURNED PRO: 1986

JOINED TOUR: 1990

# **WEB.COM TOUR VICTORIES (2):**

1990 Ben Hogan Quail Hollow Open. 1997 NIKE

Hershey Open

# PERSONAL:

Played professional baseball as a minor-league catcher in three different organizations. Son, Aaron, played baseball in the Philadelphia Phillies' organi-

zation.

# **MISC STATISTICS:**

**LARGEST WEB.COM TOUR PAYCHECK** \$50,600–2002 Albertsons Boise Open/T2

#### **WEB.COM TOUR CAREER SUMMARY**

Year	Events Played	Cuts Made	1st	2nd	3rd	Top 10	Top 25	Earnings	Money Rank
2006	11	3				1	1	18,356	149
2005	21	11					2	36,261	113
2004	25	10		1		2	6	95,845	63
2003	24	11					3	39,156	100
2002	25	15		1	1	4	7	144,948	24
2001	9	4					2	15,715	153
1997	25	19	1	1		7	13	120,033	6
1994	1								
1992	6	4				2	2	7,193	121
1991	2	1					1	1,600	192
1990	27	19	1		1	3	10	44,068	13
Total	176	97	2	3	2	19	47	523,175	159

# **PGA TOUR CAREER SUMMARY**

Year	Events Played	Cuts Made	1st	2nd	3rd	Top 10	Top 25	FedExCup Pts	FedExCup Rank	Earnings	Money Rank
2003	2	1					1			32,910	
2002	1	1								4,263	
2001	16	6				1	1			109,635	195
2000	35	13					6			277,918	141
1999	34	17				3	3			417,728	95
1998	32	15			1	2	5			310,535	100
1995	1	1								1,960	352
1994	1										
1993	30	13				1	2			66,748	168
1992	1	1								722	312
1991	28	6					1			25,156	200
1990	1										
1989	8	2					2			11,155	207
1988	30	6					2			26,476	183
Total	220	82			1	7	23			1,285,205	

# **CHAMPIONS TOUR CAREER SUMMARY**

Year	Events Played	Cuts Made	1st	2nd	3rd	Top 10	Top 25	Earnings	Money Rank
2012	1	1						1,156	197
Total	1	1						1,156	

# John Chin



**EXEMPT STATUS:** Conditionally Exempt: 59th qualifier from Quali-

fying Tournament, Money List 61-100

**HEIGHT:** 5-10 **WEIGHT:** 185

**BIRTHDATE:** April 24, 1987 **BIRTHPLACE:** Fairfax, Virginia

RESIDENCE: Temecula, California

FAMILY: Single

SPECIAL INTERESTS: Football, TV

**EDUCATION:** University of California-Irvine (2010, Sociology)

TURNED PRO: 2010

JOINED TOUR: 2011

#### **WEB.COM TOUR BEST FINISHES:**

T7-2012 Mylan Classic

#### **BEST 2012 WEB.COM TOUR FINISHES:**

T7-Mylan Classic.

#### **NATIONAL TEAMS:**

Palmer Cup (1), 2010.

#### 2012 HIGHLIGHTS:

Made the cut in 11 of 21 starts. Fired an opening round 66 at the Mylan Classic and finished the tournament T7, his best finish on the Web.com Tour.

Collected his first top-10 of the year with a T7 at the Mylan Classic near Pittsburgh. Highlight of the week were back-to-back eagles in the third round at Southpointe GC. Holed a 15-foot putt for eagle at the par-5 eighth hole and then holed a pitching wedge at the par-4 ninth.

# PERSONAL:

Plays lefthanded...Golf instructors include Don Brown and Randy Wood...Biggest thrill in golf is getting the call for being on the Palmer Cup...Favorite course he has played in Riviera CC...Always marks his ball with a quarter from the 1960s...Favorite websites are facebook.com, espn.com and weatherchannel.com...Favorite pro team is the Los Angeles Lakers...Favorite TV show is "The Simpsons." Favorite movies are anyting with Denzel Washing-

ton. Favorite entertainers are Kanye West and Eminem. Favorite book is Golf is Not a Game of Perfect. Favorite athlete to watch is Kobe Bryant...Keeps almonds and beef jerky in his golf bag for a snack...Dream foursome includes Bubba Watson, Lee Trevino and David Feherty...Favorite quote is "Our best is better than the rest."

# **PLAYER STATISTICS:**

Driving Distance	302.6	(21)
Driving Accuracy Percentage	61.66%	(101)
Greens in Regulation Percentage	67.33%	(81)
Putting Average	1.781	(53)

#### **MISC STATISTICS:**

LARGEST WEB.COM TOUR PAYCHECK

\$17,460-2012 Mylan Classic/T7

#### **WEB.COM TOUR CAREER SUMMARY**

Year	Events Played	Cuts Made	1st	2nd	3rd	Top 10	Top 25	Earnings	Money Rank
2012	21	11				1	4	51,165	104
2011	1	1						3,410	231
2010	3	1						2,140	264
Total	25	13				1	4	56,715	747

Year	Events Played	Cuts Made	1st	2nd	3rd	Top 10	Top 25	FedExCup Pts	FedExCup Rank	Earnings	Money Rank
2010	1										
Total	1										

# Daniel Chopra (chope-RAH)



EXEMPT STATUS: Conditionally Exempt: 188th on 2012 PGA FAMILY: Wife, Samantha; Casper Skywalker and Coco Sydney

TOUR Money List

**HEIGHT:** 6-0 **WEIGHT:** 180

**BIRTHPLACE:** December 23, 1973 **BIRTHPLACE:** Stockholm, Sweden **RESIDENCE:** Orlando, Florida

SPECIAL INTERESTS: Television, reading, film, snooker

(2010)

TURNED PRO: 1992 Q-SCHOOL: 2003

Web.com Tour Graduate (2011)

# **WEB.COM TOUR VICTORIES (3):**

2004 First Tee Arkansas Classic. 2004 Henrico County Open. 2011 Fresh Express Classic at TPC

Stonebrae

#### **BEST 2012 WEB.COM TOUR FINISHES:**

T20-Chiquita Classic.

#### INTERNATIONAL VICTORIES:

(9): 1993 Johor Bahru Open [Malaysia], Swedish International Championship. 1994 Classic Indian Masters, Jamtland Open [EurChall], Challenge Chargeurs [EurChall], Indian PGA Championship, Malaysian PGA Championship. 1995 Taiwan Open [Asia]. 2001 Mercuries Masters [Asia].

#### 2012 HIGHLIGHTS:

On the Web.com Tour, claimed two top-25 finishes in 11 starts, with a season-best T20 at the Chiguita Classic...On the PGA TOUR, finished the season No. 206 in the FedExCup standings, with just six made cuts in 21 starts. Playing a practice round at Pebble Beach GL, had aces on Nos. 7 and 17, with odds placed on that occurring at 67 million-to-1 according to the Hole-In-One Registry...Only top-25 finishes came in his last two starts, a T15 at The McGladrey Classic and a T19 at the Children's Miracle Network Hospitals Classic...In mid-December, finished T6 at the Thailand Golf Championship on the Asian Tour...A week later, posted rounds of 66-68-69 in the rain-shortened Iskandar Johor Open in Malaysia to finish fourth at 13-under, five strokes behind winner Sergio Garcia.

#### PERSONAL:

Moved to India at age 7 and was raised by grandparents. Won the All-India Junior Golf Championship at age 14. Won two more Indian Junior titles plus the Doug Sanders World Junior title...Born to a Swedish mother and Indian father...In 1995, became the first person to hit a golf ball off the Great Wall of China.

#### **MISC STATISTICS:**

#### LARGEST WEB.COM TOUR PAYCHECK

**\$108,000**–2011 Fresh Express Classic at TPC Stonebrae/1

#### **WEB.COM TOUR CAREER SUMMARY**

Year	Events Played	Cuts Made	1st	2nd	3rd	Top 10	Top 25	Earnings	Money Rank
2012	11	6					2	21,940	152
2011	23	12	1		1	3	7	225,637	19
2010	2								
2004	3	3	2			2	3	182,130	27
2003	22	19			1	7	13	178,799	21
2002	25	8				2	3	41,269	90
Total	87	49	3		2	14	29	659,751	108

### **PGA TOUR CAREER SUMMARY**

Year	Events Played	Cuts Made	1st	2nd	3rd	Top 10	Top 25	FedExCup Pts	FedExCup Rank	Earnings	Money Rank
2012	21	6					2	206	206	192,198	188
2011	2	1						239	239	15,411	247
2010	28	8					3	185	185	311,405	176
2009	28	16				2	5	97	97	814,331	103
2008	27	15	1			1	4	102	102	1,630,690	52
2007	34	20	1		1	3	6	115	115	1,755,110	48
2006	33	22		1		6	9			1,530,455	54
2005	34	19				2	9			893,368	90
2004	33	20				3	5			763,253	108
Total	240	127	2	1	1	17	43			7,906,221	166

### **ASIAN TOUR 2012 SUMMARY**

Year	Played	Made	1st	Earnings	Money Rank
2012	2	2		124,560	39

# **Paul Claxton**



EXEMPT STATUS: Fully Exempt: Top Finisher from Prior Year FAMILY: Wife, Paula; Parker (3/15/04), Polly Jane (12/14/06)

Money List (26-60)

HEIGHT: 6-0 WEIGHT: 150

BIRTHDATE: February 9, 1968

BIRTHPLACE: Vidalia, Georgia

RESIDENCE: Sea Island, Georgia

SPECIAL INTERESTS: Football, basketball, tennis EDUCATION: University of Georgia (1992, Business)

TURNED PRO: 1993

Q-SCHOOL: 1996, 2001, 2004

Web.com Tour Alumnus JOINED TOUR: 1995

### **WEB.COM TOUR VICTORIES (2):**

2001 BUY.COM Louisiana Open. 2007 Melwood

Prince George's County Open

### **BEST 2012 WEB.COM TOUR FINISHES:**

T2-Chitimacha Louisiana Open.

#### 2012 HIGHLIGHTS:

Made the cut in 18 of 26 starts and had three top-10 and seven top-25 finishes to end the season No. 32 on the money list. Ranked in the top 20 in both Driving Accuracy and Greens in Regulation...Finished third at the inaugural Chile Classic, thanks to solid play all week. Chances for victory were derailed with

a double bogey at the par-3 11th Sunday. Wound up four strokes back of eventual winner Paul Haley...Followed up with a T2 finish at the Chitimacha Louisiana Open in his next start two weeks later. Played the first 45 holes without a bogey and hovered near the lead on the strength of crisp iron play. Tied for first in Greens in Regulation while posting a 16-under 268 total, eight shots back of winner Casey Wittenberg. Second straight runner-up effort moved him to No. 5 on the money list after only four events...Tied for seventh at the Stadion Classic at UGA, his eighth straight cut to open the seasonmarking his best career start on any Tour...After a missed cut at the BMW Charity Pro-Am, he finished T16 at The Rex Hospital Open in Raleigh and then qualified for the U.S. Open the next day...At The Olympic Club, posted scores of 75-77 and missed the cut in San Francisco, his second career Open start (T23 in 2005)...Struggled through the latter part

of the season and would not finish higher than T22 in any of his final 15 starts. Missed the cut in his six starts prior to the Web.com Tour Championship. where he wound up T39 to end the year No. 32 on the money list.

#### **PLAYER STATISTICS:**

Driving Distance	283.0	(120)
Driving Accuracy Percentage	70.50%	(16)
Greens in Regulation Percentage	70.92%	(18)
Putting Average	1.808	(106)

#### **MISC STATISTICS:**

#### LARGEST WEB.COM TOUR PAYCHECK

\$108,000-2007 Melwood Prince George's County

# **WEB.COM TOUR CAREER SUMMARY**

Year	Events Played	Cuts Made	1st	2nd	3rd	Top 10	Top 25	Earnings	Money Rank
2012	26	18		1	1	3	7	164,394	32
2011	26	17			1	3	11	140,544	40
2010	27	18				5	7	153,595	42
2009	26	8				2	5	63,414	90
2008	5	1						2,573	245
2007	23	10	1	2		4	6	274,004	10
2006	30	16		1		2	5	125,668	45
2004	28	22				2	9	98,269	61
2003	28	19		1	1	4	9	171,594	27
2002	1	1						2,250	262
2001	26	15	1			2	10	158,920	17
2000	28	19		1		3	9	137,788	33
1999	28	16				4	9	65,678	40
1998	28	18				2	8	42,296	55
1997	6	2						1,764	198
1996	27	20				1	11	42,947	48
1995	29	22		1	1	3	10	56,159	39
1994	1	1						753	236
Total	394	243	2	7	4	40	116	1,702,609	2

Year	Events Played	Cuts Made	1st	2nd	3rd	Top 10	Top 25	FedExCup Pts	FedExCup Rank	Earnings	Money Rank
2012	1										
2009	1										
2008	23	8					1	212	212	116,678	218
2005	29	11					3			269,701	183
2002	29	13					2			156,696	184
1998	1										
1997	23	10					2			79,118	177
Total	107	42		·			8			622,192	

# Tommy Cocha (COE-chuh)



EXEMPT STATUS: Conditionally Exempt: PGA TOUR Lati- BIRTHPLACE: Salta, Argentina

noamérica, Nos. 2-5 Money List

RESIDENCE: Buenos Aires, Argentina

 HEIGHT:
 5-6

 WEIGHT:
 125

 BIRTHDATE:
 n/a

 JOINED TOUR:
 2013

# **WEB.COM TOUR BEST FINISHES:**

T33-2012 Panama Claro Championship

#### **BEST 2012 WEB.COM TOUR FINISHES:**

T33-Panama Claro Championship.

#### 2012 HIGHLIGHTS:

Finished the PGA TOUR Latinoamérica season ranked fifth on the order of merit. Earned status to play the 2013 season on the Web.com Tour. Collected a win, a runner-up finish, three top-10s and

five top-25s, while making seven cuts in 11 starts. Became the first champion on the PGA TOUR Latinoamérica, taking a five-stroke win at the Mundo Maya Open presented by Corona in September. Shot 68-64-66-68 and claimed a \$27,000 check for his efforts at the Yucatan CC in Merida, Mexico. It was his first career win as a professional...The following week, at the La Herradura Club in Monterrey, Mexico, he went on to finish solo second at the TransAmerican Open presented by Corona. Because of his strong early play, he led the Tour's order of merit for the first six weeks of the season...Earned his PGA TOUR Latinoamérica card as the 13thranked player on the Tour de las Americas' order of merit...Granted an exemption into the Web.com Tour's Panama Championship and finished T33.

#### PERSONAL:

A native of Salta, Argentina, where he was born to a family of golfers. Began playing at age 3. His older brother Rafael, a graduate of Western Kentucky University, caddied for him for most of the PGA TOUR Latinoamérica season in 2012, including at his win at the Mundo Maya Open...Likes soccer and spending time with his friends.

#### **MISC STATISTICS:**

LARGEST WEB.COM TOUR PAYCHECK \$3,190-2012 Panama Claro Championship/T33

#### **WEB.COM TOUR CAREER SUMMARY**

Year	Events Played	Cuts Made	1st	2nd	3rd	Top 10	Top 25	Earnings	Money Rank
2012	1	1						3,190	227
Total	2	1						3,190	

Year	Events Played	Cuts Made	1st	2nd	3rd	Top 10	Top 25	FedExCup Pts	FedExCup Rank	Earnings	Money Rank
2011	1										
Total	1										

# **Gavin Coles**



**EXEMPT STATUS:** Conditionally Exempt: 179th on 2012 PGA

**TOUR Money List** 

HEIGHT: 5-5 WEIGHT: 160

BIRTHDATE: October 19, 1968

BIRTHPLACE: Bathurst, New South Wales, Australia

RESIDENCE: Winter Garden, Florida

**FAMILY:** Wife, Robyn; Bradley (9/1/96), Matthew (4/3/99),

SPECIAL INTERESTS: Family, social rounds of golf with his mates

TURNED PRO: 1992

Web.com Tour Graduate (2002, 2004, 2006, 2011)

JOINED TOUR: 2002

# **WEB.COM TOUR VICTORIES (5):**

2002 Jacob's Creek Open Championship. 2004 New Zealand PGA Championship. 2006 Legend Financial Group Classic Presented by Cynergies Solutions. 2008 Chitimacha Louisiana Open Pres'd by Dynamic Industries. 2011 Winn-Dixie Jacksonville Open Presented by Planters

#### **BEST 2012 WEB.COM TOUR FINISHES:**

T20-News Sentinel Open Presented by Pilot.

#### 2012 HIGHLIGHTS:

Finished No. 169 in the FedExCup standings, failing to advance to the FedExCup Playoffs. Made the cut in 13 of 23 starts, with a T19 at the RBC Canadian Open his best outing.

#### **PERSONAL:**

Hometown of Bathurst is famous in Australia for having the biggest car race of the year. Normally the population of the town would be 30,000, however on the weekend of the race, the town swells to 150,000...Favorite college team is the Florida Gators. Favorite professional team is the Green Bay Packers. Favorite movie is "Transformers." Favorite food is an Aussie meat pie...Biggest thrill outside of golf is delivering second son on the kitchen floor.

# **PLAYER STATISTICS:**

Driving Distance	273.3	(N/A)
Driving Accuracy Percentage	71.82%	(N/A)
Greens in Regulation Percentage	68.75%	(N/A)
Putting Average	1.707	(N/A)

#### MISC STATISTICS:

#### LARGEST WEB.COM TOUR PAYCHECK

\$139,248-2004 New Zealand PGA Championship/1

#### **WEB.COM TOUR CAREER SUMMARY**

Year	Events Played	Cuts Made	1st	2nd	3rd	Top 10	Top 25	Earnings	Money Rank
2012	3	1					1	5,825	197
2011	24	9	1	1		4	4	229,991	17
2010	23	17				3	10	157,064	38
2009	24	17			2	3	7	161,734	31
2008	8	3	1		1	2	3	142,000	48
2007	1								
2006	23	14	1	2		3	8	239,141	16
2004	25	12	1			2	5	198,683	20
2003	4	2						5,910	222
2002	21	11	1	1		4	6	189,745	13
Total	157	87	5	4	3	21	45	1,340,067	7

Year	Events Played	Cuts Made	1st	2nd	3rd	Top 10	Top 25	FedExCup Pts	FedExCup Rank	Earnings	Money Rank
2012	23	13					1	169	169	247,561	179
2008	16	11				1	4	146	146	455,003	159
2007	28	16				2	4	133	133	511,353	147
2006	5	3								34,674	238
2005	22	13				1	2			359,523	169
2003	28	7								55,350	227
Total	122	63				4	11			1,663,463	

# **Chad Collins**



EXEMPT STATUS: Fully Exempt: # Nearest 50 - 19th Web.com Tour FAMILY: Single

qualifier at 2012 PGA TOUR Qualifying Tournament

HEIGHT: 5-9 WEIGHT: 175

BIRTHDATE: September 20, 1978

BIRTHPLACE: Indianapolis, Indiana RESIDENCE: Cloverdale, Indiana

SPECIAL INTERESTS: Fitness, fishing, hunting, camping

**EDUCATION:** Methodist College (2001, Business Administration)

TURNED PRO: 2001

Web.com Tour Graduate (2007, 2009)

JOINED TOUR: 2005

#### **WEB.COM TOUR VICTORIES (2):**

2005 Henrico County Open Pres'd by Saxon Capital, Inc.. 2009 Miccosukee Championship

# **BEST 2012 WEB.COM TOUR FINISHES:**

T29-Miccosukee Championship.

# 2012 HIGHLIGHTS:

Played on the PGA TOUR with a Major Medical Extension. Coupled with 2011 earnings of \$183,510 had nine events to earn \$484,656, equaling No. 125 from 2011. Failed to do so, however, missing the cut in all nine starts...Made the cut in three of eight starts on the Web.com Tour.

#### **PERSONAL:**

Lists his father and Elvis Presley as his heroes...If he weren't a golfer, says he would be in farming...Favorite website is ebay.com...Never travels without his pillow and alarm clock...Favorite college team is Notre Dame...Not many people know he sleeps with earplugs every night.

# **PLAYER STATISTICS:**

Driving Distance	273.8	(N/A)
Driving Accuracy Percentage	60.95%	(N/A)
Greens in Regulation Percentage	62.32%	(N/A)
Putting Average	1.802	(N/A)

#### MISC STATISTICS:

LARGEST WEB.COM TOUR PAYCHECK \$112,500-2009 Miccosukee Championship/1

#### **WEB.COM TOUR CAREER SUMMARY**

Year	Events Played	Cuts Made	1st	2nd	3rd	Top 10	Top 25	Earnings	Money Rank
2012	8	3						8,252	185
2009	25	18	1	3		7	12	415,114	2
2007	28	16		1		5	9	209,876	23
2006	26	13		1	1	6	7	180,167	28
2005	25	15	1			3	5	152,795	31
2004	5	4				1	2	31,150	119
2002	1								
2001	1	1						2,841	230
Total	120	70	2	5	1	22	35	1,000,195	29

Year	Events Played	Cuts Made	1st	2nd	3rd	Top 10	Top 25	FedExCup Pts	FedExCup Rank	Earnings	Money Rank
2012	9										
2011	16	7					1	192	192	183,510	194
2010	26	18				3	7	96	96	815,961	119
2008	24	12					4	197	197	339,959	174
2006	1	1								29,459	
Total	76	38				3	12			1,368,888	

# **Michael Connell**



**EXEMPT STATUS:** Conditionally Exempt: 41st qualifier from Quali-

fying Tournament, Money List 61-100

HEIGHT: 6-1
WEIGHT: 195

**BIRTHDATE:** July 2, 1975 **BIRTHPLACE:** Dallas, Texas **RESIDENCE:** Houston, Texas

FAMILY: Wife, JaNette; Katherine Elizabeth (6/4/09)

SPECIAL INTERESTS: Outdoors, reading

EDUCATION: Mississippi State University (1998, Banking and Fi-

nance)

**TURNED PRO:** 1998 **Q-SCHOOL:** 2005

#### **WEB.COM TOUR BEST FINISHES:**

10–2012 Pacific Rubiales Colombia Championship presented by Samsung

# **BEST 2012 WEB.COM TOUR FINISHES:**

10-Pacific Rubiales Colombia Championship presented by Samsung.

#### 2012 HIGHLIGHTS:

Made 12 cuts in 23 starts on the Web.com Tour, with his best result a solo 10th in his first start at the Pacific Rubiales Colombia Championship in February. Finished the season No. 100 on the Web.com Tour money list, with \$54,799 in official earnings.

### **PERSONAL:**

Lists Pebble Beach GL as his favorite golf course. Would most like to play Pine Valley GC and Augusta National. First car was a 1968 Ford Mustang. Would round out his dream foursome with his dad, uncle and brother. Wife, Janette, swam competitively for the University of Texas.

#### **PLAYER STATISTICS:**

Driving Distance	276.3	(134)
Driving Accuracy Percentage	70.02%	(19)
Greens in Regulation Percentage	62.74%	(131)
Putting Average	1.792	(77)

# MISC STATISTICS:

# LARGEST WEB.COM TOUR PAYCHECK

**\$16,200**–2012 Pacific Rubiales Colombia Championship presented by Samsung/10

# **WEB.COM TOUR CAREER SUMMARY**

Year	Events Played	Cuts Made	1st	2nd	3rd	Top 10	Top 25	Earnings	Money Rank
2012	23	12				1	3	54,799	100
2011	1								
2010	1	1						1,549	287
2006	4	2					1	12,683	171
2005	1	1						1,654	312
2004	2	1						2,708	278
2003	1								
2002	2	1						1,674	280
2001	1								
2000	1								
1999	1								
Total	38	18				1	4	75,067	673

Year	Events Played	Cuts Made	1st	2nd	3rd	Top 10	Top 25	FedExCup Pts	FedExCup Rank	Earnings	Money Rank
2011	26	12					2	155	155	309,362	169
2010	25	19				2	7	144	144	846,459	115
2006	22	4					1			97,771	216
2002	2	1								8,976	
2001	1										
Total	76	36				2	10			1,262,568	

# Franklin Corpening



**EXEMPT STATUS:** Conditionally Exempt: 43rd qualifier from Quali-

fying Tournament, Money List 61-100

**HEIGHT:** 6-1 **WEIGHT:** 185

BIRTHDATE: October 28, 1984

BIRTHPLACE: Fort Worth, Texas

**RESIDENCE:** Fort Worth, Texas

FAMILY: Single

SPECIAL INTERESTS: Fitness, live music

**EDUCATION:** Texas Christian University (2008, Communications)

TURNED PRO: 2008

JOINED TOUR: 2013

### **WEB.COM TOUR BEST FINISHES:**

T62-2008 WNB Golf Classic

# 2012 HIGHLIGHTS:

Advanced to the final stage of the PGA TOUR Qualifying Tournament for the first time and earned conditional status on the Web.com Tour after finishing T125...Played four events on the Adams Golf Pro Tour Series with his best finish a solo seventh at the

Beaumont Open in September...Made six starts on the NGA Hooters Tour.

# PERSONAL:

Favorite golf memory is playing with his dad at Pebble Beach...Favorite food is from Whataburger...Twitter account is @FTankCorpening...Not many people know that he wants to be on "American Idol."...Never travels without his iPod.

### **PLAYER STATISTICS:**

Driving Distance	306.0	(N/A)
Driving Accuracy Percentage	60.71%	(N/A)
Greens in Regulation Percentage	63.89%	(N/A)
Putting Average	1.913	(N/A)

### **MISC STATISTICS:**

**LARGEST WEB.COM TOUR PAYCHECK \$1,496**–2008 WNB Golf Classic/T62

# **WEB.COM TOUR CAREER SUMMARY**

Year	Events Played	Cuts Made	1st	2nd	3rd	Top 10	Top 25	Earnings	Money Rank
2010	1								_
2008	1	1						1,496	300
Total	2	1						1,496	

# **Chris Couch**



EXEMPT STATUS: Conditionally Exempt: 170th on 2012 PGA FAMILY: Christian (9/13/00), Cayden (6/4/04), Cora (6/12/09)

**TOUR Money List** 

HEIGHT: 6-4

WEIGHT: 225

BIRTHDATE: May 1, 1973

BIRTHPLACE: Fort Lauderdale, Florida

RESIDENCE: Gainesville, Florida

SPECIAL INTERESTS: Fishing, video games, playing with sons

**EDUCATION:** University of Florida (1995)

TURNED PRO: 1995 **Q-SCHOOL**: 1998

Web.com Tour Graduate (2003, 2005)

JOINED TOUR: 2001

# **WEB.COM TOUR VICTORIES (5):**

2001 BUY.COM Florida Classic. 2003 Oregon Classic. 2003 Nationwide Tour Championship. 2005 Rheem Classic Pres'd by Times Record. 2005 LaSalle Bank Open

# 2012 HIGHLIGHTS:

Failed to advance to the FedExCup Playoffs for the first time in three years, finishing No. 157 in the standings. Four rounds in the 60s led to a season-

best T13 at the True South Classic.

# **MISC STATISTICS:**

LARGEST WEB.COM TOUR PAYCHECK \$135,000-2005 LaSalle Bank Open/1

# **WEB.COM TOUR CAREER SUMMARY**

Year	Events Played	Cuts Made	1st	2nd	3rd	Top 10	Top 25	Earnings	Money Rank
2008	1	1						1,693	288
2005	21	10	2	1		5	7	337,205	3
2004	1								
2003	21	13	2	2		6	9	342,874	4
2002	23	10					4	33,072	108
2001	26	14	1			3	7	145,536	25
2000	27	14			1	3	5	74,764	66
1998	25	13				1	5	28,349	72
1997	17	8				1	5	23,175	79
Total	162	83	5	3	1	19	42	986,668	32

Year	Events Played	Cuts Made	1st	2nd	3rd	Top 10	Top 25	FedExCup Pts	FedExCup Rank	Earnings	Money Rank
2012	21	10					3	157	157	335,848	170
2011	21	16				3	5	94	94	922,496	99
2010	23	11				2	5	79	79	888,146	109
2009	8	3						209	209	56,665	222
2007	30	10					4	153	153	355,386	167
2006	27	10	1			1	4			1,356,731	66
2005	1	1					1			96,667	
2004	24	4				1	1			100,283	217
1999	30	6				1	1			121,752	181
1990A	1										
Total	186	71	1			8	24			4,233,973	255

# Vince Covello



**EXEMPT STATUS:** Fully Exempt: # Nearest 50 - 3rd Web.com Tour

qualifier at 2012 PGA TOUR Qualifying Tournament

HEIGHT: 6-2 WEIGHT: 190

BIRTHDATE: November 26, 1982

BIRTHPLACE: Philadelphia, Pennsylvania

RESIDENCE: Ponte Vedra Beach, Florida

FAMILY: Single

SPECIAL INTERESTS: Snowboarding, golf club building and repair

**EDUCATION:** University of North Florida

TURNED PRO: 2004 JOINED TOUR: 2013

### **WEB.COM TOUR BEST FINISHES:**

T21-2010 Winn-Dixie Jacksonville Open Presented

Will be a rookie on the Web.com Tour in

2013...Monday-qualifier at the Preferred Health Sys-

tems Wichita Open and the Cox Classic but failed

to make the 36-hole cut in either event... Was T27 at the PGA TOUR Qualifying Tournament and missed

by Planters

2012 HIGHLIGHTS:

his PGA TOUR card by a shot. Closed his round at PGA West's Stadium Course birdie-birdie-par for a round of 70, but his 16-under total over six days was

one shy of what he needed.

# **PERSONAL:**

Favorite teams are three Philadelphia teams, the Phillies, Eagles and Flyers...Is a big fan of all James Bond movies...Favorite app is the Weather Channel...Never travels without sunglasses...Favorite gadget is his high-speed camera.

### **PLAYER STATISTICS:**

Driving Distance	309.4	(N/A)
Driving Accuracy Percentage	58.93%	(N/A)
Greens in Regulation Percentage	72.22%	(N/A)
Putting Average	1.731	(N/A)

### **MISC STATISTICS:**

### LARGEST WEB.COM TOUR PAYCHECK

\$6,240-2010 Winn-Dixie Jacksonville Open Presented by Planters/T21

# WEB.COM TOUR CAREER SUMMARY

Year	Events Played	Cuts Made	1st	2nd	3rd	Top 10	Top 25	Earnings	Money Rank
2012	2								
2011	1								
2010	2	1					1	6,240	205
Total	6	1					1	6,240	_

# **Adam Crawford**



**EXEMPT STATUS:** Fully Exempt: # Nearest 50 - 12th Web.com Tour

qualifier at 2012 PGA TOUR Qualifying Tournament

**HEIGHT:** 6-1 **WEIGHT:** 195

BIRTHDATE: Spetember 9, 1975

**BIRTHPLACE:** Beaudesert, Queensland, Australia

RESIDENCE: Brisbane, Queensland, Australia

SPECIAL INTERESTS: Cooking

TURNED PRO: 1997

JOINED TOUR: 2013

# **WEB.COM TOUR BEST FINISHES:**

4-2008 HSBC New Zealand PGA Championship

### **BEST 2012 WEB.COM TOUR FINISHES:**

T48-Panama Claro Championship.

# PERSONAL:

Favorite golf memory was caddying for his father...Biggest thrill in golf was playing with Greg Norman when he was a rookie and Norman was the No. 1-ranked player in the world...Favorite pro team is the Brisbane Broncos...Twitter account is @thecrawgolf...Would want to trade places for a day with the Australian cricket team captain...Not many peo-

ple know he used to sleepwalk as a kid and would sometimes wake up a half-mile from home..

# **MISC STATISTICS:**

**LARGEST WEB.COM TOUR PAYCHECK** \$32,790–2008 HSBC New Zealand PGA Championship/4

#### **WEB.COM TOUR CAREER SUMMARY**

Year	Events Played	Cuts Made	1st	2nd	3rd	Top 10	Top 25	Earnings	Money Rank
2010	2	2						3,395	
2009	3	2						2,577	
2008	2	2				1	2	43,127	
2007	5	2						4,665	244
2006	2	2					1	11,411	178
2005	2								
2004	2								
2003	2	2						2,556	282
2002	2	1						1,052	325
Total	23	14				1	3	70,898	687

# **EUROPEAN TOUR 2012 SUMMARY**

Year	Events Played	191		Earnings	Money Rank
2012	1				

### **AUSTRALIAN TOUR 2012 SUMMARY**

Year	Played	Played Made 1st		Earnings	Money Rank	
2012	8	4		64,786	20	

### **ASIAN TOUR 2012 SUMMARY**

Year	Events Played	Cuts Made	1st	Earnings	Money Rank	
2012	3	1		2,316	417	

# **Matt Davidson**



EXEMPT STATUS: Fully Exempt: Major Medical

**HEIGHT:** 5-9 **WEIGHT:** 160

BIRTHDATE: March 13, 1981

**BIRTHPLACE:** West Windsor, New Jersey **RESIDENCE:** Greenville, South Carolina

FAMILY: Wife, Natalie

SPECIAL INTERESTS: Reading, exercise, movies, watching sports

EDUCATION: Furman University (2004, Political Science)

TURNED PRO: 2004
Q-SCHOOL: 2004
JOINED TOUR: 2010

### **WEB.COM TOUR BEST FINISHES:**

T3-2010 Knoxville News Sentinel Open

# **BEST 2012 WEB.COM TOUR FINISHES:**

T20-News Sentinel Open Presented by Pilot.

#### 2012 HIGHLIGHTS:

Will start the 2013 season on a Major Medical Exemption and have a total of 20 starts in that category...Sat out the first half of the season due to knee surgery in late December 2011. Suffered a torn ACL in his left knee one day after returning home from the PGA TOUR Qualifying Tournament in California. Was playing pick-up basketball when he was injured. Had reconstructive surgery on December 23. Underwent rehab work since the start of the year. Started to hit golf balls for the first time in early April and had managed to walk nine holes by mid-month.

Returned to the Tour in late June and finished T48 at the Preferred Health Sytems Wichita Open...Made the cut in his next four starts, highlighted by a T22 at the Utah Championship and a T20 at the News Sentinel Open...Missed the cut in his final two starts.

### PERSONAL:

Older brother, Sean, played golf at Davidson College before attending law school at the University of North Carolina. His mother, Fran, is an English professor at Mercer County (N.J.) Community College and father, Don, is an attorney. Wife played tennis at Furman...Biggest thrill outside of golf was traveling to Europe for the first time...Favorite course he's played is Pinehurst No. 2 and would like to play Augusta National. Never travels without a book to read. First car was a Ford Explorer. He now drives a Nissan Altima...Favorite college team is the Furman Paladins and favorite pro team is the New York Yankees...Favorite TV show is "Seinfeld." Favorite movie is "The Town."...Enjoys the comedy of

Chris Rock, watching Roger Federer play tennis and Kobe Bryant play basketball...Favorite food is pizza, and he likes to visit Prague, Czech Republic, where his brother lives...Lists grandfather, Babe Ruth and President Barack Obama as the three who would round out his dream foursome...His grandfather, Dr. O. Wesley Davidson, was a scientist who invented the formula for Miracle-Gro plant food...Puts traveling to every continent on his bucket list. Charity involvement includes American Red Cross, ASPCA, "Ears, Nose, Eyes and Paws."

### **PLAYER STATISTICS:**

Driving Distance	287.3	(N/A)
Driving Accuracy Percentage	65.24%	(N/A)
Greens in Regulation Percentage	68.75%	(N/A)
Putting Average	1.788	(N/A)

### **MISC STATISTICS:**

LARGEST WEB.COM TOUR PAYCHECK \$29,000-2010 Knoxville News Sentinel Open/T3

# **WEB.COM TOUR CAREER SUMMARY**

Year	Events Played	Cuts Made	1st	2nd	3rd	Top 10	Top 25	Earnings	Money Rank
2012	7	5					2	17,831	159
2011	22	14				5	10	153,309	34
2010	15	9			1	4	5	99,844	66
2009	1								
2007	1								
2006	4	2						5,293	217
2005	2	1						1,725	309
Total	53	31			1	9	17	278,001	321

Year	Events Played	Cuts Made	1st	2nd	3rd	Top 10	Top 25	FedExCup Pts	FedExCup Rank	Earnings	Money Rank
2005	20	6					1			98,906	218
Total	20	6					1			98,906	

# **Glen Day**



**EXEMPT STATUS:** Conditionally Exempt / PGA TOUR Past Cham-

pion, Qualifying Tournament Finals, Web.com Tour money list

**HEIGHT:** 5-10 **WEIGHT:** 180

**BIRTHDATE:** November 16, 1965 **BIRTHPLACE:** Mobile, Alabama

RESIDENCE: Little Rock, Arkansas

FAMILY: Wife, Jennifer Ralston-Day; Whitney Elizabeth (7/26/94),

Christina Francis (1/26/96)

SPECIAL INTERESTS: hunting

EDUCATION: University of Oklahoma (1988, Finance)

TURNED PRO: 1988

**Q-SCHOOL:** 1993, 2006, 2008

#### **WEB.COM TOUR BEST FINISHES:**

2–2006 Xerox Classic. 2–2006 Albertsons Boise Open Pres'd by First Health

# **BEST 2012 WEB.COM TOUR FINISHES:**

T10-Albertsons Boise Open Presented by Kraft.

# **PERSONAL:**

Made first foray into golf course design business with Salem Glen near Winston-Salem, NC. Formed Glen Day-Alan Blalock Golf Course Design in 1999. Projects include a course re-design at Oak Mountain State Park in Shelby County, Ala., and the Auburn

Golf Building for Auburn University. Also did course re-design at Vestavia CC, in Vestavia Hills, Ala., and is working on re-design of the entrance at Vestavia CC...Credits grandfather with encouraging his pursuit of golf career. Grandfather co-signed loan so he could play in Asia and Europe...Father-in-law Bob Ralston is a former Champions Tour and Web.com Tour player...Biggest thrill outside of golf is watching daughters suceed with their athletic goals...Golf course he would like to play, but never has is Pine Valley...Favorite vacation spot is any hunting camp. Favorite city to visit is Las Vegas. Favorite food is anything spicy. Favorite athlete to watch is Roger Federer. Favorite professional team is the New Orleans Saints....Never travels without pictures of his family...Has pictures of his daughters on buttons he wears on his cap while playing...Bucket List includes killing a record book white tail deer...Serves as host for annual Day For Charity Pro-Am in Little Rock, AR, in support of charities throughout central Arkansas.

### **PLAYER STATISTICS:**

Driving Distance	274.2	(139)
Driving Accuracy Percentage	75.23%	(3)
Greens in Regulation Percentage	65.28%	(109)
Putting Average	1.755	(11)

### **MISC STATISTICS:**

### LARGEST WEB.COM TOUR PAYCHECK

**\$70,200**–2006 Albertsons Boise Open Pres'd by First Health/2

### **WEB.COM TOUR CAREER SUMMARY**

Year	Events Played	Cuts Made	1st	2nd	3rd	Top 10	Top 25	Earnings	Money Rank
2012	19	11				1	7	72,856	78
2011	1								
2010	10	2					1	10,650	177
2008	7	3					2	19,675	150
2007	1	1						1,879	304
2006	19	8		2		2	4	156,055	35
2005	1	1						2,207	284
1993	3	2					1	2,816	168
1992	1	1					1	1,116	220
1990	1								
Total	64	29		2		3	16	267,254	342

Year	Events Played	Cuts Made	1st	2nd	3rd	Top 10	Top 25	FedExCup Pts	FedExCup Rank	Earnings	Money Rank
2012	3	2						224	224	38,850	230
2011	2										
2010	13	6					1	182	182	147,777	195
2009	26	14					4	150	150	445,720	151
2008	19	13				1	4	116	116	435,263	165
2007	27	16					3	147	147	397,491	163
2006	12	3				1	1			134,580	207
2005	27	13				1	4			370,221	167
2004	33	17			1	1	5			519,935	138
2003	31	19				3	8			788,557	81
2002	31	22		1	1	2	7			859,930	77
2001	28	17				2	7			715,780	71
2000	28	19				2	9			617,242	75
1999	29	20	1		1	7	10			1,109,513	34
1998	26	21		2	2	6	13			1,283,416	15
1997	29	14				4	6			248,323	98
1996	27	19				2	9			298,131	73
1995	32	15				1	8			201,809	91
1994	30	18		1		4	10			357,236	45
Total	453	268	1	4	5	37	109			8,969,775	148

# **Chip Deason**



**EXEMPT STATUS:** Conditionally Exempt: Minor Medical

HEIGHT: 6-2 WEIGHT: 220

BIRTHDATE: October 13, 1974
BIRTHPLACE: Montgomery, Alabama
RESIDENCE: Lexington, South Carolina

**FAMILY:** Wife, Summer; Walker Andrew (7/17/10)

SPECIAL INTERESTS: Fishing, golf club repair

EDUCATION: University of Alabama (1998, Sports Management)

TURNED PRO: 1999

JOINED TOUR: 2006

# **WEB.COM TOUR BEST FINISHES:**

T30-2006 Price Cutter Charity Championship

### 2012 HIGHLIGHTS:

Played on the NGA Tour Pro Golf Tour...Has not made a start on the Web.com Tour since the 2008 season.

# **PERSONAL:**

Lists his dad as his hero. Got his start in golf from tagging along on the golf course with his dad...Attended Bibb County High School in Centreville, Ala...Lists Scott Hamilton as his instructor...Biggest thrill in golf was winning the 1997 SEC Championship. Biggest thrill outside golf was the birth of his son...Uses a 1965-or-older quarter to mark his ball...Favorite websites are golfwrx.com and rolltide.com. Top college team is Alabama and top pro team is the Atlanta Braves...Enjoys "Seinfeld" and movies "Tombstone" and "The Rookie." Favorite book is the Bible. Favorite city to visit

is Tuscaloosa, Ala., and top vacation spot is any beach. Has had his putter in the bag for 10 years. Special headcover is an Alabama Big Al cover...Favorite app is for weather...Not many people know that he enjoys mowing the lawn...Bucket list includes making a Ryder Cup team.

### **MISC STATISTICS:**

### LARGEST WEB.COM TOUR PAYCHECK

\$3,558–2006 Price Cutter Charity Championship/T30

### **WEB.COM TOUR CAREER SUMMARY**

Year	Events Played	Cuts Made	1st	2nd	3rd	Top 10	Top 25	Earnings	Money Rank
2008	2								
2007	1								
2006	11	2						5,055	220
Total	14	2						5,055	

Year	Events Played	Cuts Made	1st	2nd	3rd	Top 10	Top 25	FedExCup Pts	FedExCup Rank	Earnings	Money Rank
2008	1	1								10,350	
2007	1										
2000	1										
Total	3	1								10,350	

# **Bryan DeCorso**



EXEMPT STATUS: Conditionally Exempt: Web.com Tour - Past RESIDENCE: Windermere, Florida

Champion / 2004-2009 FAMILY: Wife, Charlotte

HEIGHT: 6-0 WEIGHT: 180

BIRTHDATE: May 29, 1971

BIRTHPLACE: Guelph, Ontario, Canada

SPECIAL INTERESTS: Playing cards, reading

**EDUCATION:** Kent State University (1995, Business Management)

TURNED PRO: 1995

# WEB.COM TOUR VICTORIES (1):

2008 South Georgia Classic

# **BEST 2012 WEB.COM TOUR FINISHES:**

T20-Midwest Classic Presented by Cadillac.

#### **INTERNATIONAL VICTORIES:**

(1): 1996 Morningstar Classic [Can].

# 2012 HIGHLIGHTS:

Made the cut in 10 of 21 starts and had a pair of top-25 finishes. Fired a career-low 63 in the second round to become the 36-hole leader at the Midwest Classic in Kansas City. Moved to 10-under par and led by one. Third-round 69 kept him within two of the lead but final-day 74 dropped him in the standings (T20).

### **PERSONAL:**

Served as an on-course commentator for Golf Channel from 2001-03. Lists Jack Nicklaus as his hero. Got his start in golf from his dad. Non-golf related jobs held include general contractor. Has had three

aces in competitive rounds. Says his biggest thrill was having his wife, Charlotte, witness his win in 2008.

# **PLAYER STATISTICS:**

Driving Distance	295.5	(53)
Driving Accuracy Percentage	60.83%	(111)
Greens in Regulation Percentage	66.67%	(95)
Putting Average	1.833	(133)

### **MISC STATISTICS:**

LARGEST WEB.COM TOUR PAYCHECK \$112,500–2008 South Georgia Classic/1

#### **WEB.COM TOUR CAREER SUMMARY**

Year	Events Played	Cuts Made	1st	2nd	3rd	Top 10	Top 25	Earnings	Money Rank
2012	21	10					2	29,012	129
2011	16	4					1	13,244	169
2010	24	8						18,331	153
2009	25	6				1	2	39,858	119
2008	28	9	1			3	4	163,471	40
2004	8	2						3,509	258
2003	2	1						1,328	338
Total	124	40	1			4	9	268,752	340

Year	Events Played	Cuts Made	1st	2nd	3rd	Top 10	Top 25	FedExCup Pts	FedExCup Rank	Earnings	Money Rank
2009	1										
2008	1	1								10,600	
1998	1										
1996	2										
1994A	1										
Total	6	1								10,600	

# **Christopher DeForest**



**EXEMPT STATUS:** Conditionally Exempt: 38th qualifier from Quali-

fying Tournament, Money List 61-100

**HEIGHT:** 6-3 **WEIGHT:** 190

**BIRTHDATE:** October 12, 1988 **BIRTHPLACE:** Kingston, New York

RESIDENCE: Palm City, Florida

FAMILY: Single

EDUCATION: University of Illinois (2011, Sports Management)

TURNED PRO: 2011

JOINED TOUR: 2012

# **WEB.COM TOUR BEST FINISHES:**

T5-2012 Miccosukee Championship

### **BEST 2012 WEB.COM TOUR FINISHES:**

T5-Miccosukee Championship.

#### 2012 HIGHLIGHTS:

Posted his first top-10 finish of the campaign when he was T5 at the Miccosukee Championship. Had shared the 36-hole lead with Steve LeBrun after rounds of 65-70, but followed with rounds of 72-

73 to slide down the leaderboard on the weekend... Wound up missing the cut at the Cox Classic but matched the biggest positive turnaround in tournament history when he rebounded to shoot an 8-under 63 after opening with a 77. Despite the discrepancy in his scores, he hit seven of 14 fairways in both rounds.

### **PERSONAL:**

Instructors include Mike Adams and John DeForest...Favorite course he played is Bethpage State Park's Black Course...Enjoys watching the Dallas Cowboys...Favorite cities to visit are New York and Las Vegas...Twitter account is @cdefo...Was a col-

lege teammate of current Web.com Tour player Luke Guthrie and occasional Web.com Tour player Scott Langley.

# **PLAYER STATISTICS:**

Driving Distance	319.9	(2)
Driving Accuracy Percentage	53.35%	(138)
Greens in Regulation Percentage	66.47%	(99)
Putting Average	1.784	(58)

# MISC STATISTICS:

**LARGEST WEB.COM TOUR PAYCHECK \$22,800**–2012 Miccosukee Championship/T5

### **WEB.COM TOUR CAREER SUMMARY**

Year	Events Played	Cuts Made	1st	2nd	3rd	Top 10	Top 25	Earnings	Money Rank
2012	25	9				1	2	55,141	98
2011	3	1						3,410	231
Total	28	10				1	2	58,551	740

Year	Events Played	Cuts Made	1st	2nd	3rd	Top 10	Top 25	FedExCup Pts	FedExCup Rank	Earnings	Money Rank
2011	2										
Total	2										

# **Todd Demsey**



**EXEMPT STATUS:** Conditionally Exempt: 40th qualifier from Quali-

fying Tournament, Money List 61-100

**HEIGHT:** 6-2 **WEIGHT:** 195

BIRTHDATE: May 27, 1972

BIRTHPLACE: Ridgewood, New Jersey

**RESIDENCE:** Scottsdale, Arizona

**FAMILY:** Wife, Melinda; Maggie (7/13/06), Tucker (3/20/08) **SPECIAL INTERESTS:** Yoga, surfing, snowboarding

**EDUCATION:** Arizona State University (1995, Psychology)

TURNED PRO: 1995

JOINED TOUR: 1995

# **WEB.COM TOUR BEST FINISHES:**

T2-1996 NIKE Monterrey Open. 2-2000 BUY.COM Virginia Beach Open

# **NATIONAL TEAMS:**

Walker Cup (1), 1993.

### **OTHER VICTORIES:**

(3): 1998 California State Open, Utah Open, Arizona Open.

### 2012 HIGHLIGHTS:

Competed in the final stage of the PGA TOUR Qualifying Tournament for the eighth time in his career and first since 2008, earning conditional status on the Web.com Tour after finishing T125...Missed the cut in his only PGA TOUR start of the year, at the HP Byron Nelson Championship. Shot rounds of 67-77 in May...Made one start on the Web.com Tour, missing the cut at the Chitimacha Louisiana Open in March, when he was an open qualifier.

# **PERSONAL:**

Underwent a second surgery at the end of the 2003 Web.com Tour season to remove the remaining 20 percent of a brain tumor diagnosed in 2002. First surgery was performed in January 2003, just 24 days after his wedding...Grandfather

was a catcher for New York Yankees and Brooklyn Dodgers in 1940-41...Biggest thrill in golf was when USGA president Reg Murphy caddied for him at the 1994 World Amateur...Attended Torrey Pines High School in Del Mar, Calif...Never travels without Tylenol PM...Favorite app is Pandora.

# **PLAYER STATISTICS:**

Driving Distance	271.5	(N/A)
Driving Accuracy Percentage	65.38%	(N/A)
Greens in Regulation Percentage	69.44%	(N/A)
Putting Average	2.040	(N/A)

### **MISC STATISTICS:**

LARGEST WEB.COM TOUR PAYCHECK \$43,200–2000 BUY.COM Virginia Beach Open/2

### **WEB.COM TOUR CAREER SUMMARY**

Year	Events Played	Cuts Made	1st	2nd	3rd	Top 10	Top 25	Earnings	Money Rank
2012	1								
2011	1								
2010	14	7						14,828	158
2009	25	15					5	69,842	83
2008	2								
2007	29	20				2	9	122,819	52
2005	20	10					3	31,567	123
2004	28	8				1	6	59,423	82
2003	22	17				3	9	109,951	42
2002	27	14					5	40,984	91
2001	3	1						1,204	307
2000	25	14		1	1	5	8	122,181	40
1999	27	20			2	6	15	105,465	19
1997	1								
1996	6	3		1		1	1	18,874	89
1995	8	4						3,275	178
Total	239	133		2	3	18	61	700,412	93

Year	Events Played	Cuts Made	1st	2nd	3rd	Top 10	Top 25	FedExCup Pts	FedExCup Rank	Earnings	Money Rank
2012	1										
2008	25	14					1	202	202	217,417	197
2007	1	1								12,411	
1997	27	9					1			41,774	214
1996	4	1								2,513	359
1994A	2	2									
1993A	1										
Total	61	27					2			274,115	

# **Bubba Dickerson**



EXEMPT STATUS: Conditionally Exempt: Web.com Tour - Past FAMILY: Wife, Mindy; Avery (6/19/03), Gage (3/13/06)

Champion / 2004-2009

SPECIAL INTERESTS: Going to church, spending time with family

HEIGHT: 6-0

**EDUCATION:** University of Florida

WEIGHT: 178

TURNED PRO: 2002

**BIRTHPLACE:** May 6, 1981 **BIRTHPLACE:** Jacksonville, Florida

, 1981 Q-SCHOOL: 2005

RESIDENCE: Hilliard, Florida

Web.com Tour Alumnus

JOINED TOUR: 2005

# **WEB.COM TOUR VICTORIES (1):**

2009 Chitimacha Louisiana Open Pres'd by Dy-

namic Industries

#### WEB.COM TOOK VICTORIES (1).

# **BEST 2012 WEB.COM TOUR FINISHES:**

T11-TPC Stonebrae Championship.

# 2012 HIGHLIGHTS:

Made the cut in 11 of 24 starts and had a pair of top-25 finishes. Best weeks came at the TPC Stone-brae Championship (T11) and the Stadion Classic at

UGA, where he celebrated his birthday with a final-round 67 that left him T13...Matched his career-low score with a 62 in the opening round of the Cox Classic. Shared the first-day lead despite hitting only eight of 14 fairways and 13 of 18 greens in regulation. Couldn't maintain his momentum and wound up T39.

#### PERSONAL:

Lists winning the U.S. Amateur as his biggest thrill in golf...Cites his parents as his heroes. Got his start in golf from his dad...An avid fisherman, says the biggest fish he's ever caught is a 30-pound kingfish.

Has had five career holes-in-one, including an ace at the 2007 Buick Open on the PGA TOUR.

### **PLAYER STATISTICS:**

Driving Distance	295.1	(56)
Driving Accuracy Percentage	64.55%	(75)
Greens in Regulation Percentage	65.56%	(105)
Putting Average	1.795	(80)

# **MISC STATISTICS:**

#### LARGEST WEB.COM TOUR PAYCHECK

**\$99,000**–2009 Chitimacha Louisiana Open Pres'd by Dynamic Industries/1

# **WEB.COM TOUR CAREER SUMMARY**

Year	Events Played	Cuts Made	1st	2nd	3rd	Top 10	Top 25	Earnings	Money Rank
2012	24	11					2	50,800	105
2011	24	11			1	3	5	127,806	46
2010	28	11					3	37,773	114
2009	28	16	1			1	5	156,342	36
2008	28	20		1		4	7	189,734	32
2007	7	1					1	12,150	202
2005	25	15			1	3	9	130,642	38
2004	5	1					1	4,500	245
2003	5	4				1	1	16,575	163
2002	3								
Total	177	90	1	1	2	12	34	726,322	87

Year	Events Played	Cuts Made	1st	2nd	3rd	Top 10	Top 25	FedExCup Pts	FedExCup Rank	Earnings	Money Rank
2011	1										_
2008	1	1								13,640	
2007	19	6						219	219	87,430	218
2006	32	18				3	6			650,314	127
2005	1										
2003	1										
2002A	2	1									
2002	8	4								44,141	
Total	65	30				3	6			795,525	

# Chris DiMarco



EXEMPT STATUS: Conditionally Exempt: 152nd on 2012 PGA FAMILY: Wife, Amy; Cristian Alexander (2/11/96), Amanda Elizabeth

**TOUR Money List** 

HEIGHT: 6-0 WEIGHT: 180

BIRTHDATE: August 23, 1968

BIRTHPLACE: Huntington, New York

RESIDENCE: Orlando, Florida

(2): 2002 CVS Charity Classic [with Dudley Hart].

**INTERNATIONAL VICTORIES:** 

**WEB.COM TOUR VICTORIES (1):** 

(1): 2006 Abu Dhabi Golf Championship [Eur].

**NATIONAL TEAMS:** 

1997 NIKE Ozarks Open

The Presidents Cup (2), 2003, 2005; Ryder Cup (2), 2004, 2006.

**OTHER VICTORIES:** 

2005 CVS Charity Classic [with Fred Funk].

2012 HIGHLIGHTS:

Finished the Regular Season No. 135 in the FedEx-Cup standings, failing to advance to the PGA TOUR Playoffs. Posted four consecutive rounds in the 60s at the John Deere Classic, the first time he had done that since the 2009 Frys.com Open. Finished T8 in Illinois. It was his first top-10 finish since a T10 at the 2010 Reno-Tahoe Open. Started birdie-eagle in the final round, but back-to-back bogeys at Nos. 11 and 12 pulled him back and out of contention.

(1/28/98), Abigale Brooke (1/8/04)

SPECIAL INTERESTS: Family, sports, heart and cancer philan-

**EDUCATION:** University of Florida

TURNED PRO: 1990

JOINED TOUR: 1991

Web.com Tour Graduate (1993, 1997)

**PERSONAL:** 

The Norma DiMarco Tee Up For Life Tournament, named after his mother who died of a heart attack in July 2006, has raised more than \$4 million for children with cancer. Donations have been made to the American Cancer Society to support projects like "Reach Out for Cancer Kids," college scholarships and a research endowment. According to the American Cancer Society, the Norma DiMarco Tee Up For Life Tournament is the largest fund-raiser of its kind in the nation...Played on same college team at the University of Florida with TOUR member Dudley Hart.

**MISC STATISTICS:** 

LARGEST WEB.COM TOUR PAYCHECK \$36,000-1997 NIKE Ozarks Open/1

#### WEB.COM TOUR CAREER SUMMARY

Year	Events Played	Cuts Made	1st	2nd	3rd	Top 10	Top 25	Earnings	Money Rank
1997	27	23	1	2	1	8	15	135,513	3
1996	1								
1994	1	1						460	276
1993	29	19		2		10	15	90,687	9
1992	1								
1991	29	13				4	7	23,333	53
Total	88	56	1	4	1	22	37	249,993	365

Year	Events Played	Cuts Made	1st	2nd	3rd	Top 10	Top 25	FedExCup Pts	FedExCup Rank	Earnings	Money Rank
2012	29	13				1	3	135	135	468,298	152
2011	31	16					6	104	104	761,932	113
2010	25	20				1	3	147	147	409,205	165
2009	29	19					4	118	118	584,075	135
2008	29	14				1	5	143	143	590,744	146
2007	24	17				1	5	97	97	950,414	107
2006	26	16		1		2	7			1,537,926	53
2005	24	17		3	1	6	10			3,562,548	7
2004	27	25		2	1	9	17			2,971,842	12
2003	27	23		1	2	10	14			2,350,630	18
2002	29	27	1	1		7	16			2,606,430	11
2001	29	26	1	1	2	10	18			2,595,201	12
2000	33	25	1	2		5	13			1,842,221	19
1999	31	20		1	1	3	8			672,503	62
1998	31	17				2	5			260,334	111
1996	5	3								18,678	245
1995	33	13					3			74,698	174
1994	29	16			1	4	5			216,839	85
1992	1										
1990	1										
1989A	1	1									
Total	495	328	3	12	8	62	142			22,474,518	29

# **Brian Duncan**



**EXEMPT STATUS:** Fully Exempt: # Nearest 50 - 31st Web.com Tour

qualifier at 2012 PGA TOUR Qualifying Tournament

**HEIGHT:** 6-3 **WEIGHT:** 170

BIRTHDATE: June 29, 1983

BIRTHPLACE: Charleston, South Carolina

RESIDENCE: Mount Pleasant, South Carolina

**FAMILY:** Wife, Kelley

SPECIAL INTERESTS: Hunting, fishing, grilling

**EDUCATION:** Clemson University (2006, Management)

TURNED PRO: 2006

JOINED TOUR: 2013

gentina...Supports the Myer Center in Greenville,

ŠC

# 2012 HIGHLIGHTS:

Missed the cut at the BMW Charity Pro-Am (sponsor exemption) and at the South Georgia Classic (Monday qualifier) in his only starts...Earned a sponsor exemption into the PGA TOUR's Wyndham Championship but missed the cut.

# **PERSONAL:**

Biggest thrill in golf is having his wife caddie for him at the 2011 PGA TOUR Qualifying

Tournament...Biggest thrill outside golf is shooting a trophy duck...Never travels without hunting magazines...Favorite websites are scducks.com, golfweek.com and pgatour.com...Favorite college team is the Clemson Tigers. Favorite TV shows are "Swamp People," "Gold Rush" and "Man vs. Wild," and his top movies are "Wedding Crashers" and "Shooter." Favorite book is Sunrise on the Santee...Favorite cities to visit are both in South Carolina (Charleston and Belton)...Favorite gadgets are his guns and knives...Bucket list includes duck hunting in Canada, in the Dakotas and in Ar-

### **PLAYER STATISTICS:**

Driving Distance	287.0	(N/A)
Driving Accuracy Percentage	62.32%	(N/A)
Greens in Regulation Percentage	58.89%	(N/A)
Putting Average	1.849	(N/A)

# **WEB.COM TOUR CAREER SUMMARY**

Year	Events Played	Cuts Made	1st	2nd	3rd	Top 10	Top 25	Earnings	Money Rank
2012	2								
2011	1								
2010	3								
2009	3								
Total	10								

Year	Events Played	Cuts Made	1st	2nd	3rd	Top 10	Top 25	FedExCup Pts	FedExCup Rank	Earnings	Money Rank
2010	1										
Total	1										

# **Scott Dunlap**



EXEMPT STATUS: Conditionally Exempt: 182nd on 2012 PGA FAMILY: Single

**TOUR Money List** 

HEIGHT: 5-11 WEIGHT: 185

BIRTHDATE: August 16, 1963

BIRTHPLACE: Pittsburgh, Pennsylvania

RESIDENCE: Duluth, Georgia

# **WEB.COM TOUR VICTORIES (2):**

2004 Mark Christopher Charity Classic. 2008 Panama Movistar Championship

# **BEST 2012 WEB.COM TOUR FINISHES:**

T5-Chiquita Classic.

### **INTERNATIONAL VICTORIES:**

(9): 1994 Manitoba Open [Can]. 1995 South Africa Masters [SAf], Canadian Masters [Can]. 1996 Litoral Open [de las Americas]. 1998 Peru Open [de las Americas]. 1999 Dimension Data Pro-Am [SAf]. Peru Open [de las Americas], Argentine Open [de las Americas]. 2000 Peru Open [de las Americas].

# 2012 HIGHLIGHTS:

Made the cut in nine of 20 starts on the PGA TOUR, highlighted by three top-25 finishes...Claimed a pair of top-20s in two of his last three TOUR starts...Produced his second PGA TOUR hole-inone when he aced the 183-yard No. 7 at Montreux G&CC. Used a 7-iron in the first round at the Reno-Tahoe Open. Finished a season-best T21...Fired a career-low 63 in the second-round of the Frys.com Open. Hit every green on the back and had nine birdie putts. Made seven for a score of 29. Went on to T16, his best finish of the year...Netted two top-10 finishes in 11 starts on the Web.com Tour... Was among eight players tied for the first-round lead at the Chiquita Classic and eventually posted his best Web.com Tour performance of the year when he shot 66-68 on the weekend at The Club at Longview to finish T5

### PERSONAL:

Sister, Page, is former LPGA member and former women's golf coach at Vanderbilt...Enjoys | \$108,000-2008 Panama Movistar Championship/1

discussing politics...Was valedictorian of his high school graduating class. Lists former President Ronald Reagan as his hero...Got his start in golf from his dad at age 8...Attended Sarasota High School...Bucket list includes attending the World Cup...Favorite quote is "Often wrong, seldom in doubt." Would love to guest host "Squawk Box" on CNBC...Has won professional events in six coun-

# PLAYER STATISTICS:

SPECIAL INTERESTS: Politics, movies, jazz

TURNED PRO: 1985

JOINED TOUR: 1990

Q-SCHOOL: 1995, 1998

**EDUCATION:** University of Florida (1985, Finance)

Driving Distance	284.3	(N/A)
Driving Accuracy Percentage	71.55%	(N/A)
Greens in Regulation Percentage	73.72%	(N/A)
Putting Average	1.751	(N/A)

### **MISC STATISTICS:**

LARGEST WEB.COM TOUR PAYCHECK

# **WEB.COM TOUR CAREER SUMMARY**

Year	Events Played	Cuts Made	1st	2nd	3rd	Top 10	Top 25	Earnings	Money Rank
2012	11	5				2	3	52,033	103
2011	22	8					3	36,148	113
2010	26	15				3	6	83,716	76
2009	26	13					3	45,142	112
2008	27	12	1			1	7	170,081	37
2007	26	17					9	79,830	76
2006	26	13				3	7	112,559	56
2005	22	7					3	25,506	137
2004	11	6	1			2	2	103,738	58
2003	23	12				1	3	55,173	82
1998	21	16		1		4	8	64,159	45
1990	16	7				1	3	6,784	104
Total	258	132	2	1		18	58	859,667	52

Year	Events Played	Cuts Made	1st	2nd	3rd	Top 10	Top 25	FedExCup Pts	FedExCup Rank	Earnings	Money Rank
2012	20	9					3	202	202	230,220	182
2008	1										
2007	1										
2006	1										
2005	3	2				1	2			204,500	
2004	1										
2003	1	1								7,600	
2002	30	7				1	1			144,454	189
2001	28	14					4			420,777	121
2000	30	23			1	5	12			1,040,244	44
1999	24	19			1	3	7			533,027	78
1998	1	1								16,499	255
1997	32	14					3			120,466	153
1996	28	13			1	2	3			168,682	124
1995	2	2				1	1			44,000	211
1992	1										
Total	204	105			3	13	36			2,930,471	

# Joe Durant



EXEMPT STATUS: Conditionally Exempt: 156th on 2012 PGA FAMILY: Wife, Tracey; Connor (8/4/91), Hayes (2/27/98)

TOUR Money List

**HEIGHT:** 5-10 **WEIGHT:** 170

BIRTHDATE: April 7, 1964

BIRTHPLACE: Pensacola, Florida Web.com Tour Graduate (1996)

RESIDENCE: Pensacola Beach, Florida JOINED TOUR: 1996

### **WEB.COM TOUR VICTORIES (1):**

1996 NIKE Mississippi Gulf Coast Classic

### **BEST 2012 WEB.COM TOUR FINISHES:**

T12-Soboba Golf Classic Presented by Hub International.

### 2012 HIGHLIGHTS:

Finished the season No. 165 in the FedExCup standings, with five made cuts in 11 Regular Season starts. Also played on the Web.com Tour. Was the last player in the field at the HP Byron Nelson Championship after Joe Ogilvie withdrew Thursday

with a shoulder injury. He went on to finish T3 for his first PGA TOUR top-10 finish since a T6 at the 2010 McGladrey Classic. Began the week onsite at the Web.com Tour's BMW Charity Pro-Am but decided to drive to Atlanta to catch a flight to Dallas as he moved up the alternate list at the HP Byron Nelson Championship. Closed with rounds of 65-65—130, just one stroke shy of the lowest closing 36-hole score on TOUR for the season (129, Robert Garrigus, Humana Challenge) for his best showing since a runner-up effort at the 2010 Mayakoba Golf Classic.

#### **PERSONAL:**

Took six months away from golf after 1991 Web.com Tour season. Received license to sell insurance but

sold no policies. Also took job at golf equipment retail house, filling orders and stacking boxes. Before returning to TOUR golf, received lecture from wife, Tracey, about changing his negative outlook on golf course...Gave Chrysler (Town & Country Limited) received for victory at Bob Hope Chrysler Classic to Coachella Valley (Calif.) Youth Center and Boxing

# **MISC STATISTICS:**

SPECIAL INTERESTS: Sports, reading, music

TURNED PRO: 1987

**Q-SCHOOL**: 1992

EDUCATION: Huntingdon College (1987, Marketing)

LARGEST WEB.COM TOUR PAYCHECK \$36,000–1996 NIKE Mississippi Gulf Coast Classic/1

### **WEB.COM TOUR CAREER SUMMARY**

Year	Events Played	Cuts Made	1st	2nd	3rd	Top 10	Top 25	Earnings	Money Rank
2012	8	6					3	44,452	112
2010	1								
2009	1								
1996	27	23	1	1	2	8	17	159,386	3
1995	27	20		1		7	12	81,697	20
1994	24	12				1	8	20,340	71
1993	11	4				1	1	6,398	127
1992	5	4				1	3	7,025	122
1991	27	16				1	6	16,095	67
1990	4	3						1,930	166
Total	136	89	1	2	2	19	50	341,076	255

Year	Events Played	Cuts Made	1st	2nd	3rd	Top 10	Top 25	FedExCup Pts	FedExCup Rank	Earnings	Money Rank
2012	14	6			1	1	2	165	165	427,678	156
2011	25	10					4	149	149	358,790	160
2010	19	14		1		2	4	142	142	788,755	124
2009	20	10				1	1	167	167	250,720	182
2008	28	18				2	6	140	140	802,568	129
2007	28	17					7	123	123	723,599	129
2006	28	22	1	1	2	7	7			2,811,139	13
2005	25	15			1	3	5			1,039,699	73
2004	26	16				3	7			952,547	81
2003	28	19		1		4	7			1,119,002	66
2002	28	16					5			427,217	137
2001	25	14	2	1		6	9			2,381,684	14
2000	28	18				4	7			612,882	76
1999	26	13					2			187,062	157
1998	24	15	1			2	6			651,803	43
1997	31	19				3	7			240,936	100
1993	18	2								4,055	279
1987	1										
Total	423	244	4	4	4	38	86			13,780,136	85

# **Rafael Echenique**



**EXEMPT STATUS:** Fully Exempt: # Nearest 50 - 38th Web.com Tour

qualifier at 2012 PGA TOUR Qualifying Tournament

**HEIGHT:** 5-6 **WEIGHT:** 158

**BIRTHDATE:** October 18, 1980

BIRTHPLACE: San Luis, Argentina

**RESIDENCE:** San Luis, Argentina

FAMILY: Wife: Marisa; Lara Maria (9/22/00), Severiano (12/27/08)

SPECIAL INTERESTS: Car racing, gardening

**TURNED PRO:** 1998 **Q-SCHOOL:** 2000

JOINED TOUR: 2003

giving him his start in golf...Would be a professional

car racer if he were not a golfer.

### **WEB.COM TOUR BEST FINISHES:**

T53-2007 Movistar Panama Championship

# 2012 HIGHLIGHTS:

Was T45 at the British Open...In his lone PGA TOUR Latinoamérica start, finished T26 at the 107 Visa Ar-

# PERSONAL:

gentine Open.

Says his biggest thrill in golf would be to win the Masters Tournament...Lists Eduardo Romero and Angel Cabrera as his heroes...Credits his father for

# **MISC STATISTICS:**

LARGEST WEB.COM TOUR PAYCHECK \$1,801–2007 Movistar Panama Championship/T53

# **WEB.COM TOUR CAREER SUMMARY**

Year	Events Played	Cuts Made	1st	2nd	3rd	Top 10	Top 25	Earnings	Money Rank
2007	1	1						1,801	307
2003	5	1						1,305	341
Total	7	2						3,106	

#### **PGA TOUR CAREER SUMMARY**

Year	Events Played	Cuts Made	1st	2nd	3rd	Top 10	Top 25	FedExCup Pts	FedExCup Rank	Earnings	Money Rank
2012	1	1								23,180	
2010	1										
2009	1										
Total	3	1								23,180	

# **EUROPEAN TOUR 2012 SUMMARY**

Year	Played	Made	1st	Earnings	Money Rank	
2012	4	2		12,422	305	

# **Reid Edstrom**



**HEIGHT:** 6-1 **WEIGHT:** 175

**BIRTHDATE:** December 23, 1974 **BIRTHPLACE:** Lafayette, Indiana **RESIDENCE:** Auburn, Alabama **FAMILY:** Wife, Stephanie; Rece Alan (11/8/06), Mia (5/26/09) **SPECIAL INTERESTS:** Bird watching, yard work, fishing

**EDUCATION:** Auburn University

TURNED PRO: 1998

JOINED TOUR: 2012

# **WEB.COM TOUR BEST FINISHES:**

7-2008 The Rex Hospital Open

#### **BEST 2012 WEB.COM TOUR FINISHES:**

T8-Neediest Kids Championship.

### 2012 HIGHLIGHTS:

Made the cut in 10 of 24 events and was inside the top 20 six times. His best finish came at the Needi-

est Kids Championship (T8)...Fired a second-round 65 at the Cox Classic. Posted all four rounds in the 60s to finish T13...Fired a 65 at The Rex Hospital Open and was tied for second after the first round. Went on to finish T16 in Raleigh.

# PERSONAL:

Attended Marist High School in Dunwoody, Ga....Biggest thrill outside golf is the birth of his children...Favorite college team is Auburn and pro team is the Atlanta Braves...Favorite TV show is "The O'Reilly Factor." Favorite musician is Johnny

Cash...Enjoys Mexican food...Got his start in golf from his parents.

### **PLAYER STATISTICS:**

Driving Distance	289.4	(91)
Driving Accuracy Percentage	65.57%	(64)
Greens in Regulation Percentage	68.28%	(59)
Putting Average	1.806	(101)

# **MISC STATISTICS:**

LARGEST WEB.COM TOUR PAYCHECK \$16,750–2008 The Rex Hospital Open/7

# **WEB.COM TOUR CAREER SUMMARY**

Year	Events Played	Cuts Made	1st	2nd	3rd	Top 10	Top 25	Earnings	Money Rank
2012	24	10				1	6	78,730	70
2009	1								
2008	14	6				1	3	38,089	118
2004	1								
2002	1								
Total	41	16				2	9	116,819	562

Year	Events Played	Cuts Made	1st	2nd	3rd	Top 10	Top 25	FedExCup Pts	FedExCup Rank	Earnings	Money Rank
2008	1	1								10,340	
1996A	1										
Total	2	1								10,340	

# **Brad Elder**



EXEMPT STATUS: Conditionally Exempt: Web.com Tour - Past RESIDENCE: Dallas, Texas

Champion / 2004-2009 FAMILY: Wife, Peggy; Mackenzie Ryan (5/27/09)

HEIGHT: 6-4

EDUCATION: University of Texas

WEIGHT: 195

TURNED PRO: 1998

 WEIGHT:
 195
 TURNED PRO:
 1998

 BIRTHDATE:
 March 17, 1975
 Q-SCHOOL:
 2001

 BIRTHPLACE:
 Tulsa, Oklahoma
 JOINED TOUR:
 1999

# **WEB.COM TOUR VICTORIES (3):**

1999 NIKE Wichita Open. 1999 NIKE Inland Empire Open. 2007 Preferred Health Systems Wichita

# **BEST 2012 WEB.COM TOUR FINISHES:**

T7-Chile Classic Presented by Pacific Rubiales.

### **NATIONAL TEAMS:**

Walker Cup (1), 1997.

### 2012 HIGHLIGHTS:

Played in 19 events and made only three cuts. In his season debut, at the Chile Classic, opened 68-67-66 at Prince of Wales CC and was alone in second through 54 holes, six shots behind Paul Haley II. Shot a final-round, even-par 72 to drop into a T7...Other made cuts came at the Cox Classic (73rd) and the WNB Golf Classic (T31).

# **PLAYER STATISTICS:**

Driving Distance	288.7	(95)
Driving Accuracy Percentage	57.67%	(124)
Greens in Regulation Percentage	64.81%	(113)
Putting Average	1.815	(117)

# **MISC STATISTICS:**

### LARGEST WEB.COM TOUR PAYCHECK

**\$90,000**–2007 Preferred Health Systems Wichita Open/1

# **WEB.COM TOUR CAREER SUMMARY**

Year	Events Played	Cuts Made	1st	2nd	3rd	Top 10	Top 25	Earnings	Money Rank
2012	19	3				1	1	24,123	147
2011	22	11				2	4	66,564	80
2010	25	12					3	45,662	103
2009	19	8					4	33,441	129
2008	2	1						3,098	243
2007	28	20	1			6	9	231,586	17
2006	13	6					1	20,924	144
2004	22	9				1	3	42,023	103
2003	1								
1999	23	19	2			6	11	146,263	11
1998A	3	1					1		
1998	2	1						484	284
Total	179	91	3			16	37	614,167	117

Year	Events Played	Cuts Made	1st	2nd	3rd	Top 10	Top 25	FedExCup Pts	FedExCup Rank	Earnings	Money Rank
2008	23	9				1	3	227	227	270,365	186
2006	1										
2004	1										
2003	20	5								74,341	218
2002	26	11			1	1	3			362,892	147
2001	35	20					5			396,967	128
2000	34	20		1		2	9			700,738	68
1999	2										
1998	7	3								14,842	256
Total	149	68		1	1	4	20			1,820,145	

# **Danny Ellis**



**EXEMPT STATUS:** Fully Exempt: # Nearest 50 - 10th Web.com Tour SPECIAL INTERESTS: Fishing, horse racing, poker

qualifier at 2012 PGA TOUR Qualifying Tournament

**HEIGHT:** 5-11 **WEIGHT:** 170

BIRTHDATE: September 15, 1970 BIRTHPLACE: Orlando, Florida RESIDENCE: Heathrow, Florida

FAMILY: Wife, Brooke

EDUCATION: Clemson University (1994, Parks, Recreation,

Tourism Management)

TURNED PRO: 1994

Q-SCHOOL: 2000, 2001, 2003, 2005

Nationwide Tour Alumnus

JOINED TOUR: 1996

# **WEB.COM TOUR BEST FINISHES:**

2-1996 NIKE Greater Greenville Classic. 2-2005 Albertsons Boise Open Pres'd by First Health

# **BEST 2012 WEB.COM TOUR FINISHES:**

T65-Winn-Dixie Jacksonville Open Presented by Planters.

# 2012 HIGHLIGHTS:

Has not been a full-time member on any Tour since the 2007 season...Made the cut as a Mondayqualifier at the Winn-Dixie Jacksonville Open, his only start of the year.

# **PLAYER STATISTICS:**

Driving Distance	279.9	(N/A)
Driving Accuracy Percentage	71.43%	(N/A)
Greens in Regulation Percentage	59.72%	(N/A)
Putting Average	1.930	(N/A)

### **MISC STATISTICS:**

### LARGEST WEB.COM TOUR PAYCHECK

\$70,200-2005 Albertsons Boise Open Pres'd by First Health/2

# **WEB.COM TOUR CAREER SUMMARY**

Year	Events Played	Cuts Made	1st	2nd	3rd	Top 10	Top 25	Earnings	Money Rank
2012	1	1						1,635	274
2009	1								
2008	5								
2007	20	10				2	3	69,952	87
2006	1	1						1,950	264
2005	12	12		1	2	5	5	171,870	27
2003	3	2				1	1	17,718	162
2001	2	1					1	8,330	181
1998	1								
1997	6	2					1	1,901	195
1996	27	12		1		2	4	42,028	49
1994	1								
Total	81	41		2	2	10	15	315,383	279

Year	Events Played	Cuts Made	1st	2nd	3rd	Top 10	Top 25	FedExCup Pts	FedExCup Rank	Earnings	Money Rank
2007	2	2						234	234	28,771	239
2006	23	11				1	2			382,500	166
2005	7	4								36,956	233
2004	26	14				2	3			490,413	144
2003	10	7								101,443	209
2002	17	5					1			73,340	208
2001	27	10				1	3			242,487	159
1994	1										
Total	113	53				4	9			1,355,910	

# Mitch Evanecz



**EXEMPT STATUS:** Conditionally Exempt: 54th qualifier from Quali-

fying Tournament, Money List 61-100

**HEIGHT:** 6-2 **WEIGHT:** 175

BIRTHDATE: June 28, 1986

BIRTHPLACE: Red Deer, Alberta, Canada

RESIDENCE: Victoria, British Columbia, Canada

**FAMILY:** Single

SPECIAL INTERESTS: Fishing

EDUCATION: University of Victoria (2011, Economics)

TURNED PRO: 2011

JOINED TOUR: 2013

### 2012 HIGHLIGHTS:

Advanced to the final stage of the PGA TOUR Qualifying Tournament for the first time and earned conditional status on the Web.com Tour after finishing T139...Played primarily on the Canadian Tour.

# PERSONAL:

If not in golf, he would be the owner of a fishing lodge...Follows the Minnesota Vikings and Edmon-

ton Oilers...Twitter account is @M\_Evanecz...Uses LONGballinc headcovers...Dream foursome would include Moe Norman, Tiger Woods and Bobby

Jones.

Year	Events Played	Cuts Made	1st	2nd	3rd	Top 10	Top 25	FedExCup Pts	FedExCup Rank	Earnings	Money Rank
2011A	1										
Total	1										

# **Matt Fast**



**EXEMPT STATUS:** Conditionally Exempt: 51st qualifier from Quali-

fying Tournament, Money List 61-100

HEIGHT: 5-8

WEIGHT: 150

**BIRTHDATE:** December 15, 1986

BIRTHPLACE: Baton Rouge, Louisiana

RESIDENCE: Jackson, Mississippi

**FAMILY:** Single

SPECIAL INTERESTS: Mountain biking, hiking, guitar

EDUCATION: Mississippi State University (2009)

TURNED PRO: 2009

JOINED TOUR: 2013

2012 HIGHLIGHTS:

Advanced to the final stage of the PGA TOUR Qualifying Tournament and earned conditional status on the Web.com Tour after finishing T139.

PERSONAL:

Favorite professional team is the Phoenix Suns...Favorite movies are those in the James

Bond series and "Caddyshack."...Uses Mississippi State headcovers for his clubs...Not many people know the only songs he can play on guitar are those

by Pearl Jam.

Year	Events Played	Cuts Made	1st	2nd	3rd	Top 10	Top 25	FedExCup Pts	FedExCup Rank	Earnings	Money Rank
2011	1										
2010	1										
Total	2										

# **Derek Fathauer**



**EXEMPT STATUS:** Conditionally Exempt: 7th qualifier from Qualify-

ing Tournament, Money List 61-100

**HEIGHT:** 6-1 **WEIGHT:** 183

BIRTHDATE: January 20, 1986

BIRTHPLACE: Stuart, Florida

Q-SCHOOL: 2008

JOINED TOUR: 2012

# **WEB.COM TOUR BEST FINISHES:**

T4-2012 United Leasing Championship at Victoria National Golf Club

# **BEST 2012 WEB.COM TOUR FINISHES:**

T4-United Leasing Championship at Victoria National Golf Club.

# 2012 HIGHLIGHTS:

Played in 26 of 27 official events and finished 68th on the money list after making the cut in 15 starts...Was inside the top 60 on the money list with three events left on the schedule but withdrew from one and missed the cut in his final two to drop to No. 68...Best finish was a T4 at the United Leasing Championship, his career-best finish to date. As a rookie, had a solid week on the greens at Victoria National GC, finishing T4 in Putting. Was one of only four players to post sub-par scores each day...Also was T9 at the Panama Claro Championship in just his second start of the year.

### **PLAYER STATISTICS:**

RESIDENCE: Jensen Beach, Florida

**TURNED PRO: 2008** 

EDUCATION: University of Louisville (2008)

294.5	(60)
58.87%	(118)
69.90%	(33)
1.785	(62)
	58.87% 69.90%

#### **MISC STATISTICS:**

### LARGEST WEB.COM TOUR PAYCHECK

**\$20,735**–2012 United Leasing Championship at Victoria National Golf Club/T4

# **WEB.COM TOUR CAREER SUMMARY**

Year	Events Played	Cuts Made	1st	2nd	3rd	Top 10	Top 25	Earnings	Money Rank
2012	26	15				2	6	81,508	68
2009	4	1						3,885	237
Total	31	16				2	6	85,393	641

Year	Events Played	Cuts Made	1st	2nd	3rd	Top 10	Top 25	FedExCup Pts	FedExCup Rank	Earnings	Money Rank
2009	25	8					1	201	201	125,305	203
2008A	1	1									
2007A	1										
Total	27	9					1			125,305	

# **Dusty Fielding**



**EXEMPT STATUS:** Fully Exempt: # Nearest 50 - 15th Web.com Tour

qualifier at 2012 PGA TOUR Qualifying Tournament

**HEIGHT:** 6-1 **WEIGHT:** 185

BIRTHDATE: March 7, 1983

BIRTHPLACE: Vallejo, California

# 2012 HIGHLIGHTS: hind ama

Played on the National Pro Golf Tour...Took a two-shot lead into the final round of the Utah Open in August after opening 65-65. Shot a final-round 69 at Oakridge CC only to lose to James Drew by two strokes when Drew fired a final-round 64...In early December, was tied for low-professional honors at the Nevada Open in Mesquite. Shot rounds of 68-62-66 to T2 with John Hahn, five shots be-

RESIDENCE: St. George, Utah

FAMILY: Single

SPECIAL INTERESTS: Guitar, anything outdoors

**EDUCATION:** Dixie State College

TURNED PRO: 2008

JOINED TOUR: 2013

hind amateur and UNLV golfer Kevin Penner (63-63-65). Split winner's share of \$20,100 with Hahn...Has not a made a start on either the PGA TOUR or the Web.com Tour prior to the 2013 season.

# **PERSONAL:**

Served as Jay Don Blake's caddie when Blake, a fellow Utahn, won the Champions Tour's Songdo

IBD Championship in South Korea in 2011...Has worked in retail sales after college...Never travels without sunflower seeds...Favorite college team is BYU...Follows the Utah Jazz and the Oakland A's and Raiders...Dream foursome would include Tiger Woods, Ben Hogan and Bobby Jones...Favorite quote is "Man's reach exceeds his imagination."

# **Oliver Fisher**



**EXEMPT STATUS:** Fully Exempt: # Nearest 50 - 1st Web.com Tour RESIDENCE: Chigwell, Essex, England

qualifier at 2012 PGA TOUR Qualifying Tournament

FAMILY: Single

HEIGHT: 6-1

SPECIAL INTERESTS: Cars, music, friends

**BIRTHDATE:** September 13, 1988

TURNED PRO: 2006

BIRTHPLACE: Chingford, London, England

JOINED TOUR: 2013

**INTERNATIONAL VICTORIES:** 

2012 HIGHLIGHTS:

(1): 2011 Czech Open [Eur].

Made the cut in 11 of 21 starts on the European Tour, with five top-25 finishes. Attended the PGA TOUR Qualifying Tournament, missing getting his 2013 card by a stroke. Entered the final round T39

and carded a 3-under 69 to wind up at 16-under. Birdied Nos. 15, 16 and 17 to reach 17-under par and needed only a par on the final hole at the Stadium Course at PGA West to secure his card.

#### **PGA TOUR CAREER SUMMARY**

Year	Events Played	Cuts Made	1st	2nd	3rd	Top 10	Top 25	FedExCup Pts	FedExCup Rank	Earnings	Money Rank
2009	1										
Total	1										

### **EUROPEAN TOUR 2012 SUMMARY**

Year	Events Played		1st	Earnings	Money Rank
2012	21	11		333,707	81

### **ASIAN TOUR 2012 SUMMARY**

Year	Events Played	Cuts Made	1st	Earnings	Money Rank
2012	2				

# Nick Flanagan



**EXEMPT STATUS:** Fully Exempt: 2012 Tournament Winner

HEIGHT: 5-10
WEIGHT: 145

**BIRTHDATE:** June 13, 1984 **BIRTHPLACE:** Newcastle, Australia

TURNED PRO: 2004

JOINED TOUR: 2006

FAMILY: Single

# **WEB.COM TOUR VICTORIES (4):**

2007 Henrico County Open. 2007 BMW Charity Pro-Am at the Cliffs. 2007 Xerox Classic. 2012 BMW Charity Pro-Am presented by SYNNEX Corporation

# **BEST 2012 WEB.COM TOUR FINISHES:**

P1-BMW Charity Pro-Am presented by SYNNEX Corporation.

### 2012 HIGHLIGHTS:

Made the cut in nine of 19 starts and had only one top-10 finish, a victory in South Carolina in mid-May...Defeated countryman Cameron Percy on the third playoff hole to win the BMW Charity Pro-Am

for the second time in his career. Fired a 4-under 67 in the final round at Thornblade Club to tie Percy at 15-under 271. Beneficiary of a lucky bounce on the final hole of regulation. Second shot on the uphill, 491-yard 18th caromed off a television cameraman and rolled onto the green, stopping 12 feet from the pin. Made the birdie putt to tie Percy and force the tournament's third playoff in the past four years. Earned the win with a par on the third extra hole and collected a first-place check of \$108,000, jumping to No. 11 on the money list. He became the 11th player in Tour history to win the same event twice, having captured the title in 2007. Had limited status to start the 2012 season and missed the cut in his only other Tour appearance, at the Chile Classic. Also missed the cut at the Wells Fargo Championship, where he was a Monday quailifier and played the first two days with his Jacksonville, Fla., roommate, Jonas Blixt...Ran off a string of seven consecutive birdies during the second round of the Mylan

Classic near Pittsburgh. Second time in his career he has reeled off seven in a row. Unfortunately, his run came after an opening 75, which left him with too much ground to make up. Eventually missed the cut by one stroke...Made the cut in each of his last four starts, but a T25 at the Neediest Kids Championship was his best finish.

#### PLAYER STATISTICS:

RESIDENCE: Concord, New South Wales, Australia

SPECIAL INTERESTS: Surfing, music, cars

Driving Distance	295.6	(52)
Driving Accuracy Percentage	62.67%	(90)
Greens in Regulation Percentage	65.53%	(106)
Putting Average	1.782	(56)

### **MISC STATISTICS:**

# LARGEST WEB.COM TOUR PAYCHECK

\$117,000-2007 BMW Charity Pro-Am at the Cliffs/1

### **WEB.COM TOUR CAREER SUMMARY**

Year	Events Played	Cuts Made	1st	2nd	3rd	Top 10	Top 25	Earnings	Money Rank
2012	19	9	1			1	2	130,047	45
2011	20	9		1		1	1	64,417	81
2010	24	11			1	2	4	88,787	74
2009	13	4				1	1	25,182	147
2008	1								
2007	17	12	3			5	6	369,951	3
2006	24	16		1	1	2	8	169,812	32
2005	2	1						2,340	281
Total	121	63	4	2	2	13	23	866,136	47

### **PGA TOUR CAREER SUMMARY**

Year	Events Played	Cuts Made	1st	2nd	3rd	Top 10	Top 25	FedExCup Pts	FedExCup Rank	Earnings	Money Rank
2012	1										
2008	29	16				1	3	160	160	379,036	169
2007	4	2					2			122,029	209
2005	1	1					1			56,947	
2004A	5										
2004	5	1								6,180	
Total	45	20				1	6			564,191	

### **AUSTRALIAN TOUR 2012 SUMMARY**

Year	Events Played	Cuts Made	1st	Earnings	Money Rank	
2012	2	2		18,365	95	

# Steve Flesch



EXEMPT STATUS: Fully Exempt: Former Fully-Exempt PGA TOUR FAMILY: Children, Griffin McCarty, Lily Katelin

Member HEIGHT: 5-11 WEIGHT: 165

BIRTHDATE: May 23, 1967 BIRTHPLACE: Cincinnati, Ohio

RESIDENCE: Union, Kentucky

SPECIAL INTERESTS: Golf course design

**EDUCATION:** University of Kentucky

TURNED PRO: 1990

Web.com Tour Graduate (1999)

JOINED TOUR: 1996

# **WEB.COM TOUR VICTORIES (1):**

1997 NIKE TOUR Championship

### INTERNATIONAL VICTORIES:

(1): 1996 Malaysian Open [Asia].

# 2012 HIGHLIGHTS:

Missed the cut in all 12 starts during the PGA TOUR season...Will have six events in 2013 to earn

\$647,510 to extend his Non-Exempt Medical Extension due to a right-shoulder injury. Will go to Past Champion status if he does not clear his medical extension.

ball fan...Interested in getting involved in golf-course design...Inducted into the Kentucky Golf Hall of Fame in December 2007...Has done some TV work with Golf Channel.

# **MISC STATISTICS:**

LARGEST WEB.COM TOUR PAYCHECK \$54,000-1997 NIKE TOUR Championship/1

### **PERSONAL:**

Began game right-handed before switching over to natural left side...One of five lefthanders (Vic Wilk, Eric Axley, Greg Chalmers and Ted Potter, Jr.) to win on the Web.com Tour...He is a Cincinnati Reds, Cincinnati Bengals and Kentucky Wildcats basket-

# **WEB.COM TOUR CAREER SUMMARY**

Year	Events Played	Cuts Made	1st	2nd	3rd	Top 10	Top 25	Earnings	Money Rank
1998	1	1		1		1	1	34,050	63
1997	27	19	1	1		9	14	133,190	4
1994	1	1						360	292
1991	2	1						570	297
1990	1	1					1	1,400	182
Total	32	23	1	2		10	16	169,570	480

Year	Events Played	Cuts Made	1st	2nd	3rd	Top 10	Top 25	FedExCup Pts	FedExCup Rank	Earnings	Money Rank
2012	12										_
2011	27	17			1	1	4	124	124	594,622	134
2010	25	13				1	1	152	152	440,374	161
2009	27	12				2	3	119	119	668,052	124
2008	29	19				2	10	81	81	1,265,059	87
2007	31	19	2			3	6	71	71	2,288,899	26
2006	33	26			2	4	8			1,417,615	61
2005	30	16				2	5			869,106	95
2004	31	24	1		1	4	11			2,461,787	18
2003	33	21	1			9	12			2,269,630	21
2002	32	22				7	11			1,192,341	52
2001	32	24				6	14			1,207,552	44
2000	32	29		1		13	21			2,025,781	13
1999	31	20		1		3	6			552,346	75
1998	29	23		1	1	5	14			777,186	35
1996	1										
1994	1										
1993	2	2								6,786	252
Total	439	287	4	3	5	62	126			18,037,136	51

# **Erik Flores**



**EXEMPT STATUS:** Conditionally Exempt: 61st qualifier from Quali-

fying Tournament, Money List 61-100

**HEIGHT:** 6-0 **WEIGHT:** 175

BIRTHDATE: April 5, 1987

BIRTHPLACE: Panorama City, California

RESIDENCE: Grass Valley, California

FAMILY: Single

SPECIAL INTERESTS: Guitar, truth seeking

EDUCATION: UCLA (2009, History)

TURNED PRO: 2009

JOINED TOUR: 2012

### **WEB.COM TOUR BEST FINISHES:**

5-2012 News Sentinel Open Presented by Pilot

#### **BEST 2012 WEB.COM TOUR FINISHES:**

5-News Sentinel Open Presented by Pilot.

### 2012 HIGHLIGHTS:

Made the cut in 10 of 25 Web.com Tour starts. Held the lead at the News Sentinel Open after firing a season-best 65 in the second round. Carded rounds of 69-68 on the weekend and finished the tournament in fifth place. Finished the year second on Tour in Putts Per Round.

### **PERSONAL:**

Jobs outside golf include construction and landscaping...Instructors are Dave DeGrasse (swing) and Kevin Lozares (short game)...Always marks his ball with the coin tail's side up...Favorite websites are youtube.com and campaignforliberty.com...Enjoys watching the History Channel. His top movies are "Saving Private Ryan," "The Boondock Saints," "Rounders" and "Good Will Hunting." Favorite book is the Bible. Favorite food is his Mom's green chili. Favorite athletes to watch are LeBron James and Tim Tebow...Favorite vacation spots are Hawaii and New Zealand. Favorite gadget is the iPhone4...Snacks he carries in his golf bag include tuna sandwiches and bananas...Not many people

know he does good impersonations of certain people...Supports A New Day, a depression-help center, and Campus Life Youth Ministry.

### **PLAYER STATISTICS:**

Driving Distance	305.2	(14)
Driving Accuracy Percentage	53.00%	(139)
Greens in Regulation Percentage	61.40%	(139)
Putting Average	1.775	(40)

### **MISC STATISTICS:**

### LARGEST WEB.COM TOUR PAYCHECK

\$20,000-2012 News Sentinel Open Presented by

# **WEB.COM TOUR CAREER SUMMARY**

Year	Events Played	Cuts Made	1st	2nd	3rd	Top 10	Top 25	Earnings	Money Rank
2012	25	10				1	2	43,493	115
Total	25	10				1	2	43,493	809

Year	Events Played	Cuts Made	1st	2nd	3rd	Top 10	Top 25	FedExCup Pts	FedExCup Rank	Earnings	Money Rank
2011	1										
Total	1										

# **Kevin Foley**



**EXEMPT STATUS:** Fully Exempt: Top Finisher from Prior Year **RESIDENCE**: Somerville. New Jersey

Money List (26-60) FAMILY: Single

HEIGHT: 6-2

EDUCATION: Penn State University (2010, Economics) WEIGHT: 185

TURNED PRO: 2010

BIRTHDATE: May 24, 1987 BIRTHPLACE: New Brunswick, New Jersey JOINED TOUR: 2012

### **BEST 2012 WEB.COM TOUR FINISHES:**

5-Nationwide Children's Hospital Invitational. T5-Winn-Dixie Jacksonville Open Presented by Planters.

#### 2012 HIGHLIGHTS:

Made the cut in 10 of 16 starts and finished No. 52 on the money list after starting the year with no status on any Tour...Was a Monday-qualifier for the South Georgia Classic, where he finished at 9-under and was T7, earning him a berth in the Stadion Classic at UGA the next week...Followed up with another solid effort, posting four sub-70 scores and finishing T7 again, which gained him a spot in the BMW Charity Pro-Am...Made the 54-hole cut in Greenville but was done in by a final-round 77 and wound up T62. Earned a spot in the Nationwide Children's Hospital Invitational because of his position on the money list. Posted four consecutive rounds below par and finished 10-under 274. Closed out his play Sunday with back-to-back birdies and wound up solo fifth.

Payday of \$32,000 was more than enough to earn him Special Temporary Membership for the remainder of the season. Moved to No. 44 on the money list with his efforts in Columbus...Grabbed the firstround lead at the Midwest Classic in Kansas City with an 8-under 63. Played the final 54 holes in even par and wound up T27...Recorded a T23 at Chiguita Classic in late September...Came to Winn-Dixie Jacksonville Open 66th on the money list. Opened and closed with 67s to finish T5. He improved 12 spots to 54th to make the Web.com Tour Championship...Finished No. 9 in Greens in Regulation and also was in the top-10 in Birdie Average for Par-3s and Par-4s...Also competed in a number of events on the eGolf Tour, winning the Pine Needles Classic in North Carolina in March.

### PERSONAL:

Got started in the game playing with his father and his brothers...He is the youngest of eight children in his family, which includes five brothers...Favorite teams include Penn State, the New York Yankees and the New York Giants...Favorite TV shows include "Entourage" and "Eastbound & Down," and his favorite movie is "Old School."...Is a Michael Jordan fan...Some of the courses he has enjoyed playing include Oakmont CC, Merion Cricket, Bethpage Black and the Garden City Men's Club...Would love to play St. Andrews' Old Course...His bucket list includes sky diving and learning how to surf...One of his brothers (Brian) once made a hole-in-one and won \$50,000 for his accomplishment... Enjoys the musical group The Sweet Mack.

### PLAYER STATISTICS:

Driving Distance	294.7	(59)
Driving Accuracy Percentage	66.39%	(54)
Greens in Regulation Percentage	72.01%	(9)
Putting Average	1.774	(38)

### **MISC STATISTICS:**

LARGEST WEB.COM TOUR PAYCHECK \$108,000-2013 Panama Claro Championship/1

# **WEB.COM TOUR CAREER SUMMARY**

Year	Events Played	Cuts Made	1st	2nd	3rd	Top 10	Top 25	Earnings	Money Rank
2012	16	10				4	6	119,202	52
2011	1	1						1,620	289
Total	18	12	1			5	7	228,822	388

# **Marcus Fraser**



**EXEMPT STATUS:** Conditionally Exempt: 71st qualifier from Quali-

fying Tournament, Money List 61-100

HEIGHT: 6-0 WEIGHT: 196

BIRTHDATE: April 26, 1978

BIRTHPLACE: Corowa, New South Wales, Australia

RESIDENCE: Melbourne, Australia

FAMILY: Wife, Carlie

SPECIAL INTERESTS: Music, all sports

TURNED PRO: 2002

JOINED TOUR: 2013

# **WEB.COM TOUR BEST FINISHES:**

T25-2009 Michael Hill New Zealand Open

### 2012 HIGHLIGHTS:

Finished T6 at the Volvo China Open in April, a distant six strokes back of winner Branden Grace...Had another strong performance the following week at the Ballantine's Championship in

South Korea. Put together four under-par rounds to T3... Made it into a playoff at the BMW International Open in June but three-putted the fourth extra hole at GC Gut Larchenhof in Cologne, Germany, to bogey to Willett's par... Despite shooting a final-round 66 at the Omega European Masters in late-August, couldn't put any pressure on Richie Ramsay and finished T2, four strokes behind Ramsay at Cranssur-Sierre... Played well late in the year, at the UBS Hong Kong Open. Had four rounds in the 60s at Hong Kong GC, including a final-round 64 to finish solo third at the course in Hong Kong's New Territories. Finished three shots shy of winner Miguel Angel Jimenez.

### **MISC STATISTICS:**

LARGEST WEB.COM TOUR PAYCHECK \$5,163-2009 Michael Hill New Zealand Open/T25

### WEB.COM TOUR CAREER SUMMARY

Year	Events Played	Cuts Made	1st	2nd	3rd	Top 10	Top 25	Earnings	Money Rank
2009	1	1					1	5,163	_
2008	1								
2003	1	1							
Total	3	2					1	5,163	

### **PGA TOUR CAREER SUMMARY**

Year	Events Played	Cuts Made	1st	2nd	3rd	Top 10	Top 25	FedExCup Pts	FedExCup Rank	Earnings	Money Rank
2012	3	2					1			15,350	
2011	1	1									
2010	1	1									
2007	1	1								25,016	
2006	1	1								36,483	
2005	1										
Total	9	7					2			76,849	

# **EUROPEAN TOUR 2012 SUMMARY** Cuts

Events

rear	Played	Made	151	Lamings	Wolley hallk
2012	18	14		982,271	24
ASIAI	N TOUR 2	012 SUI	ИМАР	RY	
Year	Events Played	Cuts Made	1st	Earnings	Money Rank
2012	5	4		264,280	11

### **JAPAN TOUR 2012 SUMMARY**

Cuts

Made

**Events** 

Played

Year

2012	1	1		299	202
AUST	RALIAN	TOUR 20	)12 Sl	JMMARY	
Year	Events Played	Cuts Made	1st	Earnings	Money Rank
2012	1	1		4,500	168

1st

**Earnings** 

**Money Rank** 

# Oscar Fraustro (FROW-stro)



**EXEMPT STATUS:** Conditionally Exempt: PGA TOUR Lati-RESIDENCE: Scottsdale, Arizona

noamérica, Nos. 2-5 Money List FAMILY: Wife, Nilufer; Lucas (7/21/12)

HEIGHT: 6-0 WEIGHT: 165

TURNED PRO: 2006 BIRTHDATE: June 14, 1982

BIRTHPLACE: Mexico City, Mexico JOINED TOUR: 2013

# 2012 HIGHLIGHTS:

Finished second on the PGA TOUR Latinoamérica's order of merit, joining four others who earned status to play the 2013 season on the Web.com Tour. Collected a win, three runner-up finishes, five topfives and seven top-25s in 10 starts while missing just two cuts. Won the Dominican Republic Open by four strokes in November at Cana Bay GC in Punta Cana. Posted rounds of 70-70-67-71 and pocketed the winner's share of \$22,500...Made his Tour debut with a solo-second finish at the seasonopening Mundo Maya Open at the Yucatan CC in Merida, Mexico. Entered the final round tied for seventh but carded the low round of the day, a 7-under 65, to move up the leaderboard...In October, came from behind once again to T2 at the Roberto De Vi-

cenzo Invitational Copa NEC in Buenos Aires, Argentina. Posted a final-round, 8-under 64 to move up 12 spots on the leaderboard...Entered the final round of the season ending 107th Visa Open de Argentina holding a one-stroke lead but lost by four to two-time major champion winner Ángel Cabrera. On his way to his T2. he challenged Cabrera with an eagle-birdie-eagle run to trail by only one shot with three holes to play. Found water off the tee at the 16th to card a double bogey that allowed Cabrera to escape with the title...Earned his PGA TOUR Latinoamérica berth by finishing second on the 2011 Mexican Tour's order of merit...Won three times and had two runner-up finishes in only seven starts to win the Mexican Tour's order of merit title...Made one Web.com Tour start, missing the cut at the Mexico Open...Played in his second PGA TOUR tournament, missing the cut at the Mayakoba Golf Classic.

### **PERSONAL:**

SPECIAL INTERESTS: Soccer, movies, music, traveling

Although he was born in Mexico City, he considers Chihuahua his hometown because his family moved there when he was age 4. Keeps his fanbase updated by beging very active on both Twitter and Facebook.

#### MISC STATISTICS:

#### LARGEST WEB.COM TOUR PAYCHECK

\$6,400-2011 Mexico Open Presented by Banamex/T22

### **WEB.COM TOUR CAREER SUMMARY**

Year	Events Played	Cuts Made	1st	2nd	3rd	Top 10	Top 25	Earnings	Money Rank
2012	1								
2011	2	1					1	6,400	200
2010	1								
2009	1								
2008	1								
Total	7	2					2	12,263	

Year	Events Played	Cuts Made	1st	2nd	3rd	Top 10	Top 25	FedExCup Pts	FedExCup Rank	Earnings	Money Rank
2012	1										
2009	1										
Total	2										

# Steve Friesen (FREE-son)



**EXEMPT STATUS:** Conditionally Exempt: Web.com Tour - Past BIRTHPLACE: Lincoln, Nebraska

Champion / 2010, 2011

RESIDENCE: Scottsdale, Arizona

HEIGHT: 6-2

FAMILY: Wife, Chiho

WEIGHT: 185

BIRTHDATE: April 12, 1977

EDUCATION: University of Nebraska (2000, Biological Sciences)

TURNED PRO: 1999

# **WEB.COM TOUR VICTORIES (1):**

2011 Price Cutter Charity Championship Presented

by Dr Pepper

**BEST 2012 WEB.COM TOUR FINISHES:** 

T12-Mylan Classic.

# 2012 HIGHLIGHTS:

Made the cut in 10 of 23 starts and had a pair of top-25 finishes. Was T12 at the Mylan Classic and T16 at the TPC Stonebrae Championship.

# PERSONAL:

Former Web.com Tour member Mike Schuchart are among those who have taught him over the years...Is a big fan of the band Iron and Wine...Lists Prairie Dunes in Kansas, The Homestead in Virginia and Sand Hills in Nebraska as three of his favorite courses.

# **PLAYER STATISTICS:**

Driving Distance	280.8	(125)
Driving Accuracy Percentage	66.11%	(57)
Greens in Regulation Percentage	67.54%	(78)
Putting Average	1.827	(126)

# MISC STATISTICS:

# LARGEST WEB.COM TOUR PAYCHECK

**\$112,500**–2011 Price Cutter Charity Championship Presented by Dr Pepper/1

# **WEB.COM TOUR CAREER SUMMARY**

Year	Events Played	Cuts Made	1st	2nd	3rd	Top 10	Top 25	Earnings	Money Rank
2012	23	10					2	39,329	119
2011	11	6	1			1	1	122,926	51
2009	23	13				1	4	62,490	93
2008	5	1					1	8,100	196
2007	7	3				1	1	20,153	168
2006	1								
2005	4	1					1	4,770	224
2001	2	1						1,371	280
Total	77	35	1			3	10	259,138	352

Year	Events Played	Cuts Made	1st	2nd	3rd	Top 10	Top 25	FedExCup Pts	FedExCup Rank	Earnings	Money Rank
2004	1	1								18,550	
Total	1	1								18,550	_

# **Brice Garnett**



EXEMPT STATUS: Fully Exempt: Top Finisher from Prior Year RESIDENCE: Gallatin, Missouri

Money List (26-60) FAMILY: Single

**HEIGHT:** 5-11

EDUCATION: Missouri Western State University (2006, Business Fi-WEIGHT: 175 nance)

BIRTHPLACE: Gallatin, Missouri JOINED TOUR: 2012

# **WEB.COM TOUR BEST FINISHES:**

2-2011 Children's Hospital Classic

### **BEST 2012 WEB.COM TOUR FINISHES:**

BIRTHDATE: September 6, 1983

T4-Preferred Health Systems Wichita Open.

### 2012 HIGHLIGHTS:

Made the cut in 16 of 24 starts and had four top-10 finishes to wind up No. 47 on the

money list...Finished T9 at the inaugural Chile Classic, where he posted a 6-under 66 in the final round...Posted four consecutive scores in the 60s at the Preferred Health Systems Wichita Open and finished T4...Highlight of his summer came when he qualified for the U.S. Open in June. Eventually missed the cut at The Olympic Club in his first career major championship start, which was also his first career PGA TOUR appearance...Moved up the leaderboard at the News Sentinel Open in Knoxville when he carded a 7-under 64 on the last day at Fox Den CC to finish T6...Was T9 at the WNB Golf Classic in late September but was never able to crack the

top 30 on the money list late in the season.

### **PLAYER STATISTICS:**

Driving Distance	296.9	(46)
Driving Accuracy Percentage	66.27%	(56)
Greens in Regulation Percentage	71.91%	(11)
Putting Average	1.786	(66)

### **MISC STATISTICS:**

LARGEST WEB.COM TOUR PAYCHECK \$54,000-2011 Children's Hospital Classic/2

### **WEB.COM TOUR CAREER SUMMARY**

Year	Events Played	Cuts Made	1st	2nd	3rd	Top 10	Top 25	Earnings	Money Rank
2012	24	16				4	8	126,872	47
2011	9	6		1		1	4	85,006	70
2010	14	4						12,202	170
2006	1								
Total	49	26		1		5	12	224,080	395

Year	Events Played	Cuts Made	1st	2nd	3rd	Top 10	Top 25	FedExCup Pts	FedExCup Rank	Earnings	Money Rank
2012	1										
Total	1										

# **Dustin Garza**

2012 HIGHLIGHTS:

Did not make a start on Tour.



**EXEMPT STATUS:** Conditionally Exempt: 58th qualifier from Quali-

fying Tournament, Money List 61-100

**HEIGHT:** 5-10

WEIGHT: 205

**BIRTHDATE:** January 8, 1988 **BIRTHPLACE:** McAllen, Texas

PERSONAL:

Lists golf instructors as Peter Murphy, Hamie Gomez, Carlos Espinosa and Butch Harmon...Biggest thrill outside of golf is shooting a 14-point buck during a deer hunt...First car was a Mustang...Favorite professional sports team is the

RESIDENCE: Mission, Texas

FAMILY: Single

SPECIAL INTERESTS: Hunting, fishing, clay shooting

**EDUCATION:** Wichita State University (2010, Criminal Justice)

nese. Favorite athlete to watch is Tiger Woods...Not

many people know that he is Mexican-American.

TURNED PRO: 2010

JOINED TOUR: 2011

San Antonio Spurs. Favorite college team is Texas.
Favorite movie is "Tin Cup." Favorite food is Chi-

# WEB.COM TOUR CAREER SUMMARY

Year	Events Played	Cuts Made	1st	2nd	3rd	Top 10	Top 25	Earnings	Money Rank
2011	17								
2010	1								
Total	18								

Year	Events Played	Cuts Made	1st	2nd	3rd	Top 10	Top 25	FedExCup Pts	FedExCup Rank	Earnings	Money Rank
2010	1										
Total	1										

# **Mathew Goggin**



**EXEMPT STATUS:** Fully Exempt: # Nearest 50 - 5th Web.com Tour **FAMILY:** Wife, Felicity; Atticus (12/23/07)

qualifier at 2012 PGA TOUR Qualifying Tournament

**HEIGHT:** 6-0 **WEIGHT:** 185

BIRTHDATE: June 13, 1974

BIRTHPLACE: Hobart, Tasmania, Australia

RESIDENCE: Scottsdale, Arizona

TAMET: Wile, I clicity, Atticus (12/25/07

SPECIAL INTERESTS: Guitar, music

TURNED PRO: 1995 Q-SCHOOL: 2002

Web.com Tour Graduate (1999, 2005, 2011)

JOINED TOUR: 1999

### **WEB.COM TOUR VICTORIES (4):**

1999 NIKE Lehigh Valley Open. 1999 NIKE Omaha Classic. 2011 Panama CLARO Championship. 2011 Preferred Health Systems Wichita Open

### **BEST 2012 WEB.COM TOUR FINISHES:**

T44-Chitimacha Louisiana Open.

### **INTERNATIONAL VICTORIES:**

(3): 1996 Dutch Challenge [EurChall]. 1997 San Paolo Vita Open [EurChall]. 1998 Australasian Tour Championship [Aus].

### 2012 HIGHLIGHTS:

In the PGA TOUR Regular Season, made just six cuts in 19 starts, with his best finish a T35 at the AT&T Pebble Beach National Pro-Am...Finished in the top 30 in the first three of four events in the fall, with a T13 at the Justin Timberlake Shriners Hospitals for Children Open his best showing. Followed up with a T22 at the Frys.com Open. Ended the year No. 177 on the money list...Finished T27 at the PGA TOUR Qualifying Tournament and missed regaining his card by one stroke. Closed with a birdie on his last hole to shoot 72 at PGA West Stadium Course but his 16-under total was one stroke shy of what he needed...Late in the year, traveled to his homeland and T8 at the Australian PGA Championship. Had a second-round 66 at the Palmer Coolum Resort in Queensland.

### PERSONAL:

His mother, Lindy, is a three-time Australian Amateur champion. Plays the guitar.

### **PLAYER STATISTICS:**

Driving Distance	290.9	(N/A)
Driving Accuracy Percentage	65.74%	(N/A)
Greens in Regulation Percentage	72.92%	(N/A)
Putting Average	1.838	(N/A)

#### **MISC STATISTICS:**

# LARGEST WEB.COM TOUR PAYCHECK

**\$108,000**–2011 Preferred Health Systems Wichita Open/1

### **WEB.COM TOUR CAREER SUMMARY**

Year	Events Played	Cuts Made	1st	2nd	3rd	Top 10	Top 25	Earnings	Money Rank
2012	3	1						1,879	263
2011	18	12	2	1		6	9	378,492	3
2010	1								
2005	24	18		2	2	7	14	260,090	9
2004	24	15		1	1	7	10	190,785	24
2002	4	1					1	5,233	217
2000	1								
1999	24	17	2	1	1	7	13	187,894	4
Total	100	65	4	6	4	28	48	1,089,172	21

# **PGA TOUR CAREER SUMMARY**

Year	Events Played	Cuts Made	1st	2nd	3rd	Top 10	Top 25	FedExCup Pts	FedExCup Rank	Earnings	Money Rank
2012	23	10					2	192	192	259,604	177
2011	1	1								16,157	
2010	28	13				1	2	155	155	483,537	159
2009	26	14				3	6	74	74	1,118,845	84
2008	27	18		1	2	5	11	52	52	1,969,962	40
2007	30	20				1	6	122	122	969,488	103
2006	26	10		1		3	6			1,076,142	85
2004	1										
2003	28	16					2			299,238	157
2002	20	12				1	5			391,852	142
2001	33	15				1	3			283,165	148
2000	32	12			1	2	5			414,123	117
1998	1										
Total	276	141		2	3	17	48			7,282,112	

### **AUSTRALIAN TOUR 2012 SUMMARY**

Year	Played	Made	1st	Earnings	Money Rank	
2012	2	2		43,023	45	

# **Aaron Goldberg**



EXEMPT STATUS: Fully Exempt: Top Finisher from Prior Year FAMILY: Single

Money List (26-60)

HEIGHT: 5-8 WEIGHT: 155

BIRTHDATE: July 19, 1985

BIRTHPLACE: La Jolla, California RESIDENCE: Carlsbad, California

SPECIAL INTERESTS: Surfing, snowboarding, football, baseball,

**EDUCATION:** San Diego State University (2008, Business Finance)

TURNED PRO: 2008 JOINED TOUR: 2012

### **WEB.COM TOUR BEST FINISHES:**

3-2011 Children's Hospital Classic

# **BEST 2012 WEB.COM TOUR FINISHES:**

T4-WNB Golf Classic.

#### **INTERNATIONAL VICTORIES:**

(3): 2010 Clublink Jane Rogers Championship [Can], Players Cup [Can], Canadian Tour Championship [Can].

#### **NATIONAL TEAMS:**

Palmer Cup (1), 2008.

### 2012 HIGHLIGHTS:

Made the cut in 17 of 27 starts and had eight top-25 finishes. Wound up No. 46 on the money list. Was one of four players to play in all 27 events...Had his first top-10 of the season, a T9 at the Panama Claro Championship in March...Came back three months later and added a second top-10, a T6 at the Mexico Open. Had four par-or-better rounds at El Bosque CC...Was T4 at the WNB Golf Classic in late September, finishing at 15-under par and two shots back of winner Luke Guthrie...Ended the year

No. 4 in Driving Accuracy and No. 5 in Greens in Regulation but struggled with his putting, finishing No. 110 in Putts per Round.

### **PLAYER STATISTICS:**

Driving Distance	282.1	(122)
Driving Accuracy Percentage	74.40%	(4)
Greens in Regulation Percentage	72.81%	(5)
Putting Average	1.799	(89)

### **MISC STATISTICS:**

LARGEST WEB.COM TOUR PAYCHECK \$34,000-2011 Children's Hospital Classic/3

### **WEB.COM TOUR CAREER SUMMARY**

Year	Events Played	Cuts Made	1st	2nd	3rd	Top 10	Top 25	Earnings	Money Rank
2012	27	17				3	8	129,017	46
2011	16	13			1	3	7	125,223	50
2010	1	1						4,081	226
2008	1	1						2,277	252
Total	46	33			1	7	16	276,197	328

Year	Events Played	Cuts Made	1st	2nd	3rd	Top 10	Top 25	FedExCup Pts	FedExCup Rank	Earnings	Money Rank
2010	3	1								10,615	
Total	3	1								10,615	

## **Jason Gore**



**EXEMPT STATUS:** Conditionally Exempt: Top 100 Web.com Tour

money list / Qualifying Tournament finalist, with PGA TOUR

past champion or Veteran Member status

HEIGHT: 6-0 WEIGHT: 245 BIRTHDATE: 1974

RESIDENCE: Valencia, California

FAMILY: Wife, Megan; Jaxon William, Olivia Ann

SPECIAL INTERESTS: Family, guitar, drums, Los Angeles Lakers,

cars, technology

**EDUCATION:** Pepperdine University (2000, Psychology)

TURNED PRO: 1997 Q-SCHOOL: 2000

Web.com Tour Graduate (2002, 2005)

JOINED TOUR: 2000

### **WEB.COM TOUR VICTORIES (7):**

2000 BUY.COM New Mexico Classic. 2002 Oregon Classic. 2002 Albertsons Boise Open. 2005 National Mining Association Pete Dye Classic. 2005 Scholarship America Showdown. 2005 Cox Classic Presented by Chevrolet. 2010 Miccosukee Championship

#### **BEST 2012 WEB.COM TOUR FINISHES:**

T8-Midwest Classic Presented by Cadillac.

#### **NATIONAL TEAMS:**

Walker Cup (1), 1998.

#### 2012 HIGHLIGHTS:

Made 19 starts on the Web.com Tour, with his lone top-10 being a T8 at the Midwest Classic in August.

Birdied Nos. 15-18 in round one at Nicklaus GC at LionsGate en route to a 6-under 65...Made eight starts on the PGA TOUR in the Regular Season, where he made one cut, a T21 at the True South Clasic.

#### PERSONAL:

Lists Randy Smith and Mike Miller as instructors...Cites playing on the 1998 Walker Cup team and winning the 84 LUMBER Classic in 2005 as his biggest thrills in golf and the birth of his children as his biggest thrills outside the game...First car was a 1987 Colt Premier...Never travels without his iPad and computer...Favorite course to play is Pebble Beach and would like to play St. Andrews and Augusta National. Favorite teams are Pepperdine and the Los Angeles Lakers. "Family Guy" is his favorite TV show. "The Shawshank Redemption" is his favorite movie. John Mayer is his favorite entertainer, and Tiger Woods is his favorite athlete to watch. Favorite food is sushi. Denver, Dallas and La Quinta, Calif., are his fa-

vorite cities to visit. Maui and Cabo San Lucas in Mexico are his favorite vacation spots...Would round out his dream foursome with Jack Nicklaus, Arnold Palmer and Ben Hogan...Bucket list includes skydiving...Charity work involves Carousel Ranch...Attended Hart High School in Newhall, Calif...Has one brother...Appeared on "Last Call" with Carson Daly during the 2005 season. The two played junior golf together growing up in Southern California...Is a mixed-martial arts enthusiast.

#### **PLAYER STATISTICS:**

Driving Distance	310.0	(7)
Driving Accuracy Percentage	58.10%	(120)
Greens in Regulation Percentage	66.85%	(91)
Putting Average	1.771	(31)

#### **MISC STATISTICS:**

#### LARGEST WEB.COM TOUR PAYCHECK

\$112,500-2005 Cox Classic Presented by Chevrolet/1

#### **WEB.COM TOUR CAREER SUMMARY**

Year	Events Played	Cuts Made	1st	2nd	3rd	Top 10	Top 25	Earnings	Money Rank
2012	19	14				1	5	78,337	71
2011	10	5					1	20,274	141
2010	21	12	1			1	3	156,451	40
2009	3	3						6,269	215
2005	12	9	3			4	7	356,579	2
2004	25	13			1	3	4	79,064	73
2003	1	1						1,413	323
2002	23	16	2			4	5	241,940	6
2000	19	11	1			3	6	137,284	34
1999	8	3				1	2	7,085	143
1998	18	9				2	5	27,378	74
1997	1								
Total	161	96	7		1	19	38	1,112,073	17

Year	Events Played	Cuts Made	1st	2nd	3rd	Top 10	Top 25	FedExCup Pts	FedExCup Rank	Earnings	Money Rank
2012	8	1					1	232	232	26,700	239
2011	6	3						223	223	51,290	223
2010	10	5						205	205	77,213	212
2009	24	12				2	2	170	170	408,811	155
2008	33	17				3	8	141	141	779,664	134
2007	27	16		1		3	8	81	81	1,105,985	88
2006	29	14				4	5			717,005	118
2005	8	6	1			1	1			871,135	94
2004	1										
2003	30	12					2			208,801	177
2002	1										
2001	30	12					2			180,451	178
2000	1										
1999	2	1								20,385	255
1998	1										
Total	212	99	1	1		13	29			4,447,441	250

## **Nathan Green**



EXEMPT STATUS: Conditionally Exempt: 163rd on 2012 PGA RESIDENCE: Toronto, New South Wales, Australia

**TOUR Money List** 

HEIGHT: 5-8

BIRTHDATE: May 13, 1975

WEIGHT: 175

T2-2004 Henrico County Open. T2-2005 Jacob's

BIRTHPLACE: Newcastle, New South Wales, Australia

**NATIONAL TEAMS:** 

World Cup (1), 2007.

2012 HIGHLIGHTS:

During the PGA TOUR Regular Season, made 11 cuts in 18 starts, with one top-10 finish...Earned his best finish of the Regular Season, a T10, at the RBC Canadian Open in July, an event where he won as his first TOUR title, in 2009. Posted a bogey-free, 5-under 65 in the third round, at Hamilton G&CC to claim the top-10 finish...Made all four cuts in the fall, with a T46 at the Justin Timberlake Shriners Hospi-

tals for Children Open his best performance.

FAMILY: Wife, Michelle; Taylor (son)

**PERSONAL:** 

TURNED PRO: 1998 **Q-SCHOOL**: 2011

Web.com Graduate (2005)

JOINED TOUR: 2002

Accepted an invitation to host the New South Wales Open near his hometown of Newcastle. First time in the 78-year history of the tournament a player has hosted the event...Represented New South Wales in soccer...Formerly worked in a crematorium...Made a hole-in-one for \$500,000 at the Ericsson Mas-

ters...After being introduced to the game by his brother, he used his grandmother's clubs.

**BEST 2012 WEB.COM TOUR FINISHES:** 

T24-News Sentinel Open Presented by Pilot.

**WEB.COM TOUR BEST FINISHES:** 

Creek Open Championship

**INTERNATIONAL VICTORIES:** 

(3): 2000 Queensland PGA Championship [Aus], Benefit Partners/NRCS Classic [Can]. 2006 Blue Chip New Zealand Open [Eur].

## **MISC STATISTICS:**

LARGEST WEB.COM TOUR PAYCHECK \$66,808-2005 Jacob's Creek Open Championship/T2

## **WEB.COM TOUR CAREER SUMMARY**

Year	Events Played	Cuts Made	1st	2nd	3rd	Top 10	Top 25	Earnings	Money Rank
2012	5	1					1	4,029	216
2011	1	1						3,717	227
2005	25	17		1	2	5	10	217,272	18
2004	22	18		1		4	7	139,824	39
2003	2	1					1	10,542	190
2002	22	7				1	3	26,694	124
Total	78	45		2	2	10	22	402,078	221

## **PGA TOUR CAREER SUMMARY**

Year	Events Played	Cuts Made	1st	2nd	3rd	Top 10	Top 25	FedExCup Pts	FedExCup Rank	Earnings	Money Rank
2012	22	15				1	3	154	154	366,651	163
2011	26	14					2	165	165	312,109	168
2010	27	16				1	5	121	121	636,180	144
2009	30	22	1			1	3	63	63	1,436,342	59
2008	30	17			1	1	6	122	122	912,867	113
2007	29	22			1	2	9	46	46	1,380,317	66
2006	30	24		1		6	8			1,700,803	41
2001	1										
Total	196	130	1	1	2	12	36			6,745,270	191

#### **AUSTRALIAN TOUR 2012 SUMMARY**

Year	Events Played	Cuts Made	1st	Earnings	Money Rank
2012	2	2		40,664	48

## Mathias Gronberg (mat-TEE-us grown-BERG)



EXEMPT STATUS: Conditionally Exempt: Web.com Tour - Past FAMILY: Wife, Tara; Lars Van (5/11/02), Ava Marie (5/4/05), Axel

Champion / 2004-2009

HEIGHT: 6-0 WEIGHT: 185

BIRTHDATE: March 12, 1970

BIRTHPLACE: Stockholm, Sweden

RESIDENCE: Monaco

Wolfgang (9/10/09)

SPECIAL INTERESTS: Family, reading

EDUCATION: Swedish Golf School (1988, Economics)

TURNED PRO: 1990

Q-SCHOOL: 2003, 2005, 2008 Web.com Tour Graduate (2009)

## **WEB.COM TOUR VICTORIES (1):**

2009 Melwood Prince George's County Open

## **BEST 2012 WEB.COM TOUR FINISHES:**

T35-Midwest Classic Presented by Cadillac.

## **INTERNATIONAL VICTORIES:**

(3): 1995 Canon European Masters [Eur]. 1998 Smurfit European Open [Eur]. 2000 Mercedes-Benz South African Open [Eur].

#### **NATIONAL TEAMS:**

World Cup (2), 1998, 2000.

#### 2012 HIGHLIGHTS:

Made the cut in seven of 17 starts on Tour but did not register a top-25 finish. Second-round 64 at the News Sentinel Open put him at 9-under and tied for second, just two shots off the lead. Went on to finish T41...Open-qualified at the John Deere Classic in mid-July, his only PGA TOUR start, and made the 36-hole cut.

## PERSONAL:

Lists Monaco as home, but also has residences in New Jersey and Florida. Played soccer until age 16. Website is mathiasgronberg.com...Played soccer competitively until age 16.

### **PLAYER STATISTICS:**

299.1	(37)
58.25%	(119)
65.34%	(107)
1.796	(85)
	58.25% 65.34%

#### **MISC STATISTICS:**

## LARGEST WEB.COM TOUR PAYCHECK

\$121,500-2009 Melwood Prince George's County Open/1

#### **WEB.COM TOUR CAREER SUMMARY**

Year	Events Played	Cuts Made	1st	2nd	3rd	Top 10	Top 25	Earnings	Money Rank
2012	17	7						14,030	165
2011	21	9				1	2	33,534	117
2010	5	2						1,664	280
2009	9	5	1	1		2	3	191,743	24
2005	7	5				1	2	34,860	116
Total	59	28	1	1		4	7	275,831	329

#### **PGA TOUR CAREER SUMMARY**

Year	Events Played	Cuts Made	1st	2nd	3rd	Top 10	Top 25	FedExCup Pts	FedExCup Rank	Earnings	Money Rank
2012	1	1								9,246	
2011	1	1					1			42,000	
2010	22	8			1	1	2	171	171	322,130	174
2009	13	6				1	2	198	198	354,163	162
2008	30	14					1	190	190	245,281	192
2007	31	16			1	2	5	152	152	785,180	125
2006	30	16				1	6			674,002	124
2005	19	12				1	2			401,140	160
2004	32	12				2	5			565,014	132
2003	4	2					2			128,013	
2002	2										
2001	4	2								8,863	
2000	2	1									
1999	3	1								5,961	308
1995	1										
Total	195	92			2	8	26			3,540,993	

## **EUROPEAN TOUR 2012 SUMMARY**

Year	Events Played	Made	1st	Earnings	Money Rank
2012	6	3		82,849	173

## **SUNSHINE TOUR 2012 SUMMARY**

Year	Events Played	 1st	Earnings	Money Rank
2012	1			

## Scott Gutschewski (goo-CHESS-key)



EXEMPT STATUS: Fully Exempt: Top Finisher from Prior Year SPECIAL INTERESTS: Spending time with family

Money List (26-60)

HEIGHT: 6-0

WEIGHT: 260 BIRTHDATE: October 1, 1976

BIRTHPLACE: Omaha, Nebraska

**RESIDENCE:** Prosper, Texas

FAMILY: Wife, Amy; Luke (3/31/03), Isabelle (5/3/05); Trevor

(3/26/07)

**EDUCATION:** University of Nebraska

TURNED PRO: 1999

Q-SCHOOL: 2006

Web.com Tour Graduate (2004, 2008, 2010)

JOINED TOUR: 2003

## **WEB.COM TOUR VICTORIES (2):**

2003 Monterey Peninsula Classic. 2008 The Rex Hospital Open

## **BEST 2012 WEB.COM TOUR FINISHES:**

T2-Utah Championship Presented by Utah Sports Commission.

## 2012 HIGHLIGHTS:

F.,,,,,,,

Made the cut in 10 of 24 starts and had a pair of top-10 finishes to wind up No. 49 on the money list. Best stretch came in the summer when he posted four top-16 finishes in a five-week period...Had been struggling with his game for most of the season then hung around long enough at the Mexico Open so that when he shot a final-round 66 he was in position to force a playoff. Parred the 72nd hole and eventually finished solo third, two strokes behind winner Lee Williams. It was his best Tour peformance since a pair of T2s in 2010 (Chitimacha Louisiana Open and Miccosukee Championship)...Added a T2 at the Utah Championship a month later when he had three 67s and a 69 (third round) to finish at 14under, tied with three other players a stroke behind winner Doug LaBelle II...A T14 at the Nationwide Children's Hospital Invitational was his last top-15 of the year...Ended the year No. 6 in Driving Distance (310.1 yards) and was fifth in Third-Round Scoring Average.

#### **PERSONAL:**

Lists his father and grandfather as giving him his start in golf.

#### **PLAYER STATISTICS:**

Driving Distance	310.1	(6)
Driving Accuracy Percentage	51.29%	(140)
Greens in Regulation Percentage	67.61%	(76)
Putting Average	1.791	(72)

#### **MISC STATISTICS:**

LARGEST WEB.COM TOUR PAYCHECK \$90,000-2008 The Rex Hospital Open/1

## **WEB.COM TOUR CAREER SUMMARY**

Year	Events Played	Made	1st	2nd	3rd	Top 10	Top 25	Earnings	Money Rank
2012	24	10		1	1	2	5	122,331	49
2011	2	1				1	1	13,500	166
2010	26	15		2		7	11	236,082	20
2009	2	1						4,133	233
2008	26	15	1			6	10	238,215	21
2007	4	3				2	3	50,670	107
2006	7	5				2	4	47,183	106
2005	2	1						2,658	269
2004	25	20		1		7	11	206,308	17
2003	12	9	1		1	4	8	172,103	26
2001	3	2				1	1	18,828	138
2000	1								
Total	135	82	2	4	2	32	54	1,112,010	18

Year	Events Played	Cuts Made	1st	2nd	3rd	Top 10	Top 25	FedExCup Pts	FedExCup Rank	Earnings	Money Rank
2011	23	12					2	189	189	229,758	183
2009	19	5					2	202	202	183,375	192
2007	22	11					2	182	182	252,179	187
2006	19	7				2	4			379,488	167
2005	27	16					6			485,487	149
2004	1	1								9,858	
Total	111	52				2	16			1,540,145	

## **Hunter Haas**



EXEMPT STATUS: Conditionally Exempt: 158th on 2012 PGA SPECIAL INTERESTS: Wood working, barbecue chili competition,

**TOUR Money List** 

yard work, star gazing, hunting

EDUCATION: University of Oklahoma (2000, Sociology)

**HEIGHT:** 5-10 WEIGHT: 170

BIRTHDATE: December 1, 1976

TURNED PRO: 2000

BIRTHPLACE: Fort Worth, Texas

Q-SCHOOL: 2000, 2009

Web.com Tour Graduate (2004, 2010)

RESIDENCE: Southlake, Texas FAMILY: Wife, Lorie; Piper May, Hayden Huck Finn

JOINED TOUR: 2002

## **WEB.COM TOUR VICTORIES (4):**

2004 Knoxville Open. 2006 Knoxville Open Presented by Food City. 2010 Price Cutter Charity Championship Presented by Dr Pepper. 2010 Albertsons Boise Open Pres'd by Kraft

# **NATIONAL TEAMS:**

Walker Cup (1), 1999.

#### 2012 HIGHLIGHTS:

Only top-10 finish of the season came in April in his third start, at the Valero Texas Open. After a T15 at TPC San Antonio in 2011, opened the event with a bogey-free, 6-under 66, highlighted by the par-5 18th hole's lone eagle of the day. Along with Ryan Moore and Cameron Tringale, finished T8...Announced on August 13 that he would undergo hip surgery and be "out until next year." His last start before surgery was the Reno-Tahoe Open,

where he T31.

#### **PERSONAL:**

Has six brothers and sisters who all play competitive golf. Credits his father and sister for giving him his start in golf...Biggest thrill in golf is giving a advice to amateur players and seeing improvement in their game. Favorite golf course played is Spyglass Hill...Would most like to play Bandon Dunes in Oregon...Favorite professional team is the Dallas Cowboys. Favorite movie is "Unforgiven" and likes Minnesota Vikings' running back Adrian Peterson...Favorite food is Lebanese...Favorite city to visit is Norman, Okla...Would most like to play golf with Clint Eastwood.

#### MISC STATISTICS:

LARGEST WEB.COM TOUR PAYCHECK \$130,500-2010 Albertsons Boise Open Pres'd by

#### WEB.COM TOUR CAREER SUMMARY

Year	Events Played	Cuts Made	1st	2nd	3rd	Top 10	Top 25	Earnings	Money Rank
2010	23	17	2			6	9	408,047	3
2009	26	14				2	8	90,835	68
2008	26	18		1		6	12	209,461	27
2007	25	14		1		2	5	102,985	59
2006	29	20	1			2	10	175,189	30
2005	1	1					1	3,938	242
2004	27	22	1	1		5	9	212,065	16
2003	26	15				4	8	93,125	54
2002	21	12		1		2	8	103,230	44
Total	205	134	4	4		29	71	1,404,736	5

Year	Events Played	Cuts Made	1st	2nd	3rd	Top 10	Top 25	FedExCup Pts	FedExCup Rank	Earnings	Money Rank
2012	24	12				1	2	151	151	399,364	158
2011	30	18			1	4	8	103	103	1,039,987	89
2008	1										
2005	28	14				1	3			371,925	166
2002	1	1								13,545	
2001	30	8					1			109,110	196
2000A	2										
2000	4	1								6,685	
Total	120	54			1	6	14			1,940,616	355

# **Chesson Hadley**



**EXEMPT STATUS:** Fully Exempt: # Nearest 50 - 11th Web.com Tour

qualifier at 2012 PGA TOUR Qualifying Tournament

HEIGHT: 6-4 WEIGHT: 165

BIRTHDATE: July 5, 1987

BIRTHPLACE: Raleigh, North Carolina

RESIDENCE: Raleigh, North Carolina

FAMILY: Wife, Amanda

SPECIAL INTERESTS: Jesus Christ, friends, fun

EDUCATION: Georgia Tech (2010, Business Management)

TURNED PRO: 2010 JOINED TOUR: 2013

**NATIONAL TEAMS:** 

Palmer Cup (1), 2008.

2012 HIGHLIGHTS:

Landing Open on the eGolf Tour.

#### PERSONAL:

Plays golf right-handed but is a lefty in most other endeavors...Is a junior deacon in his church and has volunteered at local food banks...Since college has waited tables at Casa Carbone, an Italian restaurant in Raleigh, N.C...Favorite golf memory is playing golf with his dad with his first \$3,753-2013 Panama Claro Championship/T28

set of clubs...Does not shave during a tournament...Likes reading drudgereport.com...Twitter account is @chadleyprogolf...Not many people know he would do dishes all day to aviod doing laundry.

#### **MISC STATISTICS:**

LARGEST WEB.COM TOUR PAYCHECK

## **WEB.COM TOUR CAREER SUMMARY**

Missed the cut at the Wyndham Championship, where he was a sponsor exemption... Won the River

Year	Events Played	Cuts Made	1st	2nd	3rd	Top 10	Top 25	Earnings	Money Rank
2010	1								
Total	2	1						3,753	

Year	Events Played	Cuts Made	1st	2nd	3rd	Top 10	Top 25	FedExCup Pts	FedExCup Rank	Earnings	Money Rank
2012	1										
Total	1										_

## **Adam Hadwin**



EXEMPT STATUS: Fully Exempt: Top Finisher from Prior Year FAMILY: Single

Money List (26-60)

SPECIAL INTERESTS: Cooking, cars, finance

HEIGHT: 5-9 WEIGHT: 155

BIRTHDATE: November 2, 1987

BIRTHPLACE: Moose Jaw, Saskatchewan, Canada

TURNED PRO: 2009

RESIDENCE: Abbotsford, British Columbia, Canada

JOINED TOUR: 2012

#### **WEB.COM TOUR BEST FINISHES:**

T3–2012 Cox Classic Presented by Lexus of Omaha. T3–2012 Web.com Tour Championship at TPC Craig Ranch

#### **BEST 2012 WEB.COM TOUR FINISHES:**

T3–Cox Classic Presented by Lexus of Omaha. T3–Web.com Tour Championship at TPC Craig Ranch.

#### **INTERNATIONAL VICTORIES:**

(2): 2010 Desert Dunes Classic [Can]. 2011 Pacific Colombia Tour [Can].

#### 2012 HIGHLIGHTS:

Made the cut in 13 of 25 starts on Tour and ended the year No. 30 on the final money list, thanks to four top-10 finishes. Also ended the year No. 3 in Third-Round Scoring Average...Was T5 at the Soboba Golf Classic in early April, where he moved into contention with a 6-under 65 in the third round. Was only two off the lead after 54 holes but stumbled with a 73 in the final round to finish at 4-under 280, four back of winner Andres Gonzales...Made a PGA TOUR start in his native Canada, missing the cut at the RBC Canadian Open for the first time

after making back-to-back cuts in 2010 and 2011. Opened with a 4-under 66 at Hamilton G&CC but stumbled to a second-round 74 to miss the weekend...Was T3 at the Cox Classic in August, finishing at 20-under par and four shots back of winner Ben Kohles. Moved into contention with an 8-under 63 in the third round at Champions Run and fired a bogeyfree 66 on the final day. Tied for first in Putting for the week...Entered the final week of the season No. 48 on the money list. Posted four rounds in the 60s at the Web.com Tour Championship near Dallas to T3. Was tied for second after posting a 6-under 65 in the final round at TPC Craig Ranch, which would have moved him to No. 25 on the money list, earning him his 2013 PGA TOUR card. Lost out on his card as he fell into his T3 when third-round co-leader James Hahn birdied the 72nd hole (the last stroke of the year). The difference in prize money resulted in him winding up No. 30 on the money list instead of No.

### **PERSONAL:**

Instructor is Brett Saunders...Biggest thrill in golf is playing in the final group at the 2011 RBC Canadian Open. Biggest thrill outside of golf is doing the coin toss at the British Columbia Lions Canadian Football League game...Never travels without his contacts...Favorite websites are twitter.com and facebook.com...Favorite college team is the Louisville Cardinals. From the professional ranks, he follows

the Vancouver Canucks, Toronto Blue Jays and New England Patriots. Favorite TV shows are "How I Met Your Mother," "CSI" and "Man vs Food." Top movies are "The Hangover" and "The Fast and the Furious." Favorite athlete to watch is Tiger Woods. Favorite city to visit is San Diego. Twitter account is @ahadwingolf...Favorite gadget is his Blackberry, and his favorite app is Angry Birds. Carries protein bars and nuts in his golf bag for snacks. Dream foursome would include Tom Brady, Bill Gates and Jennifer Aniston. Most people don't know that he is a Kentucky Colonel. Bucket list includes skydiving, bungee jumping and visiting the Great Wall of China. Supports the C.H.I.L.D Foundation, supporting chron's disease research, an ailment his brother has...Loves trying new things in the kitchen and creating new things to eat...Signed a promotional agreement with the Vancouver Canucks in May, 2012.

EDUCATION: University of Louisville (2009, Business Administra-

tion)

#### **PLAYER STATISTICS:**

Driving Distance	297.4	(42)
Driving Accuracy Percentage	65.89%	(61)
Greens in Regulation Percentage	68.29%	(58)
Putting Average	1.795	(80)

## MISC STATISTICS:

LARGEST WEB.COM TOUR PAYCHECK \$58,000-2012 Web.com Tour Championship at TPC

Craig Ranch/T3

#### **WEB.COM TOUR CAREER SUMMARY**

Year	Events Played	Cuts Made	1st	2nd	3rd	Top 10	Top 25	Earnings	Money Rank
2012	25	13			2	4	8	168,713	30
2010	1	1						5,387	215
Total	26	14			2	4	8	174,100	477

Year	Events Played	Cuts Made	1st	2nd	3rd	Top 10	Top 25	FedExCup Pts	FedExCup Rank	Earnings	Money Rank
2012	1										
2011	5	5				2	2			440,752	
2010	1	1								19,890	
Total	8	7				2	2			460,642	

# **Ashley Hall**



**EXEMPT STATUS:** Fully Exempt: # Nearest 50 - 20th Web.com Tour

qualifier at 2012 PGA TOUR Qualifying Tournament

HEIGHT: 6-4
WEIGHT: 231

BIRTHDATE: March 11, 1983

BIRTHPLACE: Noble Park, Victoria, Australia

RESIDENCE: Melbourne, Australia

**FAMILY:** Wife, Tara

SPECIAL INTERESTS: Watching live sports, golf course architec-

ture

TURNED PRO: 2006

JOINED TOUR: 2013

#### **WEB.COM TOUR BEST FINISHES:**

T9-2008 HSBC New Zealand PGA Championship

## **INTERNATIONAL VICTORIES:**

(2): 2007 Victorian PGA Championship [Aus]. 2009 Victorian Open [Aus].

#### 2012 HIGHLIGHTS:

Missed the cut at the British Open by two strokes after firing rounds of 71-75 at Royal Lytham & St. Annes GC.

## PERSONAL:

Worked at a mobile phone store from 2002 to 2004...Favorite apps are Skype and Viber..Favorite

team is the Collingwood Football Club, nicknamed the Magpies. Collingwood is an Australian rules football club which plays in the Australian Football League...Twitter account is @ash hall.

#### **MISC STATISTICS:**

LARGEST WEB.COM TOUR PAYCHECK

\$14,687-2008 HSBC New Zealand PGA Championship/T9

## **Todd Hamilton**



EXEMPT STATUS: Conditionally Exempt: 184th on 2012 PGA FAMILY: Wife: Jacque; Tyler (4/2/98), Kaylee (6/20/00), Drake

**TOUR Money List** 

HEIGHT: 6-1

WEIGHT: 195

BIRTHDATE: October 18, 1965 BIRTHPLACE: Galesburg, Illinois RESIDENCE: Westlake, Texas

(4/18/03)

SPECIAL INTERESTS: Crossword puzzles, hockey, basketball

**EDUCATION:** University of Oklahoma

TURNED PRO: 1987 Q-SCHOOL: 2003, 2010

#### **WEB.COM TOUR BEST FINISHES:**

T21-1991 Ben Hogan Hawkeye Open

#### INTERNATIONAL VICTORIES:

1992 Singapore Rolex Masters [Asia], Maekyung Open [Asia], Maruman Open [Jpn]. 1993 Acom International [Jpn]. 1994 PGA Philanthropy [Jpn], Japan PGA Matchplay Championship [Jpn], Thailand Open [Asia]. 1995 Token Corporation Cup [Jpn]. 1996 Japan PGA Philanthropy [Jpn]. 1998 Gene Sarazen Jun Classic [Jpn]. 2003 Fujisankei Classic [Jpn], Diamond Cup [Jpn], Gateway to the Mizuno Open [Jpn], Japan PGA Matchplay Championship [Jpn].

#### 2012 HIGHLIGHTS:

Made eight PGA TOUR starts in the Regular Season, making three cuts, each of which yielded a top-30 finish...Earned first top-10 of the season since 2009, with a T8 at the Reno-Tahoe Open, the first PGA TOUR event to employ the Modified Stableford scoring format since 2006. Finished with 30 points, 13 behind J.J. Henry's winning total...Prior to that, finished T12 at the Puerto Rico Open and T29 outside Dallas at the HP Byron Nelson Championship...Did not make a start on the Web.com Tour.

#### PERSONAL:

Brought Claret Jug on the road on several occasions in 2005, allowing friends to see and pose with historic British Open trophy...Lists Jack Nicklaus as his hero...Credits his father for giving him his start in golf. His wife was his high school sweetheart at Union High School in Biggsville, III. Almost quit golf prior to winning the 1992 Asian Tour order of merit. Grew up playing on a nine-hole course in Biggsville,

#### MISC STATISTICS:

LARGEST WEB.COM TOUR PAYCHECK \$5,863-2013 Panama Claro Championship/T21

#### WEB.COM TOUR CAREER SUMMARY

Year	Events Played	Cuts Made	1st	2nd	3rd	Top 10	Top 25	Earnings	Money Rank
1991	4	1					1	1,204	208
Total	5	2					2	7,066	

### **PGA TOUR CAREER SUMMARY**

Year	Events Played	Cuts Made	1st	2nd	3rd	Top 10	Top 25	FedExCup Pts	FedExCup Rank	Earnings	Money Rank
2012	10	4				1	2	189	189	214,339	184
2011	11	5					2	194	194	112,083	210
2010	20	4					1	212	212	77,608	211
2009	29	11				1	3	123	123	605,225	133
2008	28	17					4	148	148	537,958	150
2007	28	9						207	207	109,776	212
2006	27	8				1	1			165,152	198
2005	31	17					4			559,495	134
2004	27	19	2			3	8			3,063,778	11
2003	3	2								36,600	
1996	1	1								9,920	276
1994	1										
1993	1										
1992	1										
1988	1	1								1,074	305
1987	3										
1986A	1										
Total	224	98	2			6	25			5,493,008	219

### **EUROPEAN TOUR 2012 SUMMARY**

Year	Played	Made	1st	Earnings	Money Rank
2012	9	3		21,602	267

### **ASIAN TOUR 2012 SUMMARY**

Year	Events Played	1st	Earnings	Money Rank
2012	2			

## **Matt Harmon**



**EXEMPT STATUS:** Conditionally Exempt: 4th qualifier from Qualify-

ing Tournament, Money List 61-100

**HEIGHT:** 6-1 **WEIGHT:** 185

BIRTHDATE: April 4, 1985

BIRTHPLACE: Grand Haven, Michigan

RESIDENCE: Grand Rapids, Michigan

**FAMILY:** Wife, Pagiel

SPECIAL INTERESTS: Movies, reading, working out

**EDUCATION:** Michigan State University

TURNED PRO: 2007

JOINED TOUR: 2012

#### **WEB.COM TOUR BEST FINISHES:**

T2-2012 TPC Stonebrae Championship

#### **BEST 2012 WEB.COM TOUR FINISHES:**

T2-TPC Stonebrae Championship.

#### 2012 HIGHLIGHTS:

Played in 16 events overall, with his best showing coming in his initial start of the season. Was T2 at the TPC Stonebrae Championship, thanks to a course-record-tying, 9-under 61 in the final round. Put 10 birdies and one bogey on the card Sunday to equal Daniel Chopra's 2011 course record. Started the final round 10 strokes back of the lead and climbed into contention with five consecutive

birdies on the front nine. Added five more in an eight-hole stretch on the back. Finished one shot behind winner Alex Aragon...His other top-10 finish came in June when he was T9 at the Preferred Wichita Open...Posted two other top-20 finishes, including a T13 at the Mexico Open in June and a T13 in his final event of the year, the Winn-Dixie Jacksonville Open...Played two events on the eGolf Tour and won The HGM Hotels Clasic at Rock Barn in a playoff.

## **PERSONAL:**

Biggest thrill in golf was winning two Big 10 team titles. Biggest thrill outside golf was getting married to Pagiel Beel. Follows all Detroit pro teams. Loves to watch all sports on TV. Enjoys movies with Adam Sandler, Will Ferrell and Vince Vaughn. Llkes being home in Grand Rapids. Favorite vacation

spot is Destin, Fla...Twitter account is @mattharmongolf...Favorite gadget is the iPhone, and favorite apps are Fruit Ninja, Words with Friends and Around Me. Carries a Raw Revolution bar or an Organic Food Bar in his golf bag for a snack. Not many people know that he has a gluten-free diet...Supports the United Way Heart of Western Michigan.

#### **PLAYER STATISTICS:**

Driving Distance	301.0	(27)
Driving Accuracy Percentage	62.16%	(96)
Greens in Regulation Percentage	66.67%	(95)
Putting Average	1.790	(70)

#### MISC STATISTICS:

LARGEST WEB.COM TOUR PAYCHECK \$44,800–2012 TPC Stonebrae Championship/T2

#### WEB.COM TOUR CAREER SUMMARY

Year	Events Played	Cuts Made	1st	2nd	3rd	Top 10	Top 25	Earnings	Money Rank
2012	16	7		1		2	4	88,533	64
2010	3								
2009	3	1						3,443	250
2008	1	1						1,641	294
2007	1	1						1,755	309
Total	25	10		1		2	4	95,372	609

Year	Events Played	Cuts Made	1st	2nd	3rd	Top 10	Top 25	FedExCup Pts	FedExCup Rank	Earnings	Money Rank
2009	1	1								11,893	
2008	1										
2007	1										
Total	3	1								11,893	

# **Scott Harrington**



**EXEMPT STATUS:** Conditionally Exempt: 9th qualifier from Qualify-

ing Tournament, Money List 61-100

**HEIGHT:** 6-1 **WEIGHT:** 175

BIRTHDATE: November 16, 1980
BIRTHPLACE: Eugene, Oregon

RESIDENCE: Scottsdale, Arizona

FAMILY: Single

**SPECIAL INTERESTS:** Working out, reading, movies, sports **EDUCATION:** Northwestern University (2003, Communications)

TURNED PRO: 2003

JOINED TOUR: 2004

### **WEB.COM TOUR BEST FINISHES:**

T2–2004 Preferred Health Systems Wichita Open. 2–2012 Price Cutter Charity Championship Presented by Dr Pepper

## **BEST 2012 WEB.COM TOUR FINISHES:**

P2-Price Cutter Charity Championship Presented by Dr Pepper.

#### 2012 HIGHLIGHTS:

Made the cut in five of nine Web.com Tour tournaments, with his best finish coming at the Price Cutter Charity Championship (Monday-qualified). Came up

just short in a playoff after firing a 65 in the opening round. Lost a playoff to fellow Northwestern alum Chris Wilson. Shared the 54-hole lead at 17-under and birdied the final hole of regulation to force the first playoff in Springfield since 2000. Second shot at the par-5 18th hole landed in the water right of the green, leaving the door open for Wilson, who two-putted for birdie from 12 feet for the win. Paycheck was enough to earn Special Temporary Membership for the remainder of the campaign. Finished the year 69th on the money list.

#### PERSONAL:

Played the piano for 11 years and competed in numerous competitions. Lists his parents and anyone

who has given up their life for our country as his heroes.

## **PLAYER STATISTICS:**

Driving Distance	310.0	(N/A)
Driving Accuracy Percentage	62.47%	(N/A)
Greens in Regulation Percentage	65.71%	(N/A)
Putting Average	1.767	(N/A)

#### MISC STATISTICS:

#### LARGEST WEB.COM TOUR PAYCHECK

**\$67,500**–2012 Price Cutter Charity Championship Presented by Dr Pepper/2

## **WEB.COM TOUR CAREER SUMMARY**

Year	Events Played	Cuts Made	1st	2nd	3rd	Top 10	Top 25	Earnings	Money Rank
2012	9	5		1		1	1	79,373	69
2009	3	1						2,225	268
2008	16	3						5,776	217
2007	1	1						1,021	351
2006	2	1						1,827	274
2005	1								
2004	19	3		1		1	1	38,617	108
Total	52	15		2		2	2	130,954	537

Year	Events Played	Cuts Made	1st	2nd	3rd	Top 10	Top 25	FedExCup Pts	FedExCup Rank	Earnings	Money Rank
2006	1	1								7,480	_
2004	1										
Total	3	2								25,775	

## **Jeff Hart**



**EXEMPT STATUS:** Conditionally Exempt: Veteran Member

**HEIGHT:** 5-9 **WEIGHT:** 150

BIRTHDATE: May 5, 1960
BIRTHPLACE: Pomona, California
RESIDENCE: Solana Beach, California

FAMILY: Wife, Carmen; Sabrina (2/13/91), Monique (12/9/98)

SPECIAL INTERESTS: Music, USC football

EDUCATION: University of Southern California (1983, Physical Ed-

ucation)

TURNED PRO: 1983

**Q-SCHOOL:** 1988, 1995, 1996, 2004

Web.com Tour Alumnus

## **WEB.COM TOUR VICTORIES (1):**

2000 BUY.COM Steamtown Classic

#### 2012 HIGHLIGHTS:

A product of the 2011 Champions Tour National Qualifying Tournament, he played in 19 events

with three top-20 finishes on his season card...Best showings were a pair of T13s at the Encompass Insurance Pro-Am and the Nature Valley First Tee Open at Pebble Beach...Also T16 at the Pacific Links Hawaii Championship.

#### **PERSONAL:**

Credits his dad for giving him his start in golf.

## **MISC STATISTICS:**

LARGEST WEB.COM TOUR PAYCHECK \$81,000-2000 BUY.COM Steamtown Classic/1

#### **WEB.COM TOUR CAREER SUMMARY**

Year	Events Played	Cuts Made	1st	2nd	3rd	Top 10	Top 25	Earnings	Money Rank
2009	3	1					1	23,000	152
2008	1								
2007	3	1					1	4,948	239
2006	20	10				1	4	42,741	114
2004	14	6				2	3	56,394	85
2003	19	7					1	19,107	153
2002	22	15			2	2	7	97,595	47
2000	27	20	1		1	3	9	178,489	15
1999	1	1					1	2,306	183
1998	1	1					1	2,591	192
1996	1								
1995	17	11				2	6	23,846	78
1994	1	1				1	1	5,100	141
1993	18	11				2	5	19,013	78
1992	26	21			3	9	12	60,589	18
1991	5	4					1	2,913	163
Total	179	110	1		6	22	53	538,633	150

## **PGA TOUR CAREER SUMMARY**

Year	Events Played	Cuts Made	1st	2nd	3rd	Top 10	Top 25	FedExCup Pts	FedExCup Rank	Earnings	Money Rank
2011	1										_
2005	23	9					1			135,165	209
2001	28	16					1			219,386	164
1997	28	12					1			67,829	188
1996	23	11					3			66,450	186
1994	1										
1992	1										
1991	2	1								1,866	303
1990	26	16					2			57,189	171
1989	22	9					3			44,650	169
1988	1	1				1	1			7,875	223
1985	25	9								10,466	177
Total	181	84				1	12			610,877	

## **CHAMPIONS TOUR CAREER SUMMARY**

Year	Events Played	Cuts Made	1st	2nd	3rd	Top 10	Top 25	Earnings	Money Rank
2012	19	17					7	278,013	47
2011	4	4				1	2	102,409	79
2010	2	2					1	26,914	115
Total	25	23				1	10	407,335	252

## Vince Hatfield



**EXEMPT STATUS:** Conditionally Exempt: 35th qualifier from Quali-

fying Tournament, Money List 61-100

HEIGHT: 6-1 WEIGHT: 180

BIRTHDATE: March 31, 1987

BIRTHPLACE: Kettering, Ohio

#### 2012 HIGHLIGHTS:

Earned conditional status for 2013 Web.com Tour after placing T118 at the PGA TOUR Qualifying Tournament...Played in two events on the eGolf Tour, missing the cut at the Grand Harbor Open and finishing T40 at the Columbia Open.

RESIDENCE: Greenwood, South Carolina

FAMILY: Single

SPECIAL INTERESTS: Fishing, hiking **EDUCATION:** Clemson University

TURNED PRO: 2007 JOINED TOUR: 2013

#### **PERSONAL:**

Brother Jordan is an Army Ranger...Earliest golf memory is beating his brother for the first time...Follows the Cincinnati Reds, Ohio State Buckeyes and Clemson Tigers...Not many people know he is obsessed with beef jerky...A superstition he has is that he always carries one tee in his right pocket...Never travels without Q-Tips...Enjoys fishing and hiking...Lists his biggest thrill outside of golf is seeing the Grand Canyon. Favorite website is tigernet.com...Bucket list items include traveling to all the continents...Favorite quote is "Willpower outperforms."...Biggest thrill in golf is having the oppor-

tunity to play at Augusta National GC.

## **Matt Hendrix**



**EXEMPT STATUS:** Conditionally Exempt: 14th qualifier from Quali-

fying Tournament, Money List 61-100

HEIGHT: 6-0 WEIGHT: 200

BIRTHDATE: January 22, 1981
BIRTHPLACE: Aiken, South Carolina
RESIDENCE: Greenville, South Carolina

FAMILY: Wife, Melanie

SPECIAL INTERESTS: Basketball, watching college sports

EDUCATION: Clemson University (2004, Economics)

TURNED PRO: 2004
Q-SCHOOL: 2006
JOINED TOUR: 2006

#### **WEB.COM TOUR BEST FINISHES:**

T3-2011 Stadion Classic at UGA

#### **BEST 2012 WEB.COM TOUR FINISHES:**

T4-Price Cutter Charity Championship Presented by Dr Pepper.

## 2012 HIGHLIGHTS:

After missing seven cuts in his first nine starts, put together a solid performance at the Mexico Open. Finished T6 at El Bosque CC despite struggling to a 1-over 73 on the final day. Had a hole-in-one in the

third round on his way to a 5-under 67...Had a double eagle during the second round of the Cox Classic in Omaha. Used a 4-iron from 218 yards at the par-5, 10th for the fifth albatross in tournament history. Wound up shooting a 6-under 65 but missed the cut by two shots...Followed up the next week with a T4 at the Price Cutter Charity Championship. Fired a Web.com Tour career-best 9-under 63 in the opening round to grab the first-day lead by one.

## **PERSONAL:**

Cites helping lead Clemson University to the 2003 NCAA Championship as his biggest thrill in golf. Third-generation Clemson student, as his grandfa-

ther and both parents are Clemson graduates. Lists his parents as his heroes. Got his start in golf at the age of seven when his dad would take him to play nine holes after he got off work.

#### **PLAYER STATISTICS:**

Driving Distance	301.1	(26)
Driving Accuracy Percentage	62.12%	(97)
Greens in Regulation Percentage	68.64%	(52)
Putting Average	1.774	(38)

#### **MISC STATISTICS:**

**LARGEST WEB.COM TOUR PAYCHECK \$48,400**–2011 Stadion Classic at UGA/T3

#### **WEB.COM TOUR CAREER SUMMARY**

Year	Events Played	Cuts Made	1st	2nd	3rd	Top 10	Top 25	Earnings	Money Rank
2012	25	9				3	4	76,725	72
2011	19	11			1	3	6	129,427	45
2010	1	1						2,638	251
2009	5	5				1	3	39,306	120
2008	2	1					1	5,316	219
2007	4	3					2	21,557	161
2006	28	23				1	8	86,164	68
2005	4	2				1	1	20,450	149
2004	3	2					1	5,965	225
Total	91	57			1	9	26	387,547	226

Year	Events Played	Cuts Made	1st	2nd	3rd	Top 10	Top 25	FedExCup Pts	FedExCup Rank	Earnings	Money Rank
2007	24	7						220	220	108,269	213
2005	1	1					1			51,429	
2004	3	1								6,750	
Total	28	9					1			166,448	

## **Luke Hickmott**



**EXEMPT STATUS:** Conditionally Exempt: 50th qualifier from Quali-

fying Tournament, Money List 61-100

**HEIGHT:** 6-0 **WEIGHT:** 175

BIRTHDATE: June 20, 1981

BIRTHPLACE: Melbourne, Australia

RESIDENCE: Menlo Park, California

FAMILY: Wife, Nicole

SPECIAL INTERESTS: Gardening, movies, eating good food

TURNED PRO: 2004

JOINED TOUR: 2011

## **WEB.COM TOUR BEST FINISHES:**

T39-2012 TPC Stonebrae Championship

#### **BEST 2012 WEB.COM TOUR FINISHES:**

T39-TPC Stonebrae Championship.

#### 2012 HIGHLIGHTS:

Played on a Major Medical extension. Had four starts and needed to earn \$41,519 to maintain conditional status. Needed to earn \$99,916 to maintain fully-exempt status. Was unable to do so. Made

two cuts in those four starts, with his best performance at T39 at the TPC Stonebrae Championship in April...Competed in the final stage of the PGA TOUR Qualifying Tournament, earning conditional status on the Web.com Tour after finishing T133.

#### **PERSONAL:**

Never travels without his iPad...Stanford is his favorite college team, and the San Fransico Giants, San Francisco 49ers and the Golden State Warriors are his favorite pro teams...Bucket list includes playing on the PGA TOUR...Charity work includes the Prostate Cancer Foundation...Has two brothers and

two sisters...Attended Mowbray High School in Melbourne, Australia...Not many people know that his wife is a professional cyclist.

## **PLAYER STATISTICS:**

Driving Distance	295.3	(N/A)
Driving Accuracy Percentage	48.67%	(N/A)
Greens in Regulation Percentage	54.55%	(N/A)
Putting Average	1.824	(N/A)

#### **MISC STATISTICS:**

LARGEST WEB.COM TOUR PAYCHECK \$2,880-2012 TPC Stonebrae Championship/T39

#### **WEB.COM TOUR CAREER SUMMARY**

Year	Events Played	Cuts Made	1st	2nd	3rd	Top 10	Top 25	Earnings	Money Rank
2012	4	2						4,489	207
2011	13	1						1,774	281
2010	1	1						1,873	
2008	1								
2007	2	2						3,733	259
2005	2								
Total	23	6						11,868	

### **AUSTRALIAN TOUR 2012 SUMMARY**

Year	Events Played	Cuts Made	1st	Earnings	Money Rank
2012	2	1		934	238

# Ryan Hietala (hi-uh-TAW-luh)



EXEMPT STATUS: Conditionally Exempt: Web.com Tour - Past FAMILY: Wife, Jennifer

Champion / 2004-2009

HEIGHT: 6-5 WEIGHT: 235

BIRTHDATE: November 8, 1973 BIRTHPLACE: Bellingham, Washington

RESIDENCE: Boise, Idaho

SPECIAL INTERESTS: Poker, fantasy football, college football EDUCATION: University of Texas-El Paso (1998, Criminal Justice)

TURNED PRO: 1997 Q-SCHOOL: 2005 Web.com Tour Alumnus

## **WEB.COM TOUR VICTORIES (2):**

2005 Chitimacha Louisiana Open Pres'd by Dynamic Industries. 2008 Cox Classic Presented by Chevrolet

#### **BEST 2012 WEB.COM TOUR FINISHES:**

T13-Pacific Rubiales Colombia Championship presented by Samsung.

#### 2012 HIGHLIGHTS:

Made the cut in three of 14 starts on Tour. Best effort was his initial start, where he was T13 at the Pacific Rubiales Colombia Championship...Accepted the job as the assistant men's golf coach at Boise State University in late summer, just before the birth of his first child.

#### PERSONAL:

Cites his biggest thrill in golf as playing with Jack Nicklaus in the third round of the 2004 BMW Charity Pro-Am at The Cliffs on the Web.com Tour...Likes to sing karaoke...Nickname is "Riddler."..Worked for

six months in 2001 on an off-shore oil rig...His wife, Jennifer, played golf at Boise State University.

#### **PLAYER STATISTICS:**

Driving Distance	306.9	(9)
Driving Accuracy Percentage	50.68%	(141)
Greens in Regulation Percentage	62.55%	(132)
Putting Average	1.809	(109)

#### **MISC STATISTICS:**

## LARGEST WEB.COM TOUR PAYCHECK \$126,000-2008 Cox Classic Presented by Chevro-

#### **WEB.COM TOUR CAREER SUMMARY**

Year	Events Played	Cuts Made	1st	2nd	3rd	Top 10	Top 25	Earnings	Money Rank
2012	14	3					1	13,866	166
2011	18	7						14,105	163
2010	18	2						3,673	233
2009	26	4				1	1	30,463	136
2008	27	13	1	1		2	5	198,476	29
2007	23	11					2	31,707	128
2006	6	4						6,678	208
2005	24	13	1			1	5	144,440	34
2004	28	11				1	4	43,273	101
2003	17	2						2,860	272
2001	1	1						1,508	270
2000	5	2						5,164	200
1999	28	14				2	4	28,831	81
Total	235	87	2	1		7	22	525,042	155

Year	Events Played	Cuts Made	1st	2nd	3rd	Top 10	Top 25	FedExCup Pts	FedExCup Rank	Earnings	Money Rank
2006	23	7								87,772	220
Total	23	7								87,772	

## **Matt Hill**



by Samsung

**EXEMPT STATUS:** Conditionally Exempt: 37th qualifier from Quali-

fying Tournament, Money List 61-100

HEIGHT: 6-3 WEIGHT: 185

T36-2010 Ford Wayne Gretzky Classic Presented

BIRTHDATE: September 12, 1988

BIRTHPLACE: Sarnia, Ontario, Canada

PERSONAL:

His brother Graham was the Mid-American Conference Player of the Year in golf at Eastern Michigan...Played hockey from age 6-17...Biggest thrill outside of golf is helping kids who want to play golf...Is a Toronto Blue Jays and Colorado Avalanche fan...Favorite websites are nhl.com, espn.com and facebook.com...Twitter account is @mattyhillzy...Supports the Jimmy V Foundation...Grew up

neighborhood where Mike Weir grew up.

in the Sarnia suburb of Brights Grove, the same

### **PLAYER STATISTICS:**

SPECIAL INTERESTS: Hockey, tennis, fishing, reading

RESIDENCE: Palm Beach Gardens, Florida

**EDUCATION:** North Carolina State University

FAMILY: Single

TURNED PRO: 2010

JOINED TOUR: 2013

Driving Distance	285.5	(N/A)
Driving Accuracy Percentage	85.71%	(N/A)
Greens in Regulation Percentage	58.33%	(N/A)
Putting Average	1.762	(N/A)

#### **MISC STATISTICS:**

#### LARGEST WEB.COM TOUR PAYCHECK

\$4,081-2010 Ford Wayne Gretzky Classic Presented by Samsung/T36

## **INTERNATIONAL VICTORIES:**

(1): 2012 Dakota Dunes Casino Open [Can].

**WEB.COM TOUR BEST FINISHES:** 

#### **WEB.COM TOUR CAREER SUMMARY**

Year	Events Played	Cuts Made	1st	2nd	3rd	Top 10	Top 25	Earnings	Money Rank
2012	1								
2010	1	1						4,081	226
Total	2	1						4,081	

Year	Events Played	Cuts Made	1st	2nd	3rd	Top 10	Top 25	FedExCup Pts	FedExCup Rank	Earnings	Money Rank
2012	2	1								9,932	
2011	2										
2010	5	1								7,305	
2009A	3	1									
Total	12	3								17,237	

# **Craig Hocknull**



**EXEMPT STATUS:** Conditionally Exempt: Minor Medical

**HEIGHT:** 5-7 **WEIGHT:** 165

BIRTHDATE: January 14, 1975

BIRTHPLACE: Mendi, Papua New Guinea

RESIDENCE: Gilbert, Arizona

FAMILY: Wife, Laura; J.C., Hugh, Gregor

SPECIAL INTERESTS: Fishing, family, adventures

EDUCATION: Jackson State University (1997, Health, Physical Ed-

ucation and Recreation)

TURNED PRO: 1997

JOINED TOUR: 2012

## **OTHER VICTORIES:**

.

## 2012 HIGHLIGHTS:

Granted a Minor Medical Extension for the 2013 season. Played in six events on the Web.com Tour, missing the cut in all six tournaments.

## **PERSONAL:**

Worked as an activity director at an adult daycare center after college...Never travels without the Bible. Favorite website is biblegateway.com. Is an Arizona Cardinals fan. Enjoys watching "X Factor." Favorite gadget is his smart phone. Not many people know that he is a professional trick-shot artist

## **PLAYER STATISTICS:**

Driving Distance	276.4	(N/A)
Driving Accuracy Percentage	66.39%	(N/A)
Greens in Regulation Percentage	64.20%	(N/A)
Putting Average	1.808	(N/A)

## **WEB.COM TOUR CAREER SUMMARY**

Year	Events Played	Cuts Made	1st	2nd	3rd	Top 10	Top 25	Earnings	Money Rank
2012	6								
Total	6								

# Jonathan Hodge



EXEMPT STATUS: Fully Exempt: # Nearest 50 - 33rd Web.com Tour FAMILY: Wife, Brooke

qualifier at 2012 PGA TOUR Qualifying Tournament

HEIGHT: 6-2 WEIGHT: 145

BIRTHDATE: September 27, 1986 BIRTHPLACE: Knoxville, Tennessee RESIDENCE: Jasper, Tennessee

SPECIAL INTERESTS: Fishing

EDUCATION: University of Tennessee-Chattanooga (2010, Sports

Administration)

TURNED PRO: 2009 JOINED TOUR: 2013

## **WEB.COM TOUR BEST FINISHES:**

T64-2011 Children's Hospital Classic

#### **BEST 2012 WEB.COM TOUR FINISHES:**

T64-Children's Hospital Classic.

#### **PERSONAL:**

Favorite golf memory was going to his first golf tournament with his dad at age 9...Never travels without the Bible...Favorite college team is the Tennessee Volunteers...Twitter account is @jonathanghodge...Favorite athlete to watch is Peyton Manning...Is involved with the Fellowship of Christian Athletes.

#### **PLAYER STATISTICS:**

Driving Distance	285.5	(N/A)
Driving Accuracy Percentage	64.29%	(N/A)
Greens in Regulation Percentage	83.33%	(N/A)
Putting Average	1.950	(N/A)

## MISC STATISTICS:

LARGEST WEB.COM TOUR PAYCHECK \$1,388-2011 Children's Hospital Classic/T64

## **WEB.COM TOUR CAREER SUMMARY**

Year	Events Played	Cuts Made	1st	2nd	3rd	Top 10	Top 25	Earnings	Money Rank
2011	1	1						1,388	303
2008A	1								
Total	3	1						1,388	

## Tom Hoge (HOAGIE)



**EXEMPT STATUS:** Conditionally Exempt: 26th qualifier from Quali-

fying Tournament, Money List 61-100

**HEIGHT:** 6-1 **WEIGHT:** 175

BIRTHDATE: May 25, 1989

BIRTHPLACE: Statesville, North Carolina

RESIDENCE: Fargo, North Dakota

FAMILY: Single

EDUCATION: Texas Christian University (2011, Accounting and Fi-

nance)

TURNED PRO: 2011

JOINED TOUR: 2012

#### **WEB.COM TOUR BEST FINISHES:**

T6–2012 Pacific Rubiales Colombia Championship presented by Samsung

#### **BEST 2012 WEB.COM TOUR FINISHES:**

T6-Pacific Rubiales Colombia Championship presented by Samsung.

#### **INTERNATIONAL VICTORIES:**

(1): 2011 Players Cup [Can].

#### 2012 HIGHLIGHTS:

Made the cut in 13 of 24 starts and recorded a pair of top-10 performances in his first full year on the Web.com Tour...Finished T6 at Pacific Rubiales Colombia Championship in only his second career start on the circuit...In October, finished T8 at the Needlest Kids Championship. Was T4 and two shots back after 36 holes. Trailed Josh Persons by just one stroke after 54 holes but fell back after a 6-over 41 on the back nine left him with a final-round 76 at TPC Potomac at Avenel Farm.

#### PERSONAL:

Biggest thrill in golf is winning the Canadian Tour's 2011 Players Cup to gain entry into the PGA TOUR's RBC Canadian Open...Never travels without his computer. Favorite college teams are Texas Chris-

tian and North Carolina in basketball. Favorite TV show is "Modern Family." Favorite entertainer is Rob Baird. Favorite food is ice cream. Enjoys watching Peyton Manning...Twitter account is @hogegolf...Carries Nature Valley bars in his golf bag...Bucket list is to wear a green jacket.

#### **PLAYER STATISTICS:**

Driving Distance	300.2	(32)
Driving Accuracy Percentage	56.52%	(129)
Greens in Regulation Percentage	64.70%	(115)
Putting Average	1.778	(46)

#### **MISC STATISTICS:**

#### LARGEST WEB.COM TOUR PAYCHECK

**\$19,425**–2012 Pacific Rubiales Colombia Championship presented by Samsung/T6

#### **WEB.COM TOUR CAREER SUMMARY**

Year	Events Played	Cuts Made	1st	2nd	3rd	Top 10	Top 25	Earnings	Money Rank
2012 2011	24 1	13				2	3	62,006	87
Total	25	13				2	3	62,006	725

Year	Events Played	Cuts Made	1st	2nd	3rd	Top 10	Top 25	FedExCup Pts	FedExCup Rank	Earnings	Money Rank
2011	1										
Total	1										

# P.H. Horgan III



**EXEMPT STATUS:** Conditionally Exempt: Veteran Member

**HEIGHT:** 5-10 **WEIGHT:** 180

BIRTHDATE: August 22, 1960

BIRTHPLACE: Newport, Rhode Island

RESIDENCE: West Palm Beach, Florida

Florida JOINED TOUR: 1991
Gulf Resort Classic (T17) and the Encompass Insurance Pro-Am (T16)...Was also T16 at the Nature Valley First Tee Open at Pebble Beach.

**WEB.COM TOUR VICTORIES (3):** 

1991 Ben Hogan Yuma Open. 1991 Ben Hogan Macon Open. 1996 NIKE Alabama Classic

#### 2012 HIGHLIGHTS:

Has not made a start on the PGA TOUR or Web.com Tour since 2009...After earning fully-exempt status via the 2011 Champions Tour National Qualifying Tournament, he ended up playing in a total of 16 events with three finishes inside the top 20...Two of those came in back-to-back starts, at the Mississippi

## **PERSONAL:**

Has been involved with his brother, Harry, in the "Shake-A-Leg" Charity Golf Classic which helps raise money to assist people with disabilities. His brother is a paraplegic due to injuries suffered in a car accident...His favorite golf course is Pebble Beach, and his favorite athlete is Jack Nicklaus...Uses 1965 guarters to mark his golf ball...His

dream foursome would include Jack Nicklaus, Larry Bird, Bobby Orr and John F. Kennedy...His biggest thrills outside of golf were the birth of his children and having the opportunity to meet Mother Teresa in Calcutta...Heroes are his parents and his brother, Harry...Got started in the game, thanks to his grandfather...Favorite book is The Iliad...Says if he weren't playing golf he'd be running a restaurant.

#### **MISC STATISTICS:**

FAMILY: Wife, Margaret; Henry (10/4/00), Nina (10/2/02)

EDUCATION: University of Rhode Island (1983, Economics)

SPECIAL INTERESTS: Activities with wife and kids

TURNED PRO: 1984

Q-SCHOOL: 1988, 1989, 1996, 1998

LARGEST WEB.COM TOUR PAYCHECK \$36,000-1996 NIKE Alabama Classic/1

#### **WEB.COM TOUR CAREER SUMMARY**

Year	Events Played	Cuts Made	1st	2nd	3rd	Top 10	Top 25	Earnings	Money Rank
2009	2								_
2008	1								
2007	2								
2006	2								
2005	7	3					1	8,333	191
2004	16	4					1	9,793	193
2003	10	2						3,049	266
2000	3	1					1	6,105	193
1996	28	15	1	2		9	9	120,760	7
1995	15	7		1	1	2	3	42,713	47
1994	10	5					1	5,199	139
1992	1	1				1	1	2,850	165
1991	27	17	2	1	1	8	15	84,432	3
Total	124	55	3	4	2	20	32	283,233	314

Year	Events Played	Cuts Made	1st	2nd	3rd	Top 10	Top 25	FedExCup Pts	FedExCup Rank	Earnings	Money Rank
2008	1										
2006	1										
2005	2	1								6,540	
2000	25	7					1			80,612	202
1999	31	20				1	2			265,956	142
1998	34	19				1	4			224,100	126
1997	30	15				3	5			226,249	105
1995	2	1								2,463	332
1994	17	9				1	1			53,734	186
1993	31	12				3	3			105,571	141
1992	29	11				2	4			123,684	116
1991	7	2								2,912	268
1990	30	14					2			72,898	154
1989	31	11				2	3			63,787	152
1987	1										
1986	1										
1984	1										
1983	1										
Total	275	122				13	25			1,228,505	

## **CHAMPIONS TOUR CAREER SUMMARY**

Year	Events Played	Cuts Made	1st	2nd	3rd	Top 10	Top 25	Earnings	Money Rank
2012	16	16					5	153,800	70
2011	3	2						10,730	140
Total	19	18					5	164,530	342

# Billy Hurley III



**EXEMPT STATUS:** Fully Exempt Number Nearest 50 - 36th

Web.com Tour qualifier at 2012 PGA TOUR Qualifying Tournament

**HEIGHT:** 5-10 **WEIGHT:** 170

**BIRTHPLACE:** June 9, 1982 **BIRTHPLACE:** Leesburg, Virginia

**RESIDENCE:** Annapolis, Maryland

**FAMILY:** Wife: Heather; Will (1/14/07), Jacob (2/21/09)

SPECIAL INTERESTS: Hiking with his family, reading, Bible study

EDUCATION: United State Naval Academy (2004, Quantitative Eco-

nomics)

TURNED PRO: 2006

Web.com Tour Graduate (2011)

JOINED TOUR: 2011

#### **WEB.COM TOUR BEST FINISHES:**

2-2011 Chiquita Classic

#### **BEST 2012 WEB.COM TOUR FINISHES:**

T48-Albertsons Boise Open Presented by Kraft.

#### **NATIONAL TEAMS:**

Walker Cup (1), 2005.

#### 2012 HIGHLIGHTS:

PGA TOUR rookie made eight cuts in 27 starts. Parlayed two of his last six Regular Season starts into top-10 finishes...Finished T4 at the AT&T National for his first career TOUR top-10 finish, coming near Annapolis, Md., where he attended the Naval Academy...Two weeks later, added a second top-10 showing, a T8 at the John Deere Classic. Played the par-5 second hole in 5-under for the week and birdied the par-4 10th hole all four rounds to claim the top-10...Was solo second at the Web.com Tour's Chiquita Classic in July, his best Tour finish, when he closed with the low round Sunday, a 64...Posted four rounds in the 60s at Crestview CC and finished a solo fifth at the Preferred Health Systems Wichita

Open. His 5-under 66 was the best score on the final day and moved him to 14-under, four shots back of winner Mathew Goggin...Added another top-10 to his resume with a T5 effort at the Mylan Classic near Pittsburgh...Was T6 at the Children's Hospital Classic in Chattanooga, where he was 18-under par after 54 holes and trailed leader John Mallinger by two strokes. Held a share of the lead after nine holes and was in a battle for the title until he made an 8 at the par-3, 17th hole. His quintuple bogey included a two-stroke penalty, which he called on himself when his club made contact with some leaves in a hazard. Birdied the final hole to earn another top-10 and moved up one spot on the money list, to No. 22.

#### PERSONAL:

An officer in the United States Navy after graduation from the Academy (2004-09). Was a Lieutenant aboard a U.S. Navy destroyer for part of 2010 in the Persian Gulf, helping protect Iraqi oil platforms. Also worked on a cruiser in Mayport, Fla. and a destroyer in Pearl Harbor in Hawaii during his five-year obligation...Lists Mitchell Spearman, Mark Guttenburg and Pat Owen as current or past instructors...Says his biggest thrill in golf was playing on the 2005 U.S. Walker Cup team. Lists skydiving as his biggest thrill outside of golf...First car was a Dodge Neon...Never travels without his gym bag...Superstitions include marking his ball with a 1960s dime...Quaker Ridge GC in Scarsdale, N.Y, is his favorite course, and

he would like to play Augusta National. Favorite teams are Navy, the Atlanta Braves and Washington Redskins. "Criminal Minds" is his favortie TV show, and he enjoys the Bourne series of movies. The Bible is his favorite book, and his favorite food is his wife's cooking. Philadelphia, Washington, D.C. and Chicago are his favorite cities to visit, and Bethany Beach, Del., is one of his favorite vacation spots...Would round out his dream foursome with his father, brother and Jesus Christ...Not many people know that he was the best ship driver among all the ships in his squadron and that he won two shipdriving awards during his time in the Navy...Has one brother, who plays golf at George Mason University, and two sisters...Charity work includes World Gospel Outreach, a children's camp in Honduras; Ark Children's House, an orphanage in Ecuador; Adoption Advocates International, an agency that operates an orphanage in Ethiopia (Layla House) where he adopted his son, Jacob.

#### **PLAYER STATISTICS:**

Driving Distance	298.5	(N/A)
Driving Accuracy Percentage	60.71%	(N/A
Greens in Regulation Percentage	69.44%	(N/A
Putting Average	1.720	(N/A)

#### **MISC STATISTICS:**

LARGEST WEB.COM TOUR PAYCHECK \$59,400-2011 Chiquita Classic/2

#### WEB.COM TOUR CAREER SUMMARY

Year	Events Played	Cuts Made	1st	2nd	3rd	Top 10	Top 25	Earnings	Money Rank
2012	1	1						2,501	236
2011	20	13		1		4	9	180,191	25
2007	1	1						1,980	301
2006	2								
Total	25	16		1		4	10	194,647	445

Year	Events Played	Cuts Made	1st	2nd	3rd	Top 10	Top 25	FedExCup Pts	FedExCup Rank	Earnings	Money Rank
2012	27	8				2	2	150	150	474,130	151
2011	3	1								12,780	
2010	1	1								8,560	
2007	1										
2006	6	2								28,910	
Total	38	12				2	2			524,380	

# **John Hurley**



**EXEMPT STATUS:** Conditionally Exempt: 62nd qualifier from Quali-

fying Tournament, Money List 61-100

HEIGHT: 6-4
WEIGHT: 205

BIRTHDATE: May 27, 1987

BIRTHPLACE: Valentine, Nebraska

RESIDENCE: Spring, Texas

**SPECIAL INTERESTS:** Watching college football and basketball **EDUCATION:** Texas A&M University (2011, Sport Management)

TURNED PRO: 2011

## **WEB.COM TOUR BEST FINISHES:**

T45-2012 Cox Classic Presented by Lexus of Om-

## **BEST 2012 WEB.COM TOUR FINISHES:**

T45-Cox Classic Presented by Lexus of Omaha.

## **OTHER VICTORIES:**

(1): 2012 Iowa Open.

#### 2012 HIGHLIGHTS:

Made two out of nine cuts on the Gateway Pro Tour...Won the Iowa Open.

## **PERSONAL:**

Favorite golf memory was making his first hole-in-one on the day before his home course was renovated (the hole no longer exists)...Never travels without his iPad...Twitter account is @johnhurleygolf...Would be a airline pilot if he were not a

golfer...Not many people know he can't swim.

## **PLAYER STATISTICS:**

Driving Distance	342.9	(N/A)
Driving Accuracy Percentage	41.67%	(N/A)
Greens in Regulation Percentage	68.52%	(N/A)
Putting Average	1.770	(N/A)

#### MISC STATISTICS:

## LARGEST WEB.COM TOUR PAYCHECK

**\$2,438**–2012 Cox Classic Presented by Lexus of Omaha/T45

## **WEB.COM TOUR CAREER SUMMARY**

Year	Events Played	Cuts Made	1st	2nd	3rd	Top 10	Top 25	Earnings	Money Rank
2012	2	1						2,438	237
2011	1								
Total	3	1						2,438	

Year	Events Played	Cuts Made	1st	2nd	3rd	Top 10	Top 25	FedExCup Pts	FedExCup Rank	Earnings	Money Rank
2012	1										
Total	2										

## **Randall Hutchison**



**EXEMPT STATUS:** Fully Exempt: # Nearest 50 - 29th Web.com Tour **RESIDENCE:** Traverse City, Michigan

qualifier at 2012 PGA TOUR Qualifying Tournament

HEIGHT: 6-2 WEIGHT: 225

BIRTHDATE: June 2, 1987

BIRTHPLACE: Corpus Christi, Texas

FAMILY: Single

SPECIAL INTERESTS: Hanging out with family and friends

**EDUCATION:** Michigan State University

TURNED PRO: 2009 JOINED TOUR: 2013

**OTHER VICTORIES:** 

(1): 2011 Michigan Open

2012 HIGHLIGHTS:

Monday-qualifed into the PGA TOUR's John Deere Classic, where he made his first cut in his second career TOUR start. Finished T45.

switch places with the President of the United

States.

PERSONAL:

Favorite golf memory is breaking 70 for the first time...Twitter account is @RH Golfer...Follows all **MISC STATISTICS:** 

LARGEST WEB.COM TOUR PAYCHECK Detroit professional sports teams...Would like to \$9,975–2013 Panama Claro Championship/T13

Year	Events Played	Cuts Made	1st	2nd	3rd	Top 10	Top 25	FedExCup Pts	FedExCup Rank	Earnings	Money Rank
2012	1	1								12,461	
2009	1										
Total	2	1								12,461	

# Ryuji Imada (ree-YOU-jee ee-MA-duh)



EXEMPT STATUS: Conditionally Exempt: 182nd on 2012 PGA RESIDENCE: Tampa, Florida

**TOUR Money List** 

FAMILY: Wife, Kanae; Kyleigh

HEIGHT: 5-8

EDUCATION: University of Georgia

WEIGHT: 150

TURNED PRO: 1999

BIRTHDATE: October 19, 1976

Web.com Tour Graduate (2004)

BIRTHPLACE: Hiroshima, Japan

**PERSONAL:** 

JOINED TOUR: 2000

**WEB.COM TOUR VICTORIES (2):** 

2000 BUY.COM Virginia Beach Open. 2004 BMW

2011 FedEx St. Jude Classic came in July at the

Charity Pro-Am at the Cliffs

any English at the time he moved to the United True South Classic. Four sub-par rounds (66-71-67-States.

Hunter Hamrick and defending True South Classic

69), his first of the season, earned him a T10 with

**NATIONAL TEAMS:** 

champion Chris Kirk.

MISC STATISTICS:

World Cup (2), 2008, 2009.

LARGEST WEB.COM TOUR PAYCHECK \$108,000-2004 BMW Charity Pro-Am at the Cliffs/1

## 2012 HIGHLIGHTS:

Made 12 cuts in 28 starts on the PGA TOUR, recording one top-10 finish...First top-10 since a T3 at the

At age 7, tagged along with older brother Takafumi to golf course. At age 14, moved from native Japan with family to a Tampa, Fla., golf academy to compete on junior golf circuit...Instructor is Richard Abele, who was his legal guardian...Did not know

#### **WEB.COM TOUR CAREER SUMMARY**

Year	Events Played	Cuts Made	1st	2nd	3rd	Top 10	Top 25	Earnings	Money Rank
2004	24	18	1	1	2	7	12	313,185	3
2003	24	16			1	5	8	127,861	37
2002	20	8				1	4	33,613	105
2001	25	14		2		3	8	151,711	20
2000	25	12	1			3	7	140,392	32
1999	2								
Total	121	68	2	3	3	19	39	766,761	74

## **PGA TOUR CAREER SUMMARY**

Year	Events Played	Cuts Made	1st	2nd	3rd	Top 10	Top 25	FedExCup Pts	FedExCup Rank	Earnings	Money Rank
2012	28	12				1	1	187	187	238,648	181
2011	29	14			2	2	3	91	91	990,319	90
2010	28	16				4	6	78	78	1,028,869	86
2009	25	17					7	100	100	706,394	118
2008	25	16	1	2	1	5	11	25	25	3,029,363	13
2007	32	20		1		2	8	54	54	1,414,864	65
2006	31	23				1	10			1,018,140	92
2005	25	14				1	4			650,221	121
2003	1	1								7,600	
2001	1										
2000	1										
1999	3										
1996A	1										
Total	232	134	1	3	3	16	50			9,109,118	144

## **JAPAN TOUR 2012 SUMMARY**

Year	Events Played	Cuts Made	1st	Earnings	Money Rank
2012	2			7	216

# Stephan Jaeger



**EXEMPT STATUS:** Conditionally Exempt: 64th qualifier from Quali-

fying Tournament, Money List 61-100

**HEIGHT:** 5-9 **WEIGHT:** 170

BIRTHDATE: May 30, 1989
BIRTHPLACE: Munich, Germany
RESIDENCE: Chattanooga, Tennessee

FAMILY: Single

SPECIAL INTERESTS: Soccer, hockey, tennis, fishing

EDUCATION: University of Tennessee-Chattanooga (2012, Psy-

chology)

TURNED PRO: 2012

JOINED TOUR: 2013

#### 2012 HIGHLIGHTS:

Made one Web.com Tour start, missing the cut at the Nationwide Children's Hospital Invitational in Columbus, Ohio.

#### **PERSONAL:**

Would be a rally car driver if he were not a golfer...Favorite college team is Alabama...Favorite pro team is the Miami Heat...Would like to trade places with Jack Nicklaus for a day.

#### **PLAYER STATISTICS:**

Driving Distance312.5(N/A)Driving Accuracy Percentage50.00%(N/A)Greens in Regulation Percentage63.89%(N/A)Putting Average2.043(N/A)

## **WEB.COM TOUR CAREER SUMMARY**

Year	Events Played	Cuts Made	1st	2nd	3rd	Top 10	Top 25	Earnings	Money Rank
2012	1								
Total	1								

# I J Jang



**EXEMPT STATUS:** Conditionally Exempt: 5th qualifier from Qualify-

ing Tournament, Money List 61-100

**HEIGHT:** 5-7 **WEIGHT:** 167

(2): 2005 Mitsubishi Diamond Cup Golf [Jpn]. 2012

**BIRTHDATE:** February 14, 1973 **BIRTHPLACE:** Busan, South Korea

2012 HIGHLIGHTS:

Won The Crowns on the Japan Golf Tour for his second career title on that Tour. Shot back-to-back 66s on the weekend to defeat Steven Conran and Yoshikazu Haku by two strokes...Added a sixth-place showing in Japan in August at the Vana H Cup KBC Augusta...Had back-to-back T7s in October, at the Canon Open and the Japan Open...Final top-10

of the campaiagn was a fifth-place showing at the Mynavi ABC Championship.

RESIDENCE: Lahabra, California

FAMILY: Wife, Sandy, Aidan (10/16/04)

SPECIAL INTERESTS: Watching movies

**EDUCATION:** Kyung Hee University

TURNED PRO: 1998

JOINED TOUR: 2013

#### **PERSONAL:**

His father owned a driving range growing up...Entrance song on the first tee would be "Gangnam Style."...Is a big Los Angeles Lakers fan...Favorite book is Zen Golf, Mastering the Mental Game...Would love to trade places with Fred Couples because he loves his swing.

## **NATIONAL TEAMS:**

World Cup (1), 2005

The Crowns [Jpn].

## **JAPAN TOUR 2012 SUMMARY**

**INTERNATIONAL VICTORIES:** 

Year	Events Played	Cuts Made	1st	Earnings	Money Rank
2012	22	20	1	749,925	15

## Lee Janzen



EXEMPT STATUS: Conditionally Exempt: 178th on 2012 PGA FAMILY: Wife, Beverly; Connor MacLeod (10/20/93)

TOUR Money List

HEIGHT: 6-0
WEIGHT: 175

**BIRTHDATE:** August 28, 1964 **BIRTHPLACE:** Austin, Minnesota

RESIDENCE: Orlando, Florida

TURNED PRO: 1986
Q-SCHOOL: 1989
JOINED TOUR: 2012

**WEB.COM TOUR BEST FINISHES:** 

T2-2012 Stadion Classic at UGA

**BEST 2012 WEB.COM TOUR FINISHES:** 

T2-Stadion Classic at UGA.

**NATIONAL TEAMS:** 

The Presidents Cup (1), 1998; Ryder Cup (2), 1993, 1997; Dunhill Cup (1), 1995.

**OTHER VICTORIES:** 

(1): 2000 Franklin Templeton Shootout [with Rocco Mediate].

#### 2012 HIGHLIGHTS:

Missed the cut in his first Web.com Tour start-at the 2012 South Georgia Classic-since he played in two events in 1990...Followed with a T2 the next week at the Stadion Classic at UGA. Opened with a 6-under 65 at the University Course to get near the leaders. Was three back to start the final round and closed with a 7-under 29, including five straight birdies to end his day. His runner-up finish was his best since a runner-up effort at the Memorial Tournament in 2003...Was just two strokes off the 36-hole lead at the Chiquita Classic and eventually finished T9 after posting rounds of 70-71 on the weekend at The Club at Longview...In his ninth start on the PGA TOUR, claimed his first top-10 finish since a fourthplace showing at the 2010 Zurich Classic of New Orleans. Birdied Nos. 16-18 in each of the first three rounds en route to a T8 at the John Deere Classic, finishing six strokes behind winner Zach Johnson.

SPECIAL INTERESTS: Christian music, reading, snow skiing, com-

EDUCATION: Florida Southern College (1986, Marketing)

#### PERSONAL:

Began to take golf seriously at age 14 after family moved to Florida from Maryland, where he played Little League baseball. Still avid Baltimore Orioles fan...Won first tournament at 15 as member of Greater Tampa Junior Golf Association...Played with Aaron Stewart, the late Payne Stewart's son, in the 2004 Father-Son Challenge.

#### **MISC STATISTICS:**

LARGEST WEB.COM TOUR PAYCHECK \$48,400-2012 Stadion Classic at UGA/T2

## WEB.COM TOUR CAREER SUMMARY

Year	Events Played	Cuts Made	1st	2nd	3rd	Top 10	Top 25	Earnings	Money Rank
2012	15	9		1		2	5	91,915	62
1990	2	1					1	1,125	204
Total	17	10		1		2	6	93,040	617

Year	Events Played	Cuts Made	1st	2nd	3rd	Top 10	Top 25	FedExCup Pts	FedExCup Rank	Earnings	Money Rank
2012	12	8				1	1	161	161	258,589	178
2011	19	11					1	176	176	216,993	185
2010	26	13				1	4	150	150	603,195	147
2009	23	13				2	7	79	79	871,187	99
2008	28	17				1	4	119	119	500,155	152
2007	24	8					4	146	146	409,189	160
2006	28	11			1	2	2			524,198	146
2005	26	12				1	4			422,748	155
2004	25	17				3	6			837,482	96
2003	25	16		1		2	6			1,132,001	64
2002	29	22			1	4	9			1,127,740	56
2001	29	18		1		2	9			905,628	59
2000	27	20				2	9			753,709	62
1999	26	18			2	5	11			849,994	48
1998	24	20	1		1	3	12			1,155,314	20
1997	27	24		2		7	15			877,832	24
1996	27	21		1	1	7	13			540,916	31
1995	28	22	3			4	14			1,378,966	3
1994	26	19	1			2	8			442,588	35
1993	26	23	2		1	7	15			932,335	7
1992	32	21	1	2	1	6	15			795,279	9
1991	33	23				2	11			228,242	72
1990	30	20				2	6			132,986	115
1989	2	1								5,100	233
1988	2	1					1			3,686	256
1985A	1										
Total	607	399	8	7	8	66	187			15,906,051	61

## **Brandt Jobe**



EXEMPT STATUS: Conditionally Exempt: 169th on 2012 PGA SPECIAL INTERESTS: Sports, fishing, hunting

**TOUR Money List** 

HEIGHT: 5-11 EDUCATION: UCLA (1988, History)

WEIGHT: 180

BIRTHDATE: August 1, 1965

BIRTHDI ACE: Oklahoma City Oklahoma Q-SCHOOL: 1990

BIRTHPLACE: Oklahoma City, Oklahoma

RESIDENCE: Argyle, Texas

Web som Tour Alux

FAMILY: Wife, Jennifer; Brittan Catherine (5/7/00), Jackson William

Web.com Tour Alumnus

(7/30/02) **JOINED TOUR:** 2010

#### **WEB.COM TOUR BEST FINISHES:**

T2-2010 WNB Golf Classic

## **INTERNATIONAL VICTORIES:**

(12): 1990 British Columbia Open [Can]. 1991 Payless Classic [Can]. 1994 Thailand Open [Asia], Mak-Young Classic [Asia], Malaysian Classic [Asia]. 1995 Bali Open [Asia], Mitsubishi Galant Tournament [Jpn]. 1997 Tokai Classic [Jpn], Golf Digest Tournament [Jpn]. 1998 Japan PGA Championship

[Jpn], UBE Kosan Open [Jpn], Mizuno Open [Jpn].

## 2012 HIGHLIGHTS:

Followed an opening-round 76 by going 69-67-66 to finish T9 at the Puerto Rico Open for his top finish...Made only 17 other starts due to herniated disc. Will have 10 events in the 2013 season to earn \$303,178, which coupled with 2012 earnings of \$344,332 would equal No. 125 from the 2012 money list

#### PERSONAL:

TURNED PRO: 1988

Interest in golf stemmed from his attendance at 1978 U.S. Open at Cherry Hills CC near Denver.

## MISC STATISTICS:

#### LARGEST WEB.COM TOUR PAYCHECK

**\$42,500**–2010 South Georgia Classic Pres'd by First State Bank and Trust Company/3

## **WEB.COM TOUR CAREER SUMMARY**

Year	Events Played	Cuts Made	1st	2nd	3rd	Top 10	Top 25	Earnings	Money Rank
2010	23	12		1	1	5	9	194,176	30
2009	1								
1991	1								
Total	25	12		1	1	5	9	194,176	447

Year	Events Played	Cuts Made	1st	2nd	3rd	Top 10	Top 25	FedExCup Pts	FedExCup Rank	Earnings	Money Rank
2012	18	10				1	2	155	155	344,332	169
2011	28	21		1		4	8	51	51	1,629,764	51
2010	1	1								35,317	
2009	8	6					3	160	160	265,841	177
2008	19	7					2	183	183	293,214	179
2007	5	1						246	246	11,016	252
2006	28	19				2	4			802,432	106
2005	27	22		2	1	6	10			2,133,149	27
2004	9	5				1	2			247,911	178
2003	22	16				1	4			691,604	91
2002	28	18		1	1	3	6			972,479	62
2001	30	17					5			407,065	124
2000	32	14				2	5			402,017	120
1999	13	10				1	4			272,100	141
1998	4	3				1	2			114,285	177
1997	1										
1996	2										
1995	4	1								3,969	313
1994	1	1								8,006	258
1993	1										
1992	2	1								6,340	257
1991	27	5					2			37,502	189
1990	1										
1987A	1										
Total	314	179		4	2	22	59	·		8,692,335	152

## **Andrew Johnson**



**EXEMPT STATUS:** Conditionally Exempt: Web.com Tour - Past

Champion / 2004-2009

**HEIGHT:** 5-11 **WEIGHT:** 160

BIRTHDATE: January 10, 1972

BIRTHPLACE: Columbus, Indiana

RESIDENCE: Orlando, Florida

FAMILY: Single

EDUCATION: Ball State University (1994, Management)

TURNED PRO: 1995

## **WEB.COM TOUR VICTORIES (1):**

2005 The Cleveland Open Presented by Legend Fi-

nancial

# 2012 HIGHLIGHTS:

Missed the cut in his only two starts, the Mexico Open and the United Leasing Championship, where he was a Monday qualifier.

## **PERSONAL:**

Biggest thrill in golf was winning on the Web.com Tour in 2005. Lists his dad—who was a firefighter for 35 years—and Richard Ullman as his heroes...His mom, a school teacher, gave him his start in golf.

## **PLAYER STATISTICS:**

Driving Distance	327.3	(N/A)
Driving Accuracy Percentage	78.57%	(N/A)
Greens in Regulation Percentage	61.11%	(N/A)
Putting Average	1.727	(N/A)

## MISC STATISTICS:

#### LARGEST WEB.COM TOUR PAYCHECK

**\$81,000**–2005 The Cleveland Open Presented by Legend Financial/1

## **WEB.COM TOUR CAREER SUMMARY**

Year	Events Played	Cuts Made	1st	2nd	3rd	Top 10	Top 25	Earnings	Money Rank
2012	2								_
2011	1								
2010	4	1						1,953	269
2009	19	5					1	13,799	177
2008	19	3						6,331	209
2007	21	8				2	2	51,255	105
2006	26	7					1	22,521	143
2005	22	9	1			1	2	98,987	58
2003A	1								
1998	2	1						473	288
Total	117	34	1			3	6	195,318	444

Year	Events Played	Cuts Made	1st	2nd	3rd	Top 10	Top 25	FedExCup Pts	FedExCup Rank	Earnings	Money Rank
2007	1										_
Total	1										

## **Kevin Johnson**



**EXEMPT STATUS:** Conditionally Exempt: 33rd qualifier from Quali-

fying Tournament, Money List 61-100

HEIGHT: 6-0 WEIGHT: 200

BIRTHDATE: April 25, 1967

**BIRTHPLACE**: Plymouth, Massachusetts **RESIDENCE**: Palm Beach Gardens, Florida

FAMILY: Wife, Christa; Jordan Paige (7/17/00), Jade Alexandra

(11/29/02)

SPECIAL INTERESTS: Boating, fishing, spending time with family

EDUCATION: Clemson University (1989, Economics and Marketing)

TURNED PRO: 1989

Q-SCHOOL: 2000

Web.com Tour Graduate (2009)

JOINED TOUR: 1990

## **WEB.COM TOUR VICTORIES (6):**

1997 NIKE Puget Sound Open. 1999 NIKE South Carolina Classic. 2000 BUY.COM Permian Basin Open. 2006 Preferred Health Systems Wichita Open. 2009 The Rex Hospital Open. 2009 Knoxville Open Presented by Food City

#### **BEST 2012 WEB.COM TOUR FINISHES:**

T6-Pacific Rubiales Colombia Championship presented by Samsung.

#### INTERNATIONAL VICTORIES:

(1): 1992 ICL Tournament [SAf].

#### **NATIONAL TEAMS:**

Walker Cup (1), 1989; World Amateur (1), 1988.

## 2012 HIGHLIGHTS:

Made 24 starts on the Web.com Tour and had a pair of top 10s...Got his year off to a good start with a T6 at the Pacific Rubiales Colombia Championship thanks to a 67 on Sunday. Top-10 finish was his first since his victory at the 2009 Knoxville Open, a span of 30 starts...Late in the season, shot rounds of 66-69 on the weekend at The Club at Longview and T9 at the Chiquita Classic...Shot 65 on Thursday and was among the early leaders in the first round of the Preferred Health Systems Wichita Open. Eventually finished T15 at Crestview CC...Opening-round 69 at the Albertsons Boise Open was his 1,000th career round on the Web.com Tour.

#### PERSONAL:

Cites his father, Ken, as his hero. Credits his dad for giving him his start in golf.

#### **PLAYER STATISTICS:**

Driving Distance	274.5	(138)
Driving Accuracy Percentage	64.01%	(80)
Greens in Regulation Percentage	61.89%	(135)
Putting Average	1.786	(66)

#### **MISC STATISTICS:**

## LARGEST WEB.COM TOUR PAYCHECK

**\$94,500**–2009 Knoxville Open Presented by Food City/1

#### **WEB.COM TOUR CAREER SUMMARY**

Year	Events Played	Cuts Made	1st	2nd	3rd	Top 10	Top 25	Earnings	Money Rank
2012	24	9				2	4	59,768	93
2011	14	5						9,861	180
2010	1								
2009	26	14	2			3	9	266,915	13
2008	22	3						6,479	208
2007	14	3				1	2	28,550	142
2006	25	9	1			2	2	116,823	54
2005	17	8				2	4	56,589	86
2004	24	10				2	5	64,222	79
2003	27	15			1	2	4	97,295	47
2002	21	12				1	3	43,370	87
2000	25	11	1		1	4	7	158,219	19
1999	28	17	1		1	6	11	115,247	16
1998	27	13				2	7	36,881	62
1997	22	12	1			3	7	56,935	37
1996	24	11				2	5	24,754	74
1994	3								
1991	6	1				1	1	1,967	178
1990	9	5				2	4	7,172	100
Total	359	158	6		3	35	75	1,151,046	16

Year	Events Played	Cuts Made	1st	2nd	3rd	Top 10	Top 25	FedExCup Pts	FedExCup Rank	Earnings	Money Rank
2010	26	5						216	216	69,806	216
2005	1	1								11,330	
2002	1	1					1			37,100	
2001	32	14					1			205,242	171
2000	1										
1996	1										
1993	1										
1992	2	1								2,050	304
1990	1										
1989A	1										
Total	67	22					2			325,528	

## **Richard S Johnson**



EXEMPT STATUS: Fully Exempt: Former Fully-Exempt PGA TOUR RESIDENCE: Jupiter, Florida

Member

HEIGHT: 5-7

WEIGHT: 145

**BIRTHDATE:** October 15, 1976

BIRTHPLACE: Stockholm, Sweden

holes. Finished T12.

**WEB.COM TOUR BEST FINISHES:** 

5-2005 Chitimacha Louisiana Open Pres'd by Dy-

namic Industries

## 2012 HIGHLIGHTS:

Made the cut in three of seven starts on the PGA TOUR. Best finish came in his first event, the Mayakoba Golf Classic. Opened with scores of 70-66 and was just two strokes off the lead after 36

PERSONAL:

Played handball at a high level in Sweden, having been a tennis player from age 6. Took up skate-boarding and competed in the Swedish Championships. Suffered seven broken ribs and also broke a hand and a foot doing stunts. Started golf at 15 as his girlfriend's family played. Won two national

junior events but did not get picked for the Swedish Amateurside. Comes from a mixed background. His grandfather is an American (New Jersey), who married a Swede and settled in Sweden.

#### MISC STATISTICS:

FAMILY: Wife, Linda; Vera Sophia (6/11/07)

**TURNED PRO: 1998** 

JOINED TOUR: 2013

Q-SCHOOL: 2002

SPECIAL INTERESTS: Snowboarding, tennis, cars

#### LARGEST WEB.COM TOUR PAYCHECK

**\$20,000**–2005 Chitimacha Louisiana Open Pres'd by Dynamic Industries/5

#### **WEB.COM TOUR CAREER SUMMARY**

Year	Events Played	Cuts Made	1st	2nd	3rd	Top 10	Top 25	Earnings	Money Rank
2008	2	1					1	6,300	210
2005	7	6				1	5	58,568	84
2002	2	2					1	7,177	192
Total	12	9				1	7	72,045	684

## **PGA TOUR CAREER SUMMARY**

Year	Events Played	Cuts Made	1st	2nd	3rd	Top 10	Top 25	FedExCup Pts	FedExCup Rank	Earnings	Money Rank
2012	7	3					1	214	214	99,515	209
2011	23	10					1	184	184	212,106	186
2010	27	18				2	6	139	139	678,515	135
2009	26	17				2	5	91	91	687,077	119
2008	21	9	1			1	2	77	77	884,367	119
2007	32	15					3	159	159	377,951	165
2006	29	17		1		3	10			1,555,376	50
2005	16	9				4	5			689,364	116
2004	32	18				1	3			461,183	148
2003	28	16			1	2	3			559,021	120
2002	1										
Total	242	132	1	1	1	15	39			6,204,475	205

### **EUROPEAN TOUR 2012 SUMMARY**

Year	Events Played	Cuts Made	1st	Earnings	Money Rank
2012	13	6		135,226	144

# Craig Kanada (kuh-NAH-duh)

HEIGHT: 5-9

**WEIGHT:** 150



**EXEMPT STATUS:** Conditionally Exempt: Web.com Tour - Past SPECIAL INTERESTS: Spending time with family, Houston Astros Champion / 2004-2009

baseball

**EDUCATION:** Ohio State University (1991, International Business)

TURNED PRO: 1991

Q-SCHOOL: 1996, 2000

Web.com Tour Graduate (2006)

BIRTHPLACE: Portland, Oregon RESIDENCE: The Woodlands, Texas

BIRTHDATE: October 2, 1968

**FAMILY:** Wife, Brooke; David (1997), Oscar (1999), Caleb (2002)

JOINED TOUR: 1994

MISC STATISTICS:

2006 Utah Energy Solutions Championship. 2006

Nationwide Tour Championship at The Houstonian

2012: Did not make a start on Tour.

2012 HIGHLIGHTS:

LARGEST WEB.COM TOUR PAYCHECK

\$135,000-2006 Nationwide Tour Championship at

The Houstonian/1

#### **WEB.COM TOUR CAREER SUMMARY**

**WEB.COM TOUR VICTORIES (2):** 

Year	Events Played	Cuts Made	1st	2nd	3rd	Top 10	Top 25	Earnings	Money Rank
2011	2								
2010	9	1						1,838	272
2009	18	4					2	23,361	151
2008	3								
2006	27	17	2			3	10	297,744	11
2004	2								
2003	6	1						1,339	335
2002	20	6						9,143	182
2000	27	21		1	2	5	11	157,292	20
1999	26	17		1		6	10	104,254	20
1998	25	16		1		3	7	64,423	44
1997	2								
1996	25	12		1		3	5	45,468	46
1995	27	17		1		4	8	57,299	37
1994	26	16			1	5	9	56,516	29
1992	3								
1991	3	1						565	298
Total	251	129	2	5	3	29	62	819,241	61

Year	Events Played	Cuts Made	1st	2nd	3rd	Top 10	Top 25	FedExCup Pts	FedExCup Rank	Earnings	Money Rank
2008	23	11					3	152	152	363,597	171
2007	34	20				1	5	103	103	743,305	128
2003	2										
2001	28	11					1			132,163	192
1997	23	5								25,125	234
1995	1	1								2,220	347
1994	1										
1993	1										
1992	1										
1991A	1										
Total	115	48				1	9			1,266,410	

# **Sung Kang**



**NEX Corporation** 

EXEMPT STATUS: Fully Exempt: # Nearest 50 - 32nd Web.com

Tour qualifier at 2012 PGA TOUR Qualifying Tournament

HEIGHT: 5-8

**WEIGHT:** 170

BIRTHDATE: June 4, 1987

BIRTHPLACE: Jejudo, South Korea

2012 HIGHLIGHTS:

Albertsons Boise Open.

JOINED TOUR: 2011 **PLAYER STATISTICS:** 

EDUCATION: Yonsei University (2009)

SPECIAL INTERESTS: Movies

FAMILY: Single

TURNED PRO: 2007

RESIDENCE: Seoul, South Korea; Irving, Texas

Made seven cuts in 30 PGA TOUR starts, highlighted by a pair of top-30 finishes. Best showing was a T26 at the Quail Hollow Championship, thanks to four consecutive, sub-par rounds...Also made one cut in four starts on the Web.com Tour, a T55 at the **Driving Distance** 

287.9 (N/A) **Driving Accuracy Percentage** 56.43% (N/A)Greens in Regulation Percentage 65.56% (N/A)

1.788

(N/A)

**Putting Average** 

MISC STATISTICS:

LARGEST WEB.COM TOUR PAYCHECK

\$64,800-2011 BMW Charity Pro-Am presented by

SYNNEX Corporation/2

## **BEST 2012 WEB.COM TOUR FINISHES:**

2-2011 BMW Charity Pro-Am presented by SYN-

**WEB.COM TOUR BEST FINISHES:** 

T55-Albertsons Boise Open Presented by Kraft.

## **WEB.COM TOUR CAREER SUMMARY**

Year	Events Played	Cuts Made	1st	2nd	3rd	Top 10	Top 25	Earnings	Money Rank
2012	4	1						2,248	241
2011	6	4		1		1	2	76,981	75
Total	11	6		1		1	2	82,981	650

Year	Events Played	Cuts Made	1st	2nd	3rd	Top 10	Top 25	FedExCup Pts	FedExCup Rank	Earnings	Money Rank
2012	30	7						182	182	169,439	194
2011	21	11			1	2	6	160	160	702,382	120
Total	51	18			1	2	6			871,821	

# Jonathan Kaye



**EXEMPT STATUS:** Fully Exempt / Major Medical

**HEIGHT:** 5-10 WEIGHT: 165

BIRTHDATE: August 2, 1970

BIRTHPLACE: Denver, Colorado RESIDENCE: Phoenix, Arizona

been granted a Major Medical Extension for 2013 and will have 23 starts.

# **PERSONAL:**

A self-taught player who has never had a teacher. "There's nobody who could teach my swing," he ex-

FAMILY: Wife, Jennifer; Ryelie (6/24/05), Breeze (6/26/07) SPECIAL INTERESTS: Cooking, avid indoorsman, coloring EDUCATION: University of Colorado (1993, Bachelor of Science)

TURNED PRO: 1993

Web.com Tour Alumnus

Q-SCHOOL: 1994, 1998, 2006

## **MISC STATISTICS:**

LARGEST WEB.COM TOUR PAYCHECK \$18,850-2010 Albertsons Boise Open Pres'd by Kraft/T9

## 2012 HIGHLIGHTS:

Played on a Major Medical Extension but did not make a start on any Tour during the year. Has again

T9-1995 NIKE Inland Empire Open. T9-2010 Al-

## **WEB.COM TOUR CAREER SUMMARY**

**WEB.COM TOUR BEST FINISHES:** 

bertsons Boise Open Pres'd by Kraft

Year	Events Played	Cuts Made	1st	2nd	3rd	Top 10	Top 25	Earnings	Money Rank
2011	1								
2010	15	7				2	3	47,282	102
2009	3	2					1	11,506	187
1997	3	2					1	3,382	163
1995	3	2				1	2	6,747	142
Total	25	13				3	7	68,917	697

Year	Events Played	Cuts Made	1st	2nd	3rd	Top 10	Top 25	FedExCup Pts	FedExCup Rank	Earnings	Money Rank
2011	2	1						249	249	10,834	252
2010	6	3						224	224	38,989	228
2009	17	8				1	3	163	163	327,408	166
2008	8	3						231	231	41,375	235
2006	32	17				1	5			578,714	135
2005	24	16		2		3	5			1,416,109	53
2004	25	16	1			2	6			1,695,332	34
2003	27	18	1	1		8	9			2,474,837	16
2002	27	15		2		4	5			1,082,803	60
2001	33	26			1	1	6			683,210	79
2000	34	24		1	1	4	11			1,096,131	40
1999	32	24		1		5	10			845,051	49
1998	21	12					1			86,496	190
1997	2	1					1			10,693	266
1996	3	1								5,070	318
1995	25	8		1		2	4			191,883	94
Total	318	193	2	8	2	31	66			10,584,934	123

# Skip Kendall



**EXEMPT STATUS:** Fully Exempt / Major Medical

HEIGHT: 5-8 WEIGHT: 150

BIRTHDATE: September 9, 1964 BIRTHPLACE: Milwaukee, Wisconsin RESIDENCE: Windermere, Florida

FAMILY: Wife, Traci; Noah Jules (6/4/98), Remi Lynn (12/12/06);

Brady Thomas (6/22/09)

## **WEB.COM TOUR VICTORIES (4):**

1994 NIKE Inland Empire Open. 1994 NIKE Carolina Classic. 2007 Chitimacha Louisiana Open Pres'd by Dynamic Industries. 2012 Pacific Rubiales Colombia Championship presented by Samsung

#### **BEST 2012 WEB.COM TOUR FINISHES:**

1-Pacific Rubiales Colombia Championship presented by Samsung.

## 2012 HIGHLIGHTS:

Earned his third career title with a one-stroke win at the season-opening Pacific Rubiales Colombia Championship when he rolled in a 25-foot birdie putt on the 72nd hole. Fired an even-par 71 on the final day for a 10-under 274 total, one better than Andres Gonzales and Andrew Svoboda. Shared the 54-hole lead with Svoboda but fell behind early with back-toback bogeys on his first two holes. Was steady the rest of the day and moved into first place on the back nine. A bogey at No. 16 dropped him into a tie for the lead. After rolling in birdie putt at No. 18, he

had to wait to celebrate until playing partner Svoboda missed a 20-foot birdie putt to tie. Became the fourth-oldest winner in Tour history (47 years, 5 years, 10 months) and the third consecutive player in his 40s to win in Bogota, joining Steve Pate (2010) and Brenden Pappas (2011). Will play on a Major Medical extension in 2012. Will have 11 starts and needs to earn \$22,993 to maintain conditional status. Needs to earn \$81,390 to maintain fully exempt status...Made the cut in three of five starts on the Web.com Tour and was T10 at the Children's Hospital Classic in October. Missed the better part of the season (mid-April to mid-October) after undergoing thumb surgery.

## PERSONAL:

Lists Brian Mogg and James Sieckmann as instructors...Says Harbour Town GL and Milwaukee CC are his favorite courses and would like to play Pine Valley. Favorite college team is UNLV, and the Green Bay Packers are his favorite pro team. Favorite TV show is "24," and "Apollo 13" is his favorite movie. Favorite food is sushi. Michael Jordan is his favorite athlete to watch. Sh␣ t My Father Says is his favorite book. Melbourne is his favorite city to visit and Barbados is his fa-

SPECIAL INTERESTS: Reading, sports, Green Bay Packers, gar-

denina

EDUCATION: University of Nevada-Las Vegas (1987, Business Ed-

ucation)

TURNED PRO: 1987 **Q-SCHOOL**: 1992

JOINED TOUR: 1991

vorite vacation spot...Never travels without his noise machine...First car was a Datsun B210...Would include Arnold Palmer, Ronald Reagan and George Washington in a dream foursome...Not many people know that he enjoys gardening...Bucket list includes traveling without playing golf...Attended Nicolet High School in Milwaukee, the same high school as Oprah Winfrey...Serves as host for the Children's Hospital of Wisconsin/Skip Kendall Pro-Am for Kids, which began in 2000...Credited with showing the "claw" putting grip to Chris DiMarco in 1995. Putts with conventional grip...In 1994, became first Web.com Tour player to serve as host of "Inside the PGA TOUR."

#### **PLAYER STATISTICS:**

Driving Distance	276.1	(135)
Driving Accuracy Percentage	66.47%	(53)
Greens in Regulation Percentage	66.94%	(87)
Putting Average	1.801	(93)

## MISC STATISTICS:

## LARGEST WEB.COM TOUR PAYCHECK

\$108.000-2012 Pacific Rubiales Colombia Championship presented by Samsung/1

#### WEB.COM TOUR CAREER SUMMARY

Year	Events Played	Cuts Made	1st	2nd	3rd	Top 10	Top 25	Earnings	Money Rank
2012	23	12	1			1	3	143,045	38
2011	5	3				1	2	20,300	140
2010	10	6				1	3	36,878	117
2009	24	12				4	6	115,432	58
2008	24	15			2	2	7	140,027	49
2007	23	13	1	1		3	5	195,802	26
2006	4	2					2	13,760	166
1996	26	20		1	1	9	16	107,396	9
1995	2	2				1	2	12,367	109
1994	26	20	2		2	5	13	131,067	5
1993	2	2			1	2	2	16,500	86
1992	22	17		1	1	4	10	54,178	23
1991	10	4			1	2	3	17,660	65
Total	202	128	4	3	8	35	74	1,004,412	28

**PGA TOUR CAREER SUMMARY** 

Year	Events Played	Cuts Made	1st	2nd	3rd	Top 10	Top 25	FedExCup Pts	FedExCup Rank	Earnings	Money Rank
2012	5	4						205	205	62,390	217
2011	6	1						260	260	11,940	250
2010	18	11				1	2	179	179	304,439	178
2009	3	2					1	229	229	62,700	217
2008	6	1						255	255	7,910	256
2007	5	2				1	1	200	200	116,346	211
2006	22	14				1	5			439,934	157
2005	32	9					1			180,561	202
2004	29	20		1		2	7			1,206,438	64
2003	30	24				2	12			1,022,244	70
2002	31	20				2	8			653,594	101
2001	33	23				1	12			753,701	67
2000	32	24		1	1	3	7			947,118	50
1999	31	24		1		4	13			962,642	38
1998	30	22		1		5	13			796,564	32
1997	31	22			1	2	7			320,800	74
1996	2	1								5,415	309
1995	31	18				1	1			93,606	164
1994	4	2								8,392	257
1993	32	18				1	3			115,189	129
1992	1										
1991	1										
1990	1	1								2,118	275
1988	1									•	
1987	1										
Total	418	263		4	2	26	93			8,074,041	162

## J.J. Killeen



EXEMPT STATUS: Conditionally Exempt: 157th on 2012 PGA FAMILY: Wife, Tasha; Olivia (7/31/10)

**TOUR Money List** 

HEIGHT: 6-1

WEIGHT: 188

BIRTHDATE: October 22, 1981 BIRTHPLACE: San Diego, California

RESIDENCE: Fort Worth, Texas

EDUCATION: Texas Christian University (2005, Communication

Studies)

TURNED PRO: 2005

Web.com Tour Graduate (2011)

JOINED TOUR: 2008

## **WEB.COM TOUR VICTORIES (2):**

2011 Utah Championship Presented by Utah Sports Commission. 2011 Cox Classic Presented by Lexus of Omaha

## **BEST 2012 WEB.COM TOUR FINISHES:**

T13-Albertsons Boise Open Presented by Kraft.

## **PERSONAL:**

Lists leading TCU to four team titles as his biggest thrill in golf. Took up golf seriously at age 10 with the encouragement of his dad and grandfather, who he lists as his heroes. His dad, Joe, is a Lubbock, Texas, obstetrician and gynecologist. He will occasionally caddie for his son... Has his own website, jjkilleen.com...Despite living in Texas, remains a huge San Diego Chargers' fan. Compounded his humerus playing freshman football at Francis Parker School. Injury sidelined him from golf for one year. "I just got smoked, and that was the end of my football career."

## **PLAYER STATISTICS:**

Driving Distance	324.7	(N/A)
Driving Accuracy Percentage	66.67%	(N/A)
Greens in Regulation Percentage	77.78%	(N/A)
Putting Average	1.845	(N/A)

## MISC STATISTICS:

## LARGEST WEB.COM TOUR PAYCHECK

\$130,500-2011 Cox Classic Presented by Lexus of Omaha/1

## **WEB.COM TOUR CAREER SUMMARY**

Year	Events Played	Cuts Made	1st	2nd	3rd	Top 10	Top 25	Earnings	Money Rank
2012	2	1					1	12,808	170
2011	25	21	2			7	11	414,273	1
2010	28	16				3	6	122,170	55
2009	28	14				3	7	144,048	44
2008	29	12		1		1	6	117,264	56
2006	2								
Total	115	64	2	1		14	31	810,562	64

Year	Events Played	Cuts Made	1st	2nd	3rd	Top 10	Top 25	FedExCup Pts	FedExCup Rank	Earnings	Money Rank
2012	33	17				1	2	145	145	414,257	157
Total	33	17				1	2			414,257	

# Bio Kim (BEE-oh)



**EXEMPT STATUS:** Conditionally Exempt: 20th qualifier from Quali-

fying Tournament, Money List 61-100

**HEIGHT:** 6-0 **WEIGHT:** 178

BIRTHDATE: August 21, 1990
BIRTHPLACE: Seoul, South Korea

**RESIDENCE:** Seoul, South Korea

FAMILY: Single

SPECIAL INTERESTS: Singing EDUCATION: Yonsei University

TURNED PRO: 2009

JOINED TOUR: 2012

## **WEB.COM TOUR BEST FINISHES:**

T5-2012 TPC Stonebrae Championship

#### **BEST 2012 WEB.COM TOUR FINISHES:**

T5-TPC Stonebrae Championship.

## **INTERNATIONAL VICTORIES:**

(2): 2012 GS Caltex Maekyung Open [OneAsia], SK Telcom Open [OneAsia].

#### 2012 HIGHLIGHTS:

Made 24 starts on the Web.com Tour and registered both of his top-10s in the span of three weeks during the spring...Fired a 7-under 63 in the final round of the TPC Stonebrae Championship to jump into a T5. Opened with a 5-over 75, but followed that with

a 68 to make the cut on the number and then added weekend rounds of 66-63 to match the best 36-hole score in tournament history. Finished at 8-under, two back of winner Alex Aragon...Was T7 in early May at the Stadion Classic at UGA. Moved into contention, one stroke off the lead, after shooting 64 on Saturday but slid back after a final-round 71...Earned an international victory in May in his native South Korea, winning the GS Caltex Mekyung Open on the One AsiaTour. Was the only player in the field at Namseoul CC to shoot four rounds in the 60s (69-69-67-68) as he coasted to a five-shot win over Hyun-Woo Ryu...Came back a week later, again on the OneAsia Tour, and won again, this time at the SK Telcom Open. He was again the only player in the field with four sub-70 rounds (68-68-67-67) in beating Sang-Hyun Park by three shots. His two victories earned him a little more than \$341,000 (U.S.) and easily put him atop that circuit's Order of Merit at the time...Played in one PGA TOUR event, missing the cut at the Farmers Insurance Open.

## **PERSONAL:**

Has dealt with an accelerated heart rate much of his life. In September 2011, he took a month off to have a procedure done to address the issue...Favorite golf course played is Torrey Pines GC in La Jolla, Calif. Would most like to play Augusta National. Favorite food is sushi. Favorite vacation spot is South Korea. Favorite city to visit is Irvine, Calif.

## **PLAYER STATISTICS:**

Driving Distance	293.8	(66)
Driving Accuracy Percentage	57.73%	(123)
Greens in Regulation Percentage	65.33%	(108)
Putting Average	1.777	(44)

## **MISC STATISTICS:**

LARGEST WEB.COM TOUR PAYCHECK \$22,800-2012 TPC Stonebrae Championship/T5

#### **WEB.COM TOUR CAREER SUMMARY**

Year	Events Played	Cuts Made	1st	2nd	3rd	Top 10	Top 25	Earnings	Money Rank
2012	24	12				2	5	74,067	77
Total	24	12				2	5	74,067	677

Year	Events Played	Cuts Made	1st	2nd	3rd	Top 10	Top 25	FedExCup Pts	FedExCup Rank	Earnings	Money Rank
2012	1										
2011	25	10					5	174	174	345,588	162
Total	26	10					5			345,588	

# Dae-Hyun Kim



**EXEMPT STATUS:** Conditionally Exempt: 3rd qualifier from Qualify-

ing Tournament, Money List 61-100

**HEIGHT:** 6-0 **WEIGHT:** 165

BIRTHDATE: April 8, 1988

BIRTHPLACE: Daegu-si, South Korea

RESIDENCE: Daegu-si, South Korea

FAMILY: Single

SPECIAL INTERESTS: Car racing

**EDUCATION:** Daegu University (2010, Bachelor of Science)

TURNED PRO: 2007

JOINED TOUR: 2013

2012 HIGHLIGHTS:

at the PGA TOUR National Qualifying Tournament.

(1): 2010 GS Caltex Maekyung Open.

**INTERNATIONAL VICTORIES:** 

Competed on the Korean Golf Tour as well as on both the Asian Tour and OneAsia Tour...Finished fifth on the Korean Golf Tour money list...Best finish on the OneAsia Tour was a second place at the Kolon Korea Open...Was also fourth at the CJ Invitational hosted by K.J. Choi on the Asian Tour...Finished T87

**MISC STATISTICS:** 

LARGEST WEB.COM TOUR PAYCHECK \$9,975–2013 Panama Claro Championship/T13

## **PGA TOUR CAREER SUMMARY**

Year	Events Played	Cuts Made	1st	2nd	3rd	Top 10	Top 25	FedExCup Pts	FedExCup Rank	Earnings	Money Rank
2011	1										
Total	1										

## **EUROPEAN TOUR 2012 SUMMARY**

Year	Events Played	Cuts Made	1st	Earnings	Money Rank
2012	2				

## **ASIAN TOUR 2012 SUMMARY**

Year	Played	Made	1st	Earnings	Money Rank
2012	6	5		44,101	116

# **Hyung-Sung Kim**



**HEIGHT:** 5-9 **WEIGHT:** 158

BIRTHDATE: May 12, 1980

BIRTHPLACE: Seoul, South Korea

RESIDENCE: Seoul, South Korea

FAMILY: Wife, Mee Jung Do; Moo, Ah SPECIAL INTERESTS: Watching TV EDUCATION: Kyung Hee University

TURNED PRO: 2005

JOINED TOUR: 2013

## **INTERNATIONAL VICTORIES:**

(4): 2006 Korean PGA Championship [Kor]. 2008: SBS Open [Kor], Ace Open [Kor]. 2012 Vana H Cup KBC Augusta [Kor].

## PERSONAL:

If he weren't a golfer, would prefer to be a soccer player...Is a fan of Manchester United...Would like

to trade places with Rory McIlroy...Dream foursome would include McIlroy, Tiger Woods and Fred Couples...Favorite city to visit is Las Vegas.

## **Kevin Kim**



**EXEMPT STATUS:** Conditionally Exempt: 13th qualifier from Quali-

fying Tournament, Money List 61-100

**HEIGHT:** 5-9 **WEIGHT:** 165

**BIRTHPLACE:** January 15, 1984 **BIRTHPLACE:** Seoul, South Korea

RESIDENCE: San Diego, California

FAMILY: Wife, Cho Hee Kang,

SPECIAL INTERESTS: Playing pool

EDUCATION: Saddleback College (2005, Kinesiology)

TURNED PRO: 2007

JOINED TOUR: 2013

2012 HIGHLIGHTS:

Played just four events on the Golden State Tour, with his best finish a T2 at the Long Beach Open helped by a third-round 64.

## PERSONAL:

Says he picked golf over other sports because "it is the hardest sport."...Biggest thrill so far in golf was making it to the final steages of the 2012 Qualifying Tournament...Says if he weren't a professional golfer he'd be a baseball player...Likes the Boston Red Sox...Favorite team as a kid was the Los Angeles Lakers...Favorite athlete in another sport is the Lakers' Kobe Bryant...Would love to play Augusta Na-

tional...His favorites also include youtube.com, the movie "Courageous," tthe TV show "CSI" and the book Seven Days in Utopia...His favorite vacation spot is Cancun, Mexico, and he also enjoys ribeye steak...Cell phone ring is "Gangnam Style," and his favorite application is Kakao Talk...Says his biggest thrill outside of golf was meeting his wife.

## **WEB.COM TOUR CAREER SUMMARY**

Year	Events Played	Cuts Made	1st	2nd	3rd	Top 10	Top 25	Earnings	Money Rank
2007	1								
2006	1								
Total	2								

# Meen Whee Kim



**EXEMPT STATUS:** Fully Exempt: # Nearest 50 - 13th Web.com Tour

qualifier at 2012 PGA TOUR Qualifying Tournament

**HEIGHT:** 5-11 **WEIGHT:** 172

**BIRTHDATE:** February 22, 1992

BIRTHPLACE: Seoul, South Korea

RESIDENCE: Suwon, South Korea

FAMILY: Single

SPECIAL INTERESTS: Music, movies, fitness

**EDUCATION:** Yonsei University

TURNED PRO: 2010

## **INTERNATIONAL VICTORIES:**

(1): 2012 Shinhan Donghae Open [Kor].

#### 2012 HIGHLIGHTS:

Led the PGA TOUR Qualifying Tournament after the second and third rounds before finishing T43 at PGA West in Palm Springs. Shot a 63 in the second round and tied the Stadium Course record which was also shot by Jonathan Fricke the Qualifying Tournament

in 2008...Defeated Kevin Na in a playoff at the Shinhan Donghae Open on the Korean Golf Tour. Paul Casey and Charlie Wi finished T3 just two shots out of the playoff...Earned Rookie of the Year honors on the Korean Tour...Also competed on the OneAsia Tour.

#### PERSONAL:

Self taught swing from watching youtube.com videos of Tiger Woods' swing and reading Woods' book.

Has never used an instructor...Attended Shin Sung High School in An Yang, South Korea...Favorite team is the Doosan Bears, a South Korean pro baseball team...Favorite athlete is Ji Sun Park, a pre-soccer player who used to compete for Manchester United...Dream foursome would include Ironman, James Bond and the Terminator...Not many people know he has a sense of humor...Favorite quote is a Korean saying, "The harder I work now the more beautiful my spouse will be later."

# **Sunny Kim**



**EXEMPT STATUS:** Conditionally Exempt: 47th qualifier from Quali-

fying Tournament, Money List 61-100

HEIGHT: 5-9 WEIGHT: 210

**BIRTHDATE:** March 24, 1989 **BIRTHPLACE:** Seoul, South Korea

RESIDENCE: Palm Beach Gardens, Florida

FAMILY: Single

SPECIAL INTERESTS: Working out

TURNED PRO: 2007

JOINED TOUR: 2013

## 2012 HIGHLIGHTS:

Advanced to the final stage of the PGA TOUR Qualifying Tournament of the second time (2009) and earned conditional status on the Web.com Tour, with a T133 finish in California.

## PERSONAL:

Attended Francis Lewis High School in Queens, N.Y...Favorite pro team is the New York Yan-

kees...Keeps a protein shake in his golf bag...Would love to appear in GQ as he loves fashion...Biggest thrill in golf was making it to the PGA TOUR Qualifying Tournament.

## **WEB.COM TOUR CAREER SUMMARY**

Year	Events Played	Cuts Made	1st	2nd	3rd	Top 10	Top 25	Earnings	Money Rank
2011	1								
2010	1								
Total	2								

Year	Events Played	Cuts Made	1st	2nd	3rd	Top 10	Top 25	FedExCup Pts	FedExCup Rank	Earnings	Money Rank
2010	1										
Total	1										_

# John Kimbell



**EXEMPT STATUS:** Conditionally Exempt: Web.com Tour - Past **RESIDENCE:** LaFayette, Georgia

Champion / 2004-2009

**HEIGHT:** 5-11 WEIGHT: 210

BIRTHDATE: January 3, 1969 BIRTHPLACE: Atlanta, Georgia

FAMILY: Wife, Carrie; Cameron Jacob (5/16/11)

SPECIAL INTERESTS: Hunting, fishing

TURNED PRO: 1997 JOINED TOUR: 2007

## **WEB.COM TOUR VICTORIES (1):**

2007 South Georgia Classic

## **BEST 2012 WEB.COM TOUR FINISHES:**

T20-Nationwide Children's Hospital Invitational.

## 2012 HIGHLIGHTS:

Made the cut in six of 23 starts on Tour and had just one top-25, a T20 at the Nationwide Children's Hospital Invitational.

## PERSONAL:

Non-golf related jobs held include a five-year stint working the third shift for a parcel-delivery company...Did not start playing golf until age 22.

## **PLAYER STATISTICS:**

Driving Distance	291.3	(82)
Driving Accuracy Percentage	64.30%	(76)
Greens in Regulation Percentage	64.51%	(117)
Putting Average	1.791	(72)

## **MISC STATISTICS:**

LARGEST WEB.COM TOUR PAYCHECK \$108,000-2007 South Georgia Classic/1

#### **WEB.COM TOUR CAREER SUMMARY**

Year	Events Played	Cuts Made	1st	2nd	3rd	Top 10	Top 25	Earnings	Money Rank
2012	23	6					1	26,661	136
2011	24	15				2	5	104,392	59
2010	24	9				1	4	62,049	90
2009	27	13		1	1	3	4	130,553	49
2008	25	12					3	37,953	120
2007	29	9	1			2	5	160,444	37
2006	1	1						1,613	289
2005	1								
2002	1								
Total	155	65	1	1	1	8	22	523,665	157

## **Kevin Kisner**



**EXEMPT STATUS:** Fully Exempt: # Nearest 50 - 4th Web.com Tour

qualifier at 2012 PGA TOUR Qualifying Tournament

**HEIGHT:** 5-10 **WEIGHT:** 165

**BIRTHDATE:** February 15, 1984

**BIRTHPLACE:** Aiken, South Carolina **RESIDENCE:** Aiken, South Carolina

FAMILY: Single

**SPECIAL INTERESTS:** Hunting, fishing, enjoying friends and family

EDUCATION: University of Georgia (2006, Business Management)

TURNED PRO: 2006

Web.com Tour Graduate (2010)

JOINED TOUR: 2010

## **WEB.COM TOUR VICTORIES (1):**

2010 Mylan Classic presented by CONSOL Energy

## **BEST 2012 WEB.COM TOUR FINISHES:**

T7-Mylan Classic.

## 2012 HIGHLIGHTS:

Made 10 cuts in 24 starts on the PGA TOUR, highlighted by a T10 at the RBC Canadian Open, where he posted rounds of 69-65-67-69. Following the top-10 in Canada, moved to No. 155 in the FedExCup standings but was unable to capitalize enough on his last two Regular Season starts to move inside the top 125 and earn his way into the PGA TOUR Play-

offs for the FedExCup. Made the cut in two starts on the Web.com Tour and finished T14 at the News Sentinel Open in Knoxville and followed that up with a T7 at the Mylan Classic.

## **PERSONAL:**

Has one brother and one sister...Lists Todd Anderson and Hugh Royer III among his instructors...Favorite course he's played is Augusta National and would like to play Pine Valley...Never travels without his computer. First car was a Chevrolet Blazer and now has a BMW 328i...Favorite college team is the Georgia Bulldogs and favorite pro team is the Carolina Panthers...Always uses head's side on a coin to mark his golf ball...Favorite TV show was "24" and favorite entertainer is Chris Rock. Other favorites are macaroni and cheese, Peyton Manning

and New York. Puts Tiger Woods, Will Smith and Megan Fox in his dream foursome. Bucket list includes skydiving and drving a stock car. Involved with The First Tee program...Lists winning the NCAA Championship as his biggest thrill in golf.

## **PLAYER STATISTICS:**

Driving Distance	287.5	(N/A)
Driving Accuracy Percentage	75.00%	(N/A)
Greens in Regulation Percentage	81.94%	(N/A)
Putting Average	1.822	(N/A)

## **MISC STATISTICS:**

LARGEST WEB.COM TOUR PAYCHECK \$108,000-2010 Mylan Classic presented by CON-SOL Energy/1

#### WEB.COM TOUR CAREER SUMMARY

Year	Events Played	Cuts Made	1st	2nd	3rd	Top 10	Top 25	Earnings	Money Rank
2012	2	2				1	2	25,710	141
2011	4	3				1	2	29,256	125
2010	26	16	1	1		6	10	279,292	11
2009	6	2					2	16,342	170
2006	1								
Total	40	23	1	1		8	16	350,600	249

Year	Events Played	Cuts Made	1st	2nd	3rd	Top 10	Top 25	FedExCup Pts	FedExCup Rank	Earnings	Money Rank
2012	24	10				1	3	153	153	346,216	168
2011	24	10					1	195	195	270,170	181
Total	48	20				1	4			616,386	

# **Kelly Kraft**



**EXEMPT STATUS:** Conditionally Exempt: 57th qualifier from Quali-

fying Tournament, Money List 61-100

HEIGHT: 6-0 WEIGHT: 165

BIRTHDATE: October 5, 1988

BIRTHPLACE: Denton, Texas

**NATIONAL TEAMS:** 

Walker Cup (1), 2011.

## 2012 HIGHLIGHTS:

Made three cuts in 10 starts on the PGA TOUR. His best finish was a T57 at the Crowne Plaza Invitational, where he fired a third-round 64 and was tied for seventh place heading in the last day at Colonial. Struggled in the final round and managed to hit only two of 14 fairways...Missed the cut at the

RESIDENCE: Dallas, Texas

FAMILY: Single

SPECIAL INTERESTS: Movies, sailing **EDUCATION:** Southern Methodist University

TURNED PRO: 2012 JOINED TOUR: 2013

Nationwide Children's Hospital Invitational, his only

Web.com Tour start.

## **PERSONAL:**

Father, Tim, is an avid sailboat racer...Sister Anna competed in the 2010 Texas High School Soccer Championship as a goalkeeper...Right before leaving for his first American Junior Golf Association event, his dad was diagnosed with cancer. Went on to win the tournament. Father is now cancerfree...Is a big fan of the Texas Rangers and Dallas Cowboys...Twitter account is @KKraftII...Dream foursome would include Bobby Jones, Byron Nelson and George W. Bush...Would like to switch places with a Formula One driver on race day.

## **PLAYER STATISTICS:**

Driving Distance	284.5	(N/A
Driving Accuracy Percentage	57.14%	(N/A
Greens in Regulation Percentage	61.11%	(N/A
Putting Average	1.864	(N/A

## **WEB.COM TOUR CAREER SUMMARY**

Year	Events Played	Cuts Made	1st	2nd	3rd	Top 10	Top 25	Earnings	Money Rank
2012	1								
Total	1								

Year	Events Played	Cuts Made	1st	2nd	3rd	Top 10	Top 25	FedExCup Pts	FedExCup Rank	Earnings	Money Rank
2012A	2	1									
2012	8	2								24,994	
Total	11	4								49,694	

# Cliff Kresge (CRESS-ghee)



EXEMPT STATUS: Fully Exempt: Top Finisher from Prior Year FAMILY: Wife, Judy; Mason McCoy (8/16/00)

Money List (26-60)

HEIGHT: 6-0 WEIGHT: 185

BIRTHDATE: October 3, 1968

BIRTHPLACE: Lakewood, New Jersey

RESIDENCE: Heathrow, Florida

SPECIAL INTERESTS: Spending time with son Mason, music **EDUCATION:** University of Central Florida (1991, Liberal Studies)

TURNED PRO: 1991 Q-SCHOOL: 2000

Web.com Tour Graduate (2002, 2006)

JOINED TOUR: 1997

#### **WEB.COM TOUR VICTORIES (3):**

2002 Virginia Beach Open. 2002 Hershey Open. 2006 Oregon Classic Pres'd by Kendall Automotive Group

## **BEST 2012 WEB.COM TOUR FINISHES:**

T2-Mylan Classic.

#### 2012 HIGHLIGHTS:

One of four players to play all 27 tournaments. Made the cut in 12 starts and wound up No. 31 on the money list, thanks to seven top-25 finishes...Missed the cut in 10 of his first 14 starts before turning his season around at the Nationwide Children's Hospital Invitational, where he T3. Fired a 7-under 64 in

the third round to move into contention at the Scarlet Course at Ohio State University GC. His round of 64 was the best score of the day and his lowest of the year...Held the 54-hole lead at the Mylan Classic in suburban Pittsburgh. Birdied the final hole to move into a T2, finishing four shots back of winner Robert Streb. Moved from No. 52 to No. 29 on the money list with only seven events remaining on the schedule...Moved up seven spots on the money list, to No. 31, with a T6 at the season-ending Web.com Tour Championship near Dallas.

#### PERSONAL:

Greatest thrills in golf are meeting Arnold Palmer and holing out a pitch shot for eagle win his first Web.com Tour event at the 2002 Virginia Beach Open...His golf swing is natural, and he has never used an instructor...Got started in golf at age 8 when parents moved to the 13th hole of Dubsdread GC in Orlando, Fla...Is heavily involved with Kresge's Krew Foundation, dedicated to creating awareness about the fight against autism. His son, Mason, is in the autism spectrum.

## **PLAYER STATISTICS:**

Driving Distance	288.4	(96)
Driving Accuracy Percentage	67.73%	(36)
Greens in Regulation Percentage	71.41%	(13)
Putting Average	1.804	(97)

#### MISC STATISTICS:

#### LARGEST WEB.COM TOUR PAYCHECK

\$81,000-2006 Oregon Classic Pres'd by Kendall Automotive Group/1

## **WEB.COM TOUR CAREER SUMMARY**

Year	Events Played	Cuts Made	1st	2nd	3rd	Top 10	Top 25	Earnings	Money Rank
2012	27	12		1	1	3	7	165,925	31
2011	25	18			1	4	9	142,132	39
2010	11	6					2	20,864	144
2006	26	20	1	1	2	8	14	339,763	3
2005	28	12				4	8	107,523	52
2002	22	16	2			4	9	245,265	5
2000	3	1					1	3,600	214
1998	16	7					2	8,653	131
1997	29	21			2	5	11	64,711	34
1996	3	1						490	276
1995	5	2					1	2,535	193
1994	4	2						1,803	192
Total	200	119	3	2	6	28	64	1,105,574	19

Year	Events Played	Cuts Made	1st	2nd	3rd	Top 10	Top 25	FedExCup Pts	FedExCup Rank	Earnings	Money Rank
2010	17	9					2	199	199	199,584	188
2009	28	13				1	3	135	135	464,401	149
2008	28	13			1	4	6	113	113	1,068,207	97
2007	30	23				1	7	95	95	901,549	113
2004	33	10					2			258,062	175
2003	32	18				3	5			734,667	87
2002	2	2			1	1	1			101,370	
2001	31	12				1	2			220,649	163
2000	1										
1999	2	1								4,876	328
1998	1										
1996	1										
1995	3										
1994	1										
Total	210	101			2	11	28			3,953,366	

# **Tim Kunick**



**EXEMPT STATUS:** Conditionally Exempt: 24th qualifier from Quali-

fying Tournament, Money List 61-100

**HEIGHT:** 5-11 **WEIGHT:** 175

BIRTHDATE: May 16, 1983

BIRTHPLACE: Bismarck, North Dakota

**RESIDENCE:** Bismarck, North Dakota

**FAMILY:** Single

SPECIAL INTERESTS: Fishing, hunting

EDUCATION: University of Louisiana-Monroe (2006)

TURNED PRO: 2007

JOINED TOUR: 2013

2012 HIGHLIGHTS:

Debuted on the Web.com Tour at the Cox Classic but missed the cut...Victories came at The Dakotas Tour at Pine Hill GC, The Dakotas Tour at Oxbow CC and Emerald Hills, Arnolds Park, Iowa.

## PERSONAL:

Favorite pro teams are the Atlanta Falcons and the Miami Heat...Twitter account is @timkunick...Would like to trade places with Justin Timberlake for a day...Never travels without his toothbrush...Favorite golf memory was playing with his brother at age 8...Lists Spyglass Hill as his favorite golf course...Favorite professional sports teams include the Atlanta Falcons and Miami Heat...Would like

to trade places for a day with Justin Timber-lake...Enjoys reading, fishing and hunting.

## **PLAYER STATISTICS:**

Driving Distance	315.3	(N/A)
Driving Accuracy Percentage	75.00%	(N/A)
Greens in Regulation Percentage	80.56%	(N/A)
Putting Average	1.966	(N/A)

#### **WEB.COM TOUR CAREER SUMMARY**

Year	Events Played	Cuts Made	1st	2nd	3rd	Top 10	Top 25	Earnings	Money Rank
2012	1								
Total	1								

## **Bronson La'Cassie**



**EXEMPT STATUS:** Conditionally Exempt: 18th qualifier from Quali-

fying Tournament, Money List 61-100

HEIGHT: 6-4
WEIGHT: 180

BIRTHDATE: April 15, 1983

BIRTHPLACE: Brisbane, Australia
RESIDENCE: Brisbane, Australia

FAMILY: Single

**EDUCATION:** University of Minnesota (Business and Marketing)

JOINED TOUR: 2010

## **WEB.COM TOUR BEST FINISHES:**

T6–2012 Pacific Rubiales Colombia Championship presented by Samsung. T6–2012 Neediest Kids Championship

## **BEST 2012 WEB.COM TOUR FINISHES:**

T6-Pacific Rubiales Colombia Championship presented by Samsung. T6-Neediest Kids Championship.

#### 2012 HIGHLIGHTS:

Made 10 cuts in 25 official starts with a pair of top-10 finishes on his resume...Carded a final-round 67 at the Pacific Rubiales Colombia Championship in his first start to finish T6, the first top 10 of his career. Added a second near the end of the campaign when he was T6 at the Neediest Kids Championship in Maryland...Was also T15 at the Preferred Wichita Open...Made four starts on the Australasian Tour, including three at the end of the year and made one cut, finishing T43 at the Australian PGA Championship.

## PERSONAL:

Instructor is Ian Triggs...Favorite website is espn.com...Favorite college team is the Minnesota Golden Gophers, and the pro team he follows is the NFL's Minnesota Vikings. Favorite TV show is "Modern Family" and favorite movies are "The Fighter," "Miracle" and "Cinderella Man." Enjoys

the Dave Matthews Band...Favorite athletes to watch are Tiger Woods and Phil Mickelson. Favorite city to visit is Brisbane, Australia. Dream foursome would include Woods, Jack Nicklaus and Greg Norman. Not many people know he has skydived. Would like to travel the world.

#### **PLAYER STATISTICS:**

Driving Distance	297.6	(40)
Driving Accuracy Percentage	63.58%	(84)
Greens in Regulation Percentage	66.76%	(94)
Putting Average	1.785	(62)

## **MISC STATISTICS:**

LARGEST WEB.COM TOUR PAYCHECK \$20,850-2012 Neediest Kids Championship/T6

## **WEB.COM TOUR CAREER SUMMARY**

Year	Events Played	Cuts Made	1st	2nd	3rd	Top 10	Top 25	Earnings	Money Rank
2012	25	10				2	4	74,152	76
2010	24	9					1	36,585	119
2009	3								
2008	2	2						5,948	
Total	54	21				2	5	116,685	563

## **PGA TOUR CAREER SUMMARY**

Year	Events Played	Cuts Made	1st	2nd	3rd	Top 10	Top 25	FedExCup Pts	FedExCup Rank	Earnings	Money Rank
2007	1	1								8,692	
Total	1	1								8,692	

## **AUSTRALIAN TOUR 2012 SUMMARY**

Year	Events Played	Cuts Made	1st	Earnings	Money Rank
2012	4	1		4,002	174

# **Derek Lamely (LAM-lee)**



**EXEMPT STATUS:** Fully Exempt: # Nearest 50 - 18th Web.com Tour **FAMILY:** Single

qualifier at 2012 PGA TOUR Qualifying Tournament

SPECIAL INTERESTS: Fishing

HEIGHT: 6-0

EDUCATION: Florida Gulf Coast University (2003, Business Man-

agement)

**WEIGHT:** 175

TURNED PRO: 2004

BIRTHDATE: July 12, 1980 BIRTHPLACE: Belleville, Illinois

Web.com Tour Graduate (2009)

JOINED TOUR: 2009 RESIDENCE: Fort Myers, Florida

2012 HIGHLIGHTS:

## **WEB.COM TOUR VICTORIES (1):**

2009 Nationwide Children's Hospital Invitational

## **MISC STATISTICS:**

Made the cut in just seven of 25 starts on the PGA TOUR. Best finish was a T26 at the Waste Man-

Classic, his only Web.com Tour start.

agement Phoenix Open. Was T23 at the WNB Golf

LARGEST WEB.COM TOUR PAYCHECK \$139,500-2009 Nationwide Children's Hospital Invi-

tational/1

## **BEST 2012 WEB.COM TOUR FINISHES:**

T23-WNB Golf Classic.

## **WEB.COM TOUR CAREER SUMMARY**

Year	Events Played	Cuts Made	1st	2nd	3rd	Top 10	Top 25	Earnings	Money Rank
2012	1	1					1	4,593	206
2009	17	12	1	2		5	6	374,998	4
2008	1								
2005	1	1						2,900	262
Total	20	14	1	2		5	7	382,491	230

Year	Events Played	Cuts Made	1st	2nd	3rd	Top 10	Top 25	FedExCup Pts	FedExCup Rank	Earnings	Money Rank
2012	25	7						180	180	185,479	192
2011	26	7					3	190	190	301,146	172
2010	28	13	1			1	3	104	104	972,961	95
2009	2	1					1			58,188	
2008	1	1								10,494	
2004	1										
Total	83	29	1			1	7			1,528,267	396

# Mike Lavery (LAVV-uh-ree)



**EXEMPT STATUS:** Fully Exempt: Major Medical

HEIGHT: 5-9 WEIGHT: 155

BIRTHDATE: April 16, 1981

BIRTHPLACE: Fountain Valley, California

RESIDENCE: Tustin, California JOINED TOUR: 2012

## **WEB.COM TOUR BEST FINISHES:**

T9-2012 Panama Claro Championship

## **BEST 2012 WEB.COM TOUR FINISHES:**

T9-Panama Claro Championship.

#### 2012 HIGHLIGHTS:

Made the cut in six of his 12 starts on Tour. Best finish was a T9 at the Panama Claro Championship early in the year. Had his year cut short in early July with wrist problems and did not play again. Granted a Major Medical Extension for 2013 because of wrist injuries. Will have 15 starts as a result.

## **PERSONAL:**

Father, John, played minor league baseball in the Oakland A's and Cleveland Indians' organizations...Worked as a law clerk and investment management clerk since college...Biggest thrill in golf is making it through the second stage of the PGA TOUR Qualifying Tournamentl. Biggest thrill outside of golf is hearing the Wheel of Fortune slot machine go off in Las Vegas. Never travels without Chapstick...Favorite websites are google.com and youtube.com. Favorite college teams are the California-Irvine Anteaters, and he follows the the Anaheim Angels and Atlanta Braves. Favorite TV shows are "Seinfeld," "The Office" and "Entourage." Favorite movies are "The Usual Suspects," "Good Will Hunting" and "Butch Cassidy and the Sundance Kid." Enjoys the Dave Matthews Band and John Wooden books. Favorite athletes to

FAMILY: Single

**TURNED PRO: 2004** 

watch are Albert Pujols and Tiger Woods. Favorite vacation place is his house in Maui and his house (because he is never there). Keeps Zone Bars and Power Bars in his golf bag for snacks. Admits he has a really bad sense of direction.

## **PLAYER STATISTICS:**

SPECIAL INTERESTS: Movies, ping-pong, investment

EDUCATION: University of California-Irvine (2004, Psychology)

Driving Distance	280.7	(126)
Driving Accuracy Percentage	68.60%	(29)
Greens in Regulation Percentage	66.90%	(89)
Putting Average	1.827	(126)

#### **MISC STATISTICS:**

LARGEST WEB.COM TOUR PAYCHECK \$11,550-2012 Panama Claro Championship/T9

## WEB.COM TOUR CAREER SUMMARY

Year	Events Played	Cuts Made	1st	2nd	3rd	Top 10	Top 25	Earnings	Money Rank
2012	12	6				1	1	22,302	151
2011	2	1						4,737	218
2010	4	1						2,030	268
2009	3	2						4,316	232
2007	1	1						3,200	273
2006	1	1						2,243	257
2005	1								
2004	2	1						1,785	310
Total	27	14				1	1	42,487	814

Year	Events Played	Cuts Made	1st	2nd	3rd	Top 10	Top 25	FedExCup Pts	FedExCup Rank	Earnings	Money Rank
2004	1										
Total	1										

# **Danny Lee**



**EXEMPT STATUS:** Fully Exempt: # Nearest 50 - 2nd Web.com Tour **RESIDENCE:** Irving, Texas

qualifier at 2012 PGA TOUR Qualifying Tournament

FAMILY: Single HEIGHT: 6-0

WEIGHT: 170

Web.com Tour Graduate (2011) BIRTHDATE: July 24, 1990

BIRTHPLACE: Seoul, South Korea JOINED TOUR: 2010

## **WEB.COM TOUR VICTORIES (1):**

2011 WNB Golf Classic

## **BEST 2012 WEB.COM TOUR FINISHES:**

T2-WNB Golf Classic.

## 2012 HIGHLIGHTS:

PGA TOUR rookie claimed a pair of top-25 finishes in 22 starts on TOUR in the Regular Season. Best finish was a T19 at the HP Byron Nelson Championship. Despite bogeys on his first two holes in the final round, managed a 3-under 67 for his careerbest finish on TOUR...Made the cut in four of five starts on the Web.com Tour. After a T13 at the Albertsons Boise Open, he was T2 at the WNB Golf Classic, where he was attempting to become the first player in Tour history to successfully defend a title. Jumped into the fray at Midland CC with a secondround 63. Added a 7-under 65 in the third round

to take a two-stroke lead after 54 holes. Struggled on the greens in Sunday's final round with a pair of three putts and 30 total putts, posting an even-par 72...Missed regaining his PGA TOUR card by one stroke at the Qualifying Tournament in Palm Springs, Calif. Opened with rounds of 72-75 and was T150 after two days. Bounced back with scores of 67-65-67-70 to finish at 16-under par when he needed to be 17-under. A double bogey on the par-5 seventh hole at PGA West's Stadium Course was his only miscue in the final round.

TURNED PRO: 2009

## PERSONAL:

Biggest thrill in golf was winning the Johnnie Walker Classic in Perth, Australia...Favorite course is Augusta National and would like to play Pebble Beach. Favorite college team is Southern California and the Dallas Cowboys are his favorite pro team. Favorite TV show is "The Simpsons" and "Grown Up" is his favorite movie. "The Art of Learning" is his favorite book. Catherine Zeta Jones is his favorite entertainer. Tiger Woods is his favorite

athlete to watch. Favorite food is spaghetti. Favorite cities to visit are San Diego and Rotorua, New Zealand and Sea World in San Diego is among his top vacation spots...Would add Tiger Woods, Anthony Kim and K.J. Choi to his dream foursome...Attended Sungkyunkwan University for his freshman vear...Attended Rotorua Boy's HS and has established a Danny Lee Scholarship at the school...Has two brothers...Family moved from native South Korea to New Zealand when he was age

## PLAYER STATISTICS:

Driving Distance	297.7	(N/A)
Driving Accuracy Percentage	59.52%	(N/A)
Greens in Regulation Percentage	68.83%	(N/A)
Putting Average	1.704	(N/A)

## **MISC STATISTICS:**

LARGEST WEB.COM TOUR PAYCHECK \$94,500-2011 WNB Golf Classic/1

## **WEB.COM TOUR CAREER SUMMARY**

Year	Events Played	Cuts Made	1st	2nd	3rd	Top 10	Top 25	Earnings	Money Rank
2012	5	4		1		1	2	66,668	84
2011	18	13	1	1	1	9	10	326,100	6
2009A	3	1				1	1		
Total	27	18	1	2	1	11	13	392,769	225

Year	Events Played	Cuts Made	1st	2nd	3rd	Top 10	Top 25	FedExCup Pts	FedExCup Rank	Earnings	Money Rank
2012	26	13					3	159	159	359,112	166
2010	2										
2009A	1										
2009	11	6				1	2			359,846	
2008A	2	1					1				
Total	43	21				1	7			830,958	

# **Craig Lile**



**EXEMPT STATUS:** Conditionally Exempt: Minor Medical

**HEIGHT:** 5-11 **WEIGHT:** 170

BIRTHDATE: October 21, 1976
BIRTHPLACE: Capetown, South Africa
RESIDENCE: Rogers, Arkansas

**FAMILY:** Single

SPECIAL INTERESTS: Cricket, rugby

EDUCATION: University of Arkansas (2001)

**TURNED PRO:** 2001 **Q-SCHOOL:** 2006

## **WEB.COM TOUR BEST FINISHES:**

2–2003 Omaha Classic. T2–2004 Permian Basin Charity Golf Classic. 2–2006 Athens Regional Foundation Classic

one start in the past three years.

MISC STATISTICS:

LARGEST WEB.COM TOUR PAYCHECK

**\$59,400**–2003 Omaha Classic/2

# 2012 HIGHLIGHTS:

Did not play during the season. Has been granted a Minor Medical Extension for 2013. Has made only

# PERSONAL:

Father, who maintains a 7-handicap, got him started in the game. Splits time between Arkansas and South Africa.

## **WEB.COM TOUR CAREER SUMMARY**

Year	Events Played	Cuts Made	1st	2nd	3rd	Top 10	Top 25	Earnings	Money Rank
2011	1								_
2009	3	1						2,216	269
2008	11	2					1	11,459	177
2007	5	3				1	2	29,531	138
2006	24	14		1	1	6	9	186,840	27
2005	25	9				1	3	43,401	102
2004	21	15		1		4	7	121,469	48
2003	16	9		1		2	4	96,937	48
2002	3	3				1	1	24,721	128
2001	2	1						1,726	260
Total	111	57		3	1	15	27	518,299	163

Year	Events Played	Cuts Made	1st	2nd	3rd	Top 10	Top 25	FedExCup Pts	FedExCup Rank	Earnings	Money Rank
2007 2000A	24 1	15					2	193	193	255,659	186
Total	25	15					2			255,659	

# **David Lipsky**



EXEMPT STATUS: Fully Exempt: # Nearest 50 - 21st Web.com Tour FAMILY: Single

qualifier at 2012 PGA TOUR Qualifying Tournament

HEIGHT: 5-11 WEIGHT: 165

BIRTHDATE: July 14, 1988

BIRTHPLACE: Los Angeles, California RESIDENCE: Los Angeles, California

SPECIAL INTERESTS: Live concerts, cooking

EDUCATION: Northwestern University (2011, Political Science and

History)

TURNED PRO: 2011 JOINED TOUR: 2013

#### **INTERNATIONAL VICTORIES:**

(1): 2012 Handa Faldo Cambodian Classic [Asia].

## 2012 HIGHLIGHTS:

Has never made a start in either a PGA TOUR event or a Web.com Tour event prior to the beginning of the 2013 season. Won the Asian Tour Qualifying School in January and went on to finish seventh on the Tour's order of merit. Made the cut in seven of 12 starts and had five top-10 finishes. Won the

Handa Faldo Cambodian Classic when he chipped in to defeat Elmer Salvador in a playoff. Started the final round tied for eighth and was seven strokes off the pace but rallied with a closing 65...Followed in his next start with a T2 at the Handa Singapore Open, falling one shot back of winner Scott Hend of Australia...Was T3 in his next start, at the Maybank Malaysian Open, a tournament won by Louis Oosthuizen...Qualified for the CIMB Classic in Malaysia, where he T44...The following week, played in his first World Golf Championships events, the HSBC Champions in China. Shot a third-round 69 on his way to a T72 finish.

#### PERSONAL:

Caddied throughout college...Favorite golf memory was making a hole-in-one on No. 7 at Pebble Beach...If he were not a golfer, would want to work in the entertainment industry...Is a fan of the Los Angeles Lakers, Los Angeles Kings and Oakland Raiders...Not many people know he is only half-Asian...Twitter account is @David\_Lipsky.

## **EUROPEAN TOUR 2012 SUMMARY**

Year	Events Played	Cuts Made	1st	Earnings	Money Rank
2012	3	1		7,793	347
ASIAI	N TOUR 2	012 SU	MMAF	RY	
Year	Events Played	Cuts Made	1st	Earnings	Money Rank
2012	12	7	1	267,092	9

#### **JAPAN TOUR 2012 SUMMARY**

Year	Played	Made	1st	Earnings	Money Rank
2012	1	1		144	209

## **Edward Loar**



EXEMPT STATUS: Fully Exempt: 2012 Tournament Winner

HEIGHT: 6-4
WEIGHT: 215

BIRTHDATE: November 15, 1977

BIRTHPLACE: Dallas, Texas
RESIDENCE: Dallas, Texas

FAMILY: Wife, Melaney; Collins (9/5/11), James (9/5/11), William

(9/5/11)

SPECIAL INTERESTS: Fishing, cooking, watching TV

EDUCATION: Oklahoma State University (2000, Business Adminis-

tration)

TURNED PRO: 2000

JOINED TOUR: 2007

## **WEB.COM TOUR VICTORIES (1):**

2012 Panama Claro Championship

#### **BEST 2012 WEB.COM TOUR FINISHES:**

1-Panama Claro Championship.

#### INTERNATIONAL VICTORIES:

(2): 2003 Thailand Open [Asia]. 2004 Kolon Korean Open [Asia].

## **NATIONAL TEAMS:**

Palmer Cup (1), 1998; Walker Cup (1), 1999.

#### 2012 HIGHLIGHTS:

Made the cut in five of nine starts on the Web.com Tour and finished No. 36 on the final money list. PGA TOUR rookie split time between the Web.com Tour and PGA TOUR during the Regular Season. Made four cuts in 19 starts on TOUR in the Regular Season, claiming one top-25 in four made cuts. On the Web.com Tour, won in his first of

four starts...Won the Web.com Tour's Panama Claro Championship in March after not getting a playing spot in that week's Honda Classic on the PGA TOUR. It was his first win in 40 Tour starts. He became only the sixth left-handed Tour winner. Had a four-shot lead entering the final round, which he lost on the front nine of one of the toughest courses on Tour. Nailed a 6-footer for par on the last hole to avoid a five-man playoff...Qualified for the U.S. Open in San Francisco in June. Playing in his first major championship. Missed the cut at The Olympic Club...Made five starts late in the year and had a T15 at the Mylan Classic. Closed the season with a T8 at the Web.com Tour Championship near Dallas.

## **PERSONAL:**

Became a father for the first time in September 2011 when he and his wife welcomed triplets Collins, James and William into their home...A natural lefty, he resisted efforts of his father to get him to play right-handed...Lists Brian Mahon and Mark Hernandez as instructors...Says finishing second at the 2006 Dunhill Links Championship is his biggest thrill in golf...Enjoys fast cars...First car was a Honda Prelude...Favorite course is Carnoustie, and he would like to play Pine Valley. Favorite teams are Oklahoma State and the Dallas Mavericks. Favorite

TV show is "Modern Family," and "Caddyshack" is his favorite movie. Bringing Down the House is his favorite book. Will Ferrell is his favorite entertainer, and Dirk Nowitzki is his favorite athlete to watch. Likes Mexican food. Favorite places to visit are Hong Kong, Bangkok, Thailand, and Singapore. Phuket, Thailand, and Colorado are favorite vacation spots...Would include his dad, his brother and Fred Couples in his dream foursome...Not many people know he is an excellent cook...Bucket list includes driving on the Autobahn and attending the Oregon-Oregon State football game in Eugene, Ore...Charity work includes Legacy Boxer Rescue in the Dallas area. Owns a boxer named Rookie...Father, Jay, was the long-time golf coach at Southern Methodist University, where younger brother, Nicholas, played and lettered.

#### PLAYER STATISTICS:

Driving Distance	306.8	(N/A)
Driving Accuracy Percentage	58.13%	(N/A)
Greens in Regulation Percentage	66.67%	(N/A)
Putting Average	1.802	(N/A)

## **MISC STATISTICS:**

LARGEST WEB.COM TOUR PAYCHECK \$99,000-2012 Panama Claro Championship/1

## **WEB.COM TOUR CAREER SUMMARY**

Year	Events Played	Cuts Made	1st	2nd	3rd	Top 10	Top 25	Earnings	Money Rank
2012	9	5	1			2	3	145,901	36
2011	12	6					1	21,643	139
2010	1								
2009	1								
2007	19	8			1	1	3	55,226	102
2006	2								
2004	1	1						2,352	286
2003	2								
2001	1								
Total	49	20	1		1	3	7	225,123	390

Year	Events Played	Cuts Made	1st	2nd	3rd	Top 10	Top 25	FedExCup Pts	FedExCup Rank	Earnings	Money Rank
2012	23	7					1	223	223	97,947	210
2009	1										
2007	1										
2004	1	1								11,400	
2003	1										
2001	1										
2000	5	1					1			22,667	
Total	34	9					2			132,013	

# Peter Lonard (LAW-nard)



**EXEMPT STATUS:** Conditionally Exempt: Top 100 Web.com Tour

money list / Qualifying Tournament finalist, with PGA TOUR

past champion or Veteran Member status

HEIGHT: 6-0 WEIGHT: 215

**BIRTHDATE:** July 17, 1967 **BIRTHPLACE:** Sydney, Australia

[Aus]. 2007 Australian PGA Championship.

## **WEB.COM TOUR BEST FINISHES:**

T7-2012 Panama Claro Championship

## **BEST 2012 WEB.COM TOUR FINISHES:**

T7-Panama Claro Championship.

#### **INTERNATIONAL VICTORIES:**

(8): 1997 Ericsson Masters [Aus]. 2000 Ford Open Championship [Aus]. 2001 ANZ Championship [Aus]. 2002 Australian PGA Championship [shared with Jarrod Moseley], Australian MasterCard Masters [Aus]. 2003 Australian Open [Aus]. 2004 Australian Open [Aus], Australian PGA Championship

## 2012 HIGHLIGHTS:

Made the cut in 12 of 23 starts and had five top-25 finishes. Started the season with a T13 at the Pacific Rubiales Colombia Championship...Was T7 at the Panama Claro Championship, which put him No. 9 on the early season money list. Did not have another top-10 the rest of the year.

#### PERSONAL:

In 1993-94, sidelined for nearly 18 months after contracting Ross River Fever, a mosquito-carried virus, which caused damage to the eyes. Club profes-

sional at Oatlands G&CC (1994-97) before playing way back onto PGA Tour of Australasia and European Tour. Enjoys motorsports, with the V8's at Bathurst in Australia a favorite...Website is peterlonard.com.

## **PLAYER STATISTICS:**

RESIDENCE: Orlando, Florida

SPECIAL INTERESTS: Cars

FAMILY: Single

TURNED PRO: 1989

Q-SCHOOL: 2001

Driving Distance	284.0	(114)
Driving Accuracy Percentage	64.81%	(69)
Greens in Regulation Percentage	69.72%	(37)
Putting Average	1.795	(80)

## **MISC STATISTICS:**

LARGEST WEB.COM TOUR PAYCHECK \$17,738–2012 Panama Claro Championship/T7

#### **WEB.COM TOUR CAREER SUMMARY**

Year	Events Played	Cuts Made	1st	2nd	3rd	Top 10	Top 25	Earnings	Money Rank
2012	23	12				1	5	69,154	82
2011	23	9				1	5	53,831	89
2010	2	1						2,605	252
Total	49	22				2	10	125,589	546

## **PGA TOUR CAREER SUMMARY**

Year	Events Played	Cuts Made	1st	2nd	3rd	Top 10	Top 25	FedExCup Pts	FedExCup Rank	Earnings	Money Rank
2012	4	1						251	251	7,210	257
2011	2	2				1	1	218	218	106,305	214
2009	30	13					2	172	172	333,825	164
2008	30	17		1		3	7	76	76	1,462,894	66
2007	27	15			1	3	6	72	72	1,259,881	75
2006	22	18				3	4			837,017	103
2005	27	17	1		1	3	6			1,897,998	34
2004	23	12				1	5			675,189	118
2003	26	21				3	11			1,323,594	50
2002	24	23			1	4	14			1,413,113	41
2001	7	3					1			91,172	
1999	1	1								11,275	275
1998	1										
1997	5	3					1			37,537	221
1996	1										
Total	230	146	1	1	3	21	58			9,457,011	136

## **AUSTRALIAN TOUR 2012 SUMMARY**

Year	Events Played	Cuts Made	1st	Earnings	Money Rank	
2012	3	2		6,878	147	

# **Andrew Loupe**



EXEMPT STATUS: Fully Exempt: # Nearest 50 - 14th Web.com Tour FAMILY: Single

qualifier at 2012 PGA TOUR Qualifying Tournament

HEIGHT: 6-1 WEIGHT: 175

BIRTHDATE: November 22, 1988 BIRTHPLACE: Baton Rouge, Louisiana RESIDENCE: Baton Rouge, Louisiana

SPECIAL INTERESTS: Fishing

EDUCATION: Louisiana State University (2011, Sports Administra-

TURNED PRO: 2011 JOINED TOUR: 2013

## **WEB.COM TOUR BEST FINISHES:**

T13-2012 Chitimacha Louisiana Open

## **BEST 2012 WEB.COM TOUR FINISHES:**

T13-Chitimacha Louisiana Open.

## 2012 HIGHLIGHTS:

Made the cut in two of four Web.com Tour starts and had a T13 finish at the Chitimacha Louisiana Open,

where he was a Monday qualifier...Also qualified for the WNB Golf Classic and the Neediest Kids Championship.

## **PERSONAL:**

Favorite golf memory is shooting a 64 to get to final stage of the Qualifying Tournament in 2012...Never travels without music...Favorite college team is LSU, and favorite pro team is the New Orleans Saints...Would most like to be featured in Field and Stream.

## **PLAYER STATISTICS:**

Driving Distance	302.1	(N/A)
Driving Accuracy Percentage	51.22%	(N/A)
Greens in Regulation Percentage	63.43%	(N/A)
Putting Average	1.774	(N/A)

## **MISC STATISTICS:**

LARGEST WEB.COM TOUR PAYCHECK \$9,375-2012 Chitimacha Louisiana Open/T13

## **WEB.COM TOUR CAREER SUMMARY**

Year	Events Played	Cuts Made	1st	2nd	3rd	Top 10	Top 25	Earnings	Money Rank
2012	4	2					1	11,025	174
2011	3	2					2	12,956	170
Total	8	5					3	25,856	942

Year	Events Played	Cuts Made	1st	2nd	3rd	Top 10	Top 25	FedExCup Pts	FedExCup Rank	Earnings	Money Rank
2011A	1										
Total	1										

## Jamie Lovemark



EXEMPT STATUS: Conditionally Exempt: Web.com Tour - Past FAMILY: Single

Champion / 2010, 2011 SPECIAL INTERESTS: Outdoors, fishing, swimming, all sports, fly-

HEIGHT: 6-4 WEIGHT: 210

EDUCATION: University of Southern California BIRTHDATE: January 23, 1988

TURNED PRO: 2009 BIRTHPLACE: Rancho Santa Fe, California RESIDENCE: Jupiter, Florida JOINED TOUR: 2010

**WEB.COM TOUR VICTORIES (1):** 

2010 Mexico Open Bicentenary

**BEST 2012 WEB.COM TOUR FINISHES:** 

T7-WNB Golf Classic. T7-Miccosukee Championship.

2012 HIGHLIGHTS:

Split time between the Web.com Tour and PGA TOUR in the Regular Season. Following back

surgery after just nine events in his rookie season of 2011, was competing on a Major Medical Extension. Coupled with 2011 earnings (\$34,693), had 16 events to make \$633,473, equaling No. 125 from the 2011 money list to extend his Extension through the remainder of the season. The John Deere Classic was that 16th start of the season. Through 15 events, had earned \$97,111, meaning he needed to pick up at least \$536,362 at TPC Deere Run. Only a John Deere Classic victory (\$828,000) would have satisfied that requirement. Finished T45 at the John Deere Classic to lose his card...Returned to the Web.com Tour for the remainder of the year and made eight cuts in 12 starts, with four top-25 finishes. Was T7 at the WNB Golf Classic after sharing | \$108,000-2010 Mexico Open Bicentenary/1

the first-round lead at Midland CC...Also was T7 at the Miccosukee Championship.

#### **PLAYER STATISTICS:**

Driving Distance	317.5	(4)
Driving Accuracy Percentage	54.11%	(137)
Greens in Regulation Percentage	65.14%	(111)
Putting Average	1.780	(50)

## **MISC STATISTICS:**

LARGEST WEB.COM TOUR PAYCHECK

## **WEB.COM TOUR CAREER SUMMARY**

Year	Events Played	Cuts Made	1st	2nd	3rd	Top 10	Top 25	Earnings	Money Rank
2012	12	8				2	4	63,758	85
2011	2								
2010	22	16	1	3	2	9	11	452,951	1
2008A	1	1							
2007A	2	1		1		1	1		
Total	40	26	1	4	2	12	16	516,709	164

Year	Events Played	Cuts Made	1st	2nd	3rd	Top 10	Top 25	FedExCup Pts	FedExCup Rank	Earnings	Money Rank
2012	16	6					1	999	999	109,572	
2011	9	2						230	230	34,693	231
2010	4	2								45,400	
2009	5	2		1		1	1			453,872	
2008A	5	2									
2007A	2	2									
2006A	1	1									
Total	42	17		1		1	2			643,537	

## Will MacKenzie



EXEMPT STATUS: Fully Exempt / Former Fully Exempt

**HEIGHT:** 5-11 **WEIGHT:** 170

**BIRTHDATE:** September 28, 1974 **BIRTHPLACE:** Greenville, North Carolina

**RESIDENCE:** Jupiter, Florida

FAMILY: Wife, Alli; Maverick Noah (7/26/08), Nash William (2/18/10)

TURNED PRO: 2000

Q-SCHOOL: 2004, 2005

JOINED TOUR: 2011

## **WEB.COM TOUR BEST FINISHES:**

T4-2011 BMW Charity Pro-Am presented by SYN-NEX Corporation

#### PERSONAL:

T7–South Georgia Classic Presented by First State Bank and Trust Company. T7–Mylan Classic.

**BEST 2012 WEB.COM TOUR FINISHES:** 

\_\_\_\_\_

2012 HIGHLIGHTS:

Made the cut in the first three of six PGA TOUR Regular Season starts. Also made 10 starts on the

Gave up golf after his sophomore year in high school after being a top junior player and did not pick it up again until almost 10 years later. Inspired by Payne Stewart's 1999 U.S. Open win at Pinehurst in his home state of North Carolina...An outdoor enthusiast who snowboards and rock climbs. Also spent some time heliboarding in Alaska. Lived out of his van in Montana for five years...Is a professional kayaker.

Web.com Tour during that time, with a best finish of

T7 at the South Georgia Classic.

#### PLAYER STATISTICS:

Driving Distance	299.4	(35)
Driving Accuracy Percentage	65.61%	(63)
Greens in Regulation Percentage	70.22%	(29)
Putting Average	1.777	(44)

## **MISC STATISTICS:**

LARGEST WEB.COM TOUR PAYCHECK \$21,750–2011 BMW Charity Pro-Am presented by SYNNEX Corporation/T4

## **WEB.COM TOUR CAREER SUMMARY**

Year	Events Played	Cuts Made	1st	2nd	3rd	Top 10	Top 25	Earnings	Money Rank
2012	18	7				2	3	55,108	99
2011	10	6				1	1	34,869	115
2010	1								
2005	3	3				1	2	19,900	151
2004	1	1						1,564	334
2002	2								
2000	1								
Total	37	17				4	6	111,440	576

Year	Events Played	Cuts Made	1st	2nd	3rd	Top 10	Top 25	FedExCup Pts	FedExCup Rank	Earnings	Money Rank
2012	6	3						213	213	49,760	224
2011	14	10					1	204	204	188,394	191
2010	23	14				1	4	154	154	557,504	152
2009	24	9				2	4	144	144	659,686	126
2008	21	10	1			2	2	162	162	911,194	114
2007	30	20				3	6	73	73	1,116,507	85
2006	29	16	1			1	3			879,965	100
2005	25	12				1	2			275,529	179
Total	172	94	2			10	22			4,638,539	246

# **Bryden Macpherson**



**EXEMPT STATUS:** Conditionally Exempt: 19th qualifier from Quali-

fying Tournament, Money List 61-100

**HEIGHT:** 5-11 **WEIGHT:** 185

BIRTHDATE: August 7, 1990

BIRTHPLACE: Melbourne, Australia

PERSONAL:

Favorite golf memory was playing golf with his grandfathers when he was 12...If he weren't a golfer would prefer to be a musician—a drummer—or a DJ...Favorite team growing up was the Richmond Tigers in the Australian Football League...Twitter account is @BJMacpherson...Favorite gadget is his DJ deck...Dream foursome would include Bill Murray, President Bill Clinton and his dad...Not many peo-

ple know he is a very passionate musician...Favorite

motto is "There are no ordinary moments," which he has tattooed on his chest...Chose golf over other sports "because it is a never-ending pursuit."...His bucket list includes climbing Mount Everest and being a DJ at a festival...Follows the Georgia Bulldogs and the Atlanta Falcons, and his favorite athlete in another sport is Michael Jordan...His favorite book is Way of the Peaceful Warrior...Never travels without his headphones...His cellphone ring is the theme from "Rocky."

RESIDENCE: Jupiter, Florida

SPECIAL INTERESTS: Music

EDUCATION: University of Georgia

FAMILY: Single

TURNED PRO: 2012

JOINED TOUR: 2013

# Eisenhower Trophy (1), 2010.

2012 HIGHLIGHTS:

**NATIONAL TEAMS:** 

Turned professional following his appearance at the Masters (missed cut) where he competed as an amateur...Played in three events after turning professional—at the HP Byron Nelson Championship, the Memorial Tournament and the Travelers Championship—but missed the cut in all of them.

Year	Events Played	Cuts Made	1st	2nd	3rd	Top 10	Top 25	FedExCup Pts	FedExCup Rank	Earnings	Money Rank
2012A	1										
2012	3										
2011A	1										
Total	5										

## **Ben Martin**



EXEMPT STATUS: Fully Exempt: Top Finisher from Prior Year RESIDENCE: Greenwood, South Carolina

Money List (26-60)

FAMILY: Single

HEIGHT: 5-11

SPECIAL INTERESTS: Clemson athletics, Xbox

WEIGHT: 175

EDUCATION: Clemson University (2009, Financial Management)

BIRTHDATE: August 26, 1987

TURNED PRO: 2010

BIRTHPLACE: Greenwood, South Carolina

JOINED TOUR: 2012

## **WEB.COM TOUR BEST FINISHES:**

3-2012 Winn-Dixie Jacksonville Open Presented by

**Planters** 

four rounds under par at TPC Sawgrass' Dye's Valley Course, making him the second player in tournament history to do that...Closed the year with four more sub-par scores and a T13 at the Web.com Tour

Championship, which moved him up six spots, to No.

54 on the final money list.

## **BEST 2012 WEB.COM TOUR FINISHES:**

3-Winn-Dixie Jacksonville Open Presented by

Planters.

2012 HIGHLIGHTS:

Made the cut in 10 of 24 starts and had a pair of top-10 finishes and seven top-25s...Was T6 at the Midwest Classic in Kansas City, where he carded all four rounds in the 60s...Finshed solo third at the Winn-Dixie Jacksonville Open, which jumped him

from 94 to 60 on the money list. Earned a place

in the Web.com Tour Championship field. Carded all

## **PERSONAL:**

Cites making it to the finals of the 2009 U.S. Amateur and playing in the 2010 Masters as his biggest thrills in golf. Biggest thrill outside of golf is attending Clemson football games...Favorite golf course he has played is Augusta National. Would most like to play St. Andrews...He never travels without his GPS. Favorite professional team is the Atlanta Braves...Superstitions include only marking his ball with quarters dated before 1987...Favorite TV show is "Entourage"...Favorite movie is "The Hangover"...Favorite entertainer is Dave Chappelle. Favorite food is steak...Lists Michael Vick as his favorite athlete to watch...Favorite city is Charleston, S.C...Bucket list includes winning a few major championships. Has one brother, Matt, who is a sophomore at Clemson University. Both of his parents attended Clemson, but his dad graduated from Alabama. Charities include College Golf Fellowship and the Fellowship of Christian Athletes.

#### PLAYER STATISTICS:

Driving Distance	296.5	(47)
Driving Accuracy Percentage	69.63%	(22)
Greens in Regulation Percentage	69.98%	(32)
Putting Average	1.837	(134)

## **MISC STATISTICS:**

## LARGEST WEB.COM TOUR PAYCHECK

\$40,800-2012 Winn-Dixie Jacksonville Open Presented by Planters/3

#### **WEB.COM TOUR CAREER SUMMARY**

Year	Events Played	Cuts Made	1st	2nd	3rd	Top 10	Top 25	Earnings	Money Rank
2012	24	10			1	2	7	112,570	54
2011	2								
2010	1								
Total	28	11			1	2	7	116,323	566

Year	Events Played	Cuts Made	1st	2nd	3rd	Top 10	Top 25	FedExCup Pts	FedExCup Rank	Earnings	Money Rank
2011	25	12				1	3	153	153	340,080	164
2010A	2										
2009A	1										
Total	28	12				1	3			340,080	

# Len Mattiace (MAT-teece)



**EXEMPT STATUS:** Conditionally Exempt: Top 100 Web.com Tour

money list / Qualifying Tournament finalist, with PGA TOUR

past champion or Veteran Member status

**HEIGHT:** 6-1 **WEIGHT:** 185

BIRTHPLACE: October 15, 1967
BIRTHPLACE: Mineola, New York
RESIDENCE: Jacksonville, Florida

FAMILY: Wife, Kristen; Gracee Lauren (7/14/97), Noelle Anna

(12/1/00)

SPECIAL INTERESTS: All sports

EDUCATION: Wake Forest University (1990, Sociology)

TURNED PRO: 1990
Q-SCHOOL: 1992, 1995
Web.com Tour Alumnus
JOINED TOUR: 1992

## **BEST 2012 WEB.COM TOUR FINISHES:**

T30-Winn-Dixie Jacksonville Open Presented by Planters.

## 2012 HIGHLIGHTS:

Made the cut in five of 18 starts with his best finish a T30 at the season-ending Winn-Dixie Jacksonville Open...Also T31 at the True South Classic, his only

start on the PGA TOUR.

## PERSONAL:

Was first encouraged to play golf by his father Louis at age 6. Is left-handed but plays golf right-handed. Has his own charitable organization, "Len's Friends" foundation, that aids Jacksonville, FL, charities with a series of golf events. Also supports The First Tee of Jacksonville...Website for event is lens-

friends.org...Instructors include Michael Hunt and Jim McLean...Biggest thrill outside golf is the birth of his daughters...Enjoys watching the Jacksonville Jaguars and New York Yankees.

#### **MISC STATISTICS:**

**LARGEST WEB.COM TOUR PAYCHECK \$24,800**–2013 Panama Claro Championship/T4

## **WEB.COM TOUR CAREER SUMMARY**

Year	Events Played	Cuts Made	1st	2nd	3rd	Top 10	Top 25	Earnings	Money Rank
2012	18	5						12,895	168
2011	3								
2010	6								
2009	27	12				1	2	44,560	114
2008	7	1						4,321	229
2007	16	2						3,386	267
1996	1	1					1	1,750	198
1995	19	10				2	5	27,430	69
1994	1								
1993	2								
1992	28	17				1	5	20,760	64
1991	3	1						495	315
Total	132	50				5	14	140,397	522

Year	Events Played	Cuts Made	1st	2nd	3rd	Top 10	Top 25	FedExCup Pts	FedExCup Rank	Earnings	Money Rank
2012	1	1						234	234	16,650	250
2011	5										
2010	6	1						231	231	22,200	235
2009	1	1					1	219	219	49,743	228
2008	11	4						237	237	35,333	237
2007	10										
2006	22	6								66,540	226
2005	34	9					1			209,638	191
2004	25	12					1			213,707	188
2003	27	21		1		2	4			1,221,476	56
2002	28	25	2		1	4	9			2,194,064	18
2001	30	19				2	6			592,781	84
2000	31	22			1	5	8			762,979	61
1999	31	17		1		2	4			403,115	100
1998	31	23				3	5			418,416	68
1997	35	18			1	1	12			315,656	77
1996	30	15		1		2	6			238,977	92
1993	26	13				2	3			74,521	160
1991	1										
1988	1										
Total	386	207	2	3	3	23	60	·	·	6,835,795	186

# **Bob May**



**EXEMPT STATUS:** Conditionally Exempt: Veteran Member

**HEIGHT:** 5-7 **WEIGHT:** 155

**BIRTHPLACE:** Cotober 6, 1968 **BIRTHPLACE:** Lynwood, California **RESIDENCE:** Las Vegas, Nevada

**FAMILY:** Wife, Brenda; Trenton (9/14/97), Madelyn (9/25/00)

SPECIAL INTERESTS: Motorcycles, boats, hunting

**EDUCATION:** Oklahoma State University

TURNED PRO: 1991

**Q-SCHOOL:** 1994, 1999, 2006 Web.com Tour Graduate (1993)

JOINED TOUR: 1993

## **WEB.COM TOUR BEST FINISHES:**

2–1992 Ben Hogan Wichita Charity Classic. 2–1993 NIKE Shreveport Open. T2–1993 NIKE Ozarks Open. 2–2008 Bank of America Open

#### **BEST 2012 WEB.COM TOUR FINISHES:**

T35-Midwest Classic Presented by Cadillac.

#### **INTERNATIONAL VICTORIES:**

(1) 1999 Victor Chandler British Masters [Eur].

## 2012 HIGHLIGHTS:

Made the cut in both of his starts during the year. Finished T42 at the Utah Championship...Improved on his Utah showing byt finishing T35 at the Midwest Classic a few weeks later.

## PERSONAL:

Introduced to golf by aunt and uncle, then spent time at Big Tee Golf Center in Buena Park, Calif., where he picked up range balls and in return was allowed to hit them back out. At age 11 began taking lessons from legendary Eddie Merrins, the long time head pro at Bel Air CC in Los Angeles. Father, Jerry, who owned a gas station, would drive son every Sunday

for 7 a.m. lesson with Merrins, an hour from the May's home in La Habra. At age 16, qualified to play in 1985 Los Angeles Open.

## **PLAYER STATISTICS:**

Driving Distance	298.3	(N/A)
Driving Accuracy Percentage	69.23%	(N/A)
Greens in Regulation Percentage	73.61%	(N/A)
Putting Average	1.774	(N/A)

#### **MISC STATISTICS:**

LARGEST WEB.COM TOUR PAYCHECK \$81,000–2008 Bank of America Open/2

## **WEB.COM TOUR CAREER SUMMARY**

Year	Events Played	Cuts Made	1st	2nd	3rd	Top 10	Top 25	Earnings	Money Rank
2012	2	2						5,019	200
2011	6	2						6,429	199
2010	25	10				1	4	62,219	89
2009	28	20				1	8	119,688	57
2008	21	13		1		3	8	165,113	39
2006	1	1						3,900	230
2003	1								
1995	2	1						880	235
1994	1								
1993	28	24		2	3	11	16	132,656	4
1992	7	7		1		3	5	28,594	54
1990	1								
Total	123	80		4	3	19	41	524,499	173

Year	Events Played	Cuts Made	1st	2nd	3rd	Top 10	Top 25	FedExCup Pts	FedExCup Rank	Earnings	Money Rank
2011	2	1								6,690	_
2008	4	3					1	210	210	114,085	220
2007	16	9				1	1	208	208	244,970	189
2006	21	12		1		1	3			548,712	141
2003	7	6					1			134,308	193
2002	30	16					6			407,778	138
2001	25	18					6			534,936	94
2000	26	21		2	1	3	10			1,557,720	29
1999	2	2					2			50,000	225
1998	2	2					1			40,130	214
1994	31	7					1			31,079	209
1993	2										
1987A	1										
1985A	1										
Total	170	97		3	1	5	32			3,670,408	

# **Dan McCarthy**



**EXEMPT STATUS:** Conditionally Exempt: 52nd qualifier from Quali-

fying Tournament, Money List 61-100

HEIGHT: 6-0 WEIGHT: 200

BIRTHDATE: July 30, 1985 BIRTHPLACE: Syracuse, New York

FAMILY: Wife, Colleen

**EDUCATION:** Le Moyne College (2007, Marketing)

RESIDENCE: Palm Beach Gardens, Florida

TURNED PRO: 2007 JOINED TOUR: 2013

**WEB.COM TOUR BEST FINISHES:** 

68-2009 Northeast Pennsylvania Classic

ditional status on the Web.com Tour after finishing T139.

Tom Watson, Ken Venturi and Ben Hogan...Favorite

movie is "Forrest Gump."

2012 HIGHLIGHTS:

Advanced to the final stage of the PGA TOUR Qualifying Tournament for the first time and earned con-

PERSONAL:

Biggest thrill in golf was playing in the 2010 U.S. Open...Would round out his dream foursome with \$1,365-2009 Northeast Pennsylvania Classic/68

**MISC STATISTICS:** 

LARGEST WEB.COM TOUR PAYCHECK

## **WEB.COM TOUR CAREER SUMMARY**

Year	Events Played	Cuts Made	1st	2nd	3rd	Top 10	Top 25	Earnings	Money Rank
2009	1	1						1,365	307
2006A	1								
Total	2	1						1,365	

Year	Events Played	Cuts Made	1st	2nd	3rd	Top 10	Top 25	FedExCup Pts	FedExCup Rank	Earnings	Money Rank
2010	1										
Total	1										

# **David McKenzie**



EXEMPT STATUS: Conditionally Exempt: Web.com Tour - Past FAMILY: Wife, Julia

Champion / 2004-2009

SPECIAL INTERESTS: Wine collecting, bike riding, running sand

dunes

WEIGHT: 170 BIRTHDATE: July 26, 1967

HEIGHT: 5-9

TURNED PRO: 1990

BIRTHPLACE: Melbourne, Victoria, Australia

Web.com Tour Alumnus

RESIDENCE: Melbourne, Victoria, Australia

JOINED TOUR: 2001

## **WEB.COM TOUR VICTORIES (1):**

2005 Gila River Golf Classic presented by Wild

Horse Pass

**OTHER VICTORIES:** 

(1): Meriton Invitational [Aus].

## 2012 HIGHLIGHTS:

Did not play on Tour during the season.

#### PERSONAL:

Lists Dale Lynch as his instructor...Says winning the Web.com Tour's 2005 Gila River Golf Classic and playing on the PGA TOUR in 2006 are his biggest thrills in golf...Lists the composite course at Royal Melbourne and Kingston Heath as his favorite courses...Never travels without his passport...Previously worked as a bank teller...Favorite pro team is the Pittsburgh Steelers. Favorite movie is "The Sting," and The Power of One is his favorite book. Roger Federer is his favorite athlete to watch. Favorite cities to visit include London, Paris, New York, Brussels and Wagga Wagga in New South Wales. Says Port Douglas in Queensland is his favorite vacation spot...Would round out his

dream foursome with Captain Cook, Albert Einstein and Jesus Christ...Charity work involves the Juvenile Diabetes Foundation...Was a champion footballer and cricketer in his early days at Catholic Regional College in Melton, Victoria...Has one brother and one sister. Got his start in golf from his grandfather...Previously worked as a bank teller and would probably be working as a stock trader if he weren't playing professional golf.

#### MISC STATISTICS:

LARGEST WEB.COM TOUR PAYCHECK \$81,000-2005 Gila River Golf Classic presented by Wild Horse Pass/1

## **WEB.COM TOUR CAREER SUMMARY**

Year	Events Played	Cuts Made	1st	2nd	3rd	Top 10	Top 25	Earnings	Money Rank
2011	3	1						1,875	275
2010	22	6					4	34,116	124
2009	25	18			1	2	8	125,087	50
2008	28	15				2	5	96,049	72
2007	29	17		1		6	12	194,656	27
2006	2	2						8,490	195
2005	25	20	1		2	6	12	253,174	11
2004	23	16		2	1	5	7	191,081	23
2003	7	6		1		1	4	49,014	87
2002	2	1				1	1	13,950	159
2001	17	9				1	4	47,136	84
Total	183	111	1	4	4	24	57	1,014,628	26

## **PGA TOUR CAREER SUMMARY**

Year	Events Played	Cuts Made	1st	2nd	3rd	Top 10	Top 25	FedExCup Pts	FedExCup Rank	Earnings	Money Rank
2006	28	12				2	4			425,228	160
1998	1	1								5,210	310
Total	29	13				2	4			430,437	

## **EUROPEAN TOUR 2012 SUMMARY**

**AUSTRALIAN TOUR 2012 SUMMARY** 

Year	Events Played	Cuts Made	1st	Earnings	Money Rank	
2012	4	2		7,942	345	

#### **Events** Cuts **Earnings** Year Money Rank 1st Made **Played** 98 2012 6 3 16.847

## **ASIAN TOUR 2012 SUMMARY**

Year	Events Played	Cuts Made	1st	Earnings	Money Rank	
2012	2	2		22,336	181	

# Fernando Mechereffe (metch-ur-EFF-ay)



**EXEMPT STATUS:** Conditionally Exempt: 28th qualifier from Quali-

fying Tournament, Money List 61-100

HEIGHT: 5-8
WEIGHT: 165

BIRTHDATE: March 6, 1983

BIRTHPLACE: Pelotas, Rio Grande do Sul, Brazil

RESIDENCE: Charlotte, North Carolina JOINED TOUR: 2012

#### **WEB.COM TOUR BEST FINISHES:**

T7-2012 Chiquita Classic

#### **BEST 2012 WEB.COM TOUR FINISHES:**

T7-Chiquita Classic.

#### 2012 HIGHLIGHTS:

Played a full schedule on the Web.com Tour for the first time, making 24 starts, and had three finishes among the top 15. Late in the season, was on the leaderboard after three rounds of the Chiquita Classic. Following a Sunday 71, placed T7 near his home in Charlotte, his top career performance on the circuit...Was T12 at the BMW Charity Pro-Am, thanks to four straight rounds in the 60s...Was also T14 at the Children's Invitational...Played three

events on the eGolf Tour, registering two top 10s—a T5 at the River Run Classic and a T7 at the Oldfield Open.

FAMILY: Single

nance)

TURNED PRO: 2004

## PERSONAL:

His mom and dad won amateur golf events in Brazil...Played the eGolf Tour regularly from 2004-2011...Biggest thrill in golf was qualifying for the 2009 Wyndham Championship on the PGA TOUR and making the cut with his dad caddying...Favorite course he has played is Quail Hollow Club, host site of the PGA TOUR's Wells Fargo Championship...Never travels without his phone...Favorite websites are pgatour.com and espn.com. Favorite pro teams are the New York Yankees and the Carolina Panthers. Favorite TV show is "Seinfeld," and his top movies are "Ironman" and "Avatar" and the "Bourne" series. Enjoys listening to DMB and James Taylor. Favorite book is the Bible. Enjoys

watching Roger Federer and Peyton Manning. Favorite cities to visit are Rio de Janeiro and Las Vegas. Favorite gadget is his iPhone. Favorite apps are ESPN, Pandora and the Bible. Carries a banana and an energy bar in his golf bag when he plays. Has reached speeds of 140 mph in a stock car at Charlotte Motor Speedway. Bucket list includes winning the Masters, getting married and having kids.

## **PLAYER STATISTICS:**

SPECIAL INTERESTS: Movies, fishing, snowboarding

EDUCATION: North Carolina State University (2004, Business Fi-

Driving Distance	283.4	(117)
Driving Accuracy Percentage	67.34%	(42)
Greens in Regulation Percentage	68.03%	(65)
Putting Average	1.808	(106)

#### **MISC STATISTICS:**

LARGEST WEB.COM TOUR PAYCHECK \$17,738–2012 Chiquita Classic/T7

#### **WEB.COM TOUR CAREER SUMMARY**

Year	Events Played	Cuts Made	1st	2nd	3rd	Top 10	Top 25	Earnings	Money Rank
2012	24	11				1	3	60,497	90
2011	1								
2010	3	2					1	7,104	196
2008	2	1						1,338	304
2007	3								
Total	33	14				1	4	68,938	696

Year	Events Played	Cuts Made	1st	2nd	3rd	Top 10	Top 25	FedExCup Pts	FedExCup Rank	Earnings	Money Rank
2009	1	1								11,271	
Total	1	1								11,271	

# **Troy Merritt**



**EXEMPT STATUS:** Conditionally Exempt: 25th qualifier from Quali-

fying Tournament, Money List 61-100

**HEIGHT:** 6-0 **WEIGHT:** 160

BIRTHPLACE: October 25, 1985
BIRTHPLACE: Osage, Iowa
RESIDENCE: Cave Creek, Arizona

FAMILY: Wife, Courtney; Scout Brian (5/24/11)

SPECIAL INTERESTS: Spending time with family and friends

**EDUCATION:** Boise State University

TURNED PRO: 2008
Q-SCHOOL: 2009
Web.com Tour Alumnus

## **WEB.COM TOUR VICTORIES (1):**

2009 Mexico Open Presented by Corona Light

#### **BEST 2012 WEB.COM TOUR FINISHES:**

T8-Winn-Dixie Jacksonville Open Presented by Planters.

## 2012 HIGHLIGHTS:

Made the cut in 11 of 24 starts on Tour and had five top-25 finishes, and four of those came outside the continental United States. Opened his season with three in a row, highlighted by a T17 at the Chile Classic. Was T13 at the Mexico Open, where he was a winner in 2009...Closed his season with a T8 at the Winn-Dixie Jacksonville Open.

## PERSONAL:

Two brothers also competed in college athletics. Older brother, Ben, played Division III football at Wartburg College in Iowa. Younger brother, Tim, was a Division III basketball player at Luther College in Iowa. Father is a member of the Wartburg Hall of Fame after playing both baseball and basketball for the school. Biggest thrill outside of golf was helping his high school basketball team reach the state tournament for the first time in school history. Biggest thrill in golf is winning 2010 Kodak Challenge and finishing No. 125 on the PGA TOUR money list the same day...Favorite course he's played is Pebble Beach, looks forward to playing St. Andrews. Never travels without his cell phone. First car was a 1989 Buick, now drives a Camry. Favorite college teams are the Iowa Hawkeyes and Boise State Broncos. Favorite professional teams are the Minnesota Twins, Cleveland Browns and Pittsburgh Penguins. Superstitions including tying his shoes in a certain way and order. Favorite movie is "The Shawshank Redemption." Favorite book is the Harry Potter series. Favorite food is chicken enchiladas. Favorite athlete to watch is Michael Jordan, Jack Nicklaus, Rafael Nadal and Tiger Woods. Favorite cities to visit are New Orleans and Dubuque, Iowa. Dream foursome includes Ed Davis, Mark Merritt and Scout Merritt. Says he's too young to think about a bucket list. Supports Phoenix Children's Hospital.

## **PLAYER STATISTICS:**

Driving Distance	285.3	(109)
Driving Accuracy Percentage	64.07%	(78)
Greens in Regulation Percentage	66.67%	(95)
Putting Average	1.795	(80)

## MISC STATISTICS:

## LARGEST WEB.COM TOUR PAYCHECK

\$117,000–2009 Mexico Open Presented by Corona Light/1

#### **WEB.COM TOUR CAREER SUMMARY**

Year	Events Played	Cuts Made	1st	2nd	3rd	Top 10	Top 25	Earnings	Money Rank
2012	24	11				1	5	63,063	86
2011	2	2					2	31,646	119
2010	1	1						2,741	245
2009	17	12	1			1	2	151,821	39
2008	1								
Total	45	26	1			2	9	249,272	367

Year	Events Played	Cuts Made	1st	2nd	3rd	Top 10	Top 25	FedExCup Pts	FedExCup Rank	Earnings	Money Rank
2011	23	8						187	187	151,475	202
2010	29	14			1	1	4	138	138	786,977	125
Total	52	22			1	1	4			938,452	

# Shaun Micheel (MICK-heel)



**EXEMPT STATUS:** Conditionally Exempt: Top 100 Web.com Tour

money list / Qualifying Tournament finalist, with PGA TOUR

past champion or Veteran Member status

**HEIGHT:** 6-0 **WEIGHT:** 185

**BIRTHDATE:** January 5, 1969

**BIRTHPLACE:** Orlando, Florida **RESIDENCE:** Memphis, Tennessee

FAMILY: Wife, Stephanie; Dade Palmer (11/20/03), Marin Belle

(2/9/07)

SPECIAL INTERESTS: Flying, hunting, skiing

**EDUCATION:** Indiana University (1991)

**TURNED PRO: 1992** 

**Q-SCHOOL:** 1993, 1996, 2001

Web.com Tour Graduate (1999)

#### **WEB.COM TOUR VICTORIES (1):**

1999 NIKE Greensboro Open

## **BEST 2012 WEB.COM TOUR FINISHES:**

T28-Chitimacha Louisiana Open.

## 2012 HIGHLIGHTS:

Made six cuts in 12 starts during the PGA TOUR's Regular Season, with his best week coming at the

Puerto Rico Open (T32)...Finished T28 at the Chitimacha Louisiana Open in his only start on the Web.com Tour...Opened with a 5-under 67 at the Open de Espana on the European Tour. Finished with three over-par rounds to T32 in Seville, Spain.

Bravery after saving two people from a sinking car while at a golf tournament in New Bern, NC...Wife, Stephanie, graduated from LSU and is an attorney. Father was one of the original pilots for FedEx in 1973.

## PERSONAL:

Friends with the rock band KISS and was a backstage guest of the band in Columbus, OH, the week following the 2003 PGA victory. Was honored with the 1994 Sons of Confederate Veterans Award for

#### **MISC STATISTICS:**

**LARGEST WEB.COM TOUR PAYCHECK \$40,500**–1999 NIKE Greensboro Open/1

#### **WEB.COM TOUR CAREER SUMMARY**

Year	Events Played	Cuts Made	1st	2nd	3rd	Top 10	Top 25	Earnings	Money Rank
2012	1	1						3,288	225
2010	2	1					1	7,223	194
1999	25	19	1	1	2	6	13	173,411	9
1997	5	3				1	2	18,140	92
1996	27	15				1	5	22,007	82
1994	3								
Total	64	39	1	1	2	8	21	224,069	396

## **PGA TOUR CAREER SUMMARY**

Year	Events Played	Cuts Made	1st	2nd	3rd	Top 10	Top 25	FedExCup Pts	FedExCup Rank	Earnings	Money Rank
2012	12	6						193	193	103,559	208
2011	27	12					1	179	179	206,450	188
2010	21	14				3	5	88	88	1,025,500	88
2009	16	9					2	169	169	257,590	180
2008	16	6					1	196	196	157,828	209
2007	29	17				3	7	99	99	948,195	108
2006	29	19		1		2	8			1,632,842	46
2005	29	12				2	3			487,402	146
2004	27	20				1	8			949,919	82
2003	28	21	1			4	7			1,827,000	32
2002	30	21			1	2	8			641,450	105
2001	34	18					3			351,095	136
2000	31	15				3	4			467,431	104
1999	1										
1998	2	2								8,918	286
1997	21	5								14,519	250
1994	19	4								12,252	247
1991A	1										
1990A	1										
1989	1										
Total	375	201	1	1	1	20	57			9,091,949	146

## **EUROPEAN TOUR 2012 SUMMARY**

Year	Played	Made	1st	Earnings	Money Rank
2012	11	6		76,117	179

### Joakim Mikkelsen (JOE-kim)



**EXEMPT STATUS:** Conditionally Exempt: 42nd qualifier from Quali-

fying Tournament, Money List 61-100

HEIGHT: 5-6 WEIGHT: 143

BIRTHDATE: August 29, 1989 BIRTHPLACE: Drammen, Norway **RESIDENCE:** Drammen, Norway

FAMILY: Single

SPECIAL INTERESTS: Writing, reading

**EDUCATION:** Baylor University (2012, Communications)

TURNED PRO: 2012 JOINED TOUR: 2013

#### **NATIONAL TEAMS:**

Member of the Norwegian national team from 2005-

### 2012 HIGHLIGHTS:

Advanced to the finals of the PGA TOUR Qualifying Tournament and earned conditional status on the Web.com Tour afer finishing T125...Made five starts on the European Challenge Tour, with his best result a solo 60th at the Credit Suisse Challenge in July...Also competed in events on the Adams Tour, Nordea Tour and Ecco Tour.

#### **PERSONAL:**

Favorite golf memory is beating the University of Georgia in a playoff to advance to the NCAA Championship in 2010 as a member of the Baylor University golf team. Rollercoasters are his biggest thrill outside of golf as he is afraid of heights. Lists

Augusta National GC as the golf course he would most like to play and Whispering Pines GC in Trinity, Texas, as his favorite course. Favorite sports teams are the Dallas Stars, Texas Rangers, Manchester United and Baylor University, while his favorite athletes are Robert Griffin III and Josh Hamilton. Favorite vacation spot is Oahu, favorite foods are any chicken dish and favorite gadget is his iPhone. Lists his dream foursome members as Seve Ballesteros, Jack Nicklaus and his father.

### **Zack Miller**



EXEMPT STATUS: Conditionally Exempt: 198th on 2012 PGA FAMILY: Single

**TOUR Money List** 

HEIGHT: 6-2 WEIGHT: 210

BIRTHDATE: July 5, 1984

BIRTHPLACE: Greenbrae, California RESIDENCE: San Rafael, California

SPECIAL INTERESTS: Cycling, reading, chess

EDUCATION: Stanford University (2007, Economics)

TURNED PRO: 2007 Q-SCHOOL: 2010

JOINED TOUR: 2010

#### **WEB.COM TOUR BEST FINISHES:**

T3-2010 Fort Smith Classic

#### **BEST 2012 WEB.COM TOUR FINISHES:**

T50-The Rex Hospital Open.

#### 2012 HIGHLIGHTS:

Made four cuts in 12 PGA TOUR starts, with a T11 at the Frys.com Open his best finish...Made two cuts in 14 Web.com Tour starts, finishing T50 at The Rex Hospital Open for his best result.

#### **PERSONAL:**

Biggest thrill in golf is advancing to the final stage of Q-School. Biggest thrill outside of golf is earning a college degree...Favorite golf course played is The Meadow Club...Would most like to play Augusta National...Favorite professional team is the New England Patriots...Favorite TV show is "Family Guy" and movie is "Back to School."... Enjoys watching Conan O'Brien...Favorite book is 1776, and favorite food is sushi...Other favorites include LeBron James, Stockholm, Sweden, and anywhere in Hawaii...Would round out his dream foursome with Charles Barkley, John McEnroe and John

Daly...Charities involved with include Guide Dogs for the Blind in San Rafael, Calif.

#### **PLAYER STATISTICS:**

Driving Distance	294.9	(N/A)
Driving Accuracy Percentage	57.49%	(N/A)
Greens in Regulation Percentage	61.81%	(N/A)
Putting Average	1.861	(N/A)

#### **MISC STATISTICS:**

LARGEST WEB.COM TOUR PAYCHECK \$25,200-2010 Fort Smith Classic/T3

#### **WEB.COM TOUR CAREER SUMMARY**

Year	Events Played	Cuts Made	1st	2nd	3rd	Top 10	Top 25	Earnings	Money Rank
2012	14	2						3,685	220
2011	1								
2010	25	13			1	2	7	121,650	56
2009	1	1						2,030	278
2007	1								
Total	43	16			1	2	7	127,365	543

Year	Events Played	Cuts Made	1st	2nd	3rd	Top 10	Top 25	FedExCup Pts	FedExCup Rank	Earnings	Money Rank
2012	12	4					1	247	247	137,112	198
2011	30	13				1	3	141	141	427,341	147
2009	1										
Total	43	17				1	4			564,453	

### Jon Mills



EXEMPT STATUS: Conditionally Exempt: Web.com Tour - Past FAMILY: Wife, Megan; Benjamin Andrew (3-11-11)

Champion / 2004-2009

**HEIGHT:** 5-10 WEIGHT: 183

BIRTHDATE: March 6, 1978

BIRTHPLACE: Oshawa, Ontario, Canada RESIDENCE: Indiana, Pennsylvania

SPECIAL INTERESTS: Basketball, hockey, fishing, Xbox

EDUCATION: Kent State University (2001, Recreation Manage-

ment)

TURNED PRO: 2002 Web.com Tour Alumnus

#### **WEB.COM TOUR VICTORIES (2):**

2005 Canadian PGA Championship Pres by Master-Card. 2007 Albertsons Boise Open Pres'd by First Health

#### **BEST 2012 WEB.COM TOUR FINISHES:**

T53-Mexico Open Presented by Banamex.

#### INTERNATIONAL VICTORIES:

2003 MTS Classic [Can].

#### **NATIONAL TEAMS:**

Four Nations Cup (1), 2001.

#### 2012 HIGHLIGHTS:

Made the cut in just two of seven Web.com Tour starts. Made two starts in PGA TOUR events.

#### **PERSONAL:**

His brother, Jeff, is the head professional at Wildfire CC in Canada. His sister, Jennifer, is the head women's volleyball coach at Clarion University...Lists Dave Woods as his instructor. Biggest thrill in golf was winning his first Web.com Tour event-2005 Canadian PGA Championship. Favorite course he's played is Pebble Beach and would like to play St. Andrews...First car was a Dodge Neon. Currently drives a Yukon Denali...Favorite college team is Kent State...Closely follows the fortunes of the Pittsburgh Penguins and Pittsburgh Steelers...Superstitions include using only Canadian quarters for marking golf balls on the green...Favorite TV show is "The Office," and he likes horror movies...Favorite city to visit is Phoenix...Began playing hockey many years before he took up golf.

#### **PLAYER STATISTICS:**

Driving Distance	288.7	(N/A)
Driving Accuracy Percentage	58.17%	(N/A)
Greens in Regulation Percentage	64.14%	(N/A)
Putting Average	1.772	(N/A)

#### **MISC STATISTICS:**

#### LARGEST WEB.COM TOUR PAYCHECK

\$121,500-2007 Albertsons Boise Open Pres'd by First Health/1

#### **WEB.COM TOUR CAREER SUMMARY**

Year	Events Played	Cuts Made	1st	2nd	3rd	Top 10	Top 25	Earnings	Money Rank
2012	7	2						4,263	211
2011	21	9		1		1	4	83,948	71
2010	25	17			1	4	11	181,083	33
2009	26	15				4	10	121,765	54
2007	27	22	1	1		9	16	366,244	4
2006	3	1						1,159	321
2005	24	17	1	2	3	9	12	325,806	5
2004	27	14				4	8	120,690	49
2003	3	1						1,920	299
2002	19	4						10,523	173
Total	182	102	2	4	4	31	61	1,217,401	11

Year	Events Played	Cuts Made	1st	2nd	3rd	Top 10	Top 25	FedExCup Pts	FedExCup Rank	Earnings	Money Rank
2012	2										_
2011	1										
2010	1	1								12,818	
2008	32	16					4	142	142	489,510	154
2007	1										
2006	27	6								65,494	227
2005	1										
2004	1										
2003	1	1								8,988	
2002	1										
2001	2										
Total	70	24					4			576,811	

### Phillip Mollica (MALL-ih-kuh)



**EXEMPT STATUS:** Fully Exempt: # Nearest 50 - 22nd Web.com

Tour qualifier at 2012 PGA TOUR Qualifying Tournament

**HEIGHT:** 5-11 **WEIGHT:** 155

BIRTHDATE: June 10, 1987

BIRTHPLACE: Anderson, South Carolina

RESIDENCE: Greenville, South Carolina

EDUCATION: Clemson University (Sports Management); Abilene

Christian University

TURNED PRO: 2010

JOINED TOUR: 2013

#### **WEB.COM TOUR BEST FINISHES:**

T49-2010 BMW Charity Pro-Am presented by SYN-

**NEX Corporation** 

#### **INTERNATIONAL VICTORIES:**

(1): 2011 El Jadida Classic.

#### 2012 HIGHLIGHTS:

Played in 21 events on the eGolf Professional Tour, making the cut in 10 of them. His best finish came at the NorthStone Open, where he T2.

#### **PLAYER STATISTICS:**

Driving Distance	316.0	(N/A)
Driving Accuracy Percentage	55.56%	(N/A)
Greens in Regulation Percentage	75.00%	(N/A)
Putting Average	1.667	(N/A)

#### **MISC STATISTICS:**

#### LARGEST WEB.COM TOUR PAYCHECK

**\$2,040**–2010 BMW Charity Pro-Am presented by SYNNEX Corporation/T49

#### **WEB.COM TOUR CAREER SUMMARY**

Year	Events Played	Cuts Made	1st	2nd	3rd	Top 10	Top 25	Earnings	Money Rank
2010	1	1						2,040	267
Total	2	1						2,040	

### Alan Morin



EXEMPT STATUS: Conditionally Exempt: 63rd qualifier from Quali- FAMILY: Single

fying Tournament, Money List 61-100

**HEIGHT:** 5-10 WEIGHT: 168

BIRTHDATE: June 8, 1969

BIRTHPLACE: San Diego, California RESIDENCE: Royal Palm Beach, Florida

SPECIAL INTERESTS: NASCAR, Indy Racing League

EDUCATION: Ferris State University (1992, Marketing and Profes-

sional Golf Management)

TURNED PRO: 1996 JOINED TOUR: 2010

#### **WEB.COM TOUR BEST FINISHES:**

T25-2010 BMW Charity Pro-Am presented by SYN-**NEX Corporation** 

#### 2012 HIGHLIGHTS:

Played in the Web.com Tour's Miccosukee Championship, where he missed the cut...Also played in the PGA Championship missing the cut there, as well.

#### **PERSONAL:**

Biggest thrill outside of golf is going to the Indianapolis 500...Favorite golf course played is Oakland Hills

CC, site of numerous major championships and the Ryder Cup. Would most like to play Pebble Beach GL. Never travels without comfortable T-shirts. Favorite college team is the Connecticut Huskies. Favorite professional team is the San Diego Chargers...Superstitions include only marking his ball with a 20-punt piece from Ireland. Other favorites include "Southpark," "The Thomas Crown Affair" and "Gladiator.".. Favorite entertainer is Dave Chappelle. Favorite book is Bob Rotella's Golf is Not a Game of Perfect. Favorite food is pizza and enjoys watching Tiger Woods...Lists Charleston, S.C., and Naples, Fla., as his favorite vacation destnations. Would round out his dream foursome with his dad, Kenny Perry and Payne Stewart. Most people wouldn't know that he didn't get his first cell phone

until 2009.

#### **PLAYER STATISTICS:**

Driving Distance	273.0	(N/A)
Driving Accuracy Percentage	67.86%	(N/A)
Greens in Regulation Percentage	61.11%	(N/A)
Putting Average	1.909	(N/A)

#### **MISC STATISTICS:**

#### LARGEST WEB.COM TOUR PAYCHECK

\$4,577-2010 BMW Charity Pro-Am presented by SYNNEX Corporation/T25

#### **WEB.COM TOUR CAREER SUMMARY**

Year	Events Played	Cuts Made	1st	2nd	3rd	Top 10	Top 25	Earnings	Money Rank
2012	1								
2011	1								
2010	10	5					1	13,532	162
2009	1								
2008	1	1						2,277	252
2007	1	1						2,013	299
2003	1								
1999	1	1						270	283
1998	1								
Total	18	8					1	18,091	

Year	Events Played	Cuts Made	1st	2nd	3rd	Top 10	Top 25	FedExCup Pts	FedExCup Rank	Earnings	Money Rank
2012	2										
2009	2										
2008	2	1								10,505	
2007	1	1								11,000	
2005	2										
2004	1										
2003	4	1								10,150	
2002	1										
1999	2										
1998	1										
Total	18	3								31,655	

### **Garth Mulroy**



EXEMPT STATUS: Conditionally Exempt: 175th on 2012 PGA FAMILY: Wife, Cris; Max, Ryan

TOUR Money List

HEIGHT: 6-1 WEIGHT: 200

BIRTHDATE: July 8, 1978

**BIRTHPLACE:** Durban, South Africa

RESIDENCE: Raleigh, North Carolina

#### OTHER VICTORIES:

(1): 2005 Big Stakes Match Play Championship [with David Ping].

#### 2012 HIGHLIGHTS:

Made eight cuts in 17 starts during the PGA TOUR'S Regular Season, with a best finish of T22 at the Greenbrier Classic...Made the cut in three of four starts on the Southern Africa Tour...Played in the European Tour's BMW Italian Open in mid-September and challenged for the title. Shot rounds of 66-67-66-67 but it wasn't enough, as he fell by two strokes to Gonzalo Fernandez-Castano at Royal Park in Turin

#### PERSONAL:

Web.com Tour Graduate (2009, 2011)

TURNED PRO: 2003

JOINED TOUR: 2007

SPECIAL INTERESTS: All sports, spending time with family

EDUCATION: North Carolina State University (Business)

Got his start in golf from caddying for his dad on Saturdays...Cites winning the Big Stakes Match Play Championship in 2005 as his greatest thrill in golf...Avid rugby fan, a sport he played on the Club U21 team while growing up in South Africa...His grandfather used to play competitively with World Golf Hall of Fame member Bobby Locke.

#### MISC STATISTICS:

LARGEST WEB.COM TOUR PAYCHECK \$112,500–2009 South Georgia Classic Pres'd by First State Bank and Trust Company/1

## INTERNATIONAL VICTORIES:

**WEB.COM TOUR VICTORIES (2):** 

Am presented by SYNNEX Corporation

(3): 2008 Vodacom Origins-Arabella [SAf], Coca-Cola Championship [SAf], 2011 Alfred Dunhill Championship.

2009 South Georgia Classic Pres'd by First State

Bank and Trust Company. 2011 BMW Charity Pro-

#### WEB.COM TOUR CAREER SUMMARY

Year	Events Played	Cuts Made	1st	2nd	3rd	Top 10	Top 25	Earnings	Money Rank
2011	19	10	1		1	2	8	201,732	21
2010	2	2					1	11,240	173
2009	23	18	1			5	10	263,126	14
2008	24	12			1	3	6	119,353	55
2007	30	21			1	5	9	167,972	35
2005	4	1						2,700	268
2004	1								
2003	1	1						1,395	328
Total	104	65	2		3	15	34	767,518	73

#### **PGA TOUR CAREER SUMMARY**

Year	Events Played	Cuts Made	1st	2nd	3rd	Top 10	Top 25	FedExCup Pts	FedExCup Rank	Earnings	Money Rank
2012	20	10					1	174	174	277,632	175
2011	4	1						999	999	20,800	
2010	19	6				1	1	178	178	287,118	181
2009	1	1									
Total	44	18				1	2			585,550	

#### **EUROPEAN TOUR 2012 SUMMARY**

Year	Events Played	Cuts Made	1st	Earnings	Money Rank
2012	11	9		350,923	77

#### **SUNSHINE TOUR 2012 SUMMARY**

Year	Events Played	Cuts Made	1st	Earnings	Money Rank	
2012	4	3		1,090,603	128	

### **Bill Murchison III**



**EXEMPT STATUS:** Conditionally Exempt: 56th qualifier from Quali-

fying Tournament, Money List 61-100

**HEIGHT:** 5-10 **WEIGHT:** 175

**BIRTHDATE:** March 29, 1984 **BIRTHPLACE:** Orlando, Florida

RESIDENCE: Canton, Georgia

FAMILY: Wife, Ashley

SPECIAL INTERESTS: Anything outdoors

TURNED PRO: 2007

JOINED TOUR: 2013

#### 2012 HIGHLIGHTS:

Advanced to the final stage of the PGA TOUR Qualifying Tournament for the first time and earned conditional status on the Web.com Tour after finishing T139...Played in the PGA Championship at the Ocean Course at Kiawah Island after qualifying through the PGA Professional National Championship...Made one start on the Web.com Tour, missing the cut at the Stadion Classic at UGA.

#### **PERSONAL:**

His father Bill Murchison Jr. played more than 65 times on the PGA TOUR and had 90 Web.com Tour appearances, including a victory in 1995 at the Tallahassee Open...Was home-schooled...Has his PGA Class A certification from the PGA Professional Golf Management program and serves as an assistant golf professional...Has seven sisters and two brothers...Favorite golf memory was riding in the golfrange picker at age 5...Is an Atlanta Braves, Atlanta

Falcons and Atlanta Hawks fan...Never travels without headphones...Twitter account is @Bill\_Murchison3.

#### **PLAYER STATISTICS:**

Driving Distance	295.3	(N/A)
Driving Accuracy Percentage	57.14%	(N/A)
Greens in Regulation Percentage	69.44%	(N/A)
Putting Average	1.800	(N/A)

#### **WEB.COM TOUR CAREER SUMMARY**

Year	Events Played	Cuts Made	1st	2nd	3rd	Top 10	Top 25	Earnings	Money Rank
2012	1								_
2011	1								
Total	2								

Year	Events Played	Cuts Made	1st	2nd	3rd	Top 10	Top 25	FedExCup Pts	FedExCup Rank	Earnings	Money Rank
2012	1										
Total	1										

### **Sean Murphy**



**EXEMPT STATUS:** Conditionally Exempt: Veteran Member

HEIGHT: 5-8 WEIGHT: 165

BIRTHDATE: August 17, 1965 BIRTHPLACE: Des Moines, Iowa RESIDENCE: Scottsdale, Arizona

FAMILY: Wife, Myrna

SPECIAL INTERESTS: Music, theater, working with handicapped

children, sports

**EDUCATION:** University of New Mexico

TURNED PRO: 1988

**Q-SCHOOL:** 1989, 1990, 1999, 2000

JOINED TOUR: 1992

### **WEB.COM TOUR VICTORIES (6):**

1992 Ben Hogan Louisiana Open. 1993 NIKE Central Georgia Open. 1993 NIKE Greater Greenville Classic. 1993 NIKE Utah Classic. 1993 NIKE Sonoma County Open. 1995 NIKE Philadelphia Classic

#### **PERSONAL:**

First-team all-state punter on high school football team; also played free safety and quarterback...Says playing in 1996 British Open was one of his greatest \$36,000–1995 NIKE Philadelphia Classic/1

experiences in golf.

#### **MISC STATISTICS:**

LARGEST WEB.COM TOUR PAYCHECK

#### **WEB.COM TOUR CAREER SUMMARY**

Year	Events Played	Cuts Made	1st	2nd	3rd	Top 10	Top 25	Earnings	Money Rank
2010	2								
2009	1								
2007	2								
2006	1								
2005	1								
2004	8	2						5,097	235
2003	14	7					4	33,972	109
2002	2	1						1,339	302
1999	2								
1998	27	18		3		6	10	130,030	12
1997	19	11				3	5	32,373	60
1996	2	2				1	1	10,980	119
1995	21	16	1	1		7	11	118,985	8
1994	2	1						648	248
1993	26	21	4			8	14	166,293	1
1992	27	12	1	1		2	6	54,283	22
1991	3	2		1		1	2	11,193	87
1990	1								
Total	161	93	6	6		28	53	565,192	136

Year	Events Played	Cuts Made	1st	2nd	3rd	Top 10	Top 25	FedExCup Pts	FedExCup Rank	Earnings	Money Rank
2006	1										
2005	3	1								21,120	
2004	2										
2003	3										
2002	2	1								8,284	
2001	27	8								51,744	212
2000	35	15				2	4			339,242	130
1999	29	15					3			185,299	159
1997	2	1					1			24,700	235
1996	26	15					1			86,394	173
1995	3	3					2			40,115	215
1994	31	14				1	2			97,597	156
1993	1										
1991	25	9								24,187	203
1990	23	6					1			19,705	211
Total	213	88				3	14			898,386	

### **Corey Nagy**



**EXEMPT STATUS:** Fully Exempt: Major Medical

HEIGHT: 6-4 WEIGHT: 197

BIRTHDATE: September 20, 1988 BIRTHPLACE: Charlotte, North Carolina RESIDENCE: Charlotte, North Carolina

FAMILY: Single

SPECIAL INTERESTS: Ping-pong, going to the beach, working out

EDUCATION: University of North Carolina-Charlotte (2010 Psychol-

ogy)

TURNED PRO: 2010

#### **WEB.COM TOUR BEST FINISHES:**

T22-2011 Chiquita Classic

#### 2012 HIGHLIGHTS:

Will play on a Major Medical Exemption in 2013...Made the cut in just one of nine Web.com Tour starts.

Woods and Rafael Nadal...Favorite gadget is his iPad and iPod...Favorite apps are Shazam and Pandora...Carries M&Ms and Goldfish crackers in his bag for snacks...Not many people know that he loves hip-hop music...Supports The First Tee of Charlotte.

#### **BEST 2012 WEB.COM TOUR FINISHES:**

T73-Panama Claro Championship.

#### **PERSONAL:**

Instructor is Scott Lefevre...Has two sisters Lauren and Lindsay...Never travels without his iPod. Always marks his ball with a 1988 quarter. Favorite Web sites are espn.com and charlotte49ers.com...Favorite pro teams are the Carolina Panthers, Charlotte Bobcats and the Golden State Warriors. Favorite movie is "Remember the Titans." Enjoys listening to Li'l Wayne, Usher and Jay-Z...Favorite food is Chick-Fil-A...Favorite athletes to watch are Kobe Bryant, Rory McIlroy, Tiger | \$5,324-2011 Chiquita Classic/T22

#### **PLAYER STATISTICS:**

Driving Distance	307.7	(N/A)
Driving Accuracy Percentage	56.10%	(N/A)
Greens in Regulation Percentage	67.28%	(N/A)
Putting Average	1.798	(N/A)

#### **MISC STATISTICS:**

LARGEST WEB.COM TOUR PAYCHECK

### **NATIONAL TEAMS:**

Palmer Cup (1), 2010.

#### **WEB.COM TOUR CAREER SUMMARY**

Year	Events Played	Cuts Made	1st	2nd	3rd	Top 10	Top 25	Earnings	Money Rank
2012	9	1						1,265	286
2011	3	1					1	5,324	212
2010	2								
Total	15	2					1	6,589	

### **Chris Nallen**



**EXEMPT STATUS:** Conditionally Exempt: Minor Medical

HEIGHT: 5-11 WEIGHT: 180

BIRTHDATE: April 9, 1982
BIRTHPLACE: Queens, New York
RESIDENCE: Tucson, Arizona

FAMILY: Single

SPECIAL INTERESTS: Hockey, New York Rangers, working out

**EDUCATION:** University of Arizona (2004, Economics)

TURNED PRO: 2004

JOINED TOUR: 2004

#### **WEB.COM TOUR VICTORIES (1):**

2004 Gila River Classic at Wild Horse Pass Resort

#### **BEST 2012 WEB.COM TOUR FINISHES:**

T27-Stadion Classic at UGA.

#### **NATIONAL TEAMS:**

Walker Cup (1), 2003, Palmer Cup (2), 2003, 2004

#### 2012 HIGHLIGHTS:

Made the cut in three out of eight Web.com Tour starts. His best finish came at the Stadion Classic at UGA, a T27h.

#### **PERSONAL:**

Lists his dad, who gave him his start in golf, as his hero. Is an avid New York Rangers fan, and lists watching them play at Madison Square Garden as his biggest thrill outside of golf. Is friends with former NHL player Matthew Barnaby...Biggest thrill in golf came in college when he recorded a 58 at Arizona National the week before the Wildcats hosted their home tournament, then went on to shoot 63-64-68 during the week. Favorite golf course played is Winged Foot. Would most like to play Augusta National...Never travels without his laptop...Favorite TV show was "The Sopranos" and favorite movie is "The Hangover."...Lists Will Smith as his favorite entertainer. His favorite book is Mind Gym...Favorite food is Chinese and Japanese. Favorite athlete to watch is Tiger Woods. Favorite cities to visit are New York and Greenville, S.C., and his top vacation spot is Hawaii...Would round out his dream foursome with his dad, Woods and Jack Nicklaus...Superstitions include having all his clubs in his bag in a certain order...Bucket list includes dropping the puck at a Rangers' game in Madison Square Garden...Has one sister, Tara.

### PLAYER STATISTICS:

Driving Distance	291.7	(N/A)
Driving Accuracy Percentage	62.01%	(N/A)
Greens in Regulation Percentage	57.26%	(N/A)
Putting Average	1.836	(N/A)

#### **MISC STATISTICS:**

#### LARGEST WEB.COM TOUR PAYCHECK

\$100,800–2007 Nationwide Children's Hospital Invitational/T2

#### **WEB.COM TOUR CAREER SUMMARY**

Year	Events Played	Cuts Made	1st	2nd	3rd	Top 10	Top 25	Earnings	Money Rank
2012	8	3						7,978	186
2011	25	12				3	5	85,686	69
2010	26	18		1	1	5	8	192,027	31
2009	27	6				1	2	34,185	127
2008	27	17				3	7	114,021	58
2007	29	16		1		2	5	157,832	38
2006	18	6				1	3	30,606	129
2005	24	10						25,527	136
2004	3	2	1			1	1	87,213	67
Total	187	90	1	2	1	16	31	735,072	83

Year	Events Played	Cuts Made	1st	2nd	3rd	Top 10	Top 25	FedExCup Pts	FedExCup Rank	Earnings	Money Rank
2006	1										
2005	1	1								10,547	
2004A	1										
2004	2	1								10,366	
Total	5	2								20,913	

### **James Nitties**



EXEMPT STATUS: Conditionally Exempt: Web.com Tour - Past FAMILY: Single

Champion / 2010, 2011 SPECIAL INTERESTS: Clubbing, movies, girls

**HEIGHT:** 6-1 **WEIGHT:** 180

**BIRTHPLACE:** October 23, 1982 **BIRTHPLACE:** Melbourne, Australia

**RESIDENCE:** Dallas, Texas

TURNED PRO: 2004
Q-SCHOOL: 2008
Web.com Tour Alumnus

JOINED TOUR: 2007

#### **WEB.COM TOUR VICTORIES (1):**

2011 Midwest Classic Presented by Time Warner

Cable

#### **BEST 2012 WEB.COM TOUR FINISHES:**

T10-Price Cutter Charity Championship Presented by Dr Pepper.

#### 2012 HIGHLIGHTS:

Made the cut in seven of 20 starts on Tour and had three top-25 finishes. Best stretch came in the summer when he finished T10 at the Price Cutter Charity Championship and then T11 the following week,

at the Midwest Classic...Was T15 at the Winn-Dixie Jacksonville Open.

#### PERSONAL:

An avid movie enthusiast, claims watching movies in his spare time helps him focus better on the course...Was featured on Golf Channel's "Big Break: Mesquite" series...Non-golf related jobs since high school include becoming an apprentice electrician...Lists Kingston Heath and Oakmont CC among his favorite golf courses played...Would most like to play Pebble Beach and Pinehurst...First car was a Ford Lazer...Favorite professional teams include Dallas Cowboys and the Miami Heat...Favorite TV show is "Seinfeld."...Favorite entertainer is Metallica...Favorite food is Italian...Favorite athletes to watch: Michael Jordan and Tiger

Woods...Favorite vacation spot is Las Vegas...Would round out his dream foursome with Megan Fox, Jessica Alba and Ed Norton...Not many people know he is half Croation and half Greek...Bucket list includes acting in a movie.

#### **PLAYER STATISTICS:**

Driving Distance	287.5	(100)
Driving Accuracy Percentage	54.92%	(133)
Greens in Regulation Percentage	61.59%	(137)
Putting Average	1.757	(15)

#### **MISC STATISTICS:**

#### LARGEST WEB.COM TOUR PAYCHECK

**\$99,000**–2011 Midwest Classic Presented by Time Warner Cable/1

#### **WEB.COM TOUR CAREER SUMMARY**

Year	Events Played	Cuts Made	1st	2nd	3rd	Top 10	Top 25	Earnings	Money Rank
2012	20	7				1	3	48,984	107
2011	23	14	1			2	6	174,850	26
2010	1	1						3,045	243
2008	2	1						2,177	
2007	8	3				1	1	29,686	135
2006	3	2						4,254	227
2005	6	3				1	2	25,778	135
Total	64	32	1			5	12	292,526	308

#### **PGA TOUR CAREER SUMMARY**

Year	Events Played	Cuts Made	1st	2nd	3rd	Top 10	Top 25	FedExCup Pts	FedExCup Rank	Earnings	Money Rank
2010	30	15			1	1	4	134	134	525,034	155
2009	27	15				2	7	94	94	931,532	96
Total	57	30			1	3	11			1,456,566	

## AUSTRALIAN TOUR 2012 SUMMARY

Year	Played	Made	1st	Earnings	Money Rank
2012	3	2		27,773	62

### Matias O'Curry (muh-TEE-us)



**EXEMPT STATUS:** Conditionally Exempt: PGA TOUR Lati- BIRTHPLACE: Buenos Aires, Argentina

noamérica, Nos. 2-5 Money List RESIDENCE: Buenos Aires, Argentina

HEIGHT: 6-2

FAMILY: Wife, Carolina
WEIGHT: 200

TURNED PRO: 2008

BIRTHDATE: September 27, 1982

JOINED TOUR: 2013

#### 2012 HIGHLIGHTS:

Finished the PGA TOUR Latinoamérica season ranked fourth on the order of merit to join the five who earned status to play on the 2013 Web.com Tour. Collected a win, five top-10s and eight top-25s while missing only two cuts in 11 starts. Won the 65th Arturo Calle Colombian Open at the El Rincón de Cajicá Club in Bogota, Colombia in late September. Shot 71-69-68-71 for a total of 279 and earned \$22,500. His eight-stroke margin of victory in Bogota was the largest of the season...At the 59th

Brazil Open presented by Credit Suisse Hedging-Griffo, he shot a 9-under-par 62 in the final round to set the Sao Fernando GC's new course record and finish the tournament solo third. That final round of eight birdies, one eagle and one bogey was the Tour's low 18 for the season...Shot under-par scores on each of his first 20 rounds on Tour. Earned his PGA TOUR Latinoamérica card by finishing fifth at the PGA TOUR Latinoamérica's Qualifying Tournament at Hurlingham Club in Buenos Aires, Argentina in June.

#### PERSONAL:

After earning his law degree at the Universidad Católica Argentina in 2007, he opted to become a professional player in January of 2008. Married Carolina Dantiacq in 2011. Loves to join friends for Argentine-style barbecues...Likes to play poker and calls himself a huge fan of River Plate of the Argentine soccer league...Started playing golf at age 5.

## Joe Ogilvie (OH-gil-vee)



EXEMPT STATUS: Conditionally Exempt: 197th on 2012 PGA FAMILY: Wife, Colleen; Lauren, Kaitlin, Patrick

**TOUR Money List** 

**HEIGHT:** 5-10 WEIGHT: 165

BIRTHDATE: 1974

BIRTHPLACE: Lancaster, Ohio

RESIDENCE: Austin, Texas

SPECIAL INTERESTS: Travel, financial markets, politics

EDUCATION: Duke University (1996, Economics)

TURNED PRO: 1996 Q-SCHOOL: 1999, 2009

Web.com Tour Graduate (1998, 2003)

JOINED TOUR: 1998

#### **WEB.COM TOUR VICTORIES (4):**

1998 NIKE Monterrey Open. 1998 NIKE Greensboro Open. 2003 Jacob's Creek Open. 2003 The Reese's Cup Classic

#### 2012 HIGHLIGHTS:

On the PGA TOUR, finished No. 194 in the FedEx-Cup standings to missed the FedExCup Playoffs for

the first time...Best finish of the Regular Season was a T19 at the Sony Open in Hawaii in his first start of the year...Withdrew prior to the second round of the Travelers Championship with a herniated disc in his back. Due to that injury, will have 11 events in the 2013 season to earn \$495,134, which coupled with 2012 earnings of \$152,376 would equal No. 125 from the 2012 money list...Did not make a start on the Web.com Tour in 2012.

#### PERSONAL:

Lists Warren Buffet and Bill Gates as heroes. Started investment advisory firm, Ogilvie Capital, in 2007.

#### **MISC STATISTICS:**

LARGEST WEB.COM TOUR PAYCHECK \$115,007-2003 Jacob's Creek Open/1

#### **WEB.COM TOUR CAREER SUMMARY**

Year	Events Played	Cuts Made	1st	2nd	3rd	Top 10	Top 25	Earnings	Money Rank
2003	23	21	2	1		7	16	392,337	2
2002	5	3					1	12,690	161
1999	1	1						850	234
1998	30	19	2		1	7	10	157,812	3
Total	59	44	4	1	1	14	27	563,689	137

Year	Events Played	Cuts Made	1st	2nd	3rd	Top 10	Top 25	FedExCup Pts	FedExCup Rank	Earnings	Money Rank
2012	17	7					1	194	194	152,376	197
2011	24	13			1	1	3	120	120	726,866	116
2010	32	17				1	4	112	112	641,797	143
2009	29	15				1	4	121	121	613,700	132
2008	29	22				4	7	129	129	1,035,831	102
2007	31	19	1			2	7	82	82	1,339,153	69
2006	29	18			1	3	9			1,073,111	86
2005	30	21		2		5	10			1,819,547	37
2004	32	20		1	1	4	9			1,443,363	49
2003	1										
2002	20	5					1			47,696	216
2001	34	20					4			343,189	139
2000	30	17				3	7			519,740	92
1999	31	14				2	5			287,346	137
1998	1										
1996	1										
Total	375	208	1	3	3	26	71			10,043,715	129

### Rob Oppenheim (OPP-un-hime)



**EXEMPT STATUS:** Fully Exempt: Top Finisher from Prior Year

Money List (26-60)

**HEIGHT:** 5-10

WEIGHT: 165

BIRTHDATE: January 12, 1980

BIRTHPLACE: Salem, Massachusetts

RESIDENCE: Orlando, Florida

FAMILY: Wife, Lacey; Zoey (10/15/12) SPECIAL INTERESTS: Movies, running

EDUCATION: Rollins College (2002, Economics)

TURNED PRO: 2002 JOINED TOUR: 2010

#### **WEB.COM TOUR BEST FINISHES:**

T4-2012 Chile Classic Presented by Pacific Rubiales

#### **BEST 2012 WEB.COM TOUR FINISHES:**

T4-Chile Classic Presented by Pacific Rubiales.

#### **OTHER VICTORIES:**

(4): 2004 New Hampshire Open. 2008 Bangor Open. 2009 Massachusetts Open, New Hampshire Open.

#### 2012 HIGHLIGHTS:

Made the cut in 14 of 26 starts and had seven top-25 finishes and ended the year No. 2 in Putting Average...Was T4 at the inaugural Chile Classic. Was moving into contention Sunday but stumbled with a double bogey at the par-5 14th hole. Wound up six strokes back of winner Paul Haley...Continued stellar play with a T5 finish two weeks later at the Chitimacha Louisiana Open, where he was tied for

third, tied for fourth and tied for third after each of the first three rounds. Hopes were dashed Sunday, with consecutive bogeys at Nos. 13, 14 and 15, the three toughest holes on the golf course. Rallied with birdies on closing two holes to join four others at 15-under par, nine shots back of winner Casey Wittenberg...Added another T5 effort three weeks later at the weather-plagued TPC Stonebrae Championship...Posted a career-best 10-under 61 in the second round of the Cox Classic, where he wound up T9...Ended the year with a T28 at the Web.com Tour Championship, where he became the fourth player in Tour history to make a hole-in-one on a par-4. Historic ace came at the 330-yard, 14th hole in the final round at TPC Craig Ranch. Used a driver to register the first double eagle of his career. Finished the day with a 3-under 68.

#### **PERSONAL:**

Lists Tom Garner as his instructor. Biggest thrill in golf was helping Rollins College win the 2002 national championship. Favorite course to play is Pebble Beach GL and hopes to one day play Augusta National...Never travels without his iPod. Favorite college team is Boston College. Favorite professional team is the New England Patriots. Superstitions include a lucky ball marker...His favorite TV show is "Entourage" and his favorite movie is "Rudy." Favorite band U2...Enjoys eating pizza and watching Tom Brady play quarterback...His favorite cities to visit are Las Vegas and Montreal. Favorite vacation spot is Pebble Beach near Monterey, Calif...Dream foursome would include his father, brother and grandfather. He says he was better at baseball than golf growing up...Items on his bucket list include traveling around the world...His charity work involves the Boys & Girls Club of America and the Dana Farber Cancer Institute Jimmy Fund.

#### **PLAYER STATISTICS:**

Driving Distance	281.9	(123)
Driving Accuracy Percentage	61.78%	(99)
Greens in Regulation Percentage	67.57%	(77)
Putting Average	1.740	(2)

#### **MISC STATISTICS:**

#### LARGEST WEB.COM TOUR PAYCHECK

\$24,800-2012 Chile Classic Presented by Pacific Rubiales/T4

#### **WEB.COM TOUR CAREER SUMMARY**

Year	Events Played	Cuts Made	1st	2nd	3rd	Top 10	Top 25	Earnings	Money Rank
2012	26	14				4	7	132,065	42
2011	26	16				3	11	129,594	44
2010	28	15				2	11	149,165	43
2009	1								
2007	1								
Total	83	46				9	29	413,135	215

Year	Events Played	Cuts Made	1st	2nd	3rd	Top 10	Top 25	FedExCup Pts	FedExCup Rank	Earnings	Money Rank
2006	2	1								19,500	
Total	2	1								19,500	

### **Brenden Pappas**



**EXEMPT STATUS:** Conditionally Exempt: 12th qualifier from Quali-

fying Tournament, Money List 61-100

HEIGHT: 6-3 WEIGHT: 220

BIRTHDATE: May 7, 1970

BIRTHPLACE: Phalaborwa, South Africa

RESIDENCE: McKinney, Texas

FAMILY: Wife: Berdene; Troy Jonathan and Alexander James

(7/22/05)

SPECIAL INTERESTS: Fishing, reading

EDUCATION: University of Arkansas (1993, Retail Marketing)

TURNED PRO: 1993

**Q-SCHOOL:** 2002, 2009

Nationwide Tour Graduate (2001, 2007)

JOINED TOUR: 2001

#### **WEB.COM TOUR VICTORIES (1):**

2006 The Rex Hospital Open

#### **BEST 2012 WEB.COM TOUR FINISHES:**

T36-Chitimacha Louisiana Open.

#### 2012 HIGHLIGHTS:

Made 20 starts on Tour but managed to advance to the weekend only five times and did not have a top-25 finish. Struggled with back problems during the season and was forced to withdraw from tournaments on five occasions.

#### PERSONAL:

Lists Mark McCann is his instructor. Favorite course he's played is Hans Merensky in South Africa, looks forward to playing St. Andrews. Favorite entertainer is Nat King Cole. Favorite food is his wife's bolognese. Favorite athletes to watch are NFL running backs Felix Jones and Darren McFadden. Favorite city to visit is Paris. Dream foursome would include his dad, mom and Sam Snead. Bucket list includes seeing the Masai Mara (a large park reserve in south-western Kenya). Charity work includes the Scott Russin Memorial, The First Tee and the American Junior Golf Association...His other two brothers, Sean and Craigen, are also golf professionals. Gave \$3,000 loan to fellow TOUR player Chris Couch in

2003 so he could keep playing on the Web.com Tour. Couch went on to win twice and finish fourth on the money list.

#### **PLAYER STATISTICS:**

Driving Distance	294.3	(63)
Driving Accuracy Percentage	49.07%	(142)
Greens in Regulation Percentage	64.44%	(118)
Putting Average	1.810	(112)

#### MISC STATISTICS:

LARGEST WEB.COM TOUR PAYCHECK \$108,000–2011 Pacific Rubiales Bogota Open Presented by Samsung/1

#### WEB.COM TOUR CAREER SUMMARY

Year	Events Played	Cuts Made	1st	2nd	3rd	Top 10	Top 25	Earnings	Money Rank
2012	20	5						9,789	179
2011	16	8				1	3	137,918	41
2010	3	2					2	17,238	156
2009	27	14					3	60,250	95
2008	1								
2007	27	20				6	14	212,452	22
2006	25	14	1	1		4	7	193,745	24
2005	6	4						5,747	210
2002	3	2					2	15,975	150
2001	26	11		2	1	6	7	188,152	10
2000	6	2					1	7,306	187
Total	160	82	1	3	1	17	39	848,571	57

Year	Events Played	Cuts Made	1st	2nd	3rd	Top 10	Top 25	FedExCup Pts	FedExCup Rank	Earnings	Money Rank
2010	24	9						201	201	133,584	197
2008	24	9				1	4	179	179	384,072	168
2005	15	10					3			279,340	178
2004	34	21					6			524,905	137
2003	33	19		1	1	5	8			1,307,809	51
2002	25	6								83,519	206
Total	155	74		1	1	6	21			2,713,230	

### Scott Parel (puh-REL)



EXEMPT STATUS: Fully Exempt: Top Finisher from Prior Year FAMILY: Wife, Mary; Kayla (10/24/91), Cory (11/27/95)

Money List (26-60)

HEIGHT: 5-5 WEIGHT: 160

**BIRTHDATE:** May 15, 1965 BIRTHPLACE: Pontiac, Michigan RESIDENCE: Augusta, Georgia

SPECIAL INTERESTS: Playing with his kids, all sports, Georgia ath-

**EDUCATION:** University of Georgia (1986, Computer Science)

**TURNED PRO: 1996** JOINED TOUR: 2003

#### **WEB.COM TOUR BEST FINISHES:**

2-2012 The Rex Hospital Open

#### **BEST 2012 WEB.COM TOUR FINISHES:**

P2-The Rex Hospital Open.

#### 2012 HIGHLIGHTS:

Made the cut in 20 of 26 starts and wound up No. 35 on the final money list, thanks to six top-25 finishes. His 20 made cuts led the Tour...Finished runner-up to James Hahn at The Rex Hospital Open, where he lost a playoff on the second extra hole. Fired a 3-under 68 in the final round at TPC Wakefield Plantation to finish at 13-under 271, tied with Hahn. Missed a 15-foot birdie putt on the first extra hole that

would have given him the victory. Missed a slick, 18foot birdie putt on the second extra hole where Hahn tapped in for birdie from a foot away. Runner-up finish was his career best in 144 total starts and his first top-10 on Tour since a solo fourth at the 2008 South Georgia Classic. Ended the week second in Fairways Hit and T7 in Greens in Regulation.

#### **PERSONAL:**

Worked as a computer programmer and database administrator for 10 years following college. His father introduced him to the game...Never travels without his laptop...Favorite Web sites are espn.com, facebook.com and youtube.com...Favorite pro teams are the Atlanta Braves and Detroit Red Wings...Top movies are "Braveheart," "Gladiator" and "The Shawshank Redemption."...Enjoys listening to Fleetwood Mac and Elton John. Favorite

book is Golf is Not a Game of Perfect. Enjoys visiting Atlanta and vacationing in Hilton Head Island. Twitter account is @parelgolf...Carries cheese crackers in his golf bag for a snack...Is superstitions about carrying his Bull Dawg headcovers. Bucket list includes taking his wife to Ireland. Supports Catholic charities.

#### **PLAYER STATISTICS:**

Driving Distance	294.0	(65)
Driving Accuracy Percentage	69.75%	(21)
Greens in Regulation Percentage	70.18%	(30)
Putting Average	1.816	(118)

#### **MISC STATISTICS:**

LARGEST WEB.COM TOUR PAYCHECK \$59,400-2012 The Rex Hospital Open/2

#### **WEB.COM TOUR CAREER SUMMARY**

Year	Events Played	Cuts Made	1st	2nd	3rd	Top 10	Top 25	Earnings	Money Rank
2012	26	20		1		1	6	147,301	35
2011	4								
2010	6	5					2	21,927	140
2009	16	6					3	38,232	122
2008	26	15				2	4	86,484	81
2007	23	13				3	4	87,425	68
2006	21	10				2	4	53,521	97
2005	13	2				1	2	22,554	143
2004	2	1						1,674	317
2003	18	2						3,344	259
2002	1	1						1,360	299
2000	2								
1999	1								
1998	1								
Total	161	76		1		9	25	466,581	187

Year	Events Played	Cuts Made	1st	2nd	3rd	Top 10	Top 25	FedExCup Pts	FedExCup Rank	Earnings	Money Rank
2008	1										
2007	1										
2006	1	1								11,660	
2005	1										
2002	1										
Total	5	1								11,660	

### Chris Parra (PAR-uh)



**EXEMPT STATUS:** Conditionally Exempt: 60th qualifier from Quali-

fying Tournament, Money List 61-100

**HEIGHT:** 5-10 **WEIGHT:** 155

**BIRTHDATE:** March 5, 1976 **BIRTHPLACE:** Dallas, Texas

RESIDENCE: Dallas, Texas

**FAMILY:** Wife, Anne; Ellie Taliaferro (10/4/04) **SPECIAL INTERESTS:** Cars, racing, watches **EDUCATION:** Southern Methodist University

TURNED PRO: 2000

#### **WEB.COM TOUR BEST FINISHES:**

T7-2010 Fort Smith Classic

#### 2012 HIGHLIGHTS:

Played on the Golfweek National Pro Tour.

#### PERSONAL:

Were he not a professional golfer, he says he would be driving race cars or making movies...Uses a head's up silver dime to mark his ball...Twitter account is @ChrisParra...Always has nutrition bars in his golf bag...Not many people know he has five tattors

### **PLAYER STATISTICS:**

Driving Distance	279.5	(N/A)
Driving Accuracy Percentage	92.86%	(N/A)
Greens in Regulation Percentage	66.67%	(N/A)
Putting Average	2.042	(N/A)

#### **MISC STATISTICS:**

**LARGEST WEB.COM TOUR PAYCHECK \$14,744**–2010 Fort Smith Classic/T7

#### **WEB.COM TOUR CAREER SUMMARY**

Year	Events Played	Cuts Made	1st	2nd	3rd	Top 10	Top 25	Earnings	Money Rank
2011	1								
2010	6	2				1	2	23,459	136
2008	19	4					1	22,357	141
2007	1	1						2,269	292
2006	2	1					1	4,418	225
2005	1								
2003	1								
2001	1								
2000	1	1						1,140	295
Total	33	9				1	4	53,642	762

Year	Events Played	Cuts Made	1st	2nd	3rd	Top 10	Top 25	FedExCup Pts	FedExCup Rank	Earnings	Money Rank
2006	1	1								12,152	
Total	1	1								12,152	

### **Bhavik Patel**



**EXEMPT STATUS:** Fully Exempt: # Nearest 50 - 17th Web.com Tour

qualifier at 2012 PGA TOUR Qualifying Tournament

HEIGHT: 5-8

WEIGHT: 163

**BIRTHDATE:** October 24, 1990 **BIRTHPLACE:** Bakersfield, California

RESIDENCE: Bakersfield, California

FAMILY: Single

**EDUCATION:** Fresno State University

TURNED PRO: 2012

JOINED TOUR: 2013

#### 2012 HIGHLIGHTS:

Missed the cut in his first career start on the Web.com Tour. Posted scores of 75-73 at the TPC Stonebrae Championship while competing as an amateur. Gained a spot in the tournament through the Monday qualifier.

#### PERSONAL:

Follows the Los Angeles Lakers, Oakland Raiders and San Francisco Giants...On the collegiate level, is a fan of the Oregon Ducks...Would include Sergio Garcia, David Feherty and Kobe Bryant in his dream foursome...Favorite app is ESPN.

#### **PLAYER STATISTICS:**

Driving Distance	302.3	(N/A)
Driving Accuracy Percentage	50.00%	(N/A)
Greens in Regulation Percentage	58.33%	(N/A)
Putting Average	2.000	(N/A)

#### **WEB.COM TOUR CAREER SUMMARY**

Year	Events Played	Cuts Made	1st	2nd	3rd	Top 10	Top 25	Earnings	Money Rank
2012A	1								
Total	2								

### **Carl Paulson**



**EXEMPT STATUS:** Conditionally Exempt: Veteran Member

**HEIGHT:** 5-9 **WEIGHT:** 180

**BIRTHDATE:** December 29, 1970 **BIRTHPLACE:** Quantico, Virginia **RESIDENCE:** Orlando, Florida

FAMILY: Wife, Heather; Ned Maxwell (2/10/98), Robert Henry

(6/7/01), Anastasia Wynn (8/10/04)

SPECIAL INTERESTS: Family, USC sports, fishing

EDUCATION: University of South Carolina (1994, Marketing)

TURNED PRO: 1994

**Q-SCHOOL:** 1994, 1995, 2004 Web.com Tour Graduate (1999)

JOINED TOUR: 1999

#### **WEB.COM TOUR VICTORIES (2):**

1999 NIKE Utah Classic. 1999 NIKE Boise Open

#### **BEST 2012 WEB.COM TOUR FINISHES:**

77-Panama Claro Championship.

#### 2012 HIGHLIGHTS:

Was T4 at the Chitimacha Louisiana Open, finishing at 10-under 274, three shots back of winner Brett Wetterich. Fired rounds of 66-72 to make his first cut since the 2005 B.C. Open on the PGA TOUR. Suffered back problems the following week and missed the better part of five seasons (2006-10) as a result of herniated discs. Finish was his best since a T5 at the 2002 Greater Greensboro Chrysler Classic. Started the tournament birdie-birdie-eagle (hole-inone).

#### **PLAYER STATISTICS:**

Driving Distance	281.5	(N/A)
Driving Accuracy Percentage	52.29%	(N/A)
Greens in Regulation Percentage	61.11%	(N/A)
Putting Average	1.843	(N/A)

#### **MISC STATISTICS:**

LARGEST WEB.COM TOUR PAYCHECK \$67,500-1999 NIKE Utah Classic/1

#### **WEB.COM TOUR CAREER SUMMARY**

Year	Events Played	Cuts Made	1st	2nd	3rd	Top 10	Top 25	Earnings	Money Rank
2012	8	1						1,183	287
2011	7	2				1	1	29,360	123
2010	3								
2005	1								
2004	12	6						11,983	179
1999	28	19	2	1	1	8	13	223,051	1
1998	30	20		1		4	9	69,628	40
1997	29	18		2		4	12	88,836	22
1996	3	2		1		2	2	24,550	76
1995	6	2					2	5,750	151
Total	127	70	2	5	1	19	39	454,341	192

Year	Events Played	Cuts Made	1st	2nd	3rd	Top 10	Top 25	FedExCup Pts	FedExCup Rank	Earnings	Money Rank
2012	2	2								16,943	249
2011	11	3						246	246	29,922	236
2005	13	6					2			198,214	195
2004	13	2					1			70,088	224
2003	32	18					3			365,177	147
2002	28	14				2	4			568,924	117
2001	31	16			1	2	4			508,208	99
2000	33	19		1		4	7			741,995	64
1999	1										
1996	30	14					4			116,071	155
1995	21	10				1	2			64,501	183
Total	215	104		1	1	9	27			2,680,044	316

### John Peterson



**EXEMPT STATUS:** Conditionally Exempt: 2012 PGA TOUR Money

List (151-200), Non-Member

**HEIGHT:** 5-11 **WEIGHT:** 165

BIRTHDATE: April 18, 1989

BIRTHPLACE: Fort Worth, Texas

RESIDENCE: Baton Rouge, Louisiana

FAMILY: Single

**EDUCATION:** Louisiana State University

TURNED PRO: 2011

#### **WEB.COM TOUR BEST FINISHES:**

T2-2011 Nationwide Children's Hospital Invitational

#### 2012 HIGHLIGHTS:

Received several sponsor exemptions during the year and wound up making nine starts on the PGA TOUR and six cuts. Had only one top-25 finish...Qualifiied for the U.S. Open at The Olympic

Club through sectional qualifying. Posted opening scores of 71-70 and was tied for fourth and only two strokes off the lead. Paired with fellow LSU alum David Toms for the third round when he aced the par-3, 13th hole. Final-day 70 put him at 3-over par and T4, just two shots back of winner Webb Simpson. Finish earned him an exemption to the 2013 Masters Tournament and 2013 U.S. Open. Earned enough money to finish approximately No. 172 on the money list, which gained him conditional status on the Web.com Tour for 2013, as well.

#### PERSONAL:

His mother, Jan, is a graduate of LSU and two of his siblings also attended LSU.

#### **MISC STATISTICS:**

**LARGEST WEB.COM TOUR PAYCHECK \$4,520**–2011 Children's Hospital Classic/T23

#### **WEB.COM TOUR CAREER SUMMARY**

Year	Events Played	Cuts Made	1st	2nd	3rd	Top 10	Top 25	Earnings	Money Rank
2011A	1	1		1		1	1		_
2011	1	1					1	4,520	220
Total	3	3		1		1	2	8,273	

#### **PGA TOUR CAREER SUMMARY**

Year	Events Played	Cuts Made	1st	2nd	3rd	Top 10	Top 25	FedExCup Pts	FedExCup Rank	Earnings	Money Rank
2012	9	6				1	1			327,091	
Total	9	6				1	1			327,091	

#### **SUNSHINE TOUR 2012 SUMMARY**

Year	Events Played	 1st	Earnings	Money Rank
2012	1			

### Philip Pettitt Jr.



EXEMPT STATUS: Fully Exempt: Top Finisher from Prior Year FAMILY: Single

Money List (26-60)

HEIGHT: 6-0 WEIGHT: 170

BIRTHDATE: April 19, 1985

BIRTHPLACE: Richmond, Virginia RESIDENCE: Murfreesboro, Tennessee

SPECIAL INTERESTS: Outdoors, being with friends, spending time

with seven nieces and nephews

**EDUCATION:** University of Tennessee (2008, Business)

TURNED PRO: 2008 JOINED TOUR: 2012

#### **WEB.COM TOUR BEST FINISHES:**

T3-2012 Neediest Kids Championship

#### **BEST 2012 WEB.COM TOUR FINISHES:**

T3-Neediest Kids Championship.

#### 2012 HIGHLIGHTS:

Made the cut in 16 of 26 starts during his rookie season and had seven top-25 finishes...At the Soboba Golf Classic, picked up his first top-10 of the season, thanks to a final-round 65 that led to a T9 in California...Added a second top-10 in June, at the Mexico Open. Had weekend rounds of 67-68 in Leon to T4,

his best Tour performance at the time...Closed the year by making the cut in 10 of his last 12 starts, including a T3 at the Neediest Kids Championship near Washington, D.C. Opened with a 4-under 66 and finished at 6-under par, two shots back of winner David Lingmerth.

#### **PERSONAL:**

Never travels without a sleep machine (noise maker)...Pro teams are the Dallas Cowboys, Atlanta Braves and Nashville Predators...Watches "Entourage." His favorite movies are "Anchorman," "Stepbrothers" and all other Will Ferrell movies. Favorite book is the Bible. Listens to Garth Brooks and Jason Aldean. Enjoys watch-

ing Peyton Manning...Favorite vacation spot is anywhere with sand and water... Twitter account is @philippettitt...Favorite gadgets are his GPS and his iPod...Dream playing partners would be his grandpa, father and himself.

#### **PLAYER STATISTICS:**

Driving Distance	293.6	(67)
Driving Accuracy Percentage	69.24%	(26)
Greens in Regulation Percentage	70.68%	(21)
Putting Average	1.800	(90)

#### MISC STATISTICS:

LARGEST WEB.COM TOUR PAYCHECK \$34,800-2012 Neediest Kids Championship/T3

#### **WEB.COM TOUR CAREER SUMMARY**

Year	Events Played	Cuts Made	1st	2nd	3rd	Top 10	Top 25	Earnings	Money Rank
2012	26	16			1	3	7	135,745	41
2011	1								
2010	2								
2008	2	1						1,488	301
Total	32	17			1	3	7	137,233	526

Year	Events Played	Cuts Made	1st	2nd	3rd	Top 10	Top 25	FedExCup Pts	FedExCup Rank	Earnings	Money Rank
2007A	1										
Total	1										

### **Martin Piller**



EXEMPT STATUS: Conditionally Exempt: Web.com Tour - Past SPECIAL INTERESTS: Bible study, Fellowship of Christian Athletes,

Champion / 2010, 2011

College Golf Fellowship, whitewater rafting, cooking, producing

videos, travel, animals

HEIGHT: 5-9 WEIGHT: 160

BIRTHDATE: November 14, 1985 BIRTHPLACE: Dallas, Texas

RESIDENCE: Dallas, Texas

FAMILY: Wife, Gerina

EDUCATION: Texas A&M University (2008, Agricultural Develop-

TURNED PRO: 2008

Web.com Tour Graduate (2010)

JOINED TOUR: 2009

### **WEB.COM TOUR VICTORIES (2):**

2010 Stadion Classic at UGA. 2010 Cox Classic Presented by Lexus of Omaha

Open to follow wife, Gerina, at an LPGA major, the Wegman's LPGA Championship, where she had her career-best finish (T6).

camp counselor for Fellowship of Christian Athletes camps, Texas A&M golf camp and hockey camp for Hockey Ministries International. Interested in Christian ministry and enrolling in seminary some day...Favorite TV show is "The Office" and favorite

movie is "Rudy."

### **BEST 2012 WEB.COM TOUR FINISHES:**

T21-Stadion Classic at UGA. T21-United Leasing

Championship at Victoria National Golf Club.

#### 2012 HIGHLIGHTS:

Made the cut in seven of 20 starts on Tour and had a pair of T21 finishes to hightlight his season...Was tied for second place, two shots back, after the first and third rounds of the United Leasing Championship. Final-round 76 dropped into a T21 at Victoria National GC. Opted to skip the Mexico

#### PERSONAL:

Grew up in Duncanville, Texas, a Dallas suburb that has the No. 1-ranked high school basketball team in the U.S...Wife, Gerina, is a member of the LPGA...Played baseball, soccer and ice hockey as a youngster. His greatest thrill was the day he signed to play golf at Texas A&M, where his freshman-year roommate was fellow Web.com Tour player Robert Gates...Joined his brother spending their summer days playing golf at Thorntree CC. His brother was his roommate, along with two cats named Walker and Ranger...Hopes to have a golden retriever some day. His mother is a television producer... Was a

#### **PLAYER STATISTICS:**

Driving Distance	293.3	(72)
Driving Accuracy Percentage	62.52%	(93)
Greens in Regulation Percentage	64.02%	(123)
Putting Average	1.853	(139)

#### **MISC STATISTICS:**

#### LARGEST WEB.COM TOUR PAYCHECK

\$130,500-2010 Cox Classic Presented by Lexus of Omaha/1

#### **WEB.COM TOUR CAREER SUMMARY**

Year	Events Played	Cuts Made	1st	2nd	3rd	Top 10	Top 25	Earnings	Money Rank
2012	20	7					2	24,043	148
2011	1								
2010	24	15	2			5	7	331,927	8
2009	26	18		1		3	6	157,153	35
Total	72	40	2	1		8	15	513,122	167

Year	Events Played	Cuts Made	1st	2nd	3rd	Top 10	Top 25	FedExCup Pts	FedExCup Rank	Earnings	Money Rank
2011	23	7					1	193	193	140,958	204
2009	1	1								22,570	
Total	24	8					1			163,528	

### **Scott Pinckney**



**EXEMPT STATUS:** Conditionally Exempt: 67th qualifier from Quali-

fying Tournament, Money List 61-100

HEIGHT: 6-0

BIRTHDATE: March 13, 1989

**BIRTHPLACE:** Provo, Utah **RESIDENCE:** Scottsdale, Arizona

FAMILY: Single

SPECIAL INTERESTS: Working out, fitness

EDUCATION: Arizona State University (2011, Bachelor of Science)

TURNED PRO: 2011

JOINED TOUR: 2013

#### 2012 HIGHLIGHTS:

Split time between the European Challenge Tour and the European Tour. His best finish on the Challenge Tour came at the Kazakhstan Open, where rounds of 65-68 on the weekend helped him finish

#### PERSONAL:

Is a friend of Rory McIlroy. The two met as 9-year olds during the Doral Junior Public Links. Four years later McIlroy stayed with his family in Utah for three

months while playing in junior events in the U.S. He finished second to McIlroy at the Doral Junior Public Links...Favorite pro team is the Los Angeles Lakers...Twitter account is @pinckneyscott...Considers his grandma Jen his lucky charm.

#### **PGA TOUR CAREER SUMMARY**

Year	Events Played	Cuts Made	1st	2nd	3rd	Top 10	Top 25	FedExCup Pts	FedExCup Rank	Earnings	Money Rank
2012	1										
2011A	1										
Total	2										

#### **EUROPEAN TOUR 2012 SUMMARY**

Year	Events Played	Cuts Made	1st	Earnings	Money Rank
2012	7	2		33,489	233

#### **SUNSHINE TOUR 2012 SUMMARY**

Year	Events Played	Cuts Made	1st	Earnings	Money Rank
2012	2	2		58,395	87

### **Stephen Poole**



**HEIGHT:** 5-9 **WEIGHT:** 170

BIRTHDATE: May 1, 1983

BIRTHPLACE: Spartanburg, South Carolina TURNED PRO: 2006
RESIDENCE: Aiken, South Carolina JOINED TOUR: 2010

#### **WEB.COM TOUR BEST FINISHES:**

T17-2010 Preferred Health Systems Wichita Open

#### 2012 HIGHLIGHTS:

Finished T114 at the PGA TOUR Qualifying Tournament to earn conditional status on the Web.com Tour for 2013...Played in 18 events on the eGolf Tour, making 10 cuts. Best effort on the eGolf Tour was a T4 at the Grand Harbor Open. Shot 63 in the opening round at Patriot GC.

#### PERSONAL:

Biggest thrill in golf was playing in the 2008 Wyndham Championship...Never travels without his Chapstick. First car was a 1987 Ford Bronco. Now drives a GMC Yukon...Favorite college team is the Clemson Tigers...Other favorites include chicken casserole, Brett Favre and Maui, Hawaii...Dream foursome would include his father, Jack Nicklaus and Ben Hogan...Twitter account is @stephenpoolejr...Favorite professional teams include the Atlanta Braves and the Carolina Panchers...Eats at Chick-Fil-A quite a bit...Dream foursome would include his dad, Jack Nicklaus and Ben Hogan...Favorite quote is "Live To Fight Another Day"...Bucket List items include traveling to Europe

and sky diving...Lists Augusta National as his favorite golf course.

#### **PLAYER STATISTICS:**

FAMILY: Wife, Mandy, Emily Campbell (4/1/10)

**EDUCATION:** Clemson (2006, Sports Management)

SPECIAL INTERESTS: Fishing

Driving Distance	283.0	(N/A)
Driving Accuracy Percentage	54.76%	(N/A)
Greens in Regulation Percentage	53.70%	(N/A)
Putting Average	1.862	(N/A)

#### **MISC STATISTICS:**

#### LARGEST WEB.COM TOUR PAYCHECK

**\$7,782**–2010 Preferred Health Systems Wichita Open/T17

#### WEB.COM TOUR CAREER SUMMARY

Year	Events Played	Cuts Made	1st	2nd	3rd	Top 10	Top 25	Earnings	Money Rank
2011	2								
2010	27	7					1	22,408	138
2009	1								
2008	1	1						1,925	269
Total	31	8					1	24,333	965

Year	Events Played	Cuts Made	1st	2nd	3rd	Top 10	Top 25	FedExCup Pts	FedExCup Rank	Earnings	Money Rank
2008	1	1								25,143	
Total	1	1								25,143	

### **Andy Pope**



**EXEMPT STATUS:** Conditionally Exempt: 36th qualifier from Quali-

fying Tournament, Money List 61-100

**HEIGHT:** 5-10 **WEIGHT:** 160

**BIRTHDATE:** March 3, 1984 **BIRTHPLACE:** Glen Ellyn, Illinois

RESIDENCE: Orlando, Florida

FAMILY: Single

SPECIAL INTERESTS: Fishing, playing Golden Tee, playing craps

**EDUCATION:** Xavier University

TURNED PRO: 2006

JOINED TOUR: 2012

#### **WEB.COM TOUR BEST FINISHES:**

T6-2012 Mexico Open Presented by Banamex

#### **BEST 2012 WEB.COM TOUR FINISHES:**

T6-Mexico Open Presented by Banamex.

#### 2012 HIGHLIGHTS:

Played in 21 events on the Web.com Tour after starting the season as a conditional player...Made bids for victory in two events early in the summer...Was in position to win his first Tour title in May, playing in the BMW Charity Pro-Am. Was a stroke off the lead through 54 holes, but a final-round 74 dropped him all the way to a T29...Came back two weeks

later with a strong showing at the Mexico Open. Followed a third-round 65 with a 2-under 70 Sunday to T6 to win \$18,906, his largest Tour payday...Added another top-10 at the Utah Championship, shooting four rounds in the 60s at Willow Creek CC in midJuly that resulted in a T7, three shots shy of winner Doug LaBelle II...Was T24 in his final appearance of the season, at the Winn-Dixie Jacksonville Open...Made five starts on the NGA Hooters Tour Winter Series and was T5 in the event at Diamond Back GC.

#### PERSONAL:

Loves playing money games with friends...Biggest thrill outside golf is playing craps, skiing and fishing. Favorite websites are underdogsports.net and yahoo.com. Enjoys watching Chicago's professional teams, the Bears, White Sox and Black-

hawks...Watches "Seinfeld," "Taxi" and "Summer Heights High."...Favorite movies are "The Hustler" and "Goodfellas."...Listens to Fleetwood Mac...Top vacation spot is Red River, N.M...Favorite gadgets are Xbox and XM/Sirius satellite radio. Bucket list includes skydiving and heli-skiing.

#### **PLAYER STATISTICS:**

Driving Distance	290.1	(88)
Driving Accuracy Percentage	61.77%	(100)
Greens in Regulation Percentage	64.67%	(116)
Putting Average	1.813	(116)

#### **MISC STATISTICS:**

#### LARGEST WEB.COM TOUR PAYCHECK

\$18,906-2012 Mexico Open Presented by Banamex/T6

#### **WEB.COM TOUR CAREER SUMMARY**

Year	Events Played	Cuts Made	1st	2nd	3rd	Top 10	Top 25	Earnings	Money Rank
2012	21	8				2	3	55,309	97
2010	2								
2009	1								
Total	24	8				2	3	55,309	754

### **Ewan Porter**



EXEMPT STATUS: Conditionally Exempt: Web.com Tour - Past RESIDENCE: Sydney, New South Wales, Australia

Champion / 2010, 2011

FAMILY: Single

HEIGHT: 6-0

SPECIAL INTERESTS: Cooking, wine, working out, concerts

WEIGHT: 170

TURNED PRO: 2001

**BIRTHDATE:** July 4, 1982 BIRTHPLACE: Sydney, New South Wales, Australia

JOINED TOUR: 2005

#### **WEB.COM TOUR VICTORIES (2):**

2008 Moonah Classic. 2010 South Georgia Classic Pres'd by First State Bank and Trust Company

### PERSONAL:

Lists winning the 2008 Moonah Classic as his biggest thrill in golf. Favorite course played is Carnoustie. Would most like to play Cypress Point...Never travels without his iPod...List the Rugby League Wests Tigers as his favorite professional team...Favorite TV show is "Bizarre Foods" and favorite movie is "Stepbrothers."...Favorite entertainer is Kings of Leon and favorite book is John McEnroe: You Cannot be Serious!...Enjoys eating sushi and watching Roger Federer play tennis...Favorite vacation spot is Phuket, Thailand. Ferrell, John McEnroe and his girlfriend, Annabel. Bucket list includes visiting Italy, Spain and Japan.

#### **PLAYER STATISTICS:**

Driving Distance	291.7	(N/A)
Driving Accuracy Percentage	47.20%	(N/A)
Greens in Regulation Percentage	54.94%	(N/A)
Putting Average	1.843	(N/A)

#### **MISC STATISTICS:**

LARGEST WEB.COM TOUR PAYCHECK Would round out his dream foursome with Will \$148,249-2008 Moonah Classic/1

## **BEST 2012 WEB.COM TOUR FINISHES:**

T66-Soboba Golf Classic Presented by Hub International.

#### 2012 HIGHLIGHTS:

Made only one cut in seven starts on Tour.

#### **WEB.COM TOUR CAREER SUMMARY**

Year	Events Played	Cuts Made	1st	2nd	3rd	Top 10	Top 25	Earnings	Money Rank
2012	7	1						2,006	256
2011	10	2						6,610	197
2010	23	5	1			1	2	125,193	54
2009	10	2			1	1	1	43,218	116
2008	24	8	1			1	1	160,674	41
2007	3								
2006	3	2						2,868	248
2005	17	3						5,567	213
Total	98	23	2		1	3	4	346,136	253

#### **PGA TOUR CAREER SUMMARY**

Year	Events Played	Cuts Made	1st	2nd	3rd	Top 10	Top 25	FedExCup Pts	FedExCup Rank	Earnings	Money Rank
2010	1										
2008	1										
2007	1										
Total	3										

#### **AUSTRALIAN TOUR 2012 SUMMARY**

Year	Played	Made	1st	Earnings	Money Rank
2012	3	1		2,476	194

### **Aron Price**



**EXEMPT STATUS:** Conditionally Exempt: 2nd qualifier from Quali-

fying Tournament, Money List 61-100

**HEIGHT:** 6-0 **WEIGHT:** 175

**BIRTHPLACE:** May 6, 1982 **BIRTHPLACE:** Sydney, Australia

RESIDENCE: Jacksonville Beach, Florida

FAMILY: Single

SPECIAL INTERESTS: Fitness, watching movies

**EDUCATION:** Georgia Southern University

TURNED PRO: 2005

Web.com Tour Graduate (2008)

JOINED TOUR: 2006

#### **WEB.COM TOUR VICTORIES (1):**

2008 Livermore Valley Wine Country Championship at Wente Vineyards

#### **BEST 2012 WEB.COM TOUR FINISHES:**

T9-Miccosukee Championship.

#### 2012 HIGHLIGHTS:

Was one of the busiest members of the TOUR, competing in 25 of 27 official events...Best finish was a T9 at the Miccosukee Championship in Miami in October...Also had four other top-20 finishes, including a T12 at the Price Cutter Charity Championship. Ended the year No. 63 on the money list.

#### PERSONAL:

Grew up hoping to become a professional rugby player and is still an avid fan of the Cronulla Sharks. Picked up his first golf club at age 12, getting his start in the game from his grandparents...Lists Greg Norman as his inspiration to take up the game and still his hero. Favorite American sport is baseball and is a big fan of the Jacksonville Jaguars...Enjoys Thai food...Lists winning his first professional event as his biggest thrill in golf...Favorite golf course played is Pebble Beach. Would most like to play Augusta National...Never travels without his computer...His first car was a 1983 Mistubishi Sigma...His favorite TV show is "Entourage," and his favorite movie is "The Shawshank Redemption."...Favorite entertainer is Billy

Joel. Favorite athlete to watch is Roger Federer...Lists the Greek Islands as his favorite vacation spot...Lucky charm is a handkerchief he keeps in his left pocket at all times. Bucket list items include flying in a fighter jet.

#### **PLAYER STATISTICS:**

Driving Distance	278.8	(129)
Driving Accuracy Percentage	72.34%	(8)
Greens in Regulation Percentage	72.30%	(6)
Putting Average	1.839	(135)

#### MISC STATISTICS:

#### LARGEST WEB.COM TOUR PAYCHECK

**\$108,000**–2008 Livermore Valley Wine Country Championship at Wente Vineyards/1

#### **WEB.COM TOUR CAREER SUMMARY**

Year	Events Played	Cuts Made	1st	2nd	3rd	Top 10	Top 25	Earnings	Money Rank
2012	25	16				1	8	91,155	63
2011	3								
2010	3	3					1	12,420	168
2008	27	18	1		1	3	9	249,144	18
2007	26	17		1		3	8	144,208	42
2006	11	7		1		3	4	117,858	52
2005	1	1						1,125	364
Total	97	63	1	2	1	10	30	619,663	114

#### **PGA TOUR CAREER SUMMARY**

Year	Events Played	Cuts Made	1st	2nd	3rd	Top 10	Top 25	FedExCup Pts	FedExCup Rank	Earnings	Money Rank
2011	18	11					4	146	146	333,290	165
2010	22	13				3	6	129	129	713,737	131
2009	27	20				1	2	136	136	487,454	144
2005A	1										
2005	1										
Total	69	44				4	12			1,534,481	

#### **AUSTRALIAN TOUR 2012 SUMMARY**

Year	Played	Made	1st	Earnings	Money Rank
2012	1	1		2,864	184

### **Brian Prouty** (PROW-tee)



tional top 10.

2012 HIGHLIGHTS:

**EXEMPT STATUS:** Conditionally Exempt: 48th qualifier from Quali-

fying Tournament, Money List 61-100

HEIGHT: 6-1
WEIGHT: 230

Advanced to the final stage of the PGA TOUR Qual-

ifying Tournament for the second consecutive year

and earned conditional Web.com Tour status after finishing T133...Made first three starts of his career

on the Web.com Tour, failing to make the cut at the Stadion Classic at UGA, the Utah Championship

and the Cox Classic...Made nine starts on the Gateway Tour, with one runner-up finish and one addi-

**BIRTHDATE**: June 16, 1984 **BIRTHPLACE**: Tucson, Arizona

PERSONAL:

Superstitions include using only golf balls with the numbers 1, 2 or 3 on them...Favorite websites are espn.com and foxnews.com...Favorite teams are the Arizona Wildcats and Denver Broncos..."Van Wilder" and "Caddyshack" are his favorite movies...Favorite food is cookies...LeBron James and Peyton Manning are his favorite athletes to watch...Twitter account is @brianprouty...Favorite gadgets are his iPad and XM radio...Twitter is his favorite app...Carries granola bars in his golf bag for snacks...Special headcover is Wilbur the Wildcat.

RESIDENCE: Tucson, Arizona

FAMILY: Single

SPECIAL INTERESTS: Skiing, reading

EDUCATION: University of Arizona (2007, Economics)

TURNED PRO: 2007

JOINED TOUR: 2012

the University of Arizona mascot...Would put his father, Jack Nicklaus and Tiger Woods in his dream foursome...Not many people know he is a certified ski instructor...Bucket list includes heli-skiing, learning to surf and winning on the PGA TOUR.

#### **PLAYER STATISTICS:**

Driving Distance	322.8	(N/A
Driving distance	322.0	(IN/A
Driving Accuracy Percentage	56.25%	(N/A
Greens in Regulation Percentage	57.41%	(N/A
Putting Average	1.839	(N/A

### WEB.COM TOUR CAREER SUMMARY

Year	Events Played	Cuts Made	1st	2nd	3rd	Top 10	Top 25	Earnings	Money Rank
2012	3								
Total	3								

### Alex Prugh (PROO)



**EXEMPT STATUS:** Conditionally Exempt: 6th qualifier from Qualify-

ing Tournament, Money List 61-100

**HEIGHT:** 5-10 WEIGHT: 175

BIRTHDATE: September 1, 1984 BIRTHPLACE: Spokane, Washington

RESIDENCE: Las Vegas, Nevada

FAMILY: Wife, Kate

SPECIAL INTERESTS: Water sports, snow skiing

EDUCATION: University of Washington (2007, Economics)

TURNED PRO: 2007

Web.com Tour Graduate (2009)

JOINED TOUR: 2008

#### **WEB.COM TOUR VICTORIES (1):**

2009 Michael Hill New Zealand Open

when he was T8 at the BMW Charity Pro-Am...Was inside the top 20 on four other occasions, including a T12 at the Chile Classic.

the University of Oregon. He is an avid skier. His family owns a ski cabin at Schweitzer in northern

Idaho.

#### **BEST 2012 WEB.COM TOUR FINISHES:**

T8-BMW Charity Pro-Am presented by SYNNEX Corporation.

#### 2012 HIGHLIGHTS:

Made the cut in half of his 24 starts and finished 67th on the money list...Lone top-10 finish came in May

#### PERSONAL:

Lists playing in the U.S. Open as his biggest thrill in golf. Says golfer Andres Gonzales, a former Web.com Tour player who was a high school rival in Washington, is his hero. Got his start in golf from his dad. With the exception of his mom, all family members play golf. His brother, Corey, played at the University of Washington, sister, Hillary, played at Montana State University and his dad, Steve, played at | \$113,684-2009 Michael Hill New Zealand Open/1

#### **PLAYER STATISTICS:**

Driving Distance	299.0	(38)
Driving Accuracy Percentage	61.50%	(103)
Greens in Regulation Percentage	73.47%	(2)
Putting Average	1.819	(121)

#### MISC STATISTICS:

### LARGEST WEB.COM TOUR PAYCHECK

#### **WEB.COM TOUR CAREER SUMMARY**

Year	Events Played	Cuts Made	1st	2nd	3rd	Top 10	Top 25	Earnings	Money Rank
2012	24	12				1	7	82,506	67
2009	24	16	1			5	9	233,325	16
2008	20	14			1	3	7	144,790	46
2007	1	1						1,294	339
Total	70	43	1		1	9	23	461,915	188

Year	Events Played	Cuts Made	1st 2	2nd	3rd	Top 10	Top 25	FedExCup Pts	FedExCup Rank	Earnings	Money Rank
2011	29	11					3	164	164	292,070	175
2010 2007A	28 1	16		1		4	5	97	97	1,272,606	70
Total	58	27		1		4	8			1,564,676	

### Andrew D Putnam



EXEMPT STATUS: Fully Exempt: # Nearest 50 - 35th Web.com Tour FAMILY: Single

qualifier at 2012 PGA TOUR Qualifying Tournament

HEIGHT: 6-1

WEIGHT: 170

Played in seven tournaments on the eGolf Profes-

sional Tour. Made the cut in four starts, with his best

**BIRTHDATE:** Jan. 25, 1989

BIRTHPLACE: Tacoma, Washington RESIDENCE: University Place, Washington

SPECIAL INTERESTS: Hunting, skiing, hiking

EDUCATION: Pepperdine University (2011, Business Administra-

TURNED PRO: 2011

JOINED TOUR: 2013

#### 2012 HIGHLIGHTS:

### **PERSONAL:**

Has three brothers, including Michael Putnam, a current Web.com Tour player who is a former PGA TOUR member. Would like to be a Navy Seal for a day. Biggest thrill in golf was playing in the 2010 U.S. Open at Pebble Beach.

#### **PLAYER STATISTICS:**

Driving Distance 291.8 (N/A)**Driving Accuracy Percentage** 73.08% (N/A) Greens in Regulation Percentage 77.78% (N/A)Putting Average 1.750 (N/A)

#### MISC STATISTICS:

LARGEST WEB.COM TOUR PAYCHECK \$2,760-2013 Panama Claro Championship/T39

#### **WEB.COM TOUR CAREER SUMMARY**

finish a T14 coming at the Columbia Open.

Year	Events Played	Cuts Made	1st	2nd	3rd	Top 10	Top 25	Earnings	Money Rank
2012	1								_
Total	2	1						2,760	

Year	Events Played	Cuts Made	1st	2nd	3rd	Top 10	Top 25	FedExCup Pts	FedExCup Rank	Earnings	Money Rank
2010A	1										
Total	1										

### **Michael Putnam**



EXEMPT STATUS: Conditionally Exempt / No. 153 on the 2011 PGA FAMILY: Wife, Kristina; Jantzen Michael (10/20/10)

TOUR money list

HEIGHT: 6-4 WEIGHT: 215

BIRTHDATE: June 1, 1983

BIRTHPLACE: Tacoma, Washington RESIDENCE: Lakewood, Washington

SPECIAL INTERESTS: Basketball

EDUCATION: Pepperdine University (2005, Business Administra-

TURNED PRO: 2005 Q-SCHOOL: 2010 JOINED TOUR: 2006

#### **WEB.COM TOUR VICTORIES (1):**

2010 Utah Championship Presented by Utah Sports Commission

#### **BEST 2012 WEB.COM TOUR FINISHES:**

T2-Utah Championship Presented by Utah Sports Commission. T2-Albertsons Boise Open Presented by Kraft.

#### **NATIONAL TEAMS:**

Palmer Cup (1), 2005; Walker Cup (1), 2005.

#### 2012 HIGHLIGHTS:

Made the cut in 12 of 19 Web.com Tour starts and ended the year No. 29 on the money list, thanks to

a pair of runner-up finishes...Played the first part of the PGA TOUR season on a Major Medical Extension. Had four events to earn \$269,76 but missed the cut in all four starts...Opened with rounds of 66-68-69 at the TPC Stonebrae Championship. Shot a final-round, 1-over 71 to drop to T9...Took a fourstroke lead into the final round of the Utah Championship, looking to win the tournament for a second time in three years. After shooting a Saturday 63, he struggled to a final-round 74 that left him T2, a stroke behind winner Doug LaBelle II...Was T2 at the Albertsons Boise Open after sharing the firstround lead with a 9-under 62 at Hillcrest CC. Set a 36-hole tournament record of 127 and led by two after two days. Set the 54-hole tournament record of 18-under with his 3-under 68 on day three. Struggled on the greens in the final round and needed 35 putts to complete an even-par 71...Hovered near the top 25 on the money list for the final two months but was never able to get higher than No. 26 before closing the year at No. 29.

#### PERSONAL:

Interests include basketball, where he was first-team all-Washington as a high school senior...Grew up playing junior golf with fellow Tour player Andres Gonzales in Washington and is 16 days younger than Gonazles.

#### **PLAYER STATISTICS:**

Driving Distance	306.3	(10)
Driving Accuracy Percentage	63.70%	(82)
Greens in Regulation Percentage	69.53%	(38)
Putting Average	1.793	(79)

#### **MISC STATISTICS:**

#### LARGEST WEB.COM TOUR PAYCHECK

\$99,000-2010 Utah Championship Presented by Utah Sports Commission/1

### **WEB.COM TOUR CAREER SUMMARY**

Year	Events Played	Cuts Made	1st	2nd	3rd	Top 10	Top 25	Earnings	Money Rank
2012	19	12		2		4	8	169,023	29
2011	1	1				1	1	14,000	164
2010	22	16	1		1	4	6	220,277	24
2009	27	17				1	5	83,308	73
2008	27	18				3	8	130,981	52
2007	1	1						2,070	296
2006	26	20		2	2	5	10	230,049	17
Total	124	85	1	4	3	18	38	849,708	56

Year	Events Played	Cuts Made	1st	2nd	3rd	Top 10	Top 25	FedExCup Pts	FedExCup Rank	Earnings	Money Rank
2012	4										
2011	21	13					4	136	136	398,400	153
2010	1	1								23,850	
2008	1										
2007	29	19					2	141	141	422,359	158
2005A	1										
2005	4	3				1	2			229,733	
Total	61	36				1	8			1,074,342	

## **Brett Quigley**



**EXEMPT STATUS:** Fully Exempt: Major Medical

HEIGHT: 5-11 WEIGHT: 160

BIRTHDATE: August 18, 1969

BIRTHPLACE: Fort Devens, Massachusetts

**RESIDENCE:** Jupiter, Florida **FAMILY:** Wife, Amy; Lillian, Lucinda

SPECIAL INTERESTS: Surfing, reading, cars, motorcycles

EDUCATION: University of South Carolina (1991)

**TURNED PRO:** 1991 **Q-SCHOOL:** 2002

Web.com Tour Graduate (1996)

JOINED TOUR: 1996

#### **WEB.COM TOUR VICTORIES (2):**

1996 NIKE Philadelphia Classic. 2001 BUY.COM

Arkansas Classic

leg between the ankle and knee. Saw more than 20 specialists since January, but none have been able to diagnose the issue. Pain is intense enough to keep him from playing golf.

1982 Greater Hartford Open...His dad, Paul, was one of New England's top amateur golfers.

### 2012 HIGHLIGHTS:

Made the cut in his only start on the PGA TOUR, at the Humana Challenge (T30)...Missed the majority of the season with an undiagnosed injury to his left

#### PERSONAL:

Caddied for his uncle, Dana Quigley, a member of the Champions Tour, when Dana fired a 61 at the

#### **MISC STATISTICS:**

LARGEST WEB.COM TOUR PAYCHECK \$81,000-2001 BUY.COM Arkansas Classic/1

#### **WEB.COM TOUR CAREER SUMMARY**

Year	Events Played	Cuts Made	1st	2nd	3rd	Top 10	Top 25	Earnings	Money Rank
2011	1	1						3,600	230
2001	4	4	1			2	2	101,776	47
2000	8	4		1	1	2	2	56,766	79
1999	1	1					1	2,500	181
1998	2								
1996	28	17	1	2		8	10	123,763	5
1995	4	2				1	1	9,540	124
1994	1								
1992	15	7					1	7,518	119
Total	64	36	2	3	1	13	17	305,464	295

Year	Events Played	Cuts Made	1st	2nd	3rd	Top 10	Top 25	FedExCup Pts	FedExCup Rank	Earnings	Money Rank
2012	1	1						225	225	31,858	234
2011	10	3						221	221	56,825	222
2010	29	19				1	4	136	136	497,296	158
2009	28	17		3		3	4	71	71	1,412,780	62
2008	25	15				2	7	72	72	878,216	120
2007	25	16				1	5	116	116	717,411	130
2006	33	22			2	10	15			2,617,419	20
2005	31	18				2	9			998,155	80
2004	31	20		1		1	5			836,380	97
2003	27	19				2	7			786,294	82
2002	32	16				1	5			404,422	140
2001	21	13		1		6	8			956,934	56
2000	21	10				1	4			247,037	150
1999	22	12				2	3			209,318	152
1998	29	16				2	5			224,076	127
1997	34	21					4			172,023	128
1992	1										
1991	2	1								1,990	298
Total	403	239		5	2	34	85			11,048,433	118

### Fran Quinn



**EXEMPT STATUS:** Conditionally Exempt: Web.com Tour - Past **FAMILY:** Wife, Lori; Owen (7/22/98), Katie (9/8/00), Sean (4/30/02)

Champion / 2010, 2011

SPECIAL INTERESTS: Family, all sports

EDUCATION: Northwestern University (1987, Economics)

HEIGHT: 6-0 WEIGHT: 175

**TURNED PRO: 1988** 

BIRTHDATE: March 11, 1965

**Q-SCHOOL**: 1991

BIRTHPLACE: Worcester, Massachusetts RESIDENCE: Holden, Massachusetts

Web.com Tour Graduate (2009)

### WEB.COM TOUR VICTORIES (4):

1999 NIKE Dakota Dunes Open. 2000 BUY.COM Florida Classic. 2009 Albertsons Boise Open Pres'd by Kraft. 2010 Panama CLARO Championship

**BEST 2012 WEB.COM TOUR FINISHES:** 

T38-South Georgia Classic Presented by First State

# PGA Championship [Asia].

**INTERNATIONAL VICTORIES:** 

Earned his first top-10 of the year, with a T9 at the

(2): 1999 Mittweide Thailand Open [Asia], Omega

#### 2012 HIGHLIGHTS:

Chitimacha Louisiana Open.

#### PERSONAL:

Was a ski instructor during high school.

### **PLAYER STATISTICS:**

Driving Distance	295.8	(N/A)
Driving Accuracy Percentage	64.14%	(N/A)
Greens in Regulation Percentage	71.16%	(N/A)
Putting Average	1.833	(N/A)

#### MISC STATISTICS:

### LARGEST WEB.COM TOUR PAYCHECK

\$130,500-2009 Albertsons Boise Open Pres'd by Kraft/1

#### **WEB.COM TOUR CAREER SUMMARY**

Bank and Trust Company.

Year	Events Played	Cuts Made	1st	2nd	3rd	Top 10	Top 25	Earnings	Money Rank
2012	10	3						5,887	196
2011	10	3				1	2	22,630	138
2010	3	2	1			1	1	101,530	65
2009	28	14	1			1	7	191,467	25
2008	23	16				1	10	122,756	53
2007	26	13				1	3	55,357	101
2006	28	16				2	6	86,336	67
2005	22	13				2	6	65,455	77
2004	25	15				1	6	86,988	69
2003	25	15				2	7	82,327	60
2002	17	7				1	5	34,703	100
2001	23	12				1	8	61,015	66
2000	25	15	1			1	7	125,479	39
1999	26	12	1			3	9	106,751	18
1998	19	6					2	10,396	124
1997	1	1						400	276
1996	2	2					2	3,900	168
1995	2	1						490	261
1994	6	3					2	5,555	133
1992	1	1						850	245
1991	25	13		1		2	5	25,470	49
1990	1								
Total	349	183	4	1		20	88	1,195,742	12

Year	Events Played	Cuts Made	1st	2nd	3rd	Top 10	Top 25	FedExCup Pts	FedExCup Rank	Earnings	Money Rank
2012	5	1						999	999	12,932	
2011	10	4						231	231	47,199	226
2010	7	2					1	228	228	45,096	226
2008	1										
1999	1										
1998	1	1								3,463	336
1997	1										
1996	3	1								2,616	353
1994	4	2				1	1			30,365	210
1993	4										
1992	25	6					1			36,155	191
1991	2	1								2,569	275
1990	2	2					1			16,824	216
1989	1										
1988	2										
Total	69	20				1	4			197,218	

### **Jeff Quinney**



EXEMPT STATUS: Conditionally Exempt: Web.com Tour - Past FAMILY: Single

Champion / 2004-2009

HEIGHT: 6-1
WEIGHT: 210

**BIRTHDATE:** November 17, 1978 **BIRTHPLACE:** Eugene, Oregon

RESIDENCE: Scottsdale, Arizona

TURNED PRO: 2001

Web.com Tour Graduate (2006)

SPECIAL INTERESTS: Baseball, tennis, ping-pong

**EDUCATION:** Arizona State University (2001, Finance)

JOINED TOUR: 2004

#### **WEB.COM TOUR VICTORIES (1):**

2004 Oregon Classic

#### **BEST 2012 WEB.COM TOUR FINISHES:**

T45-Miccosukee Championship.

#### INTERNATIONAL VICTORIES:

(2): 2002 Scottsdale Swing at McCormick Ranch [Can], Bay Mills Open [Can].

#### **NATIONAL TEAMS:**

Walker Cup (1), 2001. Palmer Cup (1), 2001.

#### 2012 HIGHLIGHTS:

Made the cut in two of his four starts on Tour. Made one start on the PGA TOUR and T26 at the Waste Management Phoenix Open.

#### PERSONAL:

Named MVP of his high school basketball team in Eugene, Ore...Youngest of four boys in his family, all of whom played Division I sports (Rob played golf at Oregon, Mark played tennis at BYU and D.J. was a quarterback at Oregon). His dad, Bob, played college basketball at BYU from 1963-65, once scoring 35 points in a game against Michigan State...Cites winning the U.S. Amateur as his biggest thrills in golf...Favorite golf course played is Pebble Beach. Would most like to play Bandon Dunes. Never travels without his iPod and computer. Favorite college

team is the Oregon Ducks. Favorite professional team is the Phoenix Suns. Favorite tv show is "Family Guy." Favorite entertainer is Justin Timberlake. Favorite food is cream corn. Favorite cities are Las Vegas and Cabo San Lucas, Mexico. Would round out his dream foursome with Peter Griffin, Chevy Chase and his dad.

#### **PLAYER STATISTICS:**

Driving Distance	258.9	(N/A)
Driving Accuracy Percentage	64.80%	(N/A)
Greens in Regulation Percentage	62.82%	(N/A)
Putting Average	1.816	(N/A)

#### **MISC STATISTICS:**

LARGEST WEB.COM TOUR PAYCHECK \$81,000-2004 Oregon Classic/1

#### **WEB.COM TOUR CAREER SUMMARY**

Year	Events Played	Cuts Made	1st	2nd	3rd	Top 10	Top 25	Earnings	Money Rank
2012	4	2						3,933	217
2011	7	4						9,553	181
2010	1								
2006	27	21		2	2	8	16	317,802	6
2005	24	10			1	1	2	52,981	90
2004	22	10	1			3	3	127,290	46
2003	8	3				1	1	28,910	117
2002	8	6				1	1	24,126	129
2001	1	1					1	5,868	200
Total	102	57	1	2	3	14	24	570,462	133

Year	Events Played	Cuts Made	1st	2nd	3rd	Top 10	Top 25	FedExCup Pts	FedExCup Rank	Earnings	Money Rank
2012	1	1								43,310	
2011	14	7					1	210	210	139,582	205
2010	29	16				2	3	126	126	605,866	146
2009	26	13		1		2	6	113	113	718,950	117
2008	28	16		1	1	3	6	88	88	1,999,371	38
2007	29	18			1	5	9	51	51	1,612,056	57
2005	1										
2003	2	1								14,550	
2002	5	2								40,310	
2001A	1										
2001	6	1								11,400	
2000A	1										
Total	143	75		2	2	12	25			5,185,395	

### **Kyle Reifers** (RYE-furs)



EXEMPT STATUS: Fully Exempt: # Nearest 50 - 39th Web.com Tour FAMILY: Single

qualifier at 2012 PGA TOUR Qualifying Tournament

HEIGHT: 6-2 WEIGHT: 175

BIRTHDATE: October 13, 1983 BIRTHPLACE: Columbus, Ohio

RESIDENCE: Atlanta, Georgia

SPECIAL INTERESTS: Cars, sports

EDUCATION: Wake Forest University (2006, Religion)

TURNED PRO: 2006 Q-SCHOOL: 2006

Web.com Tour Graduate (2011)

JOINED TOUR: 2006

#### **WEB.COM TOUR VICTORIES (1):**

2006 Chattanooga Classic

#### 2012 HIGHLIGHTS:

Finished No. 138 in the FedExCup standings to miss the PGA TOUR Playoffs. Best finish came when he T13 at the Crowne Plaza Invitational at Colonial...Was also T15 at The McGladrey Classic, shooting four rounds in the 60s (67-68-67-69).

#### **PERSONAL:**

Both of his parents are accomplished amateur players, evidenced by both winning Ohio State Amateurs (the same tournament their son won in 2004). His father, Randy, played golf at DePauw University, is a member of the Ohio Golf Hall of Fame and made the cut in the 2006 U.S. Senior Open, with a T47 finish. Randy played on the same college golf team as former Vice President Dan Quayle and TV golf analyst Mark Rolfing...Attended Watterson High School in Columbus, Ohio...Never travels without his briefcase...First car was a Jeep Cherokee. He now drives a Cadillac Escalade...Favorite college team is Wake Forest University. Favorite food is pizza and favorite athlete to watch was Michael Jordan...Enjoys visiting San Diego and lists Jack Nicklaus, Arnold Palmer

and Tiger Woods as the players in his dream foursome...Has received instruction from Jerry Haas and Billy Harmon.

#### **PLAYER STATISTICS:**

Driving Distance	285.5	(N/A)
Driving Accuracy Percentage	46.43%	(N/A)
Greens in Regulation Percentage	75.00%	(N/A)
Putting Average	1.926	(N/A)

#### MISC STATISTICS:

#### LARGEST WEB.COM TOUR PAYCHECK

\$144,000-2011 Nationwide Children's Hospital Invitational/T2

#### **WEB.COM TOUR CAREER SUMMARY**

Year	Events Played	Cuts Made	1st	2nd	3rd	Top 10	Top 25	Earnings	Money Rank
2012	1								
2011	23	12		1		3	9	233,677	16
2010	26	7		2		2	2	99,572	67
2009	27	15				3	6	120,318	56
2008	27	15			1	3	6	142,438	47
2007	4	2						4,820	241
2006	15	10	1			1	4	127,424	44
Total	124	62	1	3	1	12	27	732,002	86

Year	Events Played	Cuts Made	1st	2nd	3rd	Top 10	Top 25	FedExCup Pts	FedExCup Rank	Earnings	Money Rank
2012	27	16					4	138	138	448,960	154
2008	1										
2007	27	9					2	181	181	276,369	181
2006	1										
Total	56	25					6			725,329	_

## Jim Renner



EXEMPT STATUS: Fully Exempt: Top Finisher from Prior Year FAMILY: Single

Money List (26-60) SPECIAL INTERESTS: Sports, anything outdoors

HEIGHT: 6-1 WEIGHT: 210

EDUCATION: Johnson & Wales University (2007, Sports Entertainment)

BIRTHDATE: October 31, 1983

TURNED PRO: 2007 BIRTHPLACE: Boston, Massachusetts JOINED TOUR: 2012 RESIDENCE: Plainville, Massachusetts

#### **WEB.COM TOUR BEST FINISHES:**

T3-2012 The Rex Hospital Open

#### **BEST 2012 WEB.COM TOUR FINISHES:**

T3-The Rex Hospital Open.

#### **OTHER VICTORIES:**

(4): 2009 Maine Open. 2010 Massachusetts Open, Vermont Open, Rhode Island Open.

#### 2012 HIGHLIGHTS:

Made the cut in nine of 24 starts and had three top-10 finishes...Was T9 at the Soboba Golf Classic early in the year...Finished T3 at The Rex Hospital Open after an even-par 71 in the final round. Opened with an 8-under 63 to take a two-stroke lead after the first day. Ended the week at 12-under 272, one shot shy of joining a playoff. His T3 finish was a career-best and moved him up 20 spots, to No. 27 on the money list...Added a T10 at the Albertsons Boise Open, posting four sub-70 scores and finishing a season-best 15-under par...Ended the year ranked No. 2 in Third-Round Scoring Average.

#### **PERSONAL:**

Sister, Libby, is a swimmer at Roger Williams University...Cites winning the 2001 Massachusetts Amateur Championship as his biggest thrill in golf. Favorite golf course played is Oakmont. Would most like to play Pebble Beach. Never travels without his

headphones. Favorite college team is the University of Oklahoma. Favorite professional team is the New England Patriots. Favorite TV show is "Seinfeld." Favorite movie is "Jaws." Lists filet and sushi as his favorite foods. Favorite athlete is Tom Brady. Would round out his dream foursome with his dad. Tom Brady and Adam Sandler.

## **PLAYER STATISTICS:**

Driving Distance	301.8	(25)
Driving Accuracy Percentage	60.05%	(114)
Greens in Regulation Percentage	68.97%	(47)
Putting Average	1.804	(97)

#### **MISC STATISTICS:**

LARGEST WEB.COM TOUR PAYCHECK \$28,600-2012 The Rex Hospital Open/T3

## WEB.COM TOUR CAREER SUMMARY

Year	Events Played	Cuts Made	1st	2nd	3rd	Top 10	Top 25	Earnings	Money Rank
2012	24	9			1	3	5	99,500	59
2011	2	1						2,306	251
2007	1								
Total	28	11			1	3	5	103,546	592

Year	Events Played	Cuts Made	1st	2nd	3rd	Top 10	Top 25	FedExCup Pts	FedExCup Rank	Earnings	Money Rank
2011	22	11				2	3	181	181	392,945	155
2008	1										
Total	23	11				2	3			392,945	

## John Riegger (REE-gur)



**EXEMPT STATUS:** Fully Exempt: Major Medical

HEIGHT: 6-3 WEIGHT: 190

BIRTHDATE: June 13, 1963 BIRTHPLACE: Metropolis, Illinois

RESIDENCE: Las Vegas, Nevada

(8/15/01), Lola (8/19/06)

FAMILY: Wife, Jennie; Kalie (7/3/88), Tara (12/29/90), Jaxon

SPECIAL INTERESTS: Hunting, fishing

EDUCATION: Lamar University (1985, Education)

TURNED PRO: 1985

Q-SCHOOL: 1991, 1997, 2001, 2003

Web.com Tour Alumnus

JOINED TOUR: 1991

#### **WEB.COM TOUR VICTORIES (2):**

2007 LaSalle Bank Open. 2010 The Rex Hospital

Open

## **BEST 2012 WEB.COM TOUR FINISHES:**

T37-Winn-Dixie Jacksonville Open Presented by Planters.

### 2012 HIGHLIGHTS:

Forced to sit out most of the season due to knee and foot problems. Came back at the end of the year and made one cut in two starts. Finished T37 at the Winn-Dixie Jacksonville Open...Will play on a Major Medical Exemption in 2013. Can make 11 starts in that category.

## PERSONAL:

Grew up in Southern Illinois, across the Ohio River from PGA TOUR players Russ Cochran and Kenny Perry, who live in Paducah, Ky...Used five-time

U.S.Open 9-ball champion Earl Strickland as his caddie at the 2000 Wichita Open.

## **PLAYER STATISTICS:**

Driving Distance	277.5	(N/A)
Driving Accuracy Percentage	65.48%	(N/A)
Greens in Regulation Percentage	59.26%	(N/A)
Putting Average	1.625	(N/A)

#### MISC STATISTICS:

LARGEST WEB.COM TOUR PAYCHECK \$135,000-2007 LaSalle Bank Open/1

#### **WEB.COM TOUR CAREER SUMMARY**

Year	Events Played	Cuts Made	1st	2nd	3rd	Top 10	Top 25	Earnings	Money Rank
2012	2	1						3,060	228
2011	13	5				1	1	30,501	121
2010	22	12	1			3	3	156,772	39
2009	20	9				2	4	64,863	88
2007	22	17	1			3	7	221,184	19
2003	2	1						2,328	285
2000	27	19		1	2	8	10	200,904	10
1999	22	13		1		2	8	65,889	39
1998	1	1							
1997	3	2						1,020	232
1994	17	7			1	1	1	17,389	80
1992	1								
1991	12	8				1	4	10,488	90
Total	165	95	2	2	3	21	38	774,397	70

Year	Events Played	Cuts Made	1st	2nd	3rd	Top 10	Top 25	FedExCup Pts	FedExCup Rank	Earnings	Money Rank
2012	1	1								6,810	
2011	1										
2008	24	13					3	178	178	289,501	181
2006	20	5				1	2			230,765	186
2005	4	2								23,328	244
2004	17	10				1	3			423,263	153
2003	17	12					3			318,102	154
2002	29	16				1	4			390,675	143
2001	27	17					5			342,221	140
1998	29	16					3			150,874	162
1995	1										
1993	1	1					1			22,275	211
1992	28	10					1			33,980	192
1990	1										
1988	1										
1987	23	6								8,743	210
Total	224	109				3	25			2,240,539	

## **Chris Riley**



EXEMPT STATUS: Conditionally Exempt: 195th on 2012 PGA SPECIAL INTERESTS: San Diego Chargers

**TOUR Money List** 

HEIGHT: 5-11

WEIGHT: 160

BIRTHDATE: December 8, 1973 BIRTHPLACE: San Diego, California

RESIDENCE: Las Vegas, Nevada

FAMILY: Wife, Michelle Louviere; Taylor Lynn (9/2/04), Rose Rene

(6/7/06)

EDUCATION: University of Nevada-Las Vegas (1996, Communica-

tions)

TURNED PRO: 1996

Q-SCHOOL: 1998, 2008, 2009

Web.com Tour Alumnus

JOINED TOUR: 1999

## **WEB.COM TOUR VICTORIES (1):**

2007 Rochester Area Charities Showdown at Somerby presented by Think

## **BEST 2012 WEB.COM TOUR FINISHES:**

T2-Chitimacha Louisiana Open.

#### 2012 HIGHLIGHTS:

Was T2 at the Web.com Tour's Chitimacha Louisiana Open, only his third Tour start in the past four years. Played the first 12 holes in 6-under par to put pressure on leader Casey Wittenberg but never got closer than four shots on the final day. Dunked his tee shot at No. 18 into the water right of the fairway and finished with a double bogey to fall out of solo second and into the T2 at 16-under, with two others. His wife, Michelle, who grew up in Lafayette, caddied for him for the first 63 holes but had to leave at the turn in time to catch a flight back home. "The kids have school tomorrow," he said with a laugh...Finished T4 at the United Leasing Championship, two shots out of a playoff...On the PGA TOUR, finished No. 183 in the FedExCup standings to miss the FedExCup Playoffs for the second consecutive year. Did not record a top-10 in TOUR 12 starts during the season.

#### PERSONAL:

Riley brothers were second of three sets of brothers to be Nationwide Tour members in same year, joining Tom and Curt Byrum (1994) and Brenden and Deane Pappas (2001). Fred Brown, a retired teacher who coached the golf team at San Diego's Madison High when Chris was a student there, caddied for Chris in 1999 and 2000. Teammates at UNLV with Chad Campbell and Edward Fryatt. Married LPGA golfer Michelle Louviere on December 14, 2002 in New Orleans.

#### **PLAYER STATISTICS:**

Driving Distance	282.4	(N/A)
Driving Accuracy Percentage	74.18%	(N/A)
Greens in Regulation Percentage	73.15%	(N/A)
Putting Average	1.759	(N/A)

### MISC STATISTICS:

### LARGEST WEB.COM TOUR PAYCHECK

\$90,000-2007 Rochester Area Charities Showdown at Somerby presented by Think/1

#### WEB.COM TOUR CAREER SUMMARY

Year	Events Played	Cuts Made	1st	2nd	3rd	Top 10	Top 25	Earnings	Money Rank
2012	6	3		1		2	2	59,733	94
2011	1								
2009	1								
2008	5	3				2	2	29,278	130
2007	4	2	1			1	1	93,000	65
1998	24	11		2	1	4	5	74,239	35
Total	41	19	1	3	1	9	10	256,250	359

Year	Events Played	Cuts Made	1st	2nd	3rd	Top 10	Top 25	FedExCup Pts	FedExCup Rank	Earnings	Money Rank
2012	12	9					1	183	183	167,581	195
2011	25	13				1	2	140	140	397,204	154
2010	24	12				3	7	100	100	1,001,582	90
2009	22	16				1	7	103	103	630,417	129
2008	17	9			1	1	4	164	164	388,850	166
2007	17	12					5	179	179	403,199	161
2006	27	16				1	4			495,314	150
2005	25	11					1			268,735	184
2004	23	17		1		3	6			1,292,732	56
2003	29	19		2	1	7	13			2,178,133	23
2002	28	23	1		1	5	14			2,032,979	23
2001	30	21		1		4	11			1,198,225	45
2000	28	20				4	7			660,707	71
1999	28	15				3	6			367,805	112
1996	1										
1995A	1										
Total	338	213	1	4	3	33	88			11,483,463	112

## Wes Roach



**EXEMPT STATUS:** Conditionally Exempt: 29th qualifier from Quali-

fying Tournament, Money List 61-100

**HEIGHT:** 6-3 **WEIGHT:** 185

BIRTHDATE: December 10, 1988
BIRTHPLACE: Knoxville, Tennessee

**RESIDENCE:** Knoxville, Tennessee

FAMILY: Single

SPECIAL INTERESTS: Fishing, live music

EDUCATION: Duke University (2011, Sociology)

TURNED PRO: 2011

JOINED TOUR: 2012

### **WEB.COM TOUR BEST FINISHES:**

T5-2012 Winn-Dixie Jacksonville Open Presented

by Planters

## **BEST 2012 WEB.COM TOUR FINISHES:**

T5-Winn-Dixie Jacksonville Open Presented by Planters.

### 2012 HIGHLIGHTS:

Played his way into conditional status for 2013 with a T5 at final full-field event, the Winn-Dixie Jack-

sonville Open. Jumped from 118th to 91st on the money list that week...Finished his rookie year on the Web.com Tour with nine cuts made in 21 starts...Best early season finish was a T11 in April at the Stonebrae Classic...Missed six straight cuts from late May to late July then reeled off five straight cuts made in August and September.

#### PERSONAL:

Instructor is Brad Rose...Favorite courses are The Honors Course (Chattanooga, Tenn.) and Pinehurst No. 2...Never travels without his computer...Follows the Atlanta Braves...Watches "Boardwalk Empire" and "It's Always Sunny in Philadelphia."...Enjoys

watching Derrick Rose play basketball, and enjoys vacationing at any beach. Notes that he has never been to New York.

## **PLAYER STATISTICS:**

Driving Distance	291.9	(78)
Driving Accuracy Percentage	67.56%	(39)
Greens in Regulation Percentage	67.70%	(72)
Putting Average	1.784	(58)

#### **MISC STATISTICS:**

#### LARGEST WEB.COM TOUR PAYCHECK

**\$21,900**–2012 Winn-Dixie Jacksonville Open Presented by Planters/T5

Year	Events Played	Cuts Made	1st	2nd	3rd	Top 10	Top 25	Earnings	Money Rank
2012 2011	21	12				1	3	60,073	91
Total	22	12				1	3	60.073	729

## **Nick Rousey**



**EXEMPT STATUS:** Conditionally Exempt: 44th qualifier from Quali-

fying Tournament, Money List 61-100

**HEIGHT:** 6-0 **WEIGHT:** 180

**BIRTHPLACE:** June 14, 1980 **BIRTHPLACE:** Anniston, Alabama **RESIDENCE:** Pensacola, Florida

FAMILY: Wife, Laura; Natalie Elizabeth (6/22/12)

SPECIAL INTERESTS: Reading, drawing

EDUCATION: University of Alabama (2003, Hotel and Restaurant

Management)

TURNED PRO: 2003

JOINED TOUR: 2013

#### **WEB.COM TOUR BEST FINISHES:**

T4-2010 Preferred Health Systems Wichita Open

### **BEST 2012 WEB.COM TOUR FINISHES:**

T44-Preferred Health Systems Wichita Open.

#### 2012 HIGHLIGHTS:

Advanced to the final stage of the PGA TOUR Qualifying Tournament for the first time and earned conditional status on the Web.com Tour after finishing

T130...Made 16 starts on the NGA Hooters Tour, with a pair of runner-up finishes, at the Mountain Lakes Classic and the Kandy Waters Memorial Classic

#### **PERSONAL:**

Was inducted into the National Junior Collge Athletic Association Hall of Fame in 2008 after a stellar junior college career at Central Alabama Community College...Favorite website is rolltide.com...Favorite athlete to watch was Joe Montana...Favorite restaurants are Moe's and Chick-fil-A...Not many people know he draws cartoons...Supports World Vision to

help better the lives of children.

#### **PLAYER STATISTICS:**

Driving Distance	273.6	(N/A)
Driving Accuracy Percentage	65.48%	(N/A)
Greens in Regulation Percentage	61.11%	(N/A)
Putting Average	1.742	(N/A)

### **MISC STATISTICS:**

#### LARGEST WEB.COM TOUR PAYCHECK

**\$20,084**–2010 Preferred Health Systems Wichita Open/T4

Year	Events Played	Cuts Made	1st	2nd	3rd	Top 10	Top 25	Earnings	Money Rank
2011	2	1						2,280	252
2010	4	3				1	1	24,628	135
Total	6	4				1	1	26,908	930

## James Sacheck (SAY-check)



EXEMPT STATUS: Conditionally Exempt: 22nd qualifier from Quali- FAMILY: Wife, Brittany

fying Tournament, Money List 61-100

HEIGHT: 6-0 WEIGHT: 180

BIRTHDATE: May 28, 1986

BIRTHPLACE: South Bend, Indiana RESIDENCE: Fort Worth, Texas

SPECIAL INTERESTS: Watching Movies, reading, Notre Dame

football

EDUCATION: Texas Christian University (2009, Finance/Real Es-

tate)

TURNED PRO: 2009 JOINED TOUR: 2011

### **WEB.COM TOUR BEST FINISHES:**

T7-2011 Melwood Prince George's County Open Presented by Under Armour. T7-2012 Nationwide Children's Hospital Invitational

#### **BEST 2012 WEB.COM TOUR FINISHES:**

T7-Nationwide Children's Hospital Invitational.

### 2012 HIGHLIGHTS:

Had his two best outings of the season during the summer, finishing T7 at the Children's Invitational in late July and T14 at the News Sentinel Open in late August.

#### PERSONAL:

Has two brothers. Older brother, Tad, played golf at Indiana University...Lists Will Hutter as an instructor...Biggest thrill in golf is playing in five straight U.S. Amateurs...Biggest thrill outside of golf is getting married...Favorite golf courses are Victoria National GC near Evansville, Indiana, and Wolf Run GC. He would like to play Augusta National. Favorite teams are the Notre Dame Fighting Irish, the TCU Horned Frogs, the Dallas Cowboys and the Indianapolis Colts. Only drinks milk or water. Favorite TV show is "How I Met Your Mother," and "Pirates of the Caribbean" is his favorite movie. Peyton Manning and Tiger Woods are his favorite athletes to watch, and Eminem is his favorite entertainer. San Francisco is his favorite place to visit, and St. Lucia is his favorite vacation spot...Would have his dad and brothers in his dream foursome.

#### **PLAYER STATISTICS:**

Driving Distance	295.9	(51)
Driving Accuracy Percentage	62.32%	(95)
Greens in Regulation Percentage	68.89%	(49)
Putting Average	1.785	(62)

#### **MISC STATISTICS:**

#### LARGEST WEB.COM TOUR PAYCHECK

\$24,933-2011 Nationwide Children's Hospital Invitational/T9

Year	Events Played	Cuts Made	1st	2nd	3rd	Top 10	Top 25	Earnings	Money Rank
2012	26	14				1	3	71,771	80
2011	25	8				2	5	82,427	72
Total	51	22				3	8	154,198	501

## Sam Saunders



**EXEMPT STATUS:** Fully Exempt: Top Finisher from Prior Year **RESIDENCE:** Fort Collins, Colorado

Money List (26-60) FAMILY: Wife, Kelly

HEIGHT: 6-0 SPECIAL INTERESTS: Cycling, outdoor sports

**EDUCATION:** Clemson University BIRTHDATE: July 30, 1987 TURNED PRO: 2009

## **WEB.COM TOUR BEST FINISHES:**

T2-2012 Utah Championship Presented by Utah Sports Commission

WEIGHT: 175

BIRTHPLACE: Orlando, Florida

## **BEST 2012 WEB.COM TOUR FINISHES:**

T2-Utah Championship Presented by Utah Sports Commission.

#### 2012 HIGHLIGHTS:

Made the cut in 13 of 23 starts and had three top-10 finishes. Had a strong week at the BMW Charity Pro-Am, where he finished T5, just two strokes out of a playoff. The former Clemson star moved into contention early Sunday with four straight birdies on the front nine but managed only one more in his final

11 holes...Enjoyed his career-best showing in mid-July, at the Utah Championship. Shot four underpar rounds at Willow Creek CC, including a finalround 67 to T2 with three other players, a stroke behind winner Doug LaBelle II...Was T8 at the Neediest Kids Championship in October, thanks to a 4under 66 in the opening round...Finished T13 at the Web.com Tour Championship to close the season, moving up three spots on the money list, to No. 50.

#### **PERSONAL:**

Biggest thrill in golf are his four holes-inones...Biggest thrill outside golf is spending time with his nieces and nephews...Favorite course he has played is Wade Hampton GC (Cashiers, N.C). The course he would like to play is Pine Valley. Never travels without his music. Follows the Florida Gators and Pittsburgh Steelers...Watches "The Big Bang Theory," and his favorite movie is "The Social Network." Listens to the Red Hot Chili Peppers. Enjoys watching Roger Federer play tennis...Favorite gadget is his bike...Favorite vacation spot is his home. Twitter account is @samsaunder87...Not many people know that he caught a 10-foot alligator. Supports the Arnold and Winnie Palmer Hospital and is the Palmers' grandson.

### **PLAYER STATISTICS:**

JOINED TOUR: 2012

300.3	(31)
61.50%	(103)
67.26%	(83)
1.781	(53)
	61.50% 67.26%

## MISC STATISTICS:

#### LARGEST WEB.COM TOUR PAYCHECK

\$36,300-2012 Utah Championship Presented by Utah Sports Commission/T2

### **WEB.COM TOUR CAREER SUMMARY**

Year	Events Played	Cuts Made	1st	2nd	3rd	Top 10	Top 25	Earnings	Money Rank
2012	23	13		1		3	5	122,149	50
2011	5	3				1	1	19,350	144
2010	5	2						4,751	220
2009	1								
Total	35	18		1		4	6	146,250	516

Year	Events Played	Cuts Made	1st	2nd	3rd	Top 10	Top 25	FedExCup Pts	FedExCup Rank	Earnings	Money Rank
2012	4	1								12,224	_
2011	8	2					1			132,525	
2010	7	3					1			95,226	
2006A	1										
Total	21	7					2			255,159	

## **Jason Schultz**



EXEMPT STATUS: Conditionally Exempt: Web.com Tour - Past FAMILY: Wife, Stacey; Riley Victoria (10/25/05)

Champion / 2004-2009

**HEIGHT:** 5-10 WEIGHT: 180

BIRTHDATE: March 29, 1973 BIRTHPLACE: Tampa, Florida

RESIDENCE: Dallas, Texas

SPECIAL INTERESTS: Reading, running, music

EDUCATION: University of Missouri (1996, Hotel and Restaurant

Management)

**TURNED PRO: 1996, 2006** Web.com Tour Graduate (2005)

JOINED TOUR: 1999

## **WEB.COM TOUR VICTORIES (1):**

2005 Chattanooga Classic

## **BEST 2012 WEB.COM TOUR FINISHES:**

T8-Midwest Classic Presented by Cadillac.

## 2012 HIGHLIGHTS:

Received a sponsor exemption into the Midwest Classic in Kansas City and responded with a T8 finish, his best showing on Tour since a T2 at the 2010 Price Cutter Charity Championship. Posted all four scores in the 60s and wound up five shots back of winner Shawn Stefani.

## PERSONAL:

His grandfather started him in golf at age 11, buying him a set of clubs and a junior club membership...Lists his grandfather Bob Bushmeyer and Jack Nicklaus as his heroes...Has worked as a substitute teacher.

#### **PLAYER STATISTICS:**

Driving Distance	285.4	(N/A)
Driving Accuracy Percentage	61.13%	(N/A)
Greens in Regulation Percentage	64.40%	(N/A)
Putting Average	1.764	(N/A)

#### **MISC STATISTICS:**

LARGEST WEB.COM TOUR PAYCHECK \$81,000-2005 Chattanooga Classic/1

#### **WEB.COM TOUR CAREER SUMMARY**

Year	Events Played	Cuts Made	1st	2nd	3rd	Top 10	Top 25	Earnings	Money Rank
2012	11	4				1	2	24,795	146
2011	24	15					3	55,726	88
2010	11	5		1		1	1	54,844	95
2009	21	7				1	4	45,351	111
2008	26	15				1	5	79,192	87
2007	5	3					2	18,895	175
2006	2								
2005	26	24	1			6	11	230,407	15
2004	22	16			1	5	9	139,418	40
2003	23	9				2	5	53,463	84
2002	1								
2001	17	10				1	3	28,047	116
1999	13	2						1,932	194
1998	2	1					1	2,025	201
1997	2								
1996	1								
Total	207	111	1	1	1	18	46	734,096	84

Year	Events Played	Cuts Made	1st	2nd	3rd	Top 10	Top 25	FedExCup Pts	FedExCup Rank	Earnings	Money Rank
2010	1	1								13,845	
2007	22	9						197	197	163,244	203
2006	28	10					2			147,424	204
1999	1										
Total	52	20					2			324,512	

# Warren Schutte (SKOO-tuh)



**EXEMPT STATUS:** Conditionally Exempt: Minor Medical

HEIGHT: 6-2 WEIGHT: 245

**BIRTHDATE:** September 21, 1971 **BIRTHPLACE:** Durban, South Africa

RESIDENCE: Phoenix, Arizona

FAMILY: Wife, Joan; Hayden Thomas (3/21/03), Abigayle Eve

(11/13/04)

SPECIAL INTERESTS: Fishing

**EDUCATION:** University of Nevada-Las Vegas

TURNED PRO: 1993

**WEB.COM TOUR BEST FINISHES:** 

T12-2004 Envirocare Utah Classic

2012 HIGHLIGHTS:

Has not played since the 2008 campaign...Will continue his Minor Medical Exemption in 2013.

MISC STATISTICS:

**LARGEST WEB.COM TOUR PAYCHECK \$8,550**–2004 Envirocare Utah Classic/T12

## **WEB.COM TOUR CAREER SUMMARY**

Year	Events Played	Cuts Made	1st	2nd	3rd	Top 10	Top 25	Earnings	Money Rank
2008	1								
2007	6	2						4,479	248
2005	5	1						1,568	318
2004	23	10					2	28,668	123
2001	1								
2000	18	8					2	22,013	135
1997	2								
1996	1								
1994	5	2						1,363	207
1993	2	1						315	284
Total	64	24					4	58,405	742

Year	Events Played	Cuts Made	1st	2nd	3rd	Top 10	Top 25	FedExCup Pts	FedExCup Rank	Earnings	Money Rank
2010	1	1								8,471	
2003	1										
2000	1	1								13,578	
1997	2	1								16,888	246
1995	1										
1994	2	1								1,990	318
1993A	2										
1993	4	1					1			10,875	238
1992	1										
Total	15	5					1			51,802	

## **Richard Scott**



EXEMPT STATUS: Fully Exempt: Top Finisher from Prior Year RESIDENCE: St. Simon's Island, Georgia

Money List (26-60) FAMILY: Wife, Alexa

HEIGHT: 5-8 SPECIAL INTERESTS: Music, fishing, reading

WEIGHT: 160 EDUCATION: University of Georgia (2006, Political Science)

BIRTHDATE: October 2, 1983 TURNED PRO: 2006
BIRTHPLACE: Windsor, Ontario, Canada JOINED TOUR: 2012

#### **WEB.COM TOUR BEST FINISHES:**

3–2012 United Leasing Championship at Victoria National Golf Club

#### **BEST 2012 WEB.COM TOUR FINISHES:**

3-United Leasing Championship at Victoria National Golf Club.

### 2012 HIGHLIGHTS:

Made the cut in 11 of 23 starts and had four top-10 finishes to wind up the year No. 53 on the money list...Collected his first career Web.com Tour top-10, with a T4 at the South Georgia Classic, where he was T4 in Driving Accuracy...Shot a 7-under 65 in the third round of the United Leasing Championship,

which got him into contention and two shots off the pace after 54 holes. Final day 71 left him in solo third and one shot out of a playoff at Victoria National GC. Solid ball-striking week in Indiana helped him lead the field in Driving Accuracy. Was also T10 in Greens in Regulation...In his next start, at the Utah Championship outside Salt Lake City, he had four under-par rounds, including a Sunday 66, to T9...Would not crack the top-10 the rest of the year and added only one top-25, a T19 at the Price Cutter Charity Championship.

#### PERSONAL:

Biggest thrill in golf was being part of Georgia's 2005 NCAA Championship team...Favorite teams are the Georgia Bulldogs, Detroit Tigers and Detroit Lions...Favorite TV show is "NCIS," and his favorite movie is "Pulp Fiction."...Favorite website

is thechive.com...Likes to visit New York...Twitter account is @RScottgolf...Carries Power Bars and trail mix in his bag for snacks...Not many people know he worked in a restaurant kitchen in high school...Favorite motto is "Failure is not fatal, but failure to change might be."...Supports the Humane Society and American Cancer Society.

## **PLAYER STATISTICS:**

Driving Distance	292.2	(75)
Driving Accuracy Percentage	71.33%	(14)
Greens in Regulation Percentage	69.23%	(43)
Putting Average	1.831	(130)

#### **MISC STATISTICS:**

#### LARGEST WEB.COM TOUR PAYCHECK

**\$37,400**–2012 United Leasing Championship at Victoria National Golf Club/3

### **WEB.COM TOUR CAREER SUMMARY**

Year	Events Played	Cuts Made	1st	2nd	3rd	Top 10	Top 25	Earnings	Money Rank
2012	23	11			1	4	6	113,619	53
2011	1								
2008	1								
Total	26	12			1	4	6	115,329	568

Year	Events Played	Cuts Made	1st	2nd	3rd	Top 10	Top 25	FedExCup Pts	FedExCup Rank	Earnings	Money Rank
2011	1	1								8,400	
2007	1										
2006A	1	1									
2005A	1										
2004A	1										
2003A	1										
Total	6	2								8,400	

## **Mark Silvers**



**EXEMPT STATUS:** Conditionally Exempt: 16th qualifier from Quali-

fying Tournament, Money List 61-100

HEIGHT: 6-0

**WEIGHT:** 170

BIRTHDATE: November 5, 1986 BIRTHPLACE: Savannah, Georgia RESIDENCE: Savannah, Georgia

FAMILY: Single

SPECIAL INTERESTS: Working out, guitar, boating

**EDUCATION:** University of South Carolina (2009, Finance)

TURNED PRO: 2009

JOINED TOUR: 2013

2012 HIGHLIGHTS:

Competed on the NGA Hooters Tour, where he posted nine top-10 finishes in his 13 starts on that circuit...Best showing came in April when he won the Avoca Classic... Was also T2 at the NGA Tour Classic in July...Earned the NGA Tour Achievement Award...Competed on the "Big Break-Greenbrier" on Golf Channel...Lone start on the Web.com Tour came in August when he missed the cut at the News

Sentinel Open in Knoxville.

**PLAYER STATISTICS:** 

**Driving Distance** 280.3 (N/A) **Driving Accuracy Percentage** 39.29% (N/A) Greens in Regulation Percentage (N/A) 61.11% **Putting Average** 

1.818 (N/A)

## **WEB.COM TOUR CAREER SUMMARY**

Year	Events Played	Cuts Made	1st	2nd	3rd	Top 10	Top 25	Earnings	Money Rank
2012	1								
2011	1								
Total	2								

Year	Events Played	Cuts Made	1st	2nd	3rd	Top 10	Top 25	FedExCup Pts	FedExCup Rank	Earnings	Money Rank
2010	1										
Total	1										

## Michael Sim



EXEMPT STATUS: Conditionally Exempt: Web.com Tour - Past RESIDENCE: Scottsdale, Arizona

Champion / 2004-2009 FAMILY: Single

HEIGHT: 6-0 WEIGHT: 150

**TURNED PRO: 2005** BIRTHDATE: October 23, 1984

BIRTHPLACE: Aberdeen, Scotland JOINED TOUR: 2006

## WEB.COM TOUR VICTORIES (4):

2006 PalmettoPride Classic. 2009 Stonebrae Classic. 2009 BMW Charity Pro-Am. 2009 Christmas In October Presented by Kansas City Crusaders

### **BEST 2012 WEB.COM TOUR FINISHES:**

T13-Pacific Rubiales Colombia Championship presented by Samsung.

#### 2012 HIGHLIGHTS:

Made the cut in five of 14 starts on Tour. Had a pair of top-25 finishes, including a T13 at the seasonopening Pacific Rubiales Colombia Championship.

## **PERSONAL:**

Born in Scotland but moved from Aberdeen to Australia at age 5 and became an Australian citizen in 1991. His father, George, an accountant, played off a single-digit handicap and was a member at Royal Aberdeen GC.

## **PLAYER STATISTICS:**

SPECIAL INTERESTS: Body boarding, fast cars

Web.com Tour Graduate (2006, 2009)

Driving Distance	292.1	(77)
Driving Accuracy Percentage	57.89%	(121)
Greens in Regulation Percentage	63.41%	(129)
Putting Average	1.789	(69)

#### **MISC STATISTICS:**

LARGEST WEB.COM TOUR PAYCHECK \$126,000-2009 BMW Charity Pro-Am/1

## **WEB.COM TOUR CAREER SUMMARY**

Year	Events Played	Cuts Made	1st	2nd	3rd	Top 10	Top 25	Earnings	Money Rank
2012	14	5					2	24,016	149
2009	14	12	3	2	1	9	11	644,142	1
2008	7	3					2	20,155	147
2007	2	1					1	10,200	210
2006	17	12	1	1		3	5	220,432	19
Total	54	33	4	3	1	12	21	918,945	40

Year	Events Played	Cuts Made	1st	2nd	3rd	Top 10	Top 25	FedExCup Pts	FedExCup Rank	Earnings	Money Rank
2011	19	5						233	233	47,403	225
2010	20	13		1	2	3	7	45	45	1,338,926	65
2009	3	3					1			130,188	200
2008	7	6				1	3	223	223	269,864	187
2007	17	9				1	4	169	169	399,900	162
2006	1										
2005A	1										
Total	68	36		1	2	5	15			2,186,281	

## **Michael Sims**



**EXEMPT STATUS:** Conditionally Exempt: 10th qualifier from Quali-

fying Tournament, Money List 61-100

**HEIGHT:** 6-0 **WEIGHT:** 178

BIRTHDATE: January 30, 1979
BIRTHPLACE: Warwick, Bermuda
RESIDENCE: St. Simons Island, Georgia

FAMILY: Single

SPECIAL INTERESTS: Skiing, skydiving

EDUCATION: University of Rhode Island (2001, Business Adminis-

tration)

TURNED PRO: 2002

JOINED TOUR: 2007

#### **WEB.COM TOUR BEST FINISHES:**

T9–2009 Chitimacha Louisiana Open Pres'd by Dynamic Industries. T9–2009 Preferred Health Systems Wichita Open. T9–2011 Price Cutter Charity Championship Presented by Dr Pepper

## **INTERNATIONAL VICTORIES:**

(1): 2005 Bermuda Open.

#### 2012 HIGHLIGHTS:

Did not play on the Web.com Tour. Played on the eGolf Professional Tour, where he finished eighth on the money list, with \$54,839 in earnings...Had six top-10 finishes, including a runner-up finish at the Southern Open, thanks to a second-round 59...Was also T4 at the Irish Creek Classic.

the men and women overseas in the military who are protecting our freedom...Got his start in golf from his dad.

legendary instructor Bob Toski...Lists his heroes as

**MISC STATISTICS:** 

LARGEST WEB.COM TOUR PAYCHECK \$23,000-2009 Soboba Classic/T11

### **PERSONAL:**

Attended a Florida boarding school for two years and during that time received occasional lessons from

Year	Events Played	Cuts Made	1st	2nd	3rd	Top 10	Top 25	Earnings	Money Rank
2011	22	6				1	3	38,279	110
2010	14	2						3,718	231
2009	24	13				2	6	96,927	61
2007	27	9				1	2	39,102	120
2006	1								
2002	6	2					1	6,269	202
Total	94	32				4	12	184,295	461

# **Sonny Skinner**



**EXEMPT STATUS:** Conditionally Exempt: Veteran Member

**HEIGHT:** 5-9 **WEIGHT:** 170

BIRTHDATE: August 18, 1960
BIRTHPLACE: Portsmouth, Virginia
RESIDENCE: Sylvester, Georgia

FAMILY: Wife, Algenia; Marlee (12/30/94)

SPECIAL INTERESTS: Family, beach, traveling, church

EDUCATION: Abraham Baldwin Agricultural College (1982), Shorter

College

TURNED PRO: 1982

Q-SCHOOL: 1989, 1991, 1996, 1997

JOINED TOUR: 1993

## **WEB.COM TOUR VICTORIES (2):**

1993 NIKE Shreveport Open. 1994 NIKE Dominion

Open

## 2012 HIGHLIGHTS:

Played in eight Champions Tour events, with his best finish a T31 at the Insperity Championship.

## **PERSONAL:**

Got started in golf by caddying for his father, Henry...Currently is a teaching professional at River Pointe GC in Albany, Ga., and was honored by the PGA of America as its 2008 PGA Professional of the Year

## **MISC STATISTICS:**

**LARGEST WEB.COM TOUR PAYCHECK \$36,000**–1994 NIKE Dominion Open/1

#### **WEB.COM TOUR CAREER SUMMARY**

Year	Events Played	Cuts Made	1st	2nd	3rd	Top 10	Top 25	Earnings	Money Rank
2010	7	4						8,537	188
2009	5								
2008	10	3					1	16,803	153
2007	4								
2006	4								
2005	7								
2004	27	9				2	4	50,768	89
2003	26	11				2	5	55,371	81
2002	25	6					1	16,926	147
2001	24	21			1	4	11	143,951	26
2000	28	20				3	9	99,292	54
1999	14	2						1,354	207
1997	5								
1996	26	10					3	11,003	118
1995	27	20				1	6	32,789	58
1994	27	23	1	1		7	13	112,178	11
1993	24	15	1	1		2	5	54,998	27
1992	4	1						740	260
1991	6	2				1	2	4,497	138
1990	2								
Total	302	147	2	2	1	22	60	609,207	120

Year	Events Played	Cuts Made	1st	2nd	3rd	Top 10	Top 25	FedExCup Pts	FedExCup Rank	Earnings	Money Rank
2010	1										
2008	1										
2007	1										
2006	1	1								9,646	
1998	31	14					3			109,418	179
1997	25	9					1			46,328	206
1993	1	1								1,557	323
1992	28	9					1			26,454	201
1991	2	2								4,013	260
1990	27	11					2			29,565	193
Total	118	47					7			226,981	

## **CHAMPIONS TOUR CAREER SUMMARY**

Year	Events Played	Cuts Made	1st	2nd	3rd	Top 10	Top 25	Earnings	Money Rank
2012	8	8						44,567	102
2011	2	2						9,360	149
2010	3	3					1	35,365	107
Total	14	14					1	90,660	394

# **Roger Sloan**



**EXEMPT STATUS:** Fully Exempt: # Nearest 50 - 28th Web.com Tour

qualifier at 2012 PGA TOUR Qualifying Tournament

HEIGHT: 6-2

WEIGHT: 175

BIRTHDATE: May 15, 1987

BIRTHPLACE: Calgary, Alberta, Canada

FAMILY: Single

EDUCATION: University of Texas at El Paso (2009, Finance)

TURNED PRO: 2009

RESIDENCE: Houston, Texas

JOINED TOUR: 2013

## **WEB.COM TOUR BEST FINISHES:**

T47-2012 Mylan Classic

## **BEST 2012 WEB.COM TOUR FINISHES:**

T47-Mylan Classic.

## 2012 HIGHLIGHTS:

Monday qualifier at the Mylan Classic, where he finished T47 in his first career Web.com Tour start.

#### PERSONAL:

Favorite golf memory was shooting a 58 and losing money to his dad...If he didn't play golf, says he would be playing in the NHL...Favorite website is stumbleupon.com...Twitter account is @rogersloan87...Always carries Gatorade G2 in his golf bag.

## **PLAYER STATISTICS:**

Driving Distance	287.9	(N/A)
Driving Accuracy Percentage	64.29%	(N/A)
Greens in Regulation Percentage	70.83%	(N/A)
Putting Average	1.765	(N/A)

## **MISC STATISTICS:**

**LARGEST WEB.COM TOUR PAYCHECK \$2,136**–2012 Mylan Classic/T47

#### **WEB.COM TOUR CAREER SUMMARY**

Year	Events Played	Cuts Made	1st	2nd	3rd	Top 10	Top 25	Earnings	Money Rank
2012	1	1						2,136	248
Total	2	1						2,136	

Year	Events Played	Cuts Made	1st	2nd	3rd	Top 10	Top 25	FedExCup Pts	FedExCup Rank	Earnings	Money Rank
2011	1										
Total	1										

# **Byron Smith**



**EXEMPT STATUS:** Fully Exempt: # Nearest 50 - 26th Web.com Tour

qualifier at 2012 PGA TOUR Qualifying Tournament

**HEIGHT:** 6-0 **WEIGHT:** 185

BIRTHDATE: March 31, 1981

BIRTHPLACE: Palm Springs, California

**RESIDENCE:** Palm Desert, California

FAMILY: Single

SPECIAL INTERESTS: Bass guitar

**EDUCATION:** Pepperdine University (2003, Philosophy)

TURNED PRO: 2003

JOINED TOUR: 2013

#### **WEB.COM TOUR BEST FINISHES:**

T25-2009 Ford Wayne Gretzky Classic Presented by Samsung

by camoung

## **BEST 2012 WEB.COM TOUR FINISHES:**

T48-Panama Claro Championship.

#### PERSONAL:

Lettered all fours year in high school in soccer...Made his first hole-in-one at Presidio Hills at age 10...If he weren't a golfer, would be a bass player in a band...Is a big Los Angeles Lakers fan...Never travels without music and headphones...Twitter account is @lowsizzlers...Not many people know he is half-Mexican.

#### **PLAYER STATISTICS:**

Driving Distance	311.8	(N/A)
Driving Accuracy Percentage	66.07%	(N/A)
Greens in Regulation Percentage	72.22%	(N/A)
Putting Average	1.904	(N/A)

## MISC STATISTICS:

## LARGEST WEB.COM TOUR PAYCHECK

**\$6,241**–2009 Ford Wayne Gretzky Classic Presented by Samsung/T25

Year	Events Played	Cuts Made	1st	2nd	3rd	Top 10	Top 25	Earnings	Money Rank
2010	2								
2009	3	2					1	8,597	200
2008	2	1						2,219	256
2007	3	2						5,081	237
2004	1								
Total	12	6					1	18,011	

## **Nate Smith**



EXEMPT STATUS: Conditionally Exempt: Web.com Tour - Past FAMILY: Single

Champion / 2010, 2011 SPECIAL INTERESTS: Fishing

**HEIGHT:** 6-2 **WEIGHT:** 165

BIRTHDATE: August 7, 1983

**BIRTHPLACE:** Santa Monica, California **RESIDENCE:** Santa Cruz, California

**EDUCATION:** Duke University (2006, Cultural Anthropology) **TURNED PRO:** 2006

Web.com Tour Alumnus

JOINED TOUR: 2010

### **WEB.COM TOUR VICTORIES (1):**

2010 WNB Golf Classic

#### **BEST 2012 WEB.COM TOUR FINISHES:**

T14-WNB Golf Classic.

#### 2012 HIGHLIGHTS:

Made the cut in 11 of 23 Web.com Tour starts and had a pair of top-25 finishes. Finished T19 at the Mylan Classic and then added a T14 at the WNB Golf Classic, his only tournament of the year where he posted four sub-par scores.

### PERSONAL:

Lists Alistair Dyer as an instructor...Favorite course he's played is Cypress Point GL and looks forward to playing Augusta National. Never travels without his "lucky blankie."...First car was a Honda Civic. Now drives Ford Explorer...Favorite college team is Duke University and favorite professional team is the San Francisco 49ers...Enjoys watching "The Office" and "Entourage."...Favorite movies are "Wedding Crashers" and "Dumb and Dumber."...Favorite entertainer is Tupac Shakur...Other favorites include Japanese food, Michael Jordan and vacationing in Hawaii...Puts his father, Tiger Woods and Jordan in his dream foursome. Involved with The First Tee of

Monterey in California.

#### **PLAYER STATISTICS:**

Driving Distance	280.6	(127)
Driving Accuracy Percentage	66.03%	(58)
Greens in Regulation Percentage	64.33%	(120)
Putting Average	1.779	(49)

#### **MISC STATISTICS:**

LARGEST WEB.COM TOUR PAYCHECK \$94,500-2010 WNB Golf Classic/1

## **WEB.COM TOUR CAREER SUMMARY**

Year	Events Played	Cuts Made	1st	2nd	3rd	Top 10	Top 25	Earnings	Money Rank
2012	23	11					2	36,020	122
2011	3								
2010	28	16	1			3	8	199,212	27
Total	55	28	1			3	10	237,227	379

Year	Events Played	Cuts Made	1st	2nd	3rd	Top 10	Top 25	FedExCup Pts	FedExCup Rank	Earnings	Money Rank
2011	24	8						197	197	154,814	201
Total	24	8								154,814	

## **Brian Smock**



**EXEMPT STATUS:** Fully Exempt: Major Medical

**HEIGHT:** 5-10 **WEIGHT:** 215

BIRTHDATE: March 1, 1973

**BIRTHPLACE**: Honolulu, Hawaii **RESIDENCE**: Coronado, California

**WEB.COM TOUR BEST FINISHES:** 

T2–2008 Utah Championship Presented by Zions Bank. T2–2009 Miccosukee Championship. 2–2010 Panama CLARO Championship. T2–2012 Panama Claro Championship

## **BEST 2012 WEB.COM TOUR FINISHES:**

T2-Panama Claro Championship.

## 2012 HIGHLIGHTS:

Made the cut in seven of 14 starts on Tour but had his season halted by back problems. Began the year

FAMILY: Wife, Aidan; Ty Wesley (7/2/08); Quinn Kathleen (9/21/10)

SPECIAL INTERESTS: Steely Dan, taking his dogs to the beach,

sports

**EDUCATION:** Fresno State University

TURNED PRO: 1994

JOINED TOUR: 1997

#### **PLAYER STATISTICS:**

Driving Distance	295.3	(55)
Driving Accuracy Percentage	63.59%	(83)
, ,		, ,
Greens in Regulation Percentage	68.06%	(64)
Putting Average	1.805	(99)

## MISC STATISTICS:

#### LARGEST WEB.COM TOUR PAYCHECK

**\$70,400**–2011 Nationwide Children's Hospital Invitational/T4

## **PERSONAL:**

that category.

His uncle, Ernie Gonzalez, won the PGA TOUR's 1986 Pensacola Open and played on TOUR from 1985-90. Attended Coronado High School in California. Biggest thrill outside golf is being a father. Favorite food is ribs.

with a T11 at the Pacific Rubiales Colombia Championship...Came back the following week to T2 at

the Panama Claro Championship. Moved into con-

tention with a second-round 64. Had only one other

top-25 finish during the season...Will play on a Major

Medical Exemption in 2013 and will have 13 starts in

### **WEB.COM TOUR CAREER SUMMARY**

Year	Events Played	Cuts Made	1st	2nd	3rd	Top 10	Top 25	Earnings	Money Rank
2012	14	7		1		1	3	69,028	83
2011	23	10				3	5	136,037	42
2010	27	18		1		4	9	185,050	32
2009	22	11		1	1	4	7	151,560	40
2008	15	9		1		3	4	89,056	76
2007	22	14				2	4	72,793	82
2006	2	1						2,940	244
2005	23	10					1	25,811	134
2004	1	1						1,425	347
2002	1								
2001	3	1					1	6,163	199
1997	11	1						490	268
Total	164	83		4	1	17	34	740,352	80

Year	Events Played	Cuts Made	1st	2nd	3rd	Top 10	Top 25	FedExCup Pts	FedExCup Rank	Earnings	Money Rank
2011	1										
Total	1										

## Joey Snyder III



EXEMPT STATUS: Fully Exempt: # Nearest 50 - 23rd Web.com Tour SPECIAL INTERESTS: Fishing, outdoor activities

qualifier at 2012 PGA TOUR Qualifying Tournament

HEIGHT: 6-2 WEIGHT: 225

BIRTHDATE: June 7, 1973

BIRTHPLACE: Springville, New York RESIDENCE: Scottsdale, Arizona

FAMILY: Wife, Dana; Sophie (7/27/06), Caroline (11/7/08)

EDUCATION: Arizona State University (1996, Business Manage-

ment)

TURNED PRO: 1996

Q-SCHOOL: 2004

Web.com Tour Alumnus JOINED TOUR: 1998

## **WEB.COM TOUR BEST FINISHES:**

T3-1998 NIKE Carolina Classic. T3-1998 NIKE

Greensboro Open

der issues that stem from second season on TOUR in 2006...Granted Major Medical Extension...In his eighth and final TOUR start of the season, the Children's Miracle Network Hospitals Classic, ended in style with a T9 at Disney World. Posted a finalround, 6-under 66 to net the top-10 finish.

exemption to play in the 2005 FBR Open when FBR Open Chairman Bryon Carney offered him the spot during his wedding rehearsal dinner in late 2004.

#### 2012 HIGHLIGHTS:

Between May and August, made seven PGA TOUR and seven Web.com Tour starts, missing the cut in each. Did not play much on TOUR for the fifth consecutive season due to neck and shoul-

#### PERSONAL:

Worked on the range and in the bag room at TPC Scottsdale while growing up. Received a sponsor | \$16,313-1998 NIKE Carolina Classic/T3

## MISC STATISTICS:

LARGEST WEB.COM TOUR PAYCHECK

#### **WEB.COM TOUR CAREER SUMMARY**

Year	Events Played	Cuts Made	1st	2nd	3rd	Top 10	Top 25	Earnings	Money Rank
2012	7								
2011	5								
2000	1								
1999	26	11				1	3	20,684	95
1998	29	18			2	3	8	61,533	47
1997	1	1						1,403	212
1996	1	1						525	271
Total	70	31			2	4	11	84,144	645

Year	Events Played	Cuts Made	1st	2nd	3rd	Top 10	Top 25	FedExCup Pts	FedExCup Rank	Earnings	Money Rank
2012	8	1				1	1			112,800	206
2006	6	1								13,432	253
2005	31	20				3	8			1,042,696	72
1996	1										
Total	48	22				4	9			1,168,928	423

## **Ryan Spears**



**EXEMPT STATUS:** Fully Exempt: # Nearest 50 - 30th Web.com Tour

qualifier at 2012 PGA TOUR Qualifying Tournament

**FAMILY:** Single

HEIGHT: 5-9

SPECIAL INTERESTS: Traveling

RESIDENCE: Wichita, Kansas

WEIGHT: 198

**EDUCATION:** Wichita State University (2009, Sports Administration)

**BIRTHDATE:** February 2, 1986

TURNED PRO: 2009

BIRTHPLACE: Midwest City, Oklahoma JOINED TOUR: 2013

**NATIONAL TEAMS:** 

PERSONAL:

PLAYER STATISTICS:

U.S./Japan Cup (1), 2008.

Has worked as a transporter at an Autocraft store in Wichita since college...If he were not a golfer, would want to be a comedian or actor...Always gets rid of his ball after a bogey...Is an Oklahoma City Thunder fan...Twitter account is @Spearzy\_golf34...Loves playing video games...Supports the

Driving Distance 296.3 (N/A)
Driving Accuracy Percentage 75.00% (N/A)
Greens in Regulation Percentage 66.67% (N/A)
Putting Average 1.792 (N/A)

Salvation Army.

**MISC STATISTICS:** 

LARGEST WEB.COM TOUR PAYCHECK \$1,875–2013 Panama Claro Championship/T56

## 2012 HIGHLIGHTS:

Missed the cut at the Midwest Classic after gaining entry as a Monday qualifier.

## **WEB.COM TOUR CAREER SUMMARY**

Year	Events Played	Cuts Made	1st	2nd	3rd	Top 10	Top 25	Earnings	Money Rank
2012	1								
2011	2	1						1,288	304
2010	1								
2009	1								
Total	6	2						3,163	

Year	Events Played	Cuts Made	1st	2nd	3rd	Top 10	Top 25	FedExCup Pts	FedExCup Rank	Earnings	Money Rank
2009	1										
Total	1										

## Paul Stankowski



EXEMPT STATUS: Fully Exempt: # Nearest 50 - 16th Web.com Tour FAMILY: Wife, Regina; Joshua (8/11/99), Katelyn (2/25/02)

qualifier at 2012 PGA TOUR Qualifying Tournament

HEIGHT: 6-0

WEIGHT: 190

BIRTHDATE: December 2, 1969 BIRTHPLACE: Oxnard, California

RESIDENCE: Flower Mound, Texas

SPECIAL INTERESTS: Spending time with family and friends, all

sports

EDUCATION: University of Texas-El Paso

TURNED PRO: 1991

Q-SCHOOL: 1993, 1995, 2006

Web.com Tour Alumnus

## **WEB.COM TOUR VICTORIES (1):**

1996 NIKE Louisiana Open

#### **BEST 2012 WEB.COM TOUR FINISHES:**

T22-BMW Charity Pro-Am presented by SYNNEX Corporation.

#### 2012 HIGHLIGHTS:

Made four of eight cuts on TOUR and finished No. 218 in the FedExCup standings...Played primarily on the Web.com Tour, making nine cuts in 16 starts. Managed just one top-25 finish on either Tour, a T22 at the Web.com Tour's BMW Charity Pro-Am.

## **PERSONAL:**

First played golf on Easter Sunday in 1978; 18 years later, won BellSouth Classic on Easter. Uncertain

he would return to Masters, so he bought souvenir glass, filled it with bunker sand and placed his tee and ball inside as remembrance of first visit to Augusta National in 1996. Returned in 1997 and 1998. Underwent LASIK surgery in September 1998.

## MISC STATISTICS:

LARGEST WEB.COM TOUR PAYCHECK \$45,000-1996 NIKE Louisiana Open/1

#### **WEB.COM TOUR CAREER SUMMARY**

Year	Events Played	Cuts Made	1st	2nd	3rd	Top 10	Top 25	Earnings	Money Rank
2012	16	9					1	25,407	143
2011	1								
2010	8	6					3	28,898	128
2009	12	3						7,031	210
2008	4	2					1	13,041	166
1996	2	2	1			1	2	46,800	43
1994	1								
1993	1	1						665	243
1992	3	1					1	1,296	212
1991	1	1						1,063	223
Total	49	25	1			1	8	124,201	549

Year	Events Played	Cuts Made	1st	2nd	3rd	Top 10	Top 25	FedExCup Pts	FedExCup Rank	Earnings	Money Rank
2012	8	4						218	218	47,793	225
2011	24	14					2	169	169	290,211	177
2010	18	13				2	6	146	146	666,591	137
2009	9	3					2	203	203	90,445	206
2008	13	5					3	207	207	156,077	210
2007	18	7					4	160	160	282,389	178
2006	22	13					3			319,597	171
2005	1										
2004	14	7				1	4			442,872	150
2003	21	13				4	6			719,436	89
2002	31	18				2	6			565,294	118
2001	27	19		1		2	5			743,603	69
2000	22	16				3	9			669,709	70
1999	28	11			1	2	6			362,889	113
1998	26	14				2	6			322,036	96
1997	29	22	1		1	5	15			929,405	21
1996	25	11	1			3	3			390,575	52
1995	31	15				1	3			144,558	133
1994	29	10				3	4			170,393	106
Total	396	215	2	1	2	30	87			7,313,873	176

## B.J. Staten (STAY-ton)



EXEMPT STATUS: Fully Exempt: Top Finisher from Prior Year FAMILY: Wife, Alisha; stepson, Kolton

Money List (26-60)

HEIGHT: 5-11 WEIGHT: 175

BIRTHDATE: September 22, 1977 BIRTHPLACE: Nashville, Tennessee RESIDENCE: Cottonwood Heights, Utah

SPECIAL INTERESTS: Fly fishing, skiing, playing the guitar EDUCATION: University of Houston (2000, Technology)

TURNED PRO: 2000 Q-SCHOOL: 2005

JOINED TOUR: 2007

#### **WEB.COM TOUR BEST FINISHES:**

2-2007 LaSalle Bank Open. 2-2010 Mexico Open Bicentenary. 2-2012 Winn-Dixie Jacksonville Open Presented by Planters

#### **BEST 2012 WEB.COM TOUR FINISHES:**

P2-Winn-Dixie Jacksonville Open Presented by Planters.

### 2012 HIGHLIGHTS:

Made the cut in half of his 26 starts and had six top-25 finishes to wind up the season No. 37 on the money list...Started the year with a T9 at the Panama Claro Championship...Added T3 at The Rex Hospital Open, where he missed on a playoff by one stroke. Opened with rounds of 66-68-66 for a 13-under total and a one-stroke lead after 54 holes.

Opening-round 66 featured five consecutive birdies on the front nine. Started the final round with a threeputt bogey, his only three-putt of the week. Shot a 1-over 72 at TPC Wakefield Plantation but earned enough to move up 34 places, to No. 31 on the money list...Held the 54-hole lead at the Winn-Dixie Jacksonville Open in October, with rounds of 68-66-68 for an 8-under total. Led by one heading into the final round at TPC Sawgrass' Dye's Valley Course. Carded a 2-under 68 that put him in a playoff with Russell Henley, a playoff he lost on the first extra hole when he made a double bogey. The secondplace finish was his best of the season and jumped him from 69 to 32 on the money list, earning him a spot in the Web.com Tour Championship.

### PERSONAL:

Began playing golf left-handed so his father could watch him on the range in front of him. Comes

from a big music family. His sister, Summerlee, is a singer/songwriter. First car was a Ford Mustang. Favorite pro team is the Dallas Cowboys. Favorite movie is the "The Shawshank Redemption." Favorite athlete to watch is Golf Channel commentator Jerry Foltz...Met his wife, Alisha, at the 2010 Utah Championship. The couple had a November 2011 wedding in Colorado.

## **PLAYER STATISTICS:**

Driving Distance	287.3	(102)
Driving Accuracy Percentage	68.36%	(31)
Greens in Regulation Percentage	67.00%	(85)
Putting Average	1.744	(6)

#### **MISC STATISTICS:**

LARGEST WEB.COM TOUR PAYCHECK \$81,000-2007 LaSalle Bank Open/2

#### WEB.COM TOUR CAREER SUMMARY

Year	Events Played	Cuts Made	1st	2nd	3rd	Top 10	Top 25	Earnings	Money Rank
2012	26	13		1	1	3	6	144,521	37
2011	24	12				4	9	127,010	48
2010	24	13		1	2	4	4	197,676	28
2009	17	8			1	2	5	95,499	64
2008	26	14				2	6	86,498	80
2007	23	14		1		5	9	193,091	28
2006	3	1						3,550	232
2005	3	1					1	4,530	230
2004	1	1						1,508	339
2003	1	1						2,708	274
2002	2	1						1,700	278
2001	2								
Total	153	80		3	4	20	40	860,285	51

Year	Events Played	Cuts Made	1st	2nd	3rd	Top 10	Top 25	FedExCup Pts	FedExCup Rank	Earnings	Money Rank
2007	7	3				1	1	188	188	175,505	200
2006	18	7				1	1			253,088	182
Total	25	10				2	2			428,593	

# **Brett Stegmaier**



**EXEMPT STATUS:** Fully Exempt: # Nearest 50 - 37th Web.com Tour

qualifier at 2012 PGA TOUR Qualifying Tournament

**HEIGHT:** 6-3 **WEIGHT:** 180

**BIRTHDATE:** July 2, 1983 **BIRTHPLACE:** Madison, Connecticut

icut

PERSONAL:

Remembers attending the PGA TOUR's Travelers Championship in Hartford as a child...Favorite websites are deadspin.com and foxnews.com...Not many people know that he is afraid of flying...Would

**RESIDENCE:** Vero Beach, Florida

FAMILY: Single

**SPECIAL INTERESTS:** Being lazy **EDUCATION:** University of Florida

TURNED PRO: 2006

JOINED TOUR: 2013

day.

**MISC STATISTICS:** 

many people know that he is afraid of flying...Would like to switch places with the director of the CIA for a \$5,863–2013 Panama Claro Championship/T21

## **WEB.COM TOUR CAREER SUMMARY**

T21-Panama Claro Championship.

**BEST 2012 WEB.COM TOUR FINISHES:** 

Year	Events Played	Cuts Made	1st	2nd	3rd	Top 10	Top 25	Earnings	Money Rank
2006	1	1						1,738	282
Total	2	2					1	7,600	

Year	Events Played	Cuts Made	1st	2nd	3rd	Top 10	Top 25	FedExCup Pts	FedExCup Rank	Earnings	Money Rank
2010	1										
2006	1										
Total	2										

## **Scott Sterling**



**EXEMPT STATUS:** Fully Exempt: # Nearest 50 - 7th Web.com Tour

qualifier at 2012 PGA TOUR Qualifying Tournament

HEIGHT: 5-9
WEIGHT: 155

**BIRTHDATE:** February 2, 1972 **BIRTHPLACE:** Beaumont, Texas

RESIDENCE: Baton Rouge, Louisiana

FAMILY: Wife, Stephanie; William (10/12/04), Jonathan (7/2/07)

SPECIAL INTERESTS: Fishing, music, family

**EDUCATION:** Louisiana State University (1994, General Studies)

TURNED PRO: 1995

Web.com Tour Graduate (2007)

JOINED TOUR: 2001

## WEB.COM TOUR VICTORIES (1):

2007 Jacob's Creek Open Championship

#### **BEST 2012 WEB.COM TOUR FINISHES:**

T38-Pacific Rubiales Colombia Championship presented by Samsung.

## 2012 HIGHLIGHTS:

Made the cut in nine of his 18 Web.com Tour starts but failed to muster a top-25 finish. Ended the year

No. 156 on the money list...Was T32 at the PGA TOUR Qualifying Tournament, two shots shy of gaining his Tour card. Played the final 39 holes at 10-under par and no bogeys, but his 15-under total was not enough to earn him a return to the PGA TOUR.

#### **PERSONAL:**

Avid fan of the band Pearl Jam...Is an LSU fan...Grew up a fan of the Houston Oilers and follows the New Orleans Saints...Enjoys Five Guys and Ruth's Chris.

#### **PLAYER STATISTICS:**

Driving Distance	282.9	(121)
Driving Accuracy Percentage	72.13%	(10)
Greens in Regulation Percentage	72.85%	(4)
Putting Average	1.865	(140)

#### **MISC STATISTICS:**

# LARGEST WEB.COM TOUR PAYCHECK \$113,684–2007 Jacob's Creek Open Championship/1

#### **WEB.COM TOUR CAREER SUMMARY**

Year	Events Played	Cuts Made	1st	2nd	3rd	Top 10	Top 25	Earnings	Money Rank
2012	18	9						19,585	156
2011	23	12				1	4	72,594	76
2010	24	13				2	6	99,441	68
2009	5	1				1	1	13,200	179
2007	28	17	1			4	7	216,323	21
2006	2	2						3,173	239
2005	27	7				1	2	37,466	111
2004	28	11				1	5	63,608	80
2003	28	16				3	7	94,017	53
2002	26	18				4	10	112,357	38
1999	7	1						383	274
1994	1								
1992A	1	1					1		
Total	219	109	1			17	43	735,899	81

Year	Events Played	Cuts Made	1st	2nd	3rd	Top 10	Top 25	FedExCup Pts	FedExCup Rank	Earnings	Money Rank
2009	16	9					4	155	155	318,597	168
2008	28	17				2	4	157	157	624,822	144
2006	1	1								20,280	
Total	45	27				2	8			963,699	

## **Brady Stockton**



**EXEMPT STATUS:** Conditionally Exempt: Minor Medical

**HEIGHT:** 6-4 **WEIGHT:** 190

**BIRTHDATE:** August 3, 1979 **BIRTHPLACE:** Winter Park, Florida

RESIDENCE: Cave Creek, Arizona

### 2012 HIGHLIGHTS:

Has missed the cut in all four of his starts. Shot 71-72 at the Chile Classic but missed the cut by two strokes...Won a playoff in early February at a Gateway Pro Tour event in Buckeye, Ariz., his third career victory on that circuit.

### PERSONAL:

Biggest thrill in golf was playing in the 2006 Waste Management Phoenix Open...Is a fan of the San Francisco Giants and attended numerous San Francisco spring training games while he was a stu-

dent at Arizona State. Likes watching San Francisco Giants' closer Brian Wilson pitch...Among his Arizona State teammates during his four years were Paul Casey, Jeff Quinney, Matt Jones, Chez Reavie and Alejandro Canizares...Watches "Entourage" and likes the movie "Anchorman." Favorite gadget is his computer. Favorite vacation spot is his couch. Not many people know that he hates talking

gadget is his computer. Favorite vacation spot is his couch...Not many people know that he hates talking on the phone...Finished third in the under-8 category at the Florida Pitch, Putt and Drive competition at age 5...Earned his black belt in taekwando, a martial art he studied between ages 5 and 13. He stopped when he began concentrating on golf...Has a dog he picked up from the pound, Kayla, a Rhodesian

ridgeback, labrador, pit bull terrier mix...Learned

FAMILY: Single

SPECIAL INTERESTS: Yoga, watching TV

EDUCATION: Arizona State University (2003, Interdisciplinary Stud-

ies)

TURNED PRO: 2004

JOINED TOUR: 2012

the game from his grandfather and became serious about the sport when his family lived in Jacksonville, Fla., and lived adjacent to Hidden Hills CC...Sister, Alisha Stockton Chwala, is his manager...Is no relation to PGA TOUR and Champions Tour veteran Dave Stockton.

#### **PLAYER STATISTICS:**

Driving Distance	273.9	(N/A
Driving Accuracy Percentage	39.13%	(N/A
Greens in Regulation Percentage	40.00%	(N/A)
Putting Average	1.972	(N/A

## **WEB.COM TOUR CAREER SUMMARY**

Year	Events Played	Cuts Made	1st	2nd	3rd	Top 10	Top 25	Earnings	Money Rank
2012	4								
Total	4								

Year	Events Played	Cuts Made	1st	2nd	3rd	Top 10	Top 25	FedExCup Pts	FedExCup Rank	Earnings	Money Rank
2006	1										
Total	1										

# Ryan Sullivan



**EXEMPT STATUS:** Conditionally Exempt: 65th qualifier from Quali-

fying Tournament, Money List 61-100

**HEIGHT:** 5-11 **WEIGHT:** 160

BIRTHDATE: May 3, 1989

BIRTHPLACE: Atlanta, Georgia

#### 2012 HIGHLIGHTS:

Made the cut in seven out of 17 eGolf Professional Golf Tour events. Finished fifth at the Championship at River Run, with help from a second-round 67. Fired a second-round 61 at the Southern Open, finished the tournament T38.

RESIDENCE: Winston-Salem, North Carolina

FAMILY: Single

SPECIAL INTERESTS: Running

**EDUCATION:** University of North Carolina-Wilmington

TURNED PRO: 2012

JOINED TOUR: 2013

## PERSONAL:

Favorite golf memory was making a hole-in-one at age 6 in a \$1-million shootout...Favorite teams are the Atlanta Braves and the North Carolina

Tarheels...Twitter account is @RSully1989...Dream foursome would include his dad, Arnold Palmer and Jack Nicklaus...Not many people know he is Irish...Supports the Ronald McDonald House.

## **Hudson Swafford**



EXEMPT STATUS: Fully Exempt: 2012 Tournament Winner

HEIGHT: 6-3 WEIGHT: 200

BIRTHDATE: September 9, 1987
BIRTHPLACE: Lakeland, Florida
RESIDENCE: Tallahassee, Florida

EDUCATION: University of Georgia (2011, Consumer Economics)

SPECIAL INTERESTS: Hunting, fishing

TURNED PRO: 2011

JOINED TOUR: 2012

FAMILY: Single

## **WEB.COM TOUR VICTORIES (1):**

2012 Stadion Classic at UGA

#### **BEST 2012 WEB.COM TOUR FINISHES:**

1-Stadion Classic at UGA.

#### 2012 HIGHLIGHTS:

Made the cut in 14 of 26 events during his rookie season on the Web.com Tour and finished No. 27 on the money list, thanks to a win and five other top-25 finishes...Fired a course-record, 9-under 62 in the final round of the Stadion Classic at UGA to earn his first career win. Capped a brilliant Sunday by holing out from a greenside bunker on his final hole to finish at 17-under 267. Had a trio of three birdies in a row on the last day, winding up at No. 18, where he then waited 90 minutes for the rest of the field to finish. Wound up taking the title by one when coleader Luke List, playing in the next-to-last group, bogeyed the 18th hole after hitting his tee shot into the trees down the right side. Victory was worth

\$99,000, who moved to No. 7 on the season money list. Joined former teammate Russell Henley (2011) as former Bulldogs to win on their home course. He became the third member of the 2011 Georgia team to win on Tour in the span of one year-joining Henley and Harris English (2011 Nationwide Children's Hospital Invitational)...Was just three strokes off the lead after 36 holes at the Preferred Health Systems Wichita Open and eventually finished T4 in South Central Kansas after carding a 68 Sunday...Got off to fast start to the season when he fired a tournament record, 5-under 30 in his first nine holes as a Tour member at the season-opening Pacific Rubiales Colombia Championship. Birdied the 10th before posting three bogeys coming in to end at 3under 68. Went on finish T18 in Bogota...Entered the final week of the year No. 23 on the money list, but a T39 finish at the Web.com Tour Championship dropped him four spots, to No. 27, about \$2,700 shy of gaining his 2013 PGA TOUR card.

#### **PERSONAL:**

Instructors are Todd Anderson and Bill Connelly...Biggest thrill outside golf is watching Georgia

football...Never travels without his iPhone...Always marks his ball with a half-dollar...Top pro teams are the Atlanta Falcons and Atlanta Braves. Enjoys the movies "Happy Gilmore" and "The Hangover." Likes listening to the Goo Goo Dolls and George Strait. Enjoys visiting Atlanta and vacationing in Destin, Fla...Twitter account is @hud\_swafford...Favorite gadget is the iPhone. Carries beef jerky in his golf bag. Bucket list is to travel to Italy. Became a breast cancer supporter after his mother had the disease.

## **PLAYER STATISTICS:**

Driving Distance	307.7	(8)
Driving Accuracy Percentage	67.35%	(41)
Greens in Regulation Percentage	71.39%	(14)
Putting Average	1.771	(31)

#### **MISC STATISTICS:**

LARGEST WEB.COM TOUR PAYCHECK \$99,000–2012 Stadion Classic at UGA/1

## **WEB.COM TOUR CAREER SUMMARY**

Year	Events Played	Cuts Made	1st	2nd	3rd	Top 10	Top 25	Earnings	Money Rank
2012	26	14	1			2	6	179,278	27
Total	27	14	1			2	6	179,278	466

Year	Events Played	Cuts Made	1st	2nd	3rd	Top 10	Top 25	FedExCup Pts	FedExCup Rank	Earnings	Money Rank
2010A	1										
Total	1										

## Roger Tambellini (TAM-buh-lee-knee)



EXEMPT STATUS: Conditionally Exempt: Web.com Tour - Past FAMILY: Wife, Alexa; Felix (11/5/06), Lucy (9/1/09)

Champion / 2004-2009 SPECIAL INTERESTS: Friends, family

**HEIGHT:** 6-3 **WEIGHT:** 180

BIRTHDATE: March 11, 1975

BIRTHPLACE: San Luis Obispo, California

RESIDENCE: Scottsdale, Arizona JOINED TOUR: 2002

#### **WEB.COM TOUR VICTORIES (3):**

2003 Albertsons Boise Open. 2005 Price Cutter Charity Championship. 2009 Ford Wayne Gretzky Classic Presented by Samsung

## **BEST 2012 WEB.COM TOUR FINISHES:**

T11-United Leasing Championship at Victoria National Golf Club.

#### 2012 HIGHLIGHTS:

Made the cut in 11 of 22 starts, and his T11 at the United Leasing Championship was his only top-25 finish of the year.

#### **PERSONAL:**

Got his start in golf from his mother. One of his biggest thrills in golf was firing a 60 on his way to a 1999 Hooters Tour victory.

## **PLAYER STATISTICS:**

EDUCATION: University of Southern California (1998, History)

TURNED PRO: 1998

Web.com Tour Graduate (2005, 2009)

**Q-SCHOOL**: 2003

Driving Distance	297.0	(44)
Driving Accuracy Percentage	65.99%	(59)
Greens in Regulation Percentage	68.11%	(61)
Putting Average	1.791	(72)

## **MISC STATISTICS:**

#### LARGEST WEB.COM TOUR PAYCHECK

**\$144,018**–2009 Ford Wayne Gretzky Classic Presented by Samsung/1

#### **WEB.COM TOUR CAREER SUMMARY**

Year	Events Played	Cuts Made	1st	2nd	3rd	Top 10	Top 25	Earnings	Money Rank
2012	22	11					1	35,401	123
2011	24	14			1	2	6	107,707	56
2010	2								
2009	22	16	1	1		4	9	307,482	9
2008	25	18		1		4	8	194,227	31
2007	26	13				2	5	85,999	69
2006	2								
2005	21	13	1	1		4	8	248,975	12
2003	17	14	1			2	8	177,963	22
2002	21	7		1		2	3	76,281	57
2001	1								
1998	4	2					1	4,008	165
Total	187	108	3	4	1	20	49	1,238,043	10

Year	Events Played	Cuts Made	1st	2nd	3rd	Top 10	Top 25	FedExCup Pts	FedExCup Rank	Earnings	Money Rank
2010	26	12				1	2	165	165	370,736	171
2006	25	7					1			116,685	212
2004	28	12					2			234,164	181
Total	79	31				1	5			721,585	

## **Roland Thatcher**



EXEMPT STATUS: Conditionally Exempt: 159th on 2012 PGA FAMILY: Wife, Lindsey; Grayson, Charlotte

TOUR Money List EDUCATION: Auburn University (2000, Political Science, Criminal

Justice)

WEIGHT: 185 TURNED PRO: 2000

BIRTHDATE: April 11, 1977 Q-SCHOOL: 2003, 2004

BIRTHPLACE: Hampton, Virginia Web.com Tour Graduate (2007)

**RESIDENCE**: The Woodlands, Texas **JOINED TOUR**: 2002

## **WEB.COM TOUR VICTORIES (3):**

2002 Bank of America Monterey Peninsula Classic. 2007 Peek'n Peak Classic. 2007 Cox Classic Presented by Chevrolet

HEIGHT: 5-9

## 2012 HIGHLIGHTS:

Failed to qualify for the FedExCup Playoffs for the third consecutive season. Finished No. 168 in the standings...Finished T4 at the Travelers Championship after holding a share of the third-round lead.

Missed his previous two cuts at the Travelers Championship, in 2009 and 2010. Had a chance to force a playoff with a birdie on the last hole, but a bogey-5 dropped him two shots off Marc Leishman's winning

## PERSONAL:

Lived off the fifth hole at TPC The Woodlands since age 2.

#### **PLAYER STATISTICS:**

Driving Distance	291.8	(N/A)
Driving Accuracy Percentage	73.08%	(N/A)
Greens in Regulation Percentage	86.11%	(N/A)
Putting Average	1.903	(N/A)

#### **MISC STATISTICS:**

LARGEST WEB.COM TOUR PAYCHECK \$117,000–2007 Cox Classic Presented by Chevro-

#### **WEB.COM TOUR CAREER SUMMARY**

Year	Events Played	Cuts Made	1st	2nd	3rd	Top 10	Top 25	Earnings	Money Rank
2012	1								
2009	2								
2007	28	19	2	1	1	6	15	415,124	2
2006	29	17				3	10	116,641	55
2005	1								
2004	3	3				1	1	19,265	154
2003	25	17		1		4	8	151,477	29
2002	27	11	1			3	4	127,768	30
Total	117	68	3	2	1	18	39	855,074	54

Year	Events Played	Cuts Made	1st	2nd	3rd	Top 10	Top 25	FedExCup Pts	FedExCup Rank	Earnings	Money Rank
2012	21	7				1	2	168	168	396,801	159
2011	22	10				2	6	135	135	666,371	127
2010	26	10		1		2	3	184	184	796,157	122
2009	16	6		1		2	3	124	124	681,631	121
2008	15	7				2	4	144	144	445,212	161
2006	1	1					1			74,250	
2005	26	12				1	3			326,299	173
2004	23	9				1	2			247,987	177
2003	2										
Total	152	62		2		11	24			3,634,707	

# **Kyle Thompson**



EXEMPT STATUS: Conditionally Exempt: Web.com Tour - Past FAMILY: Wife, Emmi; Sophia Marie (5/12/09), Samuel

Champion / 2010, 2011

**HEIGHT:** 5-10 WEIGHT: 175

BIRTHDATE: April 25, 1979

BIRTHPLACE: Panama City, Florida

RESIDENCE: Greenville, South Carolina

SPECIAL INTERESTS: All sports, reading, spending time with

friends

EDUCATION: University of South Carolina (2001, Marketing/Management)

TURNED PRO: 2001

Web.com Tour Graduate (2008, 2011)

## **WEB.COM TOUR VICTORIES (3):**

2007 The Rex Hospital Open. 2007 Oregon Classic Pres'd by Kendall Automotive Group. 2011 The Rex

Hospital Open

## **BEST 2012 WEB.COM TOUR FINISHES:**

T45-Chiquita Classic.

## 2012 HIGHLIGHTS:

Did not record a top-25 finish during the season and finished No. 224 in the FedExCup standings.

### **PLAYER STATISTICS:**

Driving Distance	280.4	(N/A)
Driving Accuracy Percentage	65.22%	(N/A)
Greens in Regulation Percentage	67.22%	(N/A)
Putting Average	1.752	(N/A)

#### **MISC STATISTICS:**

LARGEST WEB.COM TOUR PAYCHECK \$99,000-2011 The Rex Hospital Open/1

## **WEB.COM TOUR CAREER SUMMARY**

Year	Events Played	Cuts Made	1st	2nd	3rd	Top 10	Top 25	Earnings	Money Rank
2012	4	1						2,041	253
2011	21	14	1	1		4	5	233,949	15
2010	24	12		1		3	6	138,757	49
2009	23	7					2	24,833	148
2008	3	2		2		2	2	87,271	79
2007	28	12	2			4	7	248,698	14
2006	26	16			1	3	8	117,046	53
2005	25	16				2	3	67,135	74
2004	28	17		2		6	10	193,835	22
2003	24	15		2		4	7	174,008	25
2002	2								
2001	1	1						1,137	314
1997A	1	1							
Total	211	114	3	8	1	28	50	1,288,709	9

Year	Events Played	Cuts Made	1st	2nd	3rd	Top 10	Top 25	FedExCup Pts	FedExCup Rank	Earnings	Money Rank
2012	22	3						221	221	45,460	227
2011	1										
2009	1										
2008	26	9					1	209	209	154,447	211
2007	1	1					1			42,900	
2006	1										
2003	1										
Total	53	13					2			242,807	

## **Chris Tidland**



**EXEMPT STATUS:** Fully Exempt: Major Medical

**HEIGHT:** 6-0 **WEIGHT:** 170

**BIRTHDATE:** September 28, 1972 **BIRTHPLACE:** Torrance, California **RESIDENCE:** Stillwater, Oklahoma

FAMILY: Wife, Amy; Jackson Riley (10/7/99), Isabella Grace

(5/31/02)

SPECIAL INTERESTS: Reading, cooking, family

**EDUCATION:** Oklahoma State University (1995, Marketing)

**TURNED PRO:** 1995 **Q-SCHOOL:** 2000, 2006

Web.com Tour Graduate (2009)

JOINED TOUR: 1996

## **WEB.COM TOUR VICTORIES (2):**

2008 Albertsons Boise Open Pres'd by Kraft. 2009 Preferred Health Systems Wichita Open

## **INTERNATIONAL VICTORIES:**

(1): 1998 Bayer Championship [Can].

## 2012 HIGHLIGHTS:

Will play on a Major Medical Exemption in 2013 after missing the entire season due to shoulder problems.

as his biggest thrill in golf...Five career holes-in-one during competitive rounds, including one at the 2005 Knoxville Open on the Web.com Tour...He and his wife were next-door neighbors growing up.

hero...Says winning the 1995 NCAA Championship

## PERSONAL:

Received his start in golf from his grandfather...Had to skip the 1999 PGA TOUR Qualifying Tournament when his son, Jackson, was born 10 weeks early, weighing 2 pounds, 6 ounces. Lists his son as his

### **MISC STATISTICS:**

LARGEST WEB.COM TOUR PAYCHECK \$130,500-2008 Albertsons Boise Open Pres'd by Kraft/1

#### **WEB.COM TOUR CAREER SUMMARY**

Year	Events Played	Cuts Made	1st	2nd	3rd	Top 10	Top 25	Earnings	Money Rank
2011	8	3					2	23,989	132
2010	2								
2009	21	16	1	2		6	10	354,510	6
2008	21	12	1			3	7	203,255	28
2007	4	4				2	3	48,179	110
2006	27	14		1		3	8	122,033	50
2005	25	19		1	1	5	9	168,623	28
2004	25	19		1		7	13	196,251	21
2003	24	15		1		4	8	140,848	32
2002	23	10				3	5	73,170	59
2000	1								
1999	20	7					2	10,100	124
1997	1	1						980	235
1996	26	9				1	6	20,211	84
Total	229	130	2	6	1	34	74	1,372,124	6

Year	Events Played	Cuts Made	1st	2nd	3rd	Top 10	Top 25	FedExCup Pts	FedExCup Rank	Earnings	Money Rank
2011	12	3				1	1	222	222	122,985	208
2010	24	14				2	3	153	153	588,291	148
2007	21	8				1	2	172	172	339,482	169
2005	1										
2002	1										
2001	29	14					1			191,738	176
2000	3	1								14,438	
1999	1	1								10,305	286
1998	1										
1995A	2										
1994A	1										
Total	96	41				4	7			1,267,237	

## Esteban Toledo (tuh-LAY-doe)



**EXEMPT STATUS:** Conditionally Exempt: Veteran Member

HEIGHT: 5-9 WEIGHT: 160

BIRTHDATE: September 10, 1962
BIRTHPLACE: Mexicali, Mexico
RESIDENCE: Castle Rock, Colorado

FAMILY: Wife, Colleen; Nicholas (2/14/90); Eden Colleen (3/16/99)

SPECIAL INTERESTS: Family

TURNED PRO: 1986

Q-SCHOOL: 1993, 1997

JOINED TOUR: 1990

## **WEB.COM TOUR VICTORIES (1):**

2005 Lake Erie Charity Classic at Peek 'n Peak Re-

#### **INTERNATIONAL VICTORIES:**

(1): 2000 Mexican Open.

#### **NATIONAL TEAMS:**

World Cup (6), 1992, 1994, 1995, 1998, 2002, 2006.

#### 2012 HIGHLIGHTS:

Lone start on the Web.com Tour was a missed cut at the Mexico Open...Champions Tour debut came at the Greater Hickory Classic at Rock Barn, where he finished T72 after shooting 66 in the open qualifier...Received a sponsor exemption into the AT&T Championship and finished T20 in San Antonio...Earned conditionally-exempt status on the 2013

Champions Tour by virtue of securing the seventh position at the National Qualifying Tour. Finished 72 holes in a T4 but he first lost out with a par on the first playoff hole and then lost out for the sixth spot when Chie-Hsiang Lin made par on the third playoff hole. However, since Jeff Brehaut (second) and John Riegger (fifth) earned exempt status as top-five finishers at the Q-School, he will enjoy exempt status until mid-June when Brehaut and Riegger turn 50 and become eligible.

#### **PERSONAL:**

Learned to play golf while working at a driving range in Mexico. Youngest of 11 children who grew up in a home with dirt floors and no plumbing. Was a professional boxer for four years, but appendicitis ended that career. Had 16-1 record. As youngster, fished balls out of pond at Mexicali CC and sold them back to golfers. A future dream is to build a church for impoverished children in the La Posalera section of Mexicali. Featured on HBO's "Real Sports with Bryant Gumbel" in 2002 and hosted "Inside

the PGA TOUR" on Feb. 22, 2004. Ambassador of To Get a Grip Foundation, which makes golf and education accessible to all children. Also hosts the Esteban Toledo PGA TOUR Pro-Am every February, benefiting the Foundation. Nominated by 2003 Hispanic Chamber of Commerce as top Hispanic sports figure of the year...In January 2007, while riding in a car on a Los Angeles freeway, he rescued two sisters after their car collided with another, then crashed into a divider, flipped, rolled over twice and stopped on its roof. He pulled them from the wreck, called 911 and took control of the situation until paramedics arrived...Is a big supporter of Mexico's national soccer team and favorite athlete was Hugo Sanchez, a striker on the national team who also played professionally in Europe...Enjoys cooking, and lists "Pretty Woman" as his favorite movie.

#### **MISC STATISTICS:**

#### LARGEST WEB.COM TOUR PAYCHECK

**\$81,000**–2005 Lake Erie Charity Classic at Peek 'n Peak Resort/1

Year	Events Played	Cuts Made	1st	2nd	3rd	Top 10	Top 25	Earnings	Money Rank
2012	1								
2011	2	1						1,978	264
2010	24	8					4	37,153	116
2009	23	16				4	10	165,627	29
2008	24	16		1		1	5	96,083	71
2007	28	17			1	4	9	144,086	43
2006	25	14					5	49,670	103
2005	20	12	1	1		2	6	151,536	32
1998	2	1				1	1	18,750	95
1997	29	18			1	6	14	71,424	29
1996	4	1					1	2,455	186
1995	26	18				1	9	32,635	59
1994	1	1					1	1,881	190
1993	28	19		1		2	11	48,479	36
1992	28	18			1	4	11	32,910	45
1991	28	19		1		4	13	34,339	31
1990	30	14				1	6	11,485	82
Total	323	193	1	4	3	30	106	900,492	44

## **PGA TOUR CAREER SUMMARY**

Year	Events Played	Cuts Made	1st	2nd	3rd	Top 10	Top 25	FedExCup Pts	FedExCup Rank	Earnings	Money Rank
2012	1	1								19,980	_
2011	1										
2010	1										
2009	2	1								7,344	
2008	3	3					1			111,305	
2007	2	1								12,250	
2006	2	1								15,567	
2005	7	2					1			76,887	
2004	36	8					1			115,185	211
2003	35	19				1	4			487,495	125
2002	32	21		1		3	5			766,463	91
2001	36	21			1	1	7			683,751	78
2000	35	20		1		2	8			673,387	69
1999	33	20				2	5			382,046	107
1998	30	18			1	2	6			327,244	93
1995	1										
1994	28	12					3			66,049	176
1992	1										
1989	1										
1986	2										
Total	289	148		2	2	11	41			3,744,953	

## **CHAMPIONS TOUR CAREER SUMMARY**

Year	Events Played	Cuts Made	1st	2nd	3rd	Top 10	Top 25	Earnings	Money Rank
2012	2	2					1	22,813	122
Total	4	4					2	63,145	437

## Peter Tomasulo (tom-uh-SUE-low)



**EXEMPT STATUS:** Fully Exempt: 2012 Tournament Winner

**HEIGHT:** 5-10 **WEIGHT:** 165

BIRTHDATE: October 22, 1981

**BIRTHPLACE:** Long Beach, California

RESIDENCE: Long Beach, California

FAMILY: Single

SPECIAL INTERESTS: All sports

EDUCATION: University of California (2004, Legal Studies)

TURNED PRO: 2004

Web.com Tour Graduate (2008, 2010)

JOINED TOUR: 2005

#### **WEB.COM TOUR VICTORIES (3):**

2005 Alberta Classic. 2010 Ford Wayne Gretzky Classic Presented by Samsung. 2012 United Leasing Championship at Victoria National Golf Club

#### **BEST 2012 WEB.COM TOUR FINISHES:**

P1-United Leasing Championship at Victoria National Golf Club.

#### **INTERNATIONAL VICTORIES:**

(1): 2005 Montreal Open [Can].

#### 2012 HIGHLIGHTS:

Made the cut in six of 11 starts and had three top-25 finishes...Earned his third career win with a playoff victory over David Lingmerth at the inaugural United Leasing Championship, the first tournament on the

newly named Web.com Tour. Shot a 2-under 70 in the final round to force a playoff with Lingmerth, who was in the clubhouse at 11-under 277. Missed birdie chances on the first and third playoff holes and then had to wait out a 25-minute delay when a thunderstorm halted play shortly before 4 p.m. at Victoria National GC. Two-putted the fourth extra hole to beat Lingmerth and collect the \$99,000 first-place check. Victory came in only his third start of the season. Had been plagued by various injuries since October of 2010 when he broke a bone in his foot prior to the start of the Chattanooga Classic. Suffered through cracked ribs in 2011 and underwent hip surgery in February of 2012 and hernia surgery one month later. Held the lead during much of the final round and was up by one when he pushed his tee shot into the water on the 72nd hole. Birdied the hole on his second ball, giving him a bogey-5 to force the playoff with Lingmerth...Added a T22 at the Utah Championship in his next start but would not crack the top-25 again until the season-ending Web.com Tour Championship, where he was 24th.

### PERSONAL:

Lists helping team win the 2004 NCAA Championship as his biggest thrill in golf...Calls his dad, who gave him his start in golf, his hero...Played soccer in high school and helped lead his team to the state championship. Proud of his Italian heritage...Greatgrandparents hailed from San Fele in the southern part of Italy...Favorite movie is "Talladega Nights" and is a big fan of Will Ferrell.

#### **PLAYER STATISTICS:**

Driving Distance	296.4	(N/A)
Driving Accuracy Percentage	60.90%	(N/A)
Greens in Regulation Percentage	67.32%	(N/A)
Putting Average	1.767	(N/A)

#### **MISC STATISTICS:**

#### LARGEST WEB.COM TOUR PAYCHECK

**\$144,018**–2010 Ford Wayne Gretzky Classic Presented by Samsung/1

## **WEB.COM TOUR CAREER SUMMARY**

Year	Events Played	Cuts Made	1st	2nd	3rd	Top 10	Top 25	Earnings	Money Rank
2012	11	6	1			1	3	120,169	51
2011	1	1					1	10,450	178
2010	20	15	1			2	5	223,812	23
2009	3	2				1	1	18,060	164
2008	26	21			2	7	11	296,704	11
2007	27	20				3	7	133,806	48
2006	29	19				3	11	124,293	47
2005	9	8	1			2	4	140,896	35
Total	127	93	3		2	19	44	1,078,164	22

Year	Events Played	Cuts Made	1st	2nd	3rd	Top 10	Top 25	FedExCup Pts	FedExCup Rank	Earnings	Money Rank
2012	4	1								12,827	252
2011	12	5					1	191	191	115,817	209
2009	25	5					1	199	199	128,706	201
2008	2										
2005	2	2					1			55,027	
Total	48	16					3			364,632	524

## **Jerod Turner**



**EXEMPT STATUS:** xxxxxxxxxx

**HEIGHT:** 5-10 **WEIGHT:** 210

BIRTHDATE: March 4, 1975

BIRTHPLACE: Oak Harbor, WA

RESIDENCE: Hurst, TX

FAMILY: Wife, Patricia; Madison (11/01/00), Jaxon (10/27/03)

**SPECIAL INTERESTS:** Hunting, fishing **EDUCATION:** Weatherford College

TURNED PRO: 2000

## **WEB.COM TOUR VICTORIES (1):**

2009 Soboba Classic

**BEST 2012 WEB.COM TOUR FINISHES:** T35–Midwest Classic Presented by Cadillac.

## **PLAYER STATISTICS:**

Driving Distance 289.3 (92)
Driving Accuracy Percentage 70.73% (15)
Greens in Regulation Percentage 64.73% (114)
Putting Average 1.767 (23)

## **MISC STATISTICS:**

LARGEST WEB.COM TOUR PAYCHECK \$180,000-2009 Soboba Classic/1

## **WEB.COM TOUR CAREER SUMMARY**

Year	Events Played	Cuts Made	1st	2nd	3rd	Top 10	Top 25	Earnings	Money Rank
2012	22	9						19,583	157
2011	16	5					1	15,381	159
2010	3								
2009	10	6	1			3	5	237,993	15
2008	2								
Total	53	20	1			3	6	272,958	334

Year	Events Played	Cuts Made	1st	2nd	3rd	Top 10	Top 25	FedExCup Pts	FedExCup Rank	Earnings	Money Rank
2011	5										_
2010	21	8						214	214	91,343	209
Total	26	8								91,343	

## **Kevin Tway**



**EXEMPT STATUS:** Conditionally Exempt: 55th qualifier from Quali-

fying Tournament, Money List 61-100

**HEIGHT:** 6-3 **WEIGHT:** 175

BIRTHDATE: July 23, 1988
BIRTHPLACE: Edmond, Oklahoma

TURNED PRO: 2011

JOINED TOUR: 2013

FAMILY: Single

RESIDENCE: Edmond, Oklahoma

SPECIAL INTERESTS: Basketball

**EDUCATION:** Oklahoma State University

**WEB.COM TOUR BEST FINISHES:** 

T5-2012 Miccosukee Championship

**BEST 2012 WEB.COM TOUR FINISHES:** 

T5-Miccosukee Championship.

2012 HIGHLIGHTS:

Father, Bob, caddied for him at the PGA TOUR Qualifying Tournament in Palm Springs, Calif., where he earned conditional status on the Web.com Tour after finishing T139...Made two starts on the PGA

TOUR, missing the cut at both the AT&T Pebble Beach National Pro-Am and the Mayakoba Golf Classic...Made the cut in two of four starts on the Web.com Tour, with his best finish a T5 at the Miccosukee Championship in October.

**PERSONAL:** 

Favorite golf memory was caddying in the Par 3 Contest at the Masters for his father...His father, Bob, has made more than 680 PGA TOUR starts and recorded eight wins...Follows the Oklahoma City Thunder...Twitter account is @KevinTway...Not many people know he sings in the shower...Supports the

Scott Verplank Foundation...Always travels with his pillow...His cell phone is always on vibrate...Would love to trade places for a day with an astronaut.

#### **PLAYER STATISTICS:**

Driving Distance	297.6	(N/A)
Driving Accuracy Percentage	54.76%	(N/A)
Greens in Regulation Percentage	69.91%	(N/A)
Putting Average	1.834	(N/A)

#### MISC STATISTICS:

**LARGEST WEB.COM TOUR PAYCHECK \$22,800**–2012 Miccosukee Championship/T5

#### **WEB.COM TOUR CAREER SUMMARY**

Year	Events Played	Cuts Made	1st	2nd	3rd	Top 10	Top 25	Earnings	Money Rank
2012	4	2				1	1	24,840	145
2011	1	1						1,526	295
Total	5	3				1	1	26,366	940

Year	Events Played	Cuts Made	1st	2nd	3rd	Top 10	Top 25	FedExCup Pts	FedExCup Rank	Earnings	Money Rank
2012	2										
2011	4										
2008A	1										
Total	7										

# Tyrone Van Aswegen (AZ-wee-gun)



EXEMPT STATUS: Fully Exempt: Top Finisher from Prior Year RESIDENCE: San Diego, California

Money List (26-60) FAMILY: Wife, Cristin

HEIGHT: 6-0 EDUCATION: Oklahoma City University (2004, Business Adminis-WEIGHT: 170

tration)

BIRTHDATE: January 6, 1982 TURNED PRO: 2004 BIRTHPLACE: Johannesburg, South Africa JOINED TOUR: 2009

#### WEB.COM TOUR BEST FINISHES:

T3-2009 Soboba Classic

#### **BEST 2012 WEB.COM TOUR FINISHES:**

T4-Mexico Open Presented by Banamex.

#### **OTHER VICTORIES:**

(1): 2009 Long Beach Open.

#### 2012 HIGHLIGHTS:

Made the cut in 14 of 25 starts and had four top-10 finishes that propelled him to finish No. 43 on the money list...First top-10 of the season came at the Soboba Golf Classic. Opened with a 69-67-64 and held the 54-hole lead by three strokes over Josh Broadaway. Let the victory slip away when he shot a final-round 73 to drop to T7...Three weeks later, again held the 54-hole lead, by one shot at the Stadion Classic at UGA. Opened 67-68-65 in Athens, Ga., and led a trio of players by one. Again came up short in his bid for victory, shooting a Sunday 70 to finish solo fifth to fall by three shots to Hudson Swafford...Had a strong performance at the Mexico Open in June. Entered the final round at El Bosque CC in solo fifth, shot a 1-under 71 in the final round and T4 at 11-under, three strokes behind Lee Williams...Made the cut in just three of his final 12 starts but managed a solo sixth at the Albertsons Boise Open, which pushed him back to No. 27 on the money list at the time...Missed his next four cuts and wound up No. 43 on the final money list after a 59th-place finish at the Web.com Tour Championship to end the season.

#### PERSONAL:

Favorite college team is the Oklahoma Sooners. Favorite movie is "Remember the Titans." Favorite food is steak.

#### **PLAYER STATISTICS:**

Driving Distance	294.4	(62
Driving Accuracy Percentage	61.01%	(108
Greens in Regulation Percentage	68.91%	(48
Putting Average	1.778	(46

#### **MISC STATISTICS:**

LARGEST WEB.COM TOUR PAYCHECK \$58,000-2009 Soboba Classic/T3

#### **WEB.COM TOUR CAREER SUMMARY**

Year	Events Played	Cuts Made	1st	2nd	3rd	Top 10	Top 25	Earnings	Money Rank
2012	25	14				4	6	130,916	43
2011	25	12				1	6	85,891	68
2010	5	1						1,706	278
2009	3	2			1	1	2	63,850	89
2008	3	1						2,350	248
2007	2	1						2,185	293
2006	4	2						3,126	241
Total	68	33			1	6	14	290,024	309

#### **EUROPEAN TOUR 2012 SUMMARY**

Year	Events Played	Cuts Made	1st	Earnings	Money Rank
2012	1	1		5,429	378

#### **SUNSHINE TOUR 2012 SUMMARY**

Evente Cute

Year	Played	Made	1st	Earnings	Money Rank
2012	2	2		364,080	

## Dawie van der Walt



EXEMPT STATUS: Fully Exempt: Top Finisher from Prior Year RESIDENCE: Kingwood, Texas

Money List (26-60) FAMILY: Fiance Bobbie Jo Williamson; Allie (3/15/12)

**HEIGHT:** 6-5 **WEIGHT:** 250

BIRTHDATE: February 11, 1983 TURNED PRO: 2007
BIRTHPLACE: Paarl, South Africa JOINED TOUR: 2011

**WEB.COM TOUR BEST FINISHES:** 

2-2012 Cox Classic Presented by Lexus of Omaha

**BEST 2012 WEB.COM TOUR FINISHES:** 

2-Cox Classic Presented by Lexus of Omaha.

2012 HIGHLIGHTS:

Made the cut in 12 of 18 starts and had two top-10 and six top-25 finishes. Led the Tour in the Bounce Back category and was also ninth in Greens in Regulation...Enjoyed a career-best finish with his runner-up effort at the Cox Classic where he fired an 11-under-par 60 in the final round but wound up three shots back of winner Ben Kohles. Started the final round seven shots back of the lead and charged into

contention with a 6-under 29 on the front nine. An eagle at No. 10 and a birdie at No. 12 put him 9-under and a threat to shoot 59 or lower on the par-71 Champions Run course. Had several chances down the stretch, including a missed 8-foot eagle putt at No. 17 and a missed 6-foot birdie putt at 18. Payday moved him up to No. 35 on the money list. Finished the week No. 2 in Greens in Regulation but wound up No. 73 (out of 77) in Putts Per Round...Was T7 at the Mylan Classic near Pittsburgh...Highest spot on the money list was No. 29 in mid-September.

#### PERSONAL:

Favorite golf course is Leopard Creek CC in South Africa. Would like to play Augusta National. Favorite professional team is the New Orleans Saints. Favorite movie is "The Patriot." Favorite entertainer is Shakira...Favorite athlete to watch is LeBron James. Favorite cities to visit are Las Vegas and Hermanus, South Africa. Favorite food is sushi...Would round out his dream foursome with Ernie Els, Jack Nicklaus and Justin Timberlake...Bucket list includes winning a major championship on the PGA TOUR...

#### **PLAYER STATISTICS:**

SPECIAL INTERESTS: Playing Call of Duty on PlayStation

EDUCATION: Lamar University (2007, Applied Science)

Driving Distance	304.2	(17)
Driving Accuracy Percentage	61.63%	(102)
Greens in Regulation Percentage	72.01%	(9)
Putting Average	1.788	(68)

#### **MISC STATISTICS:**

#### LARGEST WEB.COM TOUR PAYCHECK

\$70,200-2012 Cox Classic Presented by Lexus of Omaha/2

#### **WEB.COM TOUR CAREER SUMMARY**

Year	Played	Made	1st	2nd	3rd	Top 10	Top 25	Earnings	Money Rank
2012	18	12		1		2	6	137,683	40
2011	18	7					4	43,293	100
2009	1								
2007	1								
Total	38	19		1		2	10	180,976	465

#### **EUROPEAN TOUR 2012 SUMMARY**

Year	Events Played	Cuts Made	1st	Earnings	Money Rank
2012	1				

#### **SUNSHINE TOUR 2012 SUMMARY**

Year	Events Played	Cuts Made	1st	Earnings	Money Rank
2012	4	4		733,173	6

## Vance Veazey (VEE-zee)



EXEMPT STATUS: Conditionally Exempt: Web.com Tour - Past SPECIAL INTERESTS: Family

Champion / 2004-2009

HEIGHT: 5-9 WEIGHT: 190

BIRTHDATE: June 25, 1965 BIRTHPLACE: Memphis, Tennessee **RESIDENCE:** Memphis, Tennessee

FAMILY: Wife, Priscilla, Benjamin Rivers (9/20/03), Sarah Tinsley

(1/16/07)

EDUCATION: University of Mississippi (1989, Business Manage-

ment)

TURNED PRO: 1990 Q-SCHOOL: 1997, 2002

Nationwide Tour Graduate (2005, 2009)

JOINED TOUR: 1995

### **WEB.COM TOUR VICTORIES (4):**

1998 NIKE Shreveport Open. 1999 NIKE Carolina Classic. 2005 BellSouth Panama Championship. 2009 Panama CLARO Championship

#### **BEST 2012 WEB.COM TOUR FINISHES:**

T66-Pacific Rubiales Colombia Championship presented by Samsung.

#### 2012 HIGHLIGHTS:

Made the cut at the Pacific Rubiales Colombia Championship but did not advance to the weekend in any of his other four starts during the early part of the schedule.

#### PERSONAL:

Suffers from hypoglycemia, a condition where the body's glucose level falls abnormally low. Carries a peanut butter and jelly sandwich with him during every round to help him keep the proper bloodsugar level. Lists his wife, a kindergarten teacher, as his hero...Attended Senatobia (Miss.) High School, where he was a member of the golf team that won a state championship. Also played football in high school. Was a waiter at a Ruth's Chris steakhouse after college...Lists Matt Killen and Randy Smith among his instructors...Favorite course he's played is Pebble Beach GL and would like to play Augusta National. First car was a Chevrolet Monte Carlo and now drives a Suburban...Favorite college team is the University of Mississippi. Favorite professional team is the Indianapolis Colts...Golf superstition has him spotting his ball on the green with a quarter, tails up. Favorite TV show is the "The Andy Griffith Show" and favorite movie is "For the Love of the Game." Lists Vince Gill as his favorite entertainer and As a Man Thinketh by James Allen as his favorite book...Favorite food is barbecue ribs from The Commissary in Memphis, Tenn...Favorite athlete to watch is Peyton Manning. Favorite vacation spot is Destin, Fla. Puts his father, Neal Lancaster and Willie Wood in his dream foursome. Bucket list includes winning a PGA TOUR event...Involved in St. Jude charity work.

#### **PLAYER STATISTICS:**

Driving Distance	274.6	(N/A)
Driving Accuracy Percentage	50.53%	(N/A)
Greens in Regulation Percentage	54.76%	(N/A)
Putting Average	1.768	(N/A)

#### **MISC STATISTICS:**

#### LARGEST WEB.COM TOUR PAYCHECK

\$108,000-2009 Panama CLARO Championship/1

#### **WEB.COM TOUR CAREER SUMMARY**

Year	Events Played	Cuts Made	1st	2nd	3rd	Top 10	Top 25	Earnings	Money Rank
2012	5	1						1,560	279
2011	13	1						1,680	287
2010	1	1				1	1	20,075	145
2009	27	12	1		2	3	4	193,243	23
2008	25	16				3	8	136,486	51
2007	19	13		1	2	4	7	162,222	36
2005	23	18	1	1	1	4	9	227,635	17
2004	26	15				3	8	113,191	53
2003	2	2			1	1	1	26,307	125
2002	13	5						6,959	194
2001	24	8				1	1	23,780	126
2000	28	16		1	1	2	5	105,713	46
1999	29	18	1			3	7	82,563	27
1998	3	3	1			1	1	41,681	57
1995	26	8				1	2	10,048	119
1994	1								
Total	265	137	4	3	7	27	54	1,153,143	15

Year	Events Played	Cuts Made	1st	2nd	3rd	Top 10	Top 25	FedExCup Pts	FedExCup Rank	Earnings	Money Rank
2011	1										
2010	23	6					1	209	209	111,370	205
2009	1	1								19,600	
2008	1										
2007	9	4				1	1	186	186	185,208	198
2006	20	10					3			207,077	191
2005	1										
2004	1	1								9,776	
2003	26	8					1			111,157	203
2002	1										
1998	29	6								41,145	212
Total	113	36				1	6			685,333	

## **Duffy Waldorf**



EXEMPT STATUS: Conditionally Exempt: 193rd on 2012 PGA FAMILY: Wife, Vicky; Tyler Lane (7/16/90), Shea Duffy (4/23/92),

**TOUR Money List** 

Kelli Ann (1/14/94), Justin James (7/20/96)

HEIGHT: 6-0 WEIGHT: 225

BIRTHDATE: August 20, 1962

BIRTHPLACE: Los Angeles, California

RESIDENCE: Northridge, California

TURNED PRO: 1985 Q-SCHOOL: 1986, 1987, 1988, 1990, 2007

JOINED TOUR: 2012

SPECIAL INTERESTS: Wine collecting

EDUCATION: UCLA (1985, Psychology)

#### **WEB.COM TOUR BEST FINISHES:**

T2-2012 TPC Stonebrae Championship

#### **BEST 2012 WEB.COM TOUR FINISHES:**

T2-TPC Stonebrae Championship.

#### **OTHER VICTORIES:**

1995 Hyundai Team Matches [with Tom Lehman]. 1996 Hyundai Team Matches [with Tom Lehman]. 2000 Hyundai Team Matches [with Tom Lehman1.

#### 2012 HIGHLIGHTS:

Made appearances on all three Tours, joining the Champions Tour in late August at the Boeing Classic (T8)...Turned in his best performance on the circuit, at the Greater Hickory Classic at Rock Barn,

where he finished second. Rallied from four strokes back Sunday to catch Fred Funk late on the front nine. The two were locked in a duel throughout the back nine until Funk's birdie at the final hole gave him the victory. Final-round 66 equaled the best Sunday score of the field. Led the field at the Greater Hickory Classic with 17 total birdies over three rounds...After a T8 at the Boeing Classic, was also T8 in his next start at the Pacific Links Hawaii Championship...Played 11 events on the PGA TOUR on a Major Medical Extension (knee surgery). Had five events to earn \$784,168 but didn't make that amount. Best effort was a T21 in late July at the True South Classic...Also made 11 appearances on the Web.com Tour and was in the top 10 twice...Finished T2 at the TPC Stonebrae Championship, closing his week with a 31 on his final nine holes to challenge for the win. It was his first top-10 in a TOUR-sponsored event since a T3 at the 2006 Chrysler Classic of Tucson on the PGA TOUR and his highest finish since a T2 at the 2003 FBR Capital Open...Posted four straight rounds in the 60s at the Preferred Health Systems Wichita Open to finish

solo eighth at Crestview CC.

#### PERSONAL:

A connoisseur of fine wine. Enjoys wearing colorful caps and shirts. His wife and children mark, with messages and reminders, the golf balls he uses each week. He adds a few designs too. During 2000 victory at Disney World Resort, drew a picture of Mickey Mouse on one side of his golf ball and on the other his wife wrote, "Mouse in the House." Got his nickname, Duffy, from his grandparents when he was small. Tagged along on the golf course and they called him "Little Duffer."

#### MISC STATISTICS:

LARGEST WEB.COM TOUR PAYCHECK \$44,800-2012 TPC Stonebrae Championship/T2

2012 SCHWAB CUP RANK/POINTS 38/244

#### WEB.COM TOUR CAREER SUMMARY

Year	Events Played	Cuts Made	1st	2nd	3rd	Top 10	Top 25	Earnings	Money Rank
2012	11	6		1		2	4	94,556	61
2011	7	2					2	20,086	142
2010	1								
Total	19	8		1		2	6	114,642	570

## **PGA TOUR CAREER SUMMARY**

Year	Events Played	Cuts Made	1st	2nd	3rd	Top 10	Top 25	FedExCup Pts	FedExCup Rank	Earnings	Money Rank
2012	11	8					2	176	176	174,433	193
2011	14	5						237	237	61,234	221
2008	4	1						258	258	7,350	258
2007	23	11					3	157	157	359,018	166
2006	28	19			1	1	5			625,513	131
2005	28	16					5			462,725	153
2004	26	16				5	11			1,487,912	46
2003	25	19		1		3	9			1,206,005	58
2002	27	19				4	10			909,003	71
2001	27	15				1	4			427,461	120
2000	23	17	1		1	6	9			1,384,508	32
1999	26	19	2			3	7			1,302,784	28
1998	26	15				2	6			290,092	103
1997	26	20		2		4	4			458,074	51
1996	21	12		2		5	6			604,382	30
1995	26	21	1	1		4	9			525,622	35
1994	26	14			1	4	8			274,971	71
1993	25	15				4	6			202,638	84
1992	25	19		2	2	8	12			582,120	23
1991	29	20				2	9			196,081	86
1990	28	16				1	2			71,674	157
1989	28	16			1	3	9			149,945	94
1988	29	16				1	3			58,221	143
1987	32	17				1	4			52,175	148
1986	3										
1985A	1	1									
1985	1										
Total	588	367	4	8	6	62	143			11,873,941	107

## **CHAMPIONS TOUR CAREER SUMMARY**

Year	Events Played	Cuts Made	1st	2nd	3rd	Top 10	Top 25	Earnings	Money Rank
2012	5	5		1		3	4	271,883	48
Total	7	7		1		4	5	348,272	265

## Matt Weibring (Y-bring)



EXEMPT STATUS: Fully Exempt: Top Finisher from Prior Year FAMILY: Wife, Stephanie; Marlie Joy (8/4/09)

Money List (26-60)

HEIGHT: 6-1 WEIGHT: 165

BIRTHDATE: December 4, 1979 BIRTHPLACE: Dallas, Texas RESIDENCE: Dallas, Texas

SPECIAL INTERESTS: Fishing, hunting, music EDUCATION: Georgia Tech (2002, Management)

TURNED PRO: 2002

Web.com Tour Graduate (2008)

JOINED TOUR: 2003

#### **WEB.COM TOUR BEST FINISHES:**

T2-2012 Mylan Classic

#### **BEST 2012 WEB.COM TOUR FINISHES:**

T2-Mylan Classic.

#### 2012 HIGHLIGHTS:

Made the cut in 11 of 18 starts and had seven top-25 finishes to end the season No. 44 on the money list. Had a solid middle of the year, with eight consecutive cuts made, including five consecutive top-15 finishes...Earned his first top-10 of the year at the Midwest Classic in Kansas City, where he held a one-stroke lead after 54 holes. Opened the final round with a double bogey but rebounded with five

consecutive birdies to close out the front nine and retake the lead at 17-under par. Stumbled on the back nine, with four bogeys in a five-hole stretch, but a birdie on the 72nd hole moved him into a T4, three shots back of winner Shawn Stefani. Became the first player of the year to have fewer than 100 putts (99) in a tournament. Earned enough money to move up 40 spots on the money list, to No. 76. Had only nine official putts during his 6-under 29 to close out the first day, a 6-under 65... Was T10 the following week in Knoxville at the News Sentinel Open...Backed that up with another solid week outside Pittsburgh, at the Mylan Classic, finishing T2, four shots back of winner Robert Streb. Moved up another 31 places, to No. 39 on the money list, with seven events left on the schedule...Ended his run with a T13 at the Albertsons Boise Open and moved up to No. 34 on the money list, his highest position of the year...Ended the year No. 6 in Putts Per Round and 10th in Putting Average.

#### **PERSONAL:**

Father, D.A., is a five-time winner on the PGA TOUR and has six Champions Tour victories. Lists his dad as his hero.

#### **PLAYER STATISTICS:**

Driving Distance	291.5	(81)
Driving Accuracy Percentage	64.73%	(71)
Greens in Regulation Percentage	69.29%	(41)
Putting Average	1.754	(10)

#### MISC STATISTICS:

LARGEST WEB.COM TOUR PAYCHECK \$45,900-2008 BMW Charity Pro-Am/3

#### **WEB.COM TOUR CAREER SUMMARY**

Year	Events Played	Cuts Made	1st	2nd	3rd	Top 10	Top 25	Earnings	Money Rank
2012	18	11		1		3	7	130,239	44
2011	17	9				1	3	56,761	87
2010	3	1						2,530	254
2009	1								
2008	22	18			1	6	13	228,155	24
2007	25	9				3	5	70,497	85
2006	28	15				2	6	84,560	69
2005	24	15				5	9	123,825	42
2004	2								
2003	19	7					1	19,215	149
Total	160	86		1	1	20	45	721,644	89

Year	Events Played	Cuts Made	1st	2nd	3rd	Top 10	Top 25	FedExCup Pts	FedExCup Rank	Earnings	Money Rank
2011	5	2						253	253	20,148	242
2010	10	4					1	203	203	128,328	199
2009	22	11				1	6	152	152	542,066	138
2005	1										
2004	1	1								9,324	
2003	1										
2002	1										
Total	41	18				1	7			699,866	

## Mike Welch



**EXEMPT STATUS:** Conditionally Exempt: 39th qualifier from Quali-

fying Tournament, Money List 61-100

HEIGHT: 5-11

WEIGHT: 170

BIRTHDATE: September 21, 1981

BIRTHPLACE: North Quincy, Massachusetts

**RESIDENCE:** Quincy, Massachusetts

**EDUCATION:** Central Connecticut State University

TURNED PRO: 2005
JOINED TOUR: 2013

#### **WEB.COM TOUR BEST FINISHES:**

T44-2010 Fresh Express Classic at TPC Stonebrae

#### **OTHER VICTORIES:**

(4): 2008 Vermont Open, New Hampshire Open. 2010 Cape Cod Open. 2012 Massachusetts Open.

#### 2012 HIGHLIGHTS:

Closed with a 4-under 67 at Walpole CC to win the Massachusetts Open in his hometown. Overcame a five-stroke deficit on the final day to defeat Michael Ballo, Jr., and Jason Parajeckas.

#### **PLAYER STATISTICS:**

Driving Distance	299.9	(N/A)
Driving Accuracy Percentage	73.08%	(N/A)
Greens in Regulation Percentage	72.22%	(N/A)
Putting Average	1.750	(N/A)

#### **MISC STATISTICS:**

#### LARGEST WEB.COM TOUR PAYCHECK

**\$2,255**–2010 Fresh Express Classic at TPC Stone-brae/T44

#### **WEB.COM TOUR CAREER SUMMARY**

Year	Events Played	Cuts Made	1st	2nd	3rd	Top 10	Top 25	Earnings	Money Rank
2010	1	1						2,255	260
2008	1	1						1,650	293
Total	2	2						3,905	

Year	Events Played	Cuts Made	1st	2nd	3rd	Top 10	Top 25	FedExCup Pts	FedExCup Rank	Earnings	Money Rank
2009	1										
2006	1										
Total	2										

## **Brett Wetterich**



**EXEMPT STATUS:** Fully Exempt / 2011 Tournament Winner

**HEIGHT:** 6-0 **WEIGHT:** 205

**BIRTHPLACE:** August 9, 1973 **BIRTHPLACE:** Cincinnati, Ohio

RESIDENCE: Jupiter, Florida

#### **WEB.COM TOUR VICTORIES (3):**

2003 Chitimacha Louisiana Open. 2004 Envirocare Utah Classic. 2011 Chitimacha Louisiana Open

#### **BEST 2012 WEB.COM TOUR FINISHES:**

T4-WNB Golf Classic.

FAMILY: Wife, Erin; Mia Elizabeth (8/21/09), Jackson (10/13/11)

**SPECIAL INTERESTS:** Hunting, fishing, all sports **EDUCATION:** Wallace State Community College

TURNED PRO: 1994

Q-SCHOOL: 1999, 2001, 2005

JOINED TOUR: 2000

#### 2012 HIGHLIGHTS:

Only made seven starts during the PGA TOUR Regular Season and failed to qualify for the PGA TOUR Playoffs for the fifth consecutive season...Finished T4 at the WNB Golf Classic in late-September on the Web.com Tour. Hovered near the lead during the entire week and wound up two shots behind tournament winner Luke Guthrie. Picked up a check for \$24,200, which moved him up 60 spots on the money list, to No. 118.

#### **PLAYER STATISTICS:**

Driving Distance	304.3	(16)
Driving Accuracy Percentage	66.89%	(46)
Greens in Regulation Percentage	68.22%	(60)
Putting Average	1.845	(136)

#### **MISC STATISTICS:**

LARGEST WEB.COM TOUR PAYCHECK \$90,000-2011 Chitimacha Louisiana Open/1

#### **WEB.COM TOUR CAREER SUMMARY**

Year	Events Played	Cuts Made	1st	2nd	3rd	Top 10	Top 25	Earnings	Money Rank
2012	15	7				1	2	44,365	114
2011	18	8	1			3	6	167,300	29
2006	1	1						2,850	249
2005	1	1				1	1	13,500	170
2004	28	16	1	1		5	7	253,637	10
2003	22	16	1		1	3	7	174,805	24
2001	4	1						1,535	266
2000	4	2						3,110	217
Total	93	52	3	1	1	13	23	661,103	107

Year	Events Played	Cuts Made	1st	2nd	3rd	Top 10	Top 25	FedExCup Pts	FedExCup Rank	Earnings	Money Rank
2012	7	3					1	226	226	50,917	223
2011	8	6					3	166	166	307,504	170
2010	16	11				1	5	158	158	510,672	156
2008	11	7						213	213	121,675	217
2007	28	17		2		4	7	27	27	2,208,282	28
2006	25	16	1	2		6	9			3,023,185	10
2005	28	10				2	5			576,029	132
2003	1										
2002	32	12				1	1			203,034	174
2001	1										
2000	9	1								7,174	242
1998	1										
Total	167	83	1	4		14	31			7,008,473	182

## **Steve Wheatcroft**



EXEMPT STATUS: Conditionally Exempt: 199th on 2012 PGA SPECIAL INTERESTS: Movies, music, cooking

TOUR Money List

HEIGHT: 6-3 WEIGHT: 215

BIRTHDATE: February 21, 1978
BIRTHPLACE: Indiana, Pennsylvania
RESIDENCE: Jacksonville, Florida

FAMILY: Single

**TURNED PRO:** 2001 **Q-SCHOOL:** 2006

agement)

Web.com Tour Graduate (2009, 2011)

JOINED TOUR: 2006

#### **WEB.COM TOUR VICTORIES (1):**

2011 Melwood Prince George's County Open Presented by Under Armour

#### **BEST 2012 WEB.COM TOUR FINISHES:**

T2-Albertsons Boise Open Presented by Kraft.

#### **OTHER VICTORIES:**

(1): 2003 Pennsylvania Open.

#### 2012 HIGHLIGHTS:

On the PGA TOUR, failed to record a top-10 during the Regular Season. Didn't qualify for the PGA TOUR Playoffs in his two previous TOUR seasons (2007 and 2010)...In mid-September, finished T2 at the Albertsons Boise Open on the Web.com Tour, ending four shots back of winner Luke Guthrie. Moved into contention with an 8-under 63 in the third round but failed to muster a charge on the final day at Hillcrest CC.

#### **PERSONAL:**

Making it to the final stage of the 2005 PGA TOUR National Qualifying Tournament is his biggest thrill in

golf...Lists his parents as his heroes...Got his start in golf from his grandparents.

#### **PLAYER STATISTICS:**

EDUCATION: Indiana University (2001, Sports Marketing and Man-

294.6	(N/A)
65.32%	(N/A)
75.62%	(N/A)
1.755	(N/A)
	65.32% 75.62%

## MISC STATISTICS:

#### LARGEST WEB.COM TOUR PAYCHECK

**\$108,000**–2011 Melwood Prince George's County Open Presented by Under Armour/1

#### **WEB.COM TOUR CAREER SUMMARY**

Year	Events Played	Cuts Made	1st	2nd	3rd	Top 10	Top 25	Earnings	Money Rank
2012	5	4		1		1	2	58,926	96
2011	23	15	1			4	8	225,054	20
2010	4	2			1	1	1	38,280	112
2009	26	16			2	6	8	213,165	20
2008	10	8				1	4	57,329	99
2007	4								
2006	21	12				1	4	62,542	85
Total	94	58	1	1	3	14	28	661,158	106

Year	Events Played	Cuts Made	1st	2nd	3rd	Top 10	Top 25	FedExCup Pts	FedExCup Rank	Earnings	Money Rank
2012	22	7					1	197	197	135,196	199
2010	27	10			1	1	3	166	166	408,595	166
2009	1	1								14,907	
2007	25	10					1	201	201	153,246	206
2005	2										
2001	1										
Total	78	28			1	1	5			711,943	

## **James White**



**EXEMPT STATUS:** Conditionally Exempt: 46th qualifier from Quali-

fying Tournament, Money List 61-100

**HEIGHT:** 5-11 **WEIGHT:** 158

BIRTHDATE: February 8, 1990

BIRTHPLACE: Wilmington, Deleware

RESIDENCE: Acworth, Georgia

FAMILY: Single

SPECIAL INTERESTS: Fishing

**EDUCATION:** Georgia Tech (2012, Business Management)

TURNED PRO: 2012

JOINED TOUR: 2013

#### **NATIONAL TEAMS:**

Palmer Cup (1), 2012.

#### 2012 HIGHLIGHTS:

Advanced to the final stage of the PGA TOUR Qualifying Tournament for the first time and earned conditional status on the Web.com Tour after finishing T130.

#### **PERSONAL:**

Favorite golf memory growing up was going to the Masters with his dad and watching Tiger Woods...Is a big Atlanta Braves fan...Enjoys watching Robert Griffin III...Twitter account is @jwhite\_golf...Would like to switch places with Ironman...Dream foursome would include Bobby Jones, Matt Dyas and Jesus Christ...Not many people know he almost redshirted the year he won two college tournaments and was

a first-team All American...Supports the Matt Dyas Memorial Golf Scholarship Fund. Dyas was a good friend.

#### **PLAYER STATISTICS:**

Driving Distance	313.3	(N/A)
Driving Accuracy Percentage	64.29%	(N/A)
Greens in Regulation Percentage	58.33%	(N/A)
Putting Average	1.857	(N/A)

#### **WEB.COM TOUR CAREER SUMMARY**

Year	Events Played	Cuts Made	1st	2nd	3rd	Top 10	Top 25	Earnings	Money Rank
2011A	1								
Total	1								

## Ron Whittaker



**EXEMPT STATUS:** Fully Exempt: # Nearest 50 - 25th Web.com Tour

qualifier at 2012 PGA TOUR Qualifying Tournament

**HEIGHT:** 5-10 **WEIGHT:** 170

BIRTHDATE: August 12, 1971

**BIRTHPLACE:** Raleigh, North Carolina **RESIDENCE:** Little Rock, Arkansas

**FAMILY:** Wife, Gerritt; Abby (7/4/06), Finn (8/19/10)

SPECIAL INTERESTS: Reading, cooking, yard work

**EDUCATION:** Wake Forest University (1994)

TURNED PRO: 1995

Q-SCHOOL: 1995, 1996, 2005

JOINED TOUR: 1997

#### **WEB.COM TOUR VICTORIES (1):**

2007 Chattanooga Classic Presented by Black Creek

#### **BEST 2012 WEB.COM TOUR FINISHES:**

T7-Utah Championship Presented by Utah Sports Commission.

#### 2012 HIGHLIGHTS:

Made 24 starts on the Web.com Tour and had two top-10 finishes...Was T7 at the Utah Championship, closing with 65 Sunday...Also was T10 at the Winn-

Dixie Jacksonville Open after being one stroke off the lead through 36 holes at TPC Sawgrass.

#### **PERSONAL:**

Had his first golf lesson from Arnold Palmer when he was age 2...His uncle is Lanny Wadkins...If he weren't a golfer, he would be in a band...Never travels without his iPhone, iPad and a book...Twitter account is @RWhittaker71...Not many people know he loves watching Food Network...His wife owns a store called Mrs. Polka Dot...enjoys cooking, reading and yard work...Always carries quarters from the 1960s in his pocket...Lists "Gladiator" as his favorite movie and the New York Yankees as his favorite professional team...Would love to trade places

for a day with a Top Gun fighter pilot...Dream foursome would include Elvis Presley, Ben Hogan, Holly Sonders...Favorite quote "Winners never quit" from Vince Lombardi.

#### **PLAYER STATISTICS:**

Driving Distance	275.4	(137)
Driving Accuracy Percentage	71.35%	(13)
Greens in Regulation Percentage	66.24%	(100)
Putting Average	1.781	(53)

#### **MISC STATISTICS:**

#### LARGEST WEB.COM TOUR PAYCHECK

**\$85,500**–2007 Chattanooga Classic Presented by Black Creek/1

#### **WEB.COM TOUR CAREER SUMMARY**

Year	Events Played	Cuts Made	1st	2nd	3rd	Top 10	Top 25	Earnings	Money Rank
2012	23	14				2	3	61,062	89
2011	23	12					5	48,531	95
2010	22	10				1	5	71,514	83
2009	24	11				2	3	63,278	91
2008	4								
2007	27	20	1	1		6	11	271,950	11
2006	2	2					1	7,013	205
2005	2	1						1,948	298
2004	3	1						1,389	352
2003	2	1						3,054	265
2002	1	1						2,210	263
2001	2	1						2,869	228
2000	2	2						3,070	221
1998	12	6			1	1	1	18,734	96
1997	27	13			1	2	5	43,181	48
1996	3	2						1,830	195
1995	3	2					1	2,890	182
1994	2	1					1	3,200	157
Total	185	101	1	1	2	14	36	610,482	118

Year	Events Played	Cuts Made	1st	2nd	3rd	Top 10	Top 25	FedExCup Pts	FedExCup Rank	Earnings	Money Rank
2008	22	5						235	235	59,977	231
2006	28	13				1	2			300,033	174
1996	23	8								29,656	224
1995	4	1								14,650	247
Total	77	27				1	2			404,316	

## Stefan Wiedergruen (we-der-GREW-un)



EXEMPT STATUS: Conditionally Exempt: 66th qualifier from Quali- FAMILY: Single

fying Tournament, Money List 61-100

HEIGHT: 5-7 WEIGHT: 160

BIRTHDATE: July 21, 1984

BIRTHPLACE: Stuttgart, Germany RESIDENCE: Charlotte, North Carolina

SPECIAL INTERESTS: Soccer, tennis

EDUCATION: University of North Carolina-Charlotte (2009, Busi-

ness Administration-Management)

TURNED PRO: 2009 JOINED TOUR: 2013

#### 2012 HIGHLIGHTS:

Made the cut in nine of 13 eGolf Professional Tour events. His best finish came at the Cabarrus Classic, where he was T2. Fired an opening-round 65 at The HGM Hotels Classic at Rock Barn and finished the tournament in third place. Ended the year with five top 10s.

#### **PERSONAL:**

His mother played for the Caech Republic national handball team...His high school in Germany did not have a golf team...Twitter account is @stefangoespga...If he did not play golf, says he would want to be a professional soccer player...Favorite golf memory is his first golf shot he hit in 1995...Favorite food is his sister's pasta...Dream foursome would include his mom, Ben Hogan and Warren Buffet...Not many people know he loves to cook.

#### **PLAYER STATISTICS:**

Driving Distance	265.3	(N/A)
Driving Accuracy Percentage	67.86%	(N/A)
Greens in Regulation Percentage	69.44%	(N/A)
Putting Average	1.800	(N/A)

#### **WEB.COM TOUR CAREER SUMMARY**

Year	Events Played	Cuts Made	1st	2nd	3rd	Top 10	Top 25	Earnings	Money Rank
2012	1								
2011	2								
Total	3								

## Will Wilcox



**EXEMPT STATUS:** Conditionally Exempt: 15th qualifier from Quali-

fying Tournament, Money List 61-100

HEIGHT: 6-1 WEIGHT: 160

BIRTHDATE: June 2, 1986

**BIRTHPLACE:** Birmingham, Alabama **RESIDENCE:** Birmingham, Alabama

FAMILY: Single

SPECIAL INTERESTS: Music

EDUCATION: University Alabama-Birmingham; Clayton State Uni-

versity

TURNED PRO: 2009

JOINED TOUR: 2012

#### **WEB.COM TOUR BEST FINISHES:**

T3–2011 Stadion Classic at UGA. 3–2011 Mexico Open Presented by Banamex

#### **BEST 2012 WEB.COM TOUR FINISHES:**

T6-The Rex Hospital Open.

#### **INTERNATIONAL VICTORIES:**

(1): Dakota Dunes Casino Open [Can].

#### 2012 HIGHLIGHTS:

Earned just two top-10 finishes in 23 Web.com Tour starts....Best finished came in June when he was T6 at The Rex Hospital Open...Four months later added a second when he was T10 at the Neediest Kids Championship...Posted his low career round on

the Web.com Tour when he shot a second-round 7under-par 64 at the Pacific Rubiales Colombia in his first start of the campaign.

#### PERSONAL:

List his mom, Kim Wilcox, and Rich Smith as instructors...Says playing in the 2011 U.S. Open is his biggest thrill in golf, and finishing college is his biggest thrill outside of the game...Lists Cascata GC in Las Vegas and Carambola G&CC in St. Croix as his favorite courses to play and would like to play Augusta National...Uses only quarters to mark his golf ball..Never travels without his iPod...Favorite teams include the Auburn Tigers and Atlanta Falcons...Favorite TV shows are "Seinfeld" and "South Park," and "Pulp Fiction" is his favorite movie...Favorite entertainers are Sublime and Marshall Tucker...Spaghetti is his favorite food...Tiger Woods is favorite athlete to watch...Los Angeles and Calgary are favorite cities to visit and St. Croix

is favorite vacaction spot...Twitter account is will-wilcox golf...Favorite apps are Navigon and Rainstick...Carries Chex Mix and bananas in his golf bag for snacks...Would include Jack Nicklaus, Woods and Boo Weekley in his dream foursome...Says nobody knows that he's allergic to everything on a golf course...Bucket list includes playing on the PGA TOUR...Favorite quote is 'Dig deep, believe in yourself."...Is involved in the junior golf program in Alabama.

#### **PLAYER STATISTICS:**

Driving Distance	298.5	(39)
Driving Accuracy Percentage	62.52%	(93)
Greens in Regulation Percentage	66.87%	(90)
Putting Average	1.771	(31)

#### **MISC STATISTICS:**

LARGEST WEB.COM TOUR PAYCHECK \$48,400–2011 Stadion Classic at UGA/T3

#### **WEB.COM TOUR CAREER SUMMARY**

Year	Events Played	Cuts Made	1st	2nd	3rd	Top 10	Top 25	Earnings	Money Rank
2012	23	10				2	4	75,660	73
2011	18	10			2	2	6	149,123	36
2010	2								
Total	43	20			2	4	10	224,783	392

Year	Events Played	Cuts Made	1st	2nd	3rd	Top 10	Top 25	FedExCup Pts	FedExCup Rank	Earnings	Money Rank
2011	1										
2010	1										
Total	2										

## Tim Wilkinson



EXEMPT STATUS: Fully Exempt: Top Finisher from Prior Year FAMILY: Wife: Mandy

Money List (26-60) SPECIAL INTERESTS: Fitness, movies, sports

HEIGHT: 5-8 EDUCATION: St. Peter's College
WEIGHT: 155 TURNED PRO: 2003

WEIGHT: 155

TURNED PRO: 2003

BIRTHDATE: July 26, 1978

Q-SCHOOL: 2007

BIRTHPLACE: Palmerston North, New Zealand

Web.com Tour Alumnus

RESIDENCE: Jacksonville Beach, Florida

JOINED TOUR: 2005

#### **WEB.COM TOUR BEST FINISHES:**

T2–2005 Oregon Classic Pres'd by Kendall Automotive

#### **BEST 2012 WEB.COM TOUR FINISHES:**

T9-Panama Claro Championship. T9-WNB Golf Classic.

#### 2012 HIGHLIGHTS:

Was one of four players to start all 27 events during the year. Made the cut 19 times, second-best on Tour, but had only a pair of top-10 finishes...Opened

with rounds of 68-68 to eventually T9 at the Panama Claro Championship. Weekend scores of 73-72 dropped him back in the standings...Also T9 at the WNB Golf Classic in September...Ranked No. 10 in Putts Per Round for the year.

#### **PERSONAL:**

Favorite course to play is St. Andrews...Says his superstitions are "Whatever worked the day before." Favorite TV show is "South Park" and "Once Were Warriors" is his favorite movie. Dave Chappelle is his favorite entertainer. Enjoys watching track and field. New York, London and Washington, D.C., are his favorite cities to visit and Coromandel, New

Zealand is his favorite vacation spot...Learned the game by hitting a 6-iron around the playground at his old school. First broke par at age 15.

#### **PLAYER STATISTICS:**

Driving Distance	284.1	(113)
Driving Accuracy Percentage	65.90%	(60)
Greens in Regulation Percentage	64.25%	(121)
Putting Average	1.770	(28)

#### **MISC STATISTICS:**

#### LARGEST WEB.COM TOUR PAYCHECK

**\$30,600**–2006 Oregon Classic Pres'd by Kendall Automotive Group/3

#### **WEB.COM TOUR CAREER SUMMARY**

Year	Events Played	Cuts Made	1st	2nd	3rd	Top 10	Top 25	Earnings	Money Rank
2012	27	19				2	5	100,862	57
2011	23	15				2	5	92,747	63
2010	3								
2007	26	23				2	12	133,222	49
2006	25	13			1	1	5	75,676	73
2005	25	12		1		4	8	109,275	49
2004	6	2				2	2	32,881	115
2003	1	1						1,342	333
Total	136	85		1	1	13	37	546,006	145

Year	Events Played	Cuts Made	1st	2nd	3rd	Top 10	Top 25	FedExCup Pts	FedExCup Rank	Earnings	Money Rank
2011	1										
2010	15	5					2	999	999	160,706	
2009	14	6				1	2	175	175	297,008	173
2008	29	17		1	1	3	5	130	130	1,167,607	92
2004	1	1								29,820	
2003	1	1								9,900	
Total	61	30		1	1	4	9			1,665,041	

## **Chris Wilson**



EXEMPT STATUS: Fully Exempt: 2012 Tournament Winner

HEIGHT: 6-2 WEIGHT: 185

**BIRTHPLACE:** October 16, 1984 **BIRTHPLACE:** Columbus, Ohio **RESIDENCE:** Dublin, Ohio

FAMILY: Single

SPECIAL INTERESTS: Fishing, outer space, live music, all sports

EDUCATION: Northwestern University (2007, Communication Stud-

ies)

**TURNED PRO:** 2007 **Q-SCHOOL:** 2009

JOINED TOUR: 2012

#### **WEB.COM TOUR VICTORIES (1):**

2012 Price Cutter Charity Championship Presented by Dr Pepper

#### **BEST 2012 WEB.COM TOUR FINISHES:**

P1-Price Cutter Charity Championship Presented by Dr Pepper.

#### 2012 HIGHLIGHTS:

Made the cut in only eight of 24 starts but wound up No. 34 on the money list mainly due to a

pair of top-10 finishes, including a victory in mid-August...Earned his first career title with a playoff win over fellow Northwestern alum Scott Harrington at the Price Cutter Charity Championship. Fired a bogey-free 67 in the final round to finish at 21-under par. Two-putted from 12 feet for birdie on the first extra hole to beat Harrington, who dunked his second shot at the par-5, 18th into the water. Had made only two cuts in previous 13 starts in 2012 and was No. 165 on the money list. First-place check was worth \$112,500 and vaulted him to No. 23...Finished fifth at the Neediest Kids Championship, ending at 5-under 275, three shots back of winner David Lingmerth. Moved back to No. 28 on the money list with only three events left on the schedule.

#### **PLAYER STATISTICS:**

Driving Distance	291.9	(78)
Driving Accuracy Percentage	66.75%	(48)
Greens in Regulation Percentage	67.47%	(79)
Putting Average	1.829	(128)

#### **MISC STATISTICS:**

#### LARGEST WEB.COM TOUR PAYCHECK

**\$112,500**–2012 Price Cutter Charity Championship Presented by Dr Pepper/1

#### **WEB.COM TOUR CAREER SUMMARY**

Year	Events Played	Cuts Made	1st	2nd	3rd	Top 10	Top 25	Earnings	Money Rank
2012	24	8	1			2	4	157,856	34
2010	1								
2009	1	1						3,236	256
Total	27	10	1			3	5	176,692	470

Year	Events Played	Cuts Made	1st	2nd	3rd	Top 10	Top 25	FedExCup Pts	FedExCup Rank	Earnings	Money Rank
2012	1										
2011	1										
2010	26	7						213	213	76,481	213
2009	1										
Total	29	7								76,481	

## **Dean Wilson**



**EXEMPT STATUS:** Conditionally Exempt / No. 151 on the 2011 PGA **FAMILY:** Single

TOUR money list

HEIGHT: 6-0 WEIGHT: 175

BIRTHDATE: December 17, 1969 BIRTHPLACE: Kaneohe, Hawaii RESIDENCE: Las Vegas, Nevada

SPECIAL INTERESTS: Fishing

EDUCATION: Brigham Young University (1992, Secondary Educa-

TURNED PRO: 1992 Q-SCHOOL: 2002, 2004 JOINED TOUR: 1999

#### **WEB.COM TOUR BEST FINISHES:**

T11-1999 NIKE Utah Classic

onship, Japan PGA Match Play Championship, UBE Kosan Cup [Jpn]. 2000 Aiful Cup [Jpn].

the Valero Texas Open.

#### **INTERNATIONAL VICTORIES:**

(6): 2002 Tsuruya Open [Jpn], Gateway to the Open Mizuno Open [Jpn]. 2001 Japan PGA Champi-

#### 2012 HIGHLIGHTS:

Made the cut in 10 of 22 starts on the PGA TOUR with three top-25 finishes. Best week was a T11 at \$6,516-1999 NIKE Utah Classic/T11

## **MISC STATISTICS:**

LARGEST WEB.COM TOUR PAYCHECK

#### **WEB.COM TOUR CAREER SUMMARY**

Year	Events Played	Cuts Made	1st	2nd	3rd	Top 10	Top 25	Earnings	Money Rank
1999	8	5					2	14,061	111
1996	8	1					1	2,463	184
1995	1								
1993	1	1						904	216
Total	18	7					3	17,428	

Year	Events Played	Cuts Made	1st	2nd	3rd	Top 10	Top 25	FedExCup Pts	FedExCup Rank	Earnings	Money Rank
2012	4										
2011	22	10					3	131	131	401,314	151
2010	18	9		1		1	4	114	114	832,640	117
2009	29	13					4	145	145	442,600	152
2008	32	22			2	3	8	39	39	1,350,002	79
2007	28	18				4	9	75	75	1,258,507	76
2006	34	23	1	1		6	11			2,509,857	22
2005	27	17				4	7			821,903	102
2004	33	16			1	1	4			561,340	133
2003	27	15				2	7			654,345	98
2002	4	2					1			41,344	
2001	2	1								30,055	
Total	261	147	1	2	3	21	58			8,916,004	149

## **Andy Winings** (WINE-ings)



**EXEMPT STATUS:** Conditionally Exempt: 31st qualifier from Quali-

fying Tournament, Money List 61-100

HEIGHT: 5-11 WEIGHT: 185

BIRTHDATE: March 28, 1987 BIRTHPLACE: Franklin, Indiana **RESIDENCE:** Brownsburg, Indiana FAMILY: Single

SPECIAL INTERESTS: Fishing, hunting

**EDUCATION:** University of Kentucky (2009, Communications)

TURNED PRO: 2009 JOINED TOUR: 2012

#### **WEB.COM TOUR BEST FINISHES:**

3-2012 Price Cutter Charity Championship Presented by Dr Pepper

# **BEST 2012 WEB.COM TOUR FINISHES:**

3-Price Cutter Charity Championship Presented by Dr Pepper.

#### 2012 HIGHLIGHTS:

Made 21 appearances on the Web.com Tour. Monday-qualified at the Price Cutter Charity Championship and posted back-to-back 65s on the weekend to finish solo third. Ended the week at 20-under par, one stroke short of joining a playoff... Was also a Monday qualifier the previous week at the Cox Classic and finished T27...Was T24 at the Winn-Dixie

Jacksonville Open after being two strokes off the lead at the halfway point at TPC Sawgrass.

#### PERSONAL:

Lists B.G. Winings as his instructor...Says his biggest thrill in golf is winning the Waterloo Open...Biggest thrill outside of golf is catching a 10-pound bass...Favorite course to play is The Dye Course in French Lick, Ind. Would like to play Augusta National...Never travels without his fishing poles...Favorite website is tacklewarehouse.com...Favorite teams are the Kentucky Wildcats and Indianapolis Colts...Favorite TV show is "Lost Lake."...Favorite entertainer is Darius Rucker...Favorite athlete to watch is Peyton Manning...Favorite city to visit is Zapapa, Texas. Clewiston, Fla., is his favorite vacation spot...Favorite gadgets are Structure and Side Scan to help locate fish...Has had his irons for six years...Would put his father, brother and grandfather in his dream foursome...Says not many people know he owns a pair of ostrich-skin cowboy boots...Bucket list includes fishing all the famous bass fishing lakes...Personal motto is "Never Give Up."...If the Web.com Tour were to pitch his story to a media outlet, he suggests Bassmaster magazine or the World Fishing Network...Lists Wolf Run GC as his favorite course. Nickname is "A-Dub".

#### **PLAYER STATISTICS:**

Driving Distance	291.6	(80)
Driving Accuracy Percentage	67.60%	(37)
Greens in Regulation Percentage	69.80%	(35)
Putting Average	1.763	(20)

#### **MISC STATISTICS:**

#### LARGEST WEB.COM TOUR PAYCHECK

\$42,500-2012 Price Cutter Charity Championship Presented by Dr Pepper/3

#### **WEB.COM TOUR CAREER SUMMARY**

Year	Events Played	Cuts Made	1st	2nd	3rd	Top 10	Top 25	Earnings	Money Rank
2012 2010	16 1	7			1	1	2	60,073	91
Total	17	7			1	1	2	60,073	729

# **Jeremiah Wooding**



**EXEMPT STATUS:** Conditionally Exempt: 45th qualifier from Quali-

fying Tournament, Money List 61-100

**HEIGHT:** 6-3 **WEIGHT:** 195

BIRTHDATE: October 9, 1988

BIRTHPLACE: Riverside, California

RESIDENCE: Riverside, California

**FAMILY:** Single

SPECIAL INTERESTS: Working out

**EDUCATION:** University of Nevada-Las Vegas (2011, Sociology)

TURNED PRO: 2011

JOINED TOUR: 2013

2012 HIGHLIGHTS:

Advanced to the final stage of the PGA TOUR Qualifying Tournament for the first time and earned conditional status on the Web.com Tour after finishing T130.

## PERSONAL:

Brother Joshua played golf at USC...His relative Randall Hunt is a professional golfer...Favorite golf

memory is making a hole-in-one in the Junior World Championship at age 7...Favorite part of golf is putting...Favorite gadgets are RC racecars.

## Ryan Yip (YEEP)



**EXEMPT STATUS:** Conditionally Exempt: 34th qualifier from Quali-

fying Tournament, Money List 61-100

**HEIGHT:** 5-10 **WEIGHT:** 185

BIRTHDATE: December 7, 1984

BIRTHPLACE: Calgary, Alberta, Canada

TURNED PRO: 2007
JOINED TOUR: 2012

FAMILY: Single

RESIDENCE: Indio, California

SPECIAL INTERESTS: Basketball

#### **WEB.COM TOUR BEST FINISHES:**

T30–2007 Livermore Valley Wine Country Championship at Wente Vineyards

#### **BEST 2012 WEB.COM TOUR FINISHES:**

T40-Preferred Health Systems Wichita Open.

#### **INTERNATIONAL VICTORIES:**

(1): 2009 Roxul Jane Rogers Championship [Can].

#### 2012 HIGHLIGHTS:

Made 17 appearances in his first full Web.com Tour season but only made four cuts...Best outing was

a T40 at the Preferred Health Systems Wichita Open...Late in the season, ventured to South Korea and finished T9 at the CJ Invitational, carding a 64 in the opening round...Earned conditional status for the 2013 Web.com Tour after finishing T118 at the PGA TOUR Qualifying Tournament.

#### **PERSONAL:**

Is a self-taught player and has never had a coach...Says playing in the 2006 U.S. Amateur is the highlight of his golf career...Never travels without his iPad...Uses a Kent State ball marker...Favorite teams are Kent State and the Cleveland Cavaliers...Has one sister...Attended Bishop Carroll High School in Calgary...Would like to switch places for a day with the President of the United States...Not many people know he has a Michael Jordan shoe

collection...Would put Jordan, his dad and Tiger Woods in his dream foursome...Supports the Ronald McDonald House...Lists Carnoustie as his favorite course and Cabo San Lucas in Mexico as his favorite vacation spot.

#### **PLAYER STATISTICS:**

**EDUCATION:** Kent State University (2006, Sports Management)

Driving Distance	293.5	(69)
Driving Accuracy Percentage	55.63%	(132)
Greens in Regulation Percentage	61.45%	(138)
Putting Average	1.811	(114)

#### **MISC STATISTICS:**

#### LARGEST WEB.COM TOUR PAYCHECK

\$3,688–2007 Livermore Valley Wine Country Championship at Wente Vineyards/T30

#### **WEB.COM TOUR CAREER SUMMARY**


Year	Events Played	Cuts Made	1st	2nd	3rd	Top 10	Top 25	Earnings	Money Rank
2012	17	4						7,597	188
2011	1								
2010	1								
2007	1	1						3,688	261
Total	20	5						11,285	

#### **ASIAN TOUR 2012 SUMMARY**

Year	Events Played	Cuts Made	1st	Earnings	Money Rank
2012	2	1		15,638	217



# Pacific Rubiales Colombia Championship presented by Samsung



Winner: Skip Kendall \$108,000.00 70-67-66-71 274 (-10)

Bogota, COL
February 16-19
Purse: \$600,000

Course: Country Club de Bogota | 35-36-71/7,237

Round 1	Round 2	Round 3
Billy Horschel - 66 (-5) Peter Lonard - 66 (-5) Brian Smock - 66 (-5) Erik Flores - 67 (-4) Morgan Hoffmann - 67 (-4) Skip Kendall - 70 (-1)	Billy Horschel - 132 (-10) Brian Smock - 134 (-8) Erik Flores - 135 (-7) Michael Sim - 135 (-7) Peter Lonard - 136 (-6) Andrew Svoboda - 136 (-6) Skip Kendall - 137 (-5)	Skip Kendall - 203 (-10) Andrew Svoboda - 203 (-10) Kirk Triplett - 204 (-9) James Hahn - 206 (-7) Charles Warren - 206 (-7)

Cut: 73 players at 1-over-par 143 from a field of 143 professionals and one amateur.

**Weather:** Thursday: Partly to mostly cloudy. Winds WNW at 6-12 mph. High of 66. Friday: Partly to mostly cloudy, with light, afternoon showers. Winds WNW at 5-10 mph. High of 64. Saturday: Partly to mostly cloudy, with thunderstorms after play was complete. Winds WNW at 5-10 mph. High of 66. Sunday: Partly cloudy to mostly cloudy, with light afternoon rain showers. Winds WNW at 5-10 mph. High of 66.

#### **Tournament Record:**

273 - Steve Pate (2010), Aaron Watkins (2010)

#### **Current Course Record:**

64 - Country Club de Bogota - Kirk Triplett (2012), Will Wilcox (2012)

Veteran **Skip Kendall** rolled in a 25-foot birdie putt on the final hole to win by one stroke over **Andres Gonzales** and **Andrew Svoboda**. Kendall shot an even-par 71 in the final round to finish at 10-under par and claim his third career title. His victory wasn't secure until Svoboda, his playing partner and co-leader after 54 holes, missed a 20-foot birdie putt that would have forced a playoff.

**Skip Kendall**, at 47 years, 5 months, 10 days, became the fourth-oldest tournament winner in Tour history. He also became the third straight player over-40 to win the event. Steve Pate (48) won the inaugural tourney in 2010, and **Brenden Pappas** (40) won the rain-shortened tourney in 2011.

Earlier in the week, former U.S. President Bill Clinton was in town to play in the Wednesday pro-am. **D.J. Brigman**, the chairman of the Web.com Tour Players Advisory Council, had the honor of playing with President Clinton and Colombian President Juan Manuel Santos. Also joining them were **Jose Francisco Arata**, the president and executive director of Pacific Rubiales and tournament director German Calle.

Six players made their first career starts on Tour in Bogota, and four made the cut. **Erik Flores** (tied for 20th), **Hudson Swafford** (tied for 27th), **Paul Haley II** (tied for 33rd) and **Bio Kim** (tied for 58th) all advanced to play on the weekend. **Jeff Cuzzort** and **Adam Long** missed the cut. As a footnote, Haley would go on to win the Chile Classic three weeks later in just his third career start.

Rookie **Hudson Swafford**, in his first career start, birdied his first two holes in Thursday's opener. He added three more birdies and set a tournament record with his 5-under 30 on the front nine. Swafford finished with a 3-under 68.

The tournament marked the 11th consecutive year the Web.com Tour's opening event has been played outside the United States. This was the fourth different country to host the season-opener. The Tour began the 2002 and 2003 seasons in Adelaide, Australia. The Tour opened the schedule in Panama for six consecutive years (2004-09), before moving to New Zealand to start the 2010 season. In 2011, the Tour began its season in Panama.

#### **Tournament Results**

				Score			
Pos	Player	Rnd1	Rnd2	Rnd3	Rnd4	Total	Earnings
1	Skip Kendall	70	67	66	71	274/-10	108,000.00
T2	Andres Gonzales	69	70	68	68	275/-9	52,800.00
T2	Andrew Svoboda	70	66	67	72	275/-9	52,800.00
T4	James Hahn	70	69	67	70	276/-8	26,400.00
T4	Kirk Triplett	72	68	64	72	276/-8	26,400.00
T6	Tom Hoge	71	66	72	68	277/-7	19,425.00
T6	Kevin Johnson	70	70	70	67	277/-7	19,425.00
T6	Bronson La'Cassie	70	72	68	67	277/-7	19,425.00
T6	Charles Warren	71	69	66	71	277/-7	19,425.00
10	Michael Connell	68	72	69	69	278/-6	16,200.00
T11	Oscar Serna	72	70	67	70	279/-5	14,400.00
T11	Brian Smock	66	68	74	71	279/-5	14,400.00
T13	Jason Allred	73	68	69	70	280/-4	10,285.72
T13	Peter Lonard	66	70	74	70	280/-4	10,285.72
T13	Tyrone Van Aswegen	68	71	72	69	280/-4	10,285.72
T13	Paul Claxton	68	70	71	71	280/-4	10,285.71
T13	Ryan Hietala	69	68	72	71	280/-4	10,285.71

Continued on next page

				Score			
Pos	Player	Rnd1	Rnd2	Rnd3	Rnd4	Total	Earnings
T13	Billy Horschel	66	66	76	72	280/-4	10,285.71
T13	Michael Sim	70	65	74	71	280/-4	10,285.71
T20	Scott Gardiner	72	69	71	69	281/-3	6,291.43
T20	Fabian Gomez	70	69	74	68	281/-3	6,291.43
T20	Travis Hampshire	70	71	71	69	281/-3	6,291.43
T20	Steve LeBrun	74	69	67	71	281/-3	6,291.43
T20	Troy Merritt	72	70	69	70	281/-3	6,291.43
T20	Dicky Pride	70	68	73	70	281/-3	6,291.43
T20	Erik Flores	67	68	74	72	281/-3	6,291.42
T27	Andy Bare	68	71	68	75	282/-2	4,260.00
T27	Cesar Costilla	70	70	70	72	282/-2	4,260.00
T27	Derek Fathauer	68	72	70	72	282/-2	4,260.00
T27	Brian Stuard	74	66	67	75	282/-2	4,260.00
T27	Hudson Swafford	68	69	70	75	282/-2	4,260.00
T27	Will Wilcox	77	64	68	73	282/-2	4,260.00
T33	D.J. Brigman	69	69	70	75	283/-1	3,480.00
T33	Paul Haley II	71	71	67	74	283/-1	3,480.00
T33	Darron Stiles	71	69	73	70	283/-1	3,480.00
T33	Manuel Villegas	70	68	71	74	283/-1	3,480.00
T33	Lee Williams	76	67	69	71	283/-1	3,480.00
T38	Ben Briscoe	69	74	72	69	284/E	2,707.50
T38	Christopher DeForest	70	69	75	70	284/E	2,707.50
T38	Doug LaBelle II	70	71	71	72	284/E	2,707.50
T38	Mike Lavery	68	71	73	72	284/E	2,707.50
T38	Luke List	69	72	70	73	284/E	2,707.50
T38	Scott Parel	69	71	74	70	284/E	2,707.50
T38	Scott Sterling	73	70	68	73	284/E	2,707.50
T38	Jerod Turner	70	71	69	74	284/E	2,707.50
T46	Robert Damron	70	73	70	72	285/1	2,197.50
T46	Steve Friesen	72	70	71	72	285/1	2,197.50
T46	Chris Nallen	73	70	72	70	285/1	2,197.50
T46	Paul Stankowski	73	70	69	73	285/1	2,197.50
T50	Benjamin Alvarado	69	73	68	76	286/2	1,995.00
T50	Andres Echavarria	72	71	72	71	286/2	1,995.00
T50	Brad Fritsch	72	68	73	73	286/2	1,995.00
T50	Won Joon Lee	72	70	70	74	286/2	1,995.00
T50	David Lingmerth	70	72	74	70	286/2	1,995.00
T50	Nate Smith	69	74	73	70	286/2	1,995.00
T50	Roger Tambellini	70	71	73	72	286/2	1,995.00
T50	Tim Wilkinson	71	70	73	72	286/2	1,995.00
T58	Guy Boros	75	67	75	70	287/3	1,830.00
T58	Morgan Hoffmann	67	71	72	77	287/3	1,830.00
T58	Bio Kim	73	69	70	75	287/3	1,830.00
T61	Reid Edstrom	69	74	72	73	288/4	1,755.00
T61	Brice Garnett	72	68	72	76	288/4	1,755.00
T63	Alex Prugh	70	68	77	74	289/5	1,695.00
T63	Marc Turnesa	72	71	73	73	289/5	1,695.00
65	Alex Aragon	71	70	74	75	290/6	1,650.00
T66	Aaron Goldberg	72	71	77	71	291/7	1,560.00
T66	Cliff Kresge	74	68	77	72	291/7	1,560.00
T66	Brenden Pappas	68	75	73	75	291/7	1,560.00
T66	Martin Piller	69	74	74	74	291/7	1,560.00
T66	Vance Veazey	74	69	74	74	291/7	1,560.00
71	Wes Roach	70	71	78	74	293/9	1,470.00
T72	Stuart Anderson	70	73	72	80	295/11	1,425.00
T72	Bubba Dickerson	72	70	75	78	295/11	1,425.00
		• •	. •	. •	. •		.,120.00

The following players failed to complete the tournament: **CUT** – Steven Alker, Steve Allan, Oscar Alvarez, Camilo Benedetti, Justin Bolli, Robert Gamez, Mathias Gronberg, Justin Hicks, John Inman, Jon Mills, Rob Oppenheim, Jim Renner, Omar Uresti, Chris Wilson, Ryan Yip, Josh Broadaway, Andrew Buckle, Glen Day, Jim Herman, Ben Martin, Philip Pettitt, Jr., Alistair Presnell, Aron Price, Tag Ridings, Nicholas Thompson, Andy Winings, Alex Coe, Diego Vanegas, Aaron Watkins, Brian Anderson, Rich Barcelo, Joseph Bramlett, John Chin, Josh Geary, Jeff Gove, Juan Pablo Luna, Len Mattiace, Corey Nagy, James Sacheck, Robert Streb, Craig Bowden, Bryan DeCorso, Jose Garrido, John Kimbell, Adam Long, Carl Paulson, Anthony Rodriguez, Shawn Stefani, Ryan Armour, Jeff Cuzzort, Carlos Franco, Sebastian Pinzon, Scott Dunlap, Adam Hadwin, Russell Henley, Cameron Percy, Joaquin Estevez, Edgar Gomez, Brad Adamonis, Chris Baryla, Scott Gutschewski, Eduardo Herrera, Ewan Porter, Rick Price, Clark Dennis, James Nitties, B.J. Staten, Michael Letzig, Zack Miller, Robert Herrera; **DQ** – Steven Bowditch;

## **Tournament History**

Year	Winner *-Playoff	Score	Runners Up	Score	Course	Location	Par Yardage
Pacific	Rubiales Colombia Championship p	resented b	by Samsung				
2012	Skip Kendall	274/-10	Andres Gonzales Andrew Svoboda	275	Country Club de Bogota	Bogota, COL	71/7,237
Pacific	Rubiales Bogota Open Presented by	/ Samsung	I				
2011	Brenden Pappas	133/- 9	Matt Every	134	Country Club de Bogota	Bogota, COL	71/7,237
2010	Steve Pate*	273/-11	Aaron Watkins	273	Country Club de Bogota	Bogota, COL	71/7,237



# Panama Claro Championship



Winner: Edward Loar \$99,000.00 66-68-68-74 276 (-4)

Panama City, PAN March 01-04

Course: Panama GC | 35-35-70/7,163

Round 1	Round 2	Round 3
Justin Hicks - 64 (-6) Justin Bolli - 65 (-5)	Edward Loar - 134 (-6) Justin Bolli - 135 (-5)	Edward Loar - 202 (-8) Justin Hicks - 206 (-4)
Edward Loar - 66 (-4)	Brian Smock - 135 (-5)	Matt Hendrix - 207 (-3)
Martin Piller - 66 (-4) Tyrone Van Aswegen - 67 (-3)	Tim Wilkinson - 136 (-4) Martin Piller - 137 (-3)	Kevin Johnson - 207 (-3) Justin Bolli - 208 (-2)
y.c.io taii / ic.iogoii e / (e/		Josh Broadaway - 208 (-2)
		Derek Fathauer - 208 (-2) Brian Smock - 208 (-2)

Cut: 77 players at 4-over-par 144 from a field of 132 professionals.

**Weather:** Thursday: Mostly sunny. Winds NW at 10 to 20 mph. High of 91. Friday: Sunny, with a high of 90. Winds NE at 10 to 20 imph. Saturday: Mostly sunny. High of 92, with winds NW switching to NE at 10 to 20 mph. Sunday: Mostly sunny, with a high of 91. Winds NE at 10 to 20 mph.

Tournament Record: 265 - Fran Quinn (2010) Current Course Record:

61 - Panama GC - Ryan Armour (2011)

**Edward Loar** earned his first career win with a one-stroke victory over four others. Loar, who led by four shots after 54 holes, won despite shooting a 4-over 74 in the final round. He rolled in a 6-foot par putt on the final hole to secure the win. It was the first significant title for the 34-year old since he captured the 2004 Korean Open on the Asian Tour.

**Edward Loar** became the sixth lefthander to win on the Web.com Tour and the first since **Ted Potter**, **Jr.** captured the 2011 Soboba Golf Classic. Other lefties to win over the years are **Vic Wilk**, **Steve Flesch**, **Eric Axley** and **Greg Chalmers**.

**Edward Loar**'s winning score of 276 (4-under) is the second-highest in the tournament's nine-year history. **Scott Dunlap** was 3-under when he won in 2008.

The par-70 Panama Golf Club is annually one of the toughest on Tour. The

course played above par each of the four rounds and had a cumulative scoring average of 72.027.

Purse: \$550,000

The 36-hole cut came at 4-over-par 144. It was the eighth time in nine years the cut has been over par. The highest cut in tournament history came in 2008, at 5-over 145

**Edward Loar**'s four-stroke lead after 54 holes is the second-largest in tournament history. **Fran Quinn** led by five in 2010.

**Kevin Johnson** tied the tournament record with six consecutive birdies in the third round. **Andrew Johnson** had six in a row in the second round in 2007.

**Kevin Johnson**'s third-round 63 was the second-lowest score of his career. Johnson, making his 337th career start, shot a 62 in the opening round of the 1997 Permian Basin Open.

#### **Tournament Results**

				0			
Pos	Player	Rnd1	Rnd2	Score Rnd3	Rnd4	Total	Earnings
		niiu i	niiuz	niius	niiu4	iotai	
1	Edward Loar	66	68	68	74	276/-4	99,000.00
T2	Ryan Armour	72	69	68	68	277/-3	36,300.00
T2	Luke List	71	71	67	68	277/-3	36,300.00
T2	Cameron Percy	75	69	66	67	277/-3	36,300.00
T2	Brian Smock	71	64	73	69	277/-3	36,300.00
6	Justin Bolli	65	70	73	71	279/-1	19,800.00
T7	Brad Fritsch	70	70	71	69	280/E	17,737.50
T7	Peter Lonard	69	69	73	69	280/E	17,737.50
T9	Derek Fathauer	71	70	67	73	281/1	11,550.00
T9	Aaron Goldberg	68	70	73	70	281/1	11,550.00
T9	Justin Hicks	64	75	67	75	281/1	11,550.00
T9	Mike Lavery	73	71	72	65	281/1	11,550.00
T9	Steve LeBrun	71	72	68	70	281/1	11,550.00
T9	David Lingmerth	69	70	70	72	281/1	11,550.00

Continued on next page

Pos	Player	Rnd1	Rnd2	Score Rnd3	Rnd4	Total	Earnings
T9	B.J. Staten	70	71	70	70	281/1	11,550.00
T9	Shawn Stefani	69	70	70	72	281/1	11,550.00
T9	Darron Stiles	73	68	72	68	281/1	11,550.00
T9	Tim Wilkinson	68	68	73	72 70	281/1	11,550.00
T19 T19	Brad Adamonis Michael Connell	71 69	71 70	68 71	72 72	282/2 282/2	6,435.00 6,435.00
T19	Glen Day	73	70 71	68	72 70	282/2	6,435.00 6,435.00
T19	Jim Herman	68	73	71	70	282/2	6,435.00
T19	Kevin Johnson	75	69	63	75	282/2	6,435.00
T19	Casey Wittenberg	72	69	74	67	282/2	6,435.00
T25	Ben Briscoe	76	68	68	71	283/3	4,111.25
T25	Josh Broadaway	72	72	64	75	283/3	4,111.25
T25	Daniel Chopra	72	69	68	74	283/3	4,111.25
T25	Cesar Costilla	70	69	71	73	283/3	4,111.25
T25	Skip Kendall	72	72	69	70	283/3	4,111.25
T25	Troy Merritt	72	71 60	69 70	71 70	283/3	4,111.25
T25 T25	Philip Pettitt, Jr. Chris Wilson	69 74	69 69	72 68	73 72	283/3 283/3	4,111.25 4,111.25
T33	Tommy Cocha	71	70	69	74	284/4	3,190.00
T33	Reid Edstrom	72	69	74	69	284/4	3,190.00
T33	Matt Hendrix	69	70	68	77	284/4	3,190.00
T33	Russell Henley	72	69	72	71	284/4	3,190.00
T33	Martin Piller	66	71	73	74	284/4	3,190.00
T38	Camilo Benedetti	69	72	72	72	285/5	2,640.00
T38	Andrew Magee	72	71	70	72	285/5	2,640.00
T38	Omar Uresti	72	71	70	72	285/5	2,640.00
T38	Charles Warren	72	66	71	76	285/5	2,640.00
T38	Ron Whittaker	76 70	68 71	73 70	68 70	285/5	2,640.00
T43 T43	Robert Damron Jason Gore	73 71	71 72	70 73	72 70	286/6 286/6	2,079.69 2,079.69
T43	Mathias Gronberg	70	70	75 75	71	286/6	2,079.69
T43	Scott Parel	74	68	73	71	286/6	2,079.69
T43	Michael Sim	76	68	73	69	286/6	2,079.69
T43	Andrew Svoboda	76	68	69	73	286/6	2,079.69
T43	Steven Bowditch	68	72	72	74	286/6	2,079.68
T43	Aron Price	71	68	73	74	286/6	2,079.68
T51	Jason Allred	71	71	72	73	287/7	1,801.25
T51	Paul Claxton	74	70	73	70	287/7	1,801.25
T51	Scott Dunlap	69	71 70	72	75 75	287/7	1,801.25
T51 T51	Erik Flores Kent Jones	73 75	70 69	69 74	75 69	287/7 287/7	1,801.25 1,801.25
T51	Oscar Serna	73	70	66	78	287/7	1,801.25
T51	Jerod Turner	70	73	72	72	287/7	1,801.25
T51	Lee Williams	72	71	71	73	287/7	1,801.25
T59	Craig Bowden	72	70	71	75	288/8	1,622.50
T59	Joseph Bramlett	75	68	69	76	288/8	1,622.50
T59	James Sacheck	73	71	72	72	288/8	1,622.50
T59	Jose Toledo	74	70	75	69	288/8	1,622.50
T59	Diego Velasquez	75 	64	80	69	288/8	1,622.50
T64	Mark Anderson	75	68	71	75	289/9	1,526.25
T64 T66	Bio Kim	71 74	71 69	73 77	74 70	289/9 290/10	1,526.25
T66	Alex Aragon Tyrone Van Aswegen	74 67	72	77 71	80	290/10	1,471.25 1,471.25
T68	Andres Echavarria	74	69	74	74	291/11	1,375.00
T68	Fran Quinn	74 75	69	74 74	73	291/11	1,375.00
T68	Anthony Rodriguez	75 75	68	71	77	291/11	1,375.00
T68	Paul Stankowski	70	70	73	78	291/11	1,375.00
T68	Ryan Yip	72	71	71	77	291/11	1,375.00
T73	Corey Nagy	72	72	74	74	292/12	1,265.00
T73	Sam Saunders	77	67	78	70	292/12	1,265.00
T73	Marc Turnesa	70	70	75	77	292/12	1,265.00
76	Jeff Cuzzort	72	72	77	74	295/15	1,210.00
77	Carl Paulson	70	73	74	81	298/18	1,182.50

The following players failed to complete the tournament: **CUT** – Steven Alker, Benjamin Alvarado, Rich Barcelo, Chris Baryla, Bubba Dickerson, Joaquin Estevez, Carlos Franco, Steve Friesen, Diego Larrazabal, Tag Ridings, Will Wilcox, Guy Boros, Scott Gardiner, Fabian Gomez, Jeff Gove, James Hahn, Paul Haley II, Billy Horschel, John Inman, Alistair Presnell, Alex Prugh, Jim Renner, Diego Vanegas, D.J. Brigman, Christopher DeForest, Tom Hoge, Parker McLachlin, James Nitties, Rob Oppenheim, Nate Smith, Bronson La'Cassie, Len Mattiace, Roger Tambellini, Gene Sauers, Brian Anderson, Scott Gutschewski, Brenden Pappas, Hudson Swafford, Aaron Watkins, Adam Hadwin, Ben Martin, Nicholas Thompson, Vance Veazey, Stuart Anderson, Bryan DeCorso, Andres Gonzales, Cliff Kresge, Ewan Porter, Rick Price, Michael J Norman, Ryan Hietala, Alexandre Rocha, Zack Miller; **W/D** – Michael Letzig, Travis Hampshire;

# **Tournament History**

Year	Winner *-Playoff	Score	Runners Up	Score	Course	Location	Par Yardage
Panam	na Claro Championship						
2012	Edward Loar	276/- 4	Ryan Armour Luke List Cameron Percy Brian Smock	277	Panama GC	Panama City, PAN	70/7,163
Panam	a CLARO Championship						
2011	Mathew Goggin	269/-11	Alistair Presnell Darron Stiles	271	Panama GC	Panama City, PAN	70/7,163
2010	Fran Quinn	265/-15	Brian Smock	267	Panama GC	Panama City, PAN	70/7,150
2009	Vance Veazey*	273/- 7	Garrett Willis	273	Panama GC	Panama City, PAN	70/7,123
Panam	na Movistar Championship						
2008	Scott Dunlap	277/- 3	Arjun Atwal Jeff Klauk	278	Panama GC	Panama City, PAN	70/7,102
Movist	ar Panama Championship						
2007	Miguel Angel Carballo	274/- 6	Hunter Haas Jim McGovern Patrick Sheehan	276	Panama GC	Panama City, PAN	70/7,066
2006	Tripp Isenhour	269/-11	Kevin Gessino-Kraft Parker McLachlin Brenden Pappas	272	Panama GC	Panama City, PAN	70/7,042
BellSo	uth Panama Championship						
2005	Vance Veazey	272/- 8	Shane Bertsch Jim McGovern Jon Mills Camilo Villegas	273	Panama GC	Panama City, PAN	70/6,937
2004	Jimmy Walker	273/- 7	Tom Scherrer	278	Panama GC	Panama City, PAN	70/6,818



# **Chile Classic Presented by Pacific Rubiales**



Winner: Paul Haley II \$108,000.00 67-64-64-71 266 (-22)

Santiago, CHI
March 08-11

Purse: \$600,000

Course: Prince of Wales Country Club | 36-36-72/6,711

Round 1	Round 2	Round 3
James Nitties - 65 (-7)	Paul Haley II - 131 (-13)	Paul Haley II - 195 (-21)
Scott Parel - 65 (-7)	Christopher DeForest - 133 (-11)	Brad Elder - 201 (-15)
Ryan Hietala - 66 (-6)	Alex Coe - 134 (-10)	Alex Aragon - 202 (-14)
Alex Prugh - 66 (-6)	Steven Alker - 135 (-9)	Paul Claxton - 202 (-14)
Hudson Swafford - 66 (-6)	Brad Elder - 135 (-9)	Christopher DeForest - 202 (-14)
Dawie van der Walt - 66 (-6)	Scott Parel - 135 (-9)	
Paul Haley II - 67 (-5)	Alistair Presnell - 135 (-9)	

Cut: 74 players at 3-under-par 141 from a field of 143 professionals and one amateur.

**Weather:** Thursday: Mostly sunny Winds light in the mornings, with winds WSW at 7-15 mph in the afternoon. High of 87. Friday: Mostly sunny Winds light in the mornings, with winds WSW at 5-15 mph in the afternoon. High of 89. Saturday: Sunny and warm. Winds light in the mornings, with winds WSW at 7-15 mph in the afternoon. Sunday: Mostly sunny. Winds light in the mornings, with winds WSW at 5-17 mph in the afternoon. High of 82

#### **Tournament Record:**

266 - Paul Haley II (2012)

#### **Current Course Record:**

64 - Prince of Wales Country Club - Joseph Bramlett (2012), Alex Coe (2012), Paul Haley II (2012), Paul Haley II (2012)

Rookie **Paul Haley II** needed merely a 1-under 71 on the final day to win the inaugural Chile Classic by three strokes in only his third Tour start. Haley used back-to-back 64s in the middle two rounds to stake himself to a six-stroke lead after 54 holes at the Prince of Wales Country Club.

**Paul Haley II**, 24, turned professional in the fall of 2011 after graduating from Georgia Tech earlier in the year. He became the 10th Georgia Tech grad to win on Tour, joining 1996 Player of the Year **Stewart Cink** and 2005 leading money winner **Troy Matteson**, among others.

Second-year pro **Joseph Bramlett** matched the course record, with an 8-under 64 in the final round. He charged up the leaderboard to put pressure on leader **Paul Haley II**. Bramlett finished at 19-under and in second place, three back of Haley.

Paul Haley II's six-stroke lead after 54 holes matched the fourth-biggest in Tour history. Steve Wheatcroft led by eight at the 2011 Melwood Prince George's County Open, Greg Kraft led by seven at the 2005 Northeast Pennsylvania Classic and Parker McLachlin led by seven at the 2007 National Mining Association Pete Dve Classic.

**Alex Coe** recorded the tournament's first hole-in-one. Coe aced the 180-yard, fourth hole using a 7-iron in the second round. It was his second ace in competition. His first one also came in South America, at the 2009 Argentine Masters in Buenos Aires.

Nine Chilean players were entered and five advanced to the weekend. **Benjamin Alvarado** (tied for eighth) and **Mark Tullo** (tied for 12th) finished in the top 25 and qualified to play in the Tour's next event, the Chitimacha Louisiana Open.

Much of the pre-tournament focus was on 18-year-old reigning Chilean Junior champion **Juan Cerda** of Santiago. Cerda won the prestigious Junior Orange Bowl International Golf Championship in Miami in December. He shot scores of 71-67 to make the cut. He tied for 61st.

Santiago, Chile, is not the southernmost city the Web.com Tour has played. Santiago's latitude is 33 degrees South, but the Tour has been farther south, with events in Adelaide, Australia (34 degrees S), Melbourne, Australia (37 degrees South), Christchurch, New Zealand (43 degrees South) and Queenstown, New Zealand (45 degrees South).

#### **Tournament Results**

D	Discour			Score			Faminas
Pos	Player	Rnd1	Rnd2	Rnd3	Rnd4	Total	Earnings
1	Paul Haley II	67	64	64	71	266/-22	108,000.00
2	Joseph Bramlett	71	68	66	64	269/-19	64,800.00
3	Paul Claxton	70	66	66	68	270/-18	40,800.00
T4	Steven Alker	68	67	71	66	272/-16	24,800.00
T4	Alex Aragon	69	67	66	70	272/-16	24,800.00
T4	Rob Oppenheim	69	69	65	69	272/-16	24,800.00
T7	Brad Elder	68	67	66	72	273/-15	19,350.00
T7	Brian Stuard	68	68	67	70	273/-15	19,350.00
T9	Benjamin Alvarado	71	69	65	69	274/-14	16,200.00
T9	Camilo Benedetti	67	69	68	70	274/-14	16,200.00
T9	Brice Garnett	68	71	69	66	274/-14	16,200.00
T12	David Lingmerth	70	69	67	69	275/-13	11,760.00
T12	Alex Prugh	66	72	66	71	275/-13	11,760.00

Continued on next page

T12 Mark Tullo T12 Will Wilcox T12 Tim Wilkinson T17 Glen Day T17 Troy Merritt T17 Alistair Presnell T17 Shawn Stefani T17 Robert Streb T17 Lee Williams T23 Rahil Gangjee T23 Russell Henley T23 Bio Kim T23 Aron Price T23 Darron Stiles T28 Michael Connell T28 Christopher DeFore T28 Jeff Gove T28 Jim Herman T28 Luke List T28 James Nitties T28 Scott Parel T28 Cameron Percy T28 Andy Pope T28 Bian Smock T28 B.J. Staten T28 Aaron Watkins T40 Christian Espinoza T40 Andrew Svoboda T40 Roger Tambellini T40 Alex Coe T40 Julian Etulain T40 Matthew Giles T40 Santiago Russi T47 Carlos Franco T47 Adam Hadwin T47 Ron Whittaker T47 Steve Allan T47 Fabian Gomez T47 Tom Hoge T47 Ben Martin T40 Scott Sterling T47 Jerod Turner T56 Brad Adamonis T56 Erik Flores T56 Martin Piller T56 Tyrone Van Aswege 60 Andre Stolz T61 Andres Gonzales	est	69 69 74 71 69 67 70 70 74 72 71 69 70 72	67 68 67 69 68 68 70 67 66 68 68 71	69 71 66 68 70 69 67 69 69 65	70 67 68 68 69 72 69 70	Total  275/-13 275/-13 275/-13 276/-12 276/-12 276/-12 276/-12 276/-12	11,760.00 11,760.00 11,760.00 8,120.00 8,120.00 8,120.00 8,120.00
T12 Will Wilcox T12 Tim Wilkinson T17 Glen Day T17 Troy Merritt T17 Alistair Presnell T17 Shawn Stefani T17 Robert Streb T17 Lee Williams T23 Rahil Gangjee T23 Russell Henley T23 Bio Kim T23 Aron Price T23 Darron Stiles T28 Michael Connell T28 Christopher DeFore T28 Jeff Gove T28 Jim Herman T28 Luke List T28 James Nitties T28 Scott Parel T28 Cameron Percy T28 Andy Pope T28 Brian Smock T28 B.J. Staten T28 Aaron Watkins T40 Christian Espinoza T40 Andrew Svoboda T40 Alex Coe T40 Julian Etulain T40 Matthew Giles T40 Santiago Russi T47 Carlos Franco T47 Adam Hadwin T47 Ron Whittaker T47 Steve Allan T47 Fabian Gomez T47 Tom Hoge T47 Ben Martin T47 Scott Sterling T47 Jerod Turner T56 Brad Adamonis T56 Erik Flores T56 Martin Piller T56 Tyrone Van Aswege 60 Andre Stolz T61 Andres Gonzales	est	69 74 71 69 67 70 70 74 72 71 69 70	68 67 69 68 68 70 67 66 68 68	71 66 68 70 69 67 69	67 68 68 69 72 69 70	275/-13 275/-13 276/-12 276/-12 276/-12 276/-12	11,760.00 11,760.00 8,120.00 8,120.00 8,120.00
T12 Tim Wilkinson T17 Glen Day T17 Troy Merritt T17 Alistair Presnell T17 Shawn Stefani T17 Robert Streb T17 Lee Williams T23 Rahil Gangjee T23 Russell Henley T23 Bio Kim T23 Aron Price T23 Darron Stiles T28 Michael Connell T28 Christopher DeFore T28 Jeff Gove T28 Jim Herman T28 Luke List T28 James Nitties T28 Scott Parel T28 Cameron Percy T28 Andy Pope T28 Brian Smock T28 B.J. Staten T28 Aaron Watkins T40 Christian Espinoza T40 Andrew Svoboda T40 Roger Tambellini T40 Alex Coe T40 Julian Etulain T40 Matthew Giles T40 Santiago Russi T47 Carlos Franco T47 Adam Hadwin T47 Ron Whittaker T47 Steve Allan T47 Fabian Gomez T47 Tom Hoge T47 Ben Martin T47 Scott Sterling T47 Jerod Turner T56 Brad Adamonis T56 Erik Flores T56 Martin Piller T56 Tyrone Van Aswege 60 Andre Stolz T61 Andres Gonzales	est	74 71 69 67 70 70 74 72 71 69 70	67 69 68 68 70 67 66 68 68	66 68 70 69 67 69	68 68 69 72 69 70	275/-13 276/-12 276/-12 276/-12 276/-12	11,760.00 8,120.00 8,120.00 8,120.00
T17 Glen Day T17 Troy Merritt T17 Alistair Presnell T17 Shawn Stefani T17 Robert Streb T17 Lee Williams T23 Rahil Gangjee T23 Russell Henley T23 Bio Kim T23 Aron Price T23 Darron Stiles T28 Michael Connell T28 Christopher DeFore T28 Jeff Gove T28 Jim Herman T28 Luke List T28 James Nitties T28 Scott Parel T28 Cameron Percy T28 Andy Pope T28 Brian Smock T28 B.J. Staten T28 Aaron Watkins T40 Christian Espinoza T40 Andrew Svoboda T40 Roger Tambellini T40 Alex Coe T40 Julian Etulain T40 Matthew Giles T40 Santiago Russi T47 Carlos Franco T47 Adam Hadwin T47 Ron Whittaker T47 Steve Allan T47 Fabian Gomez T47 Tom Hoge T47 Ben Martin T47 Scott Sterling T47 Jerod Turner T56 Brad Adamonis T56 Erik Flores T56 Martin Piller T56 Tyrone Van Aswege 60 Andre Stolz T61 Andres Gonzales	est	71 69 67 70 70 74 72 71 69 70	69 68 68 70 67 66 68 68	68 70 69 67 69	68 69 72 69 70	276/-12 276/-12 276/-12 276/-12	8,120.00 8,120.00 8,120.00
T17 Troy Merritt T17 Alistair Presnell T17 Shawn Stefani T17 Robert Streb T17 Lee Williams T23 Rahil Gangjee T23 Russell Henley T23 Bio Kim T23 Aron Price T23 Darron Stiles T28 Michael Connell T28 Christopher DeFore T28 Jeff Gove T28 Jim Herman T28 Luke List T28 James Nitties T28 Scott Parel T28 Cameron Percy T28 Andy Pope T28 Brian Smock T28 B.J. Staten T28 Aaron Watkins T40 Christian Espinoza T40 Andrew Svoboda T40 Roger Tambellini T40 Alex Coe T40 Julian Etulain T40 Matthew Giles T40 Santiago Russi T47 Carlos Franco T47 Adam Hadwin T47 Ron Whittaker T47 Steve Allan T47 Fabian Gomez T47 Tom Hoge T47 Ben Martin T47 Scott Sterling T47 Jerod Turner T56 Brad Adamonis T56 Erik Flores T56 Martin Piller T56 Tyrone Van Aswege 60 Andre Stolz T61 Andres Gonzales	est	69 67 70 70 74 72 71 69 70	68 68 70 67 66 68 68	70 69 67 69	69 72 69 70	276/-12 276/-12 276/-12	8,120.00 8,120.00
T17 Alistair Presnell T17 Shawn Stefani T17 Robert Streb T17 Lee Williams T23 Rahil Gangjee T23 Russell Henley T23 Bio Kim T23 Aron Price T23 Darron Stiles T28 Michael Connell T28 Christopher DeFore T28 Jeff Gove T28 Jim Herman T28 Luke List T28 James Nitties T28 Scott Parel T28 Cameron Percy T28 Andy Pope T28 Brian Smock T28 B.J. Staten T28 Aaron Watkins T40 Christian Espinoza T40 Andrew Svoboda T40 Roger Tambellini T40 Alex Coe T40 Julian Etulain T40 Matthew Giles T40 Santiago Russi T47 Carlos Franco T47 Adam Hadwin T47 Ron Whittaker T47 Steve Allan T47 Fabian Gomez T47 Tom Hoge T47 Ben Martin T49 Ben Martin T40 Scott Sterling T47 Jerod Turner T56 Brad Adamonis T56 Erik Flores T56 Martin Piller T56 Tyrone Van Aswege 60 Andre Stolz T61 Andres Gonzales	est	67 70 70 74 72 71 69 70	68 70 67 66 68 68	69 67 69 69	72 69 70	276/-12 276/-12	8,120.00
T17 Shawn Stefani T17 Robert Streb T17 Lee Williams T23 Rahil Gangjee T23 Russell Henley T23 Bio Kim T23 Aron Price T23 Darron Stiles T28 Michael Connell T28 Christopher DeFore T28 Jeff Gove T28 Jim Herman T28 Luke List T28 James Nitties T28 Scott Parel T28 Cameron Percy T28 Andy Pope T28 Brian Smock T28 B.J. Staten T28 Aaron Watkins T40 Christian Espinoza T40 Andrew Svoboda T40 Roger Tambellini T40 Alex Coe T40 Julian Etulain T40 Matthew Giles T40 Santiago Russi T47 Carlos Franco T47 Adam Hadwin T47 Ron Whittaker T47 Steve Allan T47 Fabian Gomez T47 Tom Hoge T47 Ben Martin T49 Jerod Turner T56 Brad Adamonis T56 Erik Flores T56 Martin Piller T56 Tyrone Van Aswege 60 Andre Stolz T61 Andres Gonzales	est	70 70 74 72 71 69 70	70 67 66 68 68	67 69 69	69 70	276/-12	
T17 Robert Streb T17 Lee Williams T23 Rahil Gangjee T23 Russell Henley T23 Bio Kim T23 Aron Price T23 Darron Stiles T28 Michael Connell T28 Christopher DeFore T28 Jeff Gove T28 Jim Herman T28 Luke List T28 James Nitties T28 Scott Parel T28 Cameron Percy T28 Andy Pope T28 Brian Smock T28 B.J. Staten T28 Aaron Watkins T40 Christian Espinoza T40 Andrew Svoboda T40 Roger Tambellini T40 Alex Coe T40 Julian Etulain T40 Matthew Giles T40 Santiago Russi T47 Carlos Franco T47 Adam Hadwin T47 Ron Whittaker T47 Steve Allan T47 Fabian Gomez T47 Tom Hoge T47 Ben Martin T47 Scott Sterling T47 Jerod Turner T56 Brad Adamonis T56 Erik Flores T56 Martin Piller T56 Tyrone Van Aswege 60 Andre Stolz T61 Addres Gonzales	est	70 74 72 71 69 70	67 66 68 68	69 69	70		-,
T23 Rahil Gangjee T23 Russell Henley T23 Bio Kim T23 Aron Price T23 Darron Stiles T28 Michael Connell T28 Christopher DeFore T28 Jeff Gove T28 Jim Herman T28 Luke List T28 James Nitties T28 Scott Parel T28 Cameron Percy T28 Andy Pope T28 Brian Smock T28 B.J. Staten T28 Aaron Watkins T40 Christian Espinoza T40 Andrew Svoboda T40 Roger Tambellini T40 Alex Coe T40 Julian Etulain T40 Matthew Giles T40 Santiago Russi T47 Carlos Franco T47 Adam Hadwin T47 Ron Whittaker T47 Steve Allan T47 Fabian Gomez T47 Tom Hoge T47 Ben Martin T48 Brad Adamonis T56 Erik Flores T56 Martin Piller T56 Tyrone Van Aswege T47 Tore Van Aswege T47 Tore Van Aswege T47 Tore Van Aswege T47 Tyrone Van Aswege T47 Tore Van Aswege T47 Tyrone Van Aswege T47 Tyrone Van Aswege T47 Tyrone Van Aswege T47 Andres Gonzales	est	72 71 69 70	68 68		67		8,120.00
T23 Russell Henley T23 Bio Kim T23 Aron Price T23 Darron Stiles T28 Michael Connell T28 Christopher DeFore T28 Jeff Gove T28 Jim Herman T28 Luke List T28 James Nitties T28 Scott Parel T28 Cameron Percy T28 Andy Pope T28 Brian Smock T28 B.J. Staten T28 Aaron Watkins T40 Christian Espinoza T40 Andrew Svoboda T40 Roger Tambellini T40 Alex Coe T40 Julian Etulain T40 Matthew Giles T40 Santiago Russi T47 Carlos Franco T47 Adam Hadwin T47 Ron Whittaker T47 Steve Allan T47 Fabian Gomez T47 Tom Hoge T47 Ben Martin T48 Scott Sterling T49 Jerod Turner T56 Brad Adamonis T56 Erik Flores T56 Martin Piller T56 Tyrone Van Aswege T56 Andres Gonzales	est	71 69 70	68	65	67	276/-12	8,120.00
T23 Bio Kim T23 Aron Price T23 Darron Stiles T28 Michael Connell T28 Christopher DeFore T28 Jeff Gove T28 Jim Herman T28 Luke List T28 James Nitties T28 Scott Parel T28 Cameron Percy T28 Andy Pope T28 Brian Smock T28 B.J. Staten T28 Aaron Watkins T40 Christian Espinoza T40 Andrew Svoboda T40 Roger Tambellini T40 Alex Coe T40 Julian Etulain T40 Matthew Giles T40 Santiago Russi T47 Carlos Franco T47 Adam Hadwin T47 Ron Whittaker T47 Steve Allan T47 Fabian Gomez T47 Tom Hoge T47 Jerod Turner T56 Brad Adamonis T56 Erik Flores T56 Martin Piller T56 Tyrone Van Aswege 60 Andre Stolz T61 Addres Gonzales	est	69 70			72	277/-11	5,424.00
T23 Aron Price T23 Darron Stiles T28 Michael Connell T28 Christopher DeFore T28 Jeff Gove T28 Jim Herman T28 Luke List T28 James Nitties T28 Scott Parel T28 Cameron Percy T28 Andy Pope T28 Brian Smock T28 B.J. Staten T28 Aaron Watkins T40 Christian Espinoza T40 Andrew Svoboda T40 Roger Tambellini T40 Alex Coe T40 Julian Etulain T40 Matthew Giles T40 Santiago Russi T47 Carlos Franco T47 Adam Hadwin T47 Ron Whittaker T47 Steve Allan T47 Fabian Gomez T47 Tom Hoge T47 Jerod Turner T56 Brad Adamonis T56 Erik Flores T56 Martin Piller T56 Tyrone Van Aswege 60 Andre Stolz T61 Andres Gonzales	est	70	71	67	71	277/-11	5,424.00
T23 Darron Stiles T28 Michael Connell T28 Christopher DeFore T28 Jeff Gove T28 Jim Herman T28 Luke List T28 James Nitties T28 Scott Parel T28 Cameron Percy T28 Andy Pope T28 Brian Smock T28 B.J. Staten T28 Aaron Watkins T40 Christian Espinoza T40 Andrew Svoboda T40 Roger Tambellini T40 Alex Coe T40 Julian Etulain T40 Matthew Giles T40 Santiago Russi T47 Carlos Franco T47 Adam Hadwin T47 Ron Whittaker T47 Steve Allan T47 Fabian Gomez T47 Tom Hoge T47 Jerod Turner T56 Brad Adamonis T56 Erik Flores T56 Martin Piller T56 Tyrone Van Aswege 60 Andre Stolz T61 Addres Gonzales	est			68	69	277/-11	5,424.00
T28 Michael Connell T28 Christopher DeFore T28 Jeff Gove T28 Jim Herman T28 Luke List T28 James Nitties T28 Scott Parel T28 Cameron Percy T28 Andy Pope T28 Brian Smock T28 B.J. Staten T28 Aaron Watkins T40 Christian Espinoza T40 Andrew Svoboda T40 Roger Tambellini T40 Alex Coe T40 Julian Etulain T40 Santiago Russi T47 Carlos Franco T47 Adam Hadwin T47 Ron Whittaker T47 Steve Allan T47 Fabian Gomez T47 Tom Hoge T47 Jerod Turner T56 Brad Adamonis T56 Erik Flores T56 Martin Piller T56 Tyrone Van Aswege 60 Andre Stolz T61 Addres Gonzales	est	72	71	69	67	277/-11	5,424.00
T28 Christopher DeFore T28 Jeff Gove T28 Jim Herman T28 Luke List T28 James Nitties T28 Scott Parel T28 Cameron Percy T28 Andy Pope T28 Brian Smock T28 B.J. Staten T28 Aaron Watkins T40 Christian Espinoza T40 Andrew Svoboda T40 Roger Tambellini T40 Alex Coe T40 Julian Etulain T40 Matthew Giles T40 Santiago Russi T47 Carlos Franco T47 Adam Hadwin T47 Ron Whittaker T47 Steve Allan T47 Fabian Gomez T47 Tom Hoge T47 Ben Martin T47 Scott Sterling T47 Jerod Turner T56 Brad Adamonis T56 Erik Flores T56 Martin Piller T56 Tyrone Van Aswege 60 Andre Stolz T61 Andres Gonzales	est		66	66	73	277/-11	5,424.00
T28 Jeff Gove T28 Jim Herman T28 Luke List T28 James Nitties T28 Scott Parel T28 Cameron Percy T28 Andy Pope T28 Brian Smock T28 B.J. Staten T28 Aaron Watkins T40 Christian Espinoza T40 Andrew Svoboda T40 Roger Tambellini T40 Alex Coe T40 Julian Etulain T40 Matthew Giles T40 Santiago Russi T47 Carlos Franco T47 Adam Hadwin T47 Ron Whittaker T47 Steve Allan T47 Fabian Gomez T47 Tom Hoge T47 Ben Martin T47 Scott Sterling T47 Jerod Turner T56 Brad Adamonis T56 Erik Flores T56 Martin Piller T56 Tyrone Van Aswege 60 Andre Stolz T61 Andres Gonzales	est	69	70	70	69	278/-10	3,690.00
T28 Jim Herman T28 Luke List T28 James Nitties T28 Scott Parel T28 Cameron Percy T28 Andy Pope T28 Brian Smock T28 B.J. Staten T28 Aaron Watkins T40 Christian Espinoza T40 Andrew Svoboda T40 Roger Tambellini T40 Alex Coe T40 Julian Etulain T40 Matthew Giles T40 Santiago Russi T47 Carlos Franco T47 Adam Hadwin T47 Ron Whittaker T47 Steve Allan T47 Fabian Gomez T47 Tom Hoge T47 Ben Martin T47 Scott Sterling T47 Jerod Turner T56 Brad Adamonis T56 Erik Flores T56 Martin Piller T56 Tyrone Van Aswege 60 Andre Stolz T61 Andres Gonzales		68	65 70	69 70	76 67	278/-10	3,690.00
T28 Luke List T28 James Nitties T28 Scott Parel T28 Cameron Percy T28 Andy Pope T28 Brian Smock T28 B.J. Staten T28 Aaron Watkins T40 Christian Espinoza T40 Andrew Svoboda T40 Roger Tambellini T40 Alex Coe T40 Julian Etulain T40 Matthew Giles T40 Santiago Russi T47 Carlos Franco T47 Adam Hadwin T47 Ron Whittaker T47 Steve Allan T47 Fabian Gomez T47 Tom Hoge T47 Ben Martin T47 Scott Sterling T47 Jerod Turner T56 Brad Adamonis T56 Erik Flores T56 Martin Piller T56 Tyrone Van Aswege 60 Andre Stolz T61 Andres Gonzales		69 71	70 70	72 70	67 67	278/-10 278/-10	3,690.00 3,690.00
T28 James Nitties T28 Scott Parel T28 Cameron Percy T28 Andy Pope T28 Brian Smock T28 B.J. Staten T28 Aaron Watkins T40 Christian Espinoza T40 Andrew Svoboda T40 Roger Tambellini T40 Alex Coe T40 Julian Etulain T40 Matthew Giles T40 Santiago Russi T47 Carlos Franco T47 Adam Hadwin T47 Ron Whittaker T47 Steve Allan T47 Fabian Gomez T47 Tom Hoge T47 Ben Martin T47 Scott Sterling T47 Jerod Turner T56 Brad Adamonis T56 Erik Flores T56 Martin Piller T56 Tyrone Van Aswege 60 Andre Stolz T61 Andres Gonzales		69	70 71	67	71	278/-10	3,690.00
T28 Scott Parel T28 Cameron Percy T28 Andy Pope T28 Brian Smock T28 B.J. Staten T28 Aaron Watkins T40 Christian Espinoza T40 Andrew Svoboda T40 Roger Tambellini T40 Alex Coe T40 Julian Etulain T40 Matthew Giles T40 Santiago Russi T47 Carlos Franco T47 Adam Hadwin T47 Ron Whittaker T47 Steve Allan T47 Fabian Gomez T47 Tom Hoge T47 Ben Martin T47 Scott Sterling T47 Jerod Turner T56 Brad Adamonis T56 Erik Flores T56 Martin Piller T56 Tyrone Van Aswege 60 Andre Stolz T61 Adres Gonzales		65	71	67	74	278/-10	3,690.00
T28 Cameron Percy T28 Andy Pope T28 Brian Smock T28 B.J. Staten T28 Aaron Watkins T40 Christian Espinoza T40 Andrew Svoboda T40 Alex Coe T40 Julian Etulain T40 Matthew Giles T40 Santiago Russi T47 Carlos Franco T47 Adam Hadwin T47 Ron Whittaker T47 Steve Allan T47 Fabian Gomez T47 Tom Hoge T47 Jerod Turner T56 Brad Adamonis T56 Erik Flores T56 Martin Piller T56 Tyrone Van Aswege 60 Andre Stolz T61 Adron Watkins T48 Stolz T61 Andres Gonzales		65	70	71	72	278/-10	3,690.00
T28 Andy Pope T28 Brian Smock T28 B.J. Staten T28 Aaron Watkins T40 Christian Espinoza T40 Andrew Svoboda T40 Roger Tambellini T40 Alex Coe T40 Julian Etulain T40 Matthew Giles T40 Santiago Russi T47 Carlos Franco T47 Adam Hadwin T47 Ron Whittaker T47 Steve Allan T47 Fabian Gomez T47 Tom Hoge T47 Jerod Turner T48 Brad Adamonis T56 Brad Adamonis T56 Erik Flores T56 Martin Piller T56 Tyrone Van Aswege 60 Andre Stolz T61 Andres Gonzales		70	70	69	69	278/-10	3,690.00
T28 Brian Smock T28 B.J. Staten T28 Aaron Watkins T40 Christian Espinoza T40 Andrew Svoboda T40 Roger Tambellini T40 Alex Coe T40 Julian Etulain T40 Matthew Giles T40 Santiago Russi T47 Carlos Franco T47 Adam Hadwin T47 Ron Whittaker T47 Steve Allan T47 Fabian Gomez T47 Tom Hoge T47 Jerod Turner T48 Brad Adamonis T56 Brad Adamonis T56 Erik Flores T56 Martin Piller T56 Tyrone Van Aswege 60 Andre Stolz T61 Andres Gonzales		70 70	69	69	70	278/-10	3,690.00
T28 B.J. Staten T28 Aaron Watkins T40 Christian Espinoza T40 Andrew Svoboda T40 Roger Tambellini T40 Alex Coe T40 Julian Etulain T40 Matthew Giles T40 Santiago Russi T47 Carlos Franco T47 Adam Hadwin T47 Ron Whittaker T47 Steve Allan T47 Fabian Gomez T47 Tom Hoge T47 Ben Martin T47 Scott Sterling T47 Jerod Turner T56 Brad Adamonis T56 Erik Flores T56 Martin Piller T56 Tyrone Van Aswege 60 Andre Stolz T61 Andres Gonzales		70	70	66	72	278/-10	3,690.00
T40 Christian Espinoza T40 Andrew Svoboda T40 Roger Tambellini T40 Alex Coe T40 Julian Etulain T40 Matthew Giles T40 Santiago Russi T47 Carlos Franco T47 Adam Hadwin T47 Ron Whittaker T47 Steve Allan T47 Fabian Gomez T47 Tom Hoge T47 Ben Martin T47 Scott Sterling T47 Jerod Turner T56 Brad Adamonis T56 Erik Flores T56 Martin Piller T56 Tyrone Van Aswege 60 Andre Stolz T61 Andres Gonzales		71	67	71	69	278/-10	3,690.00
T40 Andrew Svoboda T40 Roger Tambellini T40 Alex Coe T40 Julian Etulain T40 Matthew Giles T40 Santiago Russi T47 Carlos Franco T47 Adam Hadwin T47 Ron Whittaker T47 Steve Allan T47 Fabian Gomez T47 Tom Hoge T47 Ben Martin T47 Scott Sterling T47 Jerod Turner T56 Brad Adamonis T56 Erik Flores T56 Martin Piller T56 Tyrone Van Aswege 60 Andre Stolz T61 Andres Gonzales		70	69	72	67	278/-10	3,690.00
T40 Roger Tambellini T40 Alex Coe T40 Julian Etulain T40 Matthew Giles T40 Santiago Russi T47 Carlos Franco T47 Adam Hadwin T47 Ron Whittaker T47 Steve Allan T47 Fabian Gomez T47 Tom Hoge T47 Ben Martin T47 Scott Sterling T47 Jerod Turner T56 Brad Adamonis T56 Erik Flores T56 Martin Piller T56 Tyrone Van Aswege 60 Andre Stolz T61 Andres Gonzales	ŧ	69	67	72	71	279/-9	2,545.72
T40 Alex Coe T40 Julian Etulain T40 Matthew Giles T40 Santiago Russi T47 Carlos Franco T47 Adam Hadwin T47 Ron Whittaker T47 Steve Allan T47 Fabian Gomez T47 Tom Hoge T47 Ben Martin T47 Scott Sterling T47 Jerod Turner T56 Brad Adamonis T56 Erik Flores T56 Martin Piller T56 Tyrone Van Aswege 60 Andre Stolz T61 Andres Gonzales		71	70	69	69	279/-9	2,545.72
T40 Julian Etulain T40 Matthew Giles T40 Santiago Russi T47 Carlos Franco T47 Adam Hadwin T47 Ron Whittaker T47 Steve Allan T47 Fabian Gomez T47 Tom Hoge T47 Ben Martin T47 Scott Sterling T47 Jerod Turner T56 Brad Adamonis T56 Erik Flores T56 Martin Piller T56 Tyrone Van Aswege 60 Andre Stolz T61 Andres Gonzales		70	70	72	67	279/-9	2,545.72
T40 Matthew Giles T40 Santiago Russi T47 Carlos Franco T47 Adam Hadwin T47 Ron Whittaker T47 Steve Allan T47 Fabian Gomez T47 Tom Hoge T47 Ben Martin T47 Scott Sterling T47 Jerod Turner T56 Brad Adamonis T56 Erik Flores T56 Martin Piller T56 Tyrone Van Aswege 60 Andre Stolz T61 Andres Gonzales		70	64	73	72	279/-9	2,545.71
T40 Santiago Russi T47 Carlos Franco T47 Adam Hadwin T47 Ron Whittaker T47 Steve Allan T47 Fabian Gomez T47 Tom Hoge T47 Ben Martin T47 Scott Sterling T47 Jerod Turner T56 Brad Adamonis T56 Erik Flores T56 Martin Piller T56 Tyrone Van Aswege 60 Andre Stolz T61 Andres Gonzales		67	74	67	71	279/-9	2,545.71
T47 Carlos Franco T47 Adam Hadwin T47 Ron Whittaker T47 Steve Allan T47 Fabian Gomez T47 Tom Hoge T47 Ben Martin T47 Scott Sterling T47 Jerod Turner T56 Brad Adamonis T56 Erik Flores T56 Martin Piller T56 Tyrone Van Aswege 60 Andre Stolz T61 Andres Gonzales		69	68	70	72	279/-9	2,545.71
T47 Adam Hadwin T47 Ron Whittaker T47 Steve Allan T47 Fabian Gomez T47 Tom Hoge T47 Ben Martin T47 Scott Sterling T47 Jerod Turner T56 Brad Adamonis T56 Erik Flores T56 Martin Piller T56 Tyrone Van Aswege 60 Andre Stolz T61 Andres Gonzales		69	67	71	72	279/-9	2,545.71
T47 Ron Whittaker T47 Steve Allan T47 Fabian Gomez T47 Tom Hoge T47 Ben Martin T47 Scott Sterling T47 Jerod Turner T56 Brad Adamonis T56 Erik Flores T56 Martin Piller T56 Tyrone Van Aswege 60 Andre Stolz T61 Andres Gonzales		67 71	71 70	74 70	68	280/-8	2,073.34
T47 Steve Allan T47 Fabian Gomez T47 Tom Hoge T47 Ben Martin T47 Scott Sterling T47 Jerod Turner T56 Brad Adamonis T56 Erik Flores T56 Martin Piller T56 Tyrone Van Aswege 60 Andre Stolz T61 Andres Gonzales		71 72	70 68	70 72	69 68	280/-8 280/-8	2,073.34 2,073.34
<ul> <li>T47 Fabian Gomez</li> <li>T47 Tom Hoge</li> <li>T47 Ben Martin</li> <li>T47 Scott Sterling</li> <li>T47 Jerod Turner</li> <li>T56 Brad Adamonis</li> <li>T56 Erik Flores</li> <li>T56 Martin Piller</li> <li>T56 Tyrone Van Aswege</li> <li>60 Andre Stolz</li> <li>T61 Andres Gonzales</li> </ul>		72	70	69	71	280/-8	2,073.33
<ul> <li>T47 Tom Hoge</li> <li>T47 Ben Martin</li> <li>T47 Scott Sterling</li> <li>T47 Jerod Turner</li> <li>T56 Brad Adamonis</li> <li>T56 Erik Flores</li> <li>T56 Martin Piller</li> <li>T56 Tyrone Van Aswege</li> <li>60 Andre Stolz</li> <li>T61 Andres Gonzales</li> </ul>		70 72	69	67	72	280/-8	2,073.33
T47 Ben Martin T47 Scott Sterling T47 Jerod Turner T56 Brad Adamonis T56 Erik Flores T56 Martin Piller T56 Tyrone Van Aswege 60 Andre Stolz T61 Andres Gonzales		71	69	66	74	280/-8	2,073.33
<ul> <li>T47 Scott Sterling</li> <li>T47 Jerod Turner</li> <li>T56 Brad Adamonis</li> <li>T56 Erik Flores</li> <li>T56 Martin Piller</li> <li>T56 Tyrone Van Aswege</li> <li>60 Andre Stolz</li> <li>T61 Andres Gonzales</li> </ul>		70	68	70	72	280/-8	2,073.33
T47 Jerod Turner T56 Brad Adamonis T56 Erik Flores T56 Martin Piller T56 Tyrone Van Aswege 60 Andre Stolz T61 Andres Gonzales		68	72	70	70	280/-8	2,073.33
<ul> <li>T56 Erik Flores</li> <li>T56 Martin Piller</li> <li>T56 Tyrone Van Aswege</li> <li>60 Andre Stolz</li> <li>T61 Andres Gonzales</li> </ul>		68	70	71	71	280/-8	2,073.33
<ul><li>T56 Martin Piller</li><li>T56 Tyrone Van Aswege</li><li>60 Andre Stolz</li><li>T61 Andres Gonzales</li></ul>		73	67	73	68	281/-7	1,875.00
<ul><li>T56 Tyrone Van Aswege</li><li>60 Andre Stolz</li><li>T61 Andres Gonzales</li></ul>		72	69	69	71	281/-7	1,875.00
60 Andre Stolz T61 Andres Gonzales		72	68	73	68	281/-7	1,875.00
T61 Andres Gonzales	en	70	71	75	65	281/-7	1,875.00
		73	68	71	70	282/-6	1,800.00
		72	69	70	72	283/-5	1,710.00
T61 Mike Lavery		69	72	73	69	283/-5	1,710.00
T61 Chris Nallen		68	73	71	71	283/-5	1,710.00
T61 Hudson Swafford		66 71	72 70	73 70	72 70	283/-5	1,710.00
T61 Andy Winings T61 Juan Cerda - a		71 71	70 67	70 73	72 72	283/-5 283/-5	1,710.00
T61 Juan Cerda - a T67 Andrew Buckle		68	67 73	73 70	72 73	284/-4	1,605.00
T67 Andrew Buckle T67 Dawie van der Walt		66	73 75	70 74	73 69	284/-4 284/-4	1,605.00
T69 Won Joon Lee	ìt	72	69	74 70	74	285/-3	1,545.00
T69 James Love	lt	72 70	71	70 72	72	285/-3	1,545.00
71 Andrew Magee	lt		67	75	70	286/-2	1,500.00
72 Steve Friesen	lt	74	٠,			EUU/-E	
73 Adam Long	lt	74 70					1.470.00
74 David Vanegas	lt	74 70 70	71 71	73 74	73 73	287/-1 288/E	1,470.00 1,440.00

The following players failed to complete the tournament: **CUT** – Felipe Aguilar, Craig Bowden, Ben Briscoe, Nick Flanagan, Scott Gutschewski, Ryan Hietala, Cliff Kresge, Fernando Mechereffe, Ewan Porter, Jim Renner, Sam Saunders, Diego Vanegas, Jason Allred, Ryan Armour, Chris Baryla, Scott Gardiner, Nicolas Geyger, Aaron Goldberg, Justin Hicks, Bronson La'Cassie, Philip Pettitt, Jr., Wes Roach, Anthony Rodriguez, Richard Scott, Brady Stockton, Brian Vranesh, Zack Byrd, Francisco Cerda, Elliot Gealy, Matt Hendrix, Craig Hocknull, Roy MacKenzie, Gator Todd, Casey Wittenberg, Ryan Yip, D.J. Brigman, John Inman, Doug LaBelle II, Clayton Rask, Oscar Serna, Omar Uresti, Jon Mills, Diego Velasquez, Matt Weibring, John Chin, Brent Delahoussaye, Brenden Pappas, Charles Warren, James Hahn, Len Mattiace, Corey Nagy, James Sacheck, Jason Schultz, Stuart Anderson, Brad Fritsch, Kevin Johnson, Skip Kendall, Jin Park, Nate Smith, Brent Witcher, Josh Geary, Jimmy Lytle, Rick Price, Travis Wadkins, Brian Anderson, Rich Barcelo, Cesar Costilla, Clark Dennis, Andy Bare; W/D – Derek Fathauer;

# **Tournament History**

Year	Winner *-Playoff	Score	Runners Up	Score	Course	Location	Par Yardage
	Classic Presented by Pacific Rubi						
2012	Paul Haley II	266/-22	Joseph Bramlett	269	Prince of Wales Country Club	Santiago, CHI	72/6,711



## Chitimacha Louisiana Open



Winner: Casey Wittenberg \$90,000.00 66-66-63-65 260 (-24)

Broussard, LA
March 22-25

Purse: \$500,000

**Course:** Le Triomphe CC | 36-35–71/7,006

Round 1	Round 2	Round 3	
Will MacKenzie - 63 (-8)	Camilo Benedetti - 129 (-13)	Casey Wittenberg - 195 (-18)	
Brenden Pappas - 63 (-8)	Brenden Pappas - 130 (-12)	Camilo Benedetti - 199 (-14)	
Brett Wetterich - 64 (-7)	Doug Barron - 132 (-10)	Darron Stiles - 199 (-14)	
Brad Adamonis - 65 (-6)	Paul Claxton - 132 (-10)	Paul Claxton - 200 (-13)	
Stephen Gangluff - 65 (-6)	Joe Durant - 132 (-10)	Adam Hadwin - 200 (-13)	
Rob Oppenheim - 65 (-6)	Adam Hadwin - 132 (-10)	Rob Oppenheim - 200 (-13)	
Chris Riley - 65 (-6)	Rob Oppenheim - 132 (-10)		
Gene Sauers - 65 (-6)	Casey Wittenberg - 132 (-10)		
Casey Wittenberg - 66 (-5)			

Cut: 65 players at 4-under-par 138 from a field of 144 professionals.

**Weather:** Thursday: Partly to mostly cloudy. Winds SE at 5-10 mph. High of 75. Friday: Mostly sunny. Winds NNW at 5-10 mph. High of 80. Saturday: Sunny. Winds NNW at 5-10 mph. High of 82. Sunday: Sunny. Winds NW at 5-10 mph. High of 83.

#### **Tournament Record:**

260 - Casey Wittenberg (2012) **Current Course Record:** 

60 - Le Triomphe CC - Brenden Pappas (2007)

Casey Wittenberg earned his first career win with a record-setting performance at Le Triomphe Country Club. Wittenberg shot a 6-under 65 in the final round to pull away from the field and win by eight strokes, matching the fourth-largest victory margin in Web.com Tour history. Wittenberg finished at 24-under 260 and collected \$90,000 to move to No. 4 on the money list.

**Casey Wittenberg** played the final 48 holes without a bogey. Wittenberg had as many eagles—two—as he did bogeys during the week. Both of Wittenberg's bogeys were the result of three-putting.

**Brad Fritsch** carded the low round of the week on Sunday, a 9-under 62 that vaulted him from T45 to T5. Fritsch had eight birdies and an eagle and bettered his career-low score by three strokes.

Casey Wittenberg's 260 set a tournament record for a low 72-hole total. The previous mark was 264 by **Steven Alker** and **Mike Heinen** in 2002 and Brett **Wetterich** in 2003.

Casey Wittenberg's eight-stroke victory was the largest winning margin in tournament history. The previous mark was six strokes by **Fabian Gomez** in 2010.

Casey Wittenberg's eight-shot win equaled the fourth-largest winning margin

in Tour history. **Steve Wheatcroft** won by 12 strokes at the 2011 Melwood Prince George's County Open. **Chris Smith** won the 1997 Omaha Classic by 11 strokes and **Marc Leishman** won the 2008 WNB Golf Classic by 11. **Chris Nallen** won the 2004 Gila River Golf Classic by eight shots.

In the 19 times the tournament has been contested over 72 holes, there has been an outright leader after 54 holes on 18 occasions. The only time there were co-leaders after three rounds was in 2009, when **Bubba Dickerson** and **Scott Sterling** were tied at 9-under par. Dickerson went on to win in a playoff.

Camilo Benedetti posted scores of 66-63 and led by one after 36 holes. It marked the first time in his Tour career that Benedetti has held/shared the lead after any single round.

**Phillip Pettitt, Jr.** and **Tim Yelverton** both aced the par-3, eighth hole during the second round. It marked the first time in tournament history that there were two holes-in-one on the same hole on the same day. Travis Wadkins aced the sixth hole in the final round. Three aces in one year are the most in tournament history.

The 36-hole cut of 4-under 138 was the lowest cut in the last nine years at Le Triomphe. The next-lowest cut was 2-under in 2004.

#### **Tournament Results**

Pos	Player			Score			Earnings
FUS	i layer	Rnd1	Rnd2	Rnd3	Rnd4	Total	Earnings
1	Casey Wittenberg	66	66	63	65	260/-24	90,000.00
T2	Fabian Gomez	69	66	68	65	268/-16	37,333.34
T2	Paul Claxton	67	65	68	68	268/-16	37,333.33
T2	Chris Riley	65	70	66	67	268/-16	37,333.33
T5	Woody Austin	69	65	67	68	269/-15	16,950.00
T5	Camilo Benedetti	66	63	70	70	269/-15	16,950.00
T5	Brad Fritsch	70	68	69	62	269/-15	16,950.00
T5	Rob Oppenheim	65	67	68	69	269/-15	16,950.00
T5	Darron Stiles	69	65	65	70	269/-15	16,950.00
T10	Kent Jones	70	67	68	65	270/-14	12,500.00
T10	Andrew Svoboda	67	67	69	67	270/-14	12,500.00
T10	Omar Uresti	67	70	65	68	270/-14	12,500.00

Continued on next page

				Score			
Pos	Player	Rnd1	Rnd2	Rnd3	Rnd4	Total	Earnings
T13	Jason Gore	70	66	66	69	271/-13	9,375.00
T13	Andrew Loupe	67	69	66	69	271/-13	9,375.00
T13	Patrick Sheehan	67	66	70	68	271/-13	9,375.00
T13	Shawn Stefani	70	65	68	68	271/-13	9,375.00
17	Lee Williams	70	67	67	68	272/-12	8,000.00
T18	Andres Gonzales	69	68	66	70	273/-11	6,300.00
T18	Adam Hadwin	69	63	68	73	273/-11	6,300.00
T18	Justin Hicks	69	66	69	69	273/-11	6,300.00
T18	Tag Ridings	68	68	69	68	273/-11	6,300.00
T18	Brian Stuard	68	67	69	69	273/-11	6,300.00
T18	Steve Wheatcroft	69	68	68	68	273/-11	6,300.00
T24	Jonas Blixt	69	67	67	71	274/-10	4,350.00
T24	Justin Bolli	66	69	70	69	274/-10	4,350.00
T24	Jim Herman	67	68	71	68	274/-10	4,350.00
T24	Robert Streb	68	67	69	70	274/-10	4,350.00
T28	Shane Bertsch	66	69	71	69	275/-9	3,287.50
T28	Bubba Dickerson	71	66	70	68	275/-9	3,287.50
T28	Joe Durant	67	65	71	72	275/-9	3,287.50
T28	Steve LeBrun	68	69	67	71	275/-9	3,287.50
T28	Will MacKenzie	63	70	71	71	275/-9	3,287.50
T28	Shaun Micheel	70	64	71	70	275/-9	3,287.50
T28	Scott Parel	66	70	72	67	275/-9	3,287.50
T28	Alan Wagner	70	66	70	69	275/-9	3,287.50
T36	Doug Barron	68	64	74	70	276/-8	2,450.00
T36	Josh Broadaway	70	67	67	72	276/-8	2,450.00
T36	Aaron Goldberg	68	66	72	70	276/-8	2,450.00
T36	Russell Knox	68	68	69	71	276/-8	2,450.00
T36	Brenden Pappas	63	67	75	71	276/-8	2,450.00
T36	Gene Sauers	65	71	71	69	276/-8	2,450.00
T36	Richard Scott	69	68	69	70	276/-8	2,450.00
T36	Will Wilcox	68	69	66	73	276/-8	2,450.00
T44	Erik Flores	70	68	71	68	277/-7	1,879.17
T44	Steve Friesen	70	67	71	69	277/-7	1,879.17
T44	Mathew Goggin	70	68	72	67	277/-7	1,879.17
T44	Fernando Mechereffe	70	65	72	70	277/-7	1,879.17
T44	Brad Adamonis	65	72	67	73	277/-7	1,879.16
T44	Roger Tambellini	69	69	68	71	277/-7	1,879.16
T50	Joseph Bramlett	67	69	75	67	278/-6	1,712.50
T50	Jeff Cuzzort	68	69	72	69	278/-6	1,712.50
T50	Brice Garnett	68	69	69	72	278/-6	1,712.50
T50	Brian Smock	70	68	70	70	278/-6	1,712.50
T54	Jeff Curl	67	71	69	72	279/-5	1,625.00
T54	Travis Hampshire	69	69	71	70	279/-5	1,625.00
T54	Hudson Swafford	71	67	71	70	279/-5	1,625.00
T57	Stephen Gangluff	65	72	69	74	280/-4	1,537.50
T57	Michael Letzig	66	72	70	72	280/-4	1,537.50
T57	Peter Lonard	68	68	71	73	280/-4	1,537.50
T57	Travis Wadkins	68	70 70	70	72	280/-4	1,537.50
61	Brett Wetterich	64	73	71	73	281/-3	1,475.00
62	Andre Stolz	68	70	71	73	282/-2	1,450.00
63	James Sacheck	70	65	71	77 70	283/-1	1,425.00
T64	Guy Boros	68	70	71	76 70	285/1	1,387.50
T64	Matt McQuillan	67	69	73	76	285/1	1,387.50

The following players failed to complete the tournament: **CUT** – Glen Day, Brent Delahoussaye, Derek Fathauer, Rahil Gangjee, Brendan Gielow, Matt Hendrix, Craig Hocknull, Bio Kim, John Kimbell, Cliff Kresge, Mike Lavery, Cameron Percy, Tim Petrovic, Andrew D Putnam, Anthony Rodriguez, Michael D Smith, Roland Thatcher, Aaron Watkins, Kane Webber, Ron Whittaker, Tim Wilkinson, Steven Alker, Brian Anderson, Alex Aragon, Brad Elder, Nathan Green, Ben Martin, Philip Pettitt, Jr., Aron Price, Michael Putnam, Mark Tullo, Marc Turnesa, Duffy Waldorf, Michael Connell, Jeff Gove, Scott Gutschewski, Phillip Hui, Luke List, Corey Nagy, James Nitties, Alistair Presnell, Oscar Serna, Paul Stankowski, Kyle Thompson, Jerod Turner, Chris Wilson, Jason Allred, Ryan Armour, Mathias Gronberg, Paul Haley II, Kevin Johnson, Martin Piller, Jim Renner, Ben Briscoe, Scott Dunlap, Reid Edstrom, Russell Henley, D.J. Brigman, Chad Collins, David Lingmerth, Edward Loar, Len Mattiace, Alex Prugh, Nicholas Thompson, Vance Veazey, Stuart Anderson, David Branshaw, Gavin Coles, Todd Demsey, Troy Merritt, B.J. Staten, Jeff Quinney, Tim Yelverton, Michael Clark II, Ryan Yip, Reed Hughes; **W/D** – Benjamin Alvarado, Carl Paulson, Phil Schmitt;

## **Tournament History**

Year	Winner *-Playoff	Score	Runners Up	Score	Course	Location	Par Yardage
Chitim	nacha Louisiana Open						
2012	Casey Wittenberg	260/-24	Paul Claxton Fabian Gomez Chris Riley	268	Le Triomphe CC	Broussard, LA	71/7,006
2011	Brett Wetterich	271/-13	Andres Echavarria	272	Le Triomphe CC	Broussard, LA	71/7,006
2010	Fabian Gomez	269/-15	Scott Gutschewski Kyle Reifers	275	Le Triomphe CC	Broussard, LA	71/7,006
OI		B	Brian Vranesh				
	nacha Louisiana Open Pres'd by			07.4	. T' . OO	D 114	74 /7 000
2009	Bubba Dickerson*	274/-10	Brian Vranesh	274	Le Triomphe CC	Broussard, LA	71/7,006
2008	Gavin Coles	272/-12	Kyle Thompson	273	Le Triomphe CC	Broussard, LA	71/7,006
2007	Skip Kendall*	268/-16	Paul Claxton	268	Le Triomphe CC	Broussard, LA	71/7,006
2006	Johnson Wagner	272/-12	Chad Collins	273	Le Triomphe CC	Broussard, LA	71/7,006
2005	Ryan Hietala	270/-18	Sean O'Hair	271	Le Triomphe CC	Broussard, LA	72/7,061
	nacha Louisiana Open	070/40	Dist. Date	070	La Triannala con	D	70/7 070
2004 2003	Jimmy Walker Brett Wetterich	272/-16	Rick Price	273	Le Triomphe CC	Broussard, LA	72/7,079
		264/-24	Ken Duke	267	Le Triomphe CC	Broussard, LA	72/7,004
2002	iana Open	264/-24	Mile Heinen	264	Latriamanha CC	Duayanand I A	70/7 004
	Steven Alker*	204/-24	Mike Heinen	204	Letriomphe CC	Broussard, LA	72/7,004
2001	COM Louisiana Open Paul Claxton	271/-17	Tim Petrovic	272	La Triamanha CC	Duayanand I A	70/7 004
2001	Paul Claxion	2/1/-1/	Steve Runge	212	Le Triomphe CC	Broussard, LA	72/7,004
2000	Rob McKelvey	274/-14	Guy Hill	275	Le Triomphe CC	Broussard, LA	72/7,004
	•		lan Leggatt		'	,	,
NIKE I	Louisiana Open		33				
1999	Matt Gogel	277/-11	Kris Cox	278	Le Triomphe CC	Broussard, LA	72/7,004
1998	John Wilson	274/-14	Steve Flesch	279	Le Triomphe CC	Broussard, LA	72/7,004
1997	Joe Daley	198/-18	Bobby Wadkins	201	Le Triomphe CC	Broussard, LA	72/7,004
1996	Paul Stankowski	266/-22	Greg Whisman	270	Le Triomphe CC	Broussard, LA	72/6,978
1995	Stan Utley	268/-20	Keith Fergus	270	Le Triomphe CC	Broussard, LA	72/6,978
1994	Bill Porter	276/-12	Brad Fabel	278	Le Triomphe CC	Broussard, LA	72/6,978
1993	R.W. Eaks	273/-15	Karl Kimball	275	Le Triomphe CC	Broussard, LA	72/6,978
Ben H	ogan Louisiana Open				·	-	•
1992	Sean Murphy	200/-16	Tony Grimes	201	Le Triomphe CC	Broussard, LA	72/7,067



## Soboba Golf Classic Presented by Hub International



Winner: Andres Gonzales \$135,000.00 67-70-68-71 276 (-8)

San Jacinto, CA
April 05-08

Purse: \$750,000

Course: The CC at Soboba Springs | 36-35-71/7,207

Round 3 Round 1 Round 2 Andres Gonzales - 67 (-4) Andres Gonzales - 137 (-5) Andres Gonzales - 205 (-8) Adam Hadwin - 207 (-6) Chris Baryla - 69 (-2) Shawn Stefani - 138 (-4) Charlie Beljan - 69 (-2) Joe Durant - 139 (-3) Andrew Svoboda - 207 (-6) Justin Bolli - 69 (-2) Aaron Goldberg - 139 (-3) Michael Letzig - 209 (-4) Ben Briscoe - 69 (-2) Reid Edstrom - 140 (-2) Camilo Benedetti - 210 (-3) Jeff Corr - 69 (-2) Alistair Presnell - 140 (-2) Bubba Dickerson - 69 (-2) Derek Fathauer - 69 (-2) Tim Wilkinson - 69 (-2)

Cut: 72 players at 4-over-par 146 from a field of 156 professionals.

**Weather:** Thursday: Partly cloudy. Winds W at 7-15 mph. High of 69. Friday: Partly cloudy. Winds W at 7-15 mph. High of 69. Saturday: Partly cloudy, with W winds at 7-15 mph and a high of 70. Sunday: Sunny. Winds WNW 6-12 mph. High of 84.

#### **Tournament Record:**

265 - Steven Bowditch (2010)

#### **Current Course Record:**

62 - The CC at Soboba Springs - Camilo Benedetti (2010), David Branshaw (2010), Derek Lamely (2009)

Andres Gonzales needed only an even-par 71 in the final round at Soboba Springs to complete a wire-to-wire win and earned his first Web.com Tour title. Gonzales, a playoff runner-up in 2011 to **Ted Potter**, **Jr.**, finished at 8-under 276, two shots in front of **Andrew Svoboda**, who briefly tied for the lead during Sunday's final round.

Andres Gonzales became the first wire-to-wire winner on the Web.com Tour since Colt Knost captured the 2008 Price Cutter Charity Championship. Gonzales' win ended the longest stretch in Web.com Tour history without a wire-to-wire winner. This was the 101st tournament since Knost won in Springfield, Mo.

Prior to **Andres Gonzales**' win, there had been only four wire-to-wire winners on the Web.com Tour in the previous 10 years. **Chris Nallen**, 2004 Gila River Golf Classic, **Kevin Na**, 2006 Mark Christopher Charity Classic, **Martin Laird**, 2007 Athens Regional Foundation Classic and **Colt Knost**, 2008 Price Cutter Charity Championship.

**Andres Gonzales** picked up a check for \$135,000 with the win, more than he had made in his previous 24 Tour starts combined (\$132,748).

The tournament was moved to the spring of 2012 after being played in the fall the previous three years. The change resulted in much tougher scoring conditions. The scoring average for the week for the par-71 layout was 73.112.

**David Berganio Jr.**, a three-time winner on the Web.com Tour, posted scores of 70-74 to make the 36-hole cut. Berganio has been plagued by back problems for several years and was making his first start on any Tour since the 2009 U.S. Bank Championship in Milwaukee.

**Reid Edstrom** had back-to-back eagles on the fifth and sixth holes during Sunday's final round. Edstrom is only the second player in tournament history to have consecutive eagles.

**Jerod Turner**, the 2009 champion, had a hole-in-one during the first round. The ace was the third in tournament history.

The scoring averages for the second round (73.912) and first round (73.601) were the highest single-round averages in the tournament's four years at Soboba Springs.

#### **Tournament Results**

	BI						
Pos	Player	Rnd1	Rnd2	Rnd3	Rnd4	Total	Earnings
1	Andres Gonzales	67	70	68	71	276/-8	135,000.00
2	Andrew Svoboda	71	70	66	71	278/-6	81,000.00
T3	Michael Letzig	72	70	67	70	279/-5	43,500.00
T3	Alistair Presnell	72	68	71	68	279/-5	43,500.00
T5	Camilo Benedetti	75	67	68	70	280/-4	27,375.00

Continued on next page

Pos	Player	Rnd1	Rnd2	Score Rnd3	Rnd4	Total	Earnings
T5	Adam Hadwin	71	71	65	73	280/-4	27,375.00
T5	Justin Hicks	70	73	70	67	280/-4	27,375.00
8	Nicholas Thompson	71	72	70	68	281/-3	23,250.00
T9	Luke List	73	70	70	69	282/-2	20,250.00
T9	Philip Pettitt, Jr.	71	74	72	65	282/-2	20,250.00
T9	Jim Renner	72	70	70	70	282/-2	20,250.00
T12	Paul Claxton	70	75	69	69	283/-1	13,821.43
T12	Joe Durant	72	67	74	70	283/-1	13,821.43
T12 T12	Reid Edstrom Jason Gore	71 71	69 73	74	69 71	283/-1 283/-1	13,821.43
T12	Cameron Percy	7 I 74	73 71	68 68	71	283/-1 283/-1	13,821.43 13,821.43
T12	Omar Uresti	74	71	73	68	283/-1	13,821.43
T12	Will Wilcox	71 72	72	68	71	283/-1	13,821.42
T19	Justin Bolli	69	72 72	72	71	284/E	9,090.00
T19	Robert Damron	70	72	69	73	284/E	9,090.00
T19	Jim Herman	71	71	72	70	284/E	9,090.00
T19	Aron Price	72	70	71	71	284/E	9,090.00
T19	Robert Streb	71	73	69	71	284/E	9,090.00
T24	Jason Allred	70	71	72	72	285/1	6,525.00
T24	Aaron Goldberg	71	68	72	74	285/1	6,525.00
T24	Scott Parel	72	74	69	70	285/1	6,525.00
T24	Andre Stolz	72	74	70	69	285/1	6,525.00
T28	Miguel Angel Carballo	74	71	67	74	286/2	5,287.50
T28	Jeff Curl	74	72	72	68	286/2	5,287.50
T28	Tag Ridings	73	73	70	70	286/2	5,287.50
T28	James Sacheck	71	72	72	71	286/2	5,287.50
T32	Charlie Beljan	69	74	75	69	287/3	4,200.00
T32	Andrew Buckle	74	70	70	73	287/3	4,200.00
T32	Jeff Corr	69	75	69	74	287/3	4,200.00
T32	Erik Flores	71	72	74	70	287/3	4,200.00
T32	Scott Gutschewski	73	72	68	74	287/3	4,200.00
T32	Sam Saunders	73	73	73	68	287/3	4,200.00
T32	Shawn Stefani	70	68	73	76	287/3	4,200.00
T32	Tyrone Van Aswegen	72	70	73	72	287/3	4,200.00
T32	Tim Wilkinson	69	74	68	76	287/3	4,200.00
T41	Patrick Sheehan	75	71	69	73	288/4	3,225.00
T41	Roger Tambellini	71	70	75	72	288/4	3,225.00
T41	Aaron Watkins	70	71	73	74	288/4	3,225.00
T41	Ron Whittaker	70	76	70	72	288/4	3,225.00
T45	Steven Alker	70	75	72	72	289/5	2,756.25
T45	Grant Doverspike	71	75	70	73	289/5	2,756.25
T45	Jeff Gove	74	71	73	71	289/5	2,756.25
T45	Edward Loar	71	71	77	70	289/5	2,756.25
T45	Diego Velasquez	76 70	66	76	71	289/5	2,756.25
T45	Lee Williams	73	71	71	74	289/5	2,756.25
T51	Steve Allan	70	76	73	71	290/6	2,512.50
T51	Alex Coe	73	69 70	75 71	73	290/6	2,512.50
T51	Bryan DeCorso	73	73	71 70	73	290/6	2,512.50
T51	Doug LaBelle II	70	73	73	74 70	290/6	2,512.50
T51 T56	Marc Turnesa Bubba Dickerson	73 69	72 76	72 71	73 75	290/6 291/7	2,512.50
	Carlos Franco	72	76 73	73			2,325.00
T56 T56	John Kimbell	72 71	73 75	73 70	73 75	291/7 291/7	2,325.00 2,325.00
T56		71	73 72	70 70	73 77	291/7	
T56	Peter Lonard Len Mattiace	72 72	72 74	70 70	77 75	291/7	2,325.00 2,325.00
T61	Fernando Mechereffe	72	74 74	70 71	76	292/8	2,323.00
T61	Oscar Serna	71 72	73	72	76 75	292/8	2,175.00
T61	Charles Warren	72 74	73 71	72 73	75 74	292/8	2,175.00
T64	David Berganio, Jr.	74 70	7 1 74	75 75	74 74	292/6 293/9	2,175.00
T64	Paul Stankowski	70 75	70	73 74	74 74	293/9	2,081.25
T66	Ewan Porter	70	75	73	74 76	294/10	2,061.25
T66	Michael Putnam	70	73	78	73	294/10	2,006.25
T68	Chris Baryla	69	73 76	78 79	73 71	295/11	1,893.75
T68	Tom Hoge	73	73	71	78	295/11	1,893.75
T68	Billy Horschel	73 71	73 72	76	76 76	295/11	1,893.75
T68	Nate Smith	78	67	76 74	76 76	295/11	1,893.75
72	Cliff Kresge	71	74	7 <b>6</b>	78	299/15	1,800.00
, _	Cilii Nicogo	/ 1	<i>,</i> <del>,</del> <del>,</del>	, 0	, 0	200/10	1,000.00

The following players failed to complete the tournament: **CUT** – Guy Boros, Joseph Bramlett, Greg Casagranda, Russell Henley, Ryan Hietala, Bronson La'Cassie, Ben Martin, Chris Nallen, Brian Smock, James Vargas, Ryan Yip, Ryan Armour, Zachary Bixler, Josh Broadaway, Glen Day, Mathias Gronberg, Kent Jones, Bio Kim, Andrew Loupe, Rob Oppenheim, Anthony Rodriguez, Joshua Wooding, Brian Anderson, Nico Bollini, Scott Dunlap, Derek Fathauer, James Hahn, Paul Haley II, Mike Lavery, Troy Merritt, Tim Petrovic, Brian Stuard, Doug Garwood, Matt Hendrix, Troy Kelly, B.J. Staten, Darron Stiles, Will Dodson, Stephen Gangluff, Erick

Justesen, Michael Sim, Hudson Swafford, Jerod Turner, Vance Veazey, Duffy Waldorf, Alex Aragon, D.J. Brigman, Ben Briscoe, Jon Fiedler, Skip Kendall, Steve LeBrun, Matt McQuillan, Alex Prugh, Casey Wittenberg, Steve Friesen, Travis Hampshire, Alexandre Rocha, Gene Webster, Jr., Nick Mason, Patrick Moore, Craig Bowden, Scott Gardiner, Kevin Johnson, David Lingmerth, Brady Stockton, Travis Wadkins, Chris Wilson, Brad Adamonis, Daniel Chopra, Tom Gardner, Michael Connell, Brad Fritsch, Rich Barcelo, Jeff Cuzzort, Christopher DeForest, Carl Paulson; W/D – Alex Cejka, Will MacKenzie, Brett Wetterich, Fabian Gomez, Zack Miller, Corey Nagy; DQ – Stuart Anderson, Brenden Pappas;

## **Tournament History**

Year	Winner *-Playoff	Score	Runners Up	Score	Course	Location	Par Yardage
Sobob	a Golf Classic Presented by Hub I	nternation	al				
2012	Andres Gonzales	276/- 8	Andrew Svoboda	278	The CC at Soboba Springs	San Jacinto, CA	71/7,207
Sobob	a Golf Classic						
2011	Ted Potter, Jr.*	270/-14	Miguel Angel Carballo Andres Gonzales	270	The CC at Soboba Springs	San Jacinto, CA	71/7,207
2010	Steven Bowditch	265/-19	Daniel Summerhays	268	The CC at Soboba Springs	San Jacinto, CA	71/7,159
Sobob	a Classic				, -		
2009	Jerod Turner	269/-15	Derek Lamely	271	The CC at Soboba Springs	San Jacinto, CA	71/7,102



# **TPC Stonebrae Championship**



Winner: Alex Aragon \$108,000.00 67-70-67-66 270 (-10)

Hayward, CA
April 12-15

Purse: \$600,000

Course: TPC Stonebrae | 35-35-70/7,100

Round 1	Round 2	Round 3
Ben Martin - 65 (-5)	Paul Haley II - 134 (-6)	Tyrone Van Aswegen - 200 (-10)
Josh Broadaway - 66 (-4)	James Nitties - 134 (-6)	Josh Broadaway - 203 (-7)
Michael Putnam - 66 (-4)	Michael Putnam - 134 (-6)	Paul Haley II - 203 (-7)
Brian Stuard - 66 (-4)	Brian Stuard - 135 (-5)	Michael Putnam - 203 (-7)
Alex Aragon - 67 (-3)	Josh Broadaway - 136 (-4)	Brian Stuard - 203 (-7)
Camilo Benedetti - 67 (-3)	Tyrone Van Aswegen - 136 (-4)	Duffy Waldorf - 203 (-7)
Duffy Waldorf - 67 (-3)	Duffy Waldorf - 136 (-4)	Alex Aragon - 204 (-6)
	Alex Aragon - 137 (-3)	

Cut: 70 players at 3-over-par 143 from a field of 154 professionals and two amateurs.

**Weather:** Thursday: Fog delayed the start of play by two hours. Cloudy skies with periods of rain. Winds SSW at 10-15 mph in the morning, increasing to 15-20 mph in the afternoon. High of 50. Friday: Cloudy, windy and cold. Winds WSW at 15-25 mph and gusting to 30 mph. High of 52. Saturday: Clear skies. Winds W at 10-20 mph. High of 58. Sunday: Mostly sunny. Winds WSW at 7-15 mph. High of 62. The start of play was delayed three hours due to fog.

**Tournament Record:** 264 - Kevin Chappell (2010)

Current Course Record:

61 - TPC Stonebrae - Matt Harmon (2012), Daniel Chopra (2011)

**Alex Aragon** came from four strokes back in the final round to win his first Tour title. Aragon's 4-under 66 put him at 10-under 270, one better than three other players.

Because of several weather delays, winner **Alex Aragon** didn't follow a normal pattern of play. He got all 18 holes in Thursday but hit only a tee shot off No. 1 on Friday. He played 33 holes Saturday and 21 Sunday.

**Alex Aragon** had a wild week in Northern California. The former Stanford star locked his keys in his trunk Thursday morning before his round but managed to make it to the course on time, thanks to a two-hour fog delay. He also had his wallet stolen on Friday at a local gas station.

For the second straight year, the weather played an important role in the tournament. Thursday's start was delayed two hours because of fog. Temperatures never got above 50, and winds were at 15-20 mph. Friday's start was delayed four hours because of fog and wet conditions. The start of play was delayed three hours Sunday.

Runner-up **Matt Harmon** shot a 9-under 61 in the final round to tie the course record set by 2011 champion **Daniel Chopra**.

Veteran **Duffy Waldorf** tied for second at Stonebrae, his first top-10 finish of any kind since a tie for third at the 2006 Chrysler Classic of Tucson. His tie for second was also his best since a tie for second at the 2003 FBR Capital Open.

The 36-hole cut was not made until after noon Saturday. Only 64 players had completed two rounds by the end of the day Friday.

When play was delayed Sunday, tournament officials decided not to re-pair the players following the third round. Thirty-six players needed to complete the third round Sunday morning.

The first-round scoring average for the par-70 layout was nearly three full strokes above par (72.922).

**Ryan Hietala** (second round), **Andy Bare** (second round) and **Russell Knox** (final round) all registered holes-in-one during the week.

**Steve Elkington** received a sponsor exemption and made his Web.com Tour debut at Stonebrae after 566 career PGA TOUR starts. Elkington, winner of 10 TOUR titles, including the 1995 PGA Championship, shot scores of 79-74.

## **Tournament Results**

Dan	Diever			Score			Famina
Pos	Player	Rnd1	Rnd2	Rnd3	Rnd4	Total	Earnings
1	Alex Aragon	67	70	67	66	270/-10	108,000.00
T2	Paul Haley II	68	66	69	68	271/-9	44,800.00
T2	Matt Harmon	71	68	71	61	271/-9	44,800.00
T2	Duffy Waldorf	67	69	67	68	271/-9	44,800.00
T5	Bio Kim	75	68	66	63	272/-8	22,800.00
T5	Rob Oppenheim	69	68	67	68	272/-8	22,800.00
T7	Russell Knox	73	67	66	67	273/-7	19,350.00
T7	Tyrone Van Aswegen	69	67	64	73	273/-7	19,350.00
T9	Josh Broadaway	66	70	67	71	274/-6	16,800.00
T9	Michael Putnam	66	68	69	71	274/-6	16,800.00
T11	Camilo Benedetti	67	72	68	68	275/-5	12,720.00
T11	Ben Briscoe	73	66	68	68	275/-5	12,720.00
T11	Bubba Dickerson	68	70	68	69	275/-5	12,720.00

Pos	Player	Rnd1	Rnd2	Score Rnd3	Rnd4	Total	Earnings
	Jim Renner	71	67	66	71	275/-5	12,720.00
T11	Wes Roach	69	69	67	70	275/-5	12,720.00
T16	Ben Martin	65	75	69	67	276/-4	8,417.15
T16	Hudson Swafford	69	73	68	66	276/-4	8,417.15
T16	Steve Friesen	69	68	70	69	276/-4	8,417.14
T16	Rahil Gangjee	70	68	69	69	276/-4	8,417.14
T16	Travis Hampshire	70	68	69	69	276/-4	8,417.14
T16	Justin Searles	71	72	65	68	276/-4	8,417.14
T16	Brian Smock	70	68	69	69	276/-4	8,417.14
T23	Steve Allan	68	71	71	67	277/-3	5,760.00
T23	Richard Scott	69	71	68	69	277/-3	5,760.00
T23	Brian Stuard	66	69	68	74	277/-3	5,760.00
T26	Adam Hadwin	75	67	66	70	278/-2	4,371.43
T26	Cameron Percy	72	69	69	68	278/-2	4,371.43
T26	Alistair Presnell	71	71	65	71	278/-2	4,371.43
T26	Aron Price	70	70	67	71	278/-2	4,371.43
T26	Diego Velasquez	73	64	73	68	278/-2	4,371.43
T26	Will Wilcox	73	69	65	71	278/-2	4,371.43
T26	Paul Stankowski	69	68	70	71	278/-2	4,371.42
T33	Scott Gardiner	71	72	70	66	279/-1	3,600.00
T33	James Nitties	68	66	72	73	279/-1	3,600.00
T33	Shawn Stefani	68	70	73	68	279/-1	3,600.00
T36	Alex Coe	76	67	71	66	280/E	3,240.00
T36	Kent Jones	71	71	66	72	280/E	3,240.00
T36	Nicholas Thompson	71	71	67	71	280/E	3,240.00
T39	Woody Austin	72	70	71	68	281/1	2,880.00
T39	Steven Bowditch	72	69	74	66	281/1	2,880.00
T39	Luke Hickmott	72	70	69	70	281/1	2,880.00
T42	Robert Damron	71	71	67	73	282/2	2,336.25
T42	Todd Fischer	73	70	67	72	282/2	2,336.25
T42	James Hahn	70	71	69	72	282/2	2,336.25
T42	Russell Henley	73	67	73	69	282/2	2,336.25
T42	Tom Hoge	68	69	74	71	282/2	2,336.25
T42	Mike Lavery	73	70	70	69	282/2	2,336.25
T42	Alex Prugh	74	68	69	71	282/2	2,336.25
T42	Jerod Turner	74	66	71	71	282/2	2,336.25
T50	Joseph Bramlett	73	69	70	71	283/3	2,055.00
T50	Jeff Gove	71	72	69	71	283/3	2,055.00
T50	Alexandre Rocha	72	71	71	69	283/3	2,055.00
T50	Sam Saunders	72	71	68	72	283/3	2,055.00
T54	Paul Claxton	72	69	73	70	284/4	1,890.00
T54	Michael Connell	71	69	74	70	284/4	1,890.00
T54	Tag Ridings	71	72	69	72	284/4	1,890.00
T54	James Sacheck	71	71	73	69	284/4	1,890.00
T54	Nate Smith	71	69	69	75	284/4	1,890.00
T54	B.J. Staten	71	72	74	67	284/4	1,890.00
T54	Matt Weibring	68	69	72	75	284/4	1,890.00
T61	Stuart Anderson	71	68	77	69	285/5	1,740.00
T61	Ryan Armour	74	69	71	71	285/5	1,740.00
T61	Doug LaBelle II	70	71	72	72	285/5	1,740.00
T64	John Chin	70	71	71	74	286/6	1,665.00
T64	Chris Riley	70	72	69	75	286/6	1,665.00
66	Matthew Giles	70	72	73	72	287/7	1,620.00
T67	Guy Boros	69	71	72	76	288/8	1,560.00
T67	Brad Fritsch	71	71	72	74	288/8	1,560.00
T67	Jin Park	70	73	70	75	288/8	1,560.00
70	Ryan Hietala	74	67	77	71	289/9	1,500.00

The following players failed to complete the tournament: **CUT** – Shane Bertsch, Justin Bolli, Scott Gutschewski, Matt Hendrix, Billy Horschel, Kevin Johnson, Scott Parel, Robert Streb, Jason Allred, Doug Barron, Christopher DeForest, Derek Fathauer, Erik Flores, Andres Gonzales, Bronson La'Cassie, Luke List, Edward Loar, Gregor Main, Steven Alker, Andy Bare, Benoit Beisser, Carlos Franco, Steve LeBrun, Aaron Watkins, Casey Wittenberg, Daniel Chopra, Brice Garnett, Skip Kendall, Won Joon Lee, Mitch Lowe, Anthony Rodriguez, Oscar Serna, Alan Wagner, Michael Weaver, Lee Williams, Jim Herman, Michael Letzig, David Lingmerth, Troy Merritt, Bhavik Patel, Tim Petrovic, Andy Pope, Michael Sim, Andrew Svoboda, Tim Wilkinson, Chris Wilson, Brian Anderson, D.J. Brigman, Brad Elder, Peter Lonard, Fernando Mechereffe, Marc Turnesa, Andrew Buckle, Aaron Goldberg, Mathias Gronberg, Martin Piller, Cliff Kresge, Matt McQuillan, Stuart L Smith, Justin Hicks, Joe Ida, Zack Miller, Bryan DeCorso, Steve Elkington, Ryan Yip, Adam Cornelson, Len Mattiace, Philip Pettitt, Jr., Brad Adamonis, Chris Nallen, Ken Sissler, Fredrik Svanberg; **W/D** – Craig Bowden, Jeff Cuzzort, Jeff Corr, Jason Gore, Ron Whittaker, Reid Edstrom, Ewan Porter, Charles Warren, Roger Tambellini, Jerry Rice, Andrew Magee, John Kimbell, Corey Nagy; **DQ** – Jerrel Grow;

Year	Winner *-Playoff	Score	Runners Up	Score	Course	Location	Par Yardage
TPC S	tonebrae Championship						
2012	Alex Aragon	270/-10	Paul Haley II Matt Harmon Duffy Waldorf	271	TPC Stonebrae	Hayward, CA	70/7,100
Fresh	Express Classic at TPC Stonebrae		,				
2011	Daniel Chopra	198/-12	Russell Knox Luke List	199	TPC Stonebrae	Hayward, CA	70/7,100
2010	Kevin Chappell	264/-20	David Hearn	265	TPC Stonebrae	Hayward, CA	71/7,188
Stonel	orae Classic						
2009	Michael Sim	266/-18	John Kimbell Cameron Percy	272	TPC San Francisco Bay	Hayward, CA	71/7,188



# South Georgia Classic Presented by First State Bank and Trust Company



Winner: Luke List \$112,500.00 67-68-69-68 272 (-16)

Valdosta, GA
April 26-29

Purse: \$625,000

Course: Kinderlou Forest Golf Club | 36-36-72/7,781

Round 1	Round 2	Round 3
Robert Streb - 66 (-6) Sihwan Kim - 67 (-5) <b>Luke List - 67 (-5)</b> Brian Stuard - 67 (-5) Adam Hadwin - 68 (-4) Anthony Rodriguez - 68 (-4)	Luke List - 135 (-9) Brian Stuard - 136 (-8) Sihwan Kim - 137 (-7) Will MacKenzie - 137 (-7) Ryan Zabroske - 137 (-7)	Woody Austin - 204 (-12) <b>Luke List - 204 (-12)</b> Ben Briscoe - 206 (-10)  Will MacKenzie - 206 (-10)  Richard Scott - 208 (-8)  Robert Streb - 208 (-8)
Diego Velasquez - 68 (-4)		Brian Stuard - 208 (-8)

Cut: A total of 69 players made the 36-hole cut, which came at even-par 144

**Weather:** Thursday: Mostly sunny. Winds SW at 10-16 mph. High of 88. Friday: Mostly sunny. Winds SW at 7-15 mph. High of 88. Saturday: Sunny, with a high of 92. Winds E at 6-10 mph. Sunday: Sunny. Winds E at 6-12 mph. High of 93.

#### **Tournament Record:**

272 - Luke List (2012), Ted Potter, Jr. (2011)

#### **Current Course Record:**

64 - Kinderlou Forest Golf Club - Woody Austin (2012), David Hearn (2010), Henrik Bjornstad (2009), Paul Dickinson (2007)

**Luke List** fired a final round 68 for a 16-under 272 total, besting **Brian Stuard** by two-strokes to win the South Georgia Classic.

With his victory Luke List jumped from 13th to second on the money list.

Luke List's 16-under 272 total tied the tournament record at the South Georgia Classic, set by **Ted Potter**, **Jr.** in 2011.

**Brian Stuard**'s runner-up effort vaulted him from No. 29 to No. 8 on the money list.

**Woody Austin**'s solo third-place finish was worth \$42,500 and jumped him from No. 55 to No. 17 on the money list. His 8-under 64 tied a course record set by **David Hearn** (2010), **Henrik Bjornstad** (2009) and **Paul Dickinson** (2007).

**Duffy Waldorf** put together another solid week, shooting 67 in the final round to tie for 11th. Waldorf remained No. 20 on the money list, thanks in large part to a tie for second two weeks earlier at the TPC Stonebrae Championship.

**Tom Hoge** had two eagles in the third round, at Nos. 2 and 5. **Ryan Zabroske** also had two eagles in the third round, at Nos. 11 and 13.

San Diego's **Aaron Goldberg** had a new course record in his sights before stumbling on the final two holes. Goldberg was 6-under through 10 holes and 8-under after 16 and needed only a birdie on one of last two holes to set a new course mark. Four players have posted 8-under 64s over the years, including **Woody Austin** Saturday. Goldberg finished bogey and double-bogey for a 5-under 67. He tied for 20th place.

## **Tournament Results**

D	Diarram			Score			Faminas
Pos	Player	Rnd1	Rnd2	Rnd3	Rnd4	Total	Earnings
1	Luke List	67	68	69	68	272/-16	112,500.00
2	Brian Stuard	67	69	72	66	274/-14	67,500.00
3	Woody Austin	74	66	64	73	277/-11	42,500.00
T4	Justin Hicks	71	67	73	67	278/-10	25,833.34
T4	Richard Scott	69	70	69	70	278/-10	25,833.33
T4	Robert Streb	66	73	69	70	278/-10	25,833.33
T7	Scott Gardiner	69	70	72	68	279/-9	18,828.13
T7	Fabian Gomez	71	71	70	67	279/-9	18,828.13
T7	Kevin Foley	70	72	69	68	279/-9	18,828.12
T7	Will MacKenzie	70	67	69	73	279/-9	18,828.12
T11	Andrew Buckle	71	70	69	70	280/-8	14,375.00
T11	Darron Stiles	70	68	71	71	280/-8	14,375.00
T11	Duffy Waldorf	71	73	69	67	280/-8	14,375.00

				Score			
Pos	Player	Rnd1	Rnd2	Rnd3	Rnd4	Total	Earnings
T14	Reid Edstrom	71	72	69	69	281/-7	10,937.50
T14	Peter Lonard	72	71	71	67	281/-7	10,937.50
T14	Rob Oppenheim	73	71	72	65	281/-7	10,937.50
T14	Alex Prugh	71	70	70	70	281/-7	10,937.50
T18	Aaron Goldberg	74	68	73	67	282/-6	7,111.12
T18	Ben Briscoe	72	68	66	76	282/-6	7,111.11
T18	Brice Garnett	71	67	72	72	282/-6	7,111.11
T18	Justin Peters	72	68	70	72	282/-6	7,111.11
T18	Sam Saunders	69	70	75	68	282/-6	7,111.11
T18	David Skinns	71	69	74	68	282/-6	7,111.11
T18	B.J. Staten	72	69	71	70	282/-6	7,111.11
T18	Hudson Swafford	71	71	71	69	282/-6	7,111.11
T18	Lee Williams	73	68	72	69	282/-6	7,111.11
T27	Bubba Dickerson	72	70	68	73	283/-5	4,750.00
T27	Sihwan Kim	67	70	78	68	283/-5	4,750.00
T27	James Sacheck	72	67	71	73	283/-5	4,750.00
T30	Joseph Bramlett	72	71	70	71	284/-4	3,812.50
T30	Paul Claxton	73	71	68	72	284/-4	3,812.50
T30	Christopher DeForest	73	69	69	73	284/-4	3,812.50
T30	James Hahn	73	70	71	73 72	284/-4	3,812.50
T30		71	70 70	7 i 75	68	284/-4	3,812.50
T30	Cameron Percy Brian Richey	71	70 71	75 70		284/-4	3,812.50
	•				73	284/-4	*
T30	Anthony Rodriguez	68	70	74	72		3,812.50
T30	Brent Witcher	75 70	69	69	71	284/-4	3,812.50
T38	Jason Allred	70	71	74	70	285/-3	2,820.32
T38	Bio Kim	71	73	72	69	285/-3	2,820.32
T38	Brad Adamonis	74	68	71	72	285/-3	2,820.31
T38	Camilo Benedetti	71	73	71	70	285/-3	2,820.31
T38	Adam Hadwin	68	74	71	72	285/-3	2,820.31
T38	Jim Herman	73	71	70	71	285/-3	2,820.31
T38	Fran Quinn	70	72	72	71	285/-3	2,820.31
T38	Tag Ridings	70	73	68	74	285/-3	2,820.31
T46	John Kimbell	73	71	74	68	286/-2	2,197.92
T46	Mike Lavery	72	67	75	72	286/-2	2,197.92
T46	Brian Smock	69	73	71	73	286/-2	2,197.92
T46	Paul Stankowski	74	68	72	72	286/-2	2,197.92
T46	Aaron Watkins	73	71	73	69	286/-2	2,197.92
T46	Casey Wittenberg	69	71	72	74	286/-2	2,197.92
T46	Matthew Giles	75	69	68	74	286/-2	2,197.91
T46	Tom Hoge	73	66	70	77	286/-2	2,197.91
T46	Ryan Zabroske	70	67	73	76	286/-2	2,197.91
T55	D.J. Brigman	72	69	76	70	287/-1	1,984.38
T55	Paul Haley II	73	71	72	71	287/-1	1,984.38
T55	Brenden Pappas	74	70	70	73	287/-1	1,984.37
T55	Ron Whittaker	73	71	70	73	287/-1	1,984.37
T59	Derek Fathauer	72	72	75	69	288/E	1,859.38
T59	Andre Stolz	69	75	74	70	288/E	1,859.38
T59	Russell Henley	70	72	75	71	288/E	1,859.37
T59	Wes Roach	71	72	69	76	288/E	1,859.37
T63	Mathias Gronberg	74	69	70	76 76	289/1	1,750.00
T63	Fernando Mechereffe	72	71	71	75	289/1	1,750.00
T63	Philip Pettitt, Jr.	72 74	68	71 74	73 73	289/1	1,750.00
66		74 72	72	74 73	73 73	290/2	
	Scott Gutschewski				73 70		1,687.50
67	Bryan DeCorso	70	73	78	70	291/3	1,656.25

The following players failed to complete the tournament: **CUT** – Ryan Armour, Doug Barron, Erik Flores, Brad Fritsch, Matt Hill, Michael Letzig, Troy Merritt, Scott Parel, Jim Renner, Nicholas Thompson, Diego Velasquez, Charles Warren, Alex Aragon, Justin Bolli, Michael Connell, Jeff Curl, Carlos Franco, Kent Jones, David Lingmerth, Robby Ormand, Andy Pope, Alistair Presnell, Nate Smith, Marc Turnesa, Chris Wilson, Steve Allan, Craig Bowden, Andres Gonzales, Lee Janzen, Kevin Johnson, Bronson La'Cassie, Ewan Porter, Aron Price, Andrew Svoboda, Roger Tambellini, Brett Wetterich, Brian Anderson, Josh Broadaway, Jeff Corr, Jeff Cuzzort, Robert Damron, Dillon Dougherty, Jeff Gove, Travis Hampshire, Matt Hendrix, Ryan Hietala, Steve LeBrun, Chris Nallen, James Nitties, Jerod Turner, Omar Uresti, Tim Wilkinson, Brian Duncan, Luke Hickmott, Neal Lancaster, Andrew Magee, Oscar Serna, Shawn Stefani, Scott Sterling, Tyrone Van Aswegen, John Chin, Matt Harmon, Doug LaBelle II, Ben Martin, Len Mattiace, Gator Todd, Will Wilcox, Guy Boros, Josh Brock, Matt Evans, Cliff Kresge, Travis Wadkins, Andy Bare, Alex Coe, Brad Elder, Stuart Anderson, Steve Friesen, Riley Arp, Sal Spallone, Rahil Gangjee, Brian Dixon, Zack Miller, Ryan Yip; **W/D** – Skip Kendall, Garrett Willis, Justin Searles, Martin Piller, Shawn Koch, Won Joon Lee;

Year	Winner *-Playoff	Score	Runners Up	Score	Course	Location	Par Yardage
South	Georgia Classic Presented by First	State Banl	k and Trust Company				
2012	Luke List	272/-16	Brian Stuard	274	Kinderlou Forest Golf Club	Valdosta, GA	72/7,781
South	Georgia Classic Pres'd by First Sta	te Bank an	d Trust Company				
2011	Ted Potter, Jr.	272/-16	Mathew Goggin	275	Kinderlou Forest Golf Club	Valdosta, GA	72/7,781
2010	Ewan Porter	277/-11	Jhonattan Vegas	278	Kinderlou Forest Golf Club	Valdosta, GA	72/7,781
2009	Garth Mulroy	275/-13	Chris Tidland	276	Kinderlou Forest Golf Club	Valdosta, GA	72/7,781
South	Georgia Classic						
2008	Bryan DeCorso	274/-14	Bryce Molder	278	Kinderlou Forest Golf Club	Valdosta, GA	72/7,781
			Greg Owen				
2007	John Kimbell	278/-10	Matt Jones	279	Kinderlou Forest Golf Club	Valdosta, GA	72/7,781



# Stadion Classic at UGA



Winner: Hudson Swafford \$99,000.00 66-70-69-62 267 (-17)

Athens, GA
May 03-06

Purse: \$550,000

Course: University of Georgia GC | 35-36-71/7,271

Round 1	Round 2	Round 3	
Kent Jones - 63 (-8)	Jim Herman - 132 (-10)	Tyrone Van Aswegen - 200 (-13)	
Brandon Brown - 65 (-6)	Billy Horschel - 132 (-10)	Woody Austin - 201 (-12)	
Lee Janzen - 65 (-6)	Josh Broadaway - 133 (-9)	Billy Horschel - 201 (-12)	
David Skinns - 65 (-6)	Jason Gore - 133 (-9)	Bio Kim - 201 (-12)	
Jim Herman - 66 (-5)	Luke List - 133 (-9)	Jim Herman - 202 (-11)	
Doug LaBelle II - 66 (-5)	Aron Price - 133 (-9)	Cliff Kresge - 202 (-11)	
Luke List - 66 (-5)	Hudson Swafford - 136 (-6)	Shawn Stefani - 202 (-11)	
Chris Nallen - 66 (-5)	, ,	Hudson Swafford - 205 (-8)	
Hudson Swafford - 66 (-5)			

Cut: 63 players at 2-under-par 140 from a field of 155 professionals and one amateur.

**Weather:** Thursday: Partly cloudy. Winds SE at 3-8 mph. High of 87. Friday: Cloudy in the morning, with periods of light rain. Mostly sunny in the afternoon. Winds light and variable. High of 85. Sunday: Partly cloudy, Winds variable at 5-10 mph. High of 87.

#### **Tournament Record:**

267 - Hudson Swafford (2012), Paul Gow (2006)

**Current Course Record:** 

62 - University of Georgia GC - Hudson Swafford (2012)

Former Georgia All-American **Hudson Swafford** fired a course-record, 9-under 62 in the final round to earn his first career win. Swafford capped off his day by holing out a bunker shot at No. 18 to finish at 17-under 267. He then had to wait 90 minutes for the remaining groups to finish. **Luke List**, winner of the South Georgia Classic the previous week, shared the lead with Swafford but bogeyed the closing hole to drop into a second-place tie.

**Hudson Swafford** followed in the footsteps of teammate **Russell Henley**, who won the tournament in 2011 as an amateur.

**Hudson Swafford** become the third former Bulldog off the same squad to win on the Web.com Tour in one year. He joined 2011 Stadion Classic at UGA champion Russell Henley and 2011 Nationwide Children's Hospital Invitational champ **Harris English** in the winner's circle. Swafford was the only member of the three to actually bank the first-place check as both Henley and English were still amateurs when they won their events.

**Luke List** bogeyed his final hole and tied for second place, one shot back of winner **Hudson Swafford**. As a consolation, List earned \$48,400 and moved to No. 1 on the money list. List's running total of \$223,848 will be more than enough to lock up a spot among "The 25" at the end of the year and send him to the PGA TOUR for his rookie season in 2013.

Veteran Lee Janzen birdied his final five holes Sunday to close with a 6-under 65 and tie for second place. It was Janzen's best finish since he was runner-up at the 2003 Memorial Tournament-a span of 218 PGA TOUR and two Web.com

Tour starts.

Lee Janzen set a tournament record with his 7-under 29 on the back nine in Sunday's final round.

Former Georgia Bulldogs **Justin Bolli** and **Paul Claxton** were paired together for the final round. Each shot 4-under 67s, and they tied for seventh, at 12-under 272

**Kevin Foley** tied for seventh for the second consecutive week. Foley, a 2010 Penn State grad, was a Monday qualifier the previous week at South Georgia Classic. His tie for seventh in Valdosta gained him a spot in Athens, and his tie for seventh at the UGA GC gave him a berth in the BMW Charity Pro-Am.

**Billy Horschel** matched the course record with a 63 in the second round. **Kent Jones** set the mark Thursday. Ironically, Horschel and Jones played together for the first two days.

The 36-hole cut came at 2-under par 140, four strokes lower than the 2-over cut in 2011

**Aron Price** set a tournament record with six consecutive birdies in the second round. Price ran off his streak starting at No. 4.

The tournament gave two UGA golfers sponsor exemptions into the field. Sophomore **Brian Carter** (72-72) and freshman **Nicholas Reach** (75-72) both missed the cut.

## **Tournament Results**

Doo	Dlover				Earnings		
Pos	Player	Rnd1	Rnd2	Rnd3	Rnd4	Total	Earnings
1	Hudson Swafford	66	70	69	62	267/-17	99,000.00
T2	Lee Janzen	65	72	66	65	268/-16	48,400.00
T2	Luke List	66	67	70	65	268/-16	48,400.00
4	Billy Horschel	69	63	69	68	269/-15	26,400.00
5	Tyrone Van Aswegen	67	68	65	70	270/-14	22,000.00
6	Jim Herman	66	66	70	69	271/-13	19,800.00
T7	Justin Bolli	70	69	66	67	272/-12	15,445.84
T7	Kevin Foley	68	69	68	67	272/-12	15,445.84
T7	Woody Austin	67	68	66	71	272/-12	15,445.83

				0			
Pos	Player	Rnd1	Rnd2	Score Rnd3	Rnd4	Total	Earnings
T7	Paul Claxton	68	71	66	67	272/-12	15,445.83
T7	James Hahn	70	65	69	68	272/-12	15,445.83
T7	Bio Kim	70	67	64	71	272/-12	15,445.83
T13	Bubba Dickerson	70	69	67	67	273/-11	10,633.34
T13	Jason Gore	68	65	71	69	273/-11	10,633.33
T13	David May	70	66	68	69	273/-11	10,633.33
T16	Steven Alker	70	68	72	64	274/-10	8,250.00
T16	Cliff Kresge	68	66	68	72	274/-10	8,250.00
T16	Aron Price	67	66	71	70	274/-10	8,250.00
T16	Shawn Stefani	68	68	66	72	274/-10	8,250.00
T16	Andrew Svoboda	69	69	68	68	274/-10	8,250.00
T21	Jason Allred	69	68	69	69	275/-9	6,160.00
T21	Martin Piller	67	69	71	68	275/-9	6,160.00
T21	Robert Streb	69	68	72	66	275/-9	6,160.00
T24	Nicholas Thompson	68	71	68	69	276/-8	4,913.34
T24	Brandon Brown	65	69	69	73	276/-8	4,913.33
T24	Justin Hicks	70	68	67	71	276/-8	4,913.33
T27	Joe Durant	68	69	71	69	277/-7	4,070.00
T27	Paul Haley II	71	69	71	66	277/-7	4,070.00
T27	Chris Nallen	66	72	67	72	277/-7	4,070.00
T27	Andre Stolz	73	67	68	69	277/-7	4,070.00
T31	Brad Adamonis	72	68	69	69	278/-6	3,520.00
T31	Erik Flores	69	69	73	67	278/-6	3,520.00
T31	Peter Malnati	68	70	70	70	278/-6	3,520.00
T34	Christopher DeForest	72	67	74	66	279/-5	2,915.00
T34	Aaron Goldberg	70	70	72	67	279/-5	2,915.00
T34	Kent Jones	63	73	71	72	279/-5	2,915.00
T34	Tag Ridings	68	68	71	72	279/-5	2,915.00
T34	Oscar Serna	69	70 70	70	70	279/-5	2,915.00
T34	David Skinns	65	70	74	70	279/-5	2,915.00
T34	B.J. Staten	70	68	72	69	279/-5	2,915.00
T34	Lee Williams	70	69	70	70	279/-5	2,915.00
T42	Rahil Gangjee	69	70	70	71	280/-4	2,310.00
T42	Matt Hendrix	68	71	70 70	71	280/-4	2,310.00
T42	Brian Smock	74	65 66	70 70	71 60	280/-4	2,310.00
T45	Joseph Bramlett	74	66	73	68	281/-3	2,090.00
T45	Josh Broadaway	67	66	72	76 70	281/-3	2,090.00
T45	Brice Garnett Shane Bertsch	69	71 70	71 70	70 70	281/-3	2,090.00
T48		69	70 70	70 70	73 70	282/-2	1,897.50
T48	Bart Bryant	69	70	70	73	282/-2	1,897.50
T48	Daniel Chopra	70	69 70	74	69 71	282/-2	1,897.50
T48	Adam Hadwin	70	70 70	71 74	71 70	282/-2 282/-2	1,897.50
T48 T48	Doug LaBelle II	66 70	70 70	74 71	72 71	282/-2 282/-2	1,897.50
	Brenden Pappas		-				1,897.50
T48	Roger Tambellini	70	70 70	68 74	74 72	282/-2	1,897.50
55 56	Cameron Percy Steve LeBrun	67 67	70 71	74	72 77	283/-1 284/E	1,787.50
56 T57	Alex Cejka	67 69	71 70	69 72	77 74	284/E 285/1	1,760.00
				72 75			1,691.25
T57	Will Collins	68 71	71	75 72	71 72	285/1	1,691.25
T57	Brad Fritsch	71 67	68 71	73 75	73 72	285/1	1,691.25
T57	Fran Quinn	67	71 71	75 76	72 71	285/1	1,691.25
T61 T61	Fabian Gomez	69 71	71	76 71	71 76	287/3	1,608.75
63	Luke Hickmott Tim Wilkinson	68	69 72	71 72	76 77	287/3 289/5	1,608.75 1,567.50
03	THE VIIINIESULE	00	12	12	11	203/3	1,307.50

The following players failed to complete the tournament: **CUT** – Michael Connell, Jeff Cuzzort, Reid Edstrom, Steve Friesen, Scott Gardiner, Tom Hoge, John Kimbell, Will MacKenzie, Fernando Mechereffe, Bill Murchison III, Glenn Northcutt, Rob Oppenheim, Alex Prugh, Anthony Rodriguez, Jesse Schutte, Brian Stuard, Brent Witcher, Casey Wittenberg, Brian Anderson, Ryan Blaum, Ben Briscoe, Andres Gonzales, Jeff Gove, Alex Hamilton, Mike Lavery, Michael Letzig, Matt McQuillan, Scott Parel, Justin Peters, Michael Sim, Diego Velasquez, Chris Wilson, Stuart Anderson, Alex Aragon, Craig Bowden, Jeff Corr, Mathias Gronberg, Russell Henley, Kevin Johnson, Troy Merritt, James Sacheck, Darron Stiles, Jerod Turner, Aaron Watkins, Ron Whittaker, Andy Bare, Camilo Benedetti, Andrew Buckle, Brian Carter, Alex Coe, Scott Dunlap, Derek Fathauer, Neal Lancaster, Nate Smith, Joey Snyder III, Scott Sterling, Craig Stevens, Kevin Tway, Ryan Armour, Steven Bowditch, Jeff Curl, Johnny DelPrete, Brad Elder, Peter Lonard, Alistair Presnell, Richard Scott, Manuel Villegas, Glen Day, Ryan Hietala, Bronson La'Cassie, Corey Nagy, Jim Renner, Paul Stankowski, Charles Warren, Carlos Franco, Travis Hampshire, James Nitties, Andy Pope, Nicholas Reach, Steve Allan, Robert Damron, Philip Pettitt, Jr., Ryan Yip, D.J. Brigman, Matthew Giles, David Lingmerth, Sam Saunders, Sung Back, Marc Turnesa, Omar Uresti, Brian Prouty, Tim Weinhart; **W/D** – Zack Miller;

Year	Winner *-Playoff	Score	Runners Up	Score	Course	Location	Par Yardage
Stadio	n Classic at UGA						
2012	Hudson Swafford	267/-17	Lee Janzen Luke List	268	University of Georgia GC	Athens, GA	71/7,271
2011	Russell Henley	272/-12	Troy Kelly	274	University of Georgia GC	Athens, GA	71/7,271
2010	Martin Piller	272/-12	Daniel Summerhays	273	University of Georgia GC	Athens, GA	71/7,271
Athens	s Regional Foundation Classic		·		, -		
2009	Patrick Sheehan*	274/-14	Michael Sim	274	Jennings Mill Country Club	Athens, GA	72/7,004
2008	Robert Damron*	277/-11	Greg Owen	277	Jennings Mill Country Club	Athens, GA	72/7,004
2007	Martin Laird	272/-16	Jeremy Anderson Justin Bolli	273	Jennings Mill Country Club	Athens, GA	72/7,004
2006	Paul Gow	267/-21	Craig Lile	270	Jennings Mill Country Club	Athens, GA	72/7,004



# **BMW Charity Pro-Am presented by SYNNEX Corporation**



Winner: Nick Flanagan \$108,000.00 67-70-67-67 271 (-15)

Greer, SC Purse: \$600,000 May 17-20

**Course:** Thornblade Club | 35-36–71/7,024

Greenville Country Club | 36-36–72/ 6,864 The Carolina Country Club | 36-36–72/ 6,951

Round 1	Round 2	Round 3
Darron Stiles - 64 (-8)	Cameron Percy - 130 (-13)	Brad Fritsch - 203 (-12)
D.J. Brigman - 65 (-7)	Darron Stiles - 132 (-11)	Steve LeBrun - 203 (-12)
Jim Herman - 65 (-7)	Reid Edstrom - 133 (-11)	Nick Flanagan - 204 (-11)
Jim Renner - 65 (-6)	Aaron Watkins - 133 (-11)	James Hahn - 204 (-11)
Tim Wilkinson - 65 (-6)	Brent Delahoussaye - 134 (-9)	Andy Pope - 204 (-11)
Nick Flanagan - 67 (-4)	Andy Pope - 134 (-9)	Alex Prugh - 204 (-11)
_	Gene Sauers - 134 (-9)	Robert Streb - 204 (-11)
	Robert Streb - 134 (-9)	
	Nick Flanagan - 137 (-6)	

Cut: 67 players at 4-under-par 213 from a field of 168 professionals.

**Weather:** Thursday: Mostly cloudy.Play delayed 30 minutes in the morning due to course cleanup. Rainfall amounted to a little more than an inch Wednesday night. High of 81. Winds NE at 5-10 mph in the morning, becoming SE, then SSW, at 7-14 mph in the afternoon. Friday: Mostly cloudy, becoming partly cloudy late. High of 79. Winds ENE at 7-14 mph. Saturday: Mostly sunny in the morning, partly cloudy during the afternoon. High reached 79. Winds NE at 6-12 mph.

#### **Tournament Record:**

264 - Fabian Gomez (2009), Michael Sim (2009), Charles Warren (2002)

#### **Current Course Record:**

66 - Greenville Country Club - David Lingmerth (2012), David May (2012)

61 - Thornblade Club - Keegan Bradley (2010)

60 - The Carolina Country Club - Travis Hampshire (2011)

Australia's **Nick Flanagan** defeated countryman **Cameron Percy** on the third playoff hole to win the tournament for the second time in his career. Flanagan rolled in a 12-foot birdie putt on his final hole of regulation to tie Percy's clubhouse lead of 15-under 271. Flanagan earned the win when Percy's errant tee shot wound up in the trees and resulted in a double bogey. The 27-year old Flanagan blasted from a greenside bunker to within a foot and tapped in for the par and the win.

**Nick Flanagan** became the 11th player in Web.com Tour history to win the same event twice. Flanagan also won the BMW Charity Pro-Am in 2007. The last player to accomplish the feat prior to Flanagan was **Kyle Thompson**, who won the 2011 Rex Hospital Open, adding it to his 2007 title.

**Nick Flanagan** began the 2012 season with limited status and had made only one start prior to his win in Greenville, missing the cut at the Chile Classic. Flanagan was also a Monday qualifier at the PGA TOUR's Wells Fargo Championship but did not make the cut.

Cameron Percy bogeyed his final hole of regulation to drop to 15-under par and

leave the door open for **Nick Flanagan**, who was in the group behind him, to make birdie and force a playoff.

The playoff was the first of the year on the Web.com Tour.

The playoff was the third in the past four years of the tournament.

**Sam Saunders**' tie for fifth was his career-best. Saunders played college golf at nearby Clemson University.

The team of pro **Fabian Gomez** and amateur Bryan Todd finished 46-under par to win the team competition by 12 strokes in the pro-am portion event.

The team of pro **Martin Piller** and actor Andrew Buckley won the pro-am celebrity portion of the event, with a 30-under-par total.

**Tony Finau** had a double eagle at the 531-yard, fifth hole at Thornblade Club in Thursday's opening round. Finau used a 5-iron from 216 yards for his second shot. It was only the second double eagle in tournament history, the first coming courtesy of **Travis Perkins** in 2001 at Keowee Vineyards in the second round.

## **Tournament Results**

_							
Pos	Player	Rnd1	Rnd2	Score Rnd3	Rnd4	Total	Earnings
1	Nick Flanagan	67	70	67	67	271/-15	108,000.00
2	Cameron Percy	68	62	75	66	271/-15	64,800.00
T3	Darron Stiles	64	68	74	66	272/-14	34,800.00
T3	Robert Streb	66	68	70	68	272/-14	34,800.00
T5	Brad Fritsch	67	68	68	70	273/-13	21,900.00
T5	Sam Saunders	66	71	69	67	273/-13	21,900.00
T5	Aaron Watkins	67	66	73	67	273/-13	21,900.00
T8	D.J. Brigman	65	74	69	66	274/-12	16,800.00
T8	Scott Gardiner	72	69	69	64	274/-12	16,800.00
T8	Alistair Presnell	67	72	69	66	274/-12	16,800.00
T8	Alex Prugh	68	70	66	70	274/-12	16,800.00

				Score			
Pos	Player	Rnd1	Rnd2	Rnd3	Rnd4	Total	Earnings
T12	Brent Delahoussaye	67	67	72	69	275/-11	11,400.00
T12	James Hahn	70	65	69	71	275/-11	11,400.00
T12	Jim Herman	65	73	68	69	275/-11	11,400.00
T12	Justin Hicks	71	66	71	67	275/-11	11,400.00
T12	Fernando Mechereffe	69	69	69	68	275/-11	11,400.00
T12	Casey Wittenberg	69	72	69	65	275/-11	11,400.00
T18	Camilo Benedetti	69	67	74	66	276/-10	8,100.00
T18	Joseph Bramlett	66	76	66	68	276/-10	8,100.00
T18	Reid Edstrom	67	66	74	69	276/-10	8,100.00
T18	James Sacheck	69	73	67	67	276/-10	8,100.00
T22	John Chin	69	72	68	68	277/-9	5,485.72
T22	Derek Fathauer	66	74	69	68	277/-9	5,485.72
T22	Paul Stankowski	68	70	68	71	277/-9	5,485.72
T22	Steve LeBrun	68	68	67	74	277/-9	5,485.71
T22	Scott Parel	68	69	69	71	277/-9	5,485.71
T22	Tag Ridings	71	66	70	70	277/-9	5,485.71
T22	Ron Whittaker	69	69	68	71	277/-9	5,485.71
T29	Jeff Cuzzort	67	70	72	69	278/-8	4,050.00
T29	David Lingmerth	74	66	70	68	278/-8	4,050.00
T29	Andy Pope	66	68	70	74	278/-8	4,050.00
T29	Gene Sauers	68	66	72	72	278/-8	4,050.00
T33	Michael Connell	68	73	67	71	279/-7	3,300.00
T33	Jeff Curl	71	72	67	69	279/-7	3,300.00
T33	Robert Damron	72	68	71	68	279/-7	3,300.00
T33	Fabian Gomez	77	67	64	71	279/-7	3,300.00
T33	Jim Renner	65	70	73	71	279/-7	3,300.00
T33	Roger Tambellini	67	69	72	71	279/-7	3,300.00
T33	Tyrone Van Aswegen	71	67	67	74	279/-7	3,300.00
T33	Tim Wilkinson	65	74	71	69	279/-7	3,300.00
T41	Andy Bare	69	69	71	71	280/-6	2,490.00
T41	Bryan DeCorso	70	70	71	69	280/-6	2,490.00
T41	Cliff Kresge	70	73	67	70	280/-6	2,490.00
T41	Bronson La'Cassie	73	68	70	69	280/-6	2,490.00
T41	Peter Lonard	71	66	72	71	280/-6	2,490.00
T41	Omar Uresti	70	71	70	69	280/-6	2,490.00
T47	Steven Alker	67	71	71	72	281/-5	2,152.50
T47	Justin Bolli	72	70	66	73	281/-5	2,152.50
T47	Rob Oppenheim	68	70	70	73	281/-5	2,152.50
T47	Brian Vranesh	70	72	69	70	281/-5	2,152.50
T51	Brice Garnett	72	71	68	71	282/-4	2,055.00
T51	Dawie van der Walt	71	69	71	71	282/-4	2,055.00
T53	Jason Gore	75	65	71	72	283/-3	1,935.00
T53	Mathias Gronberg	66	71	73	73	283/-3	1,935.00
T53	David May	71	72	66	74	283/-3	1,935.00
T53	Philip Pettitt, Jr.	69	74	68	72	283/-3	1,935.00
T53	Jose Toledo	71	74 71	69	72 72	283/-3	1,935.00
T53	Jerod Turner	69	70	71	73	283/-3	1,935.00
T59	Johnny DelPrete	73	68	70	73	284/-2	1,800.00
T59	•	73	68	71	73 74	284/-2	
T59	Mike Lavery		70	71 73	74 73	284/-2 284/-2	1,800.00 1,800.00
	Oscar Serna	68 70	70 72	73 68	73 75	284/-2 285/-1	The state of the s
T62 T62	Zack Byrd	70 69	72 71	68	75 77	285/-1 285/-1	1,710.00
	Kevin Foley						1,710.00
T62	Bob Heintz	69	68	74	74 75	285/-1	1,710.00
65	Tony Finau	71	72	68	75 70	286/E	1,650.00
66 67	Scott Sterling	70	69 70	70 60	78 77	287/1	1,620.00
67	Daniel Bowden	72	70	69	77	288/2	1,590.00

The following players failed to complete the tournament: **CUT** – Brandon Brown, Paul Claxton, Aaron Goldberg, Doug LaBelle II, Martin Piller, Brad Adamonis, Craig Bowden, Christopher DeForest, Matthew Giles, John Kimbell, Luke List, Will MacKenzie, Aron Price, B.J. Staten, Brian Stuard, Hudson Swafford, Will Wilcox, Doug Barron, Chris Baryla, Ben Briscoe, Jeff Corr, Travis Hampshire, Nick Taylor, Nicholas Thompson, Steve Allan, Andrew Buckle, Brian Duncan, Steve Friesen, Jeff Gove, John Inman, Skip Kendall, Andy Matthews, Brenden Pappas, Clayton Rask, Wes Roach, Shawn Stefani, Andrew Svoboda, Charles Warren, Lee Williams, Josh Broadaway, Bubba Dickerson, Erik Flores, Scott Harrington, Matt Hendrix, Craig Hocknull, Tom Hoge, Adam Long, Andre Stolz, Matt Weibring, Chris Wilson, Andy Winings, Jason Allred, Brian Anderson, Kevin Johnson, Michael Letzig, James Love, Len Mattiace, Corey Nagy, Jeff Quinney, Richard Scott, Brian Smock, Woody Austin, Chad Collins, Clark Dennis, Rahil Gangjee, Mitchell Gillis, Ben Martin, Troy Merritt, Ryan Armour, Brad Elder, Scott Gutschewski, Michael Sim, Guy Boros, Jason Schultz, Adam Hadwin, Won Joon Lee, Jon Mills, Nate Smith, Brent Witcher, Stuart Anderson, Anthony Rodriguez, Diego Velasquez, Alex Coe, Russell Henley, Chris Nallen, Vance Veazey, Josh Geary, Jin Park, David Vanegas, Frank Wrenn, IV, Danny Briggs, Ryan Hietala, Robert Linville, Elliot Gealy, Nate Olivo, Ryan Yip, Rich Barcelo, Alex Aragon, Kris Cappuzzo, Brady Stockton; **W/D** – Glen Day;

Year	Winner *-Playoff	Score	Runners Up	Score	Course	Location	Par Yardage
BMW (	Charity Pro-Am presented by	SYNNEX Co	prporation				
2012	Nick Flanagan*	271/-15	Cameron Percy	271	Thornblade Club Greenville Country Club	Greer, SC Greenville, SC	71/7,024 72/6,864
2011	Garth Mulroy*	268/-18	Sung Kang	268	The Carolina Country Club Thornblade Club Bright's Creek Golf Club The Carolina Country Club	Spartanburg, SC Greer, SC Mill Spring, NC Spartanburg, SC	72/6,951 71/7,024 72/7,435 72/6,951
2010	Justin Hicks	266/-20	Kevin Chappell Tommy Gainey Chris Kirk Jamie Lovemark	268	Thornblade Club Bright's Creek Golf Club The Carolina Country Club	Greer, SC Mill Spring, NC Spartanburg, SC	71/6,707 72/7,435 72/6,877
BMW (	Charity Pro-Am						
2009	Michael Sim*	264/-22	Fabian Gomez	264	Thornblade Club Bright's Creek Golf Club The Carolina Country Club	Greer, SC Mill Spring, NC Spartanburg, SC	71/6,707 72/7,435 72/6,877
2008	David Mathis	266/-20	Roger Tambellini	269	Thornblade Club Bright's Creek Golf Club The Carolina Country Club	Greer, SC Mill Spring, NC Spartanburg, SC	71/6,707 72/7,435 72/6,877
BMW (	Charity Pro-Am at the Cliffs				,		, _, _,
2007	Nick Flanagan	271/-15	Nicholas Thompson	272	The Cliffs Valley Course Cliffs at Walnut Cove The Cliffs at Keowee Vineyards	Travelers Rest, SC Arden, NC Travelers Rest, SC	72/7,023 71/7,278 71/7,006
BMW (	Charity Pro-Am at The Cliffs				The Ollis at Neowee Villeyards	navelers riest, 50	7 177,000
2006	Ken Duke	273/-13	Jess Daley	274	The Cliffs Valley Course Cliffs at Walnut Cove The Cliffs at Keowee Vineyards	Travelers Rest, SC Arden, NC Travelers Rest, SC	72/7,023 71/7,278 71/7.006
2005	Shane Bertsch	202/-12	Charley Hoffman Bubba Watson	203	The Cliffs Valley Course Cliffs at Walnut Cove	Travelers Rest, SC Arden, NC	72/7,023 71/7,278 71/7,006
RMW (	Charity Pro-Am at the Cliffs				The Cliffs at Keowee Vineyards	Travelers Rest, SC	71/7,006
2004	Ryuji Imada*	270/-17	Paul Gow	270	The Cliffs Valley Course The Cliffs at Keowee Vineyards	Travelers Rest, SC Travelers Rest, SC	72/7,023 71/7,006
2003	Tripp Isenhour	269/-18	Kyle Thompson	271	The Cliffs Valley Course The Cliffs at Keowee Vineyards	Travelers Rest, SC	72/7,023 71/7,006
2002	Charles Warren	264/-23	Todd Fischer	268	The Cliffs Valley Course The Cliffs at Keowee Vineyards	Travelers Rest, SC Travelers Rest, SC	72/7,023 71/7,006
	OM Charity Pro-Am at The Cl						
2001	Jonathan Byrd	269/-18	Brenden Pappas	270	The Cliffs Valley Course The Cliffs at Keowee Vineyards	Travelers Rest, SC Travelers Rest, SC	72/7,023 71/7,006
	OM Upstate Classic	000/10	Time Chucush	070	Vaudas Cusans CC	Craamilla CC	70/7 044
2000	Shane Bertsch	269/-19	Tim Straub	273	Verdae Greens GC	Greenville, SC	72/7,041
1999	Jpstate Classic Steve Gotsche	208/- 8	Jeff Gove Jim M. Johnson	210	Verdae Greens GC	Greenville, SC	72/7,041
1000	Tom Coharror	200/16	Sam Randolph J.L. Lewis	201	Verdae Greens GC	Croomvilla CC	70/7 041
1998 1997	Tom Scherrer Chris Smith	200/-16 267/-21	J.L. Lewis Terry Price	201 270	Verdae Greens GC Verdae Greens GC	Greenville, SC Greenville, SC	72/7,041 72/6,773
	Greater Greenville Classic	2011-21	TOTTY I TIOG	210	voldae dieelis do	Greenvine, GO	12/0,113
1996	Michael Christie	265/-23	Danny Ellis	271	Verdae Greens GC	Greenville, SC	72/6,798
1995	David Toms*	267/-21	Tom Scherrer	267	Verdae Greens GC	Greenville, SC	72/6,798
1994	Scott Gump	272/-16	Tim Conley	273	Verdae Greens GC	Greenville, SC	72/6,798
1993	Sean Murphy	271/-17	Doug Martin	272	Verdae Greens GC	Greenville, SC	72/6,798
Ben H	ogan Greater Greenville Clas		•				
1992	Russell Beiersdorf	133/-11	Karl Kimball	135	Verdae Greens GC	Greenville, SC	72/6,773



# The Rex Hospital Open



Winner: James Hahn \$99,000.00 67-68-69-67 271 (-13)

Raleigh, NC
May 31-June 03
Purse: \$550,000

Course: TPC Wakefield Plantation | 36-35–71/7,257

Round 1	Round 2	Round 3
Jim Renner - 63 (-8) Shane Bertsch - 65 (-6) Steven Bowditch - 65 (-6) Jeff Curl - 65 (-6) Reid Edstrom - 65 (-6) James Hahn - 67 (-4)	Justin Hicks - 132 (-10) Oscar Serna - 133 (-9) Shane Bertsch - 134 (-8) Jeff Curl - 134 (-8) Jim Renner - 134 (-8) B.J. Staten - 134 (-8) James Hahn - 135 (-7)	B.J. Staten - 200 (-13) Jim Renner - 201 (-12) Reid Edstrom - 203 (-10) Justin Hicks - 203 (-10) Scott Parel - 203 (-10) James Hahn - 204 (-9)
	Janies Hann - 135 (-/)	

Cut: 60 players at 2-under-par 140 from a field of 155 professionals and one amateur.

**Weather:** Thursday: Partly cloudy. Winds NW changing to SW at 5-10 mph. High of 90. Friday: Mostly cloudy, with thunderstorms throughout the day. Play suspended from 1:17 p.m. to 3:10 p.m. Play suspended at 5 p.m. for the rest of the day. Rain total was 1.6 inches. Winds SE at 10-20 mph. High of 88. Saturday: Mostly sunny. Winds NW at 6-12 mph. High of 76. Sunday: Partly to mostly cloudy. Winds W at 7-15 mph. High of 80.

#### **Tournament Record:**

266 - Jeff Gallagher (2009), Kevin Johnson (2009), Mark Hensby (2000), Manny Zerman (2000), Brian Bateman (1998), Michael Christie (1995)

#### **Current Course Record:**

62 - TPC Wakefield Plantation - Scott Brown (2010), Rob Bradley (2003)

#### **Tournament Course Record:**

60 - Jimmy Green (1998) - Raleigh CC

James Hahn tapped in a short birdie putt on the second playoff hole to beat Scott Parel and earn his first career win on the Web.com Tour. Hahn was four shots back after 54 holes but rallied with a 4-under 67 and finished at 13-underpar 271.

**James Hahn** became the ninth player in 19 years to earn his first win in Raleigh. The last to do it was **Kyle Thompson** in 2007.

The winning score of 13-under was the highest in Raleigh since 2004 when **Chris Anderson** needed eight holes to defeat **Brendan Jones**, **Jason Buha** and **Paul Gow** in a playoff.

**Scott Parel**'s runner-up finish was his first top-10 on Tour since a solo fourth at the 2008 South Georgia Classic.

Thunderstorms prevented both the first and second rounds from being completed on time, but the tournament was back on schedule after Saturday's play.

**Jim Renner**'s opening-round, 8-under 63 was a career-best score. Renner's previous best was a 65, which came two weeks earlier in the first round of the BMW Charity Pro-Am.

**Shane Bertsch** and **B.J. Staten** each ran off a string of five consecutive birdies in the first round. The tournament record is six in a row.

## **Tournament Results**

_				Score			
Pos	Player	Rnd1	Rnd2	Rnd3	Rnd4	Total	Earnings
1	James Hahn	67	68	69	67	271/-13	99,000.00
2	Scott Parel	67	69	67	68	271/-13	59,400.00
T3	Jin Park	69	71	65	67	272/-12	28,600.00
T3	Jim Renner	63	71	67	71	272/-12	28,600.00
T3	B.J. Staten	66	68	66	72	272/-12	28,600.00
T6	Dustin Bray	67	71	69	66	273/-11	18,425.00
T6	Jeff Curl	65	69	70	69	273/-11	18,425.00
T6	Will Wilcox	67	72	68	66	273/-11	18,425.00
9	Oscar Serna	67	66	72	69	274/-10	15,950.00
T10	Darron Stiles	70	68	69	68	275/-9	12,191.67
T10	Andrew Svoboda	68	68	70	69	275/-9	12,191.67
T10	Nicholas Thompson	67	69	70	69	275/-9	12,191.67
T10	Lee Williams	70	69	69	67	275/-9	12,191.67
T10	Shane Bertsch	65	69	70	71	275/-9	12,191.66
T10	Steven Bowditch	65	70	70	70	275/-9	12,191.66
T16	Brad Adamonis	72	68	66	70	276/-8	7,466.25

				Score			
Pos	Player	Rnd1	Rnd2	Rnd3	Rnd4	Total	Earnings
T16	Paul Claxton	70	69	70	67	276/-8	7,466.25
T16	Brent Delahoussaye	71	69	67	69	276/-8	7,466.25
T16	Reid Edstrom	65	70	68	73	276/-8	7,466.25
T16	Derek Fathauer	69	68	70	69	276/-8	7,466.25
T16	Jim Herman	67	71	67	71	276/-8	7,466.25
T16	Justin Hicks	66	66	71	73	276/-8	7,466.25
T16	Brian Stuard	71	67	68	70	276/-8	7,466.25
T24	Scott Gardiner	66	70	70	71	277/-7	4,785.00
T24	Scott Langley	70	69	69	69	277/-7	4,785.00
T24	Ryan Nelson	69	71	65	72	277/-7	4,785.00
T24	Alex Prugh	68	67	70	72	277/-7	4,785.00
T28	Camilo Benedetti	71	67	71	69	278/-6	3,806.00
T28	Joseph Bramlett	68	71	71	68	278/-6	3,806.00
T28	Robert Damron	68	71	69	70	278/-6	3,806.00
T28	Aaron Goldberg	69	71	69	69	278/-6	3,806.00
T28	Cameron Percy	69	69	71	69	278/-6	3,806.00
T33	Stuart Anderson	68	71	70	70	279/-5	3,080.00
T33	Charlie Beljan	70	70	68	71	279/-5	3,080.00
T33	Justin Bolli	70	70	71	68	279/-5	3,080.00
T33	Josh Broadaway	67	70 72	65	75	279/-5	3,080.00
T33	Steve Friesen	69	67	71	73 72	279/-5	3,080.00
T33		68	69	68	72 74	279/-5 279/-5	3,080.00
T33	Russell Henley Casey Wittenberg	68	71	69	74 71	279/-5 279/-5	
	,						3,080.00
40 T44	Daniel Chopra	68	69	70 70	73	280/-4	2,640.00
T41	Connor Arendell	69	67	70	75	281/-3	2,321.00
T41	Scott Gutschewski	70	69	68	74	281/-3	2,321.00
T41	James Sacheck	71	69	68	73	281/-3	2,321.00
T41	Paul Stankowski	71	68	70	72	281/-3	2,321.00
T41	Robert Streb	74	66	71	70	281/-3	2,321.00
T46	John Chin	70	68	73	71	282/-2	2,035.00
T46	Andres Gonzales	68	69	72	73	282/-2	2,035.00
T46	Will MacKenzie	72	67	71	72	282/-2	2,035.00
49	Andy Bare	68	71	74	70	283/-1	1,952.50
T50	Brice Garnett	69	70	70	75	284/E	1,856.25
T50	Bio Kim	70	70	71	73	284/E	1,856.25
T50	Michael Letzig	69	70	73	72	284/E	1,856.25
T50	Zack Miller	68	71	71	74	284/E	1,856.25
T50	Tag Ridings	70	70	68	76	284/E	1,856.25
T50	Scott Sterling	69	69	72	74	284/E	1,856.25
T56	Morgan Hoffmann	71	69	74	72	286/2	1,732.50
T56	Aron Price	70	70	72	74	286/2	1,732.50
T56	Tyrone Van Aswegen	69	68	75	74	286/2	1,732.50
59	Sam Saunders	71	67	73	76	287/3	1,677.50
60	Ryan Yip	68	72	79	72	291/7	1,650.00

The following players failed to complete the tournament: **CUT** – Michael Connell, Reed Darsie, Roberto Diaz, Jeff Gove, J.T. Griffin, Travis Hampshire, Cliff Kresge, Neal Lancaster, Corey Nagy, Rob Oppenheim, Philip Pettitt, Jr., Fran Quinn, Michael Sim, Andre Stolz, Duffy Waldorf, Alex Aragon, Woody Austin, Daniel Bowden, Bubba Dickerson, Ryan Dillon, Fabian Gomez, Jason Gore, Tom Hoge, Kent Jones, Skip Kendall, Steve LeBrun, Peter Lonard, Brian Smock, Joey Snyder III, Brett Wetterich, Steve Wheatcroft, Ron Whittaker, Tim Wilkinson, Brian Anderson, Brad Fritsch, Rahil Gangjee, Hank Kuehne, David Lingmerth, Fernando Mechereffe, Troy Merritt, Brenden Pappas, Martin Piller, Alistair Presnell, Anthony Rodriguez, Michael Schachner, Roger Tambellini, Kyle Thompson, Jerod Turner, Chris Wilson, Steven Alker, Brad Elder, Nick Flanagan, Mathias Gronberg, Matt Hendrix, Bronson La'Cassie, Luke List, Adam Long, Hudson Swafford, Marc Turnesa, Omar Uresti, Charles Warren, Steve Allan, D.J. Brigman, Alex Coe, Christopher DeForest, Jon Mills, Tim Petrovic, Aaron Watkins, Paul Haley II, Kevin Johnson, Doug LaBelle II, Mike Lavery, Jamie Lovemark, Len Mattiace, Chris Ross, Jason Allred, Jeff Cuzzort, Gene Sauers, Diego Velasquez, Andrew Buckle, Scott Dunlap, Adam Hadwin, Brian Joyce, Carl Paulson, John Kimbell, Erik Flores, Iain Hall, Trey Howell, Michael Putnam, Grayson Murray, Brian Stewart; **W/D** – Craig Bowden, Shawn Stefani, Ryan Armour, Ben Briscoe, Luke Hickmott;

Year	Winner *-Playoff	Score	Runners Up	Score	Course	Location	Par Yardage
The Re	ex Hospital Open						
2012	James Hahn*	271/-13	Scott Parel	271	TPC Wakefield Plantation	Raleigh, NC	71/7,257
2011	Kyle Thompson	270/-14	Scott Brown	271	TPC Wakefield Plantation	Raleigh, NC	71/7,257
			Martin Flores				
			Troy Kelly				
2010	John Riegger	193/-20	Chris Nallen	198	TPC Wakefield Plantation	Raleigh, NC	71/7,257
2009	Kevin Johnson*	266/-18	Jeff Gallagher	266	TPC Wakefield Plantation	Raleigh, NC	71/7,257
						Continued on r	next page

Year	Winner *-Playoff	Score	Runners Up	Score	Course	Location	Par Yardage
2008	Scott Gutschewski	270/-14	Chad Ginn Esteban Toledo	272	TPC Wakefield Plantation	Raleigh, NC	71/7,257
2007	Kyle Thompson	268/-16	Bob Burns	270	TPC Wakefield Plantation	Raleigh, NC	71/7,257
2006	Brenden Pappas	268/-16	Charlie Wi	269	TPC Wakefield Plantation	Raleigh, NC	71/7,257
2005	Eric Axley	270/-14	Troy Matteson	272	TPC Wakefield Plantation	Raleigh, NC	71/7,257
SAS C	arolina Classic						
2004	Chris Anderson*	271/-13	Jason Buha Paul Gow Brendan Jones	271	TPC Wakefield Plantation	Raleigh, NC	71/7,257
2003	David Morland IV	268/-16	Rob Bradley Vaughn Taylor	269	TPC Wakefield Plantation	Raleigh, NC	71/7,257
2002	Zoran Zorkic	274/-10	Doug Barron	275	TPC Wakefield Plantation		71/7,257
BUY.C	OM Carolina Classic		-				
2001	John Maginnes	269/-15	Ryuji Imada	271	TPC Wakefield Plantation	Raleigh, NC	71/7,257
2000	Mark Hensby*	266/-18	Manny Zerman	266	Raleigh CC	Raleigh, NC	71/6,724
NIKE (	Carolina Classic						
1999	Vance Veazey	269/-15	Steve Haskins Glen Hnatiuk	270	Raleigh CC	Raleigh, NC	71/6,724
1998	Brian Bateman	266/-18	Jimmy Green	267	Raleigh CC	Raleigh, NC	71/6,724
1997	Ahmad Bateman	284/- 4	Steve Flesch Dennis Paulson Terry Price	285	Prestonwood CC	Cary, NC	72/7,271
1996	Glen Hnatiuk*	205/-11	Craig Perks	205	Prestonwood CC	Cary, NC	72/6,879
1995	Michael Christie	266/-22	Sean Murphy	268	Prestonwood CC	Cary, NC	72/6,879
1994	Skip Kendall	276/-12	Pat Bates	278	Prestonwood CC	Cary, NC	72/6,879



# **Mexico Open Presented by Banamex**



Winner: Lee Williams \$112,500.00 69-67-68-70 274 (-14)

Leon, GTO, MEX June 07-10

Course: El Bosque Golf Club | 36-36-72/7,701

Round 1	Round 2	Round 3
Ryan Armour - 64 (-8) Paul Haley II - 65 (-7) James Love - 66 (-6) Jon Mills - 66 (-6) Tag Ridings - 66 (-6)	Tag Ridings - 135 (-9) Ryan Armour - 136 (-8) Paul Haley II - 136 (-8) Lee Williams - 136 (-8) Jon Mills - 137 (-7)	Lee Williams - 204 (-12) Scott Gardiner - 205 (-11) Matt Hendrix - 205 (-11) Doug LaBelle II - 205 (-11) Tyrone Van Aswegen - 206 (-10)
Lee Williams - 69 (-3)	Hudson Swafford - 137 (-7)	,

Cut: 65 players at 1-over-par 145 from a field of 140 professionals.

**Weather:** Thursday: Mostly sunny in the morning turning partly cloudy in the afternoon. Winds WNW at 6-12 mph in the morning, switching to NW-NE at 6-12 mph in the afternoon. High of 90. High of 90. Friday: Mostly sunny, with the high reaching 94. Winds NNE at 6-12 mph. Saturday: Mostly sunny. Wind NNE at 7-15 mph. High of 93. Sunday: Partly cloudy. Wind variable at 7-15 mph. High of 93.

# Tournament Record: 267 - Jarrod Lyle (2008)

Current Course Record:

63 - El Bosque Golf Club - Casey Wittenberg (2011)

After a lengthy wait for a ruling in his group on the 18th hole, **Lee Williams** drained a 3-foot putt for par to beat **Doug LaBelle II** by a shot for his first Web.com Tour title.

**Aron Price** had the low round of the day, a 7-under 65, 10 strokes better than his 3-over 75 in the third round.

This week the par-5 eighth hole had every score ranging from an eagle-3 to a 10 (twice). For the week, the hole yielded 31 eagles, 175 birdies (both course highs), 125 pars, 53 bogeys, 16 double bogeys and seven "others." Its stroke average was 4.690.

A day after **Matt Harmon** made the tournament's first hole-in-one, **Jimmy Brandt** had an ace on the 12th hole.

**Lee Williams** became the third 54-hole leader to go on and win the Mexico Open since it became a Web.com Tour event in 2008: **Jarrod Lyle** (2008) and **Troy Merritt** (2009) were the others. Williams' one-shot win joins Lyle's five-stroke victory and Merritt's playoff triumph.

Purse: \$625,000

For the week, the par-4, 486-yard ninth hole was the most-difficult hole at El Bosque Country Club. The stroke average there was 4.440.

Four Mexico natives made the cut at the Mexico Open, with **Antonio Serna** and **Armando Favela** leading the way, with 2-over 290s. The others were **Yoshio Yamamoto** (tied for 53rd) and **Federico Garcia** (tied for 59th).

Three additional Latin Americans made the cut: **Julian Etulain** (tied for sixth), **Fabian Gomez** (tied for 35th) and **Benjamin Alvarado** (tied for 39th).

## **Tournament Results**

D	Diever			Score			Faminas
Pos	Player	Rnd1	Rnd2	Rnd3	Rnd4	Total	Earnings
1	Lee Williams	69	67	68	70	274/-14	112,500.00
2	Paul Haley II	65	71	71	68	275/-13	67,500.00
3	Scott Gutschewski	70	69	71	66	276/-12	42,500.00
T4	Philip Pettitt, Jr.	68	74	67	68	277/-11	27,500.00
T4	Tyrone Van Aswegen	69	70	67	71	277/-11	27,500.00
T6	Julian Etulain	70	71	70	67	278/-10	18,906.25
T6	Aaron Goldberg	72	68	68	70	278/-10	18,906.25
T6	Matt Hendrix	68	70	67	73	278/-10	18,906.25
T6	Andy Pope	73	70	65	70	278/-10	18,906.25
T6	Brian Stuard	67	73	71	67	278/-10	18,906.25
T6	Casey Wittenberg	70	68	72	68	278/-10	18,906.25
12	Tim Wilkinson	73	67	73	66	279/-9	14,375.00
T13	Alex Coe	68	72	69	71	280/-8	11,718.75
T13	Matt Harmon	76	69	66	69	280/-8	11,718.75
T13	Troy Merritt	69	73	68	70	280/-8	11,718.75

				Caara			
Pos	Player	Rnd1	Rnd2	Score Rnd3	Rnd4	Total	Earnings
T13	Dawie van der Walt	71	68	69	72	280/-8	11,718.75
T17	Andy Bare	71	70	71	69	281/-7	9,062.50
T17	Adam Hadwin	68	71	70	72	281/-7	9,062.50
T17	Doug LaBelle II	70	70	65	76	281/-7	9,062.50
T17	Hudson Swafford	68	69	77	67	281/-7	9,062.50
T21	Jeff Gove	71	72	69	70	282/-6	7,250.00
T21	Ben Martin	72	67	76	67	282/-6	7,250.00
T23	Scott Gardiner	69	70	66	78	283/-5	6,250.00
T23	Adam Long	70	72	71	70	283/-5	6,250.00
T25	Brad Adamonis	69	73	72	70	284/-4	5,125.00
T25	Justin Bolli	67	71	71	75	284/-4	5,125.00
T25	John Chin	73	69	73	69	284/-4	5,125.00
T25	Aron Price	71	73	75	65	284/-4	5,125.00
T29	Ryan Armour	64	72	75	74	285/-3	4,218.75
T29	Joseph Bramlett	70	72	72	71	285/-3	4,218.75
T29	Russell Henley	73	69	73	70	285/-3	4,218.75
T29	Scott Parel	71	69	72	73	285/-3	4,218.75
T33	Steven Alker	70	71	75	70	286/-2	3,812.50
T33	James Love	66	76	73	71	286/-2	3,812.50
T35	Fabian Gomez	72	70	72	73	287/-1	3,437.50
T35	Morgan Hoffmann	72	72	71	72	287/-1	3,437.50
T35	Alistair Presnell	68	75	73	71	287/-1	3,437.50
T35	Tag Ridings	66	69	76	76	287/-1	3,437.50
T39	Steve Allan	70	72	72	74	288/E	2,812.50
T39	Benjamin Alvarado	70	71	74	73	288/E	2,812.50
T39	D.J. Brigman	71	68	74	75	288/E	2,812.50
T39	Clark Dennis	73	70	76	69	288/E	2,812.50
T39	Derek Fathauer	73	72	73	70	288/E	2,812.50
T39	Justin Hicks	70	75	72	71	288/E	2,812.50
T45	Bryan DeCorso	71	74	72	72	289/1	2,375.00
T45	Nicholas Thompson	73	71	74	71	289/1	2,375.00
T45	Chris Wilson	69	71	78	71	289/1	2,375.00
T48	Alex Aragon	72	71	72	75	290/2	2,187.50
T48	Armando Favela	73	69	74	74	290/2	2,187.50
T48	Scott Langley	75	67	74	74	290/2	2,187.50
T48	Antonio Serna	68	75	72	75	290/2	2,187.50
T48	Alan Wagner	73	72	70	75	290/2	2,187.50
T53	Doug Barron	68	73	78	72	291/3	2,015.63
T53	Jimmy Brandt	71	74	77	69	291/3	2,015.63
T53	Brad Fritsch	74	70	75	72	291/3	2,015.63
T53	Jon Mills	66	71	78	76	291/3	2,015.62
T53	Alex Prugh	69	73	71	78	291/3	2,015.62
T53	Yoshio Yamamoto	73	71	72	75	291/3	2,015.62
T59	Federico Garcia	72	71	77	72	292/4	1,875.00
T59	Nate Smith	71	74	76	71	292/4	1,875.00
T59	Andrew Svoboda	71	72	69	80	292/4	1,875.00
62	Rob Oppenheim	73	71	77	72	293/5	1,812.50
63	Roger Tambellini	74	71	78	73	296/8	1,781.25
64	Guy Boros	74	69	77	77	297/9	1,750.00
65	Andre Stolz	73	72	74	84	303/15	1,718.75


The following players failed to complete the tournament: **CUT** – Chris Baryla, Oscar Fraustro, Rahil Gangjee, Jose Octavio Gonzalez, Cliff Kresge, Bronson La'Cassie, Jose de Jesus Rodriguez, Richard Scott, Oscar Serna, Robert Streb, Zack Byrd, Manuel Inman, Len Mattiace, Sean Shahi, Diego Velasquez, Charles Warren, Ryan Yip, Jeff Brehaut, Will Dodson, Estanislao Guerrero, Andrew Johnson, Chris Nallen, B.J. Staten, Jeff Corr, Bio Kim, Fernando Mechereffe, Wes Roach, Scott Sterling, Jose Trauwitz, Brian Vranesh, Travis Wadkins, Matt Weibring, Will Wilcox, Jon McLean, Jin Park, James Sacheck, Juan Salazar, Jason Schultz, Michael Sim, Esteban Toledo, Brent Witcher, Jason Allred, Dustin Bray, Brad Elder, Glenn Northcutt, Eric Onesi, Gator Todd, David Vanegas, Brian Anderson, Juan Diego Fernandez MacGregor, Brendan Gielow, John Inman, Brenden Pappas, Brady Stockton, Ty Tryon, Hampton Ballard, Mauricio Andoni Bercun, Dan Buchner, Matthew Giles, Salvador Hernandez, Andrew Buckle, Johnny DelPrete, Craig Hocknull, Kenji Murayama, Jose Toledo, Benoit Beisser, Efren Serna, Jr., Diego Vanegas, Andy Winings, Mauricio Azcue, Brent Delahoussaye, Josh Geary, Efren Serna; **W/D** – Michael Letzig, Cesar Costilla, Christopher DeForest, Anthony Rodriguez, Brian Smock, Jerod Turner;

Year	Winner *-Playoff	Score	Runners Up	Score	Course	Location	Par Yardage
Mexico	Open Presented by Banamex						
2012	Lee Williams	274/-14	Paul Haley II	275	El Bosque Golf Club	Leon, GTO, MEX	72/7,701
						Continued on r	ext page

Year	Winner *-Playoff	Score	Runners Up	Score	Course	Location	Par Yardage		
2011	Erik Compton	271/-17	Richard H. Lee	273	El Bosque Golf Club	Leon, GTO, MEX	72/7,708		
Mexico Open Bicentenary									
2010	Jamie Lovemark*	276/-12	B.J. Staten	276	El Bosque Golf Club	Leon, GTO, MEX	72/7,708		
Mexico	Open Presented by Corona Light								
2009	Troy Merritt*	273/-15	Adam Bland	273	El Bosque Golf Club	MEX	72/7,808		
Mexico	Open Presented by Corona								
2008	Jarrod Lyle	267/-17	Matt Every	272	Tres Marias Golf Club	Morelia, Mex	71/7,568		



# **Preferred Health Systems Wichita Open**



Winner: Casey Wittenberg \$108,000.00 63-70-67-66 266 (-18)

Wichita, KS
June 21-24

Purse: \$600,000

**Course:** Crestview CC | 35-36-71/6,959

Round 1	Round 2	Round 3
Casey Wittenberg - 63 (-8) Jason Gore - 65 (-6) Kevin Johnson - 65 (-6) Scott Gardiner - 66 (-5) Fabian Gomez - 66 (-5) Andres Gonzales - 66 (-5) Mathias Gronberg - 66 (-5) Matt Harmon - 66 (-5) Jim Herman - 66 (-5) Justin Hicks - 66 (-5) Steve LeBrun - 66 (-5) Peter Tomasulo - 66 (-5) Charles Warren - 66 (-5)	Jim Herman - 130 (-12) Joseph Bramlett - 132 (-10) Robert Damron - 132 (-10) Scott Gardiner - 133 (-9) Brice Garnett - 133 (-9) Jason Gore - 133 (-9) Kevin Johnson - 133 (-9) Hudson Swafford - 133 (-9) Casey Wittenberg - 133 (-9)	Jim Herman - 198 (-15) <b>Casey Wittenberg - 200 (-13)</b> Jason Gore - 201 (-12)  Justin Hicks - 201 (-12)  Brice Garnett - 202 (-11)

Cut: 65 players at 4-under-par 138 from a field of 156 professionals.

**Weather:** Thursday: A storm overnight produced 1.4 inches of rain and caused a first-round delay of one hour. Temperatures in the low- 80s in the afternoon, with winds variable at 10-15 mph. Preferred lies were in effect. Friday: Sunny, with highs in the upper-80s and light, ENE winds at 5-10 mph. Saturday: Warmer temperatures, with highs in the upper-90s and S winds at 15-20 mph. Gusts reached 30 mph. Sunday: Sunny, breezy and hot, with near record-high temperatures reaching 101. SSW winds at 10-20 mph, with gusts to 25 mph.

#### **Tournament Record:**

262 - Scott Piercy (2008)

Current Course Record:

61 - Crestview CC - Gavin Coles (2006)

## **Tournament Course Record:**

61 - Emlyn Aubrey (1998) - Willowbend GC

61 - Greg Fleischer (1991) - Reflection Ridge GC

61 - Eric Hoos (1991) - Reflection Ridge GC

Casey Wittenberg became the first player since Scott Piercy in 2008 to win this event with a round in the 70s. It was the third time in tournament history a player has won in Wichita by two strokes, the largest victory margin in Wichita in four years

In the opening round of the tournament, **Justin Bolli** holed a 5-iron shot from 214 yards at the par-5 14th hole for just the second double eagle in the history of the tournament. In the final round of the 2005 event, **Chad Wilfong** made double eagle on No. 14, holing a 2-iron shot from 220 yards.

Open-qualifier  $\textbf{Chad}\ \textbf{Collins},$  a two-time Web.com Tour winner, aced the par-3

12th hole Saturday, using a 5-iron from 193 yards. It was the first hole-in-one at the tournament since 2005 and the 11th in tournament history.

The 2012 cumulative scoring average was 69.962, the lowest since 2008 (69.623). The 2011 cumulative stroke average at Crestview Country Club was 69.980.

**Clint Bowyer**, the pro-am winner at the Preferred Health Systems Wichita Open, won the Toyota/Save Mart 350 four days later on a road course in Sonoma, Calif. It was his first victory of the 2012 season on the NASCAR Sprint Cup circuit.

## **Tournament Results**

	Player			Score			Familiana
Pos	Player	Rnd1	Rnd2	Rnd3	Rnd4	Total	Earnings
1	Casey Wittenberg	63	70	67	66	266/-18	108,000.00
T2	Jim Herman	66	64	68	70	268/-16	52,800.00
T2	Justin Hicks	66	70	65	67	268/-16	52,800.00
T4	Joseph Bramlett	68	64	71	68	271/-13	23,625.00
T4	Scott Gardiner	66	67	73	65	271/-13	23,625.00
T4	Brice Garnett	67	66	69	69	271/-13	23,625.00
T4	Hudson Swafford	67	66	70	68	271/-13	23,625.00
8	Duffy Waldorf	68	69	68	67	272/-12	18,600.00
T9	Paul Haley II	68	68	69	68	273/-11	14,400.00
T9	Matt Harmon	66	68	71	68	273/-11	14,400.00

_				Score			
Pos	Player	Rnd1	Rnd2	Rnd3	Rnd4	Total	Earnings
T9	Steve LeBrun	66	70	68	69	273/-11	14,400.00
T9	Cameron Percy	67	71	70	65	273/-11	14,400.00
T9	Richard Scott	68	68	70	67	273/-11	14,400.00
T9	Charles Warren	66	69	72	66	273/-11	14,400.00
T15	Jason Allred	71	66	68	69	274/-10	9,000.00
T15	Jason Gore	65	68	68	73	274/-10	9,000.00
T15	Kevin Johnson	65	68	71	70	274/-10	9,000.00
T15	Bronson La'Cassie	67	68	72	67	274/-10	9,000.00
T15	David Lingmerth	69	69	70	66	274/-10	9,000.00
T15	Luke List	71	64	68	71	274/-10	9,000.00
T15	Tag Ridings	67	69	69	69	274/-10	9,000.00
T22	Jeff Corr	69	69	70	67	275/-9	5,485.72
T22	Michael Letzig	69	68	70	68	275/-9	5,485.72
T22	Ben Martin	68	66	73	68	275/-9	5,485.72
T22	Bryan DeCorso	68	68	70	69	275/-9	5,485.71
T22	Doug LaBelle II	69	69	69	68	275/-9	5,485.71
T22	Aron Price	68	68	69	70	275/-9	5,485.71
T22	Darron Stiles	68	67	69	71	275/-9	5,485.71
T29	Robert Damron	67	65	77	67	276/-8	3,857.15
T29	Brian Stuard	68	70	70	68	276/-8	3,857.15
T29	Bubba Dickerson	69	67	71	69	276/-8	3,857.14
T29	Andres Gonzales	66	68	71	71	276/-8	3,857.14
T29	Troy Merritt	72	64	70	70	276/-8	3,857.14
T29	Jim Renner	69	66	70	71	276/-8	3,857.14
T29	Shawn Stefani	67	70	69	70	276/-8	3,857.14
T36	Doug Barron	69	65	73	70	277/-7	3,180.00
T36	John Chin	68	69	70	70	277/-7	3,180.00
T36	Glen Day	67	67	74	69	277/-7	3,180.00
T36	James Sacheck	67	71	70	69	277/-7	3,180.00
T40	Brad Adamonis	69	68	70	71	278/-6	2,505.00
T40	Jamie Arnold	68	68	71	71	278/-6	2,505.00
T40	Aaron Goldberg	68	69	71	70	278/-6	2,505.00
T40	Lee Janzen	68	67	72	71	278/-6	2,505.00
T40	Rob Oppenheim	67	70	73	68	278/-6	2,505.00
T40	Nate Smith	69	69	71	69	278/-6	2,505.00
T40	Ron Whittaker	67	68	71	72	278/-6	2,505.00
T40	Ryan Yip	69	68	74	67	278/-6	2,505.00
T48	Steve Allan	69	68	72	70	279/-5	2,115.00
T48	Matt Davidson	68	67	72	72	279/-5	2,115.00
T48	Scott Parel	70	67	73	69	279/-5	2,115.00
T48	Andrew Svoboda	66	71	72	70	279/-5	2,115.00
T52	Jeff Brehaut	68	69	71	72	280/-4	1,995.00
T52	Chad Collins	70	67	71	72	280/-4	1,995.00
T52	David Skinns	70	65	73	72	280/-4	1,995.00
T52	Peter Tomasulo	66	70	76	68	280/-4	1,995.00
T56	D.J. Brigman	69	67	77	68	281/-3	1,890.00
T56	Derek Fathauer	67	69	73	72	281/-3	1,890.00
T56	Tim Wilkinson	68	69	75	69	281/-3	1,890.00
T59	Paul Claxton	67	71	73	71	282/-2	1,815.00
T59	Dawie van der Walt	68	69	72	73	282/-2	1,815.00
T61	Andrew Buckle	68	69	75	71	283/-1	1,740.00
T61	Steve Friesen	68	70	75	70	283/-1	1,740.00
T61	Mathias Gronberg	66	69	72	76	283/-1	1,740.00
T64	Rahil Gangiee	68	70	74	72	284/E	1,665.00
T64	Fernando Mechereffe	67	70	75	72	284/E	1,665.00
. 5-	. Sando Modridion		, 0	, 0	, _		1,000.00

The following players failed to complete the tournament: **CUT** – Steven Alker, Camilo Benedetti, Ben Briscoe, Josh Broadaway, Clark Collier, Erik Flores, Scott Gutschewski, James Hahn, Matt Hendrix, Bio Kim, Cliff Kresge, Joey McLister, Martin Piller, Andy Pope, Alistair Presnell, Lee Williams, Justin Bolli, Vince Covello, Jeff Curl, Brent Delahoussaye, Brad Elder, Julian Etulain, Philip Pettitt, Jr., Paul Stankowski, B.J. Staten, Scott Sterling, Diego Velasquez, Christopher Ward, Guy Boros, Dustin Bray, Michael Connell, Tim Fleming, Matthew Giles, Russell Henley, John Kimbell, Zack Miller, Zechariah Potter, Anthony Rodriguez, Sam Saunders, Oscar Serna, Roger Tambellini, Nicholas Thompson, Tyrone Van Aswegen, Will Wilcox, Chris Wilson, Fabian Gomez, Travis Hampshire, Tom Hoge, John Inman, Skip Kendall, Adam Long, Jin Park, Andre Stolz, Jose Toledo, Marc Turnesa, Kevin Tway, Stuart Anderson, Alex Aragon, Ryan Armour, Woody Austin, Reid Edstrom, Jeff Gove, Jeff Howard, Brenden Pappas, Omar Uresti, Aaron Watkins, Brett Wetterich, Andy Bare, Christopher DeForest, Brad Fritsch, Will MacKenzie, Wes Roach, Ryan Hietala, Peter Lonard, Jerod Turner, Travis Wadkins, Alan Wagner, Craig Bowden, Alex Coe, Jeff Cuzzort, Shannon Friday, James Nitties, Brian Rowell, Gene Sauers, Nick Flanagan, Mike Lavery, Nate Barbee, Andre Metzger, Austin Bowman, Brent Witcher, Kurt Gibson;

Year	Winner *-Playoff	Score	Runners Up	Score	Course	Location	Par Yardage
Prefer	red Health Systems Wichita Open						
2012	Casey Wittenberg	266/-18	Jim Herman Justin Hicks	268	Crestview CC	Wichita, KS	71/6,959
2011	Mathew Goggin	266/-18	Kyle Thompson	267	Crestview CC	Wichita, KS	71/6,959
2010	Jhonattan Vegas	264/-20	Roberto Castro	265	Crestview CC	Wichita, KS	71/6,932
2009	09 Chris Tidland 268/-16 Chad Collins Dave Schultz			269	Crestview CC	Wichita, KS	71/6,932
2008	Scott Piercy	262/-22	Hunter Haas Spencer Levin Daniel Summerhays	264	Crestview CC	Wichita, KS	71/6,886
2007	Brad Elder	265/-19	Fabian Gomez	269	Crestview CC	Wichita, KS	71/6,886
2006	Kevin Johnson	266/-18	Matt Kuchar	267	Crestview CC	Wichita, KS	71/6,886
Prefer	red Health Systems Wichita Open	Presented by	Cox Comm				
2005	Joe Daley*	268/-16	Shane Bertsch	268	Crestview CC	Wichita, KS	71/6,886
Prefer	red Health Systems Wichita Open						
2004	Bradley Hughes*	270/-14	Erik Compton Hunter Haas Scott Harrington	270	Crestview CC	Wichita, KS	71/6,886
2003	Jeff Klauk	265/-19	Mike Brisky Mark Hensby	266	Crestview Country Club	Wichita, KS	71/6,886
2002	Tyler Williamson	272/- 8	Keoke Cotner Jeff Klauk	273	Crestview Country Club	Wichita, KS	70/6,864
BUY.C	OM Wichita Open						
2001	Jason Dufner	266/-22	David Gossett Jeff Gove Todd Rose	269	Crestview Country Club	Wichita, KS	72/6,913
2000	Ben Crane	263/-25	Kelly Grunewald Vance Veazey	266	Willowbend GC	Wichita, KS	72/7,000
NIKE \	Wichita Open		•				
1999	Brad Elder	268/-20	Mark Wurtz	270	Willowbend GC	Wichita, KS	72/7,000
1998	Emlyn Aubrey	265/-23	Carl Paulson Anthony Rodriguez	266	Willowbend GC	Wichita, KS	72/7,000
1997	Ben Bates*	269/-19	Jeff Brehaut Carl Paulson Chris Smith	269	Willowbend GC	Wichita, KS	72/7,000
1996	Rick Cramer	269/-19	J.P. Hayes Jimmy Johnston Craig Kanada	270	Reflection Ridge GC	Wichita, KS	72/6,759
1995	David Toms*	269/-19	E.J. Pfister	269	Reflection Ridge GC	Wichita, KS	72/6,730
1994	Dennis Postlewait	271/-17	Clark Burroughs	272	Reflection Ridge GC	Wichita, KS	72/6,730
1993	David Duval	271/-17	Jeff Lee John Morse	272	Reflection Ridge GC	Wichita, KS	72/6,105
	ogan Wichita Charity Classic						
1992	Jeff Woodland	204/-12	Bob May	204	Reflection Ridge GC	Wichita, KS	72/6,730
1991	Eric Hoos	199/-17	Tom Garner Pete Jordan	200	Reflection Ridge GC	Wichita, KS	72/6,730
	ogan Reflection Ridge						
1990	Tom Lehman	202/-14	Greg Whisman	203	Reflection Ridge GC	Wichita, KS	72/6,730



# **United Leasing Championship at Victoria National Golf Club**



Winner: Peter Tomasulo \$99,000.00 70-72-65-70 277 (-11)

Newburgh, IN
June 28-July 01

Purse: \$550,000

Course: Victoria National Golf Club | 36-36–72/7,239

Round 1	Round 2	Round 3
Omar Uresti - 65 (-7)	Alistair Presnell - 136 (-8)	Alistair Presnell - 205 (-11)
Lee Janzen - 67 (-5)	Lee Janzen - 137 (-7)	Will MacKenzie - 207 (-9)
David Lingmerth - 67 (-5)	David Lingmerth - 137 (-7)	Martin Piller - 207 (-9)
Martin Piller - 67 (-5)	Brian Stuard - 137 (-7)	Chris Riley - 207 (-9)
Alistair Presnell - 68 (-4)	Derek Fathauer - 138 (-6)	Richard Scott - 207 (-9)
Tag Ridings - 68 (-4)	Martin Piller - 138 (-6)	Brian Stuard - 207 (-9)
Peter Tomasulo - 70 (-2)	Chris Riley - 138 (-6)	Nicholas Thompson - 207 (-9)
	Peter Tomasulo - 142 (-2)	Peter Tomasulo - 207 (-9)

Cut: 62 players at 1-under-par 143 from a field of 154 professionals and two amateurs.

**Weather:** Thursday: Sunny and hot. Winds WSW at 5-10 mph in the morning, increasing to 10-15 mph in the afternoon. High of 107. Friday: Sunny and hot. Winds WNW at 7-14 mph. High of 107. Saturday: Sunny and hot. Winds light and variable in the morning, becoming WNW at 10-15 mph in the afternoon. High of 105. Sunday: Mostly sunny and hot. Winds SSW at 4-8 mph. High of 103. Late-afternoon thunderstorms suspended the playoff after three holes. Play suspended from 3:55 to 4:18 p.m.

#### **Tournament Record:**

277 - David Lingmerth (2012), Peter Tomasulo (2012)

#### **Current Course Record:**

65 - Victoria National Golf Club - Benoit Beisser (2012), Richard Scott (2012), Nicholas Thompson (2012), Peter Tomasulo (2012), Omar Uresti (2012), Lee Williams (2012)

**The United Leasing Championship** was the first tournament contested under the newly announced umbrella sponsorship of Web.com. Web.com replaced Nationwide as umbrella sponsor on Tuesday of tournament week.

**Peter Tomasulo** two-putted for par on the fourth playoff hole to beat **David Lingmerth** for his third career win. Tomasulo was making only his third start of the year after battling a litany of injuries, a broken bone in his foot, stress fractures in his ribs and two surgeries earlier in the year.

**Peter Tomasulo** shot a 2-under 70 in the final round at Victoria National Golf Club and finished at 11-under par 277. The former University of California star held a one-shot lead but bogeyed the 72nd hole after hitting his tee shot into the water that guards the right side of the fairway.

Threatening conditions in the area halted the playoff after three holes. The storm  $% \left\{ 1\right\} =\left\{ 1\right\}$ 

skirted the golf course, and play resumed after a 25-minute delay.

Thursday's opening round temperature of 107 set a record for the hottest June day in Evansville history. That record was matched in Friday's second round.

Temperatures topped the 100-degree mark each of the four days of the tournament. The last time Evansville had four consecutive days above 100 was in August of 1983.

Omar Uresti's two-stroke lead after the first round marked only the second time in his career that he has held the outright lead after the opening 18. The only other time Uresti was in sole possession of the first-round lead came at the 1993 Miami Valley Open.

**Daniel Chopra**, playing in the first group off the 10th tee, recorded the first birdie in tournament history when he birdied his opening hole Thursday morning.

### **Tournament Results**

	Di.			Score			
Pos	Player	Rnd1	Rnd2	Rnd3	Rnd4	Total	Earnings
1	Peter Tomasulo	70	72	65	70	277/-11	99,000.00
2	David Lingmerth	67	70	72	68	277/-11	59,400.00
3	Richard Scott	70	72	65	71	278/-10	37,400.00
T4	Derek Fathauer	70	68	70	71	279/-9	20,735.00
T4	Scott Gardiner	73	69	71	66	279/-9	20,735.00
T4	Morgan Hoffmann	71	68	69	71	279/-9	20,735.00
T4	Chris Riley	72	66	69	72	279/-9	20,735.00
T4	Aaron Watkins	74	69	67	69	279/-9	20,735.00
T9	Justin Hicks	71	69	70	70	280/-8	15,400.00
T9	Nicholas Thompson	70	72	65	73	280/-8	15,400.00
T11	Scott Parel	71	71	67	72	281/-7	11,660.00
T11	Cameron Percy	72	69	68	72	281/-7	11,660.00
T11	Tag Ridings	68	72	68	73	281/-7	11,660.00
T11	Brian Stuard	70	67	70	74	281/-7	11,660.00
T11	Roger Tambellini	71	68	71	71	281/-7	11,660.00
T16	Glen Day	71	71	68	72	282/-6	8,250.00

Pos	Player	Rnd1	Rnd2	Score Rnd3	Rnd4	Total	Earnings
T16	Scott Gutschewski	72	70	67	73	282/-6	8,250.00
T16	Bio Kim	71	69	71	71	282/-6	8,250.00
T16	Will MacKenzie	69	70	68	75	282/-6	8,250.00
T16	Aron Price	72	71	70	69	282/-6	8,250.00
T21	Aaron Goldberg	70	72	68	73	283/-5	5,720.00
T21	Jamie Lovemark	75	67	73	68	283/-5	5,720.00
T21	Martin Piller	67	71	69	76	283/-5	5,720.00
T21	Alistair Presnell	68	68	69	78	283/-5	5,720.00
T21	Charles Warren	69	72	75	67	283/-5	5,720.00
T26	Andres Gonzales	72	67	71	74	284/-4	4,180.00
T26	Lee Janzen	67	70	73	74	284/-4	4,180.00
T26	Skip Kendall	77	66	71	70	284/-4	4,180.00
T26	Omar Uresti	65	75	77	67	284/-4	4,180.00
T26	Tim Wilkinson	71	71	69	73	284/-4	4,180.00
T31	Justin Bolli	70	69	71	75	285/-3	3,465.00
T31	Jeff Curl	72	71	70	72	285/-3	3,465.00
T31	Luke List	70	73	71	71	285/-3	3,465.00
T31	Duffy Waldorf	73	68	68	76	285/-3	3,465.00
T35	Brad Adamonis	71	70	70	75	286/-2	2,970.00
T35	Andy Bare	74	69	75	68	286/-2	2,970.00
T35	Jason Gore	73	70	75	68	286/-2	2,970.00
T35	Troy Merritt	71	72	75	68	286/-2	2,970.00
T35	Robert Streb	70	72	70	74	286/-2	2,970.00
T40	Steve Allan	71	70	74	72	287/-1	2,475.00
T40	Darron Stiles	73	69	69	76	287/-1	2,475.00
T40	Ron Whittaker	76	67	71	73	287/-1	2,475.00
T40	Lee Williams	75	65	72	75	287/-1	2,475.00
T44	Benoit Beisser	76	65	71	76	288/E	2,172.50
T44	Tyrone Van Aswegen	70	70	76	72	288/E	2,172.50
T46	Woody Austin	72	70	75	72	289/1	2,035.00
T46	Michael Connell	70	69	77	73	289/1	2,035.00
T46	Gene Sauers	72	71	73	73	289/1	2,035.00
T49	Paul Claxton	75	68	74	73	290/2	1,938.75
T49	Nate Smith	75	68	73	74	290/2	1,938.75
T51	Jim Herman	72	69	77	73	291/3	1,870.00
T51	Ben Martin	73	68	76	74	291/3	1,870.00
T51	Ted Potter, Jr.	74	69	76	72	291/3	1,870.00
T54	Craig Bowden	73	69	78	72	292/4	1,787.50
T54	Philip Pettitt, Jr.	75	68	76	73	292/4	1,787.50
T54	Scott Sterling	71	70	76	75	292/4	1,787.50
57	Mathias Gronberg	72	69	75	77	293/5	1,732.50
T58	Troy Kelly	69	71	75	79	294/6	1,691.25
T58	Diego Velasquez	70	73	79	72	294/6	1,691.25
60	Kevin Johnson	70	70	77	79	296/8	1,650.00
61	Bryan DeCorso	72	70	71	86	299/11	1,622.50

The following players failed to complete the tournament: **CUT** – D.J. Brigman, Erik Flores, Robert Gamez, Brice Garnett, Adam Hadwin, Joseph Juszczyk, Kevin Kring, Rob Oppenheim, B.J. Staten, Andre Stolz, Stuart Anderson, Robert Damron, Rahil Gangjee, Rhein Gibson, Cliff Kresge, Bronson La'Cassie, Doug LaBelle II, Oscar Serna, Paul Stankowski, Casey Wittenberg, Alex Coe, Jeff Corr, Bubba Dickerson, Nick Flanagan, Greg O'Mahony, Alex Prugh, Brett Wetterich, Joseph Bramlett, Fabian Gomez, Travis Hampshire, Mike Lavery, Michael Letzig, Andy Pope, James Sacheck, Andrew Svoboda, Jason Allred, Camilo Benedetti, Daniel Chopra, Brad Fritsch, Jeff Gove, John Kimbell, Peter Lonard, Patrick Sheehan, Hudson Swafford, Christopher DeForest, Steve Friesen, James Hahn, Scott Langley, Shawn Stefani, Marc Turnesa, Steven Bowditch, Scott Brown, Jeff Cuzzort, Kent Jones, Ryan Linton, Adam Mitchell, Michael Putnam, Wes Roach, Brent Delahoussaye, Brad Elder, Andrew Johnson, Patrick Newcomb, John DalCorobbo, Matt Hendrix, Rick Cochran, Reid Edstrom, Matt Harmon, Fernando Mechereffe, David E Mills, David von Hoffmann, Sam Saunders, Ryan Armour, Drew Weaver, Tom Hoge, James Nitties, Britt Pavelonis, John Inman, Jin Park, Josh Broadaway, Andrew Buckle, David Carich, Jack Fields, Chris Clemens; **W/D** – Will Wilcox, Jim Renner, Brian Smock, Jerod Turner, Fran Quinn, Brenden Pappas, Russell Henley, Alex Aragon, Zack Miller, John Chin, Billy Horschel; **DQ** – Ben Briscoe;

Year	Winner *-Playoff	Score	Runners Up	Score	Course	Location	Par Yardage					
United	United Leasing Championship at Victoria National Golf Club											
2012	Peter Tomasulo*	277/-11	David Lingmerth	277	Victoria National Golf Club	Newburgh, IN	72/7,239					



# **Utah Championship Presented by Utah Sports Commission**



Winner: Doug LaBelle II \$99,000.00 64-68-69-68 269 (-15)

Sandy, UT
July 12-15

Purse: \$550,000

Course: Willow Creek CC | 35-36-71/6,952

Round 1 Round 2 Round 3 Michael Putnam - 196 (-17) Brad Fritsch - 64 (-7) Morgan Hoffmann - 131 (-11) Morgan Hoffmann - 64 (-7) Andres Gonzales - 132 (-10) Robert Streb - 200 (-13) Doug LaBelle II - 64 (-7) Doug LaBelle II - 132 (-10) Andres Gonzales - 201 (-12) Jason Allred - 65 (-6) Tyrone Van Aswegen - 132 (-10) Doug LaBelle II - 201 (-12) Camilo Benedetti - 66 (-5) Trevor Murphy - 133 (-9) Tyrone Van Aswegen - 202 (-11) Christopher DeForest - 66 (-5) Michael Putnam - 133 (-9) Andres Gonzales - 66 (-5) Peter Lonard - 66 (-5) James Love - 66 (-5) Rob Oppenheim - 66 (-5) Tim Wilkinson - 66 (-5)

Cut: 72 players at 3-under-par 139 from a field of 156 professionals.

**Weather:** Thursday: Mostly sunny, with the high reaching 102. Winds NW at 7-12 mph. Friday: Partly cloudy, with the high reaching 92. Morning winds SE from 7-12 mph shifting to NW at 15-20, with gusts to 35 mph late in the afternoon. Saturday: Officials suspended play for 1:03 because of a danger weather situation beginning at 2:03 p.m. Mostly cloudy. Winds SE at 12-20 mph. High of 82. Sunday: Partly cloudy. Wind variable at 7-15 mph. High of 84.

## **Tournament Record:**

262 - J.J. Killeen (2011), Brendon Todd (2008)

**Current Course Record:** 

62 - Willow Creek CC - Trevor Murphy (2012), Tyrone Van Aswegen (2012), Jeff Gove (2011), J.J. Killeen (2011), Jeff Gove (2009)

**Doug LaBelle II** sealed a one-shot victory when he made a 5-foot, downhill putt for par on the 18th hole in the final round. Four players finished runner-up: **Scott Gutschewski**, **James Hahn**, **Michael Putnam** and **Sam Saunders**.

**Michael Putnam** was not able to convert his third-round lead into a victory. Nine of the 14 third-round leaders have gone on to win the Utah Championship, including **J.J. Killeen** in 2011. The last player before Putnam to hold the third-round lead and not win was **Bradley Iles**, who, ironically, led Putnam by one shot going into the final round in 2010 and went on to tie for second, three strokes behind Putnam.

Winner **Doug LaBelle II** improved from 92nd to 14th on the money list following his win. **James Hahn** moved from ninth on the money list to fifth with his \$36.300 payday.

For a second consecutive year, there were no holes-in-one at a tournament that

has seen more aces (23) than any other in Web.com Tour history.

**Doug LaBelle**'s five-stroke, come-from-behind victory was the largest in tournament history, bettering **Craig Kanada**'s three-stroke comeback win in 2006.

**Doug LaBelle**'s 15-under winning score was the highest since Garrett Willis won the 2005 Utah Championship at 13-under. Four of the previous five tournaments had seen the winner getting to at least 20-under, with 22-under winning in 2011 (**J.J. Killeen**) and in 2008 (**Brendon Todd**).

There has never been a playoff in the 14-year history of the Utah Championship.

Sam Saunders, a Web.com Tour rookie, tied for second, matching his grandfather's performance 10 miles from Willow Creek Country Club 56 years ago. At the 1958 Utah Open, then a PGA TOUR event, Arnold Palmer tied for second at Salt Lake Country Club, a stroke back of winner Dow Finsterwald.

# **Tournament Results**

Doo	Player			Score			Faminas	
Pos		Rnd1	Rnd2	Rnd3	Rnd4	Total	Earnings	
1	Doug LaBelle II	64	68	69	68	269/-15	99,000.00	
T2	Scott Gutschewski	67	67	69	67	270/-14	36,300.00	
T2	James Hahn	68	66	71	65	270/-14	36,300.00	
T2	Michael Putnam	67	66	63	74	270/-14	36,300.00	
T2	Sam Saunders	70	68	65	67	270/-14	36,300.00	
6	Craig Bowden	70	66	68	67	271/-13	19,800.00	

Pos	Player			Score			Earnings
		Rnd1	Rnd2	Rnd3	Rnd4	Total	
T7	Andy Pope	68	69	68	67	272/-12	17,737.50
T7	Ron Whittaker	67	69	71	65	272/-12	17,737.50
T9	Brian Anderson	68	68	69	68	273/-11	11,550.00
T9 T9	Camilo Benedetti Andres Gonzales	66 66	69 66	68 69	70 72	273/-11 273/-11	11,550.00 11,550.00
T9	Russell Henley	69	70	67	72 67	273/-11	11,550.00
T9	Morgan Hoffmann	64	67	72	70	273/-11	11,550.00
T9	James Love	66	68	69	70	273/-11	11,550.00
T9	Richard Scott	70	69	68	66	273/-11	11,550.00
T9	Brian Stuard	69	65	69	70	273/-11	11,550.00
T9	Nicholas Thompson	70	69	65	69	273/-11	11,550.00
T9	Lee Williams	68	66	71	68	273/-11	11,550.00
T19	Josh Broadaway	70	68	67	69	274/-10	7,150.00
T19	Jin Park	68	67	72	67	274/-10	7,150.00
T19	Aaron Watkins	67	68	69	70	274/-10	7,150.00
T22	Brad Fritsch	64	70	73	68	275/-9	5,028.58
T22	Matt Davidson	68	71	69	67	275/-9	5,028.57
T22	Trevor Murphy	71	62	70	72	275/-9	5,028.57
T22	Robert Streb	67	68	65	75	275/-9	5,028.57
T22	Peter Tomasulo	69	70	67	69	275/-9	5,028.57
T22	Tyrone Van Aswegen	70	62	70 70	73	275/-9	5,028.57
T22 T29	Matt Weibring	70 68	67 71	72 68	66 69	275/-9 276/-8	5,028.57 3,712.50
T29	Rahil Gangjee Rob Oppenheim	66	69	71	70	276/-8	3,712.50
T29	Jim Renner	68	67	68	73	276/-8	3,712.50
T29	Tim Wilkinson	66	71	68	73 71	276/-8	3,712.50
T33	Jason Allred	65	71	72	69	277/-7	3,300.00
T33	Adam Long	68	67	72	70	277/-7	3,300.00
T33	Roger Tambellini	71	67	70	69	277/-7	3,300.00
T36	Justin Bolli	70	68	71	69	278/-6	2,805.00
T36	Glen Day	69	70	68	71	278/-6	2,805.00
T36	Tom Hoge	68	70	67	73	278/-6	2,805.00
T36	Skip Kendall	70	69	67	72	278/-6	2,805.00
T36	Peter Lonard	66	72	71	69	278/-6	2,805.00
T36	Fernando Mechereffe	71	68	71	68	278/-6	2,805.00
T42	Brad Adamonis	69	68	71	71	279/-5	2,268.75
T42	Erik Flores	72	65	71	71	279/-5	2,268.75
T42	Bob May	68	70	69	72	279/-5 279/-5	2,268.75
T42 T46	B.J. Staten Matt Hendrix	70 70	69 69	71 68	69 73	279/-5 280/-4	2,268.75 1,949.07
T46	Scott Parel	70 71	68	68	73 73	280/-4	1,949.07
T46	Guy Boros	71	67	75	67	280/-4	1,949.06
T46	John Chin	69	68	71	72	280/-4	1,949.06
T46	Jeff Corr	71	67	70	72	280/-4	1,949.06
T46	John Kimbell	71	68	74	67	280/-4	1,949.06
T46	James Nitties	67	68	73	72	280/-4	1,949.06
T46	Aron Price	71	68	74	67	280/-4	1,949.06
T54	Robert Damron	68	71	69	73	281/-3	1,773.75
T54	Jim Herman	69	68	72	72	281/-3	1,773.75
T54	Michael Letzig	68	66	76	71	281/-3	1,773.75
T54	Andrew Svoboda	74	65	72	70	281/-3	1,773.75
T58	Paul Claxton	68	70	74	70	282/-2	1,663.75
T58	Paul Haley II	68	70	67	77	282/-2	1,663.75
T58	Charles Warren	67	69	71	75	282/-2	1,663.75
T58	Casey Wittenberg	71	68	71	72	282/-2	1,663.75
T62	D.J. Brigman	69	70	75	69	283/-1	1,540.00
T62	Ben Briscoe	72 71	66 68	71	74 72	283/-1	1,540.00
T62	Alex Coe	71 71	68 68	71 71	73 72	283/-1	1,540.00
T62 T62	Bob Heintz	71 67	68 69	71 72	73 75	283/-1 283/-1	1,540.00
T67	David Vanegas Derek Fathauer	73	66	72 69	75 76	284/E	1,540.00 1,430.00
T67	Len Mattiace	73 69	69	72	76 74	284/E	1,430.00
T67	Darron Stiles	69	69	75	71	284/E	1,430.00
70	Andy Winings	68	70	73 72	75	285/1	1,375.00
71	Troy Merritt	69	70	72	76	287/3	1,347.50
					-		


The following players failed to complete the tournament: **CUT** – Andy Bare, Doug Barron, Andrew Buckle, Chad Collins, Christopher DeForest, Drew Kittleson, Luke List, Jamie Marshall, Ben Martin, Martin Piller, James Sacheck, Shawn Stefani, Omar Uresti, Dawie van der Walt, Travis Wadkins, Chris Wilson, Ryan Yip, Steve Allan, Jake Amos, Alex Aragon, Bubba Dickerson, Scott Gardiner, Cliff Kresge, Bronson La'Cassie, Brian Prouty, Nate Smith, Joseph Bramlett, Ryan Carter, Jeff Curl, Jeff Cuzzort, Bryan DeCorso, Reid Edstrom, Tom Glissmeyer, Kevin Johnson, Bio Kim, David Lingmerth, Alex Prugh, Wes Roach, Jason Schultz, Brent Witcher, Ryan Armour, Nick Flanagan, Travis Hampshire, Craig Hocknull, Cameron Percy, Fran Quinn, Tag Ridings, Anthony Rodriguez, Michael Sim, Hudson

Swafford, Will Dodson, Matthew Giles, Ryan Hietala, John Inman, Parker McLachlin, Paul Stankowski, Brent Delahoussaye, Aaron Goldberg, Gene Sauers, Scott Sterling, Jose Toledo, Diego Velasquez, Johnny DelPrete, Steve Friesen, Brice Garnett, Adam Hadwin, Jim Knous, Nick Mason, Oscar Serna, Jerod Turner, Travis Woolf, Chris Baryla, Jeff Gove, Philip Pettitt, Jr., Brian Vranesh, Dustin Volk, Mark D Johnson, Daniel Licursi, Brian Smock, Zack Byrd, Corbin Mills, Stuart Anderson; W/D – Brenden Pappas; DQ – Shawn Edwards;

Year	Winner *-Playoff	Score	Runners Up	Score	Course	Location	Par Yardage
Utah C	Championship Presented by Utah S	ports Comm	nission				
2012	Doug LaBelle II	269/-15	Scott Gutschewski James Hahn Michael Putnam Sam Saunders	270	Willow Creek CC	Sandy, UT	71/6,952
2011	J.J. Killeen	262/-22	Jeff Gove	266	Willow Creek CC	Sandy, UT	71/6,953
2010	Michael Putnam	266/-18	Bradley Iles Jhonattan Vegas	269	Willow Creek CC	Sandy, UT	71/6,953
2009	Josh Teater	264/-20	Tyler Aldridge	268	Willow Creek CC	Sandy, UT	71/6,953
	Championship Presented by Zions						
2008	Brendon Todd	262/-22	Ryan Hietala Jeff Klauk	268	Willow Creek CC	Sandy, UT	71/6,953
			Won Joon Lee Marc Leishman Brian Smock Kyle Thompson				
Utah E	EnergySolutions Championship		,				
2007	Franklin Langham	264/-20	Richard Johnson	266	Willow Creek CC	Sandy, UT	71/6,953
	Energy Solutions Championship						
2006	Craig Kanada	272/-16	Gavin Coles Ken Duke Bryce Molder	273	Willow Creek CC	Sandy, UT	72/7,101
Enviro	care Utah Classic		Michael Putnam				
2005	Garrett Willis	275/-13	Kris Cox Mathew Goggin	276	Willow Creek CC	Sandy, UT	72/7,096
2004	Brett Wetterich	272/-16	Brian Henninger Ryuji Imada Franklin Langham	273	Willow Creek CC	Sandy, UT	72/7,104
2003 Utah 0	Zach Johnson Classic	267/-21	Bobby Gage	268	Willow Creek Country Club	Sandy, UT	72/7,104
2002	Arron Oberholser	202/-14	Doug Barron Brian Claar	204	Willow Creek Country Club	Sandy, UT	72/7,104
BUY.C	OM Utah Classic						
2001	David Sutherland	272/-16	Danny Briggs	273	Willow Creek Country Club	Sandy, UT	72/7,104
2000	Andy Morse Utah Classic	269/-19	John Riegger	271	Willow Creek Country Club	Sandy, UT	72/7,104
1999	Carl Paulson	266/-22	Craig Bowden Marco Gortana	272	Willow Creek Country Club	Sandy, UT	72/7,104
1996	Michael Christie	196/-20	R.W. Eaks	200	Riverside CC	Provo, UT	72/7,001
1995	Glen Hnatiuk*	203/-13	Franklin Langham Harry Rudolph	203	Riverside CC	Provo, UT	72/6,950
1994	Chris Perry	205/-11	David Duval	206	Riverside CC	Provo, UT	72/6,950
1993	Sean Murphy	204/-12	Curt Byrum Jim Carter Tommy Moore	204	Riverside CC	Provo, UT	72/6,950
Ben H	ogan Utah Classic		•				
1992	Jeff Woodland	202/-14	David Jackson Brian Kamm	205	Riverside CC	Provo, UT	72/6,950
1991	Ted Tryba	202/-14	Webb Heintzelman	203	Riverside CC	Provo, UT	72/6,950
1990	John Daly	203/-13	R.W. Eaks	204	Riverside CC	Provo, UT	72/6,950



# Nationwide Children's Hospital Invitational



Winner: Ben Kohles \$144,000.00 66-69-67-70 272 (-12)

Columbus, OH Purse: \$800,000 July 26-29

Course: The OSU Golf Club - Scarlet | 36-35-71/7,455

Round 1	Round 2	Round 3
Trevor Murphy - 63 (-8)	Trevor Murphy - 131 (-11)	Ben Kohles - 202 (-11)
Ben Kohles - 66 (-5)	Joseph Bramlett - 135 (-7)	Cliff Kresge - 204 (-9)
James Sacheck - 66 (-5)	Ben Kohles - 135 (-7)	Trevor Murphy - 204 (-9)
Robert Streb - 66 (-5)	Nicholas Thompson - 135 (-7)	Aaron Watkins - 204 (-9)
Steve Allan - 67 (-4)	Casey Wittenberg - 135 (-7)	Camilo Benedetti - 205 (-8)
Aron Price - 67 (-4)		Joseph Bramlett - 205 (-8)
Michael Putnam - 67 (-4)		Casey Wittenberg - 205 (-8)

Cut: 62 players at 1-under-par 141 from a field of 138 professionals and six amateurs.

Weather: Thursday: Partly cloudy through mid-afternoon then mostly cloudy, with showers and storms. Heavy rainfall and gusty winds after 4 p.m. Rainfall of 1.5 inches in 45 minutes. Play suspended at 3:36 p.m., and called for the day at 5:45 p.m. Winds SW at 10-20 mph, with gusts in excess of 40 mph during the storm. High of 98. Heat index reached 101. Friday: Partly cloudy, with scattered showers and storms. Winds W at 5-10 mph and gusts to 15 mph. High of 90. Saturday: Partly cloudy and cooler. Winds NW at 5-15 mph, with afternoon gusts to 20 mph. High of 82. Sunday: Mostly sunny. Winds NNE at 5-10 mph. High of 86.

## **Tournament Record:**

270 - Harris English (2011) **Current Course Record:** 

63 - The OSU Golf Club - Scarlet - James Sacheck (2011), Jonathan Kaye (2010), Trevor Murphy (2012)

Ben Kohles rolled in a 22-foot birdie putt on the first playoff hole to defeat Luke Guthrie and win in his first professional start. Kohles led after 54 holes and needed birdies on two of his final three holes to finish at 12-under 272 and force a playoff with Guthrie, who had rolled in a similar putt for birdie at the end of regulation play.

Ben Kohles became the first player to win a Web.com Tour event in his first professional start. Kohles turned professional in Columbus when he registered for the tournament Tuesday morning.

Ben Kohles became the third collegian or former collegian to win the tournament in six years. Daniel Summerhays had just completed his junior year at BYU when he won the inaugural event in 2007 while playing as an amateur. Harris English had just graduated from the University of Georgia when he won in 2011, also as an amateur.

Ben Kohles became the 13th player in Tour history to win his first Tour start. The

last to do it was Miguel Carballo at the 2007 Movistar Panama Championship.

Playoff participants Ben Kohles (Virginia) and Luke Guthrie (Illinois) were both second-team All-America selections and were not part of the original invitation list. They both got in when first-team choices withdrew prior to the start of the tournament. They were the last two players to get into the final field.

Five of the collegiate invitees made the 36-hole cut: Blayne Barber (Auburn), Luke Guthrie (Illinois), Ben Kohles (Virginia), Jordan Speith (Texas) and Cory Whitsett (Alabama).

The 36-hole cut came a 1-under par, marking the first time in the six years of the event that the cut has been under-par.

Trevor Murphy's first-day 63 matched the course record set by Jonathan Kaye in the opening round in 2011 and later matched by James Sacheck in the third

## **Tournament Results**

Pos	Player			Score			Earnings
. 03	i iuyoi	Rnd1	Rnd2	Rnd3	Rnd4	Total	Earnings
1	Ben Kohles	66	69	67	70	272/-12	144,000.00
2	Luke Guthrie	72	65	69	66	272/-12	86,400.00
T3	Cliff Kresge	69	71	64	69	273/-11	46,400.00
T3	Casey Wittenberg	68	67	70	68	273/-11	46,400.00
5	Kevin Foley	69	70	69	66	274/-10	32,000.00
6	Aaron Watkins	72	67	65	71	275/-9	28,800.00
T7	Joseph Bramlett	69	66	70	71	276/-8	23,280.00
T7	Trevor Murphy	63	68	73	72	276/-8	23,280.00
T7	James Sacheck	66	70	70	70	276/-8	23,280.00
T7	Nicholas Thompson	69	66	71	70	276/-8	23,280.00
T7	Lee Williams	71	69	66	70	276/-8	23,280.00
T12	Camilo Benedetti	68	68	69	72	277/-7	17,600.00
T12	Cameron Percy	69	70	70	68	277/-7	17,600.00
T14	Scott Gutschewski	72	68	69	69	278/-6	13,200.00
T14	Doug LaBelle II	68	70	70	70	278/-6	13,200.00
T14	David Lingmerth	71	68	68	71	278/-6	13,200.00
T14	Fernando Mechereffe	68	68	73	69	278/-6	13,200.00

				Score			
Pos	Player	Rnd1	Rnd2	Rnd3	Rnd4	Total	Earnings
T14	Alex Prugh	68	69	71	70	278/-6	13,200.00
T14	David Skinns	70	71	67	70	278/-6	13,200.00
T20	Brice Garnett	72	67	71	69	279/-5	10,000.00
T20	John Kimbell	73	68	67	71	279/-5	10,000.00
T22	John Chin	70	69	71	70	280/-4	6,933.34
T22	Luke List	68	69	72	71	280/-4	6,933.34
T22	Robert Streb	66	72	71	71	280/-4	6,933.34
T22	Steve Allan	67	69	71	73	280/-4	6,933.33
T22	Paul Claxton	72	69	72	67	280/-4	6,933.33
T22	Andres Gonzales	71	68	72	69	280/-4	6,933.33
T22	Philip Pettitt, Jr.	70	68	71	71	280/-4	6,933.33
T22	Michael Sim	70	66	70	74	280/-4	6,933.33
T22	Shawn Stefani	69	71	71	69	280/-4	6,933.33
T31	Jason Allred	70	71	68	72	281/-3	5,200.00
T31	Sam Saunders	68	71	73	69	281/-3	5,200.00
T33	Blayne Barber	69	71	71	71	282/-2	4,560.00
T33	Glen Day	71	67	72	72	282/-2	4,560.00
T33	Fabian Gomez	69	71	68	74	282/-2	4,560.00
T33	Travis Hampshire	71	70	69	72	282/-2	4,560.00
T33	Michael Putnam	67	69	75	71	282/-2	4,560.00
T33	Dawie van der Walt	71	70	70	71	282/-2	4,560.00
T39	Len Mattiace	71	69	71	72	283/-1	3,920.00
T39	Paul Stankowski	69	71	75	68	283/-1	3,920.00
T41	D.J. Brigman	69	70	70	75	284/E	3,520.00
T41	Jeff Curl	70	68	73	73	284/E	3,520.00
T41	Kent Jones	71	67	72	74	284/E	3,520.00
T44	Tom Hoge	70	68	72	75	285/1	2,977.15
T44	Aron Price	67	69	73	76	285/1	2,977.15
T44	Andrew Buckle	72	69	71	73	285/1	2,977.14
T44	Matt Davidson	70	71	69	75	285/1	2,977.14
T44	Matt Hendrix	70	71	71	73	285/1	2,977.14
T44	Scott Parel	71	69	73	72	285/1	2,977.14
T44	Nate Smith	71	70	70	74	285/1	2,977.14
T44	Jordan Spieth - a	71	67	70	77	285/1	•
T44	Cory Whitsett - a	70	70	70	75	285/1	
T53	Jason Gore	70	71	75	70	286/2	2,720.00
T53	Russell Henley	71	70	71	74	286/2	2,720.00
T53	David May	69	69	72	76	286/2	2,720.00
T56	Bubba Dickerson	68	73	71	75	287/3	2,620.00
T56	Matt Weibring	72	68	73	74	287/3	2,620.00
58	Skip Kendall	71	69	74	75	289/5	2,560.00
59	Jerod Turner	68	72	75	75	290/6	2,520.00
60	Steve Friesen	71	68	75	77	291/7	2,480.00
61	Kevin Johnson	75	66	74	77	292/8	2,440.00
62	Michael Connell	73	68	78	74	293/9	2,400.00

The following players failed to complete the tournament: **CUT** – Steven Alker, Andy Bare, Josh Broadaway, Bryan DeCorso, Rahil Gangjee, Aaron Goldberg, Paul Haley II, Jim Herman, Bio Kim, Bronson La'Cassie, Steve LeBrun, Michael Letzig, Adam Long, Martin Piller, Richard Scott, B.J. Staten, Brian Stuard, Hudson Swafford, Tyrone Van Aswegen, Travis Wadkins, Duffy Waldorf, Brad Adamonis, Woody Austin, Justin Bolli, Jeff Corr, Brent Delahoussaye, Derek Fathauer, Erik Flores, Jeff Gove, Justin Hicks, Lee Janzen, Rob Oppenheim, Andy Pope, Jim Renner, Tag Ridings, Oscar Serna, Brett Wetterich, Tim Wilkinson, Chris Williams, Andrew Yun, Reid Edstrom, Brad Elder, Julian Etulain, Scott Gardiner, James Hahn, Stephan Jaeger, Peter Lonard, Wes Roach, Darron Stiles, Andrew Svoboda, Omar Uresti, Ron Whittaker, Robert Damron, Ben Martin, Troy Merritt, Justin Thomas, Peter Tomasulo, Charles Warren, Christopher DeForest, Will MacKenzie, Alistair Presnell, Roger Tambellini, Dustin Bray, Alex Coe, Kelly Kraft, James Nitties, Jin Park, Benjamin Alvarado, Alex Aragon, Craig Bowden, James Love, Daniel Miernicki, Morgan Hoffmann, Nate McCoy, Brenden Pappas, Patrick Rodgers, Brian Anderson, Ryan Armour, Nick Flanagan, Brandon Ellis, Matt Harmon, Ben Briscoe;

# **Tournament History**

Year	Winner *-Playoff	Score	Runners Up	Score	Course	Location	Par Yardage
Nation	nwide Children's Hospital Invitation	nal					
2012	Ben Kohles*	272/-12	Luke Guthrie	272	The OSU Golf Club - Scarlet	Columbus, OH	71/7,455
2011	Harris English	270/-14	John Peterson	271	The OSU Golf Club - Scarlet	Columbus, OH	71/7,455
			Kyle Reifers				
2010	D.J. Brigman	274/-10	Jamie Lovemark	275	The OSU Golf Club - Scarlet	Columbus, OH	71/7,455
2009	Derek Lamely*	273/-11	Rickie Fowler	273	The OSU Golf Club - Scarlet	Columbus, OH	71/7,455
2008	Bill Lunde	279/- 5	Dustin Bray	280	The OSU Golf Club - Scarlet	Columbus, OH	71/7,455
						Continued on r	novt nogo

Year	Winner *-Playoff	Score	Runners Up	Score	Course	Location	Par Yardage
2007	Daniel Summerhays	278/- 6	Chad Collins Chris Nallen	280	The OSU Golf Club - Scarlet	Columbus, OH	71/7,455



# Cox Classic Presented by Lexus of Omaha



Winner: Ben Kohles \$117,000.00 65-66-67-62 260 (-24)

Omaha, NE
August 02-05
Purse: \$650,000

**Course:** Champions Run | 35-36-71/7,170

Round 1	Round 2	Round 3
Bubba Dickerson - 62 (-9)	Luke Guthrie - 125 (-17)	Luke Guthrie - 196 (-17)
Aaron Goldberg - 62 (-9)	Tag Ridings - 128 (-14)	Russell Henley - 196 (-17)
Luke Guthrie - 62 (-9)	Brian Stuard - 129 (-13)	Aaron Goldberg - 198 (-15)
Jim Herman - 63 (-8)	Brad Fritsch - 130 (-12)	Adam Hadwin - 198 (-15)
Fabian Gomez - 64 (-7)	Steve LeBrun - 130 (-12)	Ben Kohles - 198 (-15)
Russell Henley - 64 (-7)	Peter Lonard - 130 (-12)	• •
Nate Smith - 64 (-7)	Rob Oppenheim - 130 (-12)	
Ben Kohles - 65 (-6)	Ben Kohles - 131 (-11)	

Cut: 77 players at 6-under-par 136 from a field of 156 professionals.

**Weather:** Thursday: Decreasing morning high clouds led to a sunny afternoon. There was a trace of rainfall overnight. Winds N at 5-10 mph. High of 96 and heat index of 98. Friday: Mainly sunny and hot. Winds light and variable early then becoming S at 6-12 mph. High of 97 and heat index of 101. Saturday: The start of the third round was delayed 2:15 because of fast-moving storms and high winds. Traces of rain fell. Otherwise, mostly cloudy. Winds N at 8-15 mph and gusting to 20-25 mph. High of 84. Sunday: Sunny. Winds N at 5-10 mph. High of 84.

#### **Tournament Record:**

258 - Chris Smith (1997)

#### **Current Course Record:**

59 - Champions Run - Jason Gore (2005)

Newcomer **Ben Kohles** made it two wins in two starts when he charged to victory at the Cox Classic. Kohles, who won the Nationwide Children's Hospital Invitational a week earlier in his first professional start, fired a 9-under 62 on the final day in Omaha to win by three strokes. "I think I played the best round of my life today," he said. "That was a blast."

**Ben Kohles** became the first player in Tour history to make his first two professional starts victories.

**Ben Kohles** collected a first-place check of \$117,000 and jumped to No. 2 on the money list. His two-week total of \$261,000 was more than enough to lock up a spot on the 2013 PGA TOUR.

South African **Dawie van der Walt** closed with an 11-under-par 60 Sunday to finish solo second. Van der Walt settled for birdie at No. 17 when he missed an eagle putt from 8 feet and then missed a 6-footer for birdie at No. 18.

**Ben Kohles** became the 12th player in Tour history to register consecutive victories but only the seventh to do it in back-to-back weeks. The last to win twice in two weeks was **Jason Gore** in 2005.

**Ben Kohles** joined **Daniel Chopra** as the only players to win twice in their first two starts of a single season. Chopra was a member of the PGA TOUR in 2004 when he won The First Tee Arkansas Classic in his initial start and then won the Henrico County Open in his second start five weeks later.

**Justin Bolli** turned out to be a good-luck charm for his playing partners. Bolli played with **Matt Hendrix** Friday when Hendrix made a double eagle. He also watched as playing partners **Jeff Cuzzort** (Saturday) and **Jim Herman** (Sunday) both made holes-in-one.

**Luke Guthrie** tied for third, one week after losing a playoff to **Ben Kohles** in Ohio. Guthrie jumped to No. 20 on the money list despite only two starts.

**Luke Guthrie**'s 22 birdies through the first 36 holes were a Tour record. **Webb Simpson** had 20 birdies in the opening two rounds of the 2008 Chattanooga Classic.

**Luke Guthrie**'s 125 total tied the second-lowest opening-36 hole score in Tour history. **Kevin Chappell** posted a 124 score (61-63) in the first two rounds of the 2010 Ford Wayne Gretzky Classic.

**Luke Guthrie**'s 17-under score broke the tournament's 36-hole scoring record. **Ryan Hietala** was 16-under through the first two rounds in 2008.

**Matt Hendrix** recorded the fifth double eagle in tournament history when he made a two on the par-5, 10th hole, his first of the second round. Hendrix holed a 4-iron from 218 yards.

The 36-hole cut came at 6-under-par 136 for the third consecutive year. The lowest cut in Tour history is 7-under par, which has happened three times.

**Chris DeForest** matched the biggest turnaround in tournament history, with his 8-under 63 in the second round. DeForest shot a 77 in the opener, and his 14-stroke improvement equaled that of **Kevin Muncrief** (81-67) in the first two rounds in 2005. Strangely, DeForest hit seven of 14 fairways in each of his two rounds.

**Luke Guthrie**'s 12 birdies in the opening round (63) tied the Web.com Tour's all-time record for most birdies in a single round. He is the fifth player in Tour history to register a dozen birdies in one round and the first since **Arjun Atwal** in the second round of the 2008 Chattanooga Classic.

## **Tournament Results**

Dan	Player			Score			Famina
Pos		Rnd1	Rnd2	Rnd3	Rnd4	Total	Earnings
1	Ben Kohles	65	66	67	62	260/-24	117,000.00
2	Dawie van der Walt	68	66	69	60	263/-21	70,200.00
							Continued on next page

T3	31,200.00 31,200.00 31,200.00 31,200.00 20,962.50 20,962.50 17,550.00
13         Adam Hadwin         68         67         63         68         264-/20           17         Russell Henley         64         68         64         69         265-/19           17         Justin Hicks         67         69         68         64         65         265/-19           19         Sitve LeBrun         66         64         71         65         266/-18           19         Rub Opponheim         69         61         68         64         72         266/-18           19         Rub Copponheim         69         61         68         64         70         66         268/-16           12         Aaron Goldberg         62         70         66         69         267/-17           13         Steve Allan         68         64         70         68         268/-16           13         Sabroadaway         67         65         68         68         268/-16           13         Sabroadaway         67         65         68         68         268/-16           13         Sabroadaway         67         65         68         68         268/-16           13         Shaw St	31,200.00 31,200.00 20,962.50 20,962.50 17,550.00
T3         Jm Herman         63         69         68         64         264-20           T7         Russel Henley         64         68         64         99         265-19           T7         Justin Hicks         67         69         64         65         286-18           T9         Steve LeBrun         66         64         71         65         286-18           T9         Rob Oppenheim         69         61         69         67         286-18           T9         Rob Oppenheim         69         61         69         67         286-18           T9         Rob Oppenheim         69         61         69         67         286-18           T13         Steve Allan         68         64         70         66         69         267-17           T13         Steve Ballan         68         64         70         66         828-16           T13         Brat Bratan         66         64         70         68         268-16           T13         Brat Bratan         69         66         66         67         228-15           T18         Brian Stuard         66         63         70	31,200.00 20,962.50 20,962.50 17,550.00
T7         Bussell Henley         64         68         64         69         265/-19           T9         Steve LeBrun         66         67         69         64         65         265/-19           T9         Steve LeBrun         66         67         67         66         68         286/-18           T9         Riob Oppenheim         69         61         69         72         266/-18           12         Aaron Goldberg         62         70         66         69         267/-17           13         Steve Allan         68         64         70         66         268/-18           113         Josh Broadsway         67         65         68         68         268/-16           113         Brad Fritsch         66         64         70         68         268/-16           113         Shawn Stefani         69         66         66         67         288/-16           118         Fabian Gomez         64         70         68         66'-12         289/-15           118         Fabian Gomez         64         70         68         67         289/-15           118         Fabian Gomez         7	20,962.50 20,962.50 17,550.00
T7         Justin Hicks         67         69         64         65         265/-19           T9         Steve LeBrun         66         64         71         65         266/-18           T9         Luke List         67         67         66         66         286/-18           T9         Roo Oponeheim         69         61         69         67         66         68         287-17           T13         Steve Allan         68         64         70         66         2687-16           T13         Josh Broadaway         67         65         68         68         268-16           T13         Brad Fritsch         66         64         70         68         268-16           T13         Brad Broadaway         67         65         68         68         268-16           T13         Brad Brad Gorez         66         64         70         68         268-16           T13         Brad Brad Gorez         64         70         68         67         268-16           T18         Jeff Gove         70         66         67         268-16         72         269-15           T18         Brian Stuard	20,962.50 17,550.00
T9         Steve LeBrun         66         64         71         65         266-18           T9         Luke List         67         67         66         66         286-18           T9         Rob Oppenheim         69         61         69         67         266-18           12         Aaron Goldberg         62         70         66         69         267-17           13         Steve Allan         68         64         70         66         268-16           113         Josh Broadaway         67         65         68         68         268-16           113         Brad Edstrom         66         64         70         68         268-16           113         Braw Stefani         66         66         67         268-16           113         Shaw Stefani         66         66         67         268-16           118         Jeff Cove         70         68         67         289-15           118         Jag Ridings         65         63         71         70         269-15           118         Brian Stuard         66         63         70         70         269-15           12<	17,550.00
19         Luke List         67         66         66         266/-18           12         Aaron Goldberg         62         70         66         69         267/-17           113         Josh Broadaway         67         65         68         68         268/-16           113         Josh Broadaway         67         65         68         68         268/-16           113         Brad Fritsch         66         64         70         68         268/-16           113         Brad Fritsch         66         64         70         68         268/-16           113         Brad Fritsch         66         64         70         68         268/-16           113         Brad Gowe         70         66         66         67         289/-15           118         Jeff Gove         70         66         70         03         229/-15           118         Brian Stuard         66         63         71         70         269/-15           118         Brian Stuard         66         63         70         70         269/-15           122         Jeff Curl         68         66         68         68	
Page   Rob Oppenheim   69	
12 Aaron Goldberg         62 70 66 69 267/-17           13 Steve Allan         68 64 70 66 258/-16           113 Josh Broadaway         67 65 68 68 258/-16           113 Brad Edstrom         67 65 68 68 258/-16           113 Brad Fritsch         66 64 70 68 258/-16           113 Brad Fritsch         66 64 70 68 258/-16           113 Shawn Stefani         69 66 66 66 67 2588/-16           118 Fabian Gomez         64 70 68 67 258/-15           118 Fabian Gomez         64 70 68 258/-15           118 Brad Stuard         66 63 70 63 258/-15           118 Brian Stuard         66 63 70 70 2589/-15           122 Jeff Curl         68 66 68 68 68 270/-14           122 Scott Gutschewski         67 68 67 68 67 20/-14           122 David Lingmerth         67 65 68 67 20/-14           122 Peter Lonard         66 67 68 67 20/-14           122 Peter Lonard         66 67 68 69 270/-14           122 Peter Lonard         66 67 68 69 270/-14           122 Wes Roach         66 67 68 69 270/-14           122 Wes Roach         66 67 68 69 270/-14           122 Wes Roach         66 67 68 69 270/-14           123 Joseph Bramlett         67 68 69 69 270/-14           124 James Love         69 66 27/-68 27/-13           125 James Love         66 67 70	17,550.00
113         Josh Broadsway         67         65         68         68         228/-16           113         Brad Fritsch         66         64         70         68         268/-16           113         Shawn Stefani         69         66         66         67         228/-16           118         Fabian Gomez         64         70         68         67         2269/-15           118         Jeff Gove         70         66         70         63         229/-15           118         Jaff Gove         70         66         70         63         229/-15           118         Targ Ridings         65         63         71         70         269/-15           118         Brian Stuard         66         63         70         70         269/-15           122         Jeff Curl         68         66         68         68         270/-14           122         Jeff Curl         68         66         68         68         270/-14           122         Jex Prugh         66         67         68         67         28         270/-14           122         Jex Prugh         66         67         6	14,950.00
113         Reid Edstrom         67         65         68         68         288/-16           113         Brad Fritsch         66         64         70         68         268/-16           113         Shawn Stefani         69         66         66         67         289/-15           118         Jeff Gove         70         66         70         63         269/-15           118         Jeff Gove         70         66         70         63         269/-15           118         Jag Ridings         65         63         71         70         289/-15           118         Brian Stuard         66         63         70         70         269/-15           122         Jeff Curl         68         66         68         68         270/-14           122         Scott Gutschewski         67         68         67         68         270/-14           122         Scott Gutschewski         67         68         68         70         270/-14           122         David Lingmerth         67         68         68         70         270/-14           122         Peter Lonard         66         66         67<	11,830.00
T13         Brad Fritsch         66         64         70         68         268/-16           T13         Shawn Stefani         69         66         66         67         268/-15           T18         Fabian Gomez         64         70         68         67         269/-15           T18         Jeff Gove         70         66         70         63         269/-15           T18         Brag Ridings         65         63         71         70         269/-15           T18         Brag Ridings         66         63         70         70         269/-15           T18         Brag Ridings         66         63         70         70         269/-15           T18         Brag Ridings         66         63         70         70         269/-15           T12         Jeff Curl         68         66         68         80         270/-14           T22         Jord Clustonewski         67         68         68         270/-14           T22         Peter Lonard         66         66         67         68         69         270/-14           T22         Jim Renner         66         66         67	11,830.00
T13         Shawn Stefani         69         66         66         67         268/-16           T18         Fabian Gomez         64         70         68         67         269/-15           T18         Tag Ridings         65         63         71         70         269/-15           T18         Tag Ridings         66         63         70         70         269/-15           T18         Brian Stuard         66         63         70         70         269/-15           T12         Jeff Curl         68         66         68         68         270/-14           T22         Jedit Curl         68         66         68         67         68         270/-14           T22         David Lingmerth         67         65         68         670/-14         68         270/-14           T22         Peter Lonard         66         64         72         68         270/-14           T22         Darin Benner         66         66         67         71         20         68         270/-14           T22         Jim Benner         66         66         67         71         68         270/-14 <t< td=""><td>11,830.00</td></t<>	11,830.00
T18         Fabian Gomez         64         70         68         67         269/-15           T18         Jeff Gove         70         66         70         63         269/-15           T18         Tag Ridings         65         63         71         70         269/-15           T18         Brian Stuard         66         63         70         70         269/-15           T22         Jeff Curl         68         66         68         70         70         269/-15           T22         Jeff Curl         68         66         68         87         70/-14           T22         David Lingmerth         67         68         67         68         270/-14           T22         Peter Lonard         66         67         68         69         270/-14           T22         Poter Chard         66         67         68         69         270/-14           T22         Jim Renner         66         67         68         69         270/-14           T22         Jim Renner         66         67         71         270/-14           T22         Mes Roach         67         71         68         271	11,830.00
T18         Jeff Gove         70         66         70         63         269/-15           T18         Tag Ridings         65         63         71         70         269/-15           T18         Brian Stuard         66         63         70         70         269/-15           T22         Jaff Curl         68         66         68         70         270/-14           T22         David Lingmerth         67         65         68         70         270/-14           T22         David Lingmerth         67         65         68         70         270/-14           T22         Peter Lonard         66         64         72         68         270/-14           T22         Peter Lonard         66         67         68         69         270/-14           T22         Alex Prugh         66         67         68         69         270/-14           T22         Jim Renner         66         67         68         69         270/-14           T22         Jim Renner         66         67         68         69         270/-14           T32         Jate Roach         66         67         68	11,830.00
T18         Tag Ridings         65         63         71         70         269/-15           T18         Brian Stuard         66         63         70         70         269/-15           T22         Jeff Curl         68         66         68         8270/-14           T22         Scott Gutschewski         67         68         67         68         270/-14           T22         David Lingmerth         67         65         68         70         270/-14           T22         Peter Lonard         66         64         72         68         270/-14           T22         Peter Lonard         66         66         67         68         69         270/-14           T22         Alex Prugh         66         67         68         69         270/-14           T22         Jim Renner         66         67         68         69         270/-14           T22         BJ. Staten         69         64         68         69         270/-14           T22         BJ. Staten         69         64         68         69         271/-13           T30         Joseph Bramlett         67         68         70	8,775.00
T18         Brian Stuard         66         63         70         70         269/-15           T22         Jeff Curl         68         66         68         68         270/-14           T22         Soct Gutschewski         67         65         68         67         270/-14           T22         Peter Lonard         66         64         72         68         270/-14           T22         Peter Lonard         66         67         68         69         270/-14           T22         Alex Prugh         66         67         68         69         270/-14           T22         Jim Renner         66         66         67         68         69         270/-14           T22         Jim Renner         66         66         67         68         69         270/-14           T22         Jim Renner         66         66         67         71         270/-14           T22         Jim Renner         66         66         67         71         68         270/-14           T22         Jim Renner         66         66         67         70         68         271/-13           T30         Actic <td>8,775.00 8,775.00</td>	8,775.00 8,775.00
T22         Jeff Curl         68         66         68         270/-14           T22         Scott Gutschewski         67         68         67         68         270/-14           T22         David Lingmerth         67         65         68         70         270/-14           T22         Peter Lonard         66         64         72         68         270/-14           T22         Alex Prugh         66         67         68         69         270/-14           T22         Jim Renner         66         66         67         68         69         270/-14           T22         Jim Renner         66         66         67         68         69         270/-14           T22         Wes Roach         66         67         68         69         270/-14           T22         B.J. Staten         69         64         68         69         270/-14           T23         Andy Bare         66         67         71         68         271/-13           T30         Joseph Bramlett         67         69         68         67         271/-13           T30         Bio Kim         66         67         <	8,775.00 8,775.00
T22         Scott Gutschewski         67         68         67         68         270-14           T22         David Lingmerth         67         65         68         70         270-14           T22         Peter Lonard         66         64         72         68         270-14           T22         Alex Prugh         66         67         68         69         270-14           T22         Jim Renner         66         66         67         16         68         271-13           T30         Andry Bare         66         66         67         70         68         271-13           T30         Daul Claston         67         67 <td>5,785.00</td>	5,785.00
T22         David Lingmerth         67         65         68         70         270/-14           T22         Peter Lonard         66         64         72         68         270/-14           T22         Alex Prugh         66         67         68         69         270/-14           T22         Jim Renner         66         66         67         71         270/-14           T22         B.J. Staten         66         67         68         69         270/-14           T22         B.J. Staten         69         64         68         69         270/-14           T30         Andy Bare         66         66         71         68         271/-13           T30         Joseph Bramlett         67         68         70         66         271/-13           T30         Paul Claxton         67         69         68         67         271/-13           T30         Bis Kim         66         67         70         68         271/-13           T30         Bis Kim         66         67         70         68         271/-13           T30         Datit Berell         68         68         69	5,785.00
T22         Peter Lonard         66         64         72         68         270/-14           T22         Alex Prugh         66         67         68         69         270/-14           T22         Wes Roach         66         67         68         69         270/-14           T22         Wes Roach         66         67         68         69         270/-14           T22         B.J. Staten         69         64         68         69         270/-14           T30         Andy Bare         66         66         67         71         68         271/-13           T30         Joseph Bramlett         67         68         70         66         271/-13           T30         Paul Claxton         67         69         68         67         271/-13           T30         Bio Kim         66         67         70         68         271/-13           T30         James Love         69         67         67         68         271/-13           T30         Scott Parel         68         68         69         66         271/-13           T30         Matt Weibring         68         68         69<	5,785.00
T22         Alex Prugh         66         67         68         69         270/-14           T22         Jim Renner         66         66         67         71         270/-14           T22         Wes Roach         66         67         68         69         270/-14           T22         B.J. Staten         69         64         68         69         270/-14           T30         Andy Bare         66         66         67         71         68         271/-13           T30         Joseph Bramlett         67         68         70         66         271/-13           T30         Paul Claxton         67         69         68         67         271/-13           T30         Bio Kim         66         67         70         68         271/-13           T30         Scott Parel         68         68         69         66         271/-13           T30         Scott Parel         68         68         69         66         271/-13           T30         Matt Weibring         68         68         69         66         271/-13           T30         Philip Pettiit, Jr.         72         64	5,785.00
T22         Wes Roach         66         67         68         69         270/-14           T22         B.J. Staten         69         64         68         69         270/-14           T30         Andy Bare         66         66         71         68         271/-13           T30         Joseph Bramlett         67         68         70         66         271/-13           T30         Paul Claxton         67         69         68         67         271/-13           T30         Bio Kim         66         67         70         68         271/-13           T30         James Love         69         67         67         68         271/-13           T30         James Love         69         67         67         68         271/-13           T30         James Love         69         67         67         68         271/-13           T30         Active Weithing         68         68         69         66         271/-13           T30         Matt Weibring         68         68         69         67         272/-12           T39         John Chin         68         68         69         6	5,785.00
T22         B.J. Staten         69         64         68         69         270/-14           T30         Andy Bare         66         66         71         68         271/-13           T30         Joseph Bramlett         67         68         70         66         271/-13           T30         Paul Claxton         67         69         68         67         271/-13           T30         Bio Kim         66         67         70         68         271/-13           T30         James Love         69         67         67         68         271/-13           T30         Scott Parel         68         68         69         66         271/-13           T30         Philip Pettitt, Ur.         72         64         68         67         271/-13           T30         Matt Weibring         68         63         73         67         271/-13           T30         Matt Weibring         68         68         69         66         271/-13           T30         Andry Winings         68         68         69         62         272/-12           T39         John Ckerson         62         70         71 <td>5,785.00</td>	5,785.00
T30         Andy Bare         66         66         71         68         271/-13           T30         Joseph Bramlett         67         68         70         66         271/-13           T30         Paul Claxton         67         69         68         67         271/-13           T30         Bio Kim         66         67         70         68         271/-13           T30         Dames Love         69         67         67         68         271/-13           T30         Scott Parel         68         68         69         66         271/-13           T30         Philip Pettitt, Jr.         72         64         68         67         271/-13           T30         Philip Pettitt, Jr.         72         64         68         67         271/-13           T30         Matt Weibring         68         63         73         67         271/-13           T30         Andry Winings         68         68         69         66         271/-13           T39         John Chin         68         68         67         69         272/-12           T39         Andres Gonzales         69         64 <td< td=""><td>5,785.00</td></td<>	5,785.00
T30         Joseph Bramlett         67         68         70         66         271/-13           T30         Paul Claxton         67         69         68         67         271/-13           T30         Bio Kim         66         67         70         68         271/-13           T30         James Love         69         67         67         68         271/-13           T30         Scott Parel         68         68         69         66         271/-13           T30         Philip Pettitt, Jr.         72         64         68         67         271/-13           T30         Matt Weibring         68         63         73         67         271/-13           T30         Andy Winings         68         68         69         66         271/-13           T39         John Chin         68         68         68         67         69         272/-12           T39         Bubba Dickerson         62         70         71         69         272/-12           T39         Bronson La'Cassie         68         64         69         70         272/-12           T39         Andrew Svoboda         65         <	5,785.00
T30         Paul Claxton         67         69         68         67         271/-13           T30         Bio Kim         66         67         70         68         271/-13           T30         James Love         69         67         67         68         271/-13           T30         Scott Parel         68         68         69         66         271/-13           T30         Philip Pettitt, Jr.         72         64         68         67         271/-13           T30         Matt Weibring         68         63         73         67         271/-13           T30         Andy Winings         68         68         69         66         271/-13           T39         John Chin         68         68         69         66         271/-13           T39         John Chin         68         68         67         69         272/-12           T39         Andres Gonzales         69         64         69         70         272/-12           T39         Bronson La Cassie         68         64         69         71         272/-12           T39         Doug LaBelle II         66         66         70	3,900.00
T30         Bio Kim         66         67         70         68         271/-13           T30         James Love         69         67         67         68         271/-13           T30         Scott Parel         68         68         69         66         271/-13           T30         Philip Pettitt, Jr.         72         64         68         67         271/-13           T30         Matt Weibring         68         63         73         67         271/-13           T30         Andy Winings         68         68         69         66         271/-13           T30         Andy Winings         68         68         69         66         271/-13           T39         John Chin         68         68         68         67         69         272/-12           T39         Bubba Dickerson         62         70         71         69         272/-12           T39         Andres Gonzales         69         64         69         70         272/-12           T39         Bronson La'Cassie         68         64         69         71         272/-12           T39         Andrew Svoboda         65         <	3,900.00
T30         James Love         69         67         67         68         271/-13           T30         Scott Parel         68         68         69         66         271/-13           T30         Philip Pettitt, Jr.         72         64         68         67         271/-13           T30         Matt Weibring         68         63         73         67         271/-13           T30         Andry Winings         68         68         69         66         271/-13           T39         John Chin         68         68         69         66         271/-13           T39         Bubba Dickerson         62         70         71         69         272/-12           T39         Andres Gonzales         69         64         69         70         272/-12           T39         Bronson La'Cassie         68         64         69         71         272/-12           T39         Doug LaBelle II         66         66         70         70         272/-12           T39         Andrew Svoboda         65         71         67         69         272/-12           T45         Jeff Cuzzort         66         68	3,900.00
T30         Scott Parel         68         68         69         66         271/-13           T30         Philip Pettitt, Jr.         72         64         68         67         271/-13           T30         Matt Weibring         68         63         73         67         271/-13           T30         Andy Winings         68         68         69         66         271/-13           T39         John Chin         68         68         67         69         272/-12           T39         Bubba Dickerson         62         70         71         69         272/-12           T39         Andres Gonzales         69         64         69         70         272/-12           T39         Bronson La'Cassie         68         64         69         71         272/-12           T39         Doug LaBelle II         66         66         70         70         272/-12           T39         Andrew Svoboda         65         71         67         69         272/-12           T39         Andrew Svoboda         65         71         67         69         273/-11           T45         Jett Guzzort         66         68 <td>3,900.00</td>	3,900.00
T30         Philip Pettitt, Jr.         72         64         68         67         271/-13           T30         Matt Weibring         68         63         73         67         271/-13           T30         Andy Winings         68         68         69         66         271/-13           T39         John Chin         68         68         67         69         272/-12           T39         Bubba Dickerson         62         70         71         69         272/-12           T39         Andres Gonzales         69         64         69         70         272/-12           T39         Bronson La'Cassie         68         64         69         71         272/-12           T39         Brodew Svoboda         65         71         67         69         272/-12           T39         Andrew Svoboda         65         71         67         69         272/-12           T39         Andrew Svoboda         65         71         67         69         272/-12           T45         Jeff Cuzzort         66         68         69         70         273/-11           T45         Scott Gardiner         66         68<	3,900.00 3,900.00
T30       Matt Weibring       68       63       73       67       271/-13         T30       Andy Winings       68       68       69       66       271/-13         T39       John Chin       68       68       67       69       272/-12         T39       Bubba Dickerson       62       70       71       69       272/-12         T39       Andres Gonzales       69       64       69       70       272/-12         T39       Bronson La'Cassie       68       64       69       71       272/-12         T39       Doug LaBelle II       66       66       70       70       272/-12         T39       Andrew Svoboda       65       71       67       69       272/-12         T39       Andrew Svoboda       65       71       67       69       272/-12         T45       Jeff Cuzzort       66       68       69       70       273/-11         T45       Scott Gardiner       66       68       67       72       273/-11         T45       Jason Schultz       67       67       68       69       273/-11         T49       Jamie Lovemark       71       <	3,900.00
T30       Andy Winings       68       68       69       66       271/-13         T39       John Chin       68       68       67       69       272/-12         T39       Bubba Dickerson       62       70       71       69       272/-12         T39       Andres Gonzales       69       64       69       70       272/-12         T39       Bronson La'Cassie       68       64       69       71       272/-12         T39       Doug LaBelle II       66       66       70       70       272/-12         T39       Andrew Svoboda       65       71       67       69       272/-12         T45       Jeff Cuzzort       66       68       69       70       273/-11         T45       Jeff Cuzzort       66       68       69       70       273/-11         T45       John Hurley       69       67       68       69       72       273/-11         T45       Jason Schultz       67       67       72       67       273/-11         T49       Jamie Lovemark       71       65       70       68       274/-10         T49       Oscar Serna       71 </td <td>3,900.00</td>	3,900.00
T39         John Chin         68         68         67         69         272/-12           T39         Bubba Dickerson         62         70         71         69         272/-12           T39         Andres Gonzales         69         64         69         70         272/-12           T39         Bronson La'Cassie         68         64         69         71         272/-12           T39         Doug LaBelle II         66         66         70         70         272/-12           T39         Andrew Svoboda         65         71         67         69         272/-12           T39         Andrew Svoboda         65         71         67         69         272/-12           T45         Jeff Cuzzort         66         68         69         70         273/-11           T45         Scott Gardiner         66         68         67         72         273/-11           T45         John Hurley         69         67         68         69         273/-11           T45         Jason Schultz         67         67         72         67         273/-11           T49         Jamie Lovemark         71         65	3,900.00
T39       Andres Gonzales       69       64       69       70       272/-12         T39       Bronson La'Cassie       68       64       69       71       272/-12         T39       Doug LaBelle II       66       66       70       70       272/-12         T39       Andrew Svoboda       65       71       67       69       272/-12         T45       Jeff Cuzzort       66       68       69       70       273/-11         T45       Scott Gardiner       66       68       67       72       273/-11         T45       John Hurley       69       67       68       69       273/-11         T45       Jason Schultz       67       67       72       273/-11         T49       Jamie Lovemark       71       65       70       68       274/-10         T49       Andy Pope       68       66       71       69       274/-10         T49       Scott Sterling       67       69       69       69       274/-10         T49       Lee Williams       67       66       69       72       274/-10         T54       Woody Austin       69       67       73	2,925.00
T39         Bronson La'Cassie         68         64         69         71         272/-12           T39         Doug LaBelle II         66         66         70         70         272/-12           T39         Andrew Svoboda         65         71         67         69         272/-12           T45         Jeff Cuzzort         66         68         69         70         273/-11           T45         Scott Gardiner         66         68         67         72         273/-11           T45         John Hurley         69         67         68         69         273/-11           T45         Jason Schultz         67         67         72         67         273/-11           T49         Jamie Lovemark         71         65         70         68         274/-10           T49         Andy Pope         68         66         71         69         274/-10           T49         Scott Sterling         67         69         69         69         274/-10           T49         Lee Williams         67         66         69         72         274/-10           T49         Lee Williams         67         66	2,925.00
T39         Doug LaBelle II         66         66         70         70         272/-12           T39         Andrew Svoboda         65         71         67         69         272/-12           T45         Jeff Cuzzort         66         68         69         70         273/-11           T45         Scott Gardiner         66         68         67         72         273/-11           T45         John Hurley         69         67         68         69         273/-11           T45         Jason Schultz         67         67         72         67         273/-11           T49         Jamie Lovemark         71         65         70         68         274/-10           T49         Andy Pope         68         66         71         69         274/-10           T49         Oscar Serna         71         64         70         69         274/-10           T49         Scott Sterling         67         69         69         69         274/-10           T49         Lee Williams         67         66         69         72         274/-10           T49         Lee Williams         67         66	2,925.00
T39       Andrew Svoboda       65       71       67       69       272/-12         T45       Jeff Cuzzort       66       68       69       70       273/-11         T45       Scott Gardiner       66       68       67       72       273/-11         T45       John Hurley       69       67       68       69       273/-11         T45       Jason Schultz       67       67       72       67       273/-11         T49       Jamie Lovemark       71       65       70       68       274/-10         T49       Andy Pope       68       66       71       69       274/-10         T49       Oscar Serna       71       64       70       69       274/-10         T49       Scott Sterling       67       69       69       69       274/-10         T49       Lee Williams       67       66       69       72       274/-10         T54       Woody Austin       69       67       73       66       275/-9	2,925.00
T45         Jeff Cuzzort         66         68         69         70         273/-11           T45         Scott Gardiner         66         68         67         72         273/-11           T45         John Hurley         69         67         68         69         273/-11           T45         Jason Schultz         67         67         72         67         273/-11           T49         Jamie Lovemark         71         65         70         68         274/-10           T49         Andy Pope         68         66         71         69         274/-10           T49         Oscar Serna         71         64         70         69         274/-10           T49         Scott Sterling         67         69         69         69         274/-10           T49         Lee Williams         67         66         69         72         274/-10           T54         Woody Austin         69         67         73         66         275/-9	2,925.00
T45         Scott Gardiner         66         68         67         72         273/-11           T45         John Hurley         69         67         68         69         273/-11           T45         Jason Schultz         67         67         72         67         273/-11           T49         Jamie Lovemark         71         65         70         68         274/-10           T49         Andy Pope         68         66         71         69         274/-10           T49         Oscar Serna         71         64         70         69         274/-10           T49         Scott Sterling         67         69         69         69         274/-10           T49         Lee Williams         67         66         69         72         274/-10           T54         Woody Austin         69         67         73         66         275/-9	2,925.00
T45       John Hurley       69       67       68       69       273/-11         T45       Jason Schultz       67       67       72       67       273/-11         T49       Jamie Lovemark       71       65       70       68       274/-10         T49       Andy Pope       68       66       71       69       274/-10         T49       Oscar Serna       71       64       70       69       274/-10         T49       Scott Sterling       67       69       69       69       274/-10         T49       Lee Williams       67       66       69       72       274/-10         T54       Woody Austin       69       67       73       66       275/-9	2,437.50
T45       Jason Schultz       67       67       72       67       273/-11         T49       Jamie Lovemark       71       65       70       68       274/-10         T49       Andy Pope       68       66       71       69       274/-10         T49       Oscar Serna       71       64       70       69       274/-10         T49       Scott Sterling       67       69       69       69       274/-10         T49       Lee Williams       67       66       69       72       274/-10         T54       Woody Austin       69       67       73       66       275/-9	2,437.50
T49       Jamie Lovemark       71       65       70       68       274/-10         T49       Andy Pope       68       66       71       69       274/-10         T49       Oscar Serna       71       64       70       69       274/-10         T49       Scott Sterling       67       69       69       69       274/-10         T49       Lee Williams       67       66       69       72       274/-10         T54       Woody Austin       69       67       73       66       275/-9	2,437.50 2,437.50
T49       Andy Pope       68       66       71       69       274/-10         T49       Oscar Serna       71       64       70       69       274/-10         T49       Scott Sterling       67       69       69       69       274/-10         T49       Lee Williams       67       66       69       72       274/-10         T54       Woody Austin       69       67       73       66       275/-9	2,242.50
T49     Oscar Serna     71     64     70     69     274/-10       T49     Scott Sterling     67     69     69     69     274/-10       T49     Lee Williams     67     66     69     72     274/-10       T54     Woody Austin     69     67     73     66     275/-9	2,242.50
T49     Scott Sterling     67     69     69     69     274/-10       T49     Lee Williams     67     66     69     72     274/-10       T54     Woody Austin     69     67     73     66     275/-9	2,242.50
T54 Woody Austin 69 67 73 66 275/-9	2,242.50
	2,242.50
T54 Ryan Hietala 66 69 71 69 275/-9	2,080.00
•	2,080.00
T54 Cliff Kresge 67 66 72 70 275/-9	2,080.00
T54 Chris Thompson 67 68 73 67 275/-9	2,080.00
T54 Brian Vranesh 69 66 66 74 275/-9	2,080.00
T59 Doug Barron 69 67 76 64 276/-8	1,885.00
T59 Matt Davidson 67 66 73 70 276/-8 T59 Morgan Hoffmann 70 66 69 71 276/-8	1,885.00 1,885.00
T59 Vince India 70 64 71 71 276/-8	1,885.00
T59 Alistair Presnell 68 66 69 73 276/-8	1,885.00
T59 Jerod Turner 69 67 72 68 276/-8	1,885.00
T59 Casey Wittenberg 70 66 72 68 276/-8	1,885.00
T66 Nick Flanagan 67 67 75 68 277/-7	1,657.50
T66 Erik Flores 68 67 68 74 277/-7	1,657.50
T66 Jason Gore 69 67 68 73 277/-7	1,657.50
T66 Michael Sim 67 67 71 72 277/-7	1,657.50
T66 Robert Streb 66 69 71 71 277/-7	1,657.50
T66 Roger Tambellini 67 68 72 70 277/-7	1,657.50
T66 Ron Whittaker 67 68 69 73 277/-7	1,657.50
73 Brad Elder 65 69 73 71 278/-6	1,527.50

D	Discour			Score			Famina
Pos	Player	Rnd1	Rnd2	Rnd3	Rnd4	Total	Earnings
74	Jeff Corr	65	70	74	71	280/-4	1,495.00
T75	James Hahn	66	70	75	70	281/-3	1,430.00
T75	Tom Hoge	72	64	74	71	281/-3	1,430.00
T75	Nate Smith	64	69	75	73	281/-3	1,430.00

The following players failed to complete the tournament: **CUT** – D.J. Brigman, Brice Garnett, Matt Harmon, Ben Martin, Cameron Percy, Sam Saunders, Darron Stiles, Hudson Swafford, Jose Toledo, Diego Velasquez, Aaron Watkins, Tim Wilkinson, Chris Wilson, Brad Adamonis, Craig Bowden, Vince Covello, Derek Fathauer, Mathias Gronberg, Matt Hendrix, Chan Kim, Michael Putnam, Fran Quinn, David Skinns, Nicholas Thompson, Will Wilcox, Camilo Benedetti, Bryan DeCorso, Steve Friesen, Rahil Gangjee, Paul Haley II, Aron Price, Jason Allred, Andrew Buckle, Michael Connell, Christopher DeForest, Brent Delahoussaye, Skip Kendall, Nate Lashley, Adam Long, Fernando Mechereffe, Trevor Murphy, Jin Park, James Sacheck, Richard Terga, Ryan Yip, Rich Barcelo, Ben Briscoe, Kevin Johnson, Martin Piller, Anthony Rodriguez, Tyrone Van Aswegen, Charles Warren, Stuart Anderson, Alex Coe, Travis Hampshire, Bob Heintz, Troy Merritt, James Nitties, Brian Prouty, David Vanegas, Brian Anderson, Ryan Armour, Kevin Foley, Tim Kunick, Richard Scott, Omar Uresti, Brent Witcher, Clark Dennis, Garrett Jones, Len Mattiace, Spencer Anderson, Alex Aragon, Raul Cortes de la Riva, Shane Zywiec, John Kimbell, Zack Miller, Shawn Jasper, Grant Doverspike, Jon Petersen;

Year	Winner *-Playoff	Score	Runners Up	Score	Course	Location	Par Yardage
Cox CI	assic Presented by Lexus of Omaha						
2012	Ben Kohles	260/-24	Dawie van der Walt	263	Champions Run	Omaha, NE	71/7,170
2011	J.J. Killeen	262/-22	Jonas Blixt Gary Christian Ken Duke Danny Lee	263	Champions Run	Omaha, NE	71/7,161
2010	Martin Piller	261/-23	Dicky Pride	263	Champions Run	Omaha, NE	71/7,161
2009	Rich Barcelo	264/-20	Tom Gillis	265	Champions Run	Omaha, NE	71/7,165
Cox CI	assic Presented by Chevrolet				'	ŕ	,
2008	Ryan Hietala*	265/-19	David Branshaw	265	Champions Run	Omaha, NE	71/7,145
2007	Roland Thatcher	260/-24	Jason Day	261	Champions Run	Omaha, NE	71/7,145
2006	Johnson Wagner	263/-21	Craig Bowden	267	Champions Run	Omaha, NE	71/7,145
2005	Jason Gore*	261/-23	Roger Tambellini	261	Champions Run	Omaha, NE	71/7,145
Cox CI	assic						
2004	Charles Warren	267/-21	John Elliott	268	Champions Run	Omaha, NE	72/7,097
	a Classic						
2003	Bo Van Pelt	262/-26	Craig Lile	264	The Champions Club	Omaha, NE	72/7,097
2002	Jay Delsing	267/-21	Anthony Painter	268	The Champions Club	Omaha, NE	72/7,089
BUY.C	OM Omaha Classic						
2001	Heath Slocum	266/-22	Rod Pampling	267	The Champions Club	Omaha, NE	72/7,097
2000	David Berganio, Jr.*	268/-20	Ahmad Bateman	268	The Champions Club	Omaha, NE	72/7,059
	Omaha Classic						
1999	Mathew Goggin	264/-24	Casey Martin	268	The Champions Club	Omaha, NE	72/7,059
1998	Matt Gogel*	271/-13	Jay Williamson	271	The Champions Club	Omaha, NE	71/6,966
1997	Chris Smith	258/-26	Barry Cheesman	269	The Champions Club	Omaha, NE	71/6,966
1996	Rocky Walcher	267/-21	Michael Christie Steve Larick	268	The Champions Club	Omaha, NE	72/7,034



# **Price Cutter Charity Championship Presented by Dr Pepper**



Winner: Chris Wilson \$112,500.00 68-67-65-67 267 (-21)

Springfield, MO
August 09-12

Purse: \$625,000

Course: Highland Springs CC | 36-36-72/7,115

Round 1	Round 2	Round 3
Matt Hendrix - 63 (-9)	Nick Flanagan - 132 (-12)	Scott Harrington - 199 (-17)
Doug Barron - 64 (-8)	Brian Stuard - 132 (-12)	David Lingmerth - 199 (-17)
James Nitties - 64 (-8)	Jason Gore - 133 (-11)	Andrew Buckle - 200 (-16)
Alex Aragon - 65 (-7)	Scott Harrington - 133 (-11)	Nicholas Thompson - 200 (-16)
Josh Broadaway - 65 (-7)	Justin Bolli - 134 (-10)	Chris Wilson - 200 (-16)
Jason Gore - 65 (-7)	Andres Gonzales - 134 (-10)	
Paul Haley II - 65 (-7)	Michael Letzig - 134 (-10)	
Scott Harrington - 65 (-7)	David Lingmerth - 134 (-10)	
Jim Herman - 65 (-7)	Nicholas Thompson - 134 (-10)	
Bronson La'Cassie - 65 (-7)	Omar Uresti - 134 (-10)	
Michael Letzig - 65 (-7)	Chris Wilson - 135 (-9)	
Brian Stuard - 65 (-7)	` ,	
Chris Wilson - 68 (-4)		

Cut: 67 players at 5-under-par 139 from a field of 155 professionals and one amateur.

**Weather:** Thursday: Partly cloudy. Winds NNW at 7-15 mph. High of 91. Friday: Mostly sunny. Winds N at 10-20 mph. High of 83. Saturday: Mostly sunny. Winds ESE at 6-12 mph. High of 85. Sunday: Mostly cloudy. Winds S at 10-20 mph. High of 88.

#### **Tournament Record:**

261 - Doug LaBelle II (2006)

**Current Course Record:** 

60 - Highland Springs CC - Tyler Williamson (2004)

**Chris Wilson** two-putted for birdie from 12 feet on the first playoff hole to earn his first Tour win, defeating fellow Northwestern alum **Scott Harrington**. Wilson birdied his final hole of regulation for a 5-under 67 and a 21-under total. He then waited as Harrington, a third-round co-leader, also birdied the last hole to force the playoff.

**Chris Wilson** had made only two cuts in 13 starts and earned only \$6,486 prior to his win in Springfield.

The playoff was the seventh in tournament history but the first since 2000.

Chris Wilson became the 11th first-time winner in 17 2012 Web.com Tour events.

**Scott Harrington** was making only his second start of the year. Harrington received a sponsor exemption into the BMW Charity Pro-Am. He earned a berth in the tournament by way of the Monday qualifier. Harrington had conditional status on Tour in 2004 and 2008.

Robert Streb shot a 7-under 65 on the final day to tie for sixth, his third top-10

in 15 starts. Streb would go on to tie for eighth the following week in Kansas City and then earn his first career title two weeks later at the Mylan Classic.

Sweden's **David Lingmerth** grabbed a share of the 54-hole lead at 17-under, thanks to a 7-under 65 in the third round. Lingmerth played college golf at the University of Arkansas, about two hours down the road from Springfield. He tied for sixth after a 71 in the final round.

**Jimmy Brandt** had a hole-in-one in Saturday's third round. Brandt had started only one other event in 2012, the Mexico Open, where also had an ace during the fourth round.

**Brian Stuard** became the seventh player in tournament history to post back-to-back eagles. Stuard started his opening round on the back nine and eagled the par-5, 18th hole. He then eagled the par-5, first hole to reach 5-under for the day. He finished the round with a 7-under 65.

The 36-hole cut came at 5-under-par 137, the fifth consecutive year the cut has been at 5-under.

## **Tournament Results**

	Player	Score						
Pos		Rnd1	Rnd2	Rnd3	Rnd4	Total	Earnings	
1	Chris Wilson	68	67	65	67	267/-21	112,500.00	
2	Scott Harrington	65	68	66	68	267/-21	67,500.00	
3	Andy Winings	67	71	65	65	268/-20	42,500.00	
T4	Camilo Benedetti	66	72	63	68	269/-19	27,500.00	
T4	Matt Hendrix	63	72	68	66	269/-19	27,500.00	
T6	Stuart Anderson	67	72	63	68	270/-18	20,234.38	
T6	Robert Streb	69	68	68	65	270/-18	20,234.38	
T6	Michael Letzig	65	69	67	69	270/-18	20,234.37	

	Di .			Score				
Pos	Player	Rnd1	Rnd2	Rnd3	Rnd4	Total	Earnings	
T6	David Lingmerth	67	67	65	71	270/-18	20,234.37	
T10	Luke Guthrie	68	67	69	67	271/-17	16,250.00	
T10	James Nitties	64	71	66	70	271/-17	16,250.00	
T12	Alex Aragon	65	70	69	68	272/-16	13,125.00	
T12	James Hahn	69	68	67	68	272/-16	13,125.00	
T12	Aron Price	68	70	69	65	272/-16	13,125.00	
T15	Jim Herman	65	70	71	67	273/-15	10,312.50	
T15	Philip Pettitt, Jr.	71	64	69	69 70	273/-15	10,312.50	
T15 T15	Nicholas Thompson	70 69	64 69	66 69	73 66	273/-15 273/-15	10,312.50 10,312.50	
T19	Matt Weibring Joseph Bramlett	67	72	70	65	274/-14	6,828.13	
T19	Josh Broadaway	65	71	68	70	274/-14	6,828.13	
T19	Rob Oppenheim	66	72	68	68	274/-14	6,828.13	
T19	Michael Putnam	70	68	68	68	274/-14	6,828.13	
T19	Doug Barron	64	71	68	71	274/-14	6,828.12	
T19	Glen Day	70	67	66	71	274/-14	6,828.12	
T19	Paul Haley II	65	73	65	71	274/-14	6,828.12	
T19	Richard Scott	69	69	66	70	274/-14	6,828.12	
T27	Bronson La'Cassie	65	71	70	69	275/-13	4,068.19	
T27	Hudson Swafford	71	67	69	68	275/-13	4,068.19	
T27	Brad Adamonis	66	69	68	72	275/-13	4,068.18	
T27	Justin Bolli	67	67	68	73	275/-13	4,068.18	
T27	Bryan DeCorso	69	68	68	70	275/-13	4,068.18	
T27	Christopher DeForest	66	69	70	70	275/-13	4,068.18	
T27	Russell Henley	68	70	64	73	275/-13	4,068.18	
T27	Doug LaBelle II	67	70	66	72	275/-13	4,068.18	
T27	Fernando Mechereffe	69	70	67	69	275/-13	4,068.18	
T27	Jose Toledo	67	68	67	73	275/-13	4,068.18	
T27	Lee Williams	68	71	67	69	275/-13	4,068.18	
T38	Jeff Curl	68	69	69	70	276/-12	3,000.00	
T38	Jeff Cuzzort	72	67	65	72	276/-12	3,000.00	
T38	Brad Fritsch	72	67	65	72	276/-12	3,000.00	
T38	Scott Gardiner	67	71	69	69 75	276/-12	3,000.00	
T38 T43	Brian Stuard Scott Parel	65 67	67 70	69 72	75 68	276/-12 277/-11	3,000.00 2,484.38	
T43	Wes Roach	70	69	72 69	69	277/-11	2,464.36 2,484.38	
T43	Jason Gore	65	68	70	74	277/-11	2,484.37	
T43	Omar Uresti	66	68	70 72	74 71	277/-11	2,484.37	
T47	Matt Harmon	71	68	74	65	278/-10	2,159.73	
T47	B.J. Staten	68	71	71	68	278/-10	2,159.73	
T47	Jimmy Brandt	68	71	72	67	278/-10	2,159.72	
T47	John Chin	66	70	70	72	278/-10	2,159.72	
T47	Daniel Chopra	68	69	72	69	278/-10	2,159.72	
T47	Skip Kendall	70	68	69	71	278/-10	2,159.72	
T47	Jin Park	66	72	68	72	278/-10	2,159.72	
T47	Roger Tambellini	68	68	71	71	278/-10	2,159.72	
T47	Casey Wittenberg	68	71	65	74	278/-10	2,159.72	
T56	Guy Boros	68	70	70	71	279/-9	1,953.13	
T56	Ron Whittaker	67	72	72	68	279/-9	1,953.13	
T56	Alistair Presnell	67	71	69	72	279/-9	1,953.12	
T56	Aaron Watkins	72	67	68	72	279/-9	1,953.12	
60	Ben Kohles	69	70	73	68	280/-8	1,875.00	
61	Nick Flanagan	66	66	71	78	281/-7	1,843.75	
62	Andrew Buckle	67	69	64	82	282/-6	1,812.50	
63	Andres Gonzales	69	65	71	78	283/-5	1,781.25	
64	Jeff Corr	67	71	73	73	284/-4	1,750.00	
T65	Jamie Lovemark	70	68	75 77	76	289/1	1,703.13	
T65	Derek Fathauer	70	68	77 70	74 70	289/1	1,703.12	
67	Steve LeBrun	72	67	79	72	290/2	1,656.25	

The following players failed to complete the tournament: **CUT** – Louis de Jager, Brice Garnett, Mathias Gronberg, Travis Hampshire, Justin Hicks, John Inman, Cliff Kresge, Jun Hak Lee, Peter Lonard, Matt E Miller, Martin Piller, Fran Quinn, Tag Ridings, James Sacheck, Oscar Serna, Shawn Stefani, Scott Sterling, Tyrone Van Aswegen, Woody Austin, D.J. Brigman, Bubba Dickerson, Erik Flores, Aaron Goldberg, Scott Gutschewski, Len Mattiace, Brenden Pappas, Dawie van der Walt, Will Wilcox, Ryan Yip, Jason Allred, Michael Connell, Ryan Hietala, Lee Janzen, Kevin Johnson, John Kimbell, James Love, Ben Martin, Alex Prugh, Jason Schultz, Darron Stiles, Andrew Svoboda, Jerod Turner, Charles Warren, Tim Wilkinson, Brent Witcher, Paul Claxton, Brad Elder, Steve Friesen, Brendan Gielow, Bio Kim, Andy Bare, Ben Briscoe, Alex Coe, Reid Edstrom, Luke List, Marc Turnesa, Diego Velasquez, Steven Alker, Ryan Dillon, Jeff Gove, Adam Hadwin, Nate Smith, Brian Smock, Rahil Gangjee, Mitchell Gregson, John Hurley, Kevin Kring, Andy Pope, Anthony Rodriguez, Michael Sim, David Vanegas, Tom Hoge, Adam Long, Kyle Sapp, Steve Allan, Ryan Armour, Craig Bowden, Brian Anderson, Clay Ederer, Tom Scherrer, Kevin Foley, Mitch Hendon, Kelly Gibson, Blake Graham, Jon McLean, Jim Powell, Matt Gifford; **W/D** – Sam Saunders; **DQ** – Brent Delahoussaye;

Year	Winner *-Playoff	Score	Runners Up	Score	Course	Location	Par Yardage
Price (	Cutter Charity Championship Pr	esented by Dr F	Pepper				
2012	Chris Wilson*	267/-21	Scott Harrington	267	Highland Springs CC	Springfield, MO	72/7,115
2011	Steve Friesen	262/-26	Gavin Coles	267	Highland Springs CC	Springfield, MO	72/7,115
2010			Jonas Blixt Jamie Lovemark Jason Schultz	268	Highland Springs CC	Springfield, MO	72/7,115
2009	Justin Bolli	267/-21	Chad Collins Derek Lamely	268	Highland Springs CC	Springfield, MO	72/7,115
2008	Colt Knost	262/-26	Webb Simpson	266	Highland Springs CC	Springfield, MO	72/7,115
Price (	Cutter Charity Championship Pr	esented by Dr. I	Pepper		, ,		
2007	Tom Scherrer	262/-26	Franklin Langham	266	Highland Springs CC	Springfield, MO	72/7,057
Price (	Cutter Charity Championship		-				
2006	Doug LaBelle II	261/-27	Nick Flanagan	263	Highland Springs CC	Springfield, MO	72/7,057
2005	Roger Tambellini	267/-21	Steven Bowditch Troy Matteson David Peoples Vance Veazey	268	Highland Springs CC	Springfield, MO	72/7,057
2004	Brad Ott	263/-25	Brandt Snedeker	264	Highland Springs CC	Springfield, MO	72/7,057
2003	Tom Carter	267/-21	Doug LaBelle II Roland Thatcher	268	Highland Springs CC	Springfield, MO	72/7,057
2002	Patrick Sheehan	269/-19	Eric Meeks Brian Wilson	271	Highland Springs CC	Springfield, MO	72/7,057
BUY.C	OM Ozarks Open						
2001	Steve Haskins	131/-13	Omar Uresti	132	Highland Springs CC	Springfield, MO	72/7,060
2000	00 Pat Perez* 270/-18		Pat Bates Mike Heinen	270	Highland Springs CC	Springfield, MO	72/7,060
NIKE (	Ozarks Open						
1999	Ryan Howison*	270/-18	Edward Fryatt	270	Highland Springs CC	Springfield, MO	72/7,058
1998	Anthony Painter	267/-21	Scott Dunlap	268	Highland Springs CC	Springfield, MO	72/7,058
1997	Chris DiMarco	204/-12	Robin Freeman	205	Highland Springs CC	Springfield, MO	72/7,058
1996	Stewart Cink*	272/-16	R.W. Eaks	272	Highland Springs CC	Springfield, MO	72/7,058
1995	Mike Schuchart*	271/-17	Stuart Appleby P.H. Horgan III	271	Highland Springs CC	Springfield, MO	72/7,058
1994	Jerry Haas	272/-16	Frank Conner	273	Highland Springs CC	Springfield, MO	72/7,058
1993	Tommy Tolles	271/-17	Bob Burns Bob May	273	Highland Springs CC	Springfield, MO	72/7,010
	ogan Greater Ozarks Open						
1992	Lennie Clements	205/-11	Tommy Tolles Ted Tryba	205	Highland Springs CC	Springfield, MO	72/7,058
1991	Rick Dalpos	201/-15	Kevin Sutherland	205	Highland Springs CC	Springfield, MO	72/7,058
1990	Jeff Cook	207/- 9	Olin Browne	207	Highland Springs CC	Springfield, MO	72/7,058



# Midwest Classic Presented by Cadillac



Winner: Shawn Stefani \$99,000.00 68-68-67-64 267 (-17)

Overland Park, KS August 16-19

Course: Nicklaus GC at LionsGate | 36-35-71/7,237

Round 1	Round 2	Round 3
Kevin Foley - 63 (-8)	Bryan DeCorso - 132 (-10)	Matt Weibring - 199 (-14)
Benoit Beisser - 65 (-6)	Benoit Beisser - 133 (-9)	James Nitties - 200 (-13)
Jason Gore - 65 (-6)	Christopher DeForest - 133 (-9)	Paul Claxton - 201 (-12)
Aaron Watkins - 65 (-6)	Kevin Foley - 133 (-9)	Bryan DeCorso - 201 (-12)
Matt Weibring - 65 (-6)	Paul Claxton - 134 (-8)	Christopher DeForest - 201 (-12)
Shawn Stefani - 68 (-3)	Russell Henley - 134 (-8)	Russell Henley - 201 (-12)
	James Nitties - 134 (-8)	Jamie Lovemark - 201 (-12)
	Brenden Pappas - 134 (-8)	Shawn Stefani - 203 (-10)
	Matt Weibring - 134 (-8)	, ,
	Shawn Stefani - 136 (-6)	

Cut: 67 players at 2-under-par 140 from a field of 156 professionals.

**Weather:** Thursday: A mix of sun and clouds. Winds N at 15-25 mph. High of 82. Play was suspended from 3:08-6:10 p.m. due to threatening weather in the area. Play was called for the night at 8:10, with 69 players still on the course. Friday: The remainder of the first round was completed at 10:04 a.m. Sunny and pleasant. Winds NNE at 6-12 mph. High of 80. Saturday: Mostly sunny and pleasant. Winds variable at 4-8 mph. High of 85. Sunday: Sunny and pleasant. Winds NE at 8-15 mph. High of 83.

#### Tournament Record:

258 - James Nitties (2011)

### **Current Course Record:**

60 - Nicklaus GC at LionsGate - Scott Dunlap (2011)

As **Shawn Stefani** said minutes after his victory, "When you win a lot of good things go your way." Tied with **Russell Henley** at 16-under and hitting his second shot at No. 18, Stefani's lob wedge flew over the flag, bounced off the mesh fencing at the base of the sky boxes and rolled back on the green, a mere 3 feet from the hole. His good fortune on the final hole resulted in a birdie moments later and the outright lead, which he never relinquished. His final-round, bogeyfree, 7-under-par 64 gave him a two-stroke victory over Henley and **Luke List** for his first Web.com Tour victory.

Shawn Stefani made just three bogeys over his final 61 holes.

**Michael Connell** turned in a remarkable tournament off the tee. He hit 51 of 56 fairways for an impressive 91.1 percent, one of the best efforts of the Web.com Tour year. Connell also made the 17th ace of the season when he drained a 4-iron from 212 yards on the second hole in the opening round.

After making a visit to Children's Mercy Hospital earlier in the week, 2010 cham-

pion **James Nitties** offered to donate \$20 for each birdie as well as \$100 for every eagle he made during the event to the hospital. He donated \$440 for his 22 birdies during the event.

Purse: \$550,000

**Matt Weibring**, who was the 54-hole leader before eventually tying for fourth, led all players in the event, with 24 birdies.

A pair of golfers who played collegiately nearby turned in nice showings, playing in the Kansas City area. **Robert Streb**, a Kansas State alum, fired a closing round, 6-under-par to tie for eighth. Also tying for eighth was **Jason Schultz**, who played his college golf at the University of Missouri. **Brice Gardiner**, who attended Missouri Western in nearby St. Joseph, bounced back from an opening-round 74 with three successive rounds in the 60s to post a tie for 11th.

**Duffy Waldorf** tied for 11th in what could have been his final start on the Web.com Tour. Waldorf turned 50 on August 20 and made his Champions Tour debut four days later at the Boeing Classic, where he tied for eighth.

#### **Tournament Results**

	Player	Score					<b>-</b>
Pos		Rnd1	Rnd2	Rnd3	Rnd4	Total	Earnings
1	Shawn Stefani	68	68	67	64	267/-17	99,000.00
T2	Russell Henley	68	66	67	68	269/-15	48,400.00
T2	Luke List	70	68	64	67	269/-15	48,400.00
T4	Tag Ridings	68	68	66	68	270/-14	24,200.00
T4	Matt Weibring	65	69	65	71	270/-14	24,200.00
T6	Luke Guthrie	69	67	70	65	271/-13	19,112.50
T6	Ben Martin	69	68	65	69	271/-13	19,112.50
T8	Jason Gore	65	70	68	69	272/-12	15,950.00
T8	Jason Schultz	68	67	68	69	272/-12	15,950.00
T8	Robert Streb	68	69	70	65	272/-12	15,950.00
T11	Guy Boros	71	69	65	68	273/-11	11,275.00
T11	Christopher DeForest	66	67	68	72	273/-11	11,275.00
T11	Scott Gardiner	70	68	65	70	273/-11	11,275.00

				Score			
Pos	Player	Rnd1	Rnd2	Rnd3	Rnd4	Total	Earnings
T11	Jamie Lovemark	72	66	63	72	273/-11	11,275.00
T11	James Nitties	68	66	66	73	273/-11	11,275.00
T11	Duffy Waldorf	70	65	69	69	273/-11	11,275.00
T17	Derek Fathauer	67	71	67	69	274/-10	8,250.00
T17	Brice Garnett	74	66	65	69	274/-10	8,250.00
T17	David Skinns	68	69	69	68	274/-10	8,250.00
T20	Lee Janzen	70	70	67	68	275/-9	5,767.15
T20	Cliff Kresge	72	68	67	68	275/-9	5,767.15
T20	Justin Bolli	68	68	68	71	275/-9	5,767.14
T20	Michael Connell	66	70	66	73	275/-9	5,767.14
T20	Louis de Jager	70	68	66	71	275/-9	5,767.14
T20	Bryan DeCorso	69	63	69	74	275/-9	5,767.14
T20	Hudson Swafford	70	67	68	70	275/-9	5,767.14
T27	Paul Claxton	67	67	67	75	276/-8	3,767.50
T27	Kevin Foley	63	70	72	71	276/-8	3,767.50
T27	Brad Fritsch	68	70	69	69	276/-8	3,767.50
T27	Jeff Gove	72	68	65	71	276/-8	3,767.50
T27	Bob Heintz	69	70	70	67	276/-8	3,767.50
T27	Doug LaBelle II	72	67	67	70	276/-8	3,767.50
T27	Martin Piller	72	69	68	68	276/-8	3,767.50
T27	Andy Winings	73	66	70	67	276/-8	•
	, ,						3,767.50
T35	Benoit Beisser	65	68	72 66	72 70	277/-7	2,750.00
T35	Mathias Gronberg	72	67	66	72	277/-7	2,750.00
T35	Bob May	71	69	66	71	277/-7	2,750.00
T35	Zechariah Potter	66	71	70	70	277/-7	2,750.00
T35	Darron Stiles	68	69	71	69	277/-7	2,750.00
T35	Andrew Svoboda	67	73	68	69	277/-7	2,750.00
T35	Jerod Turner	68	72	65	72	277/-7	2,750.00
T35	Omar Uresti	67	69	68	73	277/-7	2,750.00
T35	Tim Wilkinson	68	72	68	69	277/-7	2,750.00
T44	Joey McLister	69	70	68	71	278/-6	2,067.09
T44	Oscar Serna	72	68	69	69	278/-6	2,067.09
T44	Andre Metzger	69	67	66	76	278/-6	2,067.08
T44	Rob Oppenheim	69	69	66	74	278/-6	2,067.08
T44	Wes Roach	71	66	69	72	278/-6	2,067.08
T44	Ryan Yip	69	70	68	71	278/-6	2,067.08
T50	Brenden Pappas	69	65	70	75	279/-5	1,897.50
T50	Jin Park	70	70	70	69	279/-5	1,897.50
T50	Michael Putnam	68	69	72	70	279/-5	1,897.50
T53	Brad Adamonis	70	69	65	76	280/-4	1,787.50
T53	Scott Gutschewski	69	71	66	74	280/-4	1,787.50
T53	Scott Harrington	69	67	72	72	280/-4	1,787.50
T53	Tom Hoge	69	71	66	74	280/-4	1,787.50
T53	Aaron Watkins	65	71	71	73	280/-4	1,787.50
T58	Alex Aragon	70	70	70	71	281/-3	1,691.25
T58	Rahil Gangjee	68	71	70	72	281/-3	1,691.25
T60	Steven Alker	68	70	72	72	282/-2	1,622.50
T60	Robert Damron	69	68	68	77	282/-2	1,622.50
T60	Steve LeBrun	71	69	71	71	282/-2	1,622.50
T63	Clark Dennis	74	66	71	72	283/-1	1,553.75
T63	Peter Lonard	74 75	65	73	70	283/-1	1,553.75
T65		75 74	66	73 68	76	284/E	
	Nick Flanagan						1,498.75
T65	Sam Saunders	71	68	72 60	73 70	284/E	1,498.75
67	Paul Stankowski	71	67	69	78	285/1	1,457.50

The following players failed to complete the tournament: **CUT** – Andy Bare, Justin Hicks, Bio Kim, John Kimbell, Troy Merritt, Scott Parel, Alistair Presnell, Richard Scott, Ryan Spears, Jose Toledo, Diego Velasquez, Stuart Anderson, Notah Begay III, Josh Broadaway, Aaron Goldberg, Andres Gonzales, Travis Hampshire, Matt Harmon, Matt Hendrix, Jim Herman, Cameron Percy, Scott Sterling, Tyrone Van Aswegen, Matt Van Cleave, David Vanegas, Ron Whittaker, Paul Haley II, Will MacKenzie, Len Mattiace, Alex Prugh, James Sacheck, Brian Stuard, Will Wilcox, Jason Allred, Brian Anderson, Ben Briscoe, David Lingmerth, Ryan Linton, Adam Long, James Love, Tommy Medina, Andy Pope, Roger Tambellini, Nicholas Thompson, Charles Warren, Chris Wilson, Woody Austin, Bubba Dickerson, Skip Kendall, Fernando Mechereffe, Nate Smith, Marc Turnesa, Ryan Armour, Brad Elder, Chris Kilkenny, Brian Vranesh, Doug Barron, Jimmy Brandt, Raul Cortes, Jeff Curl, Erik Flores, Bronson La'Cassie, Michael Letzig, Brent Delahoussaye, Joe Durant, Ryan Hietala, Fran Quinn, Anthony Rodriguez, Dawie van der Walt, Brent Witcher, Tim Ailes, Kent Jones, Jonathon Krick, Steve Allan, Andrew Buckle, Alex Coe, Jeff Corr, Jeff Cuzzort, Sean Dougherty, Adam Hadwin, Johan de Beer, Chris Happ, Luke Varner, Kelly Gibson, Zach Rezentes, Zack Miller; **DQ** – Alan Wagner, John Chin, Reid Edstrom;

Year	Winner *-Playoff	Score	Runners Up	Score	Course	Location	Par Yardage
Midwe	st Classic Presented by Cadillac						
2012	Shawn Stefani	267/-17	Russell Henley Luke List	269	Nicklaus GC at LionsGate	Overland Park, KS	71/7,237
Midwe	st Classic Presented by Time Wa	rner Cable					
2011	James Nitties	258/-26	Jonas Blixt Nick Flanagan	263	Nicklaus GC at LionsGate	Overland Park, KS	71/7,237
Christ	mas In October Presented by Ka	nsas City C	rusaders				
2009	Michael Sim	264/-20	Josh Teater	266	Nicklaus GC at LionsGate	Overland Park, KS	71/7,230



## **News Sentinel Open Presented by Pilot**



Winner: Darron Stiles \$90,000.00 67-66-66-67 266 (-18)

Knoxville, TN August 23-26

Course: Fox Den CC | 35-36-71/7,071

Round 1 Ro	Round 2	Round 3
Alex Áragon - 65 (-6)	Erik Flores - 131 (-11) Mathias Gronberg - 133 (-9) Darron Stiles - 133 (-9) Hudson Swafford - 133 (-9) Shane Bertsch - 134 (-8) Kevin Foley - 134 (-8) Adam Hadwin - 134 (-8) Neal Lancaster - 134 (-8) Mill MacKenzie - 134 (-8) Dames Sacheck - 134 (-8) Patrick Sheehan - 134 (-8)	Darron Stiles - 199 (-14) Erik Flores - 200 (-13) Patrick Sheehan - 200 (-13) James Sacheck - 201 (-12) John Daly - 202 (-11) Scott Dunlap - 202 (-11) Adam Hadwin - 202 (-11) Kent Jones - 202 (-11) B.J. Staten - 202 (-11)

Cut: 75 players at 3-under-par 138 from a field of 156 professionals.

**Weather:** Thursday, Mostly sunny, Temperatures reached a high of 97, Winds light and variable, Friday, Mostly sunny, Temperatures reached into the high 80s. Winds light and variable Saturday: Partly cloudy, with a high of 88. Winds, light and variable at 8-10 mph. Sunday: Partly cloudy, with a high of 88. Winds, light and variable.

#### **Tournament Record:**

261 - Tim Conley (1993)

Current Course Record:

62 - Fox Den CC - Scott Gardiner (2012)

**Darron Stiles** defeated **Scott Gardiner**, **D.J. Brigman** and **Nicholas Thompson** by one stroke. Stiles fired a 4-under 67 in the final round, and his 266 (18-under) total was good enough for the win.

**Darron Stiles** became the 12th player in Web.com Tour history to win the same event twice when he won the News Sentinel Open. Stiles also won this event in 2002. The last player to accomplish the feat was **Nick Flanagan**, who won the BMW Charity Pro-Am in 2012, adding it to his 2007 title.

With the win **Darron Stiles** jumped up to eighth place on the money list, securing his 2013 PGA TOUR playing privileges.

**Scott Gardiner**, who shot a final round, 9-under 62, missed an 8-foot birdie putt on No. 18 that would have put him in a playoff with Stiles. Gardiner's 9-under-par 62 was good enough for a new course record at Fox Den Country Club.

Purse: \$500,000

**Nicholas Thompson's** 7-under 64 in the final round tied his season low round. Thompson also shot 64 at the Price Cutter Charity Championship.

**John Daly** tied for sixth in his first Web.com Tour start since playing in the 2011 Albertsons Boise Open, where he missed the cut.

This was the first year Fox Den Country Club played at par-71.

#### **Tournament Results**

Doo	Diover			Score			Earnings
Pos	Player	Rnd1	Rnd2	Rnd3	Rnd4	Total	Earnings
1	Darron Stiles	67	66	66	67	266/-18	90,000.00
T2	Scott Gardiner	67	70	68	62	267/-17	37,333.34
T2	D.J. Brigman	67	69	68	63	267/-17	37,333.33
T2	Nicholas Thompson	68	68	67	64	267/-17	37,333.33
5	Erik Flores	66	65	69	68	268/-16	20,000.00
T6	John Daly	70	66	66	67	269/-15	16,187.50
T6	Scott Dunlap	66	69	67	67	269/-15	16,187.50
T6	Brice Garnett	67	68	70	64	269/-15	16,187.50
T6	Jeff Gove	68	67	69	65	269/-15	16,187.50
T10	Adam Hadwin	68	66	68	68	270/-14	12,500.00
T10	Matt Weibring	71	67	65	67	270/-14	12,500.00
T10	Casey Wittenberg	63	72	69	66	270/-14	12,500.00

Player   Rind   Rind	10,500.00 8,250.00 8,250.00 8,250.00 8,250.00 8,250.00 8,250.00 5,825.00 5,825.00 5,825.00 5,825.00 4,028.58 4,028.57
T14         Josh Broadaway         66         72         67         67         272/-12           T14         Kevin Kisner         67         71         70         64         272/-12           T14         Cliff Kresge         70         68         69         65         272/-12           T14         James Sacheck         69         65         67         71         272/-12           T14         James Sacheck         68         70         64         70         272/-12           T14         Dawie Sacheck         68         70         64         70         272/-12           T14         Dawie Sacheck         68         70         64         70         272/-12           T14         Dawie Sacheck         68         870         67         67         272/-12           T14         Dawie Alexandre         68         69         69         67         67         272/-12           T20         Math Davidson         69         70         66         68         273/-11           T20         Michael Putnam         68         69         68         68         273/-11           T20         Alexandre Rocha         67	8,250.00 8,250.00 8,250.00 8,250.00 8,250.00 8,250.00 5,825.00 5,825.00 5,825.00 4,028.58 4,028.57
T14         Kevin Kisner         67         71         70         64         272/-12           T14         Cliff Kresge         70         68         69         65         272/-12           T14         James Sacheck         69         65         67         71         272/-12           T14         B.J. Staten         68         70         64         70         272/-12           T14         Dawie van der Walt         69         69         67         67         272/-12           T14         Dawie van der Walt         69         69         67         67         272/-12           T20         Gavin Coles         68         70         67         68         273/-11           T20         Matt Davidson         69         70         66         68         273/-11           T20         Michael Putnam         68         69         66         68         273/-11           T20         Michael Putnam         68         69         66         73         66         273/-11           T20         Alexandre Rocha         67         69         70         67         273/-11           T24         Brian Stuard         69	8,250.00 8,250.00 8,250.00 8,250.00 8,250.00 5,825.00 5,825.00 5,825.00 4,028.58 4,028.57
T14         Cliff Kresge         70         68         69         65         272/-12           T14         James Sacheck         69         65         67         71         272/-12           T14         B.J. Staten         68         70         64         70         272/-12           T14         Dawie van der Walt         69         69         67         67         272/-12           T20         Gavin Coles         68         70         67         68         273/-11           T20         Matt Davidson         69         70         66         68         273/-11           T20         Matt Davidson         69         70         66         68         273/-11           T20         Matt Davidson         69         70         66         68         273/-11           T20         Matt Davidson         69         68         69         68         82         273/-11           T20         Alexandre Rocha         67         69         70         67         273/-11           T20         Alexandre Rocha         67         69         70         67         273/-11           T24         Brian Stuard         68	8,250.00 8,250.00 8,250.00 8,250.00 5,825.00 5,825.00 5,825.00 4,028.58 4,028.57
T14       James Sacheck       69       65       67       71       272/-12         T14       B.J. Staten       68       70       64       70       272/-12         T14       Dawie van der Walt       69       69       67       67       272/-12         T20       Gavin Coles       68       70       67       68       273/-11         T20       Matt Davidson       69       70       66       68       273/-11         T20       Michael Putnam       68       69       68       68       273/-11         T20       Michael Putnam       68       69       68       68       273/-11         T20       Alexandre Rocha       67       69       70       67       273/-11         T20       Alexandre Rocha       67       69       70       67       273/-11         T20       Alexandre Rocha       67       69       70       67       273/-11         T22       Brian Stuard       69       66       73       66       274/-10         T24       Brian Stuard       69       66       67       70       274/-10         T24       Jettin Bolli       72 <td< td=""><td>8,250.00 8,250.00 8,250.00 5,825.00 5,825.00 5,825.00 4,028.58 4,028.57</td></td<>	8,250.00 8,250.00 8,250.00 5,825.00 5,825.00 5,825.00 4,028.58 4,028.57
T14         B.J. Staten         68         70         64         70         272/-12           T14         Dawie van der Walt         69         69         67         67         272/-12           T20         Gavin Coles         68         70         67         68         273/-11           T20         Matt Davidson         69         70         66         68         273/-11           T20         Michael Putnam         68         69         68         68         273/-11           T20         Alexandre Rocha         67         69         70         67         273/-11           T20         Alexandre Rocha         67         69         70         67         273/-11           T20         Alexandre Rocha         67         69         70         67         273/-11           T24         Brian Stuard         69         66         73         66         274/-10           T24         Brian Stuard         69         66         68         70         70         274/-10           T24         Justin Bolli         72         66         67         69         274/-10           T24         Justin Bolli         72	8,250.00 8,250.00 5,825.00 5,825.00 5,825.00 5,825.00 4,028.58 4,028.57
T14         Dawie van der Walt         69         69         67         67         272/-12           T20         Gavin Coles         68         70         67         68         273/-11           T20         Matt Davidson         69         70         66         68         273/-11           T20         Michael Putnam         68         69         68         68         273/-11           T20         Alexandre Rocha         67         69         70         67         273/-11           T20         Alexandre Rocha         67         69         70         67         273/-11           T20         Alexandre Rocha         67         69         70         67         273/-11           T24         Brian Stuard         69         66         73         66         274/-10           T24         Brian Stuard         66         68         70         70         274/-10           T24         Justin Bolli         72         66         67         69         274/-10           T24         Jeff Corr         68         67         72         67         274/-10           T24         Jathan Green         68         71	8,250.00 5,825.00 5,825.00 5,825.00 5,825.00 4,028.58 4,028.57
T20       Matt Davidson       69       70       66       68       273/-11         T20       Michael Putnam       68       69       68       68       273/-11         T20       Alexandre Rocha       67       69       70       67       273/-11         T24       Brian Stuard       69       66       73       66       274/-10         T24       Shane Bertsch       66       68       70       70       274/-10         T24       Justin Bolli       72       66       67       69       274/-10         T24       Justin Bolli       72       66       67       69       274/-10         T24       Justin Bolli       72       66       67       72       274/-10         T24       Justin Bolli       68       67       72       67       274/-10         T24       Justin Bolli       68       67       72       67       274/-10         T24       Nathan Green       68       71       68       67       274/-10         T24       Nathan Green       68       72       68       69       274/-10         T24       Jin Park       70       69       <	5,825.00 5,825.00 5,825.00 4,028.58 4,028.57
T20         Michael Putnam         68         69         68         68         273/-11           T20         Alexandre Rocha         67         69         70         67         273/-11           T24         Brian Stuard         69         66         73         66         274/-10           T24         Shane Bertsch         66         68         70         70         274/-10           T24         Justin Bolli         72         66         67         69         274/-10           T24         Justin Bolli         72         66         67         69         274/-10           T24         Justin Bolli         72         66         67         69         274/-10           T24         Jeff Corr         68         67         72         67         274/-10           T24         Nathan Green         68         71         68         67         274/-10           T24         Jin Park         70         69         67         68         274/-10           T31         Paul Claxton         66         69         72         68         275/-9           T31         Reid Edstrom         69         69         70	5,825.00 5,825.00 5,825.00 4,028.58 4,028.57
T20       Alexandre Rocha       67       69       70       67       273/-11         T24       Brian Stuard       69       66       73       66       274/-10         T24       Shane Bertsch       66       68       70       70       274/-10         T24       Justin Bolli       72       66       67       69       274/-10         T24       Jeff Corr       68       67       72       67       274/-10         T24       Jeff Corr       68       67       72       67       274/-10         T24       Nathan Green       68       71       68       67       274/-10         T24       Doug LaBelle II       65       72       68       69       274/-10         T24       Jin Park       70       69       67       68       274/-10         T31       Paul Claxton       66       69       72       68       275/-9         T31       Reid Edstrom       69       69       70       67       275/-9         T31       Fabian Gomez       69       70       69       67       275/-9         T31       Aron Price       68       71       70	5,825.00 4,028.58 4,028.57
T24       Brian Stuard       69       66       73       66       274/-10         T24       Shane Bertsch       66       68       70       70       274/-10         T24       Justin Bolli       72       66       67       69       274/-10         T24       Jeff Corr       68       67       72       67       274/-10         T24       Nathan Green       68       71       68       67       274/-10         T24       Doug LaBelle II       65       72       68       69       274/-10         T24       Jin Park       70       69       67       68       274/-10         T31       Paul Claxton       66       69       72       68       274/-10         T31       Reid Edstrom       69       69       70       67       275/-9         T31       Aaron Goldberg       66       72       70       67       275/-9         T31       Fabian Gomez       69       70       69       67       275/-9         T31       Tag Ridings       68       68       70       69       275/-9         T31       Tag Ridings       68       68       68	4,028.58 4,028.57
T24       Shane Bertsch       66       68       70       70       274/-10         T24       Justin Bolli       72       66       67       69       274/-10         T24       Jeff Corr       68       67       72       67       274/-10         T24       Nathan Green       68       71       68       67       274/-10         T24       Doug LaBelle II       65       72       68       69       274/-10         T24       Jin Park       70       69       67       68       274/-10         T31       Paul Claxton       66       69       72       68       274/-10         T31       Reid Edstrom       69       69       70       67       275/-9         T31       Aaron Goldberg       66       72       70       67       275/-9         T31       Fabian Gomez       69       70       69       67       275/-9         T31       Tag Ridings       68       71       70       66       275/-9         T31       Tag Ridings       68       68       70       69       275/-9         T31       Tyrone Van Aswegen       67       68       68	4,028.57
T24         Justin Bolli         72         66         67         69         274/-10           T24         Jeff Corr         68         67         72         67         274/-10           T24         Nathan Green         68         71         68         67         274/-10           T24         Doug LaBelle II         65         72         68         69         274/-10           T24         Jin Park         70         69         67         68         274/-10           T31         Paul Claxton         66         69         72         68         275/-9           T31         Reid Edstrom         69         69         70         67         275/-9           T31         Aaron Goldberg         66         72         70         67         275/-9           T31         Fabian Gomez         69         70         69         67         275/-9           T31         Aron Price         68         71         70         66         275/-9           T31         Tag Ridings         68         68         70         69         275/-9           T31         Tyrone Van Aswegen         67         68         69	
T24         Jeff Corr         68         67         72         67         274/-10           T24         Nathan Green         68         71         68         67         274/-10           T24         Doug LaBelle II         65         72         68         69         274/-10           T24         Jin Park         70         69         67         68         274/-10           T31         Paul Claxton         66         69         72         68         275/-9           T31         Reid Edstrom         69         69         70         67         275/-9           T31         Aaron Goldberg         66         72         70         67         275/-9           T31         Fabian Gomez         69         70         69         67         275/-9           T31         Aron Price         68         71         70         66         275/-9           T31         Tag Ridings         68         68         70         69         275/-9           T31         Peter Tomasulo         68         68         68         71         275/-9           T31         Tim Wilkinson         71         68         68	4,028.57
T24       Nathan Green       68       71       68       67       274/-10         T24       Doug LaBelle II       65       72       68       69       274/-10         T24       Jin Park       70       69       67       68       274/-10         T31       Paul Claxton       66       69       72       68       275/-9         T31       Reid Edstrom       69       69       70       67       275/-9         T31       Aaron Goldberg       66       72       70       67       275/-9         T31       Fabian Gomez       69       70       69       67       275/-9         T31       Aron Price       68       71       70       66       275/-9         T31       Tag Ridings       68       68       70       69       275/-9         T31       Peter Tomasulo       68       68       68       71       275/-9         T31       Tyrone Van Aswegen       67       68       68       69       71       275/-9         T31       Lee Williams       68       69       67       71       275/-9	
T24         Doug LaBelle II         65         72         68         69         274/-10           T24         Jin Park         70         69         67         68         274/-10           T31         Paul Claxton         66         69         72         68         275/-9           T31         Reid Edstrom         69         69         70         67         275/-9           T31         Aaron Goldberg         66         72         70         67         275/-9           T31         Fabian Gomez         69         70         69         67         275/-9           T31         Aron Price         68         71         70         66         275/-9           T31         Tag Ridings         68         68         70         69         275/-9           T31         Peter Tomasulo         68         68         68         71         275/-9           T31         Tyrone Van Aswegen         67         68         69         71         275/-9           T31         Tim Wilkinson         71         68         68         68         275/-9           T31         Lee Williams         68         69         67	4,028.57
T24       Jin Park       70       69       67       68       274/-10         T31       Paul Claxton       66       69       72       68       275/-9         T31       Reid Edstrom       69       69       70       67       275/-9         T31       Aaron Goldberg       66       72       70       67       275/-9         T31       Fabian Gomez       69       70       69       67       275/-9         T31       Aron Price       68       71       70       66       275/-9         T31       Tag Ridings       68       68       70       69       275/-9         T31       Peter Tomasulo       68       68       68       71       275/-9         T31       Tyrone Van Aswegen       67       68       69       71       275/-9         T31       Tim Wilkinson       71       68       68       68       275/-9         T31       Lee Williams       68       69       67       71       275/-9	4,028.57
T31       Paul Claxton       66       69       72       68       275/-9         T31       Reid Edstrom       69       69       70       67       275/-9         T31       Aaron Goldberg       66       72       70       67       275/-9         T31       Fabian Gomez       69       70       69       67       275/-9         T31       Aron Price       68       71       70       66       275/-9         T31       Tag Ridings       68       68       70       69       275/-9         T31       Peter Tomasulo       68       68       68       71       275/-9         T31       Tyrone Van Aswegen       67       68       69       71       275/-9         T31       Tim Wilkinson       71       68       68       68       275/-9         T31       Lee Williams       68       69       67       71       275/-9	4,028.57
T31         Reid Edstrom         69         69         70         67         275/-9           T31         Aaron Goldberg         66         72         70         67         275/-9           T31         Fabian Gomez         69         70         69         67         275/-9           T31         Aron Price         68         71         70         66         275/-9           T31         Tag Ridings         68         68         70         69         275/-9           T31         Peter Tomasulo         68         68         68         71         275/-9           T31         Tyrone Van Aswegen         67         68         69         71         275/-9           T31         Tim Wilkinson         71         68         68         68         275/-9           T31         Lee Williams         68         69         67         71         275/-9	4,028.57
T31       Aaron Goldberg       66       72       70       67       275/-9         T31       Fabian Gomez       69       70       69       67       275/-9         T31       Aron Price       68       71       70       66       275/-9         T31       Tag Ridings       68       68       70       69       275/-9         T31       Peter Tomasulo       68       68       68       71       275/-9         T31       Tyrone Van Aswegen       67       68       69       71       275/-9         T31       Tim Wilkinson       71       68       68       68       275/-9         T31       Lee Williams       68       69       67       71       275/-9	2,850.00
T31       Fabian Gomez       69       70       69       67       275/-9         T31       Aron Price       68       71       70       66       275/-9         T31       Tag Ridings       68       68       70       69       275/-9         T31       Peter Tomasulo       68       68       68       71       275/-9         T31       Tyrone Van Aswegen       67       68       69       71       275/-9         T31       Tim Wilkinson       71       68       68       68       275/-9         T31       Lee Williams       68       69       67       71       275/-9	2,850.00
T31       Aron Price       68       71       70       66       275/-9         T31       Tag Ridings       68       68       70       69       275/-9         T31       Peter Tomasulo       68       68       68       71       275/-9         T31       Tyrone Van Aswegen       67       68       69       71       275/-9         T31       Tim Wilkinson       71       68       68       68       275/-9         T31       Lee Williams       68       69       67       71       275/-9	2,850.00 2,850.00
T31     Tag Ridings     68     68     70     69     275/-9       T31     Peter Tomasulo     68     68     68     71     275/-9       T31     Tyrone Van Aswegen     67     68     69     71     275/-9       T31     Tim Wilkinson     71     68     68     68     275/-9       T31     Lee Williams     68     69     67     71     275/-9	2,850.00 2,850.00
T31     Peter Tomasulo     68     68     68     71     275/-9       T31     Tyrone Van Aswegen     67     68     69     71     275/-9       T31     Tim Wilkinson     71     68     68     68     275/-9       T31     Lee Williams     68     69     67     71     275/-9	2,850.00
T31     Tyrone Van Aswegen     67     68     69     71     275/-9       T31     Tim Wilkinson     71     68     68     275/-9       T31     Lee Williams     68     69     67     71     275/-9	2,850.00
T31     TÎm Wilkinson     71     68     68     275/-9       T31     Lee Williams     68     69     67     71     275/-9	2,850.00
T31 Lee Williams 68 69 67 71 275/-9	2,850.00
	2,850.00
191 SIEVE MIGH	2,042.86
T41 Brad Fritsch 66 70 71 69 276/-8	2,042.86
T41 Mathias Gronberg 69 64 74 69 276/-8	2,042.86
T41 Steve LeBrun 70 69 70 67 276/-8	2,042.86
T41 Robert Streb 68 70 69 69 276/-8	2,042.86
T41 Kent Jones 70 66 66 74 276/-8	2,042.85
T41 Hudson Swafford 67 66 70 73 276/-8	2,042.85
T48 Tommy Biershenk 69 70 67 71 277/-7	1,712.50
T48 Glen Day 66 70 70 71 277/-7	1,712.50
T48         Christopher DeForest         69         67         68         73         277/-7	1,712.50
T48 Kevin Foley 65 69 69 74 277/-7	1,712.50
T48 Lee Janzen 65 72 69 71 277/-7	1,712.50
T48 Russell Knox 70 68 70 69 277/-7	1,712.50 1,712.50
T48     Peter Lonard     69     68     71     69     277/-7       T48     Ben Martin     72     66     72     67     277/-7	1,712.50
T56 Russell Henley 69 69 69 71 278/-6	1,575.00
T56 Will MacKenzie 65 69 74 70 278/-6	1,575.00
T56 Jerod Turner 70 69 69 70 278/-6	1,575.00
T59 Travis Hampshire 71 68 70 70 279/-5	1,500.00
T59 Matt Hendrix 68 69 70 72 279/-5	1,500.00
T59 Len Mattiace 71 68 67 73 279/-5	1,500.00
T62 Alex Aragon 65 70 73 72 280/-4	1,412.50
T62 Neal Lancaster 68 66 73 73 280/-4	1,412.50
T62 Michael Letzig 66 70 71 73 280/-4	1,412.50
T62 Ron Whittaker 71 68 70 71 280/-4	1,412.50
T66 Jeff Curl 68 69 73 71 281/-3	1,325.00
T66 Philip Pettitt, Jr. 71 68 69 73 281/-3	1,325.00
T66 David Skinns 67 72 74 68 281/-3	1,325.00
T69 Alex Coe 66 70 74 72 282/-2	1,262.50
T69 Andy Pope 70 69 69 74 282/-2	1,262.50
T71 Guy Boros 70 68 74 71 283/-1	1,212.50
T71 Wes Roach 68 69 71 75 283/-1	1,212.50
73 Bryan DeCorso 69 67 73 77 286/2	1,175.00
74 Brett Wetterich 68 71 74 74 287/3	
75 Bronson La'Cassie 72 67 77 73 289/5	1,150.00 1,125.00

The following players failed to complete the tournament: **CUT** – Andy Bare, Camilo Benedetti, Joseph Bramlett, Jim Herman, Matt Jones, Danny Lee, David Lingmerth, Edward Loar, Alistair Presnell, Richard Scott, Scott Sterling, Aaron Watkins, Michael Connell, Bubba Dickerson, James Hahn, Skip Kendall, John Kimbell, James Nitties, Alex Prugh, Shawn Stefani, Diego Velasquez, Garrett Willis, Brian Anderson, Nick Flanagan, Rahil Gangjee, Mathew Goggin, Hunter Hamrick, Luke List, Rob Oppenheim, Oscar Serna, Joey Snyder III, Will Wilcox, Andy Winings, Steven Bowditch, Andrew Buckle, Daniel Chopra, Brad Elder, Adam Long, Fernando Mechereffe, Chris Smith, Nate Smith, Omar Uresti, Chris Wilson, Doug Barron, Marco Dawson, Louis de Jager, Joe Durant, Steve Friesen, Tom Hoge, Cameron Percy, Jonathan Randolph, Chris Riley, Steven Alker, Craig Bowden, Robert Damron, Brent Delahoussaye, Scott Moran, Jim Renner, Jason Schultz, Kyle Thompson, Sung Kang, Brenden Pappas, Tim Petrovic, Ben Briscoe, Chase Carroll, Kevin Johnson, Scott Parel, Andres Gonzales, Audie Johnson, Ryan Armour, Chad Collins, James Love, Jamie Lovemark, Mark Silvers, Charles Warren, Scott Brown, Bio Kim, Martin Piller, Sam Saunders, Derek Fathauer;

Year	Winner *-Playoff	Score	Runners Up	Score	Course	Location	Par Yardage
News	Sentinel Open Presented by Pilot						
2012	Darron Stiles	266/-18	D.J. Brigman Scott Gardiner Nicholas Thompson	267	Fox Den CC	Knoxville, TN	71/7,071
2011 <b>Knoxy</b>	Kirk Triplett ille News Sentinel Open	267/-21	Marco Dawson	269	Fox Den CC	Knoxville, TN	72/7,110
2010	Chris Kirk	268/-20	Travis Bertoni	270	Fox Den CC	Knoxville, TN	72/7,110
	ille Open Presented by Food City			-		,	. , -
2009	Kevin Johnson*	268/-20	Bradley Iles	268	Fox Den CC	Knoxville, TN	72/7,110
2008	Jarrod Lyle*	269/-19	Chris Kirk	269	Fox Den CC	Knoxville, TN	72/7,110
2007	Chez Reavie	271/-17	Kyle McCarthy	274	Fox Den CC	Knoxville, TN	72/7,110
2006	Hunter Haas	269/-19	Gary Christian Parker McLachlin	274	Fox Den CC	Knoxville, TN	72/7,110
2005 <b>Knoxv</b>	Kim Felton ille Open	277/-11	David Peoples	278	Fox Den CC	Knoxville, TN	72/7,142
2004	Hunter Haas*	275/-13	Shane Bertsch Justin Bolli	275	Fox Den CC	Knoxville, TN	72/7,142
2003	Vaughn Taylor*	268/-20	Joe Ogilvie	268	Fox Den Country Club	Knoxville, TN	72/7,142
2002	Darron Stiles	272/-16	Aaron Baddeley Steve Ford	273	Fox Den Country Club	Knoxville, TN	72/7,142
BUY.C	OM Knoxville Open						
2001	Heath Slocum	265/-23	Keoke Cotner Joe Daley	271	Fox Den Country Club	Knoxville, TN	72/7,142
2000	J.J. Henry	273/-15	Tripp Isenhour Spike McRoy Gene Sauers Chris Smith	274	Fox Den Country Club	Knoxville, TN	72/7,142
NIKE	Knoxville Open		Offino Offinia				
1999	Jeff Gove	277/-11	Marco Dawson Glen Hnatiuk Carl Paulson	278	Fox Den Country Club	Knoxville, TN	72/7,142
1998	Robin Freeman*	270/-18	Ryan Howison	270	Three Ridges GC	Knoxville, TN	72/7,035
1997	Dave Rummells	271/-17	Matt Gogel Terry Price	273	Three Ridges GC	Knoxville, TN	72/7,035
1996	Eric Johnson	272/-16	Patrick Lee Matt Peterson	274	Three Ridges GC	Knoxville, TN	72/7,035
1995	Tom Scherrer*	275/-13	Mike Sposa	275	Three Ridges GC	Knoxville, TN	72/6,855
1994	Vic Wilk	275/- 9	Bill J. Murchison	276	Willow Creek GC	Knoxville, TN	71/7,127
1993	Tim Conley	261/-23	Jerry Haas Larry Silveira Tommy Tolles Greg Whisman	268	Willow Creek GC	Knoxville, TN	71/6,869
	ogan Knoxville Open						
1992	Brian Henninger	200/-13	Curt Byrum Tom R. Shaw Rick Todd	202	Willow Creek GC	Knoxville, TN	71/6,869
1991	Frank Conner	198/-15	Perry Arthur Paul Goydos	199	Willow Creek GC	Knoxville, TN	71/6,869
1990	Jeff Maggert	202/-11	Greg Ladehoff	202	Willow Creek GC	Knoxville, TN	71/6,869



## Mylan Classic



Winner: Robert Streb \$108,000.00 64-69-69-64 266 (-18)

Canonsburg, PA August 30-September 02

Course: Southpointe Golf Club | 35-36-71/6,951

Round 1	Round 2	Round 3
Edward Loar - 64 (-7) Robert Streb - 64 (-7) David Lingmerth - 65 (-6) Marc Turnesa - 65 (-6) Casey Wittenberg - 65 (-6)	Brad Fritsch - 130 (-12) Cliff Kresge - 131 (-11) Casey Wittenberg - 132 (-10) Edward Loar - 133 (-9) Robert Streb - 133 (-9)	Cliff Kresge - 201 (-12) Brad Fritsch - 202 (-11) Robert Streb - 202 (-11) Nicholas Thompson - 202 (-11) Jason Allred - 203 (-10) Kevin Kisner - 203 (-10) Matt Weibring - 203 (-10)

Cut: 61 players at 2-under-par 140 from a field of 156 professionals.

**Weather:** Thursday: Sunny. Winds SW at 5-10 mph. High of 84. Friday: Mostly sunny and hot. SW and W winds light at 10-20 mph. High of 93. Saturday: Partly sunny, with scattered showers and storms in the evening. Rainfall totaled half an inch. Winds S at 3-8 mph. High of 86. Sunday: Mostly cloudy. Winds S at 5 mph. High of 77.

#### Tournament Record:

266 - Robert Streb (2012) Current Course Record:

62 - Southpointe Golf Club - Brad Adamonis (2011), Kevin Kisner (2011), Danny Lee (2011)

Rookie **Robert Streb** fired a 7-under 64 in the final round to finish with a tournament-record, 18-under-par total and win by four strokes. Streb was only one shot back to start the day and assumed the lead with five birdies on the front nine at Southpointe Golf Club. The former Kansas State star then proceeded to hit every fairway on the back and added three more birdies to cruise to his first career win.

**Robert Streb**'s first-place check of \$108,000 pushed his season total to \$253,491, more than enough to secure a spot among "The 25" leading money-winners for the year. Streb jumped from No. 23 to No. 4 on the money list.

**Robert Streb** became the third consecutive tournament winner at the Mylan Classic to post all four rounds in the 60s.

**John Chin** and **Aaron Goldberg** both eagled the par-4 in Saturday's third round while while playing in consecutive groups. Chin holed a wedge from 127 yards on the hole. Minutes later Goldberg dunked his second shot from 98 yards.

Canada's **Brad Fritsch** led by one stroke at the halfway point, marking only the second time in his 88 career starts he has been atop the standings after 36 holes. Both leads have come in Pennsylvania. The previous lead came at the

2006 Northeast Pennsylvania Classic near Scranton.

Australia's **Nick Flanagan** reeled off seven consecutive birdies during the second round, which was the second time in his career he chalked up seven straight. Flanagan also made seven in a row at the 2006 Price Cutter Charity Championship.

Purse: \$600,000

**Patrick Sheehan** missed the cut by one stroke after a second-day 74 that included a quintuple bogey-10 on his scorecard. Sheehan hit one ball out of bounds, whiffed another in some tall grass, hit another one in the water and then three-putted for his 10 at the 540-yard, eighth hole, his second-to-last of the day.

**Kevin Kisner**, winner of the inaugural event in 2010, fired an even-par 71 in Friday's second round despite playing his final seven holes without a putter. Kisner damaged his club following a three-putt, double bogey at the 11th hole. "I placed it in my bag with a little bit of emphasis," Kisner said with a chuckle. Kisner used a driver to putt the rest of the way in and played the final seven holes in 1-under par.

**Jon Mills**, who lives about 90 miles from the course, had a hole-in-one during the opening round. Mills aced the 189-yard, third hole using a 6-iron.

#### **Tournament Results**

	Diover		Familian				
Pos	Player	Rnd1	Rnd2	Rnd3	Rnd4	Total	Earnings
1	Robert Streb	64	69	69	64	266/-18	108,000.00
T2	Brad Fritsch	66	64	72	68	270/-14	44,800.00
							Continued on next page

				Score			
Pos	Player	Rnd1	Rnd2	Rnd3	Rnd4	Total	Earnings
T2	Cliff Kresge	66	65	70	69	270/-14	44,800.00
T2	Matt Weibring	71	63	69	67	270/-14	44,800.00
5	Ben Kohles	68	70	66	67	271/-13	24,000.00
6	Nicholas Thompson	67	67	68	70	272/-12	21,600.00
T7	John Chin	66	69	70	68	273/-11	17,460.00
T7	Justin Hicks	67	70	71	65	273/-11	17,460.00
T7	Kevin Kisner	66	71	66	70	273/-11	17,460.00
T7	Will MacKenzie	66	72	68	67	273/-11	17,460.00
T7	Dawie van der Walt	69	70	66	68	273/-11	17,460.00
T12	Jason Allred	70	68	65	71	274/-10	12,600.00
T12	Steve Friesen	69	69	69	67	274/-10	12,600.00
T12	James Hahn	70	70	68	66	274/-10	12,600.00
T15	Scott Gardiner	70	68	68	69	275/-9	9,900.00
T15	Jim Herman	70	68	72	65	275/-9	9,900.00
T15	Edward Loar	64	69	74	68	275/-9	9,900.00
T15	Peter Lonard	69	65	74	67	275/-9	9,900.00
T19	Steven Alker	68	71	67	70	276/-8	7,800.00
T19	Nate Smith	67	73	66	70	276/-8	7,800.00
T19	Casey Wittenberg	65	67	72	72	276/-8	7,800.00
T22	Joseph Bramlett	70	66	72	69	277/-7	6,000.00
T22	Richard H Lee	68	67	71	71	277/-7	6,000.00
T22	Jin Park	70	70	67	70	277/-7	6,000.00
T22	Shawn Stefani	68	72	71	66	277/-7	6,000.00
T26	Derek Fathauer	69	71	68	70	278/-6	4,069.10
T26	Steve Allan	70	70	69	69	278/-6	4,069.09
T26	Paul Claxton	67	70	73	68	278/-6	4,069.09
T26	Scott Dunlap	68	71	69	70	278/-6	4,069.09
T26	Aaron Goldberg	67	70	72	69	278/-6	4,069.09
T26	Jeff Gove	70	69	68	71	278/-6	4,069.09
T26	David Lingmerth	65	72	70	71	278/-6	4,069.09
T26	Cameron Percy	67	73	69	69	278/-6	4,069.09
T26	Wes Roach	67	70	70	71	278/-6	4,069.09
T26	Brian Stuard	66	72	71	69	278/-6	4,069.09
T26	Hudson Swafford	69	69	66	74	278/-6	4,069.09
T37	Aron Price	71	69	69	70	279/-5	3,060.00
T37	Michael Sim	69	67	70	73	279/-5	3,060.00
T37	Marc Turnesa	65	72	70	72	279/-5	3,060.00
T37	Tim Wilkinson	71	68	73	67	279/-5	3,060.00
T41	Adam Long	70	70	69	72	281/-3	2,580.00
T41	James Sacheck	68	69	71	73	281/-3	2,580.00
T41	Scott Sterling	70	70	70	71	281/-3	2,580.00
T41	Chris Wilson	71	69	68	73	281/-3	2,580.00
T45	Jeff Cuzzort	70	69	74	69	282/-2	2,310.00
T45	Philip Pettitt, Jr.	70	67	73	72	282/-2	2,310.00
T47	Guy Boros	70	68	75	70	283/-1	2,136.00
T47	Tom Hoge	69	70	72	72	283/-1	2,136.00
T47	Michael Letzig	67	73	75 70	68	283/-1	2,136.00
T47	Roger Sloan	70	69	73	71	283/-1	2,136.00
T47	Steve Wheatcroft	73	67	69	74 75	283/-1	2,136.00
T52	Brad Adamonis	68	72 60	69 70	75 60	284/E	1,995.00
T52	Andy Bare	71	69 70	76	68 75	284/E	1,995.00
T52	Kevin Johnson	68	70	71	75 74	284/E	1,995.00
T52	Danny Lee	68	69	76	71	284/E	1,995.00
56	Anthony Rodriguez	68	71	75 75	72	286/2	1,920.00
T57	Rahil Gangjee	67	73	75 75	72	287/3	1,860.00
T57	Jason Gore	70	69	75	73	287/3	1,860.00
T57	Andy Winings	73	67	74	73	287/3	1,860.00
60	Jeff Quinney	73	66	76	73	288/4	1,800.00

The following players failed to complete the tournament: **CUT** – Alex Aragon, Camilo Benedetti, D.J. Brigman, Josh Broadaway, Christopher DeForest, Nick Flanagan, Matt Hendrix, Lee Janzen, Michael Jensen, Sung Kang, Rob Oppenheim, Michael Putnam, Fran Quinn, Patrick Sheehan, Darron Stiles, Bubba Dickerson, Nathan Green, Bronson La'Cassie, James Love, Richard Scott, Jose Toledo, Tyrone Van Aswegen, Brett Wetterich, Brian Anderson, Scott Brown, Chad Collins, Robert Damron, Clark Dennis, Matt Harmon, Jamie Lovemark, Troy Merritt, Kyle Reifers, Roger Tambellini, Diego Velasquez, Jeff Corr, Brent Delahoussaye, Kevin Foley, Luke Guthrie, Paul Haley II, Travis Hampshire, John Kimbell, Frank Lickliter II, Jon Mills, Tim Petrovic, B.J. Staten, Jerod Turner, Will Wilcox, Craig Bowden, Steven Bowditch, Daniel Chopra, Jeff Curl, Russell Henley, Fernando Mechereffe, Omar Uresti, Brian Vranesh, Brice Garnett, Kent Jones, Andy Pope, Alex Prugh, Andrew Svoboda, Stuart Anderson, Alex Coe, Brad Elder, Adam Hadwin, Martin Piller, Jim Renner, David Bradshaw, Alistair Presnell, Fabian Gomez, Joseph Juszczyk, Joel Kribel, Len Mattiace, Sam Saunders, Ryan Yip, Bryan DeCorso, Paul Stankowski, Brent Witcher, Jimmy Brandt, Phillip Choi, Adam Corson, Devin Gee, Chris Baryla, Joey Snyder III, Peter Tomasulo, Andrew Buckle, Scott Gutschewski, Benoit Beisser, Joe Boros, Ryan Armour, Johnny DelPrete; **W/D** – Erik Flores, Reid Edstrom, Lee Williams, Brenden Pappas, Doug Barron; **DQ** – Oscar Serna;

Year	Winner *-Playoff	Score	Runners Up	Score	Course	Location	Par Yardage
Mylan	Classic						
2012	Robert Streb	266/-18	Brad Fritsch Cliff Kresge Matt Weibring	270	Southpointe Golf Club	Canonsburg, PA	71/6,951
2011	Gary Christian	267/-17	John Mallinger	268	Southpointe Golf Club	Canonsburg, PA	71/6,951
Mylan	Classic presented by CONSOL Ener	gy	-			-	
2010	Kevin Kisner	271/-13	Geoffrey Sisk	272	Southpointe Golf Club	Canonsburg, PA	71/6,946



## **Albertsons Boise Open Presented by Kraft**



Winner: Luke Guthrie \$130,500.00 64-71-62-65 262 (-22)

Boise, ID
September 13-16
Purse: \$725,000

Course: Hillcrest CC | 36-35-71/6,807

Round 1	Round 2	Round 3
Michael Putnam - 62 (-9)	Michael Putnam - 127 (-15)	Michael Putnam - 195 (-18)
Andrew Svoboda - 62 (-9)	Richard H Lee - 129 (-13)	Scott Gardiner - 197 (-16)
Tyrone Van Aswegen - 62 (-9)	Sam Saunders - 130 (-12)	Luke Guthrie - 197 (-16)
Glen Day - 63 (-8)	Tyrone Van Aswegen - 130 (-12)	Tyrone Van Aswegen - 197 (-16)
Jeff Gove - 63 (-8)	Dawie van der Walt - 130 (-12)	Steve Wheatcroft - 197 (-16)
Luke Guthrie - 64 (-7)	Luke Guthrie - 135 (-7)	Casey Wittenberg - 197 (-16)

Cut: 70 players at 5-under-par 137 from a field of 156 professionals.

**Weather:** Thursday: Sunny skies. Winds NW at 4-7 mph. High of 86. Friday: Partly cloudy. Winds NW at 3-8 mph. High of 90. Satruday: Sunny. Winds NW at 5-10 mph. High of 91. Sunday: Sunny. Winds NW at 10-15 mph. High of 85.

# **Tournament Record:** 262 - Luke Guthrie (2012)

Current Course Record:

61 - Hillcrest CC - Scott Piercy (2008), Woody Austin (1994), J.P. Hayes (1994)

**Luke Guthrie** fired a 6-under 65 in the final round to earn his first professional win. Guthrie set a tournament record with his 22-under score of 262. He won by four strokes over four others. The 22-year old University of Illinois product started the final round par-birdie-eagle to grab the lead and then slowly pulled away from the field.

**Luke Guthrie**'s winning check of \$130,500 pushed his season total to \$283,463 and moved him from No. 22 to No. 4 on the money list. The total allowed him to lock up a spot on the 2013 PGA TOUR.

**Luke Guthrie**, at age 22 years, 7 months, 15 days, became the second-youngest 2012 winner on Tour. **Ben Kohles** was 22 years, 5 months, 5 days when he won the Nationwide Children's Hospital Invitational, defeating Guthrie in a playoff.

Luke Guthrie finished the week in the top-15 in Fairways Hit (tied for 11th), Greens in Regulation (tied for 11th) and Total Putts (tied for eighth).

University of Oregon men's golf coach **Casey Martin** received a sponsor's exemption and tied for 55th in his first Tour start since the 2006 Oregon Classic.

Martin won the 1998 Lakeland Classic and was in the spotlight earlier this summer when he qualified for the U.S. Open at the Olympic Club in San Francisco.

Michael Putnam's 18-under 195 set a 54-hole tournament record. Rick Cramer first set the previous mark of 196 in 1996.

**Michael Putnam**'s opening scores of 62-65 set a 36-hole tournament record. The previous mark of 128 was set by **Kevin Stadler** in 2006 and later matched by four others.

**Jeff Klauk** returned to competition for the first time in more than a year. Klauk's start came only five months after brain surgery to locate the cause of partial complex seizures that have plagued him since 2006 when he was first diagnosed with epilepsy. A two-time Tour winner who earned his 2009 PGA TOUR card, Klauk posted scores of 71-69 and missed the cut by three strokes.

**Patrick Cantlay**, a two-time All-American at UCLA and former No. 1-ranked amateur in the world, was a Monday qualifier in Boise. Cantlay fired rounds of 69-70 and missed the 36-hole cut in his first Web.com Tour start.

#### **Tournament Results**

	BL.			Score			
Pos	Player	Rnd1	Rnd2	Rnd3	Rnd4	Total	Earnings
1	Luke Guthrie	64	71	62	65	262/-22	130,500.00
T2	Scott Gardiner	67	66	64	69	266/-18	47,850.00
T2	Richard H Lee	67	62	71	66	266/-18	47,850.00
T2	Michael Putnam	62	65	68	71	266/-18	47,850.00
T2	Steve Wheatcroft	66	68	63	69	266/-18	47,850.00
6	Tyrone Van Aswegen	62	68	67	70	267/-17	26,100.00
T7	Shawn Stefani	68	68	69	63	268/-16	22,595.84
T7	Jeff Gove	63	68	67	70	268/-16	22,595.83
T7	Billy Horschel	68	65	67	68	268/-16	22,595.83
T10	Glen Day	63	69	70	67	269/-15	18,125.00
T10	Jim Renner	67	69	65	68	269/-15	18,125.00
T10	Casey Wittenberg	67	66	64	72	269/-15	18,125.00
T13	J.J. Killeen	71	66	68	65	270/-14	12,808.34
T13	Danny Lee	66	68	71	65	270/-14	12,808.34
T13	Joe Durant	67	69	66	68	270/-14	12,808.33

				Score			
Pos	Player	Rnd1	Rnd2	Rnd3	Rnd4	Total	Earnings
T13	Luke List	67	65	68	70	270/-14	12,808.33
T13	Scott Parel	67	70	67	66	270/-14	12,808.33
T13	Matt Weibring	65	67	69	69	270/-14	12,808.33
T19	Steven Bowditch	69	68	68	66	271/-13	8,182.15
T19	Dawie van der Walt	65	65	73	68	271/-13	8,182.15
T19	Woody Austin	70	65	66	70	271/-13	8,182.14
T19	Russell Henley	68	68	67	68	271/-13	8,182.14
T19	Ben Kohles	66	66	70	69	271/-13	8,182.14
T19	Ben Martin	69	65	67	70	271/-13	8,182.14
T19	Tim Wilkinson	69	67	66	69	271/-13	8,182.14
T26	Brice Garnett	67	69	68	68	272/-12	5,389.17
T26	John Kimbell	66	68	73	65	272/-12	5,389.17
T26	Bronson La'Cassie	69	68	68	67	272/-12	5,389.17
T26	James Sacheck	67	68	70	67	272/-12	5,389.17
T26	Justin Bolli	69	67	67	69	272/-12	5,389.16
T26	Brian Stuard	71	64	67	70	272/-12	5,389.16
T32	Daniel Chopra	67	67	70	69	273/-11	4,495.00
T32	Sam Saunders	64	66	72	71	273/-11	4,495.00
T32	Brett Wetterich	66	66	70	71	273/-11	4,495.00
T35	Michael Connell	67	70	69	68	274/-10	3,770.00
T35	Derek Fathauer	67	69	68	70	274/-10	3,770.00
T35	Steve Friesen	68	69	67	70	274/-10	3,770.00
T35	Brad Fritsch	69	68	67	70	274/-10	3,770.00
T35	Matt Harmon	69	65	69	71	274/-10	3,770.00
T35	Lee Williams	66	71	67	70	274/-10	3,770.00
T35	Chris Wilson	68	68	68	70	274/-10	3,770.00
T42	Shane Bertsch	70	65	71	69	275/-9	2,900.00
T42	Jim Herman	69	67	70	69	275/-9	2,900.00
T42	Jin Park	67	70	70	68	275/-9	2,900.00
T42	Tag Ridings	66	69	71	69	275/-9	2,900.00
T42	Patrick Sheehan	69	67	69	70	275/-9	2,900.00
T42	Omar Uresti	67	69	70	69	275/-9	2,900.00
T48	Justin Hicks	65	68	72	71	276/-8	2,501.25
T48	Billy Hurley III	70	66	68	72	276/-8	2,501.25
T48	Skip Kendall	67	69	68	72	276/-8	2,501.25
T48	Michael Letzig	69	64	73	70	276/-8	2,501.25
T48	B.J. Staten	68	69	67	72	276/-8	2,501.25
T48	Andrew Svoboda	62	72	69	73	276/-8	2,501.25
T48	Charles Warren	69	68	69	70	276/-8	2,501.25
T55	Brad Adamonis	66	69	71	71	277/-7	2,247.50
T55	John Chin	68	68	73	68	277/-7	2,247.50
T55	Alex Coe	68	69	72	68	277/-7	2,247.50
T55	James Hahn	69	68	69	71	277/-7	2,247.50
T55	Sung Kang	66	71	72	68	277/-7	2,247.50
T55	Casey Martin	68	67	70 70	72 70	277/-7	2,247.50
T55	Jon Mills	65	70	70 75	72	277/-7	2,247.50
T62	Fernando Mechereffe	67	65 65	75	71	278/-6	2,084.38
T62	Peter Lonard	68	65	71	74	278/-6	2,084.37
64 TCE	Tom Hoge	68	68	71	72	279/-5	2,030.00
T65	Jason Gore	68	68	73	71 70	280/-4 280/-4	1,975.63
T65	Philip Pettitt, Jr.	69 70	68 67	71 72	72 72		1,975.62
T67	Tyler Aldridge	70 70	67 65	73 72	72 72	282/-2	1,903.13
T67	David Mathis	72	65	73	72 75	282/-2	1,903.12
69 70	Andres Gonzales	68	68	72 75	75 76	283/-1	1,848.75
70	Kevin Johnson	69	68	75	76	288/4	1,812.50

The following players failed to complete the tournament: **CUT** — Camilo Benedetti, Joseph Bramlett, Bryan DeCorso, Scott Dunlap, Travis Hampshire, Scott Harrington, Matt Jones, Doug LaBelle II, Frank Lickliter II, Troy Merritt, Carl Paulson, John Riegger, Wes Roach, Scott Smith, Robert Streb, Nicholas Thompson, Andy Bare, Tommy Biershenk, D.J. Brigman, Patrick Cantlay, Gavin Coles, Matt Davidson, Fabian Gomez, Adam Hadwin, Ryan Hietala, Steve LeBrun, Zack Miller, Aron Price, Alexandre Rocha, Oscar Serna, Nate Smith, Darron Stiles, Gary Christian, Paul Claxton, Kevin Foley, Aaron Goldberg, Matt Hendrix, Jeff Klauk, Alex Prugh, Chris Riley, Hudson Swafford, Peter Tomasulo, Steven Alker, Steve Allan, Jason Allred, Craig Bowden, Christopher DeForest, Reid Edstrom, Stephen Gangluff, Edward Loar, Will MacKenzie, Preston Otte, Cameron Percy, Tom Anderson, Matt Bettencourt, Nick Flanagan, Lee Janzen, Cliff Kresge, Andy Pope, Alistair Presnell, Richard Scott, Joey Snyder III, Aaron Watkins, Ron Whittaker, Alex Aragon, Josh Broadaway, Bubba Dickerson, Nathan Green, Bio Kim, Tim Petrovic, Andy Winings, Erik Flores, Scott Gutschewski, Jason Kokrak, David Lingmerth, Stuart Anderson, Ryan Armour, Jeff Curl, Ben Briscoe, Robert Damron, Will Wilcox, Paul Haley II, Rob Oppenheim, Jamie Sadlowski, Andrew Buckle, Ben Bryson;

Year	Winner *-Playoff	Score	Runners Up	Score	Course	Location	Par Yardage	
Albert	sons Boise Open Presented by Kraft							
2012	Luke Guthrie	262/-22	Scott Gardiner Richard H. Lee Michael Putnam Steve Wheatcroft	266	Hillcrest CC	Boise, ID	71/6,807	
Albert	sons Boise Open Pres'd by Kraft							
2011	Jason Kokrak	266/-18	John Mallinger	268	Hillcrest CC	Boise, ID	71/6,807	
2010	Hunter Haas	263/-21	Daniel Summerhays	264	Hillcrest CC	Boise, ID	71/6,818	
2009	Fran Quinn	270/-14	Blake Adams	271	Hillcrest CC	Boise, ID	71/6,801	
2008	Chris Tidland	264/-20	Scott Piercy	268	Hillcrest CC	Boise, ID	71/6,801	
<b>Albert</b>	sons Boise Open Pres'd by First Health							
2007	Jon Mills	263/-21	D.A. Points	266	Hillcrest CC	Boise, ID	71/6,801	
2006	Kevin Stadler	264/-20	Glen Day	265	Hillcrest CC	Boise, ID	71/6,769	
2005	Greg Chalmers*	269/-15	Danny Ellis	269	Hillcrest CC	Boise, ID	71/6,769	
<b>Albert</b>	sons Boise Open							
2004	Scott Gump	270/-14	Michael Long Jimmy Walker	272	Hillcrest CC	Boise, ID	71/6,769	
2003	Roger Tambellini	267/-17	Tripp Isenhour Charles Warren	273	Hillcrest CC	Boise, ID	71/6,769	
2002	Jason Gore	273/-11	Emlyn Aubrey Barry Cheesman	275	Hillcrest CC	Boise, ID	71/6,765	
BUY.C	OM Boise Open		•					
2001	Michael Long	270/-14	Tjaart van der Walt	271	Hillcrest CC	Boise, ID	71/6,698	
2000	Tim Clark	269/-15	Patrick Burke Steve Haskins	275	Hillcrest CC	Boise, ID	71/6,698	
NIKE I	Boise Open							
1999	Carl Paulson	266/-18	Joel Edwards Michael Muehr	270	Hillcrest CC	Boise, ID	71/6,698	
1998	Mike Sposa	265/-19	Notah Begay III Dennis Paulson	267	Hillcrest CC	Boise, ID	71/6,685	
1997	lain Steel	267/-17	Carl Paulson	270	Hillcrest CC	Boise, ID	71/6,685	
1996	Matt Gogel	270/-14	David Berganio Jr. Stewart Cink Brett Quigley	271	Hillcrest CC	Boise, ID	71/6,685	
1995	Frank Lickliter II	200/-13	Kevin Burton Craig Kanada	201	Hillcrest CC		71/6,773	
1994	Keith Fergus	198/-15	Bill J. Murchison	198	Hillcrest CC	Boise, ID	71/6,773	
1993	Tommy Moore	199/-14	Olin Browne	202	Hillcrest CC	Boise, ID	71/6,773	
	ogan Boise Open			_ <b></b>			,	
1992	Jaime Gomez	202/-11	Sean Murphy	203	Hillcrest CC	Boise, ID	71/6,773	
1991	Russell Beiersdorf	202/-11	Rich Parker	202	Hillcrest CC	Boise, ID	71/6,773	
1990	Ricky Smallridge	199/-14	David Hobby Robert Thompson	202	Hillcrest CC	Boise, ID	71/6,773	
			Greg Whisman					



#### WNB Golf Classic



Winner: Luke Guthrie \$99,000.00 72-66-67-66 271 (-17)

Midland, TX September 20-23

Course: Midland CC | 36-36-72/7,380

Round 1	Round 2	Round 3
Aaron Goldberg - 66 (-6) Jamie Lovemark - 66 (-6) Andres Gonzales - 67 (-5) Luke List - 67 (-5) Tim Wilkinson - 67 (-5) Luke Guthrie - 72 (E)	Morgan Hoffmann - 132 (-12) Danny Lee - 135 (-9) Jamie Lovemark - 135 (-9) Craig Bowden - 136 (-8) Cameron Percy - 136 (-8) Luke Guthrie - 138 (-6)	Danny Lee - 200 (-16) Morgan Hoffmann - 202 (-14) Cameron Percy - 202 (-14) Jamie Lovemark - 204 (-12) Aaron Goldberg - 205 (-11) Luke Guthrie - 205 (-11) Justin Hicks - 205 (-11)

Cut: 68 players at 1-under-par 143 from a field of 156 professionals.

Weather: Thursday: Sunny skies. Wind S 10-15 mph with gusts to 20 mph. High of 94. Friday: Sunny. Wind S 10-15 mph with gusts to 20 mph in the morning, which dropped to 5-10 mph in the afternoon. High of 96. Saturday: Sunny. Winds SSE 6-12 mph, 10-15 mph by late afternoon. High of 93. Sunday: Sunny and breezy. Winds S 10-15 mph, gusting to 20 mph. High of 91.

#### **Tournament Record:**

264 - Chad Campbell (2001)

#### **Current Course Record:**

62 - Midland CC - Harris English (2011), Chad Collins (2009)

#### **Tournament Course Record:**

62 - Kevin Johnson (1997) - Club at Mission Dorado

62 - Todd Barranger (2000) - Club at Mission Dorado

62 - Dicky Thompson (1999) - Club at Mission Dorado

62 - Guy Boros (2000) - Club at Mission Dorado

Luke Guthrie made it two wins in two weeks with a come-from-behind victory in Midland. Guthrie fired a 6-under 66 in the final round to rally from five shots down and win by one over Australia's Cameron Percy and defending champion Danny Lee. Guthrie inched his way toward the top and emerged the winner when both Lee and Percy stumbled late on the back nine. Guthrie rolled in a 22-foot birdie putt at No. 17 and then saved par with a 12-foot putt at 18 to finish at 17-under par.

Luke Guthrie picked up a check for \$99,000 and moved to No. 1 on the money list after only seven starts. Guthrie had two wins, a playoff loss, a tie for third, a tie for sixth and a tie for 10th in his Web.com Tour starts to go with a missed cut at the Mylan Classic.

Luke Guthrie joined Ben Kohles as back-to-back winners on Tour in 2012.

Danny Lee's tie for second matched the best finish by a defending champion on Tour history. Michael Clark (lost in a playoff), Buddy Gardner (second) and Todd Barranger (tied for second) also had runner-up finishes.

Danny Lee fired rounds of 72-63-65 and moved into a two-stroke lead after 54

holes. Lee, a member of the PGA TOUR, was attempting to become the first player in the Tour's 23-year history to successfully defend a title.

Purse: \$550,000

Jamie Lovemark's 6-under 66 in the first round gave him a share of the 18-hole lead. It marked the first time in his career he has held or shared a lead after the first, second or third rounds. The only time he'd been atop the standings was at the 2010 Mexico Open, where he defeated B.J. Staten in a playoff to earn his first win.

Former Oklahoma State All-American Morgan Hoffmann was a Monday qualifier for the fourth time in 2012. Hoffmann posted scores of 68-64 and held a three-stroke lead after 36 holes. The New Jersey native stumbled on the weekend, with rounds of 70-74 and wound up solo sixth. He was trying to becoming the 21st Monday qualifier in Tour history to win a tournament. The last to do it was, at the 2011 South Georgia Classic.

Luke Guthrie (second round) and Adam Long (third round) both made holesin-one. It marked the first time in the event's 21-year history that players have recorded more than one ace in a tournament.

#### **Tournament Results**

Dan	Player	Score					Famina
Pos		Rnd1	Rnd2	Rnd3	Rnd4	Total	Earnings
1	Luke Guthrie	72	66	67	66	271/-17	99,000.00
T2	Danny Lee	72	63	65	72	272/-16	48,400.00
							Continued on next page

Pos	Dlaver			Score			Fornings
P05	Player	Rnd1	Rnd2	Rnd3	Rnd4	Total	Earnings
T2	Cameron Percy	68	68	66	70	272/-16	48,400.00
T4	Aaron Goldberg	66	73	66	68	273/-15	24,200.00
T4	Brett Wetterich	71	69	66	67	273/-15	24,200.00
6 T7	Morgan Hoffmann Jamie Lovemark	68 66	64 69	70 69	74 73	276/-12 277/-11	19,800.00 17,737.50
T7	Michael Putnam	68	72	69	68	277/-11	17,737.50
T9	Guy Boros	72	71	67	68	278/-10	13,750.00
T9	Brice Garnett	69	71	67	71	278/-10	13,750.00
T9	Justin Hicks	68	70	67	73	278/-10	13,750.00
T9	Adam Long	71	70	65	72	278/-10	13,750.00
T9	Tim Wilkinson	67	71	71	69	278/-10	13,750.00
T14	Jason Allred	71	69	67	72	279/-9	9,075.00
T14	Scott Dunlap	73	69	66	71	279/-9	9,075.00
T14 T14	Luke List	67	71 72	72 66	69 70	279/-9	9,075.00
T14	Tim Petrovic Alex Prugh	68 71	72 72	66 65	73 71	279/-9 279/-9	9,075.00 9,075.00
T14	Nate Smith	69	72 70	70	70	279/-9	9,075.00
T20	Jeff Corr	72	71	70	67	280/-8	6,636.67
T20	Jeff Gove	73	70	69	68	280/-8	6,636.67
T20	Steve Allan	69	71	70	70	280/-8	6,636.66
T23	Adam Hadwin	73	70	69	69	281/-7	4,592.50
T23	Matt Hendrix	70	70	73	68	281/-7	4,592.50
T23	Bio Kim	72	71	71	67	281/-7	4,592.50
T23	Derek Lamely	70	71	69	71	281/-7	4,592.50
T23	Tag Ridings	69	70	73	69	281/-7	4,592.50
T23 T23	Jason Schultz Aaron Watkins	73 71	68 69	72 69	68 72	281/-7 281/-7	4,592.50
T23	Lee Williams	71 74	66	70	72 71	281/-7 281/-7	4,592.50 4,592.50
T31	Shane Bertsch	68	74	68	72	282/-6	3,245.00
T31	D.J. Brigman	69	68	72	73	282/-6	3,245.00
T31	Miguel Angel Carballo	74	67	71	70	282/-6	3,245.00
T31	Erik Compton	68	70	70	74	282/-6	3,245.00
T31	Brad Elder	71	72	70	69	282/-6	3,245.00
T31	Matt Harmon	71	66	72	73	282/-6	3,245.00
T31	Scott Harrington	73	70	70	69	282/-6	3,245.00
T31	Edward Loar	71	69	71	71	282/-6	3,245.00
T39 T39	Chad Collins Bubba Dickerson	71 70	72 68	70 71	70 74	283/-5 283/-5	2,585.00
T39	Joe Durant	70 75	68	71 71	69	283/-5 283/-5	2,585.00 2,585.00
T39	Will Wilcox	73 72	69	70	72	283/-5	2,585.00
T43	Steven Bowditch	69	70	70	75	284/-4	2,255.00
T43	Paul Haley II	72	71	68	73	284/-4	2,255.00
T45	Steven Alker	70	71	73	71	285/-3	1,955.25
T45	Alex Aragon	70	72	68	75	285/-3	1,955.25
T45	Andy Bare	71	69	71	74	285/-3	1,955.25
T45	Nick Flanagan	73	70	71	71	285/-3	1,955.25
T45	Troy Merritt	72	71	73	69	285/-3	1,955.25
T45 T45	Alistair Presnell Andrew Svoboda	73 70	69 73	69 71	74 71	285/-3 285/-3	1,955.25
T45	Nicholas Thompson	70 71	73 68	7 T	69	285/-3	1,955.25 1,955.25
T45	Omar Uresti	72	70	74	69	285/-3	1,955.25
T45	Charles Warren	69	74	69	73	285/-3	1,955.25
T55	Marco Dawson	76	67	72	71	286/-2	1,732.50
T55	Skip Kendall	73	70	73	70	286/-2	1,732.50
T55	Fernando Mechereffe	77	66	69	74	286/-2	1,732.50
T55	Scott Parel	73	69	70	74	286/-2	1,732.50
T55	Wes Roach	70	72	72	72	286/-2	1,732.50
T60	Craig Bowden	71	65 70	77 75	74	287/-1	1,622.50
T60 T60	Brent Delahoussaye	71 72	72 69	75 69	69 77	287/-1 287/-1	1,622.50 1,622.50
T63	Dawie van der Walt Alex Coe	72 69	69 70	69 74	77 75	287/-1 288/E	1,553.75
T63	Doug LaBelle II	72	71	74 74	75 71	288/E	1,553.75
65	Derek Fathauer	72 74	69	74 70	77	290/2	1,512.50
66	Andres Gonzales	67	72	77	75	291/3	1,485.00
67	Kevin Foley	72	71	73	76	292/4	1,457.50
	Robert Damron	73	70	74	77		

The following players failed to complete the tournament: **CUT** – John Chin, Gary Christian, Erik Flores, Scott Gardiner, Mathias Gronberg, J.J. Killeen, John Kimbell, Cliff Kresge, Steve LeBrun, John Sikes, B.J. Staten, Shawn Stefani, Darron Stiles, Nathan Tyler, Matt Weibring, Christopher DeForest, Reid Edstrom, Steve Friesen, Fabian Gomez, Scott Gutschewski, Tom Hoge, Kent Jones, Russell Knox, Bronson La'Cassie, Michael Letzig, Andrew Loupe, Peter Tomasulo, Andy Winings, Stuart Anderson, Joseph Bramlett, Paul Claxton, Jeff Cuzzort, Glen Day, Brad Fritsch, Jason Gore, James Hahn, Sung Kang, Aron Price, Jim Renner, Oscar Serna, Chris Wilson, Brad Adamonis, Camilo Benedetti, Jeff Curl, Stephen Gangluff, Kevin Johnson, Will MacKenzie, James Nitties, Philip Pettitt, Jr., Sam

Saunders, Brian Stuard, Doug Barron, Lane Branum, Ben Briscoe, Michael Connell, Stuart Deane, Russell Henley, Jim Herman, David Lingmerth, Robert Streb, Tyrone Van Aswegen, Ron Whittaker, Ben Kohles, Ben Martin, Jin Park, Andy Pope, James Sacheck, Richard Scott, Ryan Armour, John Darden, Nathan Green, James Love, Bryan DeCorso, Travis Hampshire, Lee Janzen, Peter Lonard, Joey Snyder III, Scott Sterling, Josh Broadaway, Rahil Gangjee, Zack Miller, Martin Piller, Brian Scherer, John Adams, Troy Denton, Andrew Buckle; **W/D** – Brenden Pappas, Jerod Turner;

Year	Winner *-Playoff	Score	Runners Up	Score	Course	Location	Par Yardage
WNB (	Golf Classic						
2012	Luke Guthrie	271/-17	Danny Lee Cameron Percy	272	Midland CC	Midland, TX	72/7,380
2011	Danny Lee*	270/-18	Harris English	270	Midland CC	Midland, TX	72/7,380
2010	Bra		Fabian Gomez Brandt Jobe Alistair Presnell	272	Midland CC	Midland, TX	72/7,380
2009	Garrett Willis	268/-20	Chad Collins	269	Midland CC	Midland, TX	72/7,380
2008	Marc Leishman	267/-21	Keoke Cotner	278	Midland CC	Midland, TX	72/7,380
2007	Brad Adamonis*			278	Midland CC	Midland, TX	72/7,380
Permia	an Basin Charity Golf Classic						
2006	Brandt Snedeker*	272/-16	Aron Price	272	Midland CC	Midland, TX	72/7,380
2005	Kris Cox	270/-18	Craig Bowden Jerry Smith Chris Tidland	272	Midland CC	Midland, TX	72/7,354
2004	Charley Hoffman*	282/- 6	Jeff Gove Craig Lile	282	Midland CC	Midland, TX	72/7,354
2003	D.J. Brigman	272/-16	Jason Dufner Mark Hensby Jimmy Walker	273	Midland Country Club	Midland, TX	72/7,354
	an Basin Open						
	Tag Ridings* OM Permian Basin Open	272/-16	Mark Hensby	272	Midland Country Club	Midland, TX	72/7,354
2001	Chad Campbell	264/-24	Todd Fischer	268	Club at Mission Dorado	Odessa, TX	72/7,229
2000	Kevin Johnson	268/-20	Mark Hensby	271	Club at Mission Dorado	Odessa, TX	72/7,221
	Permian Basin Open						
1999	David Berganio, Jr.	269/-19	Paul Gow Dicky Thompson	271	Club at Mission Dorado	Odessa, TX	72/7,221
1998	Stiles Mitchell*	276/-12	Woody Austin Jeff Barlow	276	Club at Mission Dorado	Odessa, TX	72/7,221
1997	Paul Gow	267/-21	Steve Lamontagne	269	Club at Mission Dorado	Odessa, TX	72/7,135
1996	Michael Christie	270/-18	Anthony Rodriguez	272	Club at Mission Dorado	Odessa, TX	72/7,135
1995	Hugh Royer III	275/-13	Paul Claxton Frank Conner Kawika Cotner Franklin Langham Dave Miley Chris Smith Phil Tataurangi	276	Club at Mission Dorado	Odessa, TX	72/7,135
1994	Bruce Vaughan	269/-19	Gary Rusnak Bob Wolcott	273	Club at Mission Dorado	Odessa, TX	72/7,135
1993	Franklin Langham	202/-14	Doug Martin	202	Club at Mission Dorado	Odessa, TX	72/7,135
<b>Ben H</b> 1992	ogan Permian Basin Open Taylor Smith	204/-12	Pete Jordan Andy Morse	205	Club at Mission Dorado	Odessa, TX	72/7,135



## **Chiquita Classic**



Winner: Russell Henley \$99,000.00 66-65-65-70 266 (-22)

Weddington, NC September 27-30

Course: The Club at Longview | 36-36-72/7,065

Round 1	Round 2	Round 3	
Justin Bolli - 66 (-6) Scott Dunlap - 66 (-6) Russell Henley - 66 (-6) Lee Janzen - 66 (-6) Skip Kendall - 66 (-6) Jason Kokrak - 66 (-6) Alexandre Rocha - 66 (-6) Will Wilcox - 66 (-6)	Brad Fritsch - 131 (-13) <b>Russell Henley - 131 (-13)</b> Lee Janzen - 133 (-11)  Russell Knox - 133 (-11)  Jason Kokrak - 134 (-10)	Brad Fritsch - 196 (-20) <b>Russell Henley - 196 (-20)</b> Patrick Cantlay - 201 (-15)  Morgan Hoffmann - 201 (-15)  Fernando Mechereffe - 202 (-14)	

Cut: 60 players at 4-under-par 140 from a field of 155 professionals and one 1 amateur.

**Weather:** Thursday: Mostly sunny, with highs in the mid-80s and WSW winds at 5-10 mph. After the start of the round, play suspended by fog from 7:32 a.m.-9 a.m. Play ended for the day at 7:14 p.m. due to darkness, with 39 players still on the course. Friday:The first round resumed at 7:17 a.m. and finished at 9 a.m. Partly cloudy with highs in the mid-80s and WSW winds at 5-10 mph. A brief shower came late in the day but caused no delay. Saturday: After a light rain early in the morning, mostly cloudy with NW winds from the NW at 6-12 mph. Sunday: Partly cloudy, with highs in the mid-70s and ENE winds at 6-12 mph.

#### **Tournament Record:**

261 - Tommy Gainey (2010)

**Current Course Record:** 

64 - The Club at Longview - Marco Dawson (2012), Brad Fritsch (2012)

#### **Tournament Course Record:**

62 - Tommy Gainey (2010) - TPC River's Bend 62 - Peter Tomasulo (2010) - TPC River's Bend

**Russell Henley**'s key bogey save on the final hole of regulation led to a playoff victory at the Chiquita Classic, his first professional win on the Web.com Tour. After making birdie at No. 17 to move one stroke in front, the 23-year-old Georgia alum appeared to be in the driver's seat. However, Henley found the water from the fairway bunker at No. 18 and was forced to hole a clutch 20-foot bogey putt to join the playoff with **Morgan Hoffmann** and **Patrick Cantlay**.

In the overtime session, **Patrick Cantlay** drove into the same fairway bunker that troubled Henley in regulation. With the ball below his feet, the UCLA product could only advance his second shot 50 yards short of the green. **Morgan Hoffmann** then dumped his second shot into the water with an 8-iron, and the costly miscue allowed Henley to hit his 8-iron approach 20 feet left of the flag. Cantlay then hit an indifferent pitch shot to 15 feet from the hole but missed his par-saving attempt, allowing **Russell Henley**to two-putt from 20 feet for a par and his second career title on the Web.com Tour.

**Russell Henley's** win vaulted him from 35th to 12th on the money list, assuring a PGA TOUR exemption for 2013. At the 2011 Stadion Classic at UGA, Henley

became just the second amateur to triumph on the Web.com Tour, winning by two strokes at the University of Georgia Golf Course in Athens.

Purse: \$550,000

This was the first event in Web.com Tour history played in the Charlotte market. The first two Chiquita Classics were held in the Cincinnati area.

The eight players tied for the first-round lead equaled an all-time Web.com Tour record. Eight players were tied for the Thursday lead at the 2001 Ozarks Open, 2007 Oregon Classic and 2009 Panama Digicel Championship.

**Scott Dunlap**'s final-round 68 gave him 12 consecutive sub-par rounds at the Chiquita Classic, dating to the inaugural event in 2010 near Cincinnati. Dunlap's tie for fifth at The Club at Longview was also his best showing on the 2012 Web.com Tour.

Sweden's **Robert Karlsson**, a veteran of the PGA TOUR and European Tour member, made his first start on the Web.com Tour since the 2000 Lakeland Classic (missed cut). Karlsson, a member and resident at The Club at Longview, tied for 43rd at the Chiquita Classic.

#### **Tournament Results**

				Score				
Pos	Player	Rnd1	Rnd2	Rnd3	Rnd4	Total	Earnings	
1	Russell Henley	66	65	65	70	266/-22	99,000.00	
T2	Patrick Cantlay	69	67	65	65	266/-22	48,400.00	
T2	Morgan Hoffmann	68	67	66	65	266/-22	48,400.00	
4	Brad Fritsch	67	64	65	72	268/-20	26,400.00	
T5	Scott Dunlap	66	71	66	68	271/-17	20,900.00	
T5	Robert Streb	69	69	66	67	271/-17	20,900.00	
T7	Russell Knox	68	65	70	70	273/-15	17,737.50	
T7	Fernando Mechereffe	69	66	67	71	273/-15	17,737.50	
T9	Justin Hicks	69	66	68	71	274/-14	14,850.00	
T9	Lee Janzen	66	67	70	71	274/-14	14,850.00	
T9	Kevin Johnson	71	68	66	69	274/-14	14,850.00	
T12	Aaron Goldberg	69	67	69	70	275/-13	12,100.00	
T12	Casey Wittenberg	70	66	71	68	275/-13	12,100.00	
T14	Marco Dawson	71	64	72	69	276/-12	9,075.00	
T14	Chris Epperson	70	66	68	72	276/-12	9,075.00	
T14	Skip Kendall	66	69	70	71	276/-12	9,075.00	
T14	Jeff Klauk	68	70	66	72	276/-12	9,075.00	
T14	Philip Pettitt, Jr.	69	69	69	69	276/-12	9,075.00	
T14	Nicholas Thompson	68	69	70	69	276/-12	9,075.00	
T20	Travis Hampshire	70	68	71	68	277/-11	6,636.67	
T20	Aaron Watkins	68	68	70	71	277/-11	6,636.67	
T20	Daniel Chopra	69	69	66	73	277/-11	6,636.66	
T23	Derek Fathauer	70	66	72	70	278/-10	4,714.29	
T23	Kevin Foley	68	71	69	70	278/-10	4,714.29	
T23	Tom Hoge	67	70	72	69	278/-10	4,714.29	
T23	Andrew Svoboda	72	67	69	70	278/-10	4,714.29	
T23	Jeff Gove	70	68	68	72	278/-10	4,714.28	
T23	Jason Kokrak	66	68	71	73	278/-10	4,714.28	
T23	Dawie van der Walt	67	69	69	73	278/-10	4,714.28	
T30	Steven Bowditch	71	68	67	73	279/-9	3,465.00	
T30	Joseph Bramlett	70	70	68	71	279/-9	3,465.00	
T30	Doug LaBelle II	67	73	70	69	279/-9	3,465.00	
T30	Danny Lee	70	66	72	71	279/-9	3,465.00	
T30	Tim Wilkinson	68	72	69	70	279/-9	3,465.00	
T30	Lee Williams	68	71	70	70	279/-9	3,465.00	
T36	Justin Bolli	66	74	67	73	280/-8	3,025.00	
T36	Alexandre Rocha	66	70	72	72	280/-8	3,025.00	
T38	Mark Anderson	67	68	69	77	281/-7	2,640.00	
T38	Bronson La'Cassie	69	68	73	71	281/-7	2,640.00	
T38	Adam Long	68	70	69	74	281/-7	2,640.00	
T38	Nate Smith	70	69	68	74	281/-7	2,640.00	
T38	Steve Wheatcroft	69	67	72	73	281/-7	2,640.00	
T43	Robert Karlsson	68	70	70	74	282/-6	2,255.00	
T43	Richard Scott	68	70	72	72	282/-6	2,255.00	
T45	D.J. Brigman	70	70	73	70	283/-5	2,040.50	
T45	Scott Harrington	68	72	71	72	283/-5	2,040.50	
T45	Kyle Thompson	71	69	71	72	283/-5	2,040.50	
T45	Duffy Waldorf	68	71	73	71	283/-5	2,040.50	
T45	Garrett Willis	67	71	75	70	283/-5	2,040.50	
T50	Cliff Kresge	68	72	75	69	284/-4	1,897.50	
T50	Michael Letzig	69	71	72 75	72 70	284/-4	1,897.50	
T50	Scott Sterling	68	69 70	75	72	284/-4	1,897.50	
T53	Zack Miller	69	70	75 70	71	285/-3	1,828.75	
T53	Wes Short, Jr.	68	71	70	76 70	285/-3	1,828.75	
55	Will Wilcox	66	74	77	70	287/-1	1,787.50	
T56	Alex Prugh	69	69	71	79 70	288/E	1,746.25	
T56	James Sacheck	67	71	72	78	288/E	1,746.25	
T58	Alex Aragon	71	69	74	75 70	289/1	1,691.25	
T58	Troy Merritt	67	72	72	78	289/1	1,691.25	

The following players failed to complete the tournament: **CUT** – Brad Adamonis, Steven Alker, Ryan Armour, Woody Austin, John Chin, Nick Flanagan, Erik Flores, Brice Garnett, Fabian Gomez, John Kimbell, David Lingmerth, Peter Lonard, Rob Oppenheim, Jin Park, Cameron Percy, Hudson Swafford, Tyrone Van Aswegen, Arjun Atwal, Guy Boros, Michael Connell, Glen Day, Christopher DeForest, Jack Fields, Steve Friesen, Adam Hadwin, Ben Kohles, David Mathis, Brian Stuard, Jason Allred, Camilo Benedetti, Josh Geary, Paul Haley II, Jim Herman, Jamie Lovemark, Ben Martin, Tag Ridings, Chris Riley, Jason Schultz, Oscar Serna, Peter Tomasulo, Andy Winings, Reid Edstrom, Wes Homan, Will MacKenzie, Nick O'Hern, Patrick Sheehan, Matt Bettencourt, Jeff Corr, Neal Lancaster, Carl Paulson, Michael Putnam, Darron Stiles, Omar Uresti, Harold Varner, III, Grant Waite, Matt Weibring, Brett Wetterich, Ron Whittaker, Chris Wilson, Josh Broadaway, James Hahn, Matt Hendrix, Trevor Murphy, Travis Ross, Mike Van Sickle, Charles Warren, Stefan Wiedergruen, Jeff Curl, Bubba Dickerson, Mathew Goggin, Matt Harmon, Scott Parel, Alistair Presnell, Aron Price, Joey Snyder III, Steve Allan, Craig Bowden, Paul Claxton, Tain Lee, James Nitties, Tommy Biershenk, Jason Gore, Jamie Marshall, Jon McDonald, Andy Pope, Paul Tucker, Bio Kim, B.J. Staten, Brian Stewart, Jay Woodson, Wes Roach, Craig Hocknull, Burke Cromer, John Thompson; W/D – Roger Tambellini; DQ – Tim O'Neal, Jim Renner;

Year	Winner *-Playoff	Score	Runners Up	Score	Course	Location	Par Yardage			
Chiquita Classic										
2012	Russell Henley*	266/-22	Patrick Cantlay Morgan Hoffmann	266	The Club at Longview	Weddington, NC	72/7,065			
2011 2010	Russell Knox Tommy Gainey	263/-25 261/-27	Billy Hurley III Joe Affrunti	266 264	TPC River's Bend TPC River's Bend	Maineville, OH Maineville, OH	72/7,180 72/7,180			



## **Neediest Kids Championship**



Winner: David Lingmerth \$108,000.00 66-66-74-66 272 (-8)

Potomac, MD October 04-07 Purse: \$600,000

Course: TPC Potomac at Avenel Farm | 35-35-70/7,139

Round 1	Round 2	Round 3
Jason Gore - 63 (-7) Michael Connell - 65 (-5) Josh Persons - 65 (-5) Alistair Presnell - 65 (-5) Will Wilcox - 65 (-5) David Lingmerth - 66 (-4)	David Lingmerth - 132 (-8) Brad Fritsch - 133 (-7) Josh Persons - 133 (-7) Tom Hoge - 134 (-6) Bronson La'Cassie - 134 (-6)	Josh Persons - 202 (-8) Tom Hoge - 203 (-7) Casey Wittenberg - 204 (-6) Philip Pettitt, Jr 205 (-5) Alistair Presnell - 205 (-5) Will Wilcox - 205 (-5)
David Elligiller III - 00 (-4)		Chris Wilson - 205 (-5)  David Lingmerth - 206 (-4)

Cut: 67 players at 2-over-par 142 from a field of 144 professionals.

**Weather:** Thursday: Mostly cloudy with morning showers, partly cloudy during the afternoon. Winds WNW at 7-15 mph. High of 80. Friday: Mostly sunny. Winds WSW at 6-12 mph. High of 81. Saturday: Variably cloudy and windy. Winds WNW at 10-20 mph, with gusts to 25 mph. High of 77. Sunday: Mostly cloudy, with light rain showers. Rainfall equaled 0.10 inches. Winds light and variable. High of 52.

#### **Tournament Record:**

255 - Steve Wheatcroft (2011)

#### **Current Course Record:**

63 - TPC Potomac at Avenel Farm - Jason Gore (2012)

#### **Tournament Course Record:**

60 - Steve Wheatcroft (2011) - The University of Maryland GC

**David Lingmerth** fired a 4-under 66 in the final round to come from four strokes off the pace and earn his first career title. Lingmerth started the final round tied for eighth but steadily moved up the leaderboard while putting together the day's best score. His 8-under 272 total was one shot better than leading moneywinner **Casey Wittenberg**, who saw his birdie putt that would have forced a playoff miss the cup by inches on the 72nd hole.

**David Lingmerth** bogeyed his last hole and finished his round about 45 minutes in front of the leaders. He then waited in the locker room to see if anyone would match or beat his 8-under score.

**David Lingmerth** picked up a check for \$108,000 and vaulted from No. 27 to No. 7 on the money list, with only two full-field events left on the schedule. His season total of \$249,043 was more than enough to lock up a spot on "The 25"earn his 2013 PGA TOUR playing privileges.

**David Lingmerth**'s winning score of 8-under tied the second-highest on Tour (vs. par) in 2012. Only **Edward Loar**'s 4-under total at the Panama Claro Championship was higher.

Sunday's final-round scoring average of 73.333 at the par-70 TPC Potomac made it the toughest final round of the 2012 season.

Sunday's scoring average of 73.333 was the highest final-round average since the 2008 Panama Claro Championship, at 3.677 strokes over par.

**Casey Wittenberg**'s runner-up finish was his seventh top-10 in 21 starts. His check for \$64,800 moved him back into the No. 1 spot on the money list, where he finished the season.

The four-round scoring average was 72.111, making the par-70 TPC Potomac the second-toughest course on Tour in 2012.

TPC Potomac at Avenel Farm underwent a \$32-million renovation, which began August 13, 2007. The clubhouse reopened on July 22, 2008, and the golf course reopened for play on April 28, 2009. Prior to the renovation, the course measured 6,987 yards and played to a par-71. At the 2012 tournament, players played a par-70 course that measured 7,139 yards. **Ben Curtis** won the 2006 Booz-Allen Classic on the PGA TOUR by five shots, with a 20-under-par score.

#### **Tournament Results**

D	Player			Score			Faminas
Pos	Flayer	Rnd1	Rnd2	Rnd3	Rnd4	Total	Earnings
1	David Lingmerth	66	66	74	66	272/-8	108,000.00
2	Casey Wittenberg	67	69	68	69	273/-7	64,800.00
T3	Philip Pettitt, Jr.	66	71	68	69	274/-6	34,800.00
T3	Alistair Presnell	65	70	70	69	274/-6	34,800.00
5	Chris Wilson	70	68	67	70	275/-5	24,000.00
T6	Morgan Hoffmann	69	69	72	68	278/-2	20,850.00
T6	Bronson La'Cassie	67	67	75	69	278/-2	20,850.00
T8	Reid Edstrom	69	72	67	71	279/-1	16,200.00
T8	Tom Hoge	69	65	69	76	279/-1	16,200.00
T8	Josh Persons	65	68	69	77	279/-1	16,200.00
T8	Sam Saunders	66	73	71	69	279/-1	16,200.00

Pos	Player	Rnd1	Rnd2	Score Rnd3	Rnd4	Total	Earnings
T8	Will Wilcox	65	71	69	74	279/-1	16,200.00
T13	Luke List	68	72	66	74	280/E	12,000.00
T13	Brian Stuard	68	70	73	69	280/E	12,000.00
15	Rob Oppenheim	68	72	70	71	281/1	10,800.00
T16	Stuart Anderson	69	73	71	69	282/2	7,880.00
T16	Camilo Benedetti	69	68	74	71	282/2	7,880.00
T16	D.J. Brigman	66	70	70	76	282/2	7,880.00
T16	Glen Day	67	73	72	70	282/2	7,880.00
T16	Joe Durant	73	69	72	68	282/2	7,880.00
T16	Brad Fritsch	67	66	74	75	282/2	7,880.00
T16	Cliff Kresge	70	69	73	70	282/2	7,880.00
T16	Michael Putnam	71	69	70	72	282/2	7,880.00
T16	Tag Ridings	72	70	70	70	282/2	7,880.00
T25	Nick Flanagan	70	72	69	72	283/3	4,800.00
T25	Jeff Gove	69	69	70	75	283/3	4,800.00
T25	Adam Hadwin	69	72	72	70	283/3	4,800.00
T25	Paul Haley II	70	72	73	68	283/3	4,800.00
T25	Robert Streb	68	72	73	70	283/3	4,800.00
T30	Michael Connell	65	72	71	76	284/4	3,780.00
T30	Jeff Klauk	70	72	71	71	284/4	3,780.00
T30	Jamie Lovemark	74	67	70	73	284/4	3,780.00
T30	James Nitties	68	69	74	73	284/4	3,780.00
T30	Scott Parel	71	70	73	70	284/4	3,780.00
T30	Matt Weibring	66	70	75	73	284/4	3,780.00
T36	James Hahn	71	68	69	77	285/5	3,300.00
T36	Lee Janzen	71	69	70	75	285/5	3,300.00
T38	Jeff Curl	67	74	69	76	286/6	3,000.00
T38	Aaron Goldberg	69	72	71	74	286/6	3,000.00
T38	Troy Merritt	70	67	72	77	286/6	3,000.00
T41	Chris Epperson	70	70	73	73	287/7	2,640.00
T41	Brice Garnett	73	69	73	73 72	287/7	2,640.00
T41	Wes Roach	73 70	69	73 73	75	287/7	2,640.00
T44	Alex Prugh	70 71	69	73 71	73 77	288/8	2,370.00
T44	Tim Wilkinson	73	69	74	77 72	288/8	2,370.00
T46	Lee Bedford	68	72	74 76	73	289/9	
T46		70	72 72	76 77	73 70	289/9	2,160.00
	Steven Bowditch		72	77 72			2,160.00
T46	Patrick Cantlay	70	71 71	72 77	76	289/9	2,160.00
T46	Christopher DeForest	67			74 74	289/9	2,160.00
T46	Kevin Johnson	70	71 74	74 70	74 74	289/9	2,160.00
T46	Tain Lee	68		73		289/9	2,160.00
T52	Josh Broadaway	68	74	71	77	290/10	1,980.00
T52	Fabian Gomez	68	70	71 75	81	290/10	1,980.00
T52	Steve LeBrun	71	70	75 75	74	290/10	1,980.00
T52	Michael Letzig	71	71	75	73	290/10	1,980.00
T52	Ron Whittaker	72	70	70	78	290/10	1,980.00
T57	Jason Gore	63	77	71	80	291/11	1,875.00
T57	Ben Kohles	68	73	78	72	291/11	1,875.00
T59	Joseph Bramlett	72	70	76	74	292/12	1,785.00
T59	Jin Park	68	71	78	75	292/12	1,785.00
T59	Aron Price	69	72	75	76	292/12	1,785.00
T59	Brett Wetterich	67	74	72	79	292/12	1,785.00
T63	Steve Friesen	71	71	72	79	293/13	1,695.00
T63	Peter Tomasulo	74	68	76	75	293/13	1,695.00
65	Andrew Loupe	72	70	72	82	296/16	1,650.00
66	Tyler Dice	71	71	73	83	298/18	1,620.00

The following players failed to complete the tournament: **CUT** – Brad Adamonis, Andy Bare, Justin Bolli, Ben Briscoe, Paul Claxton, Luke Guthrie, Scott Harrington, Skip Kendall, Will MacKenzie, Wes Short, Jr., Nicholas Thompson, Charles Warren, Andy Winings, Steve Allan, Ryan Armour, Michael Buttacavoli, Justin Hicks, Ben Martin, Paul Stankowski, B.J. Staten, Hudson Swafford, Lee Williams, Steven Alker, Woody Austin, Jim Herman, Nate Smith, Omar Uresti, Mike Van Sickle, Alex Coe, Clark Dennis, Matt Harmon, Seung Jung, Doug LaBelle II, Carl Paulson, Dawie van der Walt, Jason Allred, Erik Flores, Scott Gardiner, Andres Gonzales, Kent Jones, Ezequiel Reyna-III, Oscar Serna, Alex Aragon, John Chin, Bubba Dickerson, Travis Hampshire, Jay Mulieri, Aaron Watkins, Darron Stiles, Jose Toledo, Tyrone Van Aswegen, Tyler Brewington, Scott Gutschewski, Bio Kim, Andy Pope, James Sacheck, Bryan DeCorso, Kevin Foley, Chris Smith, Zack Byrd, Robert Damron, Rahil Gangjee, Matt Hendrix, Justin Martinson, Jim Renner, Richard Scott, Andrew Buckle, Sean English, Brendon Post, Chad Moseley, Ewan Porter; **W/D** – Garrett Willis, Kelly Gibson, Craig Bowden, John Kimbell, Derek Fathauer, Fernando Mechereffe; **DQ** – Guy Boros;

Year	Winner *-Playoff	Score	Runners Up	Score	Course	Location	Par Yardage
Needie	est Kids Championship						
2012	David Lingmerth	272/- 8	Casey Wittenberg	273	TPC Potomac at Avenel Farm	Potomac, MD	70/7,139
Melwo	od Prince George's County	Open Present	ed by Under Armour				
2011	Steve Wheatcroft	255/-29	Ryan Armour Jon Mills	267	The University of Maryland GC	College Park, MD	71/7,015
2010	Tommy Gainey	267/-17	Frank Lickliter II Jin Park	268	The University of Maryland GC	College Park, MD	71/7,015
Melwo	od Prince George's County	Open					
2009	Mathias Gronberg	269/-19	Justin Bolli Robert Damron	275	The Country Club at Woodmore	Mitchellville, MD	72/7,059
2008	Jeff Klauk	276/-12	Jeff Brehaut David Mathis	277	The Country Club at Woodmore	Mitchellville, MD	72/7,059
2007	Paul Claxton	270/-18	James Driscoll Jaco Van Zyl	271	The Country Club at Woodmore	Mitchellville, MD	72/7,059



## Miccosukee Championship



Winner: Shawn Stefani \$108,000.00 68-71-62-68 269 (-15)

Miami, FL October 11-14

Course: Miccosukee G&CC | 35-36-71/7,084

Round 1	Round 2	Round 3
Jason Allred - 64 (-7) Christopher DeForest - 65 (-6) Phillip Choi - 66 (-5) Michael Connell - 66 (-5) Morgan Hoffmann - 66 (-5)	Christopher DeForest - 135 (-7) Steve LeBrun - 135 (-7) Cameron Percy - 137 (-5) Phillip Choi - 138 (-4) Scott Gardiner - 138 (-4)	Shawn Stefani - 201 (-12) Christopher DeForest - 207 (-6) Alistair Presnell - 207 (-6) Steve LeBrun - 208 (-5) Travis Hampshire - 209 (-4)
Shawn Stefani - 68 (-3)	Morgan Hoffmann - 138 (-4) Alistair Presnell - 138 (-4) Shawn Stefani - 139 (-3)	Russell Henley - 209 (-4) Andrew Svoboda - 209 (-4) Nicholas Thompson - 209 (-4) Kevin Tway - 209 (-4)

Cut: 64 players at 1-over-par 143 from a field of 144 professionals.

**Weather:** Thursday: Mostly sunny and breezy. Winds NE at 10-20 mph, with gusts to 25 mph. High of 87. Lift, clean and place rules in effect. Friday: Partly cloudy and breezy. Winds NNE at 15-25, with gusts to 30 mph. High of 87. Saturday: Partly cloudy and windy, with scattered showers before noon. Winds NE at 20-30 mph and gusts to 35 mph. Total rainfall 0.8 inches. High of 86. Lift, clean and place rules in effect. Sunday: Partly cloudy, with intermittent showers during the round. Rainfall amounted to 0.1 inches. Winds ENE at 15-25 mph, with gusts to 30 mph. High of 86. Lift, clean and place rules in effect.

#### **Tournament Record:**

264 - Jason Kokrak (2011) Current Course Record:

62 - Miccosukee G&CC - D.A. Points (2008), Jason Dufner (2003), Shawn Stefani (2012)

With his victory, **Shawn Stefani** joined **Ben Kohles**, **Casey Wittenberg** and **Luke Guthrie** as two-time winners in 2012.

The new bubble boy on "The 25" became **Doug LaBelle II**, who jumped **Alex Aragon** (missed cut) for that spot. However, LaBelle was just \$690 in front of **Paul Claxton**, who was now 26th, dropping two spots from his position last week.

Alistair Presnell's second-place finish allowed him to move up 20 spots on the money list, from 39th to 19th.

**Tag Ridings** withdrew prior to the start of the final round to fly home to be with his wife who gave birth to their third child (a girl, Charli) Sunday morning.

Russell Henley followed his win the previous week with a third-place effort in

Miami

**Shawn Stefani**'s five-stroke victory marked the fourth straight year the winner of the Miccosukee Championship prevailed by multiple strokes. **Jason Kokrak** won by seven strokes in 2011.

Purse: \$600,000

**Kevin Tway** tied for fifth, which earned him a spot in the Winn-Dixie Jacksonville Open the following week. Tway was playing on a sponsor's exemption.

Rookie **Morgan Hoffmann** continued to play solid golf, tying for ninth. It was his sixth top-10 finish in just 11 2012 starts and fourth in succession.

**Christopher DeForest** tied for fifth, which was the first top-10 finish of the year for the former University of Illinois standout.

#### **Tournament Results**

D	Player			Score			F!
Pos	Player	Rnd1	Rnd2	Rnd3	Rnd4	Total	Earnings
1	Shawn Stefani	68	71	62	68	269/-15	108,000.00
2	Alistair Presnell	71	67	69	67	274/-10	64,800.00
3	Russell Henley	70	70	69	69	278/-6	40,800.00
4	Steve LeBrun	68	67	73	71	279/-5	28,800.00
T5	Christopher DeForest	65	70	72	73	280/-4	22,800.00
T5	Kevin Tway	67	75	67	71	280/-4	22,800.00
T7	Jamie Lovemark	71	70	69	71	281/-3	19,350.00
T7	Jin Park	72	68	72	69	281/-3	19,350.00

-				Score			
Pos	Player	Rnd1	Rnd2	Rnd3	Rnd4	Total	Earnings
T9	Travis Hampshire	69	71	69	73	282/-2	15,600.00
T9	Morgan Hoffmann	66	72	73	71	282/-2	15,600.00
T9	Cameron Percy	67	70	73	72	282/-2	15,600.00
T9	Aron Price	69	71	71	71	282/-2	15,600.00
T13	Steve Allan	68	74	68	73	283/-1	9,975.00
T13	Doug Barron	69	73	69	72	283/-1	9,975.00
T13	Craig Bowden	72	67	73	71	283/-1	9,975.00
T13	Scott Gardiner	69	69	72	73	283/-1	9,975.00
T13	David Lingmerth	71	70	70	72	283/-1	9,975.00
T13	Josh Persons	75	68	70	70	283/-1	9,975.00
T13	Wes Short, Jr.	74	66	72	71	283/-1	9,975.00
T13	Nicholas Thompson	69	72	68	74	283/-1	9,975.00
T21	Lee Janzen	68	72	76	68	284/E	6,240.00
T21	Bronson La'Cassie	69	70	73	72	284/E	6,240.00
T21	Scott Parel	70	70	73 72	72 72	284/E	6,240.00
T21	Brian Stuard	69	73 70	69	73 75	284/E	6,240.00
T21	Andrew Svoboda	69	73 70	67	75 70	284/E	6,240.00
T26	Scott Harrington	69	70 70	74	72	285/1	4,800.00
T26	John Kimbell	69	70	75 75	71	285/1	4,800.00
T26	Doug LaBelle II	72	69	73	71	285/1	4,800.00
T29	Chad Collins	73	69	73	71	286/2	3,672.00
T29	Michael Connell	66	74	71	75	286/2	3,672.00
T29	Robert Damron	67	73	72	74	286/2	3,672.00
T29	Bubba Dickerson	70	73	69	74	286/2	3,672.00
T29	Nick Flanagan	73	70	73	70	286/2	3,672.00
T29	Kent Jones	71	71	69	75	286/2	3,672.00
T29	Bio Kim	71	72	69	74	286/2	3,672.00
T29	Michael Letzig	74	69	70	73	286/2	3,672.00
T29	Will MacKenzie	67	76	69	74	286/2	3,672.00
T29	Michael Putnam	68	71	76	71	286/2	3,672.00
T39	Guy Boros	67	72	74	74	287/3	2,820.00
T39	Phillip Choi	66	72	77	72	287/3	2,820.00
T39	Scott Sterling	71	72	70	74	287/3	2,820.00
T39	Brett Wetterich	69	72	73	73	287/3	2,820.00
T43	Luke List	70	70	74	74	288/4	2,460.00
T43	Andy Pope	70	72	72	74	288/4	2,460.00
T45	Ryan Armour	70	72	71	76	289/5	2,133.00
T45	Justin Bolli	69	71	75	74	289/5	2,133.00
T45	Joseph Bramlett	71	70	71	77	289/5	2,133.00
T45	James Hahn	69	73	76	71	289/5	2,133.00
T45	Jim Herman	70	72	75	72	289/5	2,133.00
T45	James Love	68	72	73 74	75	289/5	2,133.00
T45	Jeff Quinney	73	70	72	74	289/5	2,133.00
T45	Wes Roach	69	73	71	76	289/5	2,133.00
T45	Richard Scott	71	73 72	75	71	289/5	2,133.00
T45	Ron Whittaker	72	72 70	73 71		289/5	
					76 75		2,133.00
55 56	James Sacheck	72 70	71	72 75	75 72	290/6	1,950.00
56 TC7	Josh Broadaway	72	71 75	75 70	73	291/7	1,920.00
T57	Jason Allred	64	75 70	79	74 75	292/8	1,875.00
T57	Fabian Gomez	71	70	76	75	292/8	1,875.00
T59	Stuart Anderson	74	67	75	77	293/9	1,815.00
T59	Jason Schultz	69	74	74	76	293/9	1,815.00
61	Martin Piller	72	71	75	76	294/10	1,770.00
62	Richard Terga	70	72	74	80	296/12	1,740.00

The following players failed to complete the tournament: **CUT** – Paul Claxton, Jeff Corr, Rahil Gangjee, Brice Garnett, Tom Hoge, Ben Martin, Rob Oppenheim, Jim Renner, Charles Warren, Brad Adamonis, Derek Fathauer, Scott Gutschewski, Matt Harmon, Fernando Mechereffe, Joe Monte, Justin Peters, Brandon Smith, Hudson Swafford, Jerod Turner, Matt Weibring, Johnny DelPrete, Brad Elder, Erik Flores, Brad Fritsch, Adam Hadwin, Skip Kendall, Oscar Serna, Andy Winings, Jeff Gove, Kevin Johnson, Cliff Kresge, Sam Saunders, Nate Smith, B.J. Staten, Nathan Sutherland, Omar Uresti, Tyrone Van Aswegen, Carlos Velez, Tim Wilkinson, Woody Austin, Jeff Curl, Glen Day, Kevin Foley, Aaron Goldberg, James Nitties, Robert M Sullivan, Dawie van der Walt, Casey Wittenberg, Alex Aragon, Alex Coe, Matt Davidson, Bryan DeCorso, Andres Gonzales, Jesse Hutchins, Sam Ryder, Paul Scaletta, Roger Tambellini, Jarrod Barsamian, Ben Briscoe, Nicholas Lindheim, Adam Long, Philip Pettitt, Jr., Michael Sim, Notah Begay III, Camilo Benedetti, Alan Morin, David Morland IV, Will Wilcox, Chris Wilson, Matt Hendrix, Troy Merritt, Brandon Parker, Steven Alker, Andrew Buckle, Brent Delahoussaye; **W/D** – Tag Ridings, Andy Bare, Justin Hicks, Reid Edstrom, Jason Gore, John Chin, Peter Lonard;

Year	Winner *-Playoff	Score	Runners Up	Score	Course	Location	Par Yardage
Micco	sukee Championship						
2012	Shawn Stefani	269/-15	Alistair Presnell	274	Miccosukee G&CC	Miami, FL	71/7,084
2011	Jason Kokrak	264/-20	Mark Anderson	271	Miccosukee G&CC	Miami, FL	71/7,200
2010	Jason Gore	268/-16	Scott Gutschewski Kevin Kisner	272	Miccosukee G&CC	Miami, FL	71/7,200
2009	Chad Collins	274/-10	Won Joon Lee Justin Smith Brian Smock	276	Miccosukee G&CC	Miami, FL	71/7,200
2008	D.A. Points*	272/-12	Matt Bettencourt	272	Miccosukee G&CC	Miami, FL	71/7,200
2007	Marc Turnesa	269/-15	David Mathis Jon Mills	270	Miccosukee G&CC	Miami, FL	71/7,200
2006	Bryce Molder	270/-14	Boo Weekley	271	Miccosukee G&CC	Miami, FL	71/7,200
2004	D.J. Trahan	268/-16	Nick Watney	270	Miccosukee G&CC	Miami, FL	71/7,200
2003	Craig Bowden	270/-14	Chris Couch	271	Miccosukee G&CC	Miami, FL	71/7,200



## Winn-Dixie Jacksonville Open Presented by Planters



Winner: Russell Henley \$108,000.00 66-70-69-65 270 (-10)

Ponte Vedra Beach, FL October 18-21

Course: Dye's Valley Course | 35-35-70/6,864

Round 1 Round 2 Round 3 Doug LaBelle II - 65 (-5) B.J. Staten - 134 (-6) B.J. Staten - 202 (-8) Camilo Benedetti - 66 (-4) Patrick Cantlay - 135 (-5) Patrick Cantlay - 203 (-7) Russell Henley - 66 (-4) Glen Day - 135 (-5) Robert Streb - 203 (-7) Josh Persons - 66 (-4) Doug LaBelle II - 135 (-5) Ben Martin - 204 (-6) Woody Austin - 67 (-3) James Nitties - 135 (-5) Russell Henley - 205 (-5) Blayne Barber - 67 (-3) Ron Whittaker - 135 (-5) Bryan DeCorso - 67 (-3) Russell Henley - 136 (-4) Kevin Foley - 67 (-3) Ben Kohles - 67 (-3) Steve LeBrun - 67 (-3) Ben Martin - 67 (-3) Troy Merritt - 67 (-3) Hudson Swafford - 67 (-3) Andy Winings - 67 (-3)

Cut: 68 players at 2-over-par 142 from a field of 144 professionals

**Weather:** Thursday: Partly cloudy. High of 84. Winds SSW at 7-15 mph. Friday: Partly cloudy High reached 82. Winds: WNW at 7-15 mph. Saturday: Mostly sunny. High of 79. Winds WNW at 7-15 mph; Sunday: Mostly sunny. High of 77. Winds NNE at 7-15 mph.

#### **Tournament Record:**

270 - Russell Henley (2012), B.J. Staten (2012)

**Current Course Record:** 

63 - Dye's Valley Course - David Mathis (2010)

**Russell Henley** birdied the 72nd hole from 15 feet to force a sudden-death playoff with **B.J. Staten**. Henley made a routine par in overtime, while Staten stumbled with a double bogey when play returned to the par-4 18th.

Russell Henley's playoff win over B.J. Staten was his second playoff victory of the season

With his victory, **Russell Henley** jumped from ninth to third on the Web.com Tour money list.

The following players moved inside the top 60 on the Web.com Tour money list and earned a spot in the Web.com Tour Championship at TPC Craig Ranch:

B.J. Staten moved from 69 to 32

Kevin Foley moved from 66 to 54

Ben Martin moved from 94 to 60

With his tie for 10th, Camilo Benedetti moved into the 25th spot on the money list, bumping Doug LaBelle II into the 26th position.

Purse: \$600,000

**Kevin Foley** shot a final-round 67 which left him tied for fifth. It earned him a spot in the Web.com Tour Championship when he moved from 66th to 54th on the money list.

**Russell Henley**'s 5-under 30 on the front nine in the final round was the second of the tournament. Henley's teammate at the University of Georgia, **Hudson Swafford**, shot 30 on the front nine in the first round.

#### **Tournament Results**

Doo	Player			Score			Earnings
Pos	Player	Rnd1	Rnd2	Rnd3	Rnd4	Total	Earnings
1	Russell Henley	66	70	69	65	270/-10	108,000.00
2	B.J. Staten	68	66	68	68	270/-10	64,800.00
3	Ben Martin	67	69	68	68	272/-8	40,800.00
4	Aaron Watkins	68	71	68	67	274/-6	28,800.00
T5	Patrick Cantlay	68	67	68	72	275/-5	21,900.00
T5	Kevin Foley	67	69	72	67	275/-5	21,900.00
T5	Wes Roach	70	69	67	69	275/-5	21,900.00
T8	Troy Merritt	67	71	69	71	278/-2	18,000.00
T8	Robert Streb	70	66	67	75	278/-2	18,000.00
T10	Camilo Benedetti	66	71	72	70	279/-1	13,800.00
T10	Brad Fritsch	68	70	70	71	279/-1	13,800.00
T10	Fabian Gomez	69	70	70	70	279/-1	13,800.00
T10	Matt Hendrix	68	73	69	69	279/-1	13,800.00

				Score			
Pos	Player	Rnd1	Rnd2	Rnd3	Rnd4	Total	Earnings
T10	Ron Whittaker	69	66	73	71	279/-1	13,800.00
T15	Blayne Barber	67	69	74	70	280/E	8,440.00
T15	Joseph Bramlett	68	70	72	70	280/E	8,440.00
T15	Josh Broadaway	70	69	70	71	280/E	8,440.00
T15	Matt Harmon	70	68	70	72	280/E	8,440.00
T15	Doug LaBelle II	65	70	74	71	280/E	8,440.00
T15	Michael Letzig	70	70	67	73	280/E	8,440.00
T15	James Nitties	69	66	72	73	280/E	8,440.00
T15	Tag Ridings	73	67	69	71	280/E	8,440.00
T15	Brett Wetterich	71	66	72	71	280/E	8,440.00
T24	Woody Austin	67	73	68	73	281/1	4,960.00
T24	Glen Day	69	66	73	73	281/1	4,960.00
T24	Lee Janzen	68	69	69	75	281/1	4,960.00
T24	Andy Pope	69	70	69	73	281/1	4,960.00
T24	Chris Wilson	69	68	73	71	281/1	4,960.00
T24	Andy Winings	67	69	74	71	281/1	4,960.00
T30	Adam Hadwin	74	66	68	74	282/2	3,720.00
T30	Morgan Hoffmann	70	70	73	69	282/2	3,720.00
T30	Ben Kohles	67	70	74	71	282/2	3,720.00
T30	Steve LeBrun	67	73	68	74	282/2	3,720.00
T30	Len Mattiace	73	69	69	71	282/2	3,720.00
T30	Philip Pettitt, Jr.	72	65	69	76	282/2	3,720.00
T30	Hudson Swafford	67	73	71	71	282/2	3,720.00
T37	Nick Flanagan	72	70	72	69	283/3	3,060.00
T37	Scott Gardiner	72	70	73	68	283/3	3,060.00
T37	Scott Parel	68	72	67	76	283/3	3,060.00
T37	John Riegger	71	66	73	73	283/3	3,060.00
T41	Reid Edstrom	72	69	73	70	284/4	2,580.00
T41	Josh Persons	66	72	72	74	284/4	2,580.00
T41	Sam Saunders	70	69	68	77	284/4	2,580.00
T41	Tim Wilkinson	68	73	71	72	284/4	2,580.00
T45	Craig Bowden	71	69	72	73	285/5	2,280.00
T45	Wes Short, Jr.	69	70	74	72	285/5	2,280.00
T45	Omar Uresti	69	69	74	73	285/5	2,280.00
T48	Brice Garnett	71	68	69 71	78 70	286/6	2,130.00
T48	Luke Guthrie	73	69 70	71	73	286/6	2,130.00
T48	David Lingmerth	70	72	76	68	286/6	2,130.00
T51 T51	Stuart Anderson Brian Stuard	70 71	71 68	69 72	77 76	287/7 287/7	2,040.00
T51		71	67	72 74	76 72	287/7	2,040.00 2,040.00
	Kevin Tway	74 70					
T54 T54	Bio Kim	70 72	69 66	70 75	79 75	288/8 288/8	1,950.00 1,950.00
T54	Jamie Lovemark	72 70	69	73 72	75 77	288/8	1,950.00
T57	Rob Oppenheim Michael Connell	70 70	72	72 75	77 72	289/9	1,860.00
	Bryan DeCorso	-				289/9	·
T57 T57	Skip Kendall	67 69	75 70	75 75	72 75	289/9	1,860.00 1,860.00
T60	Justin Hicks	70	70 72	75 71	75 77	209/9	1,785.00
T60	Richard Scott	70 72	72 70	74	7 <i>7</i>	290/10	1,785.00
T62	Jason Allred	72	69	7 <del>4</del> 71	74 78	290/10	1,765.00
T62	Travis Hampshire	73 73	69	7 i 75	78 74	291/11	1,725.00
64	Marc Turnesa	73 72	69	75 77	74 74	291/11	1,725.00
T65	Danny Ellis	72 70	69	77 77	74 78	292/12 294/14	1,635.00
T65	Grant Waite	70 75	69 67	77 76	78 76	294/14 294/14	1,635.00
67	Brad Klapprott	75 70	71	80	76 74	294/14 295/15	1,590.00
68	Samuel Del Val	70 74	67	80	74 82	303/23	1,560.00
	Cantaer Der var		01	00	٥٧	000/20	1,300.00

The following players failed to complete the tournament: **CUT** – Justin Bolli, John Chin, Robert Damron, Christopher DeForest, Derek Fathauer, Aaron Goldberg, Kevin Johnson, John Kimbell, Bronson La'Cassie, Fernando Mechereffe, Alistair Presnell, Michael Putnam, Shawn Stefani, Erik Flores, Jeff Gove, Paul Haley II, Kent Jones, David Markle, James Sacheck, Charles Warren, Matt Weibring, Will Wilcox, Paul Claxton, Scott Gutschewski, Tom Hoge, Jeff Klauk, Will MacKenzie, Roger Tambellini, Nicholas Thompson, Casey Wittenberg, Steven Alker, Brad Elder, Fred Funk, Andres Gonzales, Jim Herman, Cliff Kresge, Aron Price, Dawie van der Walt, Lee Williams, Alex Aragon, Ryan Armour, D.J. Brigman, Luke List, Peter Lonard, Adam Long, Nathan Sutherland, Steve Allan, Guy Boros, Jeff Curl, Bubba Dickerson, Steve Friesen, James Hahn, Sam Lyons, Jin Park, Cameron Percy, Jim Renner, Darron Stiles, Ryan Blaum, Mathias Gronberg, Scott Harrington, Damian Telles, Diego Velasquez, Duffy Waldorf, Brad Adamonis, Doug Barron, Hernan Borja, Ben Briscoe, David Hronek, Alex Prugh, David Skinns, Alex Coe, Kevin Warrick, Donny Lee, Eric Beringer; W/D – Brenden Pappas, Oscar Serna;

Year	Winner *-Playoff	Score	Runners Up	Score	Course	Location	Par Yardage			
Winn-Dixie Jacksonville Open Presented by Planters										
2012	Russell Henley*	270/-10	B.J. Staten	270	Dye's Valley Course	Ponte Vedra Beach, FL	70/6,864			
2011	Gavin Coles	274/- 6	Jonas Blixt	275	Dye's Valley Course	Ponte Vedra Beach, FL	70/6,864			
2010	David Mathis	272/- 8	Jeff Curl Won Joon Lee Kyle Reifers	273	Dye's Valley Course	Ponte Vedra Beach, FL	70/6,864			



## Web.com Tour Championship at TPC Craig Ranch



Winner: Justin Bolli \$180,000.00 65-71-67-65 268 (-16)

McKinney, TX
October 25-28

Purse: \$1,000,000

Course: TPC Craig Ranch | 36-35-71/7,438

Round 1	Round 2	Round 3
Justin Bolli - 65 (-6) Brad Fritsch - 65 (-6)	Justin Hicks - 134 (-8) Justin Bolli - 136 (-6)	James Hahn - 201 (-12) Justin Hicks - 201 (-12)
Justin Hicks - 65 (-6)	Brad Fritsch - 136 (-6)	Justin Bolli - 203 (-10)
Cliff Kresge - 65 (-6) Michael Putnam - 65 (-6)	Scott Gardiner - 137 (-5) James Hahn - 137 (-5)	Michael Putnam - 204 (-9) Luke Guthrie - 205 (-8)
Tag Ridings - 65 (-6)	Russell Henley - 137 (-5) Michael Putnam - 137 (-5)	Russell Henley - 205 (-8) Cliff Kresge - 205 (-8)

Cut: There was no cut. All 60 players completed 72 holes.

**Weather:** Thursday: Mostly cloudy, with scattered light showers. High of 79. Winds SW becoming NW at 10-20 mph, with gusts to 25 mph; Friday: Partly cloudy. High of 57. Winds N at 10-20 mph and gusts reaching 20-30 mph Saturday: Mostly sunny. High of 58 Winds N at 7-15 mph. Sunday: There was a 30-minute frost delay to begin the day. Otherwise, mostly sunny. High: 65 Winds NNE at 6-12 mph

#### **Tournament Record:**

264 - Richard Johnson (2007)

#### **Tournament Course Record:**

60 - Matt Bettencourt (2008)

**Justin Bolli**'s victory was worth \$180,000 and vaulted him from No. 44 to No. 9 on the final money list, earning him his 2013 PGA TOUR card. Only one other player, **Matt Every** (2009), made up more positions (49th to 10th) at the Web.com Tour Championship to secure his PGA TOUR card.

**Justin Bolli** fired a final-round 65 to win the season-ending Web.com Tour Championship by two strokes over **James Hahn**. Bolli entered the final day two shots back of co-leaders **Justin Hicks** and Hahn.

**Justin Bolli** is the fourth player to come from behind on the final day to win the Web.com Tour Championship.

**James Hahn**'s impressive up-and-down birdie from the right of the 18th green Sunday put him in solo second place, two shots back of Justin Bolli. Hahn collected \$108,000 and moved from No. 13 to No. 5 on the money list, earning his PGA TOUR card for the first time.

Three players made the jump into "The 25" Sunday to earn their 2013 PGA

TOUR cards. **Justin Bolli**'s win pushed him to No. 9 on the final money list. **Morgan Hoffmann** started the week at No. 31, but a blistering, final-round 64 placed him in a tie for third, resulting in a No. 19 money-list finish. **Doug LaBelle II** started the week as the odd man out, at No. 26. With two consecutive rounds of 68 on the weekend LaBelle tied for 13th and bumped **Camilo Benedetti** from the 25th spot where he started the week.

Other money-list "casualties" included **Joseph Bramlett**, who started the week No. 24 and ended at No. 28. Also, **Hudson Swafford** fell from No. 23 to No. 27 on the money list at the conclusion of play Sunday.

**Casey Wittenberg** finished the year at No. 1 on the money list, earning fully-exempt status on the PGA TOUR and a spot in the 2013 PLAYERS Championship.

A triple bogey-7 on the 14th hole crushed **Justin Hicks**' run at his first win of 2012. He finished fifth, four shots back of **Justin Bolli**.

#### **Tournament Results**

	Diaman			Score			Familia
Pos	Player	Rnd1	Rnd2	Rnd3	Rnd4	Total	Earnings
1	Justin Bolli	65	71	67	65	268/-16	180,000.00
2	James Hahn	70	67	64	69	270/-14	108,000.00
T3	Adam Hadwin	69	69	68	65	271/-13	58,000.00
T3	Morgan Hoffmann	68	72	67	64	271/-13	58,000.00
5	Justin Hicks	65	69	67	71	272/-12	40,000.00
T6	Russell Henley	70	67	68	68	273/-11	34,750.00
T6	Cliff Kresge	65	73	67	68	273/-11	34,750.00
8	Edward Loar	67	73	66	69	275/-9	31,000.00
T9	Brad Fritsch	65	71	71	69	276/-8	26,000.00
T9	Luke Guthrie	66	72	67	71	276/-8	26,000.00
T9	David Lingmerth	68	71	69	68	276/-8	26,000.00
T9	Casey Wittenberg	68	71	67	70	276/-8	26,000.00
T13	Kevin Foley	68	73	71	65	277/-7	17,666.67
T13	Doug LaBelle II	70	71	68	68	277/-7	17,666.67

_				Score			
Pos	Player	Rnd1	Rnd2	Rnd3	Rnd4	Total	Earnings
T13	Luke List	74	68	67	68	277/-7	17,666.67
T13	Sam Saunders	71	69	68	69	277/-7	17,666.67
T13	Ben Martin	69	69	69	70	277/-7	17,666.66
T13	Michael Putnam	65	72	67	73	277/-7	17,666.66
T19	Camilo Benedetti	72	73	66	67	278/-6	12,120.00
T19	Brice Garnett	69	72	66	71	278/-6	12,120.00
T19	Cameron Percy	72	72	66	68	278/-6	12,120.00
T19	Tag Ridings	65	73	69	71	278/-6	12,120.00
T19	Darron Stiles	71	69	69	69	278/-6	12,120.00
24	Peter Tomasulo	69	69	69	72	279/-5	9,600.00
T25	Scott Gardiner	67	70	73	70	280/-4	8,400.00
T25	Robert Streb	70	72	73	65	280/-4	8,400.00
T25	Matt Weibring	67	74	69	70	280/-4	8,400.00
T28	Rob Oppenheim	69	74	70	68	281/-3	7,200.00
T28	Scott Parel	69	77	66	69	281/-3	7,200.00
T28	Aaron Watkins	68	72	70	71	281/-3	7,200.00
T31	Joseph Bramlett	70	71	71	70	282/-2	6,300.00
T31	Scott Gutschewski	71	70	69	72	282/-2	6,300.00
T31	Nicholas Thompson	67	73	73	69	282/-2	6,300.00
T31	Lee Williams	72	72	70	68	282/-2	6,300.00
T35	Fabian Gomez	69	77	69	68	283/-1	5,500.00
T35	Steve LeBrun	69	73	70	71	283/-1	5,500.00
T35	Andrew Svoboda	73	69	72	69	283/-1	5,500.00
T35	Dawie van der Walt	70	70	70	73	283/-1	5,500.00
T39	Paul Claxton	68	73	72	71	284/E	4,800.00
T39	Aaron Goldberg	70	73	70	71	284/E	4,800.00
T39	Hudson Swafford	69	76	72	67	284/E	4,800.00
T42	Paul Haley II	73	70	71	71	285/1	4,060.00
T42	Jim Herman	69	74	73	69	285/1	4,060.00
T42	Skip Kendall	70	69	73	73	285/1	4,060.00
T42	Philip Pettitt, Jr.	66	76	72	71	285/1	4,060.00
T42	Shawn Stefani	71	73	73	68	285/1	4,060.00
T47	Alex Aragon	74	73	70	69	286/2	3,560.00
T47	Nick Flanagan	71	74	69	72	286/2	3,560.00
T47	Michael Letzig	70	74	72	70	286/2	3,560.00
T47	Brian Stuard	74	70	70	72	286/2	3,560.00
T47	Chris Wilson	71	77	70	68	286/2	3,560.00
52	Woody Austin	69	72	70	76	287/3	3,400.00
T53	Ben Kohles	75	71	71	71	288/4	3,325.00
T53	Tim Wilkinson	70	74	74	70	288/4	3,325.00
T55	Alistair Presnell	71	72	74	72	289/5	3,225.00
T55	Richard Scott	72	74	74 74	69	289/5	3,225.00
57	Jim Renner	68	74	74 72	76	290/6	3,150.00
58	Andres Gonzales	75	73	72 72	70 72	292/8	3,100.00
59	Tyrone Van Aswegen	73 72	73	73	72 78	296/12	3,050.00
60	B.J. Staten	72 79	73 73	76	70 70	298/14	3,000.00
<del></del>	D.O. Olalell	13	7.5	70	70	230/17	3,000.00

Year	Winner *-Playoff	Score	Runners Up	Score	Course	Location	Par Yardage
Web.c	om Tour Championship at	TPC Craig Ranch					
2012	Justin Bolli	268/-16	James Hahn	270	TPC Craig Ranch	McKinney, TX	71/7,438
Nation	nwide Tour Championship	at Daniel Island					
2011	Ken Duke	278/-10	Scott Brown	280	Daniel Island Club - Ralston	Charleston, SC	72/7,446
2010	Brendan Steele*	275/-13	Colt Knost	275	Daniel Island Club - Ralston	Charleston, SC	72/7,446
2009	Matt Every	267/-21	Michael Sim	270	Daniel Island Club - Ralston	Charleston, SC	72/7,446
Nation	nwide Tour Championship	at TPC Craig Rand	ch				
2008	Matt Bettencourt	267/-17	Jeff Klauk	268	TPC Craig Ranch	McKinney, TX	71/7,438
Nation	nwide Tour Championship	at Barona Creek					
2007	Richard Johnson	264/-20	Michael Letzig	265	Barona Creek Golf Club	Lakeside, CA	71/7,328
Nation	nwide Tour Championship	at The Houstonian	า				
2006	Craig Kanada	275/-13	Andrew Buckle	276	The Houstonian Golf and CC	Richmond, TX	72/7,240
			Matt Kuchar				
Natior	nwide Tour Championship						
2005	David Branshaw	276/-12	Eric Axley	278	The Senator Course	Prattville, AL	72/7,661
2004	Nick Watney	273/-15	Brett Wetterich	276	The Senator Course	Prattville, AL	72/7,661
2003	Chris Couch	270/-18	D.J. Brigman	273	The Senator Course	Prattville, AL	72/7,661
						Continued on r	next nage

Year	Winner *-Playoff	Score	Runners Up	Score	Course	Location	Par Yardage
BUY.C	OM TOUR Championship						
2002	Patrick Moore	206/-10	Steven Alker Mike Heinen Jeff Klauk	208	The Senator Course	Prattville, AL	72/7,685
2001	Pat Bates	284/- 4	Tom Carter Brenden Pappas	287	The Senator Course	Prattville, AL	72/7,656
2000	Spike McRoy	272/-16	Briny Baird	277	Highland Oaks GC	Dothan, AL	72/7,407
NIKE 1	TOUR Championship				-		
1999	Bob Heintz*	283/- 5	Marco Dawson	283	Highland Oaks GC	Dothan, AL	72/7,407
1998	Bob Burns	283/- 5	Jeff Gove	286	Magnolia Grove (Crossings)	Mobile, AL	72/7,154
1997	Steve Flesch	278/-10	Chris Smith	282	Grand National GC (Lake)	Opelika, AL	72/7,169
1996	Stewart Cink	281/- 7	David Berganio Jr.	285	Settindown Creek GC	Roswell, GA	72/7,054
1995	Allen Doyle*	283/- 5	John Maginnes	283	Settindown Creek GC	Roswell, GA	72/7,054
1994	Mike Schuchart	277/- 7	Emlyn Aubrey Jeff Cook Lee Rinker	278	Pumpkin Ridge GC	Cornelius, OR	71/6,839
1993	David Duval	277/- 7	Danny Briggs	278	Pumpkin Ridge GC	Cornelius, OR	71/6,839

# **Money Leaders**

<b>Pos</b> 1	Player Casey Wittenberg	Events 24	<b>Money</b> 433,453	YTD Victories
2	Luke Guthrie	10	410,593	2
3	Russell Henley	26	400,116	2
4	Luke List	24	363,206	1
5	James Hahn	24	337,530	1
6	Shawn Stefani	24	307,371	2
7	Robert Streb	24	305,591	1
8	Ben Kohles	10	303,977	2
9	Justin Bolli	24	300,924	1
10	David Lingmerth	26	287,148	1
11	Justin Hicks	25	277,159	
12	Paul Haley II	23	263,841	1
13	Cameron Percy	24	256,238	
14	Andres Gonzales	23	235,505	1
15	Scott Gardiner	25	234,145	
16	Lee Williams	25	223,468	1
17	Darron Stiles	24	213,031	1
18	Brad Fritsch	26	212,168	
19	Morgan Hoffmann	13	207,540	
20	Brian Stuard Andrew Svoboda	26	205,711	
21 22	Nicholas Thompson	24 26	203,717 192,751	
23	Alistair Presnell	26	192,751	
23 24	Doug LaBelle II	24	186,320	1
2 <del>4</del> 25	Jim Herman	24 26	182,001	ı
26	Camilo Benedetti	25	181,061	
27	Hudson Swafford	26	179,278	1
28	Joseph Bramlett	26	177,973	'
29	Michael Putnam	19	169,023	
30	Adam Hadwin	25	168,713	
31	Cliff Kresge	27	165,925	
32	Paul Claxton	26	164,394	
33	Alex Aragon	27	161,544	1
34	Chris Wilson	24	157,856	1
35	Scott Parel	26	147,301	
36	Edward Loar	9	145,901	1
37	B.J. Staten	26	144,521	
38	Skip Kendall	23	143,045	1
39	Aaron Watkins	24	138,668	
40	Dawie van der Walt	18	137,683	
41	Philip Pettitt, Jr.	26	135,745	
42	Rob Oppenheim	26	132,065	
43	Tyrone Van Aswegen	25	130,916	
44	Matt Weibring	18	130,239	
45	Nick Flanagan	19	130,047	1
46	Aaron Goldberg	27	129,017	
47	Brice Garnett	24	126,872	
48	Tag Ridings	25	122,410	
49	Scott Gutschewski	24	122,331	
50	Sam Saunders	23	122,149	
51 52	Peter Tomasulo Kevin Foley	11	120,169 119,202	1
53	Richard Scott	16 23	113,619	
54	Ben Martin	23	112,570	
55	Fabian Gomez	23	112,212	
56	Steve LeBrun	21	105,646	
57	Tim Wilkinson	27	100,862	
58	Michael Letzig	25	99,987	
59	Jim Renner	24	99,500	
60	Woody Austin	18	98,433	
61	Duffy Waldorf	11	94,556	
62	Lee Janzen	15	91,915	
63	Aron Price	25	91,155	
64	Matt Harmon	16	88,533	
65	Jeff Gove	26	87,297	
66	D.J. Brigman	24	82,526	
67	Alex Prugh	24	82,506	
68	Derek Fathauer	26	81,508	
69	Scott Harrington	9	79,373	
70	Reid Edstrom	24	78,730	
71	Jason Gore	19	78,337	

72	Matt Hendrix	25	76,725
73	Will Wilcox	23	75,660
74	Jin Park	20	75,431
75	Josh Broadaway	24	74,929
76	Bronson La'Cassie	25	74,152
77	Bio Kim	24	74,067
78	Glen Day	19	72,856
79	Patrick Cantlay	4	72,460
80	James Sacheck	26	71,771
81	Jason Allred	25	70,367
82	Peter Lonard	23	69,154
83	Brian Smock	14	69,028
84	Danny Lee	5	66,668
85	Jamie Lovemark	12	63,758
86	Troy Merritt	24	63,063
87	Tom Hoge	24	62,006
88	Billy Horschel	7	61,175
89	Ron Whittaker	23	61,062
90	Fernando Mechereffe	24	60,497
91	Andy Winings	16	60,073
91	Wes Roach Kevin Johnson	21	60,073
93 94		24	59,768 59,733
94 95	Chris Riley Steve Allan	6 24	59,735 59,235
96	Steve Wheatcroft	5	58,926
90 97		21	
97 98	Andy Pope	25	55,309
99	Christopher DeForest Will MacKenzie	18	55,141 55,100
		23	55,108 54,799
100 101	Michael Connell Richard H Lee	23	
101	Steven Alker	22	53,850 53,149
102		11	52,033
103	Scott Dunlap John Chin	21	51,165
105	Bubba Dickerson	24	50,800
106	Charles Warren	24	50,480
107	James Nitties	20	48,984
107	Jeff Curl	20	48,733
109	Omar Uresti	24	48,001
110	Brad Adamonis	26	46,963
111	Travis Hampshire	24	46,355
112	Joe Durant	8	44,452
113	Ryan Armour	26	44,392
114	Brett Wetterich	15	44,365
115	Erik Flores	25	43,493
116	Oscar Serna	26	43,351
117	Guy Boros	19	41,623
118	Russell Knox	5	41,250
119	Steve Friesen	23	39,329
120	Stuart Anderson	22	38,214
121	Craig Bowden	23	37,088
122	Nate Smith	23	36,020
123	Roger Tambellini	22	35,401
124	Robert Damron	20	35,165
125	David Skinns	8	34,796
126	Steven Bowditch	12	33,213
127	Adam Long	17	29,960
128	Kent Jones	16	29,691
129	Bryan DeCorso	21	29,012
130	Josh Persons	3	28,755
131	Andy Bare	21	28,585
132	Trevor Murphy	4	28,309
133	Ben Briscoe	23	28,190
134	Shane Bertsch	7	27,550
135	Andrew Buckle	22	26,710
136	John Kimbell	23	26,661
137	Alex Coe	23	26,621
138	Kirk Triplett	1	26,400
139	Doug Barron	15	26,334
140	Patrick Sheehan	7	26,000
141	Kevin Kisner	2	25,710
142	Jeff Corr	18	25,545
143	Paul Stankowski	16	25,407
144	Rahil Gangjee	20	25,080
145	Kevin Tway	4	24,840
146	Jason Schultz	11	24,795
147	Brad Elder	19	24,123
	0.54		

148	Martin Piller	20	24,043
149	Michael Sim	14	24,016
150	James Love	12	22,941
151	Mike Lavery	12	22,302
152	Daniel Chopra	11	21,940
153	Julian Etulain	4	21,452
154	Benjamin Alvarado	6	21,008
155	Brent Delahoussaye	16	20,489
	·		
156	Scott Sterling	18	19,585
157	Jerod Turner	22	19,583
158	Dustin Bray	4	18,425
159	Matt Davidson	7	17,831
160	Andre Stolz	10	17,423
161	John Daly	1	16,188
162	David May	3	15,288
163	Jeff Cuzzort	17	14,720
164	Wes Short, Jr.	4	14,084
165	Mathias Gronberg	17	14,030
166			13,866
	Ryan Hietala	14	
167	Blayne Barber	2	13,000
168	Len Mattiace	18	12,895
169	Jeff Klauk	4	12,855
170	J.J. Killeen	2	12,808
171	Mark Tullo	2	11,760
172	Chris Epperson	2	11,715
173	Brian Anderson	18	11,550
174	Andrew Loupe	4	11,025
175	Alexandre Rocha	6	10,905
176	Marco Dawson	3	10,808
177			
	Diego Velasquez	18	10,441
178	Marc Turnesa	14	10,213
179	Brenden Pappas	20	9,789
180	Tim Petrovic	8	9,075
181	Gene Sauers	7	8,535
182	Miguel Angel Carballo	2	8,533
183	Justin Searles	2	8,417
184	Cesar Costilla	4	8,371
185	Chad Collins	8	8,252
186	Chris Nallen	8	7,978
187		10	
	Jose Toledo		7,626
188	Ryan Yip	17	7,597
189	Charlie Beljan	2	7,280
190	Justin Peters	3	7,111
191	Anthony Rodriguez	17	7,108
192	Bob Heintz	4	7,018
193	Scott Langley	3	6,973
194	Matthew Giles	8	6,364
195	Dicky Pride	1	6,291
196	Fran Quinn	10	5,887
197	Gavin Coles	3	5,825
198		3	
	Louis de Jager		5,767
199	Alan Wagner	5	5,475
200	Bob May	2	5,019
201	Benoit Beisser	5	4,923
202	Brandon Brown	2	4,913
203	Ryan Nelson	1	4,785
204	Sihwan Kim	1	4,750
205	Jason Kokrak	2	4,714
206	Derek Lamely	1	4,593
207	Luke Hickmott	4	4,489
208	Carlos Franco	7	4,398
209	Clark Dennis	8	4,366
210	Jonas Blixt	1	4,350
211	Jon Mills	7	4,263
212	Brian Vranesh	7	4,233
213	Jimmy Brandt	4	4,175
214	Mark Anderson	2	4,166
215	Andrew Magee	4	4,140
216	Nathan Green	5	4,029
217	Jeff Quinney	4	3,933
218	Brent Witcher	11	3,813
218	Brian Richey	1	3,813
220	Zack Miller	14	3,685
221	Won Joon Lee	5	3,540
222	Peter Malnati	1	3,520
223	Manuel Villegas	2	3,480
	0.55		

224 Andres Echavaria         2         3.376           255 Shaun Michoel         1         3.288           266 Eirk Compton         1         3.288           277 Tomny Corba         1         3.288           282 James Anna Corpe         2         2.202           283 James Anna Corpe         2         2.202           284 James Anna Corpe         2         2.250           285 James Anna Corpe         2         2.2756           286 James Anna Corpe         2         2.2750           287 John Murlay         1         2.546           288 James Anna Corpe         2         2.2750           287 John Murlay         2         2.253           288 James Anna Corpe         2         2.253           289 James Anna Corpe         2         2.253           280 James Anna Corpe         2         2.253           281 James Anna Corpe         2         2.253           282 James Anna Corpe         2         2.253           283 James Anna Corpe         2         2.253           284 James Anna Corpe         2         2.253           284 James Anna Corpe         2         2.253           284 James Anna Corpe         2         2.253				
2286         Erik Compton         1         3,245           227         Tomp Cocha         1,3,190           228         John Riegger         2         3,000           200         Pavid Vanegas         7,2,500           210         Paral Doverspike         2         2,280           221         Zecharian Potter         2         2,756           222         Zecharian Potter         2         2,750           233         Santago Russi         1         2,648           233         Barrian Arrold         1         2,625           238         Billy Hurley III         1         2,505           239         John Hurley         2         2,438           239         John Hurley         2         2,438           239         John Hurley         2         2,438           240         Ribert Karisson         1         2,222           241         Ribert Karisson         1         2,222           241         Ribert Karisson         1         2,248           241         Ribert Karisson         1         2,248           241         Armono Grava         1         2,180           241	224	Andres Echavarria	2	3,370
2286         Erik Compton         1         3,245           227         Tomp Cocha         1,3,190           228         John Riegger         2         3,000           200         Pavid Vanegas         7,2,500           210         Paral Doverspike         2         2,280           221         Zecharian Potter         2         2,756           222         Zecharian Potter         2         2,750           233         Santago Russi         1         2,648           233         Barrian Arrold         1         2,625           238         Billy Hurley III         1         2,505           239         John Hurley         2         2,438           239         John Hurley         2         2,438           239         John Hurley         2         2,438           240         Ribert Karisson         1         2,222           241         Ribert Karisson         1         2,222           241         Ribert Karisson         1         2,248           241         Ribert Karisson         1         2,248           241         Armono Grava         1         2,180           241	225	Shaun Micheel	1	3.288
Tommy Cocha				
228         John Riogger         2         3,080           230         Phillip Chol         2         2,820           231         Grant Dowerspike         2         2,750           232         Zechariah Fotter         2         2,750           233         Christan Espinoza         1         2,546           233         Santiago Flussi         1         2,546           236         Billy Hurley III         1         2,546           236         Billy Hurley III         1         2,501           237         John Hurley         2         2,438           238         Riod Fischer         1         2,531           240         Concor Achdoll         1         2,232           241         Casey Marin         4         2,248           241         Casey Marin         1         2,248           241         Casey Marin         1         2,188				
229         David Vanegas         7         2,950           20         Philip Choi         2         2,250           21         Grant Doverspike         2         2,756           22         22-2-2-2-2-2-2-2-2-2-2-2-2-2-2-2-2-2-2				-
Pullip Choi	228	John Riegger	2	3,060
Philip Choi	229	David Vanegas	7	2,950
211         Grant Doverspike         2         2,756           222         Zebarah Potter         1         2,546           233         Christian Espinoza         1         2,546           235         Jamie Arnold         1         2,505           251         Billy Hurley III         2,505           251         Billy Hurley III         2,505           251         John Hurley         2         2,438           252         Tod Fischer         1         2,251           261         Rober Karisson         1         2,251           270         Rober Karisson         1         2,252           241         Sung Kang         4         2,243           241         Sung Kang         4         2,243           241         Sung Kang         1         2,258           241         Sung Kang         1         2,283           241         Sung Kang         1         2,283           241         Arranch Favelu         1         2,283           241         Arranch Favelu         1         2,283           242         Arranch Favelu         1         2,285           243         Arranch Fav	230		2	
232         Zobralaria Potter         2         2,560           233         Schristan Espinoza         1         2,546           233         Santiago Fusis         1         2,546           235         Jamie Arnold         1         2,545           236         Billy Hurley III         1         2,501           237         John Hurley         2         2,431           238         Todd Fischer         1         2,321           240         Robert Karlsson         1         2,252           241         Gasey Martin         1         2,254           241         Casey Martin         1         2,248           243         Ryan Zabroske         1         2,188           244         Armando Favela         1         2,188           244         Armando Favela         1         2,188           245         Tain Lee         2         2,160           248         Ryan Erjanio, Jr.         1         2,081           250         Chris Thompson         1         2,081           251         Javid Metzger         2         2,067           252         Kyle Thompson         1         2,081				
233         Christian Espinoza         1         2.546           235         Sanigo Plusis         1         2.546           235         Salija Putorj         1         2.501           237         John Hurley         2         2.438           238         Todd Fischer         1         2.231           239         Connor Arendell         1         2.2321           240         Robert Karisson         1         2.248           241         Sung Kang         4         2.248           241         Sung Kang         1         2.248           241         Say Martin         1         2.248           243         Ryan Zabroske         1         2.188           244         Armando Favele         1         2.188           245         Logor Sloan         1         2.180           246         Log Bedford         1         2.180				
233       Santiago Pusis       1       2,565         238       Billy Hurley III       1       2,501         238       Billy Hurley III       1       2,501         238       Todd Fischer       1       2,231         290       Comor Arendell       1       2,232         240       Robert Karlsson       1       2,254         241       Sup Gard       4       2,242         243       Ryan Zabroske       1       2,188         244       Armando Favela       1       2,188         245       Adrando Serna       1       2,188         246       Tan Los       2       2,160         248       Ryan Zabroske       1       2,188         248       Arnotio Serna       1       2,188         248       Arnotio Serna       1       2,180         248       Aractio Serna       1       2,180         248       Ryan Zabroske       1       2,280         249       David Berganio, Jr.       2       2,080         250       Ciris Thompson       1       2,080         251       Joey McLister       2       2,087         251				-
255         Jamile Arnold         1         2,501           36         Billy Hurley III         1         2,251           237         John Hurley         2         2,438           238         Tode Fischer         1         2,231           240         Röbert Karlsson         1         2,221           240         Röbert Karlsson         1         2,228           241         Sung Kang         1         2,248           243         Ryan Zabroske         1         2,188           244         Arnado Favela         1         2,188           245         Logor         1         2,188           246         Loe Bedford         1         2,188           247         David Berganio, Jr.         1         2,189	233	Christian Espinoza	1	2,546
238 Billy Hurley III         1         2.507           37 John Hurley         2         2.438           283 Todd Fischer         1         2.326           290 Comor Arendell         1         2.252           240 Robert Karlsson         1         2.254           241 Sun Kang         4         2.248           241 Gasey Martin         1         2.248           242 Aga Tabroske         1         2.188           243 Armando Favela         1         2.188           244 Armando Favela         1         2.188           245 Eactord         1         2.188           246 Fair Lise         2         2.160           248 Roper Sloan         1         2.188           249 David Berganio, Jr.         1         2.188           250 Chris Thompson         1         2.067           251 Josep McLister         2         2.067           251 Josep McLister         2         2.067           252 Visio Namanoto         1         2.061           253 Visio Thompson         1         2.062           254 Visio Warmanoto         1         2.067           255 Vosio Warmanoto         1         2.061           255 Vos	233	Santiago Russi	1	2,546
238 Billy Hurley III         1         2.507           37 John Hurley         2         2.438           283 Todd Fischer         1         2.326           290 Comor Arendell         1         2.252           240 Robert Karlsson         1         2.254           241 Sun Kang         4         2.248           241 Gasey Martin         1         2.248           242 Aga Tabroske         1         2.188           243 Armando Favela         1         2.188           244 Armando Favela         1         2.188           245 Eactord         1         2.188           246 Fair Lise         2         2.160           248 Roper Sloan         1         2.188           249 David Berganio, Jr.         1         2.188           250 Chris Thompson         1         2.067           251 Josep McLister         2         2.067           251 Josep McLister         2         2.067           252 Visio Namanoto         1         2.061           253 Visio Thompson         1         2.062           254 Visio Warmanoto         1         2.067           255 Vosio Warmanoto         1         2.061           255 Vos	235	Jamie Arnold	1	2.505
237         John Hurley         2         2,438           238         Todd Fischer         1         2,336           239         Connor Arendell         1         2,221           241         Robert Karlson         1         2,255           241         Sung Kang         4         2,248           243         Ryan Zabroske         1         2,188           244         Arrando Favelia         1         2,188           244         Arrando Favelia         1         2,180           246         Tain Lee         2         2,160           248         Roger Sloan         1         2,180           248         Roger Sloan         1         2,180           248         Roger Sloan         1         2,180           250         Chris Thompson         1         2,081           251         Jande Metzger         2         2,067           251         Jande Metzger         2         2,067				
238 Todd Fischer         1 2,336           239 Connor Avendell         1 2,2321           240 Robert Karlsson         1 2,255           241 Sung Kang         4 2,248           241 Casey Martin         1 2,198           243 Fyan Zabroske         1 2,198           244 Armando Favella         1 2,198           244 Armando Favella         1 2,188           244 Le Bedford         1 2,180           246 Le Bedford         1 2,180           247 By Gaper Sloan         1 2,298           248 Roger Sloan         1 2,298           249 David Berganio, Jr.         1 2,081           251 Josep McLister         2 2,067           252 Josep McLister         2 2,067           253 Kyle Thompson         4 2,041           255 Vashio Water         2 2,067           253 Garrett Willis         4 2,041           255 Vashio Yamamoto         1 1,201           265 Ewan Porter         7 2,006           265 Ewan Porter         1 2,080           265 Ewan Porter         2 2,0				
239 Connor Arendell         1         2,221           240 Robert Karlson         1         2,255           241 Sung Kang         4         2,248           242 Ryar Zabroske         1         2,248           243 Ryar Zabroske         1         2,188           244 Armando Favelia         1         2,188           244 Armando Favelia         1         2,180           246 Tain Lee         2         2,7160           248 Roger Sloan         1         2,180           249 David Berganio, Jr.         1         2,081           250 Chris Thompson         1         2,081           251 Josey McLister         2         2,067           251 Kyle Thompson         2         2,067           255 Kyle Thompson         4         2,041           265 Ewan Porter         2         2,057           276		·		
240         Robert Karbson         1         2,255           241         Casey Martin         1         2,248           243         Ryan Zabroske         1         2,188           244         Armando Favela         1         2,188           244         Armando Favela         1         2,188           244         Armonio Serma         1         2,188           246         Lee Bedford         1         2,180           246         Tain Lee         2         2,160           247         Byan Carlon         1         2,180           248         Roger Sloan         1         2,180           249         David Bergario, Jr.         1         2,081           250         Chris Thompson         1         2,067           251         Jacy Medister         2         2,067           253         Garrett Willis         4         2,041           255         Yoshio Yamanoto         1         2,016           256         Ewan Porter         2         1,093           258         David Mathis         2         1,995           258         David Mathis         2         1,995				
241         Sung Kang         4         2,248           241         Casey Martin         1         2,248           243         Ryan Zabroske         1         2,198           244         Armando Favela         1         2,188           244         Armando Favela         1         2,188           244         Armando Favela         1         2,188           246         Tain Lee         2         2,160           248         Roger Sloan         1         2,080           249         David Berganio, Jr.         1         2,080           251         Joey McLister         2         2,067           251         Joey McLister         2         2,067           251         Arder Metzger         2         2,067           252         Kyle Thompson         4         2,041           253         Kyle Thompson         4         2,041           253         Kyle Thompson         4         2,067           254         Kyle Thompson         4         2,067           255         Kyle Thompson         4         2,041           255         Kyle Thompson         4         2,041	239		1	
241       Casey Martin       1       2.248         243       Iyan Zabroske       1       2.188         244       Armando Favela       1       2.188         244       Armando Favela       1       2.188         244       Lee Bedford       1       2.160         248       Roger Sloan       1       2.261         249       David Berganio, Jr.       1       2.081         250       Chris Thompson       1       2.081         251       Joey McLister       2       2.067         253       Kyle Thompson       4       2.241         253       Kyle Thompson       4       2.241         253       Garrett Willis       4       2.041         253       Kyle Thompson       4       2.041         253       Kyle Thompson       4       2.041         253       Kyle Thompson       4       2.041         255       Yashio Yamanoto       1       2.067         257       Jaff Brehaut       2       1.993         258       David Mathis       2       1.993         258       Tyler Aldridge       1       1.893         260	240	Robert Karlsson	1	2,255
243         Ryan Zabroske         1         2,198           244         Antonio Favola         1         2,188           244         Antonio Serna         1         2,188           246         Talin Lee         2         2,160           246         Talin Lee         2         2,160           249         Davd Berganio, Jr.         1         2,081           250         Chris Thompson         1         2,080           251         Joey McLister         2         2,067           251         Andre Metzger         2         2,067           251         Argen Willis         4         2,041           253         Kyle Thompson         4         2,041           253         Kyle Thompson         4         2,047           254         Kyle Thompson         4         2,041           253         Kyle Thompson         4         2,041           254         Kyle Thompson         4         2,041           255         Kyshi Cymamoto         1         2,062           255         Kyshi Cymamoto         1         2,011           255         Yashi Cymamoto         1         1,021	241	Sung Kang	4	2,248
243         Ryan Zabroske         1         2,198           244         Antonio Favola         1         2,188           244         Antonio Serna         1         2,188           246         Talin Lee         2         2,160           246         Talin Lee         2         2,160           249         Davd Berganio, Jr.         1         2,081           250         Chris Thompson         1         2,080           251         Joey McLister         2         2,067           251         Andre Metzger         2         2,067           251         Argen Willis         4         2,041           253         Kyle Thompson         4         2,041           253         Kyle Thompson         4         2,047           254         Kyle Thompson         4         2,041           253         Kyle Thompson         4         2,041           254         Kyle Thompson         4         2,041           255         Kyshi Cymamoto         1         2,062           255         Kyshi Cymamoto         1         2,011           255         Yashi Cymamoto         1         1,021	241	Casey Martin	1	2.248
244       Armando Favela       1       2,188         244       Antonio Serna       1       2,180         246       Lee Bedford       1       2,160         248       Roger Stoan       1       2,136         249       David Berganio, Jr.       1       2,081         250       Chris Thompson       1       2,080         251       Joey McLister       2       2,067         253       Kyle Thompson       4       2,041         253       Garrett Willis       4       2,041         255       Yoshio Yamamoto       1       2,080         256       Ewan Porter       7       2,006         257       Jeff Brehaut       2       1,995         258       Tyler Aldridge       1       1,903         260       Bart Bryant       1       1,903         261       Chris Baryla       1       1,894         262       Vince India       1       1,875         263       Marthew Goggin       1       1,875         264       Federico Garcia       1       1,875         265       Ted Potter, Jr.       1       1,870         266				
244       Antonio Serna       1       2,180         246       Tain Lee       2       2,160         248       Roger Stoan       1       2,180         249       Boyd Berganio, Jr.       1       2,081         250       Chris Thompson       1       2,086         251       Joey McLister       2       2,067         251       Andre Metzger       2       2,067         253       Kyle Thompson       1       2,016         253       Kyle Thompson       1       2,016         253       Kyle Thompson       1       2,067         254       Kyle Thompson       1       2,016         255       Kyle Thompson       1       2,016         256       Kyle Thompson       1       2,016         257       Jeff Brong       2       1,017         258       Bave Morter       2       1,090         257       Jeff Brehaut       2       1,993         258       David Mathis       2       1,993         259       Tyler Aldridge       1       1,803         260       Bart Bryant       1       1,803         261       Hery Aut </td <td></td> <td>·</td> <td></td> <td></td>		·		
246         Lee Bedford         1         2,160           248         Tain Lee         2         2,160           248         Roger Sloan         1         2,138           249         David Berganio, Jr.         1         2,081           250         Chris Thompson         2         2,067           251         Andre Metzger         2         2,067           253         Kyle Thompson         4         2,041           253         Garrett Willis         4         2,041           253         Garrett Willis         4         2,041           255         Ysbrick Yamamoto         1         2,016           255         Ewan Porter         7         2,006           256         Ewan Porter         7         2,006           257         Jeff Berbaut         2         1,995           258         David Mathis         2         1,995           258         David Mathis         2         1,903           260         Bart Bryant         1         1,898           261         Chris Baryla         8         1,894           262         Vince India         1         1,895 <t< td=""><td></td><td></td><td></td><td></td></t<>				
248         Tain Lee         2         2,136           48         Roger Sloan         1         2,136           249         David Berganio, Jr.         1         2,081           250         Chris Thompson         2         2,067           251         Joey McLister         2         2,067           251         Andre Metzger         2         2,067           255         Kyle Thompson         4         2,041           253         Kyle Thompson         4         2,041           253         Kyle Thompson         4         2,041           255         Kyle Thompson         4         2,041           255         Kyle Thompson         4         2,041           255         Kyle Thompson         4         2,041           256         Kyle Thompson         4         2,041           255         Kyle Thompson         4         2,041           256         Kyle Thompson         4         2,041           257         Jeff Brand         2         1,040           257         Jeff Brand         2         1,903           258         Mark Mathe         2         1,903 <td< td=""><td></td><td></td><td></td><td></td></td<>				
248         Roger Sloan         1         2,136           49         David Berganic, Jr.         1         2,081           250         Chris Thompson         1         2,080           251         Joey McLister         2         2,067           251         Andre Metzger         2         2,067           253         Kyle Thompson         4         2,041           255         Kyle Thompson         7         2,016           256         Ewan Porter         7         2,006           257         Jeff Brehaut         2         1,995           258         David Mathis         2         1,995           258         Tyler Aldridge         1         1,903           260         Bart Bryant         1         1,895           261         Chris Baryla         1         1,895           262         Tiylore India         1         1,895           263         Mathew Goggin         3         1,879           264         Federico Garcia         1         1,875           265         Ted Potter, Jr.         1         1,870           266         Johnny Dell'Prete         6         1,800		Lee Bedford		
249         David Berganio, Jr.         1         2,081           250         Chris Thompson         1         2,080           251         Joey McLister         2         2,067           251         Andre Metzger         2         2,067           258         Kyle Thompson         4         2,041           253         Kyle Thompson         4         2,041           255         Kyle Thompson         1         2,016           255         Kyle Thompson         1         2,016           255         Kyle Thompson         1         2,016           256         Kyle Thompson         1         2,016           256         Kyle Thompson         1         2,016           256         Audre         2         1,903           257         Jeff Brehaut         2         1,905           258         David Mathis         2         1,905           258         David Mathis         2         1,903           258         David Mathis         2         1,903           261         Drival Alian         1         1,898           262         Uincell         1         1,898           2	246	Tain Lee	2	2,160
249         David Berganio, Jr.         1         2,081           250         Chris Thompson         1         2,080           251         Joey McLister         2         2,067           251         Andre Metzger         2         2,067           258         Kyle Thompson         4         2,041           253         Kyle Thompson         4         2,041           255         Kyle Thompson         1         2,016           255         Kyle Thompson         1         2,016           255         Kyle Thompson         1         2,016           256         Kyle Thompson         1         2,016           256         Kyle Thompson         1         2,016           256         Audre         2         1,903           257         Jeff Brehaut         2         1,905           258         David Mathis         2         1,905           258         David Mathis         2         1,903           258         David Mathis         2         1,903           261         Drival Alian         1         1,898           262         Uincell         1         1,898           2	248	Roger Sloan	1	2,136
250         Chris Thompson         1         2,080           251         Joey McLister         2         2,067           251         Andre Metzger         2         2,067           253         Garrett Willis         4         2,041           255         Kyle Thompson         1         2,016           255         Voshio Yamamoto         1         2,016           257         Jeff Brehaut         2         1,995           258         David Mathis         2         1,903           250         Tiler Aldridge         1         1,903           260         Bart Bryant         1         1,898           261         Chris Baryla         1         1,885           261         Chris Baryla         1         1,885           261         Chris Baryla         1         1,885           262         Vince India         1         1,885           263         Mathew Goggin         1         1,885           264         Federico Carcia         1         1,875           265         Johny DelPrete         6         1,800           266         Johnyn DelPrete         6         1,801	249		1	
251       Joey McLisfer       2       2,067         251       Andre Metzger       2       2,067         252       Kyle Thompson       4       2,041         255       Garrett Willis       4       2,041         255       Yoshio Yamamoto       1       2,016         256       Ewan Porter       7       2,006         257       Jeff Brehaut       2       1,995         258       David Mathis       2       1,903         258       Tyler Aldridge       1       1,803         260       Bart Bryant       1       1,803         261       Chris Baryla       8       1,894         262       Vince India       1       1,885         263       Mathew Goggin       3       1,879         264       Federico Garcia       1       1,875         265       Ted Potter, Jr.       1       1,875         265       Ted Potter, Jr.       1       1,870         267       Richard Terga       2       1,740         268       Tormy Biershenk       3       1,711         270       Alex Cejka       2       1,691         271       T				
251       Andre Metzger       2       2,067         253       Kyle Thompson       4       2,041         255       Garrett Willis       1       2,016         256       Ewan Porter       7       2,006         257       Jeff Brehaut       2       1,995         258       David Mathis       2       1,903         258       Tyler Aldridge       1       1,903         260       Bart Bryant       1       1,898         261       Chris Baryla       8       1,894         262       Vince India       8       1,894         263       Mathew Goggin       3       1,879         264       Federico Garcia       1       1,875         265       Ted Potter, Jr.       1       1,875         266       Fichard Terga       2       1,740         268       Foderico Garcia       3       1,713         269       Jack Byrd       5       1,710         260       Johnny DelPrete       6       1,800         261       Fichard Terga       2       1,691         270       Troy Kelly       2       1,691         271       Mill Co				
253         Kyle Thompson         4         2,041           253         Garrett Willis         4         2,041           255         Yoshio Yamamoto         1         2,016           256         Ewan Porter         7         2,006           257         Jeff Brehaut         2         1,995           258         David Mathis         2         1,903           258         Tyler Aldridge         1         1,903           261         Chris Baryla         8         1,894           261         Chris Baryla         8         1,894           262         Vince India         3         1,879           264         Federico Garcia         1         1,875           262         Vince India         3         1,879           264         Federico Garcia         1         1,875           265         Ted Potter, Jr.         1         1,875           266         Ted Potter, Jr.         2         1,740           267         Johnny DelPrete         6         1,800           268         Tormmy Biershenk         3         1,713           269         Zack Byrd         5         1,710 <tr< td=""><td></td><td></td><td></td><td></td></tr<>				
253         Garett Willis         4         2,041           255         Yoshio Yamamoto         1         2,016           256         Ewan Porter         2         0,06           257         Jeff Brehaut         2         1,993           258         David Mathis         2         1,993           258         Tyler Aldridge         1         1,903           260         Bart Bryant         1         1,894           261         Chris Baryla         8         1,894           262         Vince India         1         1,885           263         Mathew Goggin         3         1,879           264         Federico Garcia         1         1,885           263         Mathew Goggin         3         1,879           264         Federico Garcia         1         1,875           265         Ted Potter, Jr.         1         1,870           266         Ted Potter, Jr.         1         1,870           267         Tichard Terga         2         1,741           268         Zack Byrd         2         1,691           270         Alex Cejka         2         1,691				-
255         Voshio Yamamoto         1         2,016           256         Ewan Porter         7         2,006           257         Jeff Brehaut         2         1,995           258         David Mathis         2         1,903           258         Tyler Aldridge         1         1,903           260         Bart Bryant         8         1,894           261         Chris Baryla         8         1,894           262         Vince India         1         1,885           263         Mathew Goggin         3         1,879           264         Federico Garcia         1         1,875           265         Ted Potter, Jr.         1         1,870           266         Johnny DelPrete         6         1,800           267         Richard Terga         2         1,740           268         Tommy Biershenk         2         1,691           270         Troy Kelly         2         1,691           270         Alex Cejka         1         1,650           271         Darin Waite         1         1,650           272         Darin Waite         1         1,650           <		Kyle Thompson	4	2,041
256         Ewan Porter         2,006           257         Jeff Brehaut         2,0195           258         David Mathis         2,009           258         Tyler Aldridge         1,003           250         Bart Bryant         1,003           261         Chris Baryla         8,8,894           262         Vince India         1,885           263         Mathew Goggin         3,1,879           264         Federico Garcia         1,875           265         Ted Potter, Jr.         1,870           266         Johnny DelPrete         6,1,800           267         Richard Terga         2,2,174           268         Tommy Biershenk         3,1,713           269         Zack Byrd         5,1,710           270         Troy Kelly         2,2,169           270         Troy Finau         1,891           271         Grant Waite         2,2,169           272         Daniel Bowden         2,2,169           273         Tony Finau         1,85           274         Daniel Bowden         2,2,169           275         Dariel Bowden         2,2,169           276         Tyler Dice	253	Garrett Willis	4	2,041
256         Ewan Porter         2,006           257         Jeff Brehaut         2,0195           258         David Mathis         2,009           258         Tyler Aldridge         1,003           250         Bart Bryant         1,003           261         Chris Baryla         8,8,894           262         Vince India         1,885           263         Mathew Goggin         3,1,879           264         Federico Garcia         1,875           265         Ted Potter, Jr.         1,870           266         Johnny DelPrete         6,1,800           267         Richard Terga         2,2,174           268         Tommy Biershenk         3,1,713           269         Zack Byrd         5,1,710           270         Troy Kelly         2,2,169           270         Troy Finau         1,891           271         Grant Waite         2,2,169           272         Daniel Bowden         2,2,169           273         Tony Finau         1,85           274         Daniel Bowden         2,2,169           275         Dariel Bowden         2,2,169           276         Tyler Dice	255	Yoshio Yamamoto	1	2,016
557         Jeff Brehaut         2         1,995           258         David Mathis         2         1,903           258         Tyler Aldridge         1         1,903           260         Bart Bryant         1         1,888           261         Chris Baryla         8         1,898           262         Vince India         1         1,888           263         Mathew Goggin         3         1,879           264         Federico Garcia         1         1,875           265         Ted Potter, Jr.         1         1,870           266         Johnny DelPrete         6         1,800           267         Richard Terga         2         1,740           268         Tommy Biershenk         3         1,710           270         Troy Kelly         2         1,691           270         Troy Kelly         2         1,691           271         Toy Kelly         2         1,691           272         Toyler Dice         1         1,635           273         Toyler Dice         1         1,635           274         Daniel Bowden         2         1,590           2				
258         David Mathis         2         1,903           258         Tyler Aldridge         1         1,903           260         Bart Bryant         8         1,898           261         Chris Baryla         8         1,894           262         Vince India         1         1,885           263         Mathew Goggin         3         1,879           264         Federico Garcia         1         1,875           265         Ted Potter, Jr.         1         1,870           266         Johny DelPrete         6         1,800           267         Richard Terga         2         1,740           268         Tommy Biershenk         3         1,713           269         Zack Byrd         5         1,710           270         Toy Kelly         2         1,691           270         Will Collins         1         1,691           270         Milc Celjka         2         1,691           271         Grant Waite         2         1,635           274         Danny Ellis         1         1,620           277         Daniel Bowden         2         1,590           27				
258         Tyler Aldridge         1         1,903           260         Bart Bryant         1         1,898           261         Chris Baryla         8         1,894           262         Vince India         1         1,885           263         Mathew Goggin         3         1,879           264         Federico Garcia         1         1,875           265         Ted Potter, Jr.         1         1,870           266         Johnny DelPrete         6         1,800           267         Richard Terga         2         1,740           268         Tommy Biershenk         3         1,713           269         Zack Byrd         5         1,710           270         Troy Kelly         2         1,691           270         Troy Kelly         2         1,691           271         Onry Finau         1         1,691           272         Tony Finau         1         1,635           273         Tony Finau         1         1,635           274         Drany Ellis         1         1,635           275         Daniy Elis         1         1,590           277				
260         Bart Bryan         1         1,898           261         Chris Baryla         8         1,894           262         Vince India         1         1,885           263         Mathew Goggin         3         1,879           264         Federico Garcia         1         1,875           265         Ted Potter, Jr.         1         1,870           266         Johnny DelPrete         6         1,800           267         Richard Terga         2         1,740           268         Tommy Biershenk         3         1,713           269         Zack Byrd         2         1,691           270         Troy Kelly         2         1,691           270         Vil Collins         2         1,691           270         Alex Cejka         2         1,691           271         Grant Waite         2         1,635           274         Grant Waite         2         1,635           274         Danny Ellis         1         1,635           275         Dariel Bowden         2         1,590           277         Dariel Bowden         2         1,590           279 </td <td></td> <td></td> <td></td> <td></td>				
261       Chris Baryla       8       1,894         262       Vince India       1       1,885         263       Mathew Goggin       3       1,875         264       Federico Garcia       1       1,875         265       Ted Potter, Jr.       1       1,870         266       Johnny DelPrete       6       1,800         267       Richard Terga       2       1,740         268       Tommy Biershenk       3       1,713         269       Zack Byrd       5       1,710         270       Troy Kelly       2       1,691         270       Troy Kelly       2       1,691         270       Tyre Kelly       2       1,691         270       Troy Kelly       2       1,691         270       Troy Kelly       2       1,691         270       Troy Finau       1       1,691         271       Grant Waite       2       1,691         272       Tony Finau       1       1,635         273       Tony Finau       1       1,635         274       Grant Waite       2       1,590         275       Dariel Bowden <td< td=""><td></td><td></td><td></td><td></td></td<>				
262         Vince India         1         1,885           263         Mathew Goggin         3         1,879           264         Federico Garcia         1         1,875           265         Ted Potter, Jr.         1         1,870           266         Johnny DelPrete         6         1,800           267         Richard Terga         2         1,740           268         Tommy Biershenk         3         1,710           269         Zack Byrd         5         1,710           270         Troy Kelly         2         1,691           270         Vill Collins         2         1,691           270         Will Collins         1         1,650           273         Tony Finau         1         1,650           274         Grant Waite         2         1,635           274         Danny Ellis         1         1,650           275         Tyler Dice         1         1,620           276         Tyler Dice         1         1,590           277         Daniel Bowden         2         1,590           279         Samuel Del Val         1         1,560           281<	260	Bart Bryant State of the State	1	1,898
263       Mathew Goggin       3       1,879         264       Federico Garcia       1       1,875         265       Ted Potter, Jr.       1       1,870         266       Johnny DelPrete       6       1,800         267       Richard Terga       2       1,740         268       Tommy Biershenk       3       1,713         269       Zack Byrd       5       1,710         270       Troy Kelly       2       1,691         270       Troy Kelly       2       1,691         270       Will Collins       1       1,691         271       Tony Finau       1       1,650         273       Tony Finau       1       1,650         274       Grant Waite       2       1,635         274       Danny Ellis       1       1,620         276       Tyler Dice       1       1,620         277       Daniel Bowden       2       1,590         279       Vance Veazey       5       1,560         279       Samuel Del Val       1       1,560         281       Stephen Gangluff       4       1,538         283       Neal Lancaster	261	Chris Baryla	8	1,894
263       Mathew Goggin       3       1,879         264       Federico Garcia       1       1,875         265       Ted Potter, Jr.       1       1,870         266       Johnny DelPrete       6       1,800         267       Richard Terga       2       1,740         268       Tommy Biershenk       3       1,713         269       Zack Byrd       5       1,710         270       Troy Kelly       2       1,691         270       Troy Kelly       2       1,691         270       Will Collins       1       1,691         271       Tony Finau       1       1,650         273       Tony Finau       1       1,650         274       Grant Waite       2       1,635         274       Danny Ellis       1       1,620         276       Tyler Dice       1       1,620         277       Daniel Bowden       2       1,590         279       Vance Veazey       5       1,560         279       Samuel Del Val       1       1,560         281       Stephen Gangluff       4       1,538         283       Neal Lancaster	262	Vince India	1	1.885
264       Federico Garcia       1       1,875         265       Ted Potter, Jr.       1       1,870         266       Johnny DelPrete       6       1,800         267       Richard Terga       2       1,740         268       Tommy Biershenk       3       1,713         269       Zack Byrd       5       1,710         270       Troy Kelly       2       1,691         270       Alex Cejka       2       1,691         270       Will Collins       1       1,650         274       Will Collins       1       1,650         274       Grant Waite       2       1,635         274       Danny Ellis       1       1,650         274       Danny Ellis       1       1,620         276       Tyler Dice       1       1,520         277       Daniel Bowden       2       1,590         279       Vance Veazey       5       1,560         281       Stephen Gangluff       4       1,538         281       Travis Wadkins       8       1,538         281       Travis Wadkins       8       1,538         283       Neal Lanca				-
265       Ted Potter, Jr.       1       1,870         266       Johnny DelPrete       6       1,800         267       Richard Terga       2       1,740         268       Tommy Biershenk       3       1,713         269       Zack Byrd       5       1,710         270       Troy Kelly       2       1,691         270       Alex Cejka       2       1,691         270       Will Collins       1       1,691         271       Will Collins       1       1,650         274       Grant Waite       2       1,635         274       Danny Ellis       1       1,635         274       Daniel Bowden       2       1,590         277       Daniel Bowden       2       1,590         279       Vance Veazey       5       1,560         279       Samuel Del Val       1       1,560         281       Stephen Gangluff       4       1,538         281       Travis Wadkins       8       1,538         283       Neal Lancaster       5       1,413         284       Matt McQuillan       4       1,320         285       Pete		**		
266       Johnny DelPrete       6       1,800         267       Richard Terga       2       1,740         268       Tomy Biershenk       3       1,713         269       Zack Byrd       5       1,710         270       Troy Kelly       2       1,691         270       Alex Cejka       2       1,691         270       Will Collins       1       1,691         273       Tony Finau       1       1,650         274       Grant Waite       2       1,635         274       Grant Waite       2       1,635         274       Danny Ellis       1       1,620         277       Daniel Bowden       2       1,590         277       Brad Klapprott       1       1,590         279       Vance Veazey       5       1,560         281       Stephen Gangluff       4       1,538         281       Travis Wadkins       8       1,538         283       Neal Lancaster       5       1,413         284       Matt McQuillan       4       1,388         285       Pete Stone       1       1,320         286       Corey Nagy				
267       Richard Terga       2       1,740         268       Tommy Biershenk       3       1,713         269       Zack Byrd       5       1,710         270       Troy Kelly       2       1,691         270       Alex Cejka       2       1,691         270       Will Collins       1       1,691         273       Tony Finau       1       1,650         274       Grant Waite       2       1,635         274       Danny Ellis       1       1,635         276       Tyler Dice       1       1,620         277       Daniel Bowden       2       1,590         277       Brad Klapprott       2       1,590         279       Vance Veazey       5       1,560         279       Samuel Del Val       1       1,560         281       Stephen Gangluff       4       1,538         281       Travis Wadkins       8       1,538         283       Neal Lancaster       5       1,413         284       Matt McQuillan       4       1,388         285       Pete Stone       1       1,265         286       Corey Nagy				
268       Tommy Biershenk       3       1,713         269       Zack Byrd       5       1,710         270       Troy Kelly       2       1,691         270       Alex Cejka       2       1,691         270       Will Collins       1       1,691         273       Tony Finau       1       1,650         274       Grant Waite       2       1,635         274       Danny Ellis       1       1,635         276       Tyler Dice       1       1,620         277       Daniel Bowden       2       1,590         277       Brad Klapprott       1       1,590         279       Samuel Del Val       1       1,560         281       Stephen Gangluff       4       1,538         281       Travis Wadkins       8       1,538         283       Neal Lancaster       5       1,413         284       Matt McQuillan       4       1,388         285       Pete Stone       1       1,320         286       Corey Nagy       9       1,265	266			1,800
269       Zack Byrd       5       1,710         270       Troy Kelly       2       1,691         270       Alex Cejka       2       1,691         270       Will Collins       1       1,691         273       Tony Finau       1       1,650         274       Grant Waite       2       1,655         274       Danny Ellis       1       1,635         276       Tyler Dice       1       1,620         277       Daniel Bowden       2       1,590         277       Brad Klapprott       1       1,590         279       Vance Veazey       5       1,560         281       Stephen Gangluff       4       1,538         281       Travis Wadkins       8       1,538         283       Neal Lancaster       5       1,413         284       Matt McQuillan       4       1,388         285       Pete Stone       1       1,320         286       Corey Nagy       9       1,265	267	Richard Terga	2	1,740
270       Troy Kelly       2       1,691         270       Alex Cejka       2       1,691         270       Will Collins       1       1,691         273       Tony Finau       1       1,650         274       Grant Waite       2       1,635         274       Danny Ellis       1       1,620         276       Tyler Dice       1       1,620         277       Daniel Bowden       2       1,590         277       Brad Klapprott       1       1,590         279       Vance Veazey       5       1,560         281       Stephen Gangluff       4       1,538         281       Travis Wadkins       8       1,538         283       Neal Lancaster       5       1,413         284       Matt McQuillan       4       1,388         285       Pete Stone       1       1,320         286       Corey Nagy       9       1,265	268	Tommy Biershenk	3	1,713
270       Troy Kelly       2       1,691         270       Alex Cejka       2       1,691         270       Will Collins       1       1,691         273       Tony Finau       1       1,650         274       Grant Waite       2       1,635         274       Danny Ellis       1       1,620         276       Tyler Dice       1       1,620         277       Daniel Bowden       2       1,590         277       Brad Klapprott       1       1,590         279       Vance Veazey       5       1,560         281       Stephen Gangluff       4       1,538         281       Travis Wadkins       8       1,538         283       Neal Lancaster       5       1,413         284       Matt McQuillan       4       1,388         285       Pete Stone       1       1,320         286       Corey Nagy       9       1,265	269	Zack Byrd	5	1.710
270       Alex Cejka       2       1,691         270       Will Collins       1       1,691         273       Tony Finau       1       1,650         274       Grant Waite       2       1,635         274       Danny Ellis       1       1,635         276       Tyler Dice       1       1,620         277       Daniel Bowden       2       1,590         279       Vance Veazey       5       1,560         279       Vance Veazey       5       1,560         281       Stephen Gangluff       4       1,538         281       Travis Wadkins       8       1,538         283       Neal Lancaster       5       1,413         284       Matt McQuillan       4       1,388         285       Pete Stone       1       1,320         286       Corey Nagy       9       1,265				
270       Will Collins       1 1,691         273       Tony Finau       1 1,650         274       Grant Waite       2 1,635         274       Danny Ellis       1 1,635         276       Tyler Dice       1 1,620         277       Daniel Bowden       2 1,590         279       Brad Klapprott       1 1,590         279       Vance Veazey       5 1,560         279       Samuel Del Val       1 1,506         281       Stephen Gangluff       4 1,538         281       Travis Wadkins       8 1,538         283       Neal Lancaster       5 1,413         284       Matt McQuillan       4 1,388         285       Pete Stone       1 1,320         286       Corey Nagy       9 1,265				,
273       Tony Finau       1,650         274       Grant Waite       2,1635         274       Danny Ellis       1,620         276       Tyler Dice       1,590         277       Daniel Bowden       2,1590         279       Brad Klapprott       1,590         279       Vance Veazey       5,1560         279       Samuel Del Val       1,590         281       Stephen Gangluff       4,1538         281       Travis Wadkins       8,1538         283       Neal Lancaster       5,1413         284       Matt McQuillan       4,1388         285       Pete Stone       1,320         286       Corey Nagy       9,1,265				
274       Grant Waite       2       1,635         274       Danny Ellis       1       1,635         276       Tyler Dice       1       1,620         277       Daniel Bowden       2       1,590         279       Brad Klapprott       1       1,590         279       Vance Veazey       5       1,560         279       Samuel Del Val       1       1,506         281       Stephen Gangluff       4       1,538         281       Travis Wadkins       8       1,538         283       Neal Lancaster       5       1,413         284       Matt McQuillan       4       1,388         285       Pete Stone       1       1,320         286       Corey Nagy       9       1,265				
274       Danny Ellis       1,635         276       Tyler Dice       1       1,620         277       Daniel Bowden       2       1,590         279       Brad Klapprott       1       1,590         279       Vance Veazey       5       1,560         281       Stephen Gangluff       4       1,538         281       Travis Wadkins       8       1,538         283       Neal Lancaster       5       1,413         284       Matt McQuillan       4       1,388         285       Pete Stone       1       1,320         286       Corey Nagy       9       1,265	273	Tony Finau	1	1,650
276       Tyler Dice       1       1,620         277       Daniel Bowden       2       1,590         277       Brad Klapprott       1       1,590         279       Vance Veazey       5       1,560         281       Stephen Gangluff       4       1,538         281       Travis Wadkins       8       1,538         283       Neal Lancaster       5       1,413         284       Matt McQuillan       4       1,388         285       Pete Stone       1       1,320         286       Corey Nagy       9       1,265	274	Grant Waite	2	1,635
276       Tyler Dice       1       1,620         277       Daniel Bowden       2       1,590         277       Brad Klapprott       1       1,590         279       Vance Veazey       5       1,560         281       Stephen Gangluff       4       1,538         281       Travis Wadkins       8       1,538         283       Neal Lancaster       5       1,413         284       Matt McQuillan       4       1,388         285       Pete Stone       1       1,320         286       Corey Nagy       9       1,265	274	Danny Ellis	1	1,635
277       Daniel Bowden       2       1,590         277       Brad Klapprott       1       1,590         279       Vance Veazey       5       1,560         279       Samuel Del Val       1       1,500         281       Stephen Gangluff       4       1,538         281       Travis Wadkins       8       1,538         283       Neal Lancaster       5       1,413         284       Matt McQuillan       4       1,388         285       Pete Stone       1       1,320         286       Corey Nagy       9       1,265			1	
277       Brad Klapprott       1,590         279       Vance Veazey       5       1,560         279       Samuel Del Val       1       1,560         281       Stephen Gangluff       4       1,538         281       Travis Wadkins       8       1,538         283       Neal Lancaster       5       1,413         284       Matt McQuillan       4       1,388         285       Pete Stone       1       1,320         286       Corey Nagy       9       1,265				
279       Vance Veazey       5       1,560         279       Samuel Del Val       1       1,560         281       Stephen Gangluff       4       1,538         281       Travis Wadkins       8       1,538         283       Neal Lancaster       5       1,413         284       Matt McQuillan       4       1,388         285       Pete Stone       1       1,320         286       Corey Nagy       9       1,265				
279       Samuel Del Val       1,560         281       Stephen Gangluff       4       1,538         281       Travis Wadkins       8       1,538         283       Neal Lancaster       5       1,413         284       Matt McQuillan       4       1,388         285       Pete Stone       1       1,320         286       Corey Nagy       9       1,265				
281       Stephen Gangluff       4       1,538         281       Travis Wadkins       8       1,538         283       Neal Lancaster       5       1,413         284       Matt McQuillan       4       1,388         285       Pete Stone       1       1,320         286       Corey Nagy       9       1,265				
281       Travis Wadkins       8       1,538         283       Neal Lancaster       5       1,413         284       Matt McQuillan       4       1,388         285       Pete Stone       1       1,320         286       Corey Nagy       9       1,265				
281       Travis Wadkins       8       1,538         283       Neal Lancaster       5       1,413         284       Matt McQuillan       4       1,388         285       Pete Stone       1       1,320         286       Corey Nagy       9       1,265	281	Stephen Gangluff	4	1,538
283       Neal Lancaster       5       1,413         284       Matt McQuillan       4       1,388         285       Pete Stone       1       1,320         286       Corey Nagy       9       1,265	281	Travis Wadkins	8	
284       Matt McQuillan       4       1,388         285       Pete Stone       1       1,320         286       Corey Nagy       9       1,265				
285       Pete Stone       1       1,320         286       Corey Nagy       9       1,265				
286 Corey Nagy 9 1,265				
, ,,				
287 Cari Pauison 8 1,183				
	28/	Carl Paulson	ŏ	1,183

#### Scoring Records

# **72 HOLES**255 (66-60-65-64) Steve Wheat

Steve Wheatcroft, University of Maryland GC (par 71), College Park, Md., in winning the 2011 Melwood Prince George's County Open (29-under)

258 (63-65-64-66) Chris Smith, The Champions Club (par 71), Omaha, Neb., in winning the 1997 Omaha Classic (26-under)

258 (65-63-65) Daniel Chopra, The Dominion Club (par 72), Glen Allen, Va., in winning the 2004 Henrico County Open (30-under)

258 (65-63-65-65) James Nitties, Nicklaus GC at LionsGate (par 71), Overland Park, Kan., in winning the 2011 Midwest Classic (26-under)

260 (65-68-62-65) Mark Hensby, Hardscrabble CC (par 70), Fort Smith, Ark., in winning the 1998 Fort Smith Classic (20-under)

260 (64-63-68-65) Roland Thatcher, Champions Run (par 71), Omaha, Neb., in winning the 2007 Cox Classic (24-under)

260 (66-66-63-65) Casey Wittenberg, Le Triomphe CC (par 71), Lafayette, La., in winning the 2012 Chitimacha Louisiana Open (24-under)

260 (65-66-67-62) Ben Kohles, Champions Run (par 71), Omaha, Neb., in winning the 2012 Cox Classic (24-under)

261 (65-63-66-67) Tim Conley, Willow Creek GC (par 71), Knoxville, Tenn., in winning the 1993 Knoxville Open (23-under)

261 (66-67-64-64) Todd Gleaton, Missouri Bluffs GC (par 71), St. Charles, Mo., in winning the 1997 St. Louis Golf Classic (23-under)

261 (63-66-64-68) Ben Crane, Whirlwind GC (Devil's Claw), (par 71), Chandler, Ariz., in winning the 2001 Gila River Golf Classic (23-under)

261 (63-66-65-67) Bo Van Pelt, Whirlwind GC (Devil's Claw), (par 71), Chandler, Ariz., in finishing second at the 2001 Gila River Golf

Classic (23-under)

261 (65-67-65-64) Jason Caron, Whirlwind GC (Devil's Claw), (par 71), Chandler, Ariz., in finishing second at the 2001 Gila River Golf

Classic (23-under)

261 (71-59-68-63) Jason Gore, Champions Run (par 71), Omaha, Neb., in winning the 2005 Cox Classic (23-under)

261 (66-63-68-64) Roger Tambellini, Champions Run (par 71), Omaha, Neb., in finishing second at the 2005 Cox Classic (23-under)

261 (63-67-67-64) Doug LaBelle II, Highland Springs CC (par 72), Springfield, Mo., in winning the 2006 Price Cutter Charity Championship

(27-under)

261 (67-66-67-61) Peter Tomasulo, The Georgian Bay Club (par 71), Raven GC at Lora Bay (par 72), Ontario, Canada, in winning the 2010

Ford Wayne Gretzky Classic (24-under)

261 (64-66-62-69) Tommy Gainey, TPC River's Bend (par 72), Cincinnati, Ohio, in winning the 2010 Chiquita Classic (27-under)

261 (69-66-62-64) Martin Piller, Champions Run (par 71), Omaha, Neb., in winning the 2010 Cox Classic (23-under)

## 54 HOLES (54-HOLE EVENT)

196 (66-70-60) Jeff Woodland, Dakota Dunes CC (par 72), Sioux City, Iowa, in winning the 1991 Dakota Dunes Open (20-under)

196 (67-64-65)
P.H. Horgan III, Desert Hills GC (par 71), Yuma, Ariz., in winning the 1991 Yuma Open (17-under)
196 (66-63-67)
Michael Christie, Riverside CC (par 72), Provo, Utah, in winning the 1996 Utah Classic (20-under)

## 54 HOLES (OPENING ROUNDS, 72-HOLE EVENT)

190 (65-61-64) David Branshaw, Whirlwind GC (Devil's Claw), (par 71), Chandler, Ariz., 2002 Gila River Golf Classic (23-under)

191 (64-62-65) Scott Piercy, Crestview CC (par 71), Wichita, Kan., 2008 Preferred Health Systems Wichita Open (22-under)

**192** (63-65-64) **Chris Smith**, The Champions Club (par 71), Omaha, Neb., 1997 Omaha Classic (21-under)

192 (66-60-66) Arjun Atwal, Black Creek Club (par 72), Chattanooga, Tenn., 2008 Chattanooga Classic (24-under)

192 (61-63-68) Kevin Chappell, The Georgian Bay Club (par 71), Raven GC at Lora Bay (par 72), Ontario, Canada, 2010 Ford Wayne

Gretzky Classic (22-under)

192 (64-66-62) Tommy Gainey, TPC River's Bend (par 72), Cincinnati, Ohio, 2010 Chiquita Classic (24-under)

193 (63-64-66) Trevor Dodds, Heatherwoode GC (par 71), Springboro, Ohio, 1997 Miami Valley Open (20-under)

193 (63-66-64) Ben Crane, Whirlwind GC (Devil's Claw), (par 71), Chandler, Ariz., 2001 Gila River Golf Classic (20-under)

193 (65-63-65) Daniel Chopra, The Dominion Club (par 72), Glen Allen, Va., 2004 Henrico County Open (23-under)

193 (60-66-67) Chris Nallen, Whirlwind GC (Cattail), (par 72), Chandler, Ariz., 2004 Gila River Golf Classic (23-under)

193 (66-64-63) John Riegger, TPC Wakefield Plantation, (par 71), Raleigh, N.C., 2010 The Rex Hospital Open (20-under)

193 (66-64-63) J.J. Killeen, Chamions Run, (par 71), Omaha, Neb., 2011 Cox Classic (20-under)

193 (65-63-65) James Nitties, Nicklaus GC at LionsGate, (par 71), Overland Park, Kan., 2011 Midwest Classic (20-under)

## 36 HOLES (OPENING ROUNDS)

**124** (61-63) **Kevin Chappell**, The Georgian Bay Club (par 71), Raven GC at Lora Bay (par 72), Ontario, Canada, 2010 Ford Wayne Gretzky Classic (19-under)

125 (64-61) Jason Gore, Whirlwind GC, (par 71), (Devil's Claw), Chandler, Ariz., 2002 Gila River Golf Classic (17-under)

125 (61-64) Webb Simpson, Black Creek Club (par 72), Chattanooga, Tenn., 2008 Chattanooga Classic (19-under)

<b>125</b> (62-63)	Luke Guthrie, Champions Run, (par 71), Omaha, Neb., 2012 Cox Classic (17-under)
<b>126</b> (65-61)	David Branshaw, Whirlwind GC (Devil's Claw), (par 71), Chandler, Ariz., 2002 Gila River Golf Classic (16-under)
<b>126</b> (60-66)	Chris Nallen, Whirlwind GC (Cattail), (par 72), Chandler, Ariz., 2004 Gila River Golf Classic (18-under)
<b>126</b> (65-61)	Steve LeBrun, Troy Burne GC (par 70), Hudson, WI, 2005 Scholarship America Showdown (14-under)
<b>126</b> (60-66)	Michael Letzig, Barona Creek GC (par 71), Lakeside, Calif., 2007 Web.com Tour Championship at Barona Creek (16-under)
<b>126</b> (64-62)	Ryan Hietala, Champions Run (par 71), Omaha, Neb., 2008 Cox Classic (16-under)
<b>126</b> (64-62)	Scott Piercy, Crestview CC (par 71), Wichita, Kan., 2008 Preferred Health Systems Wichita Open (16-under)
<b>126</b> (66-60)	Arjun Atwal, Black Creek Club (par 72), Chattanooga, Tenn., 2008 Chattanooga Classic (18-under)
<b>126</b> (64-62)	Scott Stallings, Black Creek Club (par 72), Chattanooga, Tenn., 2008 Chattanooga Classic (18-under)
<b>126</b> (66-60)	Steve Wheatcroft, University of Maryland GC (par 71), College Park, Md., 2011 Melwood Prince George's County Open (16-under)

# TWO CONSECUTIVE ROUNDS

<b>124</b> (61-63)	<b>Kevin Chappell</b> , The Georgian Bay Club (par 71), Raven GC at Lora Bay (par 72), first and second rounds, Ontario, Canada, 2010 Ford Wayne Gretzky Classic (19-under)
<b>125</b> (62-63)	Jason Day, Champions Run (par 71), third and fourth rounds, Omaha, Neb., 2007 Cox Classic (17-under)
<b>125</b> (60-65)	Jeff Freeman, Hardscrabble CC (par 70), third and fourth rounds, Fort Smith, Ark., 2001 Fort Smith Classic (15-under)
<b>125</b> (64-61)	<b>Jason Gore</b> , Whirlwind GC (Devil's Claw), (par 71), first and second rounds, Chandler, Ariz., 2002 Gila River Golf Classic (17-under)
<b>125</b> (61-64)	David Branshaw, Whirlwind GC (Devil's Claw), (par 71), second and third rounds, Chandler, Ariz., 2002 Gila River Golf Classic (17-under)
<b>125</b> (61-64)	<b>Webb Simpson</b> , Black Creek Club (par 72), first and second rounds, Chattanooga, Tenn., 2008 Chattanooga Classic (19-under)
<b>125</b> (60-65)	<b>Steve Wheatcroft</b> , University of Maryland GC (par 71), second and third rounds, College Park, Md., 2011 Melwood Prince George's County Open (17-under)
<b>125</b> (60-65)	<b>Josh Geary,</b> Nicklaus GC at Lionsgate, (par 71), second and third rounds, Overland Park, Kan., 2011 Midwest Classic (17-under)
<b>125</b> (62-63)	Luke Guthrie, Champions Run, (par 71), first and second rounds, Omaha, Neb., 2012 Cox Classic (17-under)
<b>126</b> (59-67)	<b>Doug Dunakey</b> , Heatherwoode GC (par 71), second and third rounds, Springboro, Ohio, 1998 Miami Valley Open (16-under)
<b>126</b> (65-61)	David Branshaw, Whirlwind GC (Devil's Claw), (par 71), first and second rounds, Chandler, Ariz., 2002 Gila River Golf Classic (16-under)
<b>126</b> (65-61)	Paul Gow, Glenmaura National GC (par 71), second and third rounds, Moosic, Pa., 2003 Northeast Pennsylvania Classic (16-under)
<b>126</b> (60-66)	Chris Nallen, Whirlwind GC (Cattail), (par 72), first and second rounds, Chandler, Ariz., 2004 Gila River Golf Classic (18-under)
<b>126</b> (65-61)	<b>Steve LeBrun</b> , Troy Burne GC (par 70), first and second rounds, Hudson, Wisc., 2005 Scholarship America Showdown (14-under)
<b>126</b> (65-61)	<b>Kyle Reifers</b> , Black Creek Club (par 72), third and fourth rounds, Chattanooga, Tenn., 2006 Chattanooga Classic (18-under)
<b>126</b> (60-66)	Michael Letzig, Barona Creek GC (par 71), first and second rounds, Lakeside, Calif., 2007 Web.com Tour Championship at Barona Creek (16-under)
<b>126</b> (63-63)	Justin Bolli, Hardscrabble CC (par 70), second and third rounds, Fort Smith, Ark., 2007 Fort Smith Classic (14-under)
<b>126</b> (64-62)	Ryan Hietala, Champions Run (par 71), first and second rounds, Omaha, Neb., 2008 Cox Classic (16-under)
<b>126</b> (64-62)	Scott Piercy, Crestview CC (par 71), first and second rounds, Wichita, Kan., 2008 Preferred Health Systems Wichita Open (16-under)
<b>126</b> (66-60)	Arjun Atwal, Black Creek Club (par 72), first and second rounds, Chattanooga, Tenn., 2008 Chattanooga Classic (18-under)
<b>126</b> (64-62)	Scott Stallings, Black Creek Club (par 72), first and second rounds, Chattanooga, Tenn., 2008 Chattanooga Classic (18-under)
<b>126</b> (60-66)	Arjun Atwal, Black Creek Club (par 72), second and third rounds, Chattanooga, Tenn., 2008 Chattanooga Classic (18-under)
<b>126</b> (62-64)	Martin Piller, Champions Run (par 71) third and fourth rounds, Omaha, Neb., 2010 Cox Classic (16-under)
<b>126</b> (66-60)	<b>Steve Wheatcroft</b> , University of Maryland GC (par 71) first and second rounds, College Park, Md., 2011 Melwood Prince George's County Open (16-under)
<b>126</b> (62-64)	Gary Christian, Champions Run (par 71) second and third rounds, Omaha, Neb., 2011 Cox Classic (16-under)

## 18 HOLES

	had hole-in-one two holes later. Closed with consecutive birdies to break 60. Finished T6.
59	<b>Doug Dunakey</b> (27-32), Heatherwoode GC (par 70), Springboro, Ohio, second round, 1998 Miami Valley Open (11-under), 1 eagle, 1 bogey and 10 birdies. Began on front nine and was 10-under through 11 holes. Three-putted final hole from 25 feet for bogey. Finished T2.
59	<b>Jason Gore</b> (28-31), Champions Run (par 71), Omaha, Neb., second round, 2005 Cox Classic (12-under). Began on back nine and was 4-under after a bogey on No. 1. Closed with four birdies and two eagles, the final one coming on the 315-yard, par-4 ninth hole. Drove the green and made a 20-foot eagle putt for his 59. Won the tournament in a playoff.
60	Jeff Woodland, Dakota Dunes CC, Sioux City, Iowa, final round, 1991 Dakota Dunes Open (12-under)
60	Clark Dennis, Missouri Bluffs GC, St. Charles, Mo,, final round, 1997 St. Louis Golf Classic (11-under)
60	Jimmy Green, Raleigh CC, Raleigh, N.C., first round, 1998 Carolina Classic (11-under)
60	Matthew Lane, Sedgefield CC, Greensboro, N.C., second round, 1998 Greensboro Open (10-under)
60	Jeff Freeman, Hardscrabble CC, Fort Smith, Ark., third round, 2001 Fort Smith Classic (10-under)
60	Craig Lile, The Champions Club, Omaha, Neb., second round, 2003 Omaha Classic (12-under)
60	<b>Tyler Williamson</b> , Highland Springs CC, Springfield, Mo., fourth round, 2004 Price Cutter Charity Championship (12-under)
60	Chris Nallen, Whirlwind GC (Cattail), Chandler, Ariz., first round, 2004 Gila River Golf Classic (12-under)
60	Chris Couch, Hardscrabble CC, Fort Smith, Ark., fourth round, 2005 Rheem Classic (10-under)
60	Jon Mills, Champions Run, Omaha, Neb., second round, 2005 Cox Classic (11-under)
60	Brenden Pappas, Le Triomphe CC, Broussard, La., first round, 2007 Chitimacha Louisiana Open (11-under)
60	Chris Thompson, Champions Run, Omaha, Neb., first round, 2007 Cox Classic (11-under)
60	Michael Letzig, Barona Creek GC, Lakeside, Calif., first round, 2007 Web.com Tour Championship at Barona Creek (11-under)
60	Arjun Atwal, Black Creek Club, Chattanooga, Tenn., second round, 2008 Chattanooga Classic (12-under)
60	Travis Hampshire, Carolina CC, Spartanburg, S.C., first round, 2011 BMW Charity Pro-Am (12-under)
60	<b>Steve Wheatcroft</b> University of Maryland GC, College Park, Md., second round, 2011 Melwood Prince George's County Open (12-under)
60	Scott Dunlap, Nicklaus GC at LionsGate, Overland Park, Kan., second round, 2011 Midwest Classic (11-under)
60	Dawie van der Walt, Champions Run, Omaha, Neb., fourth round, 2012 Cox Classic (11-under)
18 HOLES (BY ROU	JND)
First Round (60)	Jimmy Green, Raleigh CC, Raleigh, N.C., 1998 Carolina Classic (11-under) Chris Nallen, Whirlwind GC (Cattail), Chandler, Ariz., 2004 Gila River Golf Classic (12-under) Brenden Pappas, Le Triomphe CC, Broussard, La., 2007 Chitimacha Louisiana Open (11-under) Chris Thompson, Champions Run, Omaha, Neb., 2007 Cox Classic (11-under) Michael Letzig, Barona Creek GC, Lakeside, Calif., 2007 Web.com Tour Championship at Barona Creek (11-under) Travis Hampshire, Carolina CC, Spartanburg, S.C., 2011 BMW Charity Pro-Am (12-under)
Second Round (59)	Notah Begay III, The Dominion Club, Richmond, Va., 1998 Dominion Open (13-under)  Doug Dunakey, Heatherwoode GC, Springboro, Ohio, 1998 Miami Valley Open (11-under)  Jason Gore, Champions Run, Omaha, Neb., 2005 Cox Classic (12-under)
Third Round (60)	Jeff Woodland, Dakota Dunes CC, Sioux City, Iowa, 1991 Dakota Dunes Open (12-under) Jeff Freeman, Hardscrabble CC, Fort Smith, Ark., 2001 Fort Smith Classic (10-under)
Fourth Round (60)	Clark Dennis, Missouri Bluffs GC, St. Charles, Mo., 1997 St. Louis Golf Classic (11-under)  Tyler Williamson, Highland Springs CC, Springfield, Mo., 2004 Price Cutter Charity Championship (12-under)  Chris Couch, Hardscrabble CC, Fort Smith, Ark., 2005 Rheem Classic (10-under)  Dawie van der Walt, Champions Run, Omaha, Neb., 2012 Cox Classic (11-under)
9 HOLES	
27	Notah Begay III, The Dominion Club, Richmond, Va., second round, 1998 Dominion Open (9-under)
27	Doug Dunakey, Heatherwoode GC, Springboro, Ohio, second round, 1998 Miami Valley Open (8-under)
28	Jeff Woodland, Dakota Dunes GC, Sioux City, Iowa, final round, 1991 Dakota Dunes Open (8-under)
28	Tom Lehman, Northgate GC, Reno, Nev., second round, 1991 Reno Open (8-under)
28	Tommy Tolles, Riverside CC, Provo, Utah, final round, 1993 Utah Classic (8-under)

# 9 HOLE

1	27	Notah Begay III, The Dominion Club, Richmond, Va., second round, 1998 Dominion Open (9-under)
:	27	Doug Dunakey, Heatherwoode GC, Springboro, Ohio, second round, 1998 Miami Valley Open (8-under)
	28	Jeff Woodland, Dakota Dunes GC, Sioux City, Iowa, final round, 1991 Dakota Dunes Open (8-under)
	28	Tom Lehman, Northgate GC, Reno, Nev., second round, 1991 Reno Open (8-under)
:	28	Tommy Tolles, Riverside CC, Provo, Utah, final round, 1993 Utah Classic (8-under)
:	28	Joey Snyder, The Champions Club, Omaha, Neb., first round, 1999 Omaha Classic (8-under)
:	28	Chris Zambri, Hillcrest CC, Boise, Idaho, first round, 2000 Boise Open (7-under)
:	28	David Lebeck, Le Triomphe CC, Lafayette, La., first round, 2001 Louisiana Open (8-under)
	28	Jay Hobby, The Cliffs Keowee Vineyards, Sunset, S.C., second round, 2001 Charity Pro-Am (7-under)
	28	Doug Barron, Kemper Lakes GC, Long Grove, Ill., third round, 2002 LaSalle Bank Open (8-under)
:	28	Tripp Isenhour, Hillcrest CC, Boise, Idaho, final round, 2003 Albertsons Boise Open (7-under)
	28	Franklin Langham, Hardscrabble CC, Fort Smith, Ark., second round, 2004 Rheem Classic (7-under)
:	28	Mike Springer, The Glen Club, Glenview, III., second round, 2004 LaSalle Bank Open (7-under)

28	Stephen Gangluff, Black Creek Club, Chattanooga, Tenn., first round, 2005 Chattanooga Classic (8-under)
28	Peter Tomasulo, Redwood Meadows G&CC, Bragg Creek, Alberta, Canada, second round, 2005 Alberta Classic (8-under)
28	Jason Gore, Champions Run, Omaha, Neb., second round, 2005 Cox Classic (7-under)
28	Jason Gore, Champions Run, Omaha, Neb., fourth round, 2005 Cox Classic (7-under)
28	Andrew Johnson, Panama GC, Panama City, Panama, second round, 2007 Movistar Panama Championship (7-under)
28	Jason Day, Champions Run, Omaha, Neb., third round, 2007 Cox Classic (7-under)
28	Arjun Atwal, Black Creek Club, Chattanooga, Tenn., second round, 2008 Chattanooga Classic (8-under)
28	Matt Every, TPC San Francisco Bay, Hayward, Calif., second round, 2009 Stonebrae Classic (8-under)
28	Jhonattan Vegas, Thomblade Club, Greenville, S.C., second round, 2009 BMW Charity Pro-Am (7-under)
28	Phil Tataurangi, Hardscrabble CC, Fort Smith, Ark., first round, 2009 Fort Smith Classic (7-under)
28	Drew Laning, Black Creek Club, Chattanooga, Tenn., second round, 2009 Chattanooga Classic (8-under)
28	Kevin Kisner, Panama GC, Panama City, Panama, second round, 2010 Panama CLARO Championship (7-under)
28	Michael Clark II, TPC Stonebrae, Hayward, Calif., second round, 2010 Fresh Express Classic at TPC Stonebrae (7-under)
28	Ryan Armour, The Carolina CC, Spartanburg, S.C., first round, 2010 BMW Charity Pro-Am (8-under)
28	Scott Gutschewski, Thomblade Club, Greer, S.C., second round, 2010 BMW Charity Pro-Am (7-under)
28	<b>Kevin Chappell</b> , Raven GC at Lora Bay, Thombury, Ontario, Canada, first round, 2010 Ford Wayne Gretzky Classic (8-under)
28	Brady Schnell, Champions Run, Omaha, Neb., second round, 2010 Cox Classic (7-under)
28	John Mallinger, Hillcrest CC, Boise, Idaho, third round, 2010 Albertsons Boise Open (7-under)
28	Aaron Goldberg, Champions Run, Omaha, Neb., first round, 2012 Cox Classic (7-under)

# **MOST STROKES UNDER PAR (72 HOLES)**

30	Daniel Chopra in winning the 2004 Henrico County Open (258)
29	Steve Wheatcroft in winning the 2011 Melwood Prince George's County Open (255)
27	Doug LaBelle II in winning the 2006 Price Cutter Charity Championship (261)
27	Tommy Gainey in winning the 2010 Chiquita Classic (261)
26	Chris Smith in winning the 1997 Omaha Classic (258)
26	Todd Barranger in winning the 2001 Dayton Open (262)
26	Bo Van Pelt in winning the 2003 Omaha Classic (262)
26	Franklin Langham in finishing second at the 2004 Henrico County Open (262)
26	Nathan Green in finishing second at the 2004 Henrico County Open (262)
26	Kyle Reifers in winning the 2006 Chattanooga Classic (262)
26	Brandt Snedeker in finishing second at the 2006 Chattanooga Classic (262)
26	Tom Scherrer in winning the 2007 Price Cutter Charity Championship (262)
26	Colt Knost in winning the 2008 Price Cutter Charity Championship (262)
26	Hunter Haas in winning the 2010 Price Cutter Charity Championship (262)
26	James Nitties in winning the 2011 Midwest Classic (258)

# **MOST STROKES UNDER PAR (54 HOLES)**

24 Arjun Atwal, 2008 Chattanooga Classic
 24 Tommy Gainey, 2010 Chiquita Classic

# MOST STROKES UNDER PAR (36 HOLES)

19 Webb Simpson, 2008 Chattanooga Classic
 19 Kevin Chappell, 2010 Ford Wayne Gretzky Classic

# **MOST STROKES UNDER PAR (FIRST 18 HOLES)**

12 Chris Nallen, 2004 Gila River Classic
 12 Travis Hampshire, 2011 BMW Charity Pro-Am

# **MOST CONSECUTIVE BIRDIES**

Omar Uresti, Southern Trace CC, Shreveport, La., third round, 1994 Shreveport Open (holes 4-12)
 Franklin Langham, Hardscrabble CC, Fort Smith, Ark., second round, 2004 Rheem Classic (holes 3-10)

**8 Jason Gore**, Champions Run, Omaha, Neb., fourth round, 2005 Cox Classic (holes 3-10)

8 Tim Wilkinson, Fox Den CC, Knoxville, Tenn., first round, 2006 Knoxville Open (holes 7-14)

8 Michael Sim, Daniel Island Club (Ralston Creek), Daniel Island, S.C., first round, 2009 Web.com Tour Championship at

Daniel Island (holes 4-11)

Roberto Castro, The CC at Soboba Springs, San Jacinto, Calif., second round, 2010 Soboba Golf Classic (holes 17-6)

# **HIGHEST SCORE, PAR 5**

14 Mike Foster, 1992 New England Classic (The Woodlands Club), No. 11, second round

J.L. Lewis, 1997 Permian Basin Open (Club Mission Dorado), No. 3, fourth round

Matt Hansen, 2008 Nationwide Children's Hospital Invitational, (Ohio State University GC), No. 4, first round

## **HIGHEST SCORE, PAR 4**

13 Bobby Mitchell, 1991 Lake City Classic (Lake City CC), No. 6, first round

## **HIGHEST SCORE, PAR 3**

13 Greg Chalmers, 2007 Livermore Valley Wine Country Championship (The Course at Wente Vineyards), No. 14, second

round

## MOST CONSECUTIVE BIRDIES TO START A ROUND

7 Rocky Walcher, Willowbend CC, Wichita, Kan., third round, 2000 Wichita Open (holes 1-7)

## MOST CONSECUTIVE BIRDIES TO FINISH A ROUND

6 Robert Conrad, Empire Lakes GC, Rancho Cucamonga, Calif., fourth round, 2003 Mark Christopher Charity Classic

6 Scott Petersen, Black Creek Club, Chattanooga, Tenn., third round, 2005 Chattanooga Classic

6 Jay Don Blake, Crestview CC, Wichita, Kan., second round, 2005 Preferred Health Systems Wichita Open

6 Matt Hansen, Pete Dye GC, Bridgeport, W. Va, second round, 2009 Nationwide Tour Players Cup

## MOST CONSECUTIVE BIRDIES TO FINISH A TOURNAMENT

6 Robert Conrad, Empire Lakes GC, Rancho Cucamonga, Calif., 2003 Mark Christopher Charity Classic

## **MOST BIRDIES (18 HOLES)**

**David Lebeck,** Le Triomphe CC, Broussard, La., first round, 2001 Louisiana Open, 11-under 61

12 Craig Lile, The Champions Club, Omaha, Neb., second round, 2003 Omaha Classic, 12-under 60

12 Tyler Williamson, Highland Springs CC, Springfield, Mo., fourth round, 2004 Price Cutter Championship, 12-under 60

12 Arjun Atwal, Black Creek Club, Chattanooga, Tenn., second round, 2008 Chattanooga Classic, 12-under 60

12 Luke Guthrie, Champions Run, Omaha, Neb., first round, 2012 Cox Classic, 9-under 63

11 22 players

# BEST BIRDIE-EAGLE STREAK (BY SCORE)

**10-under Kyle Reifers** (B-B-E-B-B-E-B), 2009 Ford Wayne Gretzky Classic

9-under Ahmad Bateman (B,B,B,B,E,B,B,B), 1996 Utah Classic

8-under Tom Lehman (B,E,B,E,B,B), 1991 Reno Open
8-under Tommy Tolles (B,B,B,E,B,B,B), 1993 Utah Classic
8-under Doug Barron (B,B,E,B,B,B,B), 2002 LaSalle Bank Ope

**8-under** Derek Lamely (B,E,E,B,B,B), 2009 Price Cutter Charity Championship

8-under Drew Weaver, (E,B,B,B,B,B,B), 2011 Chiquita Classic

# **FEWEST PUTTS (ROUND)**

18 Mike Brisky, 2003 Preferred Health Systems Wichita Open, first round

18 Steven Bowditch, 2010 Soboba Golf Classic, third round

19 Patrick Burke, 2000 Dayton Open, second round
 19 Joey Gullion, 2000 Wichita Open, third round

19 Steve Wheatcroft, 2011 Melwood Prince George's County Open, second round

# MOST CONSECUTIVE CUTS MADE

31 Chris Perry, three events in 1993, 24 in 1994, one in 1995, three in 1996

23 Ricky Barnes, 2006

**21 Bob May**, 1993

## MOST CONSECUTIVE BOGEY-FREE HOLES

106 Heath Slocum, 2001 (began on the ninth hole of the final round, Greater Cleveland Open; includes 72 holes of the

Dayton Open; ended on the seventh hole of the second round, Knoxville Open)

98 Clark Dennis, 1997 (began on the seventh hole of the second round, Carolina Classic; includes 72 holes of the Upstate

Classic; ended on the fifth hole of the second round, Knoxville Open)

## **DOUBLE EAGLES**

57 times most recent: **Rob Oppenheim**, fourth round, 2012 Web.com Tour Championship

# **MOST EAGLES (ROUND)**

3	Tom Lehman, second round, 1991 Reno Open
3	David Jackson, fourth round, 1997 Inland Empire Open
3	Harry Rudolph, second round, 1997 Monterrey Open
3	Kevin Johnson, fourth round, 1999 Omaha Classic
3	Jason Tyska, fourth round, 1999 Utah Classic
3	Jeff Freeman, third round, 2001 Omaha Classic
3	Arron Oberholser, second round, 2002 Utah Classic
3	Jimmy Walker, third round, 2003 Chattanooga Classic
3	Steve LeBrun, third round, 2005 Cox Classic
3	Fran Quinn, third round, 2005 Cox Classic
3	Scott Gutschewsk, first round, 2006 Chitimacha Louisiana Open
3	Lee M. Williamson, second round, 2007 Rochester Area Charities Showdown at Somerby
3	Martin Laird, first round, 2007 Preferred Health Systems Wichita Open
3	Kyle Reifers, first round, 2008 Bank of America Open
3	Dustin Risdon, third round, 2009 Ford Wayne Gretzky Classic
3	Bradley Iles, second round, 2010 Albertsons Boise Open
3	Miguel Carballo, fourth round, 2011 Children's Hospital Classic

## **CONSECUTIVE EAGLES**

48 times most recent: **John Chin**, third round, 2012 Mylan Classic

## LARGEST 18-HOLE LEAD

6 strokes Ron Philo, Jr., 1994 Pensacola Classic 5 strokes David LeBeck, 2001 Louisiana Open

## LARGEST 36-HOLE LEAD

7 strokes Steve Wheatcroft, 2011 Melwood Prince George's County Open

6 strokes Joe Durant, 1996 Shreveport Open
6 strokes David Sutherland, 2001 Utah Classic

6 strokes D. A. Points, 2004 Pete Dye West Virginia Classic 6 strokes Kevin Na, 2006 Mark Christopher Charity Classic

## LARGEST 54-HOLE LEAD

8 strokes Steve Wheatcroft, 2011 Melwood Prince George's County Open (won by 12)

**7 strokes** Greg Kraft, 2005 Northeast Pennsylvania Classic (won by 2)

7 strokes Parker McLachlin, 2007 National Mining Association Pete Dye Classic (T4)

## All-Time Winners

^			
A Brad Adamonis	2007 WNB Golf Classic (Mdland CC)	278+	\$85,500
Steven Alker (2)	2002 Louisiana Open (Le Triomphe CC)	264 +	81,000
OCTOTATION (2)	2009 HSBC New Zealand PGA Championship (Clearwater Resort)	273	108,000
Mchael Allen	1998 Greater Austin Open (The Hills CC)	280	40,500
Stephen Ames	1991 Pensacola Open (Marcus Pointe CC)	204#	20,000
Chris Anderson	, , ,	271+	
	2004 SAS Carolina Classic (TPC Wakefield Plantation)		94,500
Jerry Anderson	1991 Texarkana Open (Texarkana CC)	201#+	25,000
Stuart Appleby (2)	1995 Monterrey Open (Club Campestre)	273 +	40,500
Al. A	1995 Sonoma County Open (Windsor GC)	269	36.000
Alex Aragon	2012 TPC Stonebrae Championship (TPC Stonebrae)	270	108,000
Tormy Armour III (2)	1994 Marri Valley Open (Heatherwoode GC)	266	36,000
	1994 Cleveland Open (Quail Hollow Resort-Devlin Course)	275 +	36,000
Arjun Atwal	2008 Chattanooga Classic (Black Creek Club)	264 +	90,000
Emlyn Aubrey (2)	1993 Marri Valley Open (Heatherwoode GC)	202#	31,500
	1998 Wichita Open (Willow bend GC)	265	40,500
Eric Axley	2005 The Rex Hospital Open (TPC Wakefield Plantation)	270	81,000
В			
Briny Baird	2000 Monterrey Open (Club Campestre)	268	81,000
Rich Barcelo	2009 Cox Classic (Champions Run)	264	130,500
	,	262	76,500
Todd Barranger	2001 Dayton Open (The GC at Yankee Trace)		
Chris Baryla	2009 Chattanooga Classic (Black Creek Club)	269	90,000
Ahmad Bateman	1997 Carolina Classic (Prestonwood CC)	284	36,000
Brian Bateman	1998 Carolina Classic (Raleigh CC)	266	40,500
Ben Bates (2)	1997 Wichita Open (Willowbend GC)	269 +	36,000
	2004 The Reese's Cup Classic (CC of Hershey)	278 +	81,000
Pat Bates (5)	1994 Dakota Dunes Open (Dakota Dunes OC)	276	36,000
	1997 Colorado Classic (Riverdale GC-Dunes Course)	267	36,000
	2001 Siouxland Open (Dakota Dunes CC)	273	76,500
	2001 Shreveport Open (Southern Trace CC)	268	76,500
	2001 Tour Championship (Senator Course at Capitol Hill)	284	108,000
Russell Beiersdorf (3)	1991 Boise Open (Hillcrest CC)	202 #+	25,000
	1992 Greenville Classic (Verdae Greens GC)	133 *	30,000
	1992 Fort Wayne Open (Briarwood GC)	200 #+	25,000
Brad Bell	1990 South Texas Open (NorthShore CC)	210#	20,000
David Berganio, Jr. (3)	1996 Monterrey Open (Club Campestre)	272	36,000
	1999 Permian Basin Open (The Club at Mssion Dorado)	269	40,500
	2000 Omaha Classic (The Champions Club)	268 +	90,000
Shane Bertsch (2)	2000 Upstate Classic (Verdae Greens GC)	269	72,000
	2005 BMW Charity Pro-Amat The Cliffs (Cliffs Valley, Keowee Vineyards, Walnut Cove)	202 *	112,500
Matt Bettencourt (2)	2008 Oregon Classic (Shadow Hills CC)	269	90,000
	2008 Web.com Tour Championship (TPC Oraig Ranch)	267	180,000
Kris Blanks	2008 Bank of America Open (The Glen Club)	272	135,000
Jason Bohn	2003 Chattanooga Classic (Black Creek Club)	265	81,000
Justin Bolli (4)	2004 Chattanooga Classic (Black Creek Club)	267	81,000
	2007 Northeast Pennsylvania Classic (Glenmaura National GC)	270	90,000
	2009 Price Outter Charrity Championship (Highland Springs CC)	267	112,500
	2012 Web.comTour Championship (TPC Craig Ranch)	268	180,000
Eric Booker (2)	1997 Greater Austin Open (Hills CC)	140 *	36,000
· /	1998 Lehigh Valley Open (Center Valley Qub)	271 +	40,500
Guy Boros (3)	2001 Tri-Oties Open (Meadow Springs CC)	274	76,500
	2003 Lake Erie Charity Classic (Peek'n Peak Resort-Upper Course)	275	81,000
	2003 Dayton Open (The GC at Yankee Trace)	265	81,000
Craig Bowden (3)	1998 Mami Valley Open (Heatherwoode GC)	264	40,500
and post doi! (0)	1000 Main validy Open (1 ball lot would be)	201	+0,000

363

	2003 Mccosukee Championship (Mccosukee G&CC)	270	90,000
	2006 Northeast Pennsylvania Classic (Glenmaura National GC)	268 +	85,500
Steven Bow ditch (2)	2005 Jacob's Creek Open Championship (Royal Adelaide GC)	277	141,894
	2010 Soboba Golf Classic (The CC at Soboba Springs)	265	180,000
David Branshaw (2)	2002 Gila River Golf Classic (Whirlwind GC)	262	76,500
	2005 Web.com Tour Championship (Senator Course at Capitol Hill)	276	117,000
Jeff Brehaut (2)	1995 Inland Empire Open (Moreno Valley GC)	204 *	36,000
	1997 Mssissippi Gulf Coast Classic (MS National GC)	275	36,000
D.J. Brigman (2)	2003 Permian Basin Charity Golf Classic (Mdland CC)	272	81,000
	2010 Nationwide Children's Hospital Invitational (Ohio State University GC-Scarlet Course)	274	144,000
Mke Brisky	1994 Texarkana Open (Texarkana CC)	266	36,000
Olin Browne (4)	1991 Bakersfield Open (Bakersfield CC)	207#	20,000
	1991 Haw keye Open (Finkbine GC)	199#	25,000
	1993 Monterrey Open (Club Campestre)	276	36,000
	1996 Dominion Open (The Dominion Club)	276	36,000
Greg Bruckner	1992 New England Classic (Woodlands Club)	208 #+	25,000
Andrew Buckle	2006 Virginia Beach Open (TPC Virginia Beach)	268	81,000
Jace Bugg	2002 Arkansas Classic (Diamante CC)	271	81,000
Jason Buha	2002 Dayton Open (The GC at Yankee Trace)	265	76,500
Bob Burns (2)	1998 Dominion Open (The Dominion Club)	274	40,500
(_/	1998 Tour Championship (Magnolia Grove)	283	63,000
Jonathan Byrd	2001 Charity Pro-Am(The Cliffs G&CC)	269	90,000
Ourt Byrum (2)	1993 White Rose Classic (Honey Run G&CC)	270	36,000
Curt Dyrum(2)		275+	
	1999 South Florida Classic (Palm-Aire CC & Resort-Caks Course)	2/5+	40,500
С			
Chad Campbell (3)	2001 Richmond Open (Stonehenge G&CC)	263	76,500
	2001 Permian Basin Open (The Club at Mssion Dorado)	264	76,500
	2001 Monterey Peninsula Classic (Bayonet GC)	280	81,000
Mark Carnevale	1997 Inland Empire Open (Moreno Valley Ranch GC)	274	36,000
Mguel Carballo (2)	2007 Movistar Panama Championship (Panama GC)	274	99,000
3.1.1.1.1()	2011 Children's Hospital Classic (Black Creek Mountain)	264	90,000
Jim Carter	1994 New Mexico Charity Classic (University of New Mexico-Championship Course)	272	31,500
Tom Carter (3)	2003 Samsung Canadian PGA Championship (DiamondBack GC)	275 +	81,000
12 22 (2)	2003 Price Outter Charity Championship (Highland Springs CC)	267	94,500
	2003 Alberta Calgary Classic (The Links of GlenEagles)	263	81,000
Greg Chalmers (2)	2005 Albertsons Boise Open (Hillcrest CC)	269 +	117,000
areg criamers (2)	2008 Henrico County Open (The Dominion Qub)	274 +	90,000
Brandel Chamblee	1990 New England Classic (Woodlands GC)	215#	20,000
	,	264	
Kevin Chappell	2010 Fresh Express Classic (TPC Stonebrae)		108,000
Barry Cheesman (2)	1990 Quail Hollow Open (Quail Hollow GC)	207#	20,000
Daniel Change (2)	1997 Hershey Open (CC of Hershey)	278	36,000
Daniel Chopra (3)	2004 First Tee Arkansas Classic (Diamante CC)	275	90,000
	2004 Henrico County Open (The Dominion Oub)	258	81,000
0 0.01(0)	2011 Fresh Express Classic (TPC Stonebrae)	198	108,000 #
Gary Christian (2)	2009 Northeast Pennsylvania Classic (Elmhurst CC)	265+	94,500
	2011 Mylan Classic (Southpointe GC)	267	108,000
Jon Christian	1992 Connecticut Open (Yale GC)	198#	25,000
Michael Christie (4)	1995 Carolina Classic (Prestonwood CC)	266	36,000
	1996 Greater Greenville Classic (Verdae Greens GC)	263	36,000
	1996 Permian Basin Open (Club at Mssion Dorado)	270	36,000
	1996 Utah Classic (Riverside CC)	196	36,000
Stewart Cink (3)	1996 Ozarks Open (Highland Springs CC)	272 +	36,000
	1996 Colorado Classic (Riverdale GC-Dunes Course)	268	36,000
	1996 Tour Championship (Settindown Creek GC)	281	45,000
Michael Clark (2)	1996 Olympia Open (Indian Summer G&CC)	273	36,000
	1998 Hershey Open (CC of Hershey)	273	40,500
Tim Clark (2)	2000 Fort Smith Classic (Hardscrabble CC)	264	72,000

	2000 Boise Open (Hillcrest CC)	269	100,080
Paul Claxton (2)	2001 Louisiana Open (Le Triomphe CC)	271	81,000
( )	2007 Melwood Prince George's County Open (CC at Woodmore)	270	108,000
Lennie Gements	1992 Greater Ozarks Open (Highland Springs CC)	205#	30,000
Gavin Coles (5)	2002 Jacob's Creek Open Championship (Kooyonga GC)	279	91,194
(-)	2004 New Zealand PGA Championship (Clearwater GC)	282	139,248
	2006 Legend Financial Group Classic (StoneWater GC)	274	90,000
	2008 Chitimacha Louisiana Open (Le Triomphe CC)	272	94,500
	2011 Winn-Dixie Jacksonville Open (TPC Sawgrass-Dye's Valley Course)	274	108,000
Chad Collins (2)	2005 Henrico County Open (The Dominion Club)	267	81,000
G lad com o (2)	2009 Mccosukee Championship (Mccosukee G&CC)	274	112,500
Erik Compton	2011 Mexico Open (⊞ Bosque CC)	271	126,000
Tim Conley (2)	1996 Gateway Classic (Lake Forest G&CC)	278 +	36,000
65.115) (2)	1993 Knoxville Open (Willow Creek GC)	261	31,500
Frank Conner (2)	1991 Knoxville Open (Willow Creek GC)	198#	20,000
	1991 Tulsa Open (GC of Oklahoma)	210 #+	25,000
Jeff Cook	1990 Greater Ozarks Open (Highland Springs CC)	207 #+	20,000
Jeff Coston	1991 Shreveport Open (Southern Trace CC)	210 #+	25,000
Keoke Cotner	2000 Oregon Classic (Shadow Hills CC)	272	72,000
Chris Couch (5)	2001 Florida Classic (Gainesville CC)	269	76,500
and count(o)	2003 Oregon Classic (Shadow Hills CC)	274 +	81,000
	2003 Web.com Tour Championship (Senator Course at Capitol Hill)	270	112,500
	2005 Rheem Classic (Hardscrabble CC)	265	85,500
	2005 LaSalle Bank Open (The Glen Qub)	269	135,000
P.J. Cowan	1996 Tallahassee Open (Golden Eagle CC)	279 +	36,000
Kris Cox	2005 Permian Basin Charity Golf Classic (Mdland CC)	279 +	85,500
Rick Cramer	1996 Wichita Open (Reflection Ridge GC)	269	36,000
Ben Orane (2)	2000 Wichita Open (Willow bend GC)	263	72,000
Dell Galle (2)	2001 Gila River Classic at Wild Horse Pass	261 +	76,500
D Joe Daley (2)	1997 Louisiana Open (Le Triomphe CC)	198 *	54,000 85 500
Joe Daley (2)	2005 Preferred Health Systems Wichita Open (Crestview CC)	268 +	85,500
<del>_</del>	2005 Preferred Health Systems Wichita Open (Crestview CC) 1991 Greater Ozarks Open (Highland Springs CC)	268 + 201 #	85,500 25,000
Joe Daley (2) Rick Dalpos (2)	2005 Preferred Health Systems Wichita Open (Crestview CC) 1991 Greater Ozarks Open (Highland Springs CC) 1992 Pensacola Open (Marcus Pointe GC)	268 + 201 # 272	85,500 25,000 25,000
Joe Daley (2) Rick Dalpos (2) John Daly	2005 Preferred Health Systems Wichita Open (Crestview CC) 1991 Greater Ozarks Open (Highland Springs CC) 1992 Pensacola Open (Marcus Pointe GC) 1990 Utah Classic (Riverside CC)	268 + 201 # 272 203 #	85,500 25,000 25,000 20,000
Joe Daley (2) Rick Dalpos (2) John Daly Robert Danron	2005 Preferred Health Systems Wichita Open (Crestview CC) 1991 Greater Ozarks Open (Highland Springs CC) 1992 Pensacola Open (Marcus Pointe GC) 1990 Utah Classic (Riverside CC) 2008 Athens Regional Foundation Classic (Jennings MII CC)	268 + 201 # 272 203 # 277 +	85,500 25,000 25,000 20,000 94,500
Joe Daley (2)  Rick Dalpos (2)  John Daly  Robert Damron  Marco Daw son	2005 Preferred Health Systems Wichita Open (Crestview CC) 1991 Greater Ozarks Open (Highland Springs CC) 1992 Pensacola Open (Marcus Pointe GC) 1990 Utah Classic (Riverside CC) 2008 Athens Regional Foundation Classic (Jennings Mill CC) 2002 LaSalle Bank Open (Kemper Lakes GC)	268 + 201 # 272 203 # 277 + 276	85,500 25,000 25,000 20,000 94,500 81,000
Joe Daley (2)  Rick Dalpos (2)  John Daly  Robert Darmon  Marco Daw son  Jason Day	2005 Preferred Health Systems Wichita Open (Crestview CC)  1991 Greater Ozarks Open (Highland Springs CC)  1992 Pensacola Open (Marcus Pointe GC)  1990 Utah Classic (Riverside CC)  2008 Athens Regional Foundation Classic (Jennings Mill CC)  2002 LaSalle Bank Open (Kemper Lakes GC)  2007 Legend Financial Group Classic (StoneWater GC)	268 + 201 # 272 203 # 277 + 276 268	85,500 25,000 25,000 20,000 94,500 81,000 94,500
Joe Daley (2)  Rick Dalpos (2)  John Daly  Robert Danmon  Marco Daw son  Jason Day  Bryan DeCorso	2005 Preferred Health Systems Wichita Open (Crestview CC) 1991 Greater Ozarks Open (Highland Springs CC) 1992 Pensacola Open (Marcus Pointe GC) 1990 Utah Classic (Riverside CC) 2008 Athens Regional Foundation Classic (Jennings MII CC) 2002 LaSalle Bank Open (Kemper Lakes GC) 2007 Legend Financial Group Classic (StoneWater GC) 2008 South Georgia Classic (Kinderlou Forest GC)	268 + 201 # 272 203 # 277 + 276 268 274	85,500 25,000 25,000 20,000 94,500 81,000 94,500 112,500
Joe Daley (2)  Rick Dalpos (2)  John Daly  Robert Damron  Marco Daw son  Jason Day  Bryan DeCorso  Brendon de Jonge	2005 Preferred Health Systems Wichita Open (Crestview CC) 1991 Greater Ozarks Open (Highland Springs CC) 1992 Pensacola Open (Marcus Pointe GC) 1990 Utah Classic (Riverside CC) 2008 Athens Regional Foundation Classic (Jennings Mill CC) 2002 LaSalle Bank Open (Kemper Lakes GC) 2007 Legend Financial Group Classic (StoneWater GC) 2008 South Georgia Classic (Kinderlou Forest GC) 2008 Xerox Classic (Irondequoit CC)	268 + 201 # 272 203 # 277 + 276 268 274 267	85,500 25,000 25,000 20,000 94,500 81,000 94,500 112,500 108,000
Joe Daley (2)  Rick Dalpos (2)  John Daly  Robert Danmon  Marco Daw son  Jason Day  Bryan DeCorso	2005 Preferred Health Systems Wichita Open (Crestview CC)  1991 Greater Ozarks Open (Highland Springs CC)  1992 Pensacola Open (Marcus Pointe GC)  1990 Utah Classic (Riverside CC)  2008 Athens Regional Foundation Classic (Jennings Mill CC)  2002 LaSalle Bank Open (Kemper Lakes GC)  2007 Legend Financial Group Classic (StoneWater GC)  2008 South Georgia Classic (Kinderlou Forest GC)  2008 Xerox Classic (Irondequoit CC)  2001 Fort Smith Classic (Hardscrabble CC)	268 + 201 # 272 203 # 277 + 276 268 274 267 263 +	85,500 25,000 25,000 20,000 94,500 81,000 94,500 112,500 108,000 76,500
Joe Daley (2)  Rick Dalpos (2)  John Daly  Robert Damron  Marco Dawson  Jason Day  Bryan DeCorso  Brendon de Jonge  Jay Delsing (2)	2005 Preferred Health Systems Wichita Open (Crestview CC)  1991 Greater Ozarks Open (Highland Springs CC)  1992 Pensacola Open (Marcus Pointe GC)  1990 Utah Classic (Riverside CC)  2008 Athens Regional Foundation Classic (Jennings MII CC)  2002 LaSalle Bank Open (Kemper Lakes GC)  2007 Legend Financial Group Classic (StoneWater GC)  2008 South Georgia Classic (Kinderlou Forest GC)  2008 Xerox Classic (Irondequoit CC)  2001 Fort Smith Classic (Hardscrabble CC)  2002 Omaha Classic (The Champions Club)	268 + 201 # 272 203 # 277 + 276 268 274 267 263 +	85,500 25,000 25,000 20,000 94,500 81,000 94,500 112,500 108,000 76,500 90,000
Joe Daley (2)  Rick Dalpos (2)  John Daly  Robert Damron  Marco Daw son  Jason Day  Bryan DeCorso  Brendon de Jonge  Jay Delsing (2)  Clark Dennis	2005 Preferred Health Systems Wichita Open (Crestview CC)  1991 Greater Ozarks Open (Highland Springs CC)  1992 Pensacola Open (Marcus Pointe GC)  1990 Utah Classic (Riverside CC)  2008 Athens Regional Foundation Classic (Jennings MII CC)  2002 LaSalle Bank Open (Kemper Lakes GC)  2007 Legend Financial Group Classic (StoneWater GC)  2008 South Georgia Classic (Kinderlou Forest GC)  2008 Xerox Classic (Irondequoit CC)  2001 Fort Smith Classic (Hardscrabble CC)  2002 Omaha Classic (The Champions Club)  1993 Bakersfield Open (Seven Caks CC)	268 + 201 # 272 203 # 277 + 276 268 274 267 263 + 267 202 #+	85,500 25,000 25,000 20,000 94,500 81,000 94,500 112,500 108,000 76,500 90,000 27,000
Joe Daley (2)  Rick Dalpos (2)  John Daly  Robert Damron  Marco Daw son  Jason Day  Bryan DeCorso  Brendon de Jonge  Jay Delsing (2)  Clark Dennis  Bubba Dickerson	2005 Preferred Health Systems Wichita Open (Crestview CC) 1991 Greater Ozarks Open (Highland Springs CC) 1992 Pensacola Open (Marcus Pointe GC) 1990 Utah Classic (Riverside CC) 2008 Athens Regional Foundation Classic (Jennings Mill CC) 2002 LaSalle Bank Open (Kemper Lakes GC) 2007 Legend Financial Group Classic (StoneWater GC) 2008 South Georgia Classic (Kinderlou Forest GC) 2008 Xerox Classic (Irondequoit CC) 2001 Fort Smith Classic (Hardscrabble CC) 2002 Omaha Classic (The Champions Club) 1993 Bakersfield Open (Seven Class CC) 2009 Chitimacha Louisiana Open (Le Triomphe CC)	268 + 201 # 272 203 # 277 + 276 268 274 267 263 + 267 202 #+ 274+	85,500 25,000 20,000 94,500 81,000 94,500 112,500 108,000 76,500 90,000 27,000 99,000
Joe Daley (2)  Rick Dalpos (2)  John Daly  Robert Damron  Marco Daw son  Jason Day  Bryan DeCorso  Brendon de Jonge  Jay Delsing (2)  Clark Dennis  Bubba Dickerson  Chris DiMarco	2005 Preferred Health Systems Wichita Open (Crestview CC)  1991 Greater Ozarks Open (Highland Springs CC)  1992 Pensacola Open (Marcus Pointe GC)  1990 Utah Classic (Riverside CC)  2008 Athens Regional Foundation Classic (Jennings Mill CC)  2002 LaSalle Bank Open (Kemper Lakes GC)  2007 Legend Financial Group Classic (StoneWater GC)  2008 South Georgia Classic (Kinderlou Forest GC)  2008 Xerox Classic (Irondequoit CC)  2001 Fort Smith Classic (Hardscrabble CC)  2002 Omaha Classic (The Champions Club)  1993 Bakersfield Open (Seven Class CC)  2009 Chitimacha Louisiana Open (Le Triomphe CC)  1997 Ozarks Open (Highland Springs CC)	268 + 201 # 272 203 # 277 + 276 268 274 267 263 + 267 202 #+ 274+ 204 *	85,500 25,000 25,000 20,000 94,500 81,000 94,500 112,500 108,000 76,500 90,000 27,000 99,000 36,000
Joe Daley (2)  Rick Dalpos (2)  John Daly  Robert Damron  Marco Daw son  Jason Day  Bryan DeCorso  Brendon de Jonge  Jay Delsing (2)  Clark Dennis  Bubba Dickerson	2005 Preferred Health Systems Wichita Open (Crestview CC)  1991 Greater Ozarks Open (Highland Springs CC)  1992 Pensacola Open (Marcus Pointe GC)  1990 Utah Classic (Riverside CC)  2008 Athens Regional Foundation Classic (Jennings Mill CC)  2002 LaSalle Bank Open (Kemper Lakes GC)  2007 Legend Financial Group Classic (StoneWater GC)  2008 South Georgia Classic (Kinderlou Forest GC)  2008 Xerox Classic (Irondequoit CC)  2001 Fort Smith Classic (Hardscrabble CC)  2002 Omaha Classic (The Champions Club)  1993 Bakersfield Open (Seven Caks CC)  2009 Chitimacha Louisiana Open (Le Triomphe CC)  1997 Ozarks Open (Highland Springs CC)	268 + 201 # 272 203 # 277 + 276 268 274 267 263 + 267 202 #+ 274+ 204 * 206 #	85,500 25,000 25,000 20,000 94,500 81,000 94,500 112,500 108,000 76,500 90,000 27,000 99,000 36,000 20,000
Joe Daley (2)  Rick Dalpos (2)  John Daly  Robert Damron  Marco Daw son  Jason Day  Bryan DeCorso  Brendon de Jonge  Jay Delsing (2)  Clark Dennis  Bubba Dickerson  Chris DiMarco	2005 Preferred Health Systems Wichita Open (Crestview CC)  1991 Greater Ozarks Open (Highland Springs CC)  1992 Pensacola Open (Marcus Pointe GC)  1990 Utah Classic (Riverside CC)  2008 Athens Regional Foundation Classic (Jennings Mill CC)  2002 LaSalle Bank Open (Kemper Lakes GC)  2007 Legend Financial Group Classic (StoneWater GC)  2008 South Georgia Classic (Kinderlou Forest GC)  2008 Xerox Classic (Irondequoit CC)  2001 Fort Smith Classic (Hardscrabble CC)  2002 Omaha Classic (The Champions Club)  1993 Bakersfield Open (Seven Caks CC)  2009 Chitimacha Louisiana Open (Le Triomphe CC)  1997 Ozarks Open (Highland Springs CC)  1997 Manri Valley Open (Heatherwoode GC)	268 + 201 # 272 203 # 277 + 276 268 274 267 263 + 267 202 #+ 274+ 204 * 206 # 262	85,500 25,000 25,000 20,000 94,500 81,000 94,500 112,500 108,000 76,500 90,000 27,000 99,000 36,000 20,000 36,000
Joe Daley (2)  Rick Dalpos (2)  John Daly  Robert Damron  Marco Daw son  Jason Day  Bryan DeCorso  Brendon de Jonge  Jay Delsing (2)  Clark Dennis  Bubba Dickerson  Chris DiMarco  Trevor Dodds (3)	2005 Preferred Health Systems Wichita Open (Crestview CC) 1991 Greater Ozarks Open (Highland Springs CC) 1992 Pensacola Open (Marcus Pointe GC) 1990 Utah Classic (Riverside CC) 2008 Athens Regional Foundation Classic (Jennings MII CC) 2002 LaSalle Bank Open (Kemper Lakes GC) 2007 Legend Financial Group Classic (StoneWater GC) 2008 South Georgia Classic (Kinderlou Forest GC) 2008 Xerox Classic (Irondequoit CC) 2001 Fort Smith Classic (Hardscrabble CC) 2002 Omaha Classic (The Champions Club) 1993 Bakersfield Open (Seven Class CC) 2009 Chitimacha Louisiana Open (Le Triomphe CC) 1997 Ozarks Open (Highland Springs CC) 1997 Mami Valley Open (Heatherw code GC) 2001 Virginia Beach Open (TPC Virginia Beach)	268 + 201 # 272 203 # 277 + 276 268 274 267 263 + 267 202 #+ 274+ 204 * 206 # 262 277	85,500 25,000 25,000 20,000 94,500 81,000 94,500 112,500 108,000 76,500 90,000 27,000 99,000 36,000 20,000 36,000 76,500
Joe Daley (2)  Rick Dalpos (2)  John Daly  Robert Damron  Marco Daw son  Jason Day  Bryan DeCorso  Brendon de Jonge  Jay Delsing (2)  Clark Dennis  Bubba Dickerson  Chris DiMarco  Trevor Dodds (3)	2005 Preferred Health Systems Wichita Open (Crestview CC) 1991 Greater Ozarks Open (Highland Springs CC) 1992 Pensacola Open (Marcus Pointe GC) 1990 Utah Classic (Riverside CC) 2008 Athens Regional Foundation Classic (Jennings MII CC) 2002 LaSalle Bank Open (Kemper Lakes GC) 2007 Legend Financial Group Classic (StoneWater GC) 2008 South Georgia Classic (Kinderlou Forest GC) 2008 Xerox Classic (Irondequoit CC) 2001 Fort Smith Classic (Hardscrabble CC) 2002 Omaha Classic (The Champions Club) 1993 Bakersfield Open (Seven Class CC) 2009 Chitimacha Louisiana Open (Le Triomphe CC) 1997 Ozarks Open (Highland Springs CC) 1999 Deer Creek Open (Deer Creek GC) 1997 Mami Valley Open (Heatherwoode GC) 2001 Virginia Beach Open (TPC Virginia Beach) 1992 Hawkeye Open (Finkbine GC)	268 + 201 # 272 203 # 277 + 276 268 274 267 263 + 267 202 #+ 274+ 204 * 206 # 262 277 134 *	85,500 25,000 25,000 20,000 94,500 81,000 94,500 112,500 108,000 76,500 99,000 27,000 99,000 20,000 36,000 76,500 25,000
Joe Daley (2)  Rick Dalpos (2)  John Daly  Robert Damron  Marco Daw son  Jason Day  Bryan DeCorso  Brendon de Jonge  Jay Delsing (2)  Clark Dennis  Bubba Dickerson  Chris DiMarco  Trevor Dodds (3)	2005 Preferred Health Systems Wichita Open (Crestview CC)  1991 Greater Ozarks Open (Highland Springs CC)  1992 Pensacola Open (Marcus Pointe GC)  1990 Utah Classic (Riverside CC)  2008 Athens Regional Foundation Classic (Jennings MIII CC)  2002 LaSalle Bank Open (Kemper Lakes GC)  2007 Legend Financial Group Classic (StoneWater GC)  2008 South Georgia Classic (Kinderlou Forest GC)  2008 Xerox Classic (Irondequoit CC)  2001 Fort Smith Classic (Hardscrabble CC)  2002 Omaha Classic (The Champions Club)  1993 Bakersfield Open (Seven Caks CC)  2009 Chitimacha Louisiana Open (Le Triomphe CC)  1997 Ozarks Open (Highland Springs CC)  1997 Mami Valley Open (Heatherw code GC)  2001 Virginia Beach Open (TPC Virginia Beach)  1992 Hawkeye Open (Finkbine GC)  1995 Mssissippi Culf Coast Classic (Windance G&CC)	268 + 201 # 272 203 # 277 + 276 268 274 267 263 + 267 202 #+ 274+ 204 * 206 # 262 277 134 * 273 +	85,500 25,000 25,000 20,000 94,500 81,000 94,500 112,500 108,000 76,500 90,000 27,000 99,000 36,000 20,000 36,000 76,500 25,000 36,000
Joe Daley (2)  Rick Dalpos (2)  John Daly  Robert Damron  Marco Daw son  Jason Day  Bryan DeCorso  Brendon de Jonge  Jay Delsing (2)  Clark Dennis  Bubba Dickerson  Chris DiMarco  Trevor Dodds (3)	2005 Preferred Health Systems Wichita Open (Crestview CC) 1991 Greater Ozarks Open (Highland Springs CC) 1992 Pensacola Open (Marcus Pointe GC) 1990 Utah Classic (Riverside CC) 2008 Athens Regional Foundation Classic (Jennings MII CC) 2002 LaSalle Bank Open (Kemper Lakes GC) 2007 Legend Financial Group Classic (StoneWater GC) 2008 South Georgia Classic (Kinderlou Forest GC) 2008 Xerox Classic (Irondequoit CC) 2001 Fort Smith Classic (Hardscrabble CC) 2002 Omaha Classic (The Champions Club) 1993 Bakersfield Open (Seven Class CC) 2009 Chitimacha Louisiana Open (Le Triomphe CC) 1997 Ozarks Open (Highland Springs CC) 1997 Mami Valley Open (Heatherw code GC) 2001 Virginia Beach Open (TPC Virginia Beach) 1992 Haw keye Open (Finkbine GC) 1995 Mssissippi Culf Coast Classic (Windance G&CC) 1995 Texarkana Open (Texarkana CC)	268 + 201 # 272 203 # 277 + 276 268 274 267 263 + 267 202 #+ 274+ 204 * 206 # 262 277 134 * 273 + 269	85,500 25,000 25,000 20,000 94,500 81,000 94,500 112,500 108,000 76,500 90,000 27,000 99,000 36,000 20,000 36,000 76,500 25,000 36,000 36,000 36,000
Joe Daley (2)  Rick Dalpos (2)  John Daly  Robert Darmon  Marco Daw son  Jason Day  Bryan DeCorso  Brendon de Jonge  Jay Delsing (2)  Clark Dennis  Bubba Dickerson  Chris DiMarco  Trevor Dodds (3)  John Dowdall  Allen Doyle (3)	2005 Preferred Health Systems Wichita Open (Crestview CC) 1991 Greater Ozarks Open (Highland Springs CC) 1992 Pensacola Open (Marcus Pointe GC) 1990 Utah Classic (Riverside CC) 2008 Athens Regional Foundation Classic (Jennings MII CC) 2002 LaSalle Bank Open (Kemper Lakes GC) 2007 Legend Financial Group Classic (StoneWater GC) 2008 South Georgia Classic (Kinderlou Forest GC) 2008 Xerox Classic (Irondequoit CC) 2001 Fort Smith Classic (Hardscrabble CC) 2002 Omaha Classic (The Champions Club) 1993 Bakersfield Open (Seven Caks CC) 2009 Chitimacha Louisiana Open (Le Triomphe CC) 1997 Ozarks Open (Highland Springs CC) 1997 Mami Valley Open (Heatherwoode GC) 2001 Virginia Beach Open (TPC Virginia Beach) 1992 Hawkeye Open (Finkbine GC) 1995 Mssissippi Culf Coast Classic (Windance G&CC) 1995 Texarkana Open (Texarkana CC)	268 + 201 # 272 203 # 277 + 276 268 274 267 263 + 267 202 #+ 274+ 204 * 206 # 262 277 134 * 273 + 269 283 +	85,500 25,000 25,000 20,000 94,500 81,000 94,500 112,500 108,000 76,500 90,000 27,000 99,000 36,000 20,000 36,000 76,500 25,000 36,000 36,000 45,000
Joe Daley (2)  Rick Dalpos (2)  John Daly  Robert Damron  Marco Dawson  Jason Day  Bryan DeCorso  Brendon de Jonge  Jay Delsing (2)  Clark Dennis  Bubba Dickerson  Chris DiMarco  Trevor Dodds (3)  John Dowdall  Allen Doyle (3)	2005 Preferred Health Systems Wichita Open (Crestview CC)  1991 Greater Ozarks Open (Highland Springs CC)  1992 Pensacola Open (Marcus Pointe GC)  1990 Utah Classic (Riverside CC)  2008 Athens Regional Foundation Classic (Jennings MII CC)  2002 LaSalle Bank Open (Kemper Lakes GC)  2007 Legend Financial Group Classic (StoneWater GC)  2008 South Georgia Classic (Kinderlou Forest GC)  2008 Xerox Classic (Irondequoit CC)  2001 Fort Smith Classic (Hardscrabble CC)  2002 Omaha Classic (The Champions Club)  1993 Bakersfield Open (Seven Class CC)  2009 Chitimacha Louisiana Open (Le Triomphe CC)  1997 Ozarks Open (Highland Springs CC)  1997 Mami Valley Open (Deer Creek GC)  1997 Mami Valley Open (Heatherw code GC)  2001 Virginia Beach Open (TPC Virginia Beach)  1992 Hawkeye Open (Finkbine GC)  1995 Tour Championship (Settindown Creek GC)  2004 Virginia Beach Open (Texarkana CC)  1995 Tour Championship (Settindown Creek GC)	268 + 201 # 272 203 # 277 + 276 268 274 267 263 + 267 202 #+ 274+ 204 * 206 # 262 277 134 * 273 + 269 283 + 273	85,500 25,000 25,000 20,000 94,500 81,000 94,500 112,500 108,000 76,500 99,000 27,000 99,000 26,000 36,000 76,500 25,000 36,000 36,000 36,000 36,000 36,000 36,000 36,000 36,000
Joe Daley (2)  Rick Dalpos (2)  John Daly  Robert Darmon  Marco Daw son  Jason Day  Bryan DeCorso  Brendon de Jonge  Jay Delsing (2)  Clark Dennis  Bubba Dickerson  Chris DiMarco  Trevor Dodds (3)  John Dowdall  Allen Doyle (3)	2005 Preferred Health Systems Wichita Open (Crestview CC) 1991 Greater Ozarks Open (Highland Springs CC) 1992 Pensacola Open (Marcus Pointe GC) 1990 Utah Classic (Riverside CC) 2008 Athens Regional Foundation Classic (Jennings MIII CC) 2002 LaSalle Bank Open (Kemper Lakes GC) 2007 Legend Financial Group Classic (StoneWater GC) 2008 South Georgia Classic (Kinderlou Forest GC) 2008 Xerox Classic (Irondequoit CC) 2001 Fort Smith Classic (Hardscrabble CC) 2002 Omaha Classic (The Champions Club) 1993 Bakersfield Open (Seven Class CC) 2009 Chitimacha Louisiana Open (Le Triomphe CC) 1997 Ozarks Open (Highland Springs CC) 1997 Marri Valley Open (Heatherwoode GC) 2001 Virginia Beach Open (TPC Virginia Beach) 1992 Haw keye Open (Finkbine GC) 1995 Mssissippi Gulf Coast Classic (Windance G&CC) 1995 Texarkana Open (Texarkana CC) 1995 Tour Championship (Settindown Creek GC) 2004 Virginia Beach Open (TPC Virginia Beach) 2006 BMW Charity Pro-Amat The Cliffs (Cliffs Valley, Keowee Vineyards, Walnut Cove)	268 + 201 # 272 203 # 277 + 276 268 274 267 263 + 267 202 #+ 274+ 204 * 206 # 262 277 134 * 273 + 269 283 + 273 273	85,500 25,000 25,000 20,000 94,500 81,000 94,500 112,500 108,000 76,500 99,000 27,000 99,000 36,000 20,000 36,000 76,500 25,000 36,000 45,000 81,000 112,500
Joe Daley (2)  Rick Dalpos (2)  John Daly  Robert Damron  Marco Dawson  Jason Day  Bryan DeCorso  Brendon de Jonge  Jay Delsing (2)  Clark Dennis  Bubba Dickerson  Chris DiMarco  Trevor Dodds (3)  John Dowdall  Allen Doyle (3)  James Driscoll  Ken Duke (2)	2005 Preferred Health Systems Wichita Open (Crestview CC)  1991 Greater Ozarks Open (Highland Springs CC)  1992 Pensacola Open (Marcus Pointe GC)  1990 Utah Classic (Riverside CC)  2008 Athens Regional Foundation Classic (Jennings Mll CC)  2002 LaSalle Bank Open (Kemper Lakes GC)  2007 Legend Financial Group Classic (StoneWater GC)  2008 South Georgia Classic (Kinderlou Forest GC)  2008 Xerox Classic (Irondequoit CC)  2001 Fort Smith Classic (Hardscrabble CC)  2002 Omaha Classic (The Champions Club)  1993 Bakersfield Open (Seven Class CC)  2009 Chitimacha Louisiana Open (Le Triomphe CC)  1997 Ozarks Open (Highland Springs CC)  1997 Mami Valley Open (Heatherwoode CC)  2001 Virginia Beach Open (TPC Virginia Beach)  1992 Haw keye Open (Finkbine GC)  1995 Mssissippi Culf Coast Classic (Windance G&CC)  1995 Tour Championship (Settindown Creek GC)  2004 Virginia Beach Open (TPC Virginia Beach)  2006 BMW Charity Pro-Amat The Cliffs (Cliffs Valley, Keowee Vineyards, Walnut Cove)  2011 Web.com Tour Championship (Daniel Island Club)	268 + 201 # 272 203 # 277 + 276 268 274 267 263 + 267 202 #+ 274+ 204 * 206 # 262 277 134 * 273 + 269 283 + 273 273 278	85,500 25,000 25,000 20,000 94,500 81,000 94,500 112,500 108,000 27,000 99,000 27,000 99,000 36,000 20,000 36,000 76,500 25,000 36,000 45,000 81,000 81,000 112,500 180,000
Joe Daley (2)  Rick Dalpos (2)  John Daly  Robert Damron  Marco Daw son  Jason Day  Bryan DeCorso  Brendon de Jonge  Jay Delsing (2)  Clark Dennis  Bubba Dickerson  Chris DiMarco  Trevor Dodds (3)  John Dow dall  Allen Doyle (3)	2005 Preferred Health Systems Wichita Open (Crestview CC) 1991 Greater Ozarks Open (Highland Springs CC) 1992 Pensacola Open (Marcus Pointe GC) 1990 Utah Classic (Riverside CC) 2008 Athens Regional Foundation Classic (Jennings MIII CC) 2002 LaSalle Bank Open (Kemper Lakes GC) 2007 Legend Financial Group Classic (StoneWater GC) 2008 South Georgia Classic (Kinderlou Forest GC) 2008 Xerox Classic (Irondequoit CC) 2001 Fort Smith Classic (Hardscrabble CC) 2002 Omaha Classic (The Champions Club) 1993 Bakersfield Open (Seven Class CC) 2009 Chitimacha Louisiana Open (Le Triomphe CC) 1997 Ozarks Open (Highland Springs CC) 1997 Marri Valley Open (Heatherwoode GC) 2001 Virginia Beach Open (TPC Virginia Beach) 1992 Haw keye Open (Finkbine GC) 1995 Mssissippi Gulf Coast Classic (Windance G&CC) 1995 Texarkana Open (Texarkana CC) 1995 Tour Championship (Settindown Creek GC) 2004 Virginia Beach Open (TPC Virginia Beach) 2006 BMW Charity Pro-Amat The Cliffs (Cliffs Valley, Keowee Vineyards, Walnut Cove)	268 + 201 # 272 203 # 277 + 276 268 274 267 263 + 267 202 #+ 274+ 204 * 206 # 262 277 134 * 273 + 269 283 + 273 273	85,500 25,000 25,000 20,000 94,500 81,000 94,500 112,500 108,000 76,500 99,000 27,000 99,000 36,000 20,000 36,000 76,500 25,000 36,000 45,000 81,000 112,500

Doug Dunakey	1998 Geveland Open (Quail Hollow CC)	270	40,500
Scott Dunlap (2)	2004 Mark Christopher Charity Classic (Empire Lakes GC)	272	81,000
	2008 Panama Movistar Championship (Panama GC)	277	108,000
Joe Durant	1996 Mssissippi Gulf Coast Classic (MS National GC)	273	36,000
David Duval (2)	1993 Wichita Open (Reflection Ridge GC)	271	27,000
	1993 Tour Championship (Pumpkin Ridge GC)	277	36,000
_			
E PW F-I (2)	4000 O interitors Ocean (O interitors CC)	242.4	20,000
RW. Eaks (3)	1990 Quicksilver Open (Quicksilver GC)	212#	30,000
	1993 Louisiana Open (Le Triomphe CC)	273	27,000
	1997 San Jose Open (Almaden CC)	272	36,000
Joel Edwards	1999 Mssissippi Gulf Coast Open (The Caks GC)	280	45,000
Brad Elder (3)	1999 Wichita Classic (Willow bend CC)	268	40,500
	1999 Inland Empire Open (Mbreno Valley Ranch GC)	267	40,500
	2007 Preferred Health Systems Wichita Open (Crestview CC)	265	90,000
John ⊟liott (2)	1994 Mssissippi Gulf Coast Classic (Windance G&CC)	276 +	31,500
	1997 Alabama Classic (Cherokee Ridge CC)	204 *	36,000
Harris English	2011 Nationwide Children's Hospital Invitational (Ohio State University GC-Scarlet Course)	270	Amateur
Jason Enloe (2)	2006 National Mining Association Pete Dye Classic (Pete Dye GC)	274 +	108,000
	2009 Fort Smith Classic (Hardscrabble CC)	265+	99,000
Jim Estes	1996 Inland Empire Open (Moreno Valley Ranch GC)	272	36,000
Matt Every	2009 Web.com Tour Championship (Daniel Island Club-Ralston Creek)	267	180,000
_			
F			
Brad Fabel (2)	1994 Gateway Classic (Lake Forest G&CC)	279	36,000
	1995 Shreveport Open (Southern Trace CC)	131 *	36,000
Kim Felton	2005 Knoxville Open (Fox Den CC)	277	85,500
Keith Fergus (2)	1994 Panama City Beach Classic (The Hombre)	202#	31,500
	1994 Boise Open (Hillcrest CC)	198 #+	36,000
Todd Fischer	2002 Fort Smith Classic (Hardscrabble CC)	269	76,500
Nick Flanagan (4)	2007 Henrico Country Open (The Dominion Club)	275 +	81,000
	2007 BMW Charity Pro-Amat The Cliffs (Cliffs Valley, Keowee Vinyards, Walnut Cove)	271	117,000
	2007 Xerox Classic (Irondequoit CC)	270	108,000
	2012 BMW Charity Pro-Am (Thornblade Club, Greenville CC, Carolina CC)	271 +	108,000
John Flannery (4)	1991 Reno Open (Northgate GC)	211 #+	20,000
	1992 South Carolina Classic (CC of South Carolina)	272	30,000
	1992 Quicksilver Open (Quicksilver GC)	277	50,000
	1992 Sonoma County Open (Windsor GC)	199#	25,000
Steve Flesch	1997 Tour Championship (RTJ Golf Trail-Grand National)	278	54,000
Jerry Foltz	1995 South Carolina Classic (OC of South Carolina)	279	36,000
Angel Franco	1993 Dominion Open (The Dominion Club)	272	31,500
Harrison Frazar	1997 South Carolina Classic (CC of South Carolina)	271	36,000
Robin Freeman (2)	1998 Knoxville Open (Three Ridges GC)	270 +	40,500
	1998 San Jose Open (Almaden CC)	272 +	40,500
Bob Friend	1991 Fort Wayne Open (Orchard Ridge CC)	201 #+	20,000
Steve Friesen	2011 Price Outter Charity Championship (Highland Springs CC)	262	112,500
Edward Fryatt	1999 Hershey Open (OC of Hershey-East)	275	40,500
JimFuryk	1993 Mssissippi Gulf Coast Classic (Windance G&CC)	206 #+	27,000
•			
G	000MLIP: 0 1 0 1 0 1 0	007	400.000
Tormy Gainey (2)	2010 Melwood Prince George's County Open (University of Maryland GC)	267	108,000
1 65 A 11 1 1	2010 Chiquita Classic	261	99,000
Jeff Gallagher (2)	1991 Cleveland Open (Quail Hollow GC)	201#	25,000
	2000 South Carolina Classic (CC of South Carolina)	278	72,000
Scott Gardiner	2010 Chattanooga Classic (Black Creek Club)	269#	90,000
Buddy Gardner	1990 Panama City Beach Classic (Hombre GC)	209#	20,000
Tom Garner (2)	1990 Central NY Classic (Seven Caks GC)	207#	20,000
	1992 Bakersfield Open (Seven Oaks CC)	205#	30,000
Bobby Gates	2010 Michael Hill New Zealand Open (The Hills GC)	274	108,000

Kelly Gibson (2)	1991 Tri-Oties Open (Meadow Springs CC)	205#	25,000
Tony Glosoff (2)	1999 Oregon Classic (Shadow Hills CC)	279	40,500
Tom Gillis	2009 Web.com Tour Players Cup (Pete Dye GC)	273	108,000
Todd Gleaton (2)	1997 St. Louis Golf Classic (Mssouri Bluffs GC)	261	36,000
1000 Gleatorr (2)	, ,		
Luggo Clavor	1997 Tri-Otties Open (Meadow Springs CC)	283 270	36,000
Lucas Glover	2003 Gila River Golf Classic (Whirlwind GC)		85,500
Matt Gogel (6)	1996 Boise Open (Hillcrest CC)	270	36,000
	1997 Laurel Creek Classic (Laurel Creek CC)	269	36,000
	1998 Omaha Classic (The Champions Club)	271 +	45,000
	1998 Tri-Oties Open (Meadow Springs CC)	276 +	40,500
	1999 Louisiana Open (Le Triomphe CC)	277	54,000
	1999 Cleveland Open (Quail Hollow CC)	273 +	40,500
Mathew Goggin (4)	1999 Lehigh Valley Open (Center Valley Club)	270	40,500
	1999 Orraha Classic (Champions Club)	264	54,000
	2011 Panama Claro Championship (Panama GC)	269	99,000
	2011 Preferred Health Systems Wichita Open	266	108,000
Fabian Gomez	2010 Chitimacha Louisiana Open (Le Triomphe CC)	269	99,000
Jaime Gomez	1992 Boise Open (Hillcrest CC)	202#	30,000
Andres Gonzales	2012 Soboba Golf Classic	276	135,000
Jason Gore (7)	2000 New Mexico Classic (Santa Ana GC)	266	76,500
	2002 Oregon Classic (Shadow Hills CC)	270	76,500
	2002 Albertsons Boise Open (Hillcrest CC)	273	103,500
	2005 National Mining Association Pete Dye Classic (Pete Dye GC)	271	108,000
	2005 Scholarship America Showdown (Troy Burne GC)	266	94,500
	2005 Cox Classic (Champions Run)	261 +	112,500
	2010 Mccosukee Championship (Mcosukee G&CC)	268	108,000
Steve Gotsche (2)	1999 Monterrey Open (Club Campestre)	270	49,500
. ,	1999 Upstate Classic (Verdae Greens GC)	208 *	40,500
Jeff Gove (3)	1995 Tri-Oties Open (Meadow Springs CC)	202 #+	36,000
( )	1999 Knoxville Open (Fox Den CC)	277	45,000
	2005 Oregon Classic (Shadow Hills CC)	201 *	81,000
Paul Gow (3)	1997 Permian Basin Open (Club at Mssion Dorado)	267	36,000
	2000 Hershey Open (CC of Hershey)	281	72,000
	2006 Athens Regional Foundation Classic (Jennings MIII CC)	267	90,000
Paul Goydos	1992 Yuma Open (Desert Springs GC)	201 #	25,000
Jimmy Green	1996 Buffalo Open (Brierwood CC)	276+	36,000
-	2009 Melwood Prince George's County Open (CC at Woodmore)	269	121,500
Mathias Gronberg			36,000
Scott Gump (3)	1994 Monterrey Open (Club Campestre)	269	
1.1.0.11.2.70	1994 Greater Greenville Classic (Verdae Greens GC)	272	31,500
Luke Guthrie (2)	2012 Albertsons Boise Open (Hillcrest CC)	262	130,500
0 110 1 1 11(0)	2012 WNB Golf Classic (Mdland CC)	271	99,000
Scott Gutschewski (2)	2003 Monterrey Peninsula Classic (Bayonet & Black Horse GC-Bayonet Course)	276	81,000
	2008 The Rex Hospital Open (TPC Wakefield Flantation)	270	90,000
Н			
Hunter Haas (4)	2004 Knoxville Open (Fox Den CC)	275+	85,500
Turkor Luco (+)	2006 Knoxville Open (Fox Den CC)	269	85,500
	2010 Price Outter Charity Championship (Highland Springs CC)	262	112,500
	2010 Albertsons Boise Open (Hillcrest OC)	263	130,500
lorry Hose (2)		203 272	
Jerry Haas (3)	1994 Ozarks Open (Highland Springs CC)		36,000
	1994 Tri-Oties Open (Weadow Springs CC)	203#	31,500
L Ibb.	1994 Sonoma County Open (Windsor GC)	277	31,500
James Hahn	2012 The Rex Hospital Open (TPC Wakefield Rantation)	271 +	99,000
Paul Haley II	2012 Chile Classic (Prince of Wales CC)	266	108,000
Gary Hallberg	2002 Northeast Pennsylvania Classic (Glenmaura National GC)	275	81,000
Donnie Hammond	2000 Lakeland Classic (Grasslands G&CC)	272	72,000
Jeff Hart	2000 Steamtown Classic (Glenmaura National GC)	275	81,000
Steve Haskins (2)	1991 New England Classic (Woodlands Club)	207#	20,000

	2001 Ozarke Opon (Hahland Springe CO)**	131 *	81,000
ID l burge	2001 Ozarks Open (Highland Springs CC)**  1006 Marri Vellau Open (Highland Springs CC)		
J.P. Hayes	1996 Marri Valley Open (Heatherwoode CC)	265	36,000
David Hearn	2004 Alberta Classic (Redwood Meadows G&CC)	273	81,000
Bob Heintz (2)	1999 Shreveport Open (Southern Trace CC)	283	40,500
D           (0)	1999 Tour Championship (RTJ Golf Trail-Highland Caks)	283 +	72,000
Russell Henley (3)	2011 Stadion Classic at UGA (University of Georgia GC)	272	Amateur
	2012 Chiquita Classic (The Club at Longview)	266 +	99,000
	2012 Winn Dixie Jacksonville Open (TPC Sawgrass-Dye's Valley Course)	270 +	108,000
Brian Henninger (3)	1992 South Texas Open (NorthShore GC)	208 #+	25,000
	1992 Macon Open (River North CC)	205#	25,000
	1992 Knoxville Open (Willow Creek GC)	200#	30,000
J.J. Henry	2000 Knoxville Open (Fox Den CC)	273	72,000
Mark Hensby (3)	1998 Fort Smith Classic (Hardscrabble CC)	260	40,500
	2000 Carolina Classic (Raleigh CC)	266 +	72,000
	2003 Henrico County Open (The Dominion Club)	268 +	81,000
Jim Herman	2010 Moonah Classic (Moonah Links)	277	126,000
Justin Hicks (2)	2008 Ford Wayne Gretzky Classic (Georgian Bay Club)	269	144,017
	2010 BMW Charity Pro-Am (Thornblade Club, Bright's Creek GC, The Carolina CC)	266	108,000
Ryan Hietala (2)	2005 Chitimacha Louisiana Open (Le Triomphe CC)	270	90,000
	2008 Cox Classic (Champions Run GC)	265 +	126,000
Jason Hill	2001 Steantown Classic (Glenmaura National GC)	272	76,500
Lon Hinkle	1991 Quicksilver Open (Quicksilver GC)	210#	40,000
Glen Hnatiuk (4)	1992 Mssissippi Gulf Coast Classic (Windance G&CC)	207#	25,000
	1995 Utah Classic (Riverside CC)	203 #+	36,000
	1996 Carolina Classic (Prestonwood CC)	205 *+	36,000
	1999 Tri-Oties Open (Meadow Springs CC)	278 +	40,500
Charley Hoffman	2004 Permian Basin Charity Golf Classic (Mdland CC)	282	81,000
Mike Holland	1991 Connecticut Open (Yale GC)	199#	20,000
Eric Hoos	1991 Wichita Charity Classic (Reflection Ridge GC)	199#	25,000
P.H. Horgan III (3)	1991 Yuma Open (Desert Hills GC)	196#	20,000
	1991 Macon Open (River North CC)	201 #+	25,000
	1996 Alabama Classic (Cherokee Ridge CC)	202 *	36,000
Ryan How ison (3)	1997 Lakeland Classic (Grasslands G&CC)	269	36,000
	1999 Lakeland Classic (Grasslands G&CC)	275	40,500
	1999 Ozarks Open (Highland Springs CC)	270 +	45,000
Bradley Hughes	2004 Preferred Health Systems Wichita Open (Crestview CC)	274 +	85,500
Ed Humenik (2)	1990 Macon Open (River North CC)	205#	20,000
(	1990 Santa Rosa Open (Windsor GC)	204#	20,000
1			
Ryuji Imada (2)	2000 Virginia Beach Open (TPC Virginia Beach)	275	72,000
	2004 BMW Charity Pro-Amat The Cliffs (The Cliffs G&CC)	270 +	108,000
Tripp Isenhour (4)	2000 Mssissippi Gulf Coast Open (The Oaks GC)	279	72,000
	2003 BMW Charity Pro-Amat The Cliffs (The Cliffs G&CC-Valley, Keowee Vineyards)	269	103,500
	2006 Movistar Panama Championship (Panama GC)	269	99,000
	2006 Livermore Valley Wine Country Championship (The Course at Wente Vineyards)	279	108,000
J			
David Jackson	1992 Cleveland Open (Quail Hollow GC)	199#	50,000
Andrew Johnson	2005 Cleveland Open (StoneWater GC)	270	81,000
Eric Johnson (2)	1996 Knoxville Open (Three Ridges GC)	272	36,000
	1998 South Forida Classic (Palm-Aire CC)	267	40,500
Kevin Johnson (6)	1997 Puget Sound Open (Indian Summer GC)	198 [52 holes] +	36,000
	1999 South Carolina Classic (The CC of South Carolina)	279	40,500
	2000 Permian Basin Open (The Club at Mssion Dorado)	268	72,000
	2006 Preferred Health Systems Wichita Open (Crestview CC)	266	90,000
	2009 The Rex HospitalOpen (TPC Wakefield Plantation)	266+	94,500
	2009 Knoxville Open (Fox Den CC)	268+	94,500
Richard Johnson (4)	1999 Florida Classic (Gainesville CC)	270	40,500
	000		

2007 Martis Orantzolar Contry Classes (Cityro Lean CC)		2000 Mantaray Project la Classia (Payanat CC)	285	91 000
2017 Webs com   Sacro Designating a Borron Over (CQ)		2000 Monterey Peninsula Classic (Bayonet GC)		81,000
Zach Jimson (Q)         203 Brivinous (Wilson Crisis CD)         227         85,50           Grontan Jones         204 Brivinous (Wilson Crisis CD)         267         81,00           Grontan Jones         204 Brissle Earth (Care (The Gron Clad)         273         72,000           200 Orwester Clans (Septime Towa CQ)         263         72,000           200 Orwester Clans (Septime Towa CQ)         263         72,000           244 Listin         1987 Earthur Open (The Earthur CLat)         277         35,000           350 Seve Jugarisma         1983 The Claim Open (The Earthur CLat)         278         85,500           K         200 White Common Complex (Septime CCC)         272         85,500           Bible Florary (Septime Common Complex (Septime CCC)         272         85,500           Bible Florary (Septime Common Complex (Septime CCC)         274         30,000           Bible Florary (Septime Common Complex (Septime CCC)         274         30,000           Bible Florary (Septime Common Complex (Septime CCC)         274         30,000           2007 District (Septime Common Complex (Septime CCC)         274         30,000           2007 District (Septime Common Complex (Septime CCC)         276         30,000           2007 District (Septime Common Complex (Septime CCC)         276         30,000				
2005 Ebermane Leife Classes (Wilson Classes)  2007 Leife Ber Den (The Glein Orle)  2007 Cereminary Com (Southern Trace Cl)  2000 Gereminary Com (Southern Trace Cl)  2000 Gereminary Com (Southern Trace Cl)  2000 Gereminary Com (Southern Trace Cl)  2007 Leif Julian  1990 Thirdine Quan (The Cereminary Cl)  2007 Leife Julian  1990 Thirdine Quan (The Cereminary Cl)  2007 Leife Julian  1990 Thirdine Quan (The Cereminary Cl)  2007 Leife Julian  2007 Webson's During Cl)  2007 Leife Classes (Chemica State)  2008 Webson's During Chemica Champion (Harbon Ch)  2008 Webson's During Chemica Champion (Harbon Ch)  2008 Webson's During Chemica Champion (Harbon Ch)  2009 Leife State (Harbon Ch)  2009 Leif	7h labores (0)	· · · · · · · · · · · · · · · · · · ·		
Procession Development	Zach Johnson (2)	,		
Serie Johnes (2)	December 1	,		
2000 Grownstorn Qenn (Setgridd CQ)		, ,		
Just   Julie   1897 Demision Quen (The Demision Cube)   277   36,000   207 # 27,000   207 # 27,000   207 # 27,000   207 # 27,000   207 # 27,000   207 # 27,000   207 # 27,000   207 # 27,000   207 # 27,000   207 # 27,000   207 # 27,000   207 # 27,000   207 # 27,000   207 # 27,000   207 # 27,000   207 # 27,000   207 # 27,000   207 # 28	Kent Jones (2)	, , , , , , , , , , , , , , , , , , , ,		
Serve Jurgansen   1987 Ti-Clies Open (Needow Springs CC)   277 # 27,000	1.66 1.11			
K         Cotsj Karveto (2)         2006 Usbrit Enrogy/Schildren Championship of The Houstonin (The Houstonin G&CC)         272         85,800           Brenn Karm         1992 Melecom Tion of Dempionship of The Houstonin (The Houstonin G&CC)         275         195,000           Brenn Karm         1992 Melecom Tion of Dempionship of The Houstonin (The Houstonin G&CC)         274         35,000           Jamy Yelly (2)         1995 Alabama Gassic (Charleson Réga CC)         274         36,000           1996 Cardina Classic (Protection CCC)         276         35,000           1997 Cardina Classic (Protection CCC)         288 + 00,000         2007 Charleson Education Completion (Protection CCC)         288 + 00,000           2007 Charleson Education Completion (Protection CCC)         288 + 00,000         2010 Charleson Completion Rev)         282 + 00,000           July Richard (A)         2011 Cox Classic (Charleson Rev)         282 + 00,000         200,000           July Richard (A)         2011 Cox Classic (Charleson Rev)         282 + 00,000         200,000           July Richard (A)         2011 Cox Classic (Charleson Rev)         282 + 00,000         200,000           July Richard (A)         2011 Cox Classic (Charleson Rev)         284 + 00,000         200,000           July Richard (A)         2011 Cox Classic (Charleson Rev)         277 + 10,000         200,000		, ,		
One (Incidential)         2006 (Incidential)         272         85.00           2008 (National)         2008 (National)         275         135,000           Briss (Name)         1902 (Parama Cly Basch Classic (Portrior OC)         276         35,000           Jerry (Myl) (2)         1995 Alubarra Gissic (Overdoon Rigor CC)         274         36,000           Sign (Fernical) (4)         1994 Fraid Gissic (Portrior Octo)         276         36,000           Sign (Fernical) (4)         1994 Fraid Gissic (Portrior Octo)         286 +         90,000           2007 Orbitmecha Louisiana Open (Lei Triorphie CC)         286 +         90,000           JLI (Risen (2))         2011 Unit Chapischic (Morebox Ortrea CC)         276         195,000           JLI (Risen (2))         2011 Unit Chapischic (Grideria Frest CC)         276         195,000           JLI (Risen (2))         2011 Unit Chapischic (Grideria Frest CC)         276         195,000           Oris (Risk (2))         2010 Procente Invision (Prest Coc)         286         9,000           Oris (Risk (2))         2010 Procente Invision (Prest Coc)         286         9,000           Kein (Risk (2))         2010 Procente Invision (Prest Coc)         288         9,000           Kein (Risk (2))         2013 Procente Invision (Prest Coc)         288	Steve Jurgensen	1993 Tri-Cities Open (Weadow Springs CC)	207#	27,000
One (Incidential)         2006 (Incidential)         272         85.00           2008 (National)         2008 (National)         275         135,000           Briss (Name)         1902 (Parama Cly Basch Classic (Portrior OC)         276         35,000           Jerry (Myl) (2)         1995 Alubarra Gissic (Overdoon Rigor CC)         274         36,000           Sign (Fernical) (4)         1994 Fraid Gissic (Portrior Octo)         276         36,000           Sign (Fernical) (4)         1994 Fraid Gissic (Portrior Octo)         286 +         90,000           2007 Orbitmecha Louisiana Open (Lei Triorphie CC)         286 +         90,000           JLI (Risen (2))         2011 Unit Chapischic (Morebox Ortrea CC)         276         195,000           JLI (Risen (2))         2011 Unit Chapischic (Grideria Frest CC)         276         195,000           JLI (Risen (2))         2011 Unit Chapischic (Grideria Frest CC)         276         195,000           Oris (Risk (2))         2010 Procente Invision (Prest Coc)         286         9,000           Oris (Risk (2))         2010 Procente Invision (Prest Coc)         286         9,000           Kein (Risk (2))         2010 Procente Invision (Prest Coc)         288         9,000           Kein (Risk (2))         2013 Procente Invision (Prest Coc)         288	K			
Brian Karm         1992 Panem City Boach Classic (Pictrice CQ)         210 #         25,000           Jerry Kelly (2)         1995 Alabarra Cassic (Circerice Reg. CC)         274 + 36,000           Silo Kandali (4)         1994 Inland Enjard Quen (Bertann Valley Parch CQ)         197 - 36,000           Silo Kandali (4)         1994 Croin Classic (Prestorwood CQ)         276 - 36,000           2007 Orlinancha Louissian Open (the Trioriphe CQ)         289 # 90,000           2017 Partice Rubisian Open (the Trioriphe CQ)         289 # 90,000           2017 Cor Classic (Comprises Run)         282 - 98,000           J.J. Kilbern (2)         2011 Cor Classic (Comprises Run)         282 - 103,500           J.Hn Kimbal         2007 South Georgia Classic (Vinderical Forest GQ)         278 - 108,000           J.Hn Kimbal         2007 South Georgia Classic (Vinderical Forest GQ)         278 - 108,000           Kevin Kimbal         2010 Fram Strib Classic (Total Condet)         284 - 94,500           J.Hn Kimbal         2010 Man Classic (Southpointe GQ)         271 - 108,000           J.Mir Klauk (2)         2010 Man Classic (Southpointe GQ)         271 - 108,000           J.Mir Klauk (2)         2010 Man Classic (Southpointe GQ)         272 - 108,000           J.Mir Klauk (2)         2010 Markora Habit Systems Wichila Con         288 - 99,000           Ball Klauk (2) </td <td>Oraig Kanada (2)</td> <td>2006 Utah EnergySolutions Championship (Willow Creek CC)</td> <td>272</td> <td>85,500</td>	Oraig Kanada (2)	2006 Utah EnergySolutions Championship (Willow Creek CC)	272	85,500
Jerry Kally (2)         1956 Astbarra Classic (Charolee Ridge CC)         273 + 36,000           Skip Kendel (4)         1956 Buffal Cyren (Brenwood CC)         274 3,000           1954 Corsion State (French (Brenwood CC)         276 3,000           1954 Corsion States (Prenchmood CC)         276 3,000           2007 Olfmords Lucisiane Open (Le Thirone) CC)         288 + 90,000           2017 Partirs Rubiaso Colortia Complorating (Bogola CC)         274 108,000           2011 Can Classic (Charolea Classic)         282 9,000           2011 Can Classic (Charolea Classic)         282 103,000           2011 Can Classic (Charolea Classic)         283 108,000           2011 Christian (Prenched Classic)         293 108,000           2011 Kristian (2)         2016 Fort Smith Classic (Hardentable CC)         294 9,000           2016 Kristia (2)         2016 Fort Smith Classic (Sculprate CC)         294 9,000           Klown Kaner         2010 Mylan Classic (Sculprate CC)         291 (Bogoo)           Klown Kaner         2010 Mylan Classic (Sculprate CC)         291 (Bogoo)           Klown Kaner         2010 Mylan Classic (Sculprate CC)         291 (Bogoo)           Klown Kaner         2010 Mylan Classic (Sculprate CC)         291 (Bogoo)           Klown Kaner         2010 Mylan Classic (Sculprate Corn (Corn		2006 Web.com Tour Championship at The Houstonian (The Houstonian G&CC)	275	135,000
1996 Buffalo Cyen (Brienwood CC)	Brian Kamm	1992 Panama City Beach Classic (Hombre GC)	210#	25,000
Sep Kendell (4)	Jerry Kelly (2)	1995 Alabama Classic (Cherokee Ridge CC)	273 +	36,000
1994 Caroline Classic (Prestorm cod CC)		1995 Buffalo Open (Brierwood CC)	274	36,000
1994 Carolina Classic (Prestorwood CQ   276   36,000   2007 Orthinorate Louisiana Open (Le Triomphe CQ)   286   90,000   2014   108,000   2012 Author Fluidisso Control Charginorate (Boglad CQ)   274   108,000   2014 Losh Charginorate (Pollow Cases CQ)   282   99,000   2014 Losh Charginorate (Pollow Cases CQ)   282   99,000   2014 Cox Classic (Charginora Run)   282   133,500   2005 Doth Goorgia Classic (Prindical Cases) (Finderfoul Freet CQ)   276   108,000   276   108,000   276	Skip Kendall (4)	1994 Inland Empire Open (Moreno Valley Ranch GC)	197 *	36,000
2012 Pacific Pubisides Criomaia Championship (Rigorata CC)	,	1994 Carolina Classic (Prestonwood CC)	276	36,000
2012 Pacific Rubises Criomise Comprisonship (Rogate CC)		2007 Chitimacha Louisiana Open (Le Triomphe CC)	268 +	
July Killeen (2)   2011 Uah Chempionship (Willow Creek CQ)   262   99,000		· · · · · · · · · · · · · · · · · · ·	274	
2011 Cxx Casesic (Chempions Run)	J.J. Killeen (2)		262	99,000
On is Kink (2)         2010 Fort Smith Classic (Handscrabble CC)         264         94,500           2010 Krownile Nave Seminet Open (Fox Dan CC)         288         90,000           Kevin Kisner         2010 Mylan Classic (Southpointe CC)         271         108,000           Jeff Klauk (2)         2003 Preferred Health Systems Wichta Open         265         65,500           2004 Maywood Prince George's Country Open (CCal Woodmore)         276         117,000           Colt Knost (2)         2008 Price Culter Openity Chemiprosity (Hylhand Springs CC)         288         99,000           Russell Knox         2011 Oriquita Classic (Handscrabble CC)         283         99,000           Ben Kohles (2)         2012 Nationwide Oritherts Hospital Invitational (Chrio State U.CC)         272 ±         144,000           2012 Cox Classic (Champiors Run)         260         117,000         286         130,500           Jason Kalvrak (2)         2011 Albertsons Boise Open (Hillcrest CC)         266         130,500           Jason Kalvrak (2)         2011 Albertsons Boise Open (Hillcrest CC)         266         130,000           Greg Kraft         2005 Northeast EnneyWard Classic (Germaura National CC)         267         81,000           Greg Kraft         2005 Northeast EnneyWard Classic (Germaura National CC)         277 +         76,500		2011 Cox Classic (Champions Run)	262	130,500
2010 Knorville Naws Sentinel Open (Fox Den CC)	John Kimbell	2007 South Georgia Classic (Kinderlou Forest GC)	278	108,000
2010 Knorville Naws Sentinel Open (Fox Den CC)	Chris Kirk (2)	2010 Fort Smith Classic (Hardscrabble CC)	264	94,500
Left Mauk (2)         2003 Preferred Health Systems Wichita Open         265         85,500           2008 Malw cod Phrice George's County Open (CCst Woodmore)         276         117,000           Coll Knost (2)         2008 Prior Smith Cassic (Herdscrabble CC)         268         99,000           Russell Knox         2011 Chiquita Classic (TPC River's Bend)         263         99,000           Ben Kohles (2)         212 Nationwide Orlidren's Hospital Invitational (Chio State U.GC)         272 +         144,000           Ben Kohles (2)         2011 Abbritsons Boise Open (Hicrost CC)         266         130,500           Jason Kokrak (2)         2011 Abbritsons Boise Open (Hicrost CC)         266         130,500           Jason Kokrak (2)         2011 Mocosulese Championship (Mocosulese G&CC)         284         108,000           Greg Kraft         2005 Northeast Parnsylvaria Classic (Genmarus National CC)         277         81,000           Griff Kresge (3)         2002 Virginia Beach (Open (TPC Virginia Beach)         277 +         76,500           2002 Harshey Open (Hershey CC)         276 +         76,500           2004 Harshey Open (The Durinion Club)         279 +         81,000           Valuation Linear College Colle		. ,	268	
2008 Metwood Prince George's County Open (CC at Woodmore)   276   117,000	Kevin Kisner	2010 Mylan Classic (Southpointe GC)	271	108,000
Colt Knost (2)         2008 Fort Smith Classic (Hardscrabble CO)         268         99,000           Russel Knox         2011 Orbiquila Classic (TPC River's Bend)         262         108,000           Ben Kohles (2)         2012 Nationwide Orliderin's Haspital Invitational (Chio State U. GC)         272 +         144,000           2012 Cox Classic (Orampions Run)         260         117,000           Jason Kókrak (2)         2011 Albertsons Boise Open (Hillcrest CC)         266         130,500           Jason Kókrak (2)         2011 Miccosulvee Championship (Miccosulvee G&CC)         267         81,000           Greg Kraft         2005 Northeast Pennsylvaria Classic (Genmaura National GC)         267         81,000           Griff Kresge (3)         2002 Virginia Beach Open (TPC Virginia Beach)         277 +         76,500           2006 Oregon Classic (Shadow Hils CC)         276 +         76,500           Mult Kuchar         2006 Pheric Outlet Charity Open (The Dominion Club)         279 +         81,000           L         Dug LaBelle II (2)         2006 Phere Outlet Charity Championship (Highland Springs CC)         261         100,080           Martin Laird         2007 Albress Regional Foundation Classic (Jennings Mill CC)         272         90,000           Derek Lamely         2009 Nationwide Children's Haspital Invitational (Chio State University GC-Scar	Jeff Klauk (2)	2003 Preferred Health Systems Wichita Open	265	85,500
Colt Knost (2)         2008 Fort Smith Classic (Hardscrabble CC)         268         99,000           Russell Knox         2011 Chiquita Classic (The Cher's Bend)         262         108,000           Ben Kohles (2)         2012 Dickilom Gassic (The Rher's Bend)         263         99,000           Ben Kohles (2)         2012 Cox Classic (Champions Run)         260         117,000           Jason Kökrak (2)         2011 Albertsons Boise Open (Hilbrest CC)         266         130,500           Corego Kraft         2005 Northeast Pennsylvania Classic (Glenmaru Rustonal CC)         267         81,000           Greg Kraft         2005 Northeast Pennsylvania Classic (Glenmaru Rustonal CC)         267         81,000           Giff Kresge (3)         2002 Virginia Beach Open (The Uriginia Beach)         277+         76,500           2006 Oregon Classic (Shadow Hils CC)         276+         76,500           Multi Kuchar         2006 Pice Cutter Charity Championship (Highland Springs CC)         261         10,008           L         2012 Luch Championship (Willow Creek CC)         269         99,000           Martin Laird         2007 Albres Regional Foundation Classic (Jennings Mill CC)         272         90,000           Derek Lamely         2009 Nationwide Children's Haspital Invitational (Chio State University GC-Scarlet)         273+         139,500	. ,	2008 Melwood Prince George's County Open (OC at Woodmore)	276	117,000
Russell Knox 2011 Chiquita Classic (TPC River's Bend) 263 99,000  Ben Kohles (2) 2012 Nationwide Children's Hospital Invitational (Chio State U. GC) 272 + 144,000  2012 Cox Classic (Champions Run) 260 117,000  Jason Kokrak (2) 2011 Albertsons Boise Open (Hillrest CC) 266 130,500  2011 Microsukee Championship (Microsukee GSCC) 264 108,000  Greg Kraft 2005 Northeast Parnsylvania Classic (Genmaura National GC) 267 81,000  Cliff Kresge (3) 2002 Viriginia Beach Open (TPC Virginia Beach) 277 + 76,500  2002 Herishey Open (Harshey GC) 276 + 76,500  2002 Herishey Open (Harshey GC) 277 + 81,000  Matt Kuchar 2006 Hennico Countly Open (The Dominion Club) 279 + 81,000  L  Doug LaBelle II (2) 2006 Price Cutter Charity Championship (Highland Springs CC) 261 100,080  2012 Ush Championship (Millow Creek CC) 269 99,000  Martin Laird 2007 Althens Regional Foundation Classic (Jennings MII CC) 272 90,000  Derek Lamely 2009 Nationwide Children's Hospital Invitational (Chio State University GC-Scarlet) 273 195,000  Per Randin Langham (3) 1995 Permian Basin Cpen (The Club at Mission Dorado) 202 # 27,000  2007 Ush Breng-Solutions Championship (Willow Creek CC) 264 90,000  Derny Lee 2011 WNB Gdf Classic Championship (Willow Creek CC) 270 94,500  Earny Lee 2011 WNB Gdf Classic (Penfilection Ridge GC) 202 # 20,000  1991 Massissippi Culf Coast Classic (Windance GSCC) 202 # 20,000  1991 Massissippi Culf Coast Classic (Windance GSCC) 202 # 25,000  1991 Sanita Rosa Open (Windsor GC) 207 # 25,000  Marc Leishman 2008 WNB Gdf Classic (Windance GSCC) 207 # 25,000  Marc Leishman 2008 WNB Gdf Classic (Midand CC) 207 # 25,000  Marc Leishman 2008 WNB Gdf Classic (Midand CC) 207 # 25,000  Marc Leishman 2008 WNB Gdf Classic (Midand CC) 207 # 25,000  Marc Leishman 2008 WNB Gdf Classic (Midand CC) 207 # 25,000  Marc Leishman 2008 WNB Gdf Classic (Midand CC) 207 # 25,000	Colt Knost (2)	2008 Fort Smith Classic (Hardscrabble CC)	268	99,000
Ben Kohles (2)         2012 Nationwide Children's Hospital Invitational (Chio State U. GC)         272 + 144,000           2012 Cox Classic (Champions Run)         260         117,000           Jason Kokrak (2)         2011 Albertsons Boise Open (Hillcrest CC)         266         130,500           Cerg Kraft         2015 Michaesit Ehrinsylvania Classic (Glermarura National GC)         267         81,000           Cliff Kresge (3)         2002 Virginia Beach Open (TPC Virginia Beach)         277 + 76,500         76,500           2004 Hershey Open (Hershey GC)         276 + 76,500         271 + 81,000           Matt Kuchar         2006 Progran Classic (Shadow Hills CC)         271 + 81,000           Matt Kuchar         2006 Hinnico Countly Open (The Diminion Oub)         279 + 81,000           L         2002 LaBelle II (2)         2006 Rice Outler Charity Championship (Highland Springs CC)         261         100,080           Logul LaBelle II (2)         2006 Rice Outler Charity Championship (Millow Creek CC)         289         99,000           Martin Laird         2007 Althens Regional Foundation Classic (Hernings MIII CC)         272         90,000           Derek Lamely         2009 Nationwide Children's Hospital Invitational (Chio State University GC-Scarlet)         273 + 139,500         139,500           Franklin Langham (3)         1993 Rermán Basin Open (The Cub at Mission Dorado) <td>. ,</td> <td>2008 Price Outter Charity Championship (Highland Springs CC)</td> <td>262</td> <td>108,000</td>	. ,	2008 Price Outter Charity Championship (Highland Springs CC)	262	108,000
2012 Cax Classic (Champions Run)   260   117,000	Russell Knox	2011 Chiquita Classic (TPC River's Bend)	263	99,000
Jason Kokrak (2)   2011 Albertsons Boise Open (Hilcrest CC)   266   130,500	Ben Kohles (2)	2012 Nationwide Children's Hospital Invitational (Ohio State U. GC)	272 +	144,000
2011 Mccosukee Championship (Mccosukee G&CC)		2012 Cox Classic (Champions Run)	260	117,000
Greg Kraft       2005 Northeast Pennsylvania Classic (Glenmaura National CC)       267       81,000         Cliff Kresge (3)       2002 Virginia Beach Open (TPC Virginia Beach)       277 +       76,500         2002 Hershey Open (Hershey GC)       276 +       76,500         2006 Oregon Classic (Shadow Hills CC)       271+       81,000         Mett Kuchar       2006 Henrico County Open (The Dominion Club)       279+       81,000         L       Doug LaBelle II (2)       2006 Price Cutter Charity Championship (Highland Springs CC)       261       100,080         2012 Uah Championship (Willow Creek CC)       269       99,000         Martin Laird       2007 Athens Regional Foundation Classic (Jennings MII CC)       272       90,000         Derek Lamely       2009 Nationwide Children's Hospital Invitational (Chio State University GC-Scarlet)       273+       139,500         Franklin Langham (3)       1993 Permian Basin Open (The Club at Mission Dorado)       202 #+       27,000         2004 Rheem Classic (Herdscrabble CC)       265       85,500         2007 Uah Energy Solutions Championship (Willow Creek CC)       264       90,000         Danny Lee       2011 WNB Golf Classic       276+       76,500         Ian Leggatt       2000 Dayton Open (The GC at Yankee Trace)       276+       76,500	Jason Kokrak (2)	2011 Albertsons Boise Open (Hillcrest CC)	266	130,500
Cliff Kresge (3)       2002 Virginia Beach Open (TFC Virginia Beach)       277 +       76,500         2002 Hershey Open (Hershey GC)       276 +       76,500         2006 Oregon Classic (Shadow Hills CC)       271 +       81,000         Mett Kuchar       2006 Henrico County Open (The Dominion Club)       279 +       81,000         L         Doug LaBelle II (2)       2006 Price Outter Charity Championship (Highland Springs CC)       261       100,080         2012 Utah Championship (Willow Creek CC)       269       99,000         Mertin Laird       2007 Athens Regional Foundation Classic (Jennings MII CC)       272       90,000         Derek Lamely       2009 Nationwide Children's Hospital Invitational (Ohio State University GC-Scarlet)       273 +       139,500         Franklin Langham (3)       1993 Reminal Basin Open (The Club at Mission Dorado)       202 # +       27,000         2004 Rheem Classic (Hardscrabble CC)       265       85,500         2007 Utah Energy-Solutions Championship (Willow Creek CC)       264       90,000         Danny Lee       2011 WMB Golf Classic (Trace)       270 +       94,500         Ian Leggatt       2000 Dayton Open (The GC at Yankee Trace)       202 #       20,000         TomLehman (4)       1991 Mssissippi Gulf Coast Classic (Windance		2011 Mccosukee Championship (Mccosukee G&CC)	264	108,000
2002 Hershey Open (Hershey GC)	Greg Kraft	2005 Northeast Pennsylvania Classic (Glenmaura National GC)	267	81,000
2006 Oregon Classic (Shadow Hills CC)   271+   81,000	Cliff Kresge (3)	2002 Virginia Beach Open (TPC Virginia Beach)	277 +	76,500
L         2006 Henrico County Open (The Dominion Club)         279+         81,000           L         Doug LaBelle II (2)         2006 Price Outter Charity Championship (Highland Springs CC)         261         100,080           2012 Utah Championship (Willow Creek CC)         269         99,000           Martin Laird         2007 Athens Regional Foundation Classic (Jennings Mill CC)         272         90,000           Derek Lamely         2009 Nationwide Children's Hospital Invitational (Chio State University GC-Scarlet)         273+         139,500           Franklin Langham (3)         1993 Permian Basin Open (The Club at Mission Dorado)         202 #+         27,000           2004 Rheem Classic (Hardscrabble CC)         265         85,500           2007 Utah Energy/Solutions Championship (Willow Greek CC)         264         90,000           Danny Lee         2011 WNB Golf Classic         270 +         94,500           Ian Leggatt         2000 Dayton Open (The GC at Yankee Trace)         276 +         76,500           Tom Lehman (4)         1990 Reflection Ridge Open (Reflection Ridge GC)         202 #         20,000           1991 Massissippi Gulf Coast Classic (Windance G&CC)         137 *+         25,000           1991 South Carolina Classic (CC of South Carolina)         202 #+         25,000           1991 Santa Rosa Open (Windsor GC) <td></td> <td>2002 Hershey Open (Hershey GC)</td> <td>276+</td> <td>76,500</td>		2002 Hershey Open (Hershey GC)	276+	76,500
L         L           Doug LaBelle II (2)         2006 Price Cutter Charity Championship (Hghland Springs CC)         261         100,080           2012 Utah Championship (Willow Creek CC)         269         99,000           Martin Laird         2007 Athens Regional Foundation Classic (Jennings MIII CC)         272         90,000           Derek Lamely         2009 Nationwide Children's Hospital Invitational (Ohio State University GC-Scarlet)         273+         139,500           Franklin Langham (3)         1993 Fermian Basin Open (The Club at Mission Dorado)         202 #+         27,000           2004 Rheem Classic (Hardscrabble CC)         265         85,500           2007 Utah EnergySolutions Championship (Willow Creek CC)         264         90,000           Danny Lee         2011 WNB Golf Classic         270 +         94,500           Ian Leggatt         2000 Dayton Open (The GC at Yankee Trace)         276 +         76,500           TomLehman (4)         1990 Reflection Ridge Open (Reflection Ridge GC)         202 #         20,000           1991 Mississippi Gulf Coast Classic (Windance G&CC)         137 *+         25,000           1991 South Carolina Classic (Cof South Carolina)         202 #+         25,000           1991 Santa Rosa Open (Windsor GC)         207 #         20,000           Merc Leishman         2		2006 Oregon Classic (Shadow Hills CC)	271+	81,000
Martin Laird       2007 Athens Regional Foundation Classic (Jennings MII CC)       272       90,000         Derek Lamely       2009 Nationwide Children's Hospital Invitational (Ohio State University GC-Scarlet)       273+       139,500         Franklin Langham (3)       1993 Permian Basin Open (The Club at Mssion Dorado)       202 #+       27,000         2004 Rheem Classic (Handscrabble CC)       265       85,500         2007 Utah Energy/Solutions Championship (Willow Creek CC)       264       90,000         Danny Lee       2011 WNB Golf Classic       270 +       94,500         Ian Leggatt       2000 Dayton Open (The GC at Yankee Trace)       276 +       76,500         TomLehman (4)       1990 Reflection Ridge Open (Reflection Ridge GC)       202 #       20,000         1991 Mssissippi Gulf Coast Classic (Windance G&CC)       137 *+       25,000         1991 Sunta Rosa Open (Windsor GC)       207 #       20,000         Marc Leishman       2008 WNB Golf Classic (Midland CC)       267       94,500	Matt Kuchar	2006 Henrico County Open (The Dominion Club)	279+	81,000
Martin Laird       2007 Athens Regional Foundation Classic (Jennings MII CC)       272       90,000         Derek Lamely       2009 Nationwide Children's Hospital Invitational (Ohio State University GC-Scarlet)       273+       139,500         Franklin Langham (3)       1993 Permian Basin Open (The Club at Mssion Dorado)       202 #+       27,000         2004 Rheem Classic (Handscrabble CC)       265       85,500         2007 Utah Energy/Solutions Championship (Willow Creek CC)       264       90,000         Danny Lee       2011 WNB Golf Classic       270 +       94,500         Ian Leggatt       2000 Dayton Open (The GC at Yankee Trace)       276 +       76,500         TomLehman (4)       1990 Reflection Ridge Open (Reflection Ridge GC)       202 #       20,000         1991 Mssissippi Gulf Coast Classic (Windance G&CC)       137 *+       25,000         1991 Sunta Rosa Open (Windsor GC)       207 #       20,000         Marc Leishman       2008 WNB Golf Classic (Midland CC)       267       94,500	_			
Martin Laird       2007 Athens Regional Foundation Classic (Jennings MII CC)       272       90,000         Derek Lamely       2009 Nationwide Children's Hospital Invitational (Ohio State University GC-Scarlet)       273+       139,500         Franklin Langham (3)       1993 Permian Basin Open (The Club at Mssion Dorado)       202 #+       27,000         2004 Rheem Classic (Handscrabble CC)       265       85,500         2007 Utah Energy/Solutions Championship (Willow Creek CC)       264       90,000         Danny Lee       2011 WNB Golf Classic       270 +       94,500         Ian Leggatt       2000 Dayton Open (The GC at Yankee Trace)       276 +       76,500         TomLehman (4)       1990 Reflection Ridge Open (Reflection Ridge GC)       202 #       20,000         1991 Mssissippi Gulf Coast Classic (Windance G&CC)       137 *+       25,000         1991 Sunta Rosa Open (Windsor GC)       207 #       20,000         Marc Leishman       2008 WNB Golf Classic (Midland CC)       267       94,500	L			
Martin Laird         2007 Athens Regional Foundation Classic (Jennings MII CC)         272         90,000           Derek Lamely         2009 Nationwide Children's Hospital Invitational (Ohio State University GC-Scarlet)         273+         139,500           Franklin Langham(3)         1993 Permian Basin Open (The Club at Mission Dorado)         202 #+         27,000           2004 Rheem Classic (Hardscrabble CC)         265         85,500           2007 Utah EnergySolutions Championship (Willow Creek CC)         264         90,000           Danny Lee         2011 WNB Golf Classic         270 +         94,500           Ian Leggatt         2000 Dayton Open (The GC at Yankee Trace)         276 +         76,500           Tom Lehman (4)         1990 Reflection Ridge Open (Reflection Ridge GC)         202 #         20,000           1991 Mssissippi Gulf Coast Classic (Windance G&CC)         137 *+         25,000           1991 South Carolina Classic (CC of South Carolina)         202 #+         25,000           Marc Leishman         2008 WNB Golf Classic (Midland CC)         207 #         20,000	Doug LaBelle II (2)	, , , , , , , , , , , , , , , , , , , ,		
Derek Lamely         2009 Nationwide Children's Hospital Invitational (Ohio State University GC-Scarlet)         273+         139,500           Franklin Langham (3)         1993 Permian Basin Open (The Club at Mssion Dorado)         2002 #+         27,000           2004 Rheem Classic (Hardscrabble CC)         265         85,500           2007 Utah Energy Solutions Championship (Willow Creek CC)         264         90,000           Danny Lee         2011 WNB Golf Classic         270 +         94,500           Ian Leggatt         2000 Dayton Open (The GC at Yankee Trace)         276 +         76,500           Tom Lehman (4)         1990 Reflection Ridge Open (Reflection Ridge GC)         202 #         20,000           1991 Mssissippi Gulf Coast Classic (Windance G&CC)         137 *+         25,000           1991 South Carolina Classic (CC of South Carolina)         202 #+         25,000           Marc Leishman         2008 WNB Golf Classic (Midland CC)         267         94,500		2012 Utah Championship (Willow Oreek CC)	269	99,000
Franklin Langham (3)       1993 Permian Basin Open (The Olub at Mssion Dorado)       202 #+       27,000         2004 Rheem Classic (Hardscrabble CC)       265       85,500         2007 Utah Energy/Solutions Championship (Willow Creek CC)       264       90,000         Danny Lee       2011 WNB Golf Classic       270 +       94,500         Ian Leggatt       2000 Dayton Open (The GC at Yankee Trace)       276 +       76,500         Tom Lehman (4)       1990 Reflection Ridge Open (Reflection Ridge GC)       202 #       20,000         1991 Mssissippi Gulf Coast Classic (Windance G&CC)       137 *+       25,000         1991 South Carolina Classic (CC of South Carolina)       202 #+       25,000         Marc Leishman       2008 WNB Golf Classic (Midland CC)       207 #       20,000	Martin Laird	, ,		
2004 Rheem Classic (Hardscrabble CC) 2007 Utah Energy/Solutions Championship (Willow Creek CC) 264 90,000  Danny Lee 2011 WNB Golf Classic 270 + 94,500  lan Leggatt 2000 Dayton Open (The GC at Yankee Trace) 276 + 76,500  Tom Lehman (4) 1990 Reflection Ridge Open (Reflection Ridge GC) 202 # 20,000  1991 Mssissippi Gulf Coast Classic (Windance G&CC) 137 *+ 25,000  1991 South Carolina Classic (CC of South Carolina) 202 #+ 25,000  1991 Santa Rosa Open (Windsor GC) 207 # 20,000  Marc Leishman 2008 WNB Golf Classic (Mdland CC) 267 94,500	Derek Lamely			
2007 Utah Energy Solutions Championship (Willow Creek CC)       264       90,000         Danny Lee       2011 WNB Golf Classic       270 +       94,500         Ian Leggatt       2000 Dayton Open (The GC at Yankee Trace)       276 +       76,500         Tom Lehman (4)       1990 Reflection Ridge Open (Reflection Ridge GC)       202 #       20,000         1991 Mssissippi Gulf Coast Classic (Windance G&CC)       137 *+       25,000         1991 South Carolina Classic (CC of South Carolina)       202 #+       25,000         Marc Leishman       2008 WNB Golf Classic (Midland CC)       207 #       20,000	Franklin Langham (3)			
Danny Lee       2011 WNB Golf Classic       270 +       94,500         Ian Leggatt       2000 Dayton Open (The GC at Yankee Trace)       276 +       76,500         Tom Lehman (4)       1990 Reflection Ridge Open (Reflection Ridge GC)       202 #       20,000         1991 Mssissippi Gulf Coast Classic (Windance G&CC)       137 *+       25,000         1991 South Carolina Classic (CC of South Carolina)       202 #+       25,000         1991 Santa Rosa Open (Windsor GC)       207 #       20,000         Marc Leishman       2008 WNB Golf Classic (Mdland CC)       267       94,500		2004 Rheem Classic (Hardscrabble CC)		
Ian Leggatt       2000 Dayton Open (The GC at Yankee Trace)       276 +       76,500         Tom Lehman (4)       1990 Reflection Ridge Open (Reflection Ridge GC)       202 #       20,000         1991 Mssissippi Gulf Coast Classic (Windance G&CC)       137 *+       25,000         1991 South Carolina Classic (CC of South Carolina)       202 #+       25,000         1991 Santa Rosa Open (Windsor GC)       207 #       20,000         Marc Leishman       2008 WNB Golf Classic (Mdland CC)       267       94,500				
Tom Lehman (4)       1990 Reflection Ridge Open (Reflection Ridge GC)       202 #       20,000         1991 Mssissippi Gulf Coast Classic (Windance G&CC)       137 *+       25,000         1991 South Carolina Classic (CC of South Carolina)       202 #+       25,000         1991 Santa Rosa Open (Windsor GC)       207 #       20,000         Marc Leishman       2008 WNB Golf Classic (Mdland CC)       267       94,500	Danny Lee			
1991 Mssissippi Gulf Coast Classic (Windance G&CC)       137 *+       25,000         1991 South Carolina Classic (CC of South Carolina)       202 #+       25,000         1991 Santa Rosa Open (Windsor GC)       207 #       20,000         Marc Leishman       2008 WNB Golf Classic (Mdland CC)       267       94,500	lan Leggatt			
1991 South Carolina Classic (CC of South Carolina)       202 #+       25,000         1991 Santa Rosa Open (Windsor GC)       207 #       20,000         Marc Leishman       2008 WNB Golf Classic (Midland CC)       267       94,500	Tom Lehman (4)	1990 Reflection Ridge Open (Reflection Ridge GC)		
1991 Santa Rosa Open (Windsor GC)       207 #       20,000         Marc Leishman       2008 WNB Golf Classic (Mdland CC)       267       94,500		1991 Mssissippi Gulf Coast Classic (Windance G&CC)	137 *+	
Marc Leishman 2008 WNB Golf Classic (Mdland CC) 267 94,500		1991 South Carolina Classic (CC of South Carolina)	202 #+	
		1991 Santa Rosa Open (Windsor GC)	207#	
Frank Lickliter II 1995 Boise Open (Hillcrest CC) 200# 45,000	Marc Leishman	2008 WNB Golf Classic (Mdland CC)		
	Frank Lickliter II	1995 Boise Open (Hillcrest CC)	200#	45,000

David Lingmerth	2012 Neediest Kids Championship (TPC Potomac at Avenel Farm)	272	108,000
Luke List	2012 South Georgia Classic (Kinderlou Forest GC)	272	112,500
Edward Loar	2012 Panama Claro Championship (Panama GC)	276	99,000
Michael Long (2)	2001 Boise Open (Hillcrest CC)	270	100,080
Worldon Long (2)	2003 Virginia Beach Open (TPC Virginia Beach)	277	81,000
TimLoustalot	1992 Lake City Classic (Lake City CC)	206#	25,000
Jamie Lovemark	2010 Mexico Open Bicentary (🗄 Bosque OC)	264 +	117,000
		213#+	30,000
Steve Lowery	1992 Tulsa Open (GC of Oklahoma)		
Bill Lunde	2008 Nationwide Children's Hospital Invitational (Ohio State University GC-Scarlet)	279	135,000
Jarrod Lyle (2)	2008 Mexico Open (Tres Marias GC)	267	112,500
	2008 Knoxville Open (Fox Den CC)	269+	90,000
M			
Jeff Maggert (2)	1990 Knoxville Open (Willow Creek GC)	202 #+	20,000
00 ( )	1990 Buffalo Open (Brierwood CC)	204#+	20,000
John Maginnes (3)	1995 San Jose Open (Almaden OC)	277	36,000
	1998 Dakota Dunes Open (Dakota Dunes CC)	274 +	58,500
	2001 Carolina Classic (TPC Wakefield Plantation)	269	81,000
Casey Martin	1998 Lakeland Classic (The Crasslands G&CC)	269	40,500
Doug Martin	1993 South Texas Open (NorthShore CC)	287 +	27,000
-	,	137 *+	20,000
Dick Mast (4)	1990 Mssissippi Gulf Coast Classic (Windance CC) 1990 Pensacola Open (Pensacola CC)	205#	20,000
	,		
	1990 Fort Wayne Open (Orchard Ridge GC)	197#	20,000
D. 1414(II) (0)	1999 New Mexico Classic (Santa Ana GC)	267	40,500
David Mathis (2)	2008 BMW Charity Pro-Am (Thornblade Club)	266	121,500
	2010 Winn-Dixie Jacksonville Open (TPC Saw grass-Dye's Valley)	272	108,000
Troy Matteson (2)	2005 Virginia Beach Open (TPC Virginia Beach)	275	81,000
	2005 Mark Christopher Charity Classic (Empire Lakes GC)	271	85,500
Blaine McCallister	2003 Northeast Pennsylvania Classic (Glenmaura National GC)	265	81,000
Gary McCord	1991 Gateway Open (Gateway GC)	205#	20,000
Jim McGovern (3)	1990 Lake City Classic (Lake City CC)	202#+	20,000
	1990 New Haven Open (Yale GC)	201#	20,000
	1990 Texarkana Open (Texarkana OC)	200#	20,000
Rob McKelvey	2000 Louisiana Open (Le Triomphe G&CC)	274	81,000
David McKenzie	2005 Gila River Golf Classic (Whirlwind GC-Cattail Course)	268	81,000
Spike McRoy (2)	2000 Dakota Dunes Open (Dakota Dunes CC)	270	90,000
	2000 Tour Championship (RTJ Golf Trail-Hghland Oaks)	272	99,000
John Merrick	2006 Peek'n Peak Classic (Peek'n Peak Resort-Upper Course)	277 +	100,800
Troy Merritt	2009 Mexico Open (H Bosque GC)	273+	117,000
Shaun Micheel	1999 Greensboro Open (Sedgefield CC)	269	40,500
Andy Miller	2002 State Farm Open (Empire Lakes GC)	272 +	81,000
Lindy Miller	1990 Amarillo Open (Amarillo CC)	200#	20,000
Jon Mlls (2)	2005 Canadian PGA Championship (Whistle Bear GC)	269	81,000
	2007 Albertsons Boise Open (Hillcrest CC)	263	121,500
Stiles Mtchell	1998 Permian Basin Open (Club at Mssion Dorado)	276+	40,500
Bryce Molder	2006 Mccosukee Championship (Mccosukee G&CC)	270	90,000
Patrick Moore (3)	2002 Richmond Open (The Dominion Club)	268	76,500
	2002 Lake Brie Charity Classic (Peek'n Peak Resort-Upper Course)	275	76,500
	2002 Tour Championship (Senator Course at Capitol HII)	206#	108,000
Tormy Moore	1993 Boise Open (Hillcrest CC)	199	36,000
David Morland IV (2)	2002 Hibernia Southern Open (Southern Trace CC)	197#	76,500
· · · · · · · · · · · · · · · · · · ·	2003 SAS Carolina Classic (TPC Wakefield Plantation)	268	90,000
Andy Morse	2000 Utah Classic (Willow Creek CC)	269	72,000
John Morse	1993 New England Classic (The Woodlands)	278	27,000
	. ,	197#	30,000
Perry Moss	1992 Texarkana Open (Texarkana OC)		
Garth Mulroy (2)	2009 South Georgia Classic (Kinderlou Forest GC)	275	112,500
Dill Murchings	2011 BMW Charity Pro-Am (Thornblade Club, Bright's Creek GC, The Carolina CC)	268 +	108,000
Bill Murchison	1995 Tallahassee Open (Golden Eagle CC)	276	36,000

	4004 44 0 4 5 4 00		
Sean Murphy (6)	1992 Louisiana Open (Le Triomphe CC)	200#	25,000
	1993 Central Georgia Open (River North CC)	205#	27,000
	1993 Greater Greenville Classic (Verdae Greens GC)	271	27,000
	1993 Utah Classic (Riverside CC)	204 #+	27,000
	1993 Sonoma County Open (Windsor GC)	274	27,000
	1995 Philadelphia Classic (Philmont CC)	267	36,000
N			
Kevin Na	2006 Mark Christopher Charity Classic (Empire Lakes GC)	268	90,000
Chris Nallen	2004 Gila River Golf Classic (Whirlwind GC)	260	85,500
James Nitties	2011 Mdwest Classic (Nicklaus GC at LionsGate)	258	99,000
_			
0			
Arron Oberholser (2)	2002 Samsung Canadian PGA Championship (DiamondBack GC)	268	81,000
	2002 Utah Classic (Willow Creek CC)	202#	76,500
Joe Ogilvie (4)	1998 Monterrey Open (Club Campestre)	274	45,000
	1998 Greensboro Open (Sedgefield CC)	266	40,500
	2003 Jacob's Creek Open Championship (Kooyonga GC)	279	115,006
	2003 The Reese's Cup Classic (Hershey GC)	274	81,000
James Oh	2003 Mark Christopher Charity Classic (Empire Lakes GC)	268 +	81,000
Peter O'Malley (2)	2002 Clearwater Classic (Clearwater CC)	271	94,590
	2005 ING New Zealand PGA Championship (Clearwater CC)	274 +	113,684
Brad Ott	2004 Price Outter Charity Championship (Highland Springs CC)	263	94,500
			- 1,555
P			
Anthony Painter	1998 Ozarks Open (Highland Springs CC)	267	40,500
Ryan Palmer	2003 Clearwater Classic (Clearwater Resort)	271	110,520
Brenden Pappas (2)	2006 The Rex Hospital Open (TPC Wakefield Flantation)	268	81,000
	2011 Pacific Rubiales Bogota Open (Bogota CC)**	133 (36 holes)	108,000
Deane Pappas (2)	2000 Greater Cleveland Open (Quail Hollow CC)	273	72,000
(_)			,
	2001 Monterrey Open (Club Campestre)	271	81 000
Δlan Pate	2001 Monterrey Open (Oub Campestre)	271 260 [68 holes]	81,000 31,500
Alan Pate	1993 Dakota Dunes Open (Dakota Dunes CC)	260 [68 holes]	31,500
Steve Pate	1993 Dakota Dunes Open (Dakota Dunes CC) 2010 Pacific Rubiales Bogota Open (Bogota CC)	260 [68 holes] 273	31,500 108,000
Steve Pate Chris Patton	1993 Dakota Dunes Open (Dakota Dunes CC) 2010 Pacific Rubiales Bogota Open (Bogota CC) 1993 New Mexico Charity Classic (Valle Grande GC)	260 [68 holes] 273 262	31,500 108,000 31,500
Steve Pate	1993 Dakota Dunes Open (Dakota Dunes CC) 2010 Pacific Rubiales Bogota Open (Bogota CC) 1993 New Mexico Charity Classic (Valle Grande GC) 1999 Utah Classic (Willow Creek CC)	260 [68 holes] 273 262 266	31,500 108,000 31,500 67,500
Steve Pate Chris Patton Carl Paulson (2)	1993 Dakota Dunes Open (Dakota Dunes CC) 2010 Pacific Rubiales Bogota Open (Bogota CC) 1993 New Mexico Charity Classic (Valle Grande GC) 1999 Utah Classic (Willow Creek CC) 1999 Boise Open (Hillcrest CC)	260 [68 holes] 273 262 266 266	31,500 108,000 31,500 67,500 58,500
Steve Pate Chris Patton Carl Paulson (2) Dennis Paulson	1993 Dakota Dunes Open (Dakota Dunes CC) 2010 Pacific Rubiales Bogota Open (Bogota CC) 1993 New Mexico Charity Classic (Valle Grande GC) 1999 Utah Classic (Willow Creek CC) 1999 Boise Open (Hillcrest CC) 1998 Huntsville Open (Hampton Cove GC)	260 [68 holes] 273 262 266 266 279 +	31,500 108,000 31,500 67,500 58,500 40,500
Steve Pate Chris Patton Carl Paulson (2)	1993 Dakota Dunes Open (Dakota Dunes CC) 2010 Pacific Rubiales Bogota Open (Bogota CC) 1993 New Mexico Charity Classic (Valle Grande GC) 1999 Utah Classic (Willow Creek CC) 1999 Boise Open (Hillcrest CC)	260 [68 holes] 273 262 266 266	31,500 108,000 31,500 67,500 58,500
Steve Pate Chris Patton Carl Paulson (2) Dennis Paulson	1993 Dakota Dunes Open (Dakota Dunes CC) 2010 Pacific Rubiales Bogota Open (Bogota CC) 1993 New Mexico Charity Classic (Valle Grande GC) 1999 Utah Classic (Willow Creek CC) 1999 Boise Open (Hillcrest CC) 1998 Huntsville Open (Hampton Cove GC)	260 [68 holes] 273 262 266 266 279 +	31,500 108,000 31,500 67,500 58,500 40,500
Steve Pate Chris Patton Carl Paulson (2) Dennis Paulson	1993 Dakota Dunes Open (Dakota Dunes CC) 2010 Pacific Rubiales Bogota Open (Bogota CC) 1993 New Mexico Charity Classic (Valle Grande GC) 1999 Utah Classic (Willow Creek CC) 1999 Boise Open (Hillcrest CC) 1998 Huntsville Open (Hampton Cove GC) 1990 Yuma Open (Desert Hills GC)	260 [68 holes] 273 262 266 266 279 + 198 #	31,500 108,000 31,500 67,500 58,500 40,500 20,000
Steve Pate Chris Patton Carl Paulson (2) Dennis Paulson	1993 Dakota Dunes Open (Dakota Dunes CC) 2010 Pacific Rubiales Bogota Open (Bogota CC) 1993 New Mexico Charity Classic (Valle Grande GC) 1999 Utah Classic (Willow Creek CC) 1999 Boise Open (Hillcrest CC) 1998 Huntsville Open (Hampton Cove GC) 1990 Yuma Open (Desert Hills GC) 1992 Tri-Cities Open (Meadow Springs CC)	260 [68 holes] 273 262 266 266 279 + 198 # 210 #	31,500 108,000 31,500 67,500 58,500 40,500 20,000 25,000
Steve Pate Chris Patton Carl Paulson (2)  Dennis Paulson Rick Pearson (3)	1993 Dakota Dunes Open (Dakota Dunes CC) 2010 Pacific Rubiales Bogota Open (Bogota CC) 1993 New Mexico Charity Classic (Valle Grande GC) 1999 Utah Classic (Willow Creek CC) 1999 Boise Open (Hillcrest CC) 1998 Huntsville Open (Hampton Cove GC) 1990 Yuma Open (Desert Hills GC) 1992 Tri-Otties Open (Meadow Springs CC) 1994 Central Georgia Open (River North CC)	260 [68 holes] 273 262 266 266 279 + 198 # 210 # 273 +	31,500 108,000 31,500 67,500 58,500 40,500 20,000 25,000 31,500
Steve Pate Chris Patton Carl Paulson (2)  Dennis Paulson Rick Pearson (3)	1993 Dakota Dunes Open (Dakota Dunes CC) 2010 Pacific Rubiales Bogota Open (Bogota CC) 1993 New Mexico Charity Classic (Valle Grande GC) 1999 Utah Classic (Willow Creek CC) 1999 Boise Open (Hillcrest CC) 1998 Huntsville Open (Hampton Cove GC) 1990 Yuma Open (Desert Hills GC) 1992 Tri-Cities Open (Meadow Springs CC) 1994 Central Georgia Open (River North CC) 2000 Ozarks Open (Highland Springs CC)	260 [68 holes] 273 262 266 266 279 + 198 # 210 # 273 + 270 +	31,500 108,000 31,500 67,500 58,500 40,500 20,000 25,000 31,500 76,500
Steve Pate Chris Patton Carl Paulson (2)  Dennis Paulson Rick Pearson (3)  Pat Perez Chris Perry	1993 Dakota Dunes Open (Dakota Dunes CC) 2010 Pacific Rubiales Bogota Open (Bogota CC) 1993 New Mexico Charity Classic (Valle Grande GC) 1999 Utah Classic (Willow Creek CC) 1999 Boise Open (Hillcrest CC) 1998 Huntsville Open (Hampton Cove GC) 1990 Yuma Open (Desert Hills GC) 1992 Tri-Cities Open (Meadow Springs CC) 1994 Central Georgia Open (River North CC) 2000 Ozarks Open (Highland Springs CC) 1994 Utah Classic (Riverside CC)	260 [68 holes] 273 262 266 266 279 + 198 # 210 # 273 + 270 + 205 #	31,500 108,000 31,500 67,500 58,500 40,500 20,000 25,000 31,500 76,500 31,500
Steve Pate Chris Patton Carl Paulson (2)  Dennis Paulson Rick Pearson (3)  Pat Perez Chris Perry Scott Petersen	1993 Dakota Dunes Open (Dakota Dunes CC) 2010 Pacific Rubiales Bogota Open (Bogota CC) 1993 New Mexico Charity Classic (Valle Grande GC) 1999 Utah Classic (Willow Creek CC) 1999 Boise Open (Hillcrest CC) 1998 Huntsville Open (Hampton Cove GC) 1990 Yuma Open (Desert Hills GC) 1992 Tri-Cities Open (Meadow Springs CC) 1994 Central Georgia Open (River North CC) 2000 Ozarks Open (Hghland Springs CC) 1994 Utah Classic (Riverside CC) 2000 Inland Empire Open (Empire Lakes GC)	260 [68 holes] 273 262 266 266 279 + 198 # 210 # 273 + 270 + 205 # 268	31,500 108,000 31,500 67,500 58,500 40,500 20,000 25,000 31,500 76,500 31,500 72,000
Steve Pate Chris Patton Carl Paulson (2)  Dennis Paulson Rick Pearson (3)  Pat Perez Chris Perry Scott Petersen Matt Peterson	1993 Dakota Dunes Open (Dakota Dunes CC) 2010 Pacific Rubiales Bogota Open (Bogota CC) 1993 New Mexico Charity Classic (Valle Grande GC) 1999 Utah Classic (Willow Creek CC) 1999 Boise Open (Hillcrest CC) 1998 Huntsville Open (Hampton Cove GC) 1990 Yuma Open (Desert Hills GC) 1992 Tri-Cities Open (Meadow Springs CC) 1994 Central Georgia Open (River North CC) 2000 Ozarks Open (Highland Springs CC) 1994 Utah Classic (Riverside CC) 2000 Inland Empire Open (Empire Lakes GC) 1995 Central Georgia Open (River North CC)	260 [68 holes] 273 262 266 266 279 + 198 # 210 # 273 + 270 + 205 # 268 268	31,500 108,000 31,500 67,500 58,500 40,500 20,000 25,000 31,500 76,500 31,500 72,000 36,000
Steve Pate Chris Patton Carl Paulson (2)  Dennis Paulson Rick Pearson (3)  Pat Perez Chris Perry Scott Petersen Matt Peterson	1993 Dakota Dunes Open (Dakota Dunes CC) 2010 Pacific Rubiales Bogota Open (Bogota CC) 1993 New Mexico Charity Classic (Valle Grande GC) 1999 Utah Classic (Willow Creek CC) 1999 Boise Open (Hillcrest CC) 1998 Huntsville Open (Hampton Cove GC) 1990 Yuma Open (Desert Hills GC) 1992 Tri-Cities Open (Meadow Springs CC) 1994 Central Georgia Open (River North CC) 2000 Ozarks Open (Highland Springs CC) 1994 Utah Classic (Riverside CC) 2000 Inland Empire Open (Empire Lakes GC) 1995 Central Georgia Open (River North CC) 2008 Preferred Health Systems Wichita Open (Crestview CC)	260 [68 holes] 273 262 266 266 279 + 198 # 210 # 273 + 270 + 205 # 268 268 268	31,500 108,000 31,500 67,500 58,500 40,500 20,000 25,000 31,500 76,500 31,500 72,000 36,000 94,500
Steve Pate Chris Patton Carl Paulson (2)  Dennis Paulson Rick Pearson (3)  Pat Perez Chris Perry Scott Petersen Matt Peterson Scott Percy (2)	1993 Dakota Dunes Open (Dakota Dunes CC) 2010 Pacific Rubiales Bogota Open (Bogota CC) 1993 New Mexico Charity Classic (Valle Grande GC) 1999 Utah Classic (Willow Creek CC) 1999 Boise Open (Hillcrest CC) 1998 Huntsville Open (Hampton Cove GC) 1990 Yuma Open (Desert Hills GC) 1992 Tri-Cities Open (Meadow Springs CC) 1994 Central Georgia Open (River North CC) 2000 Ozarks Open (Highland Springs CC) 1994 Utah Classic (Riverside CC) 2000 Inland Empire Open (Empire Lakes GC) 1995 Central Georgia Open (River North CC) 2008 Preferred Health Systems Wichita Open (Crestview CC) 2008 Northeast Pennsylvania Classic (Emhurst CC)	260 [68 holes] 273 262 266 266 279 + 198 # 210 # 273 + 270 + 205 # 268 268 268 262 267	31,500 108,000 31,500 67,500 58,500 40,500 20,000 25,000 31,500 76,500 31,500 72,000 36,000 94,500 94,500
Steve Pate Chris Patton Carl Paulson (2)  Dennis Paulson Rick Pearson (3)  Pat Perez Chris Perry Scott Petersen Matt Peterson Scott Plercy (2)  Martin Piller (2)	1993 Dakota Dunes Open (Dakota Dunes CC) 2010 Pacific Rubiales Bogota Open (Bogota CC) 1993 New Mexico Charity Classic (Valle Grande GC) 1999 Utah Classic (Willow Creek CC) 1999 Boise Open (Hillcrest CC) 1998 Huntsville Open (Hampton Cove GC) 1990 Yuma Open (Desert Hills GC) 1992 Tri-Cities Open (Meadow Springs CC) 1994 Central Georgia Open (River North CC) 2000 Ozarks Open (Highland Springs CC) 1994 Utah Classic (Riverside CC) 2000 Inland Empire Open (Empire Lakes GC) 1995 Central Georgia Open (River North CC) 2008 Preferred Health Systems Wichita Open (Crestview CC) 2008 Northeast Pennsylvania Classic (Elmhurst CC) 2010 Stadion Athens Classic at UGA 2010 Cox Classic (Champions Run)	260 [68 holes] 273 262 266 266 279 + 198 # 210 # 273 + 270 + 205 # 268 268 262 267 272 261	31,500 108,000 31,500 67,500 58,500 40,500 20,000 25,000 31,500 76,500 31,500 72,000 36,000 94,500 94,500 99,000 130,500
Steve Pate Chris Patton Carl Paulson (2)  Dennis Paulson Rick Pearson (3)  Pat Perez Chris Perry Scott Petersen Matt Peterson Scott Percy (2)	1993 Dakota Dunes Open (Dakota Dunes CC) 2010 Pacific Rubiales Bogota Open (Bogota CC) 1993 New Mexico Charity Classic (Valle Grande GC) 1999 Utah Classic (Willow Creek CC) 1999 Boise Open (Hillcrest CC) 1998 Huntsville Open (Hampton Cove GC) 1990 Yuma Open (Desert Hills GC) 1992 Tri-Cities Open (Meadow Springs CC) 1994 Central Georgia Open (River North CC) 2000 Ozarks Open (Highland Springs CC) 1994 Utah Classic (Riverside CC) 2000 Inland Empire Open (Empire Lakes GC) 1995 Central Georgia Open (River North CC) 2008 Preferred Health Systems Wichita Open (Orestview CC) 2010 Stadion Athens Classic at UGA 2010 Cox Classic (Champions Run) 2001 Inland Empire Open (Empire Lakes GC)	260 [68 holes] 273 262 266 266 279 + 198 # 210 # 273 + 270 + 205 # 268 268 262 267 272 261 267 +	31,500 108,000 31,500 67,500 58,500 40,500 20,000 25,000 31,500 76,500 31,500 72,000 36,000 94,500 99,000 130,500 76,500
Steve Pate Chris Patton Carl Paulson (2)  Dennis Paulson Rick Pearson (3)  Pat Perez Chris Perry Scott Petersen Matt Peterson Scott Plercy (2)  Martin Piller (2)	1993 Dakota Dunes Open (Dakota Dunes CC) 2010 Pacific Rubiales Bogota Open (Bogota CC) 1993 New Mexico Charity Classic (Valle Grande GC) 1999 Utah Classic (Willow Creek CC) 1999 Boise Open (Hillcrest CC) 1998 Huntsville Open (Hampton Cove GC) 1990 Yuma Open (Desert Hills GC) 1992 Tri-Cities Open (Meadow Springs CC) 1994 Central Georgia Open (River North CC) 2000 Ozarks Open (Highland Springs CC) 1994 Utah Classic (Riverside CC) 2000 Inland Empire Open (Empire Lakes GC) 1995 Central Georgia Open (River North CC) 2008 Preferred Health Systems Wichita Open (Crestview CC) 2008 Northeast Pennsylvania Classic (Emhurst CC) 2010 Stadion Athens Classic at UGA 2010 Cox Classic (Champions Run) 2001 Inland Empire Open (Empire Lakes GC) 2004 Northeast Pennsylvania Classic (Genmaura National GC)	260 [68 holes] 273 262 266 266 279 + 198 # 210 # 273 + 270 + 205 # 268 268 262 267 272 261 267 + 266 +	31,500 108,000 31,500 67,500 58,500 40,500 20,000 25,000 31,500 76,500 31,500 72,000 36,000 94,500 99,000 130,500 76,500 81,000
Steve Pate Chris Patton Carl Paulson (2)  Dennis Paulson Rick Pearson (3)  Pat Perez Chris Perry Scott Petersen Matt Peterson Scott Plercy (2)  Martin Piller (2)	1993 Dakota Dunes Open (Dakota Dunes CC) 2010 Pacific Rubiales Bogota Open (Bogota CC) 1993 New Mexico Charity Classic (Valle Grande GC) 1999 Utah Classic (Willow Creek CC) 1999 Boise Open (Hillcrest CC) 1998 Huntsville Open (Hampton Cove GC) 1990 Yuma Open (Desert Hills GC) 1992 Tri-Cities Open (Meadow Springs CC) 1994 Central Georgia Open (River North CC) 2000 Ozarks Open (Highland Springs CC) 1994 Utah Classic (Riverside CC) 2000 Inland Empire Open (Empire Lakes GC) 1995 Central Georgia Open (River North CC) 2008 Preferred Health Systems Wichita Open (Crestview CC) 2008 Northeast Pennsylvania Classic (Emhurst CC) 2010 Stadion Athens Classic at UGA 2010 Cox Classic (Champions Run) 2001 Inland Empire Open (Empire Lakes GC) 2004 Northeast Pennsylvania Classic (Genmaura National GC) 2004 Pete Dye West Virginia (Pete Dye GC)	260 [68 holes] 273 262 266 266 279 + 198 # 210 # 273 + 270 + 205 # 268 268 262 267 272 261 267 + 266 +	31,500 108,000 31,500 67,500 58,500 40,500 20,000 25,000 31,500 76,500 31,500 72,000 36,000 94,500 99,000 130,500 76,500 81,000
Steve Pate Chris Patton Carl Paulson (2)  Dennis Paulson Rick Pearson (3)  Pat Perez Chris Perry Scott Petersen Matt Peterson Scott Percy (2)  Martin Filler (2)  D.A. Points (4)	1993 Dakota Dunes Open (Dakota Dunes CC) 2010 Pacific Rubiales Bogota Open (Bogota CC) 1993 New Mexico Charity Classic (Valle Grande GC) 1999 Utah Classic (Willow Creek CC) 1999 Boise Open (Hillcrest CC) 1998 Huntsville Open (Hampton Cove GC) 1990 Yuma Open (Desert Hills GC) 1992 Tri-Cities Open (Meadow Springs CC) 1994 Central Georgia Open (River North CC) 2000 Ozarks Open (Highland Springs CC) 1994 Utah Classic (Riverside CC) 2000 Inland Empire Open (Empire Lakes GC) 1995 Central Georgia Open (River North CC) 2008 Preferred Health Systems Wichita Open (Crestview CC) 2008 Northeast Pennsylvania Classic (Emhurst CC) 2010 Stadion Athens Classic at UGA 2010 Cox Classic (Champions Run) 2001 Inland Empire Open (Empire Lakes GC) 2004 Northeast Pennsylvania Classic (Glenmaura National GC) 2004 Pete Dye West Virginia (Pete Dye GC) 2008 Miccosukee Championship (Mccosueek G&CC)	260 [68 holes] 273 262 266 266 279 + 198 # 210 # 273 + 270 + 205 # 268 268 262 267 272 261 267 + 266 + 266 + 265 272 +	31,500 108,000 31,500 67,500 58,500 40,500 20,000 25,000 31,500 76,500 31,500 72,000 36,000 94,500 99,000 130,500 76,500 81,000 108,000
Steve Pate Chris Patton Carl Paulson (2)  Dennis Paulson Rick Pearson (3)  Pat Perez Chris Perry Scott Petersen Matt Peterson Scott Piercy (2)  Martin Piller (2)  D.A. Points (4)	1993 Dakota Dunes Open (Dakota Dunes CC) 2010 Pacific Rubiales Bogota Open (Bogota CC) 1993 New Mexico Charity Classic (Valle Grande GC) 1999 Utah Classic (Willow Creek CC) 1999 Boise Open (Hillcrest CC) 1998 Huntsville Open (Hampton Cove GC) 1990 Yuma Open (Desert Hills GC) 1992 Tri-Oties Open (Meadow Springs CC) 1994 Central Georgia Open (River North CC) 2000 Ozarks Open (Hghland Springs CC) 1994 Utah Classic (Riverside CC) 2000 Inland Empire Open (Empire Lakes GC) 1995 Central Georgia Open (River North CC) 2008 Preferred Health Systems Wichita Open (Crestview CC) 2008 Northeast Pennsylvania Classic (Bmhurst CC) 2010 Stadion Athens Classic at UGA 2010 Cox Classic (Champions Run) 2001 Inland Empire Open (Empire Lakes GC) 2004 Northeast Pennsylvania Classic (Glenmaura National GC) 2004 Pete Dye West Virginia (Pete Dye GC) 2008 Miccosukee Championship (Miccosueek G&CC) 1994 Louisiana Open (Le Triomphe GC)	260 [68 holes] 273 262 266 266 279 + 198 # 210 # 273 + 270 + 205 # 268 268 262 267 272 261 267 + 266 + 266 + 265 272 + 276	31,500 108,000 31,500 67,500 58,500 40,500 20,000 25,000 31,500 76,500 31,500 72,000 36,000 94,500 99,000 130,500 76,500 81,000 108,000 112,500 31,500
Steve Pate Chris Patton Carl Paulson (2)  Dennis Paulson Rick Pearson (3)  Pat Perez Chris Perry Scott Petersen Matt Peterson Scott Percy (2)  Martin Filler (2)  D.A. Points (4)	1993 Dakota Dunes Open (Dakota Dunes CC) 2010 Pacific Rubiales Bogota Open (Bogota CC) 1993 New Mexico Charrity Classic (Valle Grande GC) 1999 Utah Classic (Willow Creek CC) 1999 Boise Open (Hillcrest CC) 1998 Huntsville Open (Hampton Cove GC) 1990 Yuma Open (Desert Hills GC) 1992 Tri-Otties Open (Meadow Springs CC) 1994 Central Georgia Open (River North CC) 2000 Ozarks Open (Highland Springs CC) 1994 Utah Classic (Riverside CC) 2000 Inland Empire Open (Empire Lakes GC) 1995 Central Georgia Open (River North CC) 2008 Preferred Health Systems Wichita Open (Crestview CC) 2008 Northeast Pennsylvania Classic (Emhurst CC) 2010 Stadion Athens Classic at UGA 2010 Cox Classic (Champions Run) 2001 Inland Empire Open (Empire Lakes GC) 2004 Northeast Pennsylvania Classic (Glenmaura National GC) 2004 Pete Dye West Virginia (Pete Dye GC) 2008 Miccosukee Championship (Mccosueek G&CC) 1994 Louisiana Open (Le Triomphe GC) 2008 Moonah Classic (Moonah Links)	260 [68 holes] 273 262 266 266 279 + 198 # 210 # 273 + 270 + 205 # 268 268 262 267 272 261 267 + 266 + 265 272 + 276 275 1	31,500 108,000 31,500 67,500 58,500 40,500 20,000 25,000 31,500 76,500 31,500 72,000 36,000 94,500 99,000 130,500 76,500 81,000 112,500 31,500 48,249
Steve Pate Chris Patton Carl Paulson (2)  Dennis Paulson Rick Pearson (3)  Pat Perez Chris Perry Scott Petersen Matt Peterson Scott Percy (2)  Martin Piller (2)  D.A. Points (4)	1993 Dakota Dunes Open (Dakota Dunes CC) 2010 Pacific Rubiales Bogota Open (Bogota CC) 1993 New Mexico Charity Classic (Valle Grande GC) 1999 Utah Classic (Willow Creek CC) 1999 Boise Open (Hillcrest CC) 1998 Huntsville Open (Hampton Cove CC) 1990 Yurna Open (Desert Hills GC) 1992 Tri-Cities Open (Meadow Springs CC) 1994 Central Georgia Open (River North CC) 2000 Ozarks Open (Highland Springs CC) 1994 Utah Classic (Riverside CC) 2000 Inland Empire Open (Empire Lakes GC) 1995 Central Georgia Open (River North CC) 2008 Preferred Health Systems Wichita Open (Crestview CC) 2008 Northeast Pennsylvania Classic (Emhurst CC) 2010 Stadion Athens Classic at UGA 2010 Cox Classic (Champions Run) 2001 Inland Empire Open (Empire Lakes GC) 2004 Northeast Pennsylvania Classic (Glenmaura National GC) 2004 Pete Dye West Virginia (Pete Dye GC) 2008 Miccosukee Championship (Mccosueek G&CC) 1994 Louisiana Open (Le Triomphe GC) 2008 Moonah Classic (Kinderlou Forest GC)	260 [68 holes] 273 262 266 266 279 + 198 # 210 # 273 + 270 + 205 # 268 268 262 267 272 261 267 + 266 + 265 272 + 276 275 1	31,500 108,000 31,500 67,500 58,500 40,500 20,000 25,000 31,500 76,500 31,500 72,000 36,000 94,500 99,000 130,500 76,500 81,000 108,000 112,500 31,500 48,249 112,500
Steve Pate Chris Patton Carl Paulson (2)  Dennis Paulson Rick Pearson (3)  Pat Perez Chris Perry Scott Petersen Matt Peterson Scott Piercy (2)  Martin Piller (2)  D.A. Points (4)	1993 Dakota Dunes Open (Dakota Dunes CC) 2010 Pacific Rubiales Bogota Open (Bogota CC) 1993 New Mexico Charrity Classic (Valle Grande GC) 1999 Utah Classic (Willow Creek CC) 1999 Boise Open (Hillcrest CC) 1998 Huntsville Open (Hampton Cove GC) 1990 Yuma Open (Desert Hills GC) 1992 Tri-Otties Open (Meadow Springs CC) 1994 Central Georgia Open (River North CC) 2000 Ozarks Open (Highland Springs CC) 1994 Utah Classic (Riverside CC) 2000 Inland Empire Open (Empire Lakes GC) 1995 Central Georgia Open (River North CC) 2008 Preferred Health Systems Wichita Open (Crestview CC) 2008 Northeast Pennsylvania Classic (Emhurst CC) 2010 Stadion Athens Classic at UGA 2010 Cox Classic (Champions Run) 2001 Inland Empire Open (Empire Lakes GC) 2004 Northeast Pennsylvania Classic (Glenmaura National GC) 2004 Pete Dye West Virginia (Pete Dye GC) 2008 Miccosukee Championship (Mccosueek G&CC) 1994 Louisiana Open (Le Triomphe GC) 2008 Moonah Classic (Moonah Links)	260 [68 holes] 273 262 266 266 279 + 198 # 210 # 273 + 270 + 205 # 268 268 262 267 272 261 267 + 266 + 265 272 + 276 275 1	31,500 108,000 31,500 67,500 58,500 40,500 20,000 25,000 31,500 76,500 31,500 72,000 36,000 94,500 99,000 130,500 76,500 81,000 112,500 31,500 48,249
Steve Pate Chris Patton Carl Paulson (2)  Dennis Paulson Rick Pearson (3)  Pat Perez Chris Perry Scott Petersen Matt Peterson Scott Peterson	1993 Dakota Dunes Open (Dakota Dunes CC) 2010 Pacific Rubiales Bogota Open (Bogota CC) 1993 New Mexico Charity Classic (Valle Grande GC) 1999 Utah Classic (Willow Creek CC) 1999 Boise Open (Hillcrest CC) 1998 Huntsville Open (Hampton Cove CC) 1990 Yurna Open (Desert Hills GC) 1992 Tri-Cities Open (Meadow Springs CC) 1994 Central Georgia Open (River North CC) 2000 Ozarks Open (Highland Springs CC) 1994 Utah Classic (Riverside CC) 2000 Inland Empire Open (Empire Lakes GC) 1995 Central Georgia Open (River North CC) 2008 Preferred Health Systems Wichita Open (Crestview CC) 2008 Northeast Pennsylvania Classic (Emhurst CC) 2010 Stadion Athens Classic at UGA 2010 Cox Classic (Champions Run) 2001 Inland Empire Open (Empire Lakes GC) 2004 Northeast Pennsylvania Classic (Glenmaura National GC) 2004 Pete Dye West Virginia (Pete Dye GC) 2008 Miccosukee Championship (Mccosueek G&CC) 1994 Louisiana Open (Le Triomphe GC) 2008 Moonah Classic (Kinderlou Forest GC)	260 [68 holes] 273 262 266 266 279 + 198 # 210 # 273 + 270 + 205 # 268 268 262 267 272 261 267 + 266 + 265 272 + 276 275 1	31,500 108,000 31,500 67,500 58,500 40,500 20,000 25,000 31,500 76,500 31,500 72,000 36,000 94,500 99,000 130,500 76,500 81,000 108,000 112,500 31,500 48,249 112,500
Steve Pate Chris Patton Carl Paulson (2)  Dennis Paulson Rick Pearson (3)  Pat Perez Chris Perry Scott Petersen Matt Petersen Scott Fercy (2)  Martin Filler (2)  D.A. Points (4)  Bill Porter Ewan Porter (2)	1993 Dakota Dunes Open (Dakota Dunes CC) 2010 Pacific Rubiales Bogota Open (Bogota CC) 1993 New Mexico Charity Classic (Valle Grande GC) 1999 Utah Classic (Willow Oreek CC) 1999 Boise Open (Hillcrest CC) 1998 Huntsville Open (Hampton Cove GC) 1990 Yuma Open (Desert Hills GC) 1992 Tri-Cities Open (Meadow Springs CC) 1994 Central Georgia Open (River North CC) 2000 Ozarks Open (Highland Springs CC) 1994 Utah Classic (Riverside CC) 2000 Inland Empire Open (Empire Lakes GC) 1995 Central Georgia Open (River North CC) 2008 Preferred Health Systems Wichita Open (Orestview CC) 2008 Northeast Pennsylvania Classic (Emhurst CC) 2010 Stadion Athens Classic at UGA 2010 Cox Classic (Champions Run) 2001 Inland Empire Open (Empire Lakes GC) 2004 Northeast Pennsylvania Classic (Genmaura National GC) 2004 Pete Dye West Virginia (Pete Dye GC) 2008 Mccosukee Championship (Mccosueek G&CC) 1994 Louisiana Open (Le Triomphe GC) 2008 Moonah Classic (Moonah Links) 2010 South Georgia Classic (Kinderlou Forest GC) 1994 Wichita Open (Reflection Ridge GC)	260 [68 holes] 273 262 266 266 279 + 198 # 210 # 273 + 270 + 205 # 268 268 262 267 272 261 267 + 266 + 265 272 + 276 275 1 277 271	31,500 108,000 31,500 67,500 58,500 40,500 20,000 25,000 31,500 76,500 31,500 72,000 36,000 94,500 99,000 130,500 76,500 81,000 108,000 112,500 31,500 48,249 112,500 31,500

Aron Price	2008 Livermore Valley Wine Country Championship (The Course at Wente Vineyards)	283	108,000
Rick Price (2)	2005 Xerox Classic (Irondequoit CC)	269	99,000
	2008 Web.com Tour Players Cup (Pete Dye GC)	273 +	180,000
Alex Prugh	2009 Mchael Hill New Zealand Open (The Hills GC)	269	108,000
Ted Purdy	2003 First Tee Arkansas Classic (Diamante CC)	275+	85,500
Mchael Putnam	2010 Utah Championship (Willow Creek CC)	266	99,000
_			
Q			
Brett Quigley (2)	1996 Philadelphia Classic (Philmont CC)	273	36,000
	2001 Arkansas Classic (Darrante CC)	276	81,000
Fran Quinn (4)	1999 Dakota Dunes Open (Dakota Dunes CC)	270 +	63,000
	2000 Florida Classic (Gainesville CC)	271	72,000
	2009 Albertsons Boise Open (Hillcrest CC)	270	130,500
	2010 Panama CLARO Championship (Panama GC)	265	99,000
Jeff Quinney	2004 Oregon Classic (Shadow Hills CC)	275	81,000
_			
R			
Charles Raulerson (2)	1998 Oregon Classic (Shadow Hills CC)	272	40,500
	1998 Inland Empire Open (Moreno Valley Ranch GC)	268	40,500
Chez Reavie	2007 Knoxville Open (Fox Den CC)	271	85,500
Don Reese	1991 Lake City Open (Lake City CC)	198#	25,000
Kyle Reifers	2006 Chattanooga Classic (Black Creek Club)	262 +	85,500
Tag Ridings	2002 Permian Basin Open (Mdland CC)	272 +	76,500
John Riegger (2)	2007 LaSalle Bank Open (The Glen Club)	271	135,000
	2010 The Rex Hospital Open (TPC Wakefield Plantation)	193 *	99,000
Chris Riley	2007 Rochester Area Charities Showdown at Somerby (Somerby GC)	272 +	90,000
John Rollins	2001 Hershey Open (OC of Hershey)	273 +	76,500
Clarence Rose	1995 Pensacola Classic (The Moors G&CC)	201 *	36,000
Hugh Royer III (4)	1993 South Carolina Classic (CC of South Carolina)	273	27,000
	1993 Texarkana Open (Texarkana CC)	267	27,000
	1995 Dominion Open (The Dominion Club)	270 +	36,000
	1995 Permian Basin Open (The Club at Mssion Dorado)	275	36,000
Dave Rummells (2)	1996 South Carolina Classic (CC of South Carolina) 1997 Knoxville Open (Three Ridges CC)	276 271	36,000 36,000
Steve Runge	2000 Richmond Open (Stonehenge G&CC)	272 +	72,000
Jim Rutledge	2006 ING New Zealand PGA Championship (Clearwater GC)	279	113,684
Charlie Rymer	1994 South Carolina Classic (CC of South Carolina)	274	31,500
-			
S			
Roger Salazar	1991 South Texas Open (NorthShore CC)	219#	20,000
Gene Sauers	1998 South Carolina Classic (OC of South Carolina)	280	40,500
Tom Scherrer (3)	1995 Knoxville Open (Three Ridges GC)	275 +	36,000
	1998 Upstate Classic (Verdae Greens GC)	200 *	40,500
	2007 Price Outter Charity Championship (Highland Springs CC)	262	100,080
Mke Schuchart (3)	1993 Panama Otty Beach Classic (Hombre GC)	208#	27,000
	1994 Tour Championship (Pumpkin Ridge GC)	277	40,500
	1995 Ozarks Open (Highland Springs CC)	271 +	36,000
Jason Schultz	2005 Chattanooga Classic (Black Creek Club)	266 +	81,000
Patrick Sheehan (2)	2002 Price Outter Charrity Championship (Highland Springs CC)	269	85,500
	2009 Athens Regional Foundation Classic (Jennings MII CC)	274+	99,000
Paul Sheehan	2006 Jacob's Creek Open Championship (Royal Adelaide GC)	281 +	134,195
Larry Silveira	1996 San Jose Open (Almaden CC)	207 *+	36,000
Michael Sim(4)	2006 Palmetto Pride Classic (Daniel Island Club-Ralston Creek Course)	276+	90,000
	2009 Stonebrae Classic (TPC San Francisco Bay)	266	108,000
	2009 BMW Charity Pro-Am (Thornblade Club, Bright's Creek GC, The Carolina CC)	264+	126,000
	2009 Christmas in October Classic (Nicklaus GC at LionsGate)	264	112,500
Sonny Skinner (2)	1993 Shreveport Open (Southern Trace OC)	278	27,000
,	1994 Dominion Open (The Dominion Club)	271	36,000
Heath Slocum(3)	2001 Greater Cleveland Open (Quail Hollow CC)	267	76,500
2.22(0)			. 0,000

	2001 Knoxville Open (Fox Den CC)	265	76,500
	2001 Orraha Classic (The Champions Club)	266	94,500
Mke Small (2)	1997 Monterrey Open (Club Campestre)	270	40,500
( )	1997 Cleveland Open (Quail Hollow Resort-Devlin Course)	270	36,000
Ricky Smallridge (2)	1990 Boise Open (Hillcrest CC)	199#	20,000
, , , , , , , ,	1991 Bizabethtown Open (Pine Valley CC)	201#	20,000
Chris Smith (5)	1995 Gateway Classic (Lake Forest G&CC)	203 *+	36,000
(-)	1995 Dakota Dunes Open (Dakota Dunes CC)	272	36,000
	1997 Upstate Classic (Verdae Greens GC)	267	36,000
	1997 Dakota Dunes Open (Dakota Dunes CC)	268	54,000
	1997 Ornaha Classic (Champions Club)	258	36,000
Nate Smith	2010 WNB Golf Classic (Mdland CC)	270	94,500
Taylor Smith	1992 Permian Basin Open (The Club at Mssion Dorado)	204#	30,000
Brandt Snedeker (2)	2006 Scholarship America Showdown at Somerby (Somerby GC)	272+	99,000
(/	2006 Permian Basin Charity Golf Classic (Mdland CC)	272+	85,500
Mke Sposa	1998 Boise Open (Hillcrest CC)	265	54,000
Mike Springer (4)	1990 Bakersfield Open (Bakersfield CC)	209#	20,000
Wile Springer (1)	1990 Reno Open (Northgate GC)	202#	20,000
	1990 ⊟ Paso Open (Coronado CC)	204#	20,000
	1992 Fresno Open (Fort Washington OC)	206#	30,000
Kevin Stadler (4)	2004 Lake Brie Charity Classic (Peek'n Peak Resort-Upper Course)	279+	81,000
Tevili Otadioi (4)	2004 Scholarship America Showdown (Troy Burne GC)	273+	85,500
	2006 Xerox Classic (Irondequiot CC)	271	103,500
	2006 Albertsons Boise Open (Hillcrest CC)	264	117,000
Paul Stankowski	, , , , ,	266	36,000
	1996 Louisiana Open (Le Triomphe CC)  1998 St. Louis Coff Classic (Missauri Bluffe CC)	263	40,500
Chris Starkjohann lain Steel	1998 St. Louis Coff Classic (Mssouri Bluffs GC)	267	36,000
	1997 Boise Open (Hillcrest CC)		
Brendan Steele	2010 Web.com Tour Championship (Daniel Island Glub-Ralston Creek)	273# 267	180,000
Shawn Stefani (2)	2012 Molwest Classic (Nicklaus GC at LionsGate)		99,000
0	2012 Mccosukee Championship (Mccosukee G&CC)	269	108,000
Scott Sterling	2007 Jacob's Creek Open Championship (Kooyonga GC)	276	108,000
Darron Stiles (5)	1999 Dominion Open (The Dominion Club)	279	45,000
	2000 Tri-Oties Open (Meadow Springs CC)	282	72,000
	2002 Knoxville Open (Fox Den CC)	272	76,500
	2006 Rheem Classic (Hardscrabble CC)	267 +	90,000
	2008 HSBC New Zealand PGA Championship (Clearwater GC)***	134	122,964
D 0/ 1/ 1/0	2012 News Sentinel Open (Fox Den CC)	266	90,000
Dave Stockton, Jr. (2)	1993 Connecticut Open (Yale GC)	204#	27,000
A 1 011	1993 Hawkeye Open (Finkbine GC)	200 *	27,000
Andre Stolz	2003 LaSalle Bank Open (The Glen Olub)	271	90,000
Robert Streb	2012 Mylan Classic (Southpointe GC)	266	108,000
Ron Streck	1993 Yuma Open (Desert Hills CC)	201#+	27,000
Daniel Summerhays	2007 Nationwide Children's Hospital Invitational (Ohio State University GC-Scarlet)	278	Amateur
David Sutherland	2001 Utah Classic (Willow Creek CC)	272	76,500
Hudson Swafford	2012 Stadion Classic at UGA (U. of Georgia GC)	267	99,000
т			
■ Roger Tambellini (3)	2003 Albertsons Boise Open (Hillcrest CC)	267	108,000
9 (-)	2009 Ford Wayne Gretzky Classic (Georgian Bay Club)	265	144,018
	2005 Price Outter Charity Championship (Highland Springs CC)	267	100,080
Phil Tataurangi	1996 Tri-Oties Open (Meadow Springs CC)	267	36,000
Vaughn Taylor	2003 Knoxville Open (Fox Den CC)	268 +	85,500
Josh Teater	2009 Utah Championship (Willow Creek CC)	264	99,000
Roland Thatcher (3)	2002 Bank of America Monterey Peninsula Classic (Bayonet GC)	283	81,000
	2007 Peek'n Peak Qassic (Peek'n Peak Resort-Upper Course)	273	108,000
	2007 Cox Classic (Champions Run)	260	117,000
Dicky Thompson (2)	1990 Baton Rouge Open (OC of Louisiana)	209#	20,000
2.31y 11011poort (2)	1990 Bizabethtown Open (Pine Valley OC)	205#+	20,000
		_50 ii ·	_3,000

Kyle Thompson (3)	2007 Rex Hospital Open (TPC Wakefield Plantation)	268	81,000
	2007 Oregon Classic (Shadow Hills CC)	271 +	85,500
	2011 Rex Hospital Open (TPC Wakefield Plantation)	270	99,000
Nicholas Thompson	2007 HSBC New Zealand PGA Championship (Clearwater Resort)	280 +	108,000
Chris Tidland (2)	2008 Albertsons Boise Open (Hillcrest CC)	264	130,500
	2009 Preferred Health Systems Wichita Open (Crestview CC)	268	99,000
Brendon Todd	2008 Utah Championship (Willow Creek CC)	262	99,000
Rick Todd (2)	1991 目 Paso Open (Coronado CC)	202#	25,000
	1992 Dakota Dunes Open (Dakota Dunes CC)	207#+	25,000
Esteban Toledo	2005 Lake Erie Charity Classic (Peek'n Peak Resort-Upper Course)	274	81,000
Tormy Tolles (2)	1993 Ozarks Open (Highland Springs CC)	271 3	31,500
	1994 Alabama Classic (Cherokee Ridge CC)	274	36,000
Peter Tomasulo (3)	2005 Alberta Classic (Redwood Meadows G&CC)	275	81,000
	2010 Ford Wayne Gretzky Classic (The Georgian Bay Club, Raven GC at Lora Bay)	261	144,018
	2012 United Leasing Championship (Victoria National GC)	277 +	99,000
David Toms (2)	1995 Greater Greenville Classic (Verdae Greens GC)	267 +	36,000
( )	1995 Wichita Open (Reflection Ridge GC)	269+	36,000
D.J. Trahan	2004 Miccosukee Championship (Miccosukee G&CC)	268	90,000
Kirk Triplett	2011 News Sentinel Open (Fox Den CC)	267	90,000
Ted Tryba (3)	1990 Gateway Open (Gateway GC)	209#+	20,000
ica iryba (o)	1991 Utah Classic (Riverside CC)	202#	20,000
	1992 Shreveport Open (Southern Trace CC)	202#	30,000
Jerod Turner		269	180,000
	2009 Soboba Classic (The CC at Soboba Springs)		
Marc Turnesa	2007 Mccosukee Championship (Mccosukee G&CC)	269	103,500
Greg Twiggs	1996 Cleveland Open (Quail Hollow Resort-Devlin Course)	270	36,000
U			
Omar Uresti (2)	1994 Shreveport Open (Southern Trace CC)	270 +	31,500
( )	2007 Livermore Valley Wine Country Championship (The Course at Wente Vineyards)	288	112,500
Stan Utley (3)	1993 Cleveland Open (Quail Hollow Resort)	271	49,500
(-)	1995 Louisiana Open (Le Triomphe CC)	268	36,000
	1995 Mami Valley Open (Heatherwoode GC)	264	36,000
	,,,		,
V			
Bo Van Pelt	2003 Orraha Classic (The Champions Club)	262	99,000
Bruce Vaughan (2)	1994 Pensacola Classic (The Moors G&CC)	271	36,000
	1994 Permian Basin Open (The Club at Mssion Dorado)	269	31,500
Vance Veazey (4)	1998 Shreveport Open (Southern Trace CC)	280 +	40,500
	1999 Carolina Classic (Raleigh CC)	269	40,500
	2005 BellSouth Panama Championship (Panama GC)	272	94,500
	2009 Panama Digicel Championship (Panama GC)	273+	108,000
Jhonattan Vegas	2010 Preferred Health Systems Wichita Open (Crestview CC)	264	103,500
W			
Johnson Wagner (2)	2006 Chitimacha Louisiana Open (Le Triomphe CC)	272	90,000
	2006 Cox Classic (Champions Run)	263	117,000
Rocky Walcher	1996 Ornaha Classic (Champions Club)	267	36,000
Jimmy Walker (3)	2004 BellSouth Panama Championship (Panama GC)	273	90,000
	2004 Chitimacha Louisiana Open (Le Triomphe CC)	272	85,500
	2007 National Mining Association Pete Dye Classic (Pete Dye GC)	273	108,000
Euan Walters	2004 Jacob's Creek Open (Kooyonga GC)	275	145,586
Charles Warren (3)	2002 BMW Charity Pro-Am (The Oiffs G&CC, Valley, Keowee Vineyards)	264	94,500
	2004 Samsung Canadian PGA Championship (Whistle Bear GC)	269	81,000
	2004 Cox Classic (Champions Run GC)	267	108,000
Nick Watney	2004 Web.com Tour Championship (Capitol Hill GC)	273	112,500
Gary Webb (2)	1996 Dakota Dunes Open (Dakota Dunes CC)	275+	45,000
	1999 Fort Smith Classic (Hardscrabble CC)	264	45,000
Brett Wetterich (3)	2003 Chitimacha Louisiana Open (Le Triomphe CC)	264	85,500
	2004 Envirocare Utah Classic (Willow Creek CC)	272	81,000

	2011 Chitimacha Louisiana Open (Le Triomphe CC)	271	90,000
Steve Wheatcroft	2011 Melwood Prince George's County Open (U. of Maryland GC)	255	108,000
Ron Whittaker	2007 Chattanooga Classic (Black Creek Club)	271	85,500
Vic Wlk	1994 Knoxville Open (Willow Oreek GC)	275	36,000
Lee Williams	2012 Mexico Open (El Bosque CC)	274	112,500
Jay Williamson	2007 Fort Smith Classic (Hardscrabble CC)	264	94,500
Tyler Williamson	2002 Preferred Health Systems Wichita Open (Crestview CC)	272	76,500
Garrett Willis (2)	2005 Envirocare Utah Classic (Willow Creek CC)	275	85,500
	2009 WNB Golf Classic (Mdland CC)	268	94,500
Chris Wilson	2012 Price Outter Charity Championship (Crestview CC)	267 +	112,500
John Wilson (2)	1998 Louisiana Open (Le Triomphe CC)	274	54,000
	1999 Dayton Open (The GC at Yankee Trace)	268	45,000
Casey Wittenberg (2)	2012 Chitimacha Louisiana Open (Le Triomphe GC)	260	90,000
	2012 Preferred Health Systems Wichita Open (Crestview CC)	266	108,000
Jeff Woodland (3)	1991 Dakota Dunes Open (Dakota Dunes CC-Boat Course)	196#	25,000
	1992 Wichita Charity Classic (Reflection Ridge GC)	204#+	25,000
	1992 Utah Classic (Riverside CC)	202#	25,000
Mark Wurtz	1997 Shreveport Open (Southern Trace CC)	275	36,000
Υ			
KimYoung	1990 Dakota Dunes Open (Dakota Dunes OC-Boat Course)	197#	20,000
Z			
Bruce Zabriski	1991 Panama City Beach Classic (Hombre GC)	208#	20,000
Richard Zokol	2001 Samsung Canadian PGA Championship (DiamondBack GC)	271	81,000
Karl Zoller	1995 Cleveland Open (Quail Hollow Resort)	274 +	36,000
Zoran Zorkic	2002 SAS Carolina Classic (TPC Wakefield Plantation)	274	81,000
Key: # = 54-hole tournament	t * = Weather=shortened ** = Unofficial win + = Playoff		
•	-		

# All-Time Money-List Leaders

Player	Total Weeks at No. 1	Consecutive Weeks at No. 1
Tommy Armour III	3	3 weeks/1994
Pat Bates	4	4 weeks/1994
Brad Bell	2	2 weeks/1990
David Berganio, Jr.	1	1 week/1996
Matt Bettencourt	1	1 week/2008
Steven Bowditch	6	6 weeks/2005
Jeff Brehaut	2	2 weeks/1995
Olin Browne	14	9 weeks/1991 4 weeks/1993 1 week/1993
Bob Burns	1	1 week/1998
Jonathan Byrd	1	1 week/2001
Curt Byrum	2	2 weeks/1999
Chad Campbell	7	3 weeks/2001 4 weeks/2001
Michael Carballo	1	1 week/2007
Mark Carnevale	17	17 weeks/1997
Tom Carter	1	1 week/2003
Kevin Chappell	3	3 weeks/2010
Michael Christie	1	1 week/1996
Stewart Cink	15	2 weeks/1996 9 weeks/1996 4 weeks/1996
Paul Claxton	4	4 weeks/2007
Gavin Coles	1	1 week/2002
Chris Couch	9	2 weeks/2001 3 weeks/2005 4 weeks/2005
Brendon de Jonge	3	3 weeks/2008
Ken Duke	3	3 weeks/2006
Doug Dunakey	2	2 weeks/1998
Scott Dunlap	1	1 week/2008
Joe Durant	7	7 weeks/1996
Joel Edwards	4	2 weeks/1999 2 weeks/1999
Brad Fabel	1	1 week/1995
Nick Flanagan	6	6 weeks/2007
John Flannery	18	18 weeks/1992
Robin Freeman	2	2 weeks/1998
Tommy Gainey	1	1 week/2010
Bobby Gates	8	8 weeks/2010
Matt Gogel	8	1 week/1999 7 weeks/1999
Mathew Goggin	21	6 weeks/1999 1 week/2011 13 weeks/2011 1 week/2011
Andres Gonzales	3	3 weeks/2012
Jason Gore	4	4 weeks/2005
Steve Gotsche	4	4 weeks/1999
Paul Goydos	6	2 weeks/1992 4 weeks/1992
Scott Gump	5	2 weeks/1994 3 weeks/1994

Luke Guthrie	2	2 weeks/2012
Paul Haley II	4	4 weeks/2012
Donnie Hammond	2	2 weeks/2000
Brian Henninger	1	1 week/1992
Mark Hensby	17	1 week/2000 16 weeks/2000
P.H. Horgan III	3	1 week/1991 2 weeks/1996
Ryan Howison	1	1 week/1997
Tripp Isenhour	22	1 week/2000 6 weeks/2000 1 week/2006 14 weeks/2006
Eric Johnson	1	1 week/1998
Richard Johnson	2	1 week/1999 1 week/2007
Zach Johnson	10	1 week/2003 9 weeks/2003
Brendan Jones	5	5 weeks/2004
Jerry Kelly	14	5 weeks/1995 4 weeks/1995 5 weeks/1995
Skip Kendall	16	11 weeks/1994 4 weeks/2007 4 weeks/2012
J.J. Killeen	9	1 week/2011 8 weeks/2011
Chris Kirk	6	3 weeks/2010 3 weeks/2010
Cliff Kresge	11	3 weeks/2002 8 weeks/2002
lan Leggatt	3	3 weeks/2000
Tom Lehman	20	20 weeks/1991
Luke List	5	3 weeks/2012 2 weeks/2012
Jamie Lovemark	11	4 weeks/2010 7 weeks/2010
Jarrod Lyle	16	8 weeks/2010 8 weeks/2008
Jeff Maggert	6	1 week/1990 5 weeks/1990
John Maginnes	1	1 week/1995
Casey Martin	3	1 week/1998 2 weeks/1998
Doug Martin	2	2 weeks/1993
Dick Mast	10	10 weeks/1990
David Mathis	3	3 weeks/2008
Troy Matteson	13	3 weeks/2005 1 week/2005 9 weeks/2005
Jim McGovern	2	2 weeks/1990
Spike McRoy	1	1 week/2000
Patrick Moore	3	2 weeks/2002 1 week/2002
Sean Murphy	10	1 week/1992 5 weeks/1993 1 week/1993 3 weeks/1993
Peter O'Malley	5	5 weeks/2002
Arron Oberholser	8	1 week/2002 7 weeks/2002
Joe Ogilvie	31	12 weeks/1998

		10 weeks/2003 9 weeks/2003
Brenden Pappas	2	2 weeks/2011
Deane Pappas	2	1 week/2001 1 week/2001
Carl Paulson	5	5 weeks/1999
Rick Pearson	8	8 weeks/1990
Chris Perry	5	5 weeks/1994
Tim Petrovic	4	3 weeks/2001
	7	1 week/2001
D.A. Points	8	8 weeks/2004
Alistair Presnell	1	1 week/2009
Alex Prugh	1	1 week/2009
Fran Quinn	1	1 week/2000
Tom Scherrer	5	5 weeks/1995
Paul Sheehan	3	3 weeks/2006
Larry Silveira	2	2 weeks/1996
Michael Sim	24	24 weeks/2009
Heath Slocum	12	12 weeks/2001
Chris Smith	11	11 weeks/1997
Mike Springer	2	2 weeks/1990
Paul Stankowski	1	1 week/1996
Scott Sterling	2	1 week/2007 1 week/2007
Darron Stiles	2	2 weeks/2008
Ron Streck	3	1 week/1993 2 weeks/1993
Roland Thatcher	1	12 weeks/2007
Nicholas Thompson	2	1 week/2007 1 week/2007
David Toms	3	3 weeks/1995
Ted Tryba	2	2 weeks/1992
Stan Utley	15	2 weeks/1993 6 weeks/1993 3 weeks/1993 4 weeks/1995
Vance Veazey	3	1 week/2005 2 weeks/2009
Johnson Wagner	10	10 weeks/2006
Jimmy Walker	16	1 week/2004 8 weeks/2004 7 weeks/2004
Euan Walters	2	2 weeks/2004
John Wilson	9	9 weeks/1998
Casey Wittenberg	9	3 weeks/2012 2 weeks/2012 4 weeks/2012
Total Weeks at No. 1 - Career		
1.	Joe Ogilvie	31
2.	Michael Sim	24
3.	Tripp Isenhour	22
4.	Mathew Goggin	21
5.	Tom Lehman	20
6.	John Flannery	18
T7.	Mark Carnevale	17
T7.	Mark Hensby	17
T9.	Jimmy Walker	16
	-	

T9.	Jarrod Lyle	16				
T11.	Stewart Cink	15				
T11.	Skip Kendall	15				
T11.	Stan Utley	15				
Most Consecutive Weeks 1	at No.					
24 weeks	Michael Sim	2009				
20 weeks	Tom Lehman	1991				
18 weeks	John Flannery	1992				
17 weeks	Mark Carneval	e 1997				
16 weeks	Mark Hensby	2000				
14 weeks	Tripp Isenhour	2006				
Most Consecutive Weeks to Begin the Year	at No. 1					
11 weeks	Skip Kenda	II		1994		
10 weeks	Joe Ogilvie			2003		
9 weeks	Olin Brown	9		1991		
8 weeks	Bobby Gat	es		2010		
Most Consecutive Weeks Close the Year	at No. 1 to					
24 weeks	Mich	ael Sim	2009			
20 weeks	Tom	Lehman	1991			
19 weeks	Joe (	Ogilvie	2003			
18 weeks	John	Flannery	1992			
17 weeks	Mark	Carnevale	1997			
	Mark	Hensby	2000			
16 weeks	Jarro	d Lyle	2008			
15 weeks	Stev	art Cink	1996			
	Jimn	ıy Walker	2004			
	Tripp	Isenhour	2006			
14 weeks	Jerry	Kelly	1995			
Most Weeks at No. 1 in Any Single Year						
24 weeks	Michael Sim	2009				
20 weeks	Tom Lehman	1991				
19 weeks	Joe Ogilvie	2003				
18 weeks	John Flannery	1992				
17 weeks	Mark Carnevale	1997				
	Mark Hensby	2000				
16 weeks	Jarrod Lyle	2008				
15 weeks	Stewart Cink	1996				
	Jimmy Walker	2004				
	Tripp Isenhour	2006				
	Mathew Goggin	2011				
14 weeks	Jerry Kelly	1995				

## Miscellaneous Records

#### HOLE-IN-ONE ON PAR-4

Chip Beck	2003	Omaha Classic, first round, No. 9, 315 yards, driver
Richard Johnson	2009	Michael Hill New Zealand Open, fourth round, No. 15, 347 yards, driver
Rahil Gangjee	2011	Mylan Classic, fourth round, No. 15, 316 yards, driver
Rob Oppenheim	2012	Web.com Tour Championship, fourth round, No. 14, 330 yards, driver
MOST HOLES-IN-ONE (TOURNAMENT)		
5	2008	Utah Championship
LOW 36-HOLE CUT		
136 (6-under)	2010	Cox Classic
136 (6-under)	2011	Cox Classic
136 (6-under)	2012	Cox Classic
137 (7-under)	1991	Dakota Dunes Open
137 (3-under)	2000	Greensboro Open
137 (5-under)	2002	Gila River Golf Classic
137 (7-under)	2004	Henrico County Open
137 (7-under)	2006	Chattanooga Classic
137 (3-under)	2007	Fort Smith Classic
137 (5-under)	2007	Cox Classic
137 (5-under)	2007	Preferred Health Systems Wichita Open
137 (5-under)	2009	Cox Classic
137 (6-under)	2010	Ford Wayne Gretzky Classic
137 (5-under)	2010	Preferred Health Systems Wichita Open
137 (5-under)	2010	Albertsons Boise Open
137 (5-under)	2011	Midwest Classic
137 (5-under)	2012	Albertsons Boise Open
HIGH 36-HOLE CUT		
154 (10-over)	1991	South Texas Open
153 (9-over)	1990	New England Classic
MOST PLAYERS TO MAKE 36-HOLE CUT		
81	2007	Chitimacha Louisiana Open
80	2001	Boise Open
80	2004	Cox Classic

## FIRST-ROUND LEADERS WHO MISSED THE 36-HOLE CUT

19 times 2011 most recent, Nicholas Thompson, 2011 Midwest Classic

#### YOUNGEST TO PLAY

Michelle Wie13 years, 11 months, 7 days, 2003 Albertsons Boise OpenGregory LaVoie15 years, 8 months, 2 days, 1999 Tri-Cities OpenCarter Jenkins15 years, 10 months, 25 days, 2011 The Rex Hospital OpenGipper Finau16 years, 19 days, 2006 Utah EnergySolutions ChampionshipNicholas Reach16 years, 3 months, 9 days, 2008 Northeast Pennsylvania ClassicGrayson Murray16 years, 7 months, 19 days, 2010 The Rex Hospital OpenSean Harlingten16 years, 9 months, 13 days, 2003 Mark Christopher Charity Classic

380

Tadd Fujikawa	16 years, 8 months, 13 days, 2007 Albertsons Boise Open
Tadd Fujikawa	16 years, 9 months, 18 days, 2007 Miccosukee Championship
Andrew Knox	16 years 10 months 28 days 2009 The Rex Hospital Open

#### OLDEST TO PLAY

**Bob Charles** 72 years, 11 months, 28 days, 2009 Michael Hill New Zealand Open

**Gary Player** 71 years, 6 months, 16 days, 2007 BMW Charity Pro-Am

#### YOUNGEST TO MAKE CUT

Gipper Finau 16 years, 20 days, 2006 Utah EnergySolutions Championship (T58)

Grayson Murray 16 years, 7 months, 20 days, 2010 The Rex Hospital Open (T55)

## MOST PLAYERS TIED FOR THE LEAD (18 HOLES)

8	2001	<b>Ozarks Open</b> , Jamie Rogers, Todd Barranger, Mike Grob, Brendan Pappas, Steve Runge, Sung Man Lee, Omar Uresti and lain Steel
8	2007	<b>Oregon Classic</b> , Jason Day, Roland Thatcher, Todd Fischer, Kelly Grunewald, Matthew Jones, Mike Heinen, Alex Prugh and Daniel Summerhays
8	2009	Panama Digicel Championship, Kevin Johnson, Jim Herman, Andrew Buckle, Omar Uresti, Clodomiro Carranza, Rafael Gomez, Vance Veazey and Skip Kendall
8	2012	Chiquita Classic, Justin Bolli, Scott Dunlap, Russell Henley, Lee Janzen, Skip Kendall, Jason Kokrak, Alexandre Rocha and Will Wilcox

## MOST PLAYERS TIED FOR THE LEAD (36 HOLES)

5	1991	Tri-Cities Open, Lon Hinkle, Tim Loustalot, Jeff Gallagher, Rick Todd and Mike Warner
5	1993	Utah Classic, Chris Rule, Tom Garner, Jeff Gallagher, Jim Carter and Jim Furyk, Utah Classic
5	2002	<b>LaSalle Bank Open</b> , Richard Barcelo, Patrick Moore, Brian Wilson, Jimmy Walker and Dave Stockton, Jr.
5	2004	<b>Samsung Canadian PGA Championnship</b> , Charles Warren, Doug Barron, Bill Lunde, David McKenzie and Kenneth Staton
5	2005	National Mining Association Pete Dye Classic, Todd Demsey, Jason Gore, Cliff Kresge, Dan Olsen and Johnson Wagner
5	2006	<b>Web.com Tour Championship</b> , Chris Baryla, Andrew Buckle, Cliff Kresge, Matt Kuchar and Brandt Snedeker

## MOST PLAYERS TIED FOR THE LEAD (54 HOLES)

5 New Mexico Charity Classic, Jim Carter, R.W. Eaks, Tom Scherrer, David Jackson and Chris Perry

#### AMATEUR WINNERS

Won	2007	Daniel Summerhays, Nationwide Children's Hospital Invitational
Won	2011	Russell Henley, Stadion Classic at UGA
Won	2011	Harris English, Nationwide Children's Hospital Invitational

## OTHER TOP AMATEUR FINISHES

P2	2007	Jamie Lovemark, Rochester Area Charities Showdown at Somerby*
P2	2009	Rickie Fowler, Nationwide Children's Hospital Invitational*
T2	2000	Charles Howell III, Greensboro Open
T2	2011	Andres Echavarria, Chitimacha Louisiana Open
3	1998	Sergio Garcia, Greensboro Open
5	1991	Michael Combs, Tri-Cities Open

\* Lost in a playoff

## MOST CONSECUTIVE TOP-10s (CAREER)

6	1993	Doug Martin
6	2009	Tom Gillis
6	2011	John Mallinger

## MOST TOP-10s (SEASON)

15	1995	Jerry Kelly
14	1996	Stewart Cink

## PLAYERS WHO COMPETED IN WEB.COM TOUR EVENT AFTER WINNING A MAJOR CHAMPIONSHIP

Player	Total Starts	First Start
Dave Stockton	2	1992 Sonoma County Open
Andy North	1	1999 Dakota Dunes Open
Wayne Grady	25	2001 Steamtown Classic
Bob Charles	1	2002 Holden Clearwater Classic
Scott Simpson	3	2003 Chitimacha Louisiana Open
Jack Nicklaus	2	2003 BMW Charity Pro-Am
Gary Player	3	2004 BMW Charity Pro-Am at The Cliffs
Steve Jones	4	2007 Chitimacha Louisiana Open
Larry Mize	5	2007 Chitimacha Louisiana Open
Mark Brooks	28	2007 Fort Smith Classic
Rich Beem	2	2010 Knoxville News Sentinel Open
John Daly	2	2010 Fort Smith Classic
Shaun Micheel	1	2012 Chitimacha Louisiana Open
Lee Janzen	17	2012 South Georgia Classic

## MOST STARTS (CAREER)

Ben Bates	410
Paul Claxton	393
Steve Haskins	370
Kevin Johnson	359
Fran Quinn	348
MOST MADE CUTS (CAREER)	

Paul Claxton	243
Ben Bates	226
Jeff Gove	193
Esteban Toledo	193
Steve Haskins	192
Fran Quinn MOST CONSECUTIVE STARTS	183

#### WOST CONSECUTIVE STARTS

Carl Paulson (1997-99)	83
Jeff Gallagher (1990-92)	78

## MOST MONEY WON (SEASON)

\$644,142	Michael Sim	2009 (14 starts)	
\$495,009	Troy Matteson	2005 (27 starts)	
\$494,882	Zach Johnson	2003 (23 starts)	
\$452,951	Jamie Lovemark	2010 (22 starts)	
\$447,863	Matt Bettencourt	2008 (29 starts)	
\$445,421	Richard Johnson	2007 (25 starts)	

\$437,035	Brendon de Jonge	2008 (28 starts)
\$433,453	Casey Wittenberg	2012 (24 starts)
\$415,124	Roland Thatcher	2007 (28 starts)
\$414,273	J.J. Killeen	2011 (25 starts)
\$411,206	Chris Kirk	2010 (21 starts)
\$410,593	Luke Guthrie	2012 (10 starts)
\$408,047	Hunter Haas	2010 (23 starts)
\$407,418	Jeff Klauk	2008 (27 starts)
\$403,957	Tommy Gainey	2010 (27 starts)
\$402,470	Ted Potter, Jr.	2011 (18 starts)
\$400,116	Russell Henley	2012 (26 starts)
\$399,749	Blake Adams	2009 (21 starts)
\$394,552	Chad Campbell	2001 (23 starts)
\$391,742	Daniel Summerhays	2010 (26 starts)
\$382,738	Jarrod Lyle	2008 (26 starts)
\$382,443	Ken Duke	2006 (27 starts)

## MOST MONEY WON WITHOUT A VICTORY (SEASON)

\$399,749	Blake Adams	2009 (21 starts)
\$391,742	Daniel Summerhays	2010 (26 starts)
\$327,020	Jonas Blixt	2011 (23 starts)
\$324,627	Darron Stiles*	2008 (28 starts) *
\$320,715	Cameron Percy	2009 (22 starts)
\$317,802	Jeff Quinney	2006 (27 starts)
\$312,843	Boo Weekley	2006 (24 starts)
\$309,805	Greg Owen	2008 (17 starts)
\$306,573	Rod Pampling	2001 (26 starts)
\$302,227	Matthew Jones	2007 (25 starts)
\$296,704	Peter Tomasulo	2008 (26 starts)
\$282,616	Tag Ridings	2010 (27 starts)
\$282,502	Scott Brown	2011 (26 starts)
\$281,523	Patrick Sheehan	2007 (30 starts)
\$277,159	Justin Hicks	2012 (25 starts)
\$271,919	Casey Wittenberg	2008 (25 starts)
\$267,757	Jerry Smith	2005 (24 starts)

\* Includes an unofficial win

## MOST MONEY WON (CAREER)

\$1,827	7,808	Darron Stiles				
\$1,702	2,609	Paul Claxton				
\$1,498	,755	Jeff Gove				
\$1,431	,767	Justin Bolli				
\$1,398	3,873	Hunter Haas				
\$1,362	,149	Chris Tidland				
\$1,332	2,277	Craig Bowden				
\$1,330	,092	Gavin Coles				
\$1,288	3,709	Kyle Thompson				
\$1,238	,043	Roger Tambellini				
\$1,217	',401	Jon Mills				
\$1,195	5,742	Fran Quinn				
\$1,153	,933	Tom Scherrer				
QUICKEST TO REACH \$200,000 IN EARNINGS		2 tournaments	Ben Kohles	2012		
QUICKEST TO REACH STARTS)	H \$200,000 IN EARN	IINGS (FEWEST	2 tournaments	Ben Kohles	2012	

QUICKEST TO REACH \$300,000 IN EARNINGS	9 tournaments	Michael Sim	2009
QUICKEST TO REACH \$300,000 IN EARNINGS (FEWEST STARTS)	7 tournaments	Michael Sim	2009
QUICKEST TO REACH \$400,000 IN EARNINGS	16 tournaments	Michael Sim	2009
QUICKEST TO REACH \$400,000 IN EARNINGS (FEWEST STARTS)	12 tournaments	Michael Sim	2009
QUICKEST TO REACH \$500,000 IN EARNINGS	20 tournaments	Michael Sim	2009
QUICKEST TO REACH \$500,000 IN EARNINGS (FEWEST STARTS)	12 tournaments	Michael Sim	2009
QUICKEST TO REACH \$600,000 IN EARNINGS	29 tournaments	Michael Sim	2009
QUICKEST TO REACH \$600,000 IN EARNINGS (FEWEST STARTS)	14 tournaments	Michael Sim	2009

NUMBER	OF \$100,000 WINNERS (SEASON)	NUMBER	OF \$200,000 WINNERS (SEASON)	NUMBER	OF \$300,000 WINNERS (SEASON)
66	2008	28	2008	10	2006
65	2010	26	2010		2008
62	2006	24	2007		2009
60	2004	22	2006	9	2010
	2007	21	2005		2012
	2011		2011	7	2007
59	2009		2012		2011
57	2012	20	2009	6	2010
56	2005	18	2004	5	2004
53	2000	15	2003		2005
49	2010	14	2010	4	2001
47	2001	12	2002		2003
46	2002	10	2000	2	2002
44	2003	8	2001	1	2000
22	1999	3	1999		2000
	1998	1	1996	NUMBER	OF \$400,000 WINNERS (SEASON)
16	1997	'	1995	4	2010
15	1995			3	2008
	1994	NUMBER	OF \$500,000 WINNERS (SEASON)		2012
11	1996	1	2009	2	2007
7	1993	NI MOCO	OF \$500,000 MANNETS (SEASON)		2009
6	1992	NUNDER	OF \$600,000 WINNERS (SEASON)		2010
2	1991	1	2009		2011
1	1990			1	2003
					2005

## NUMBER OF WEB.COM TOUR MEMBERS GAINING PGA TOUR CARDS

1990	27	(5 graduates and 22 via qualifying tournament)
1991	19	(5 graduates and 14 via qualifying tournament)
1992	24	(10 graduates and 14 via qualifying tournament)
1993	25	(10 graduates and 15 via qualifying tournament)
1994	22	(10 graduates and 12 via qualifying tournament)
1995	28	(10 graduates and 18 via qualifying tournament)
1996	31	(10 graduates and 21 via qualifying tournament)
1997	39	(15 graduates and 24 via qualifying tournament)
1998	38	(15 graduates and 23 via qualifying tournament)
1999	23	(15 graduates and 8 via qualifying tournament)
2000	26	(15 graduates and 11 via qualifying tournament)
2001	37	(15 graduates and 22 via qualifying tournament)
2002	41	(15 graduates and 26 via qualifying tournament) 84

2003	43	(20 graduates and 23 via qualifying tournament)
2004	43	(20 graduates and 23 via qualifying tournament)
2005	42	(21 graduates and 21 via qualifying tournament)
2006	46	(22 graduates and 24 via qualifying tournament)
2007	33	(25 graduates and 8 via qualifying tournament)
2008	29	(25 graduates and 4 via qualifying tournament)
2009	32	(25 graduates and 7 via qualifying tournament)
2010	35	(25 graduates and 10 via qualifying tournament)
2011	38	(25 graduates and 13 via qualifying tournament)

## \$1 MILLION OR MORE EARNED ON PGA TOUR BY WEB.COM TOUR GRADUATES THE FOLLOWING SEASON

2011	\$3,758,600	Keegan Bradley
2007	\$2,836,643	Brandt Snedeker
2004	\$2,718,766	Mark Hensby
2007	\$2,613,211	Boo Weekley
2004	\$2,417,685	Zach Johnson
2012	\$2,255,695	Jonas Blixt
2011	\$2,174,191	Tommy Gainey
2011	\$1,976,310	Brendan Steele
2012	\$1,972,166	Matt Every
2002	\$1,956,565	John Rollins
2007	\$1,927,102	Ken Duke
2011	\$1,877,627	Chris Kirk
2008	\$1,869,329	Nicholas Thompson
2011	\$1,854,414	Jhonattan Vegas
2006	\$1,778,597	Troy Matteson
2009	\$1,742,243	Marc Leishman
2006	\$1,742,112	Camilo Villegas

## HIGHEST FINISH ON THE PGA TOUR MONEY LIST BY WEB.COM TOUR GRADUATES THE FOLLOWING SEASON

11th	David Duval	1995
13th	Keegan Bradley	2011
15th	Mark Hensby	2004
17th	Brandt Snedeker	2007
19th	Zach Johnson	2004
23rd	Boo Weekley	2007
24th	Tom Lehman	1992
25th	John Rollins	2002
27th	Dennis Paulson	1999
29th	Stewart Cink	1997

## PAST LEADING MONEY WINNERS

1990	Jeff Maggert	\$108,644 (22 starts)
1991	Tom Lehman	\$141,934 (28 starts)
1992	John Flannery	\$164,115 (28 starts)
1993	Sean Murphy	\$166,293 (26 starts)
1994	Chris Perry	\$167,148 (24 starts)
1995	Jerry Kelly	\$188,878 (28 starts)
1996	Stewart Cink	\$251,699 (21 starts)
1997	Chris Smith	\$225,201 (17 starts)
1998	Bob Burns	\$178,664 (23 starts)
1999	Carl Paulson	\$223,051 (28 starts)
2000	Spike McRoy	\$300,638 (28 starts)
2001	Chad Campbell	\$394,552 (23 starts)
2002	Patrick Moore	\$381,965 (20 starts)

2003	Zach Johnson	\$494,882 (20 starts)
2004	Jimmy Walker	\$371,346 (25 starts)
2005	Troy Matteson	\$495,009 (27 starts)
2006	Ken Duke	\$382,443 (27 starts)
2007	Richard Johnson	\$445,421 (25 starts)
2008	Matt Bettencourt	\$447,863 (29 starts)
2009	Michael Sim	\$644,142 (14 starts)
2010	Jamie Lovemark	\$452,142 (22 starts)
2011	J. J. Killeen	\$414,273 (25 starts)
2012	Casey Wittenberg	\$433,453 (24 starts)

## QUICKEST TO EARN THREE-VICTORY PROMOTION TO PGA TOUR (FEWEST STARTS)

Jason Gore	2005	11 starts
Michael Sim	2009	12 starts
Chris Smith	1997	16 starts
Nick Flanagan	2007	16 starts
Heath Slocum	2001	17 starts

## QUICKEST TO EARN THREE-VICTORY PROMOTION TO PGA TOUR (FEWEST EVENTS)

Heath Slocum	2001	18 events	
Chris Smith	1997	20 events	
Jason Gore	2005	20 events	
Michael Sim	2009	20 events	

## MOST BROTHERS PLAYING IN A TOURNAMENT

4	Michael, Jack Jr., Gary and Steve Nicklaus, 2003, 2004 BMW Charity Pro-Am at The Cliffs (Note: Steve competed in the pro-am division of the tournament only)
3	Brenden, Deane and Craigen Pappas, 2007 Nationwide Children's Hospital Invitational
	Antonio, Efren and Oscar Serna, 2009 Mexico Open
	Antonio Efren and Oscar Sema 2012 Mexico Onen

#### FORMER PROFESSIONAL ATHLETES WHO HAVE PLAYED IN A WEB.COM TOUR EVENT

Graco/I	Vational	Football	ALINCA I

2001 Florida Classic	76-79—155 (13-over)	Missed cut		
2003 Knoxville Open	75-78—153 (9-over)	Missed cut		
Grant Fuhr/National Hockey League				
2008 Ford Wayne Gretzky Classic	75-70—145 (2-over)	Missed cut		
2009 Ford Wayne Gretzky Classic	73-82—155 (12-over)	Missed cut		
Brett Hull/National Hockey League				
1996 Gateway Classic	85-85—170 (26-over)	Missed cut (amateur)		
1997 St. Louis Golf Classic	78	WD (amateur)		
2006 BMW Charity Pro-Am	84-87-77—248 (34-over)	Missed cut		
Ivan Lendl/Tennis				
1998 Dominion Open	81-81—162 (18-over)	Missed cut		

1999 Lakeland Classic

1999 Dominion Open

Dan Quinn/National Hockey League					
1990 Quicksilver Open	77-78—155 (11-over)	Missed cut (amateur)			
1997 Colorado Classic	80-76—156 (14-over)	Missed cut			
1997 San Jose Open	72-78—150 (6-over)	Missed cut			
2001 BMW Charity Pro-Am	79-73—152 (9-over) 386	Missed cut			

79-77—156 (12-over)

79-76—155 (11-over)

Missed cut Missed cut

Jerry F	Rice/Nationa	l Football	League
---------	--------------	------------	--------

2010 Fresh Express Classic at TPC Stonebrae	83-76—159 (17-over)	Missed cut
2010 BMW Charity Pro-Am	92-82—174 (30-over)	DQ
2011 Fresh Express Classic at TPC Stonebrae	81-82—163 (21-over)	Missed cut
2012 TPC Stonebrae Championship	86 (15-over)	WD
Mark Rypien/National Football League		
2000 Tri-Cities Open	78-87-165 (21-over)	Missed cut
John Smoltz/Major League Baseball		
2011 South Georgia Classic	84-87-171 (27-over)	Missed cut
Ralph Terry/Major League Baseball		
1990 Dakota Dunes Open	77-71—148 (4-over)	Missed cut
Billy Joe Tolliver/National Football League		
1993 South Carolina Classic	78-79—157 (13-over)	Missed cut
1998 Shreveport Open	83-75—158 (14-over)	Missed cut

## LONGEST-RUNNING HOST CITIES OF A WEB.COM TOUR EVENT (SINCE)

	Boise, Idaho Knoxville, Tenn. Springfield, Mo. Wichita, Kan.
1992	Greenville, S.C, Lafayette, La. Midland, Texas
1994	Raleigh, N.C.
1996	Omaha, Neb.
1999	Sandy, Utah

Note: Web.com Tour Championship has been on the schedule since 1993 but rotates to various cities

## LONGEST-RUNNING HOST VENUES OF A WEB.COM TOUR EVENT (SINCE)

1990	Highland Springs CC, Springfield, Mo. Hillcrest CC, Boise, Idaho
1992	Le Triomphe CC, Lafayette, La.
1996	Champions Run, Omaha, Neb.
1999	Willow Creek CC, Sandy, Utah Fox Den CC, Knoxville, Tenn.
2001	TPC Wakefield Plantation, Raleigh, N.C. Crestview CC, Wichita, Kan.
2002	Midland CC, Midland, Texas

# Past Players Gaining Exempt PGATOUR Status/How Fared Next Year

L\* = Fully exempt position # = Retained card via money list

^ = imited playing appearances due to injury

1 = one win

2 = two wins

Year	Name	Web.com Tour	PGA TOUR
1990	Jeff Maggert	\$108,644*	\$240,940#
	Jim McGovern	99,841*	88,869
	Dick Mast	92,841*	17,274
	Mike Springer	82,906*	178,587#
	Ed Humenik	78,753*	124,497#
1991	Tom Lehman	141,934*	579,093#
	Olin Browne	106,406*	84,152
	P.H. Horgan III	84,432*	123,684#
	Jerry Anderson	77,919*	19,312
	Frank Conner	77,450*	74,785
1992	John Flannery	164,115*	161,234#
	Brian Henninger	128,301*	112,811
	Steve Lowery	114,553*	188,287#
	Ted Tryba	105,952*	136,670#
	David Jackson	104,222*	53,563
	Jeff Woodland	102,326	73,367
	Brian Kamm	88,608	183,185#
	Rick Dalpos	78,540	31,585
	Russell Beiersdorf	77,847	111,750
	Jaime Gomez	75,271	77,495
1993	Sean Murphy	166,293*	97,597
	Doug Martin	147,003*	81,201
	Stan Utley	144,127*	63,345
	Bob May	132,656*	31,079
	John Morse	122,627*	146,137#
	Tommy Moore	102,004	12,601
	Olin Browne	100,754	101,580
	Larry Silveira	93,098	99,671
	Chris DiMarco	90,687	216,839#
	Curt Byrum	88,757	137,587
1994	Chris Perry	167,148*	113,632
	Scott Gump	161,035*	184,828#
	Pat Bates	155,469*	48,049
	Jim Carter	142,750*	180,664#
	Skip Kendall	131,067*	93,606
	Bruce Vaughan	129,617	77,561
	Tommy Armour III	126,620	134,407
	David Duval	126,430	881,436#
	Jerry Haas	116,583	78,769
	Emlyn Aubrey	113,919	137,020
1995	Jerry Kelly	188,878*	336,748#
	Allen Doyle	176,652*	136,789
	David Toms	174,892*	205,188#
		,	.,

	Stuart Appleby	144,419*	164,483
	Tom Scherrer	143,404	136,323
	Chris Smith	143,200	41,112
	Sean Murphy	118,985	86,394
	Hugh Royer III	118,804	183,066#
	Brad Fabel	115,513	228,667#
1996	Stewart Cink <sup>1</sup>	251,699*	809,580#
	Michael Christie	193,971*	204,883#
	Joe Durant	159,386*	240,936#
	David Berganio, Jr.	146,047*	118,290
	Brett Quigley	123,763*	172,023
	Dave Rummells	122,778	90,345
	P.H. Horgan III	120,760	226,249#
	Lee Porter	108,030	62,136
	Skip Kendall	107,396	320,800#
	Eric Johnson	103,929	92,091
1997	Chris Smith	225,201*	184,933
	Mark Carnevale	184,997	174,470
	Chris DiMarco	135,513	260,334#
	Steve Flesch	133,190	777,186#
	Trevor Dodds <sup>1</sup>	130,983	791,340#
	Barry Cheesman	120,033	310,535#
	J.L. Lewis	119,829	287,753#
	Brian Kamm	118,005	87,326
	R.W. Eaks	117,665	199,499
	Glen Hnatiuk	116,381	148,098
	Joe Daley	105,297	42,092
	Ben Bates	105,089	260,225#
	Harrison Frazar	104,023	461,633#
	Mike Small	102,079	112,336
	Bobby Wadkins	101,717	171,854
1998	Bob Burns	178,664*	138,118
	Robin Freeman	169,389	62,495
	Joe Ogilvie	157,812	287,346
	Eric Booker	153,526	320,753#
	John Maginnes	145,210	426,666#
	Dennis Paulson	145,065	1,313,814#
	Charles Raulerson	142,976	326,893#
	Woody Austin	140,955	338,045#
	Mike Sposa	140,139 136,289	255,408 1,255,314#
	Notah Begay III <sup>2</sup>		
	Jimmy Green	131,942	152,091
	Sean Murphy	130,030	185,299
	Emlyn Aubrey	129,967	290,806
	Tom Scherrer Doug Dunakey	129,134	427,849# 298,069
1999	Carl Paulson	128,052 223,051*	741,995#
1333	Joel Edwards	213,937	638,422#
	Marco Dawson	201,219	44,290
	Mathew Goggin	187,894	414,123#
	Edward Fryatt	186,356	611,209#
	Bob Heintz	180,222	127,412
	Matt Gogel	180,173	604,199#
	<b>3</b> ·	389	,

	Glen Hnatiuk	176,085	482,744#
	Shaun Micheel	173,411	467,431#
	Ryan Howison	154,815	99,149
	Brad Elder	146,263	700,738#
	Jeff Gove	129,692	153,753
	Kelly Gibson	128,134	103,304
	Casey Martin	122,742	143,248
	Steve Gotsche	118,638	164,203
2000	Spike McRoy	300,638*	401,654
	Mark Hensby	291,757	155,629
	Tim Clark	288,056	21,750
	Briny Baird	271,897	812,001#
	lan Leggatt	259,724	368,862
	Chris Smith	236,541	932,810#
	Kent Jones	220,081	87,308
	Tripp Isenhour	219,630	299,452
	Paul Gow	209,449	608,382#
	John Riegger	200,904	342,221
	David Berganio, Jr.	196,512	685,082#
	Jeff Gallagher	193,811	20,984
	J.J. Henry	192,287	1,073,847#
	Kelly Grunewald	192,225	59,244
	Jeff Hart	178,489	219,386
2001	Chad Campbell	394,552*	825,474#
	Pat Bates	352,261*	537,284#
	Heath Slocum	339,670*	864,615#
	Rod Pampling	306,573	776,903#
	Deane Pappas	271,169	494,404
	John Rollins <sup>1</sup>	242,841	1,956,565#
	Tim Petrovic	239,010	797,206#
	Jonathan Byrd <sup>1</sup>	222,244	1,462,713#
	Jeff Gove	198,812	271,652
	Brendan Pappas	188,152	83,519
	Bo Van Pelt	175,947	139,357
	Matt Peterson	169,947	266,543
	Richard Zokol	167,192	53,437
	Jason Hill	166,899	150,860
	Michael Long	161,665	157,723
2002	Patrick Moore	381,965*	19,411^
	Arron Oberholser	319,883	619,865#
	Doug Barron	248,175	224,589
	Steven Alker	247,008	261,359
	Cliff Kresge	245,265	734,667#
	Jason Gore	241,940	208,801
	Todd Fischer	234,777	621,398#
	Marco Dawson	227,590	601,729#
	Darron Stiles	222,845	346,694
	Aaron Baddeley	216,536	989,168#
	Jason Buha	204,938	72,833
	Patrick Sheehan	201,231	618,019#
	Gavin Coles	189,745	55,350
	Tag Ridings	187,494	31,275^
	iay i vuli iya	107,494	31,213

	Todd Barranger	186,666	158,700
2003	Zach Johnson <sup>1</sup>	494,882*	2,417,685#
	Joe Ogilvie	392,337	1,443,363#
	Tom Carter	360,990*	395,780
	Chris Couch	342,874	100,283
	Bo Van Pelt	289,248	1,553,825#
	Ryan Palmer <sup>1</sup>	286,066	1,592,344#
	•	276,519	2,718,766#
	Mark Hensby <sup>1</sup>		
	Tripp Isenhour	262,646	90,699
	Jason Bohn	255,191	567,930
	Jason Dufner	237,637 223,988	317,770 1,176,434#
	Vaughn Taylor <sup>1</sup>		
	Blaine McCallister	223,232	162,700
	Andre Stolz <sup>1</sup>	218,867	808,373#
	Guy Boros	210,461	130,783
	Ted Purdy	206,584	1,636,876#
	D. J. Brigman	195,941	356,943
	Lucas Glover	193,989	557,454
	David Morland IV	190,284	164,435
	Craig Bowden	\$180,238	\$494,568
2004	Tommy Tolles	179,963	151,852
2004	Jimmy Walker D.A. Points	371,346* 332,815	155,850 ^ 400,540
	Ryuji Imada	313,185	650,221 #
	Franklin Langham	312,896	380,436
	Nick Watney	301,988	605,369
	Brendan Jones	292,715	498,817
	James Driscoll	281,161	849,891#
	Charles Warren	275,138	1,007,276#
	Justin Bolli	273,387	207,400
	Brett Wetterich	253,637	576,029
	Paul Gow	247,218	324,459
	Bradley Hughes	233,968	76,819
	Kevin Stadler	228,001	367,775
	Euan Walters	213,554	46,365
	Darron Stiles	212,894	499,827
	Hunter Haas	212,065	371,925
	Scott Gutschewski	206,308	485,487
	Chris Anderson	203,794	270,347
	Michael Long	199,943	180,418
	Gavin Coles	198,683	359,523
2005	Troy Matteson <sup>1</sup>	495,009*	1,778,597 #
	Jason Gore	356,579*	717,005#
	Chris Couch <sup>1</sup>	337,205	1,356,731 #
	Steven Bowditch	333,329	11,160
	Jon Mills	325,806	65,494
	Jerry Smith	267,757	568,213
	David Branshaw	266,724	706,346#
	Shane Bertsch	263,373	697,059 #
	Mathew Goggin	260,090	1,076,142#
	Kris Cox	257,352	517,836
	David McKenzie	253,174	425,228
		004	

	Roger Tambellini	248,975	116,685
	Camilo Villegas	233,218	1,742,112#
	Greg Chalmers	233,063	151,265
	Jason Schultz	230,407	147,424
	Eric Axley 1	227,997	1,274,580 #
	Vance Veazey	227,635	207,077
	Nathan Green	217,272	1,700,803 #
	Charley Hoffman	212,322	1,115,193#
	Jeff Gove	210,674	793,477 #
	Bubba Watson	202,437	1,019,264#
2006	Ken Duke	382,443*	1,927,102#
	Johnson Wagner	372,069	1,013,024#
	Cliff Kresge	339,763	901,549#
	Craig Bowden	334,671	333,970
	Tripp Isenhour	321,996	471,980
	Jeff Quinney	317,802	1,612,056#
	Boo Weekley 1	312,843	2,613,211 #
	Jason Dufner	310,666	574,992
	Brandt Snedeker <sup>1</sup>	300,918	2,836,643 #
	Matt Kuchar	300,867	886,146#
	Craig Kanada	297,744	743,305
	Kevin Stadler	294,657	810,876#
	Andrew Buckle	277,976	513,630
	Jim Rutledge	257,979	62,242
	Doug LaBelle II	240,174	604,633
	Gavin Coles	239,141	511,353
	Michael Putnam	230,049	422,359
	Jarrod Lyle	227,909	390,303
	Michael Sim	220,432	399,900
	Paul Sheehan	216,407	10,143
	John Merrick	208,506	649,438
	Bryce Molder	205,413	257,593
2007	Richard Johnson	445,421	200,210
	Roland Thatcher	415,124	445,212
	Nick Flanagan	369,951	379,036
	Jon Mills	366,244	489,510
	Jason Day	331,542	767,393
	Nicholas Thompson	328,331	1,869,329#
	Matthew Jones	302,227	775,899
	Justin Bolli	293,834	458,022
	Patrick Sheehan	281,523	805,897
	Paul Claxton	274,004	116,678
	Ron Whittaker	271,950	59,977
	Michael Letzig	263,948	1,166,977#
	Martin Laird	252,679	852,752#
	Kyle Thompson	248,698	154,447
	Omar Uresti	247,355	346,285
	Marc Turnesa <sup>1</sup>	237,890	1,329,920#
	Brad Elder	231,586	270,365
	Chez Reavie <sup>1</sup>	224,532	1,444,102#
	John Riegger	221,184	289,501
	Tom Scherrer	220,138	288,391

	Scott Sterling	216,323	624,822
	-	212,452	·
	Brenden Pappas		384,072
	Chad Collins  James Driscoll	209,876	339,959
		208,139	708,549
0000	Jimmy Walker	196,896	282,249
2008	Matt Bettencourt	447,863	740,037#
	Brendon de Jonge	437,035	536,696
	Jeff Klauk	407,418	1,243,696#
	Jarrod Lyle	382,738	275,195
	Bill Lunde	341,446	825,691#
	Colt Knost	329,509	180,754
	Darron Stiles	324,627	199,385
	Greg Chalmers	321,930	1,058,286#
	Scott Piercy	320,187	1,032,716#
	Greg Owen	309,805	763,517#
	Peter Tomasulo	296,704	128,706
	Rick Price	284,922	66,689
	Kris Blanks	280,588	307,130
	David Mathis	276,412	364,959
	Casey Wittenberg	271,919	376,076
	D.A. Points	266,696	1,320,021#
	Arjun Atwal	259,186	76,676
	Aron Price	249,144	487,454
	Marc Leishman	244,224	1,742,243#
	Brendon Todd	244,224	203,841
	Scott Gutschewski	238,215	183,375
	Spencer Levin	236,185	531,240
	Bryce Molder	234,651	1,381,211#
	Matt Weibring	228,155	542,066
	Ricky Barnes	218,902	684,863#
2009	Michael Sim	644,142	1,338,926#
	Chad Collins	415,114	815,961#
	Blake Adams	399,749	963,593#
	Derek Lamely <sup>1</sup>	374,998	972,961#
	Tom Gillis	364,529	1,166,146#
	Chris Tidland	354,510	588,291
	Josh Teater	326,438	1,005,323#
	Cameron Percy	320,715	620,262
	Roger Tambellini	307,482	370,736
	Matt Every	300,936	456,847
	Justin Bolli	284,537	73,990
	Garrett Willis	269,856	871,763#
	Kevin Johjnson	266,915	69,806
	Garth Mulroy	263,126	
	Jerod Turner		287,118 91,343
		237,993	
	Alex Prugh	233,325	1,272,606#
	Jeff Gove	221,231	92,155
	Henrik Bjornstad	218,652	215,913
	Chris Baryla	217,680	24.254
	Steve Wheatcroft	213,165	408,595
	Rich Barcelo	199,975	188,892
	Craig Bowden	198,208	140,935
	Vance Veazey	193,243	111,370
		303	

	Mathias Gronberg	191,743	322,130
	Fran Quinn	191,467	45,096
2010	Jamie Lovemark	452,951	34,693
	Chris Kirk	411,206	1,877,626#
	Hunter Haas	408,047	1,039,987#
	Tommy Gainey	403,957	2,174,191#
	Daniel Summerhays	391,742	301,899
	Brendan Steele	348,258	1,976,310#
	Jhonattan Vegas	336,334	1,854,414#
	Martin Piller	331,927	140,958
	Kevin Chappell	326,507	1,339,640#
	Tag Ridings	282,616	382,670
	Kevin Kisner	279,292	270,170
	Fabian Gomez	265,390	381,730
	David Mathis	265,385	715,404#
	Keegan Bradley	264,760	3,758,600#
	Colt Knost	261,090	298,817
	Bobby Gates	259,401	666,735
	Steven Bowditch	257,283	621,378
	D.J. Brigman	246,769	191,491
	Jim Herman	238,847	196,845
	Scott Gutschewski	236,082	229,758
	David Heam	230,440	869,072#
	Joe Affrunti	229,433	18,837
	Peter Tomasulo	223,812	115,817
	Michael Putnam	220,277	398,400
	Justin Hicks	209,259	284,990
2011	J.J. Killeen	414,273	414,257
	Ted Potter Jr.	402,470	1,383,170#
	Matthew Goggin	378,492	259,604
	Jason Kokrak	338,092	750,221#
	Jonas Blixt	327,020	2,255,695#
	Danny Lee	326,100	359,112
	Ken Duke	313,241	1,511,628#
	Scott Brown	282,502	478,763
	Gary Christian	260,054	616,457
	Miguel Angel Carballo	258,833	269,980
	Troy Kelly	248,064	786,832#
	Russell Knox	242,821	512,584
	Erik Compton	239,737	359,765
	John Mallinger	237,779	1,146,852#
	Kyle Thompson	233,949	45,460
	Kyle Reifers	233,677	448,960
	Gavin Coles	229,991	247,561
	Matt Every	229,066	1,972,166#
	Daniel Chopra	225,637	192,198
	Steve Wheatcroft	225,054	135,196
	Garth Mulroy	201,732	277,632
	Mark Anderson	188,550	441,019
	Roberto Castro	186,563	755,095#
	Martin Flores	182,612 180,101	1,035,569#
	Billy Hurley III	180,191	474,130

## Three-Victory Promotion to PGATOUR

#### 1997

#### **Chris Smith**

(Upstate Classic, Dakota Dunes Open, Omaha Classic)

August 10, 1997

#### 2001

#### **Heath Slocum**

(Greater Cleveland Open, Knoxville Open, Omaha Classic)

August 5, 2001

#### 2001

#### **Chad Campbell**

(Richmond Open, Permian Basin Open, Monterey Peninsula Classic)

October 7, 2001

#### 2001

#### **Pat Bates**

(Siouxland Open, Shreveport Open, Tour Championship)

October 28, 2001

#### 2002

#### **Patrick Moore**

(Richmond Open, Lake Erie Charity Classic, Tour Championship)

October 27, 2002

#### 2003

#### **Tom Carter**

(Samsung Canadian PGA Championship, Price Cutter Charity Championship, Alberta Calgary Classic)

August 31, 2003

#### 2005

#### Jason Gore

(National Mining Association Pete Dye Classic, Scholarship America Showdown, Cox Classic)

August 7, 2005

## 2007

#### Nick Flanagan

(Henrico County Open, BMW Charity Pro-Am at The Cliffs, Xerox Classic)

August 19, 2007

## 2009

#### Michael Sim

(Stonebrae Classic, BMW Charity Pro-Am, Christmas in October Classic)

August 23, 2009

#### All-Time Graduates

Blake Adams (2009) Joe Affrunti (2010) Steven Alker (2002) Chris Anderson (2004) Jerry Anderson (1991) Mark Anderson (2011) Stuart Appleby (1995) Tommy Armour III (1994) Arjun Átwal (2008) Emlyn Aubrey (1994, 1998) Woody Austin (1998) Eric Axley (2005) Aaron Baddeley (2002) Briny Baird (2000) Rich Barcelò (2009) Ricky Barnes (2008) Todd Barranger (2002) Doug Barron (2002) Chris Barylas (2009) Ben Bates (1997) Pat Bates (1994, 2001) Notah Begay III (1998) Russell Beiersdorf (1992) David Berganio, Jr. (1996, 2000) Shane Bertsch (2005) Matt Bettencourt (2008) Henrik Bjornstad (2009) Kris Blanks (2008) Jonas Blixt (2011) Jason Bohn (2003)

Justin Bolli (2004, 2007, 2009, 2012)

Eric Booker (1998) Guy Boros (2003) Craig Bowden (2003, 2006, 2009) Steven Bowditch (2005, 2010) Keegan Bradley (2010) David Branshaw (2005) D.J. Brigman (2003, 2010) Scott Brown (2011) Olin Browne (1991, 1993) Andrew Buckle (2006) Jason Buha (2002) Bob Burns (1998) Jonathan Byrd (2001) Curt Byrum (1993) Chad Campbell (2001) Miguel Carballo (2011) Mark Carnevale (1997) Jim Carter (1994)

Kevin Chappell (2010) Barry Cheesman (1997) Daniel Chopra (2011) Gary Christian (2011) Michael Christie (1996) Stewart Cink (1996) Tim Clark (2000) Paul Claxton (2007)

Tom Carter (2003)

Roberto Castro (2011)

Greg Chalmers (2005, 2008)

Gavin Coles (2002, 2004, 2006, 2011) Chad Collins (2007, 2009)

Erik Compton (2011) Frank Conner (1991) Chris Couch (2003, 2005) Kris Cox (2005) Joe Daley (1997) Rick Dalpos (1992) Marco Dawson (1999, 2002) Jason Day (2007) Brendon De Jonge (2008) Chris DiMarco (1993, 1997) Trevor Dodds (1997) Allen Doyle (1995) James Driscoll (2004, 2007)

Mathew Goggin (1999, 2005, 2011)

Fabian Gomez (2010) Jaime Gomez (1992) Andres Gonzalez (2012) Jason Gore (2002, 2005) Steve Gotsche (1999)

Jeff Gove (1999, 2001, 2005, 2009)

Paul Gow (2000, 2004) Jimmy Green (1998) Nathan Green (2005) Mathias Gronberg (2009) Kelly Grunewald (2000) Scott Gump (1994) Luke Guthrie (2012)

Scott Gutschewski (2004, 2008, 2010)

Hunter Haas (2004) Jerry Haas (1994) James Hahn (2012) Paul Haley II (2012) Jeff Hart (2000) David Hearn (2010) Bob Heintz (1999) Russell Henley (2012) Brian Henninger (1992) J.J. Henry (2000)

Mark Hensby (2000, 2003) Jim Herman (2010, 2012) Justin Hicks (2010, 2012) Jason Hill (2001) Glen Hnatiùk (1997, 1999) Charley Hoffman (2005) Morgan Hoffmann (2012) P.H. Horgan III (1991, 1996) Ryan Howison (1999) Bradley Hughes (2004) Ed Humenik (1990) Billy Hurley III (2011)

Ryúji Imada (2004)

Tripp Isenhour (2000, 2003, 2006)

David Jackson (1992) Eric Johnson (1996) Kevin Johnson (2009) Richard Johnson (2007) Zach Johnson (2003) Brendan Jones (2004) Kent Jones (2000) Matthew Jones (2007) Hunter Haas (2010) Brian Kamm (1992, 1997) Craig Kanada (2006) Jerry Kelly (1995) Troy Kelly (2011) Skip Kendall (1994, 1996) J.J. Killeen (2011) Chris Kirk (2010) Kevin Kisner (2010) Jeff Klauk (2008) Colt Knost (2008, 2010)

Rusell Knox (2011) Ben Kohles (2012) Jason Kokrak (2011) Cliff Kresge (2002, 2006) Matt Kuchar (2006) Doug LaBelle II (2006, 2012) Martin Laird (2007) Derek Lamely (2009)

Franklin Langham (1995, 2004)

Danny Lee (2011) lan Léggatt (2000) Tom Lehman (1991) Marc Leishman (2008) Michael Letzig (2007) Spencer Levin (2008) J.L. Lewis (1997) David Lingmerth (2012) Garth Mulroy (2009, 2011) Sean Murphy (1993, 1995, 1998) Arron Oberholser (2002) Joe Ogilvie (1998, 2003) Greg Öwen (2008) Ryan Palmer (2003) Rod Pampling (2001)

Brendan Pappas (2001, 2007) Deane Pappas (2001) Carl Paulson (1999) Dennis Paulson (1998) Cameron Percy (2009, 2012) Chris Perry (1994)

Matt Peterson (2001) Tim Petrovic (2001) Scott Piercy (2008) Martin Piller (2010) D.A. Points (2004, 2008) Lee Porter (1996) Ted Potter, Jr. (2011) Alistair Presnell (2012) Aron Price (2008) Rick Price (2008) Alex Prugh (2009) Ted Purdy (2003)

Michael Putnam (2006, 2010)

Brett Quigley (1996) Fran Quinn (2009) Jeff Quinney (2006) Charles Raulerson (1998) Chez Reavie (2007) Kyle Reifers (2011) Tag Ridings (2002, 2010) John Riegger (2000, 2007) John Rollins (2001) Hugh Royer III (1995) Dave Rummells (1996) Jim Rutledge (2006)

Tom Scherrer (1994, 1998, 2007)

Jason Schultz (2005) Patrick Sheehan (2002, 2007) Paul Sheehan (2006) Larry Silveira (1993) Michael Sim (2006, 2009) Heath Slocum (2001) Mike Small (1997)

Chris Smith (1995, 1997, 2000)

Jerry Smith (2005) Brandt Snedeker (2006) Mike Sposa (1998) Mike Springer (1990) Kevin Stadler (2004, 2006) Brendan Steele (2010) Shawn Stefani (2012)

Scott Sterling (2007)
Darron Stiles (2002, 2004, 2008, 2012)

Andre Stolz (2003) Robert Streb (2012) Brian Stuard (2012) Andrew Svoboda (2012) Daniel Summerhays (2010) Roger Tambellini (2005, 2009) Vaughn Taylor (2003) Josh Teater (2009) Roland Thatcher (2007)

Kyle Thompson (2007, 2011) Nicholas Thompson (2007, 2012) Chris Tidland (2009) Brendon Todd (2008)

Tommy Tolles (2003) Peter Tomasulo (2008, 2010) David Toms (1995) Ted Tryba (1992) Jerod Turner (2009) Marc Turnesa (2007)

Jason Dufner (2003, 2006) Ken Duke (2006, 2011) Doug Dunakey (1998) Joe Durant (1996) David Duval (1994) R.W. Eaks (1997) Joel Edwards (1999) Brad Elder (1999, 2007) Matt Every (2009, 2011) Brad Fabel (1995) Todd Fischer (2002) Nick Flanagan (2007) John Flannery (1992) Steve Flesch (1997) Martin Flores (2011) Harrison Frazar (1997) Robin Freeman (1998) Brad Fritsch (2012) Edward Fryatt (1998) Tommy Gainey (2010) Jeff Gallagher (2000) Scott Gardiner (2012) Bobby Gates (2010) Kelly Gibson (1999) Tom Gillis (2009) Lucas Glover (2003)

Matt Gogel (1999)

Luke List (2012) Michael Long (2001, 2004) Jamie Lovemark (2010) Steve Lowery (1992) Bill Lunde (2008) Jarrod Lyle (2006, 2008) Jeff Maggert (1990) John Maginnès (1998) John Mallinger (2011) Casey Martin (1999) Doug Martin (1993) Dick Mast (1990) David Mathis (2008, 2010) Troy Matteson (2005) Bob May (1993) Blaine McCallister (2003) Jim McGovern (1990) David McKenzie (2005)

Spike McRoy (2000) John Merrick (2006) Shaun Micheel (1999) Jon Mills (2005, 2007) Bryce Molder (2006, 2008) Patrick Moore (2002) Tommy Moore (1993) David Morland IV (2003) John Morse (1993)

Omar Uresti (2007) Stan Utley (1993) Bo Van Pelt (2001, 2003) Bruce Vaughan (1994) Vance Veazey (2005, 2009) Jhonattan Vegas (2010) Camilo Villegas (2005) Bobby Wadkins (1997) Johnson Wagner (2006) Jimmy Walker (2004, 2007) Euan Walters (2004) Charles Warren (2004) Nick Watney (2004) Bubba Watson (2005) Boo Weekley (2006) Matt Weibring (2008) Brett Wetterich (2004) Steve Wheatcroft (2009, 2011) Ron Whittaker (2007) Lee Williams (2012) Garrett Willis (2009) Casey Wittenberg (2008, 2012)

Jeff Woodland (1992)